

University School of Jackson Football Jackson, TN



**POSTSEASON HISTORY REPORT** GENERATED JULY 4, 2025

## Summary

### Championship Record: 54-35

Appearances (35): 2024, 2023, 2022, 2021, 2020, 2019, 2018, 2017, 2016, 2015, 2014, 2013, 2012, 2011, 2010, 2009, 2008, 2004, 2003, 2002, 2001, 2000, 1999, 1998, 1997, 1996, 1995, 1994, 1993, 1992, 1991, 1990, 1989, 1988, 1987 Finals Appearances/Runners-up (7): 1993, 1998, 2000, 2009, 2011, 2019, 2020

## **Finals Appearances**

Year	Class	Award	Detail
1993	Class 1A	Team Runner-Up	
1998	Class 1A	Team Runner-Up	
2000	Class 1A	Team Runner-Up	(13-2)
2009	Division II A	Team Runner-Up	(11-2)
2011	Division II A	Team Runner-Up	(12-1)
2019	Division II A	Team Runner-Up	(10-4)
2020	Division II-A	Team Runner-Up	(10-3)

## Awards

Year	Award	Name	Class
1993 American General M	r. Football	Urban Barrett	Class 1A
1998 American General M	r. Football Back of the Year	Tripp Tucker	Class 1A
2009 Tennessee Titans M	r. Football Back of the Year	Jake Overbey	Division II A
2010 Tennessee Titans M	r. Football Back of the Year	Jake Overbey	Division II A
2012 Tennessee Titans M Year	r. Football Lineman of the	Chase Hensley	Division II A
2015 Tennessee Titans M Year	r. Football Lineman of the	Trey Smith	Division II A
2016 Tennessee Titans M Year	r. Football Lineman of the	Trey Smith	Division II A
2021 Tennessee Titans M	r. Football	Steele Haynes	Division II A



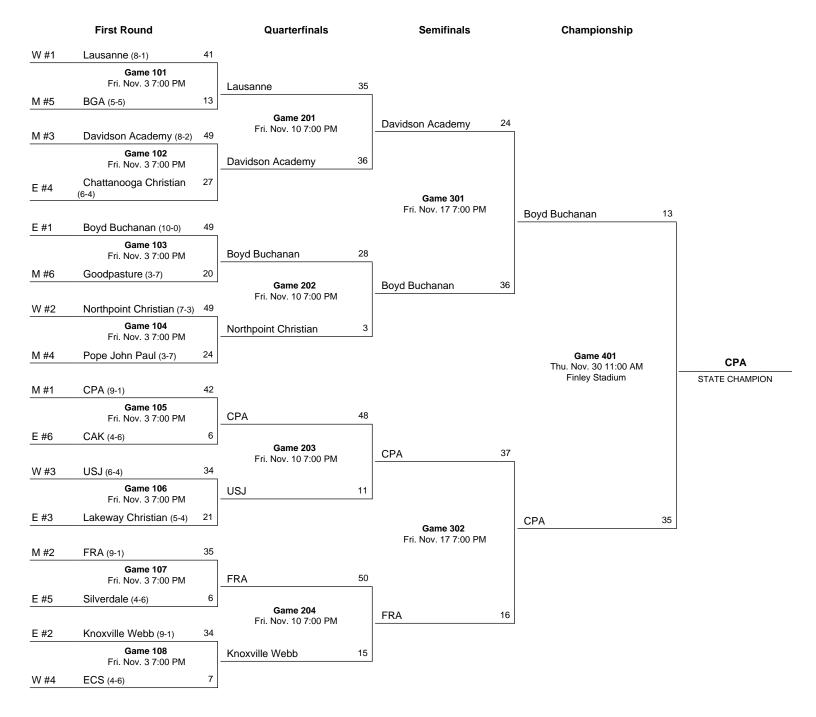
	First Round		Quarterfinals	Semifinals		Championship		
W #1	USJ (9-1)	56						
	<b>Game 101</b> Fri. Nov. 8 7:00 PM		USJ 0	_				
M #5	Webb School (5-4)	34						
			Game 201 Fri. Nov. 15 7:00 PM	BGA	28			
M #3	BGA (8-2)	42						
	<b>Game 102</b> Fri. Nov. 8 7:00 PM		BGA 34					
E #4	Knoxville Webb (5-4)	7						
M #2	FRA (9-1)	44		Game 301 Fri. Nov. 22 7:00 PM		BGA	26	
	Game 103							
	Fri. Nov. 8 7:00 PM		FRA 45	7				
E #5	Chattanooga Christian (5-5)	13	0					
			Game 202 Fri. Nov. 15 7:00 PM	FRA	21			
E #2	Silverdale (8-2)	37						
	<b>Game 104</b> Fri. Nov. 8 7:00 PM		Silverdale 28					
W #4	ECS (5-4)	7				Game 401		СРА
						Thu. Dec. 5 11:00 AM Finley Stadium		STATE CHAMPION
M #1	CPA (10-0)	38						
	Game 105 Fri. Nov. 8 7:00 PM		CPA 55					
E #6	CAK (3-7)	14		]				
			Game 203 Fri. Nov. 15 7:00 PM	СРА	34			
W #3	Northpoint Christian (6-4)	28						
	<b>Game 106</b> Fri. Nov. 8 7:00 PM		Knoxville Grace 21					
E #3	Knoxville Grace (8-2)	35				СРА	38	
				<b>Game 302</b> Fri. Nov. 22 7:00 PM				
E #1	Boyd Buchanan (10-0)	35						
	Game 107 Fri. Nov. 8 7:00 PM		Boyd Buchanan 42	1				
M #6	Davidson Academy (4-6)	17	Game 204					
		_	Game 204 Fri. Nov. 15 7:00 PM	Boyd Buchanan	7			
W #2	Lausanne (6-2)	53						
	Game 108 Fri. Nov. 8 7:00 PM		Lausanne 13					
M #4	JPII (4-6)	30						

#### Notes:

All times are local time. If two teams are the same seed, the bottom team hosts. Exception: If the #1 seeds meet in the semifinals, the top team hosts.








#### Notes:

All times are local time. The higher seeded team will host through the Semifinal Round. If two teams are the same seed, the top team will host.



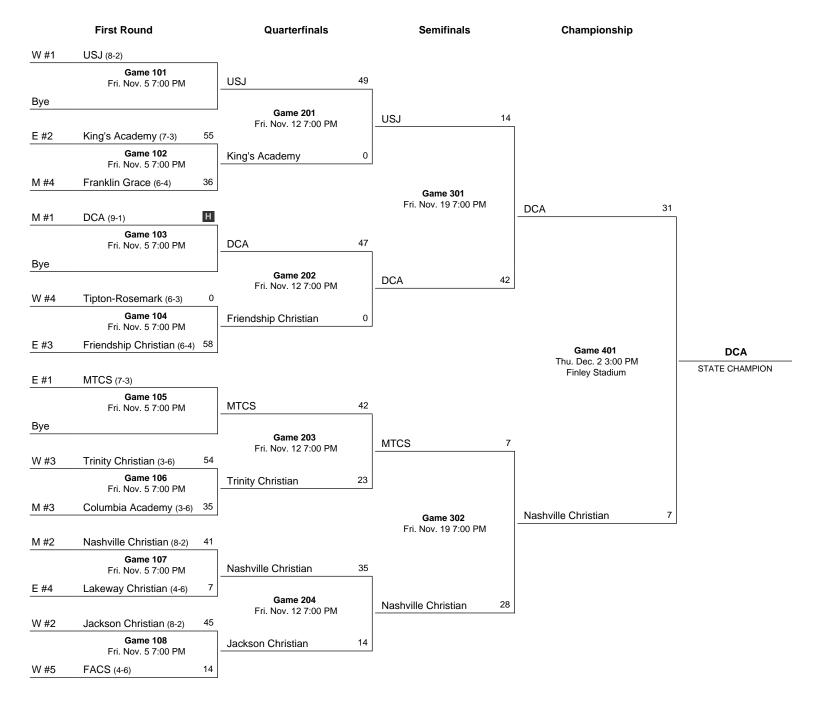
November 4 - December 1, 2022



#### Notes:

All times are local time. If the #2 West and #2 East teams meet in the Quarterfinals, the #2 West team will host. The higher seeded team will host the Semifinal Round. If two schools are the same seed, in even-numbered years the bottom team in each bracket shall be the host team. (Exception: If #1 East and #1 West advance to the semifinals, #1 East will host the semifinal game.)



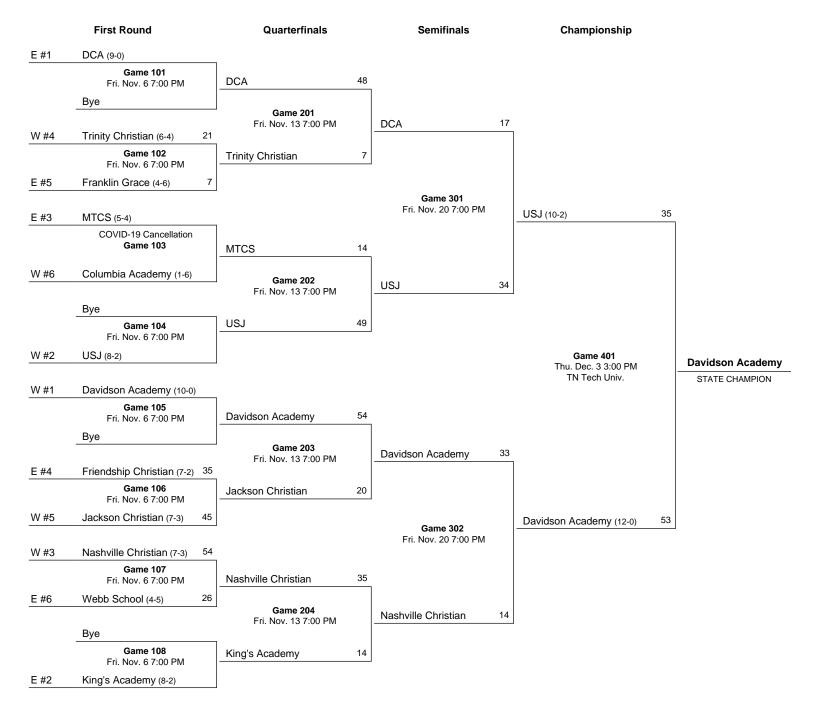


#### Notes:

All times are local time. If the #2 Middle and #2 West teams meet in the Quarterfinals, the #2 Middle team will host. The higher seeded team will host the Semifinal Round. If two schools are the same seed, in odd-numbered years the top team in each bracket shall be the host team.







#### Notes:

All times are local time. In the semifinal round the higher seeded team in each bracket shall host. If the two teams are the same seed, in even-numbered years the bottom team in each bracket shall be the host team.



### Scoring Summary (Final) USJ vs Davidson Academy (Dec 3, 2020 at Cookeville, Tenn.)

USJ (10-3) vs. Davidson Academy (13-0)

Date: Dec 3, 2020 • Site: Cookeville, Tenn. • Stadium: Tucker Stadium Attendance: 1613

Score by Quarters	1	2	3	4	Total
USJ	7	14	8	6	35
Davidson Academy	0	19	20	14	53

Qtr	Time	Scoring Play	V-H
1st	10:09	USJ - Haynes, Steele 11 yd run (Pledger, Ben kick), 5-73 1:51	7 - 0
2nd	10:10	DAVIDAC - Swinea, Griffin 5 yd run (Laird, Cole kick blockd), 2-10 0:36	7 - 6
	06:52	USJ - Tabor, Tyke 33 yd pass from Smith, Andrew (Pledger, Ben kick), 6-56 3:17	14 - 6
	03:44	USJ - Mayo, Myles 6 yd run (Pledger, Ben kick), 3-36 0:45	21 - 6
	02:44	DAVIDAC - Swinea, Griffin 38 yd run (Swinea, Griffin pass failed), 4-80 1:00	21 - 12
	00:06	DAVIDAC - Orr, Julius 28 yd pass from Vetetoe, Jared (Laird, Cole kick), 6-47 1:15	21 - 19
3rd	06:36	DAVIDAC - Swinea, Griffin 8 yd run (Laird, Cole kick), 8-68 2:57	21 - 26
	05:14	USJ - Tabor, Tyke 61 yd pass from Smith, Andrew (Haynes, Steele rush), 3-56 1:13	29 - 26
	03:52	DAVIDAC - Rice, Kelvi 43 yd pass from Vetetoe, Jared (Laird, Cole kick blockd), 4-80 1:22	29 - 32
	00:58	DAVIDAC - Swinea, Griffin 1 yd run (Laird, Cole kick), 5-29 1:38	29 - 39
4th	10:44	DAVIDAC - Rice, Kelvi 20 yd pass from Vetetoe, Jared (Laird, Cole kick), 3-67 1:16	29 - 46
	07:37	DAVIDAC - Vetetoe, Jared 5 yd run (Laird, Cole kick), 4-44 1:07	29 - 53
	01:30	USJ - Tabor, Tyke 22 yd pass from Smith, Andrew (Morris, Drew pass failed), 6-44 0:40	35 - 53

Kickoff time: 3:07 pm • End of Game: 5:58 pm • Total elapsed time: 2:51 Officials: Referee: Timothy Sharp; Umpire: Michael Petsuck; Linesman: Jordan Scarbro; Line judge: Brandon Green; Back judge: Michael Gilbert; Field judge: Titus Phillips;

Side judge: Joshua Orrick; Center judge: Yost/Berger;

Temperature: 55 • Wind: S 6 mph • Weather: Partly Cloudy

Most Outstanding Player: Griffin Swinea, Davidson Academy

## Team Statistics (Final)

USJ vs Davidson Academy (Dec 3, 2020 at Cookeville, Tenn.)	
--	--

	USJ	DAVIDAC
FIRST DOWNS	14	23
Rushing	6	12
Passing	7	7
Penalty	1	4
NET YARDS RUSHING	87	263
Rushing Attempts	28	46
Average Per Rush	3.1	5.7
Rushing Touchdowns	2	5
Yards Gained Rushing	135	335
Yards Lost Rushing	48	72
NET YARDS PASSING	226	182
Completions-Attempts-Int	16-30-1	14-19-0
Average Per Attempt	7.5	9.6
Average Per Completion	14.1	13.0
Passing Touchdowns	3	3
TOTAL OFFENSE YARDS	313	445
Total offense plays	58	65
Average Gain Per Play	5.4	6.8
Fumbles: Number-Lost	5-3	2-1
Penalties: Number-Yards	9-76	9-51
PUNTS-YARDS	5-193	6-168
Average Yards Per Punt	38.6	28.0
Net Yards Per Punt	34.0	27.2
Inside 20	3	1
50+ Yards	0	0
Touchbacks	0	0
Fair catch	1	1
KICKOFFS-YARDS	6-332	9-272
Average Yards Per Kickoff	55.3	30.2
Net Yards Per Kickoff	38.5	26.7
Touchbacks	5	0
Fair Catch Yards	0	0
Punt returns: Number-Yards-TD	3-5-0	3-23-0
Average Per Return	1.7	7.7
Kickoff returns: Number-Yds-TD	4-32-0	1-1-0
Average Per Return	8.0	1.0
Interceptions: Number-Yds-TD	0-0-0	1-10-0
Fumble Returns: Number-Yds-TD	0-0-0	1-16-0
Miscellaneous Yards	0	0
Possession Time	21:23	25:19
1st Quarter	5:34	6:26
2nd Quarter	6:46	5:14
3rd Quarter	4:45	5:57
4th Quarter	4:18	7:42
Third-Down Conversions	4 of 12	3 of 11
Fourth-Down Conversions	0 of 2	1 of 2
Red-Zone Scores-Chances	2-3	5-5
Touchdowns	2-3	5-5
Field goals	0-3	0-5
Sacks By: Number-Yards	5-45	3-28
PAT Kicks	3-3	5-7
Field Goals	0-0	0-0
Points off turnovers	0	20

## Individual Statistics (Final) USJ vs Davidson Academy (Dec 3, 2020 at Cookeville, Tenn.)

### USJ

### Davidson Academy

Rushing Haynes, Steele Mayo, Myles TEAM Smith, Andrew Totals	No. Gain LossNetTDLgAvg10738651226.5834034164.2105-500-5.092835-7016-0.82813548872223.1	Swinea, Griffin Quinn, AJ Orr, Julius Laird, Cole TEAM Vetetoe, Jared	Io. Gain LossNetTDLgAvg26288428445310.92606053.01303033.0204-400-2.03013-1300-4.3123851-13117-1.146335722635535.7
Passing	C-A-I Yds TD Long Sack	Passing	C-A-I Yds TD Long Sack
<u>Smith, Andrew</u> Totals	<u>16-30-1 226 3 61 3</u> 16-30-1 226 3 61 3		14-19-0         182         3         43         5           14-19-0         182         3         43         5
Receiving	No. Yards TD Long	Receiving	No. Yards TD Long
Tabor, Tyke	6 140 3 61 6 56 0 28	Rice, Kelvi	6 94 2 43 4 47 0 33
Haynes, Steele Seals, Raleigh	6 56 0 28 2 24 0 17	Quinn, AJ Orr, Julius	4 47 0 33 1 28 1 28
Coy, Andrew	1 5 0 5	Cruse, Hunter	1 12 0 12
Mayo, Myles	1 1 0 1	Oliphant, P.	1 3 0 3
Totals	16 226 3 61	Swinea, Griffin	1 -2 0 0
Punting	No. Yds Avg Long In20 TB	Totals Punting N	14 182 3 43 lo. Yds Avg Long In20 TB
Pledger, Ben	5 193 38.6 48 3 0	Vetetoe, Jared	5 168 33.6 43 1 0
Totals	5 193 38.6 48 3 0	TEAM	1 0 0.0 0 0 0
		Totals	6 168 28.0 43 1 0
Returns	Punt Kickoff Intercept No Yds LgNo Yds LgNo Yds Lg	Returns N	Punt Kickoff Intercept o Yds Lg No Yds Lg No Yds Lg
Tabor, Tyke			3 23 13 0 0 0 0 0 0
Verdung, Blaine			
Barksdale, J.	0 0 0 1 0 0 0 0	Cruse, Hunter	0 0 0 0 0 0 1 10 10
Pettigrew, B.	0 0 0 1 5 5 0 0 0	Totals	3 23 13 1 1 1 1 10 10
Haynes, Steele	0 0 0 2 27 27 0 0 0		
Totals	3 5 1 4 32 27 0 0 0		
Field goals	Qtr Time Dist Result	Field goals Q	tr Time Dist Result
Kickoffs	No. Yards Avg TB OB	Kickoffs N	lo. Yards Avg TB OB
Pledger, Ben	6 332 55.3 5 0	Rice, Kelvi	1 21 21.0 0 0
		Mathis, Roman	5 147 29.4 0 3
		Laird, Cole	3 104 34.7 0 0
	Run Rcv KR PR IR Total		Run Rcv KR PR IR Total
<u>All-purpose</u> Haynes, Steele	Run         Rcv         KR         PR         IR         Total           65         56         27         0         0         148		Run         Rcv         KR         PR         IR         Total           284         -2         0         0         0         282
Tabor, Tyke	0 140 0 1 0 141	Rice, Kelvi	0 94 0 23 0 117
Mayo, Myles	34 1 0 0 0 35	Quinn, AJ	6 47 0 0 0 53
Seals, Raleigh	0 24 0 0 0 24	Orr, Julius	3 28 1 0 0 32
5			

FUMBLES: USJ-Haynes, Steele 2-0; Tabor, Tyke 1-1; Seals, Raleigh 1-1; Smith, Andrew 1-1. Davidson Academy-Rice, Kelvi 1-1; TEAM 1-0.

### Defensive Statistics (Final) USJ vs Davidson Academy (Dec 3, 2020 at Cookeville, Tenn.)

# USJ	Solo	Ast	Total	Sacks-Yds	TFL-Yds	FF	FR-Yds	Int-Yds	BrUp	Blks	QBH
25 Haynes, Steele	7	6	10.0	-	4.0-14	-	-	-	1	-	-
28 Antwine, Logan	7	3	8.5	-	2.0-5	-	-	-	1	-	-
50 Jones, Josh	5	7	8.5	3.0-28	3.0-28	-	-	-	-	-	-
36 Coy, Andrew	5	3	6.5	-	-	-	-	-	-	-	-
64 Verdung, Blaine	2	6	5.0	2.0-17	2.0-17	-	-	-	-	1	-
16 Barnes, Parker	2	2	3.0	-	-	-	-	-	-	-	-
1 Tabor, Tyke	2	1	2.5	-	-	-	-	-	-	2	-
17 Phipps, Sawyer	2	0	2.0	-	1.0-9	-	-	-	-	-	-
45 Stamper, Nick	1	1	1.5	-	-	-	-	-	-	-	-
4 Hamm, Hudson	1	1	1.5	-	-	-	-	-	-	-	-
19 Morris, Drew	1	0	1.0	-	-	-	-	-	-	-	-
5 Mayo, Myles	0	2	1.0	-	-	-	-	-	-	-	-
70 Williams, Gabe	0	1	0.5	-	-	-	-	-	-	-	-
31 Finch, Kevin	0	1	0.5	-	-	-	-	-	-	-	-
<u>13 Jones, Brooks</u>	0	0	0.0	-	-	-	1-0	-	-	-	-
		~ .				-			-	-	~
Totals	35	34	52.0	5.0-45	12.0-73	0	1-0	0-0	2	3	0
lotals	35					0			_	-	0
# Davidson Academy	35 Solo		Total	Sacks-Yds	TFL-Yds	0	1-0 <u>FR-Yds</u>	0-0 Int-Yds	_	3 Blks	0 <u>QBH</u>
<ul><li># Davidson Academy</li><li>7 Ball, Kendyle</li></ul>	Solo 6		<u>Total</u> 8.0		TFL-Yds 2.0-5	0	FR-Yds -		_	-	0
<ul><li># Davidson Academy</li><li>7 Ball, Kendyle</li><li>34 Quinn, AJ</li></ul>	Solo	Ast 4 4	Total	<u>Sacks-Yds</u> 1.0-3 -	TFL-Yds 2.0-5 0.5-2	0			BrUp	-	0
<ul> <li># Davidson Academy</li> <li>7 Ball, Kendyle</li> <li>34 Quinn, AJ</li> <li>57 Brockman, Jalen</li> </ul>	Solo 6	Ast 4	<u>Total</u> 8.0 5.0 4.5	<u>Sacks-Yds</u> 1.0-3	TFL-Yds 2.0-5	FF - -	FR-Yds -		BrUp	-	0
<ul><li># Davidson Academy</li><li>7 Ball, Kendyle</li><li>34 Quinn, AJ</li></ul>	Solo 6 3	Ast 4 4	<u>Total</u> 8.0 5.0	<u>Sacks-Yds</u> 1.0-3 - 1.5-21 -	TFL-Yds 2.0-5 0.5-2	FF -	FR-Yds - 1-0 - -		BrUp	-	0
<ul> <li># Davidson Academy</li> <li>7 Ball, Kendyle</li> <li>34 Quinn, AJ</li> <li>57 Brockman, Jalen</li> </ul>	Solo 6 3 3	Ast 4 4 3	<u>Total</u> 8.0 5.0 4.5	<u>Sacks-Yds</u> 1.0-3 - 1.5-21	TFL-Yds 2.0-5 0.5-2 2.0-22	FF - -	<u>FR-Yds</u> - 1-0 -		BrUp	-	0
<ul> <li># Davidson Academy</li> <li>7 Ball, Kendyle</li> <li>34 Quinn, AJ</li> <li>57 Brockman, Jalen</li> <li>5 Orr, Julius</li> </ul>	Solo 6 3 3 4	Ast 4 3 0	Total 8.0 5.0 4.5 4.0	<u>Sacks-Yds</u> 1.0-3 - 1.5-21 -	TFL-Yds 2.0-5 0.5-2 2.0-22	FF - -	FR-Yds - 1-0 - -		BrUp	-	0
<ul> <li># Davidson Academy</li> <li>7 Ball, Kendyle</li> <li>34 Quinn, AJ</li> <li>57 Brockman, Jalen</li> <li>5 Orr, Julius</li> <li>6 Rice, Kelvi</li> </ul>	Solo 6 3 3 4 3	Ast 4 3 0 1	Total 8.0 5.0 4.5 4.0 3.5	<u>Sacks-Yds</u> 1.0-3 - 1.5-21 -	TFL-Yds 2.0-5 0.5-2 2.0-22 - 0.5-4	FF - - 2 -	FR-Yds - 1-0 - -	Int-Yds - - - - -	BrUp	-	0
<ul> <li># Davidson Academy</li> <li>7 Ball, Kendyle</li> <li>34 Quinn, AJ</li> <li>57 Brockman, Jalen</li> <li>5 Orr, Julius</li> <li>6 Rice, Kelvi</li> <li>13 Cruse, Hunter</li> </ul>	Solo 6 3 3 4 3 3 3 3	Ast 4 3 0 1 1	Total 8.0 5.0 4.5 4.0 3.5 3.5	Sacks-Yds 1.0-3 - 1.5-21 - 0.5-4 -	TFL-Yds 2.0-5 0.5-2 2.0-22 - 0.5-4 1.0-5	FF - - 2 -	FR-Yds - 1-0 - -	Int-Yds - - - - -	BrUp	-	0
<ul> <li># Davidson Academy</li> <li>7 Ball, Kendyle</li> <li>34 Quinn, AJ</li> <li>57 Brockman, Jalen</li> <li>5 Orr, Julius</li> <li>6 Rice, Kelvi</li> <li>13 Cruse, Hunter</li> <li>11 Walker, Darrell</li> </ul>	Solo 6 3 3 4 4 3 3 3 2	Ast 4 3 0 1 1 1	Total 8.0 5.0 4.5 4.0 3.5 3.5 2.5	Sacks-Yds 1.0-3 - 1.5-21 - 0.5-4 -	TFL-Yds 2.0-5 0.5-2 2.0-22 - 0.5-4 1.0-5 1.0-5	FF - - 2 -	FR-Yds - 1-0 - -	Int-Yds - - - - -	BrUp	-	0
<ul> <li># Davidson Academy</li> <li>7 Ball, Kendyle</li> <li>34 Quinn, AJ</li> <li>57 Brockman, Jalen</li> <li>5 Orr, Julius</li> <li>6 Rice, Kelvi</li> <li>13 Cruse, Hunter</li> <li>11 Walker, Darrell</li> <li>16 Owens, Rashad</li> </ul>	Solo 6 3 3 4 3 3 3 2 2 2	Ast 4 3 0 1 1 1 1 0	Total 8.0 5.0 4.5 4.0 3.5 3.5 2.5 2.0	Sacks-Yds 1.0-3 - 1.5-21 - 0.5-4 -	TFL-Yds 2.0-5 0.5-2 2.0-22 - 0.5-4 1.0-5 1.0-5	FF - - 2 -	FR-Yds - 1-0 - -	Int-Yds - - - - -	BrUp	-	0
<ul> <li><i>#</i> Davidson Academy</li> <li>7 Ball, Kendyle</li> <li>34 Quinn, AJ</li> <li>57 Brockman, Jalen</li> <li>5 Orr, Julius</li> <li>6 Rice, Kelvi</li> <li>13 Cruse, Hunter</li> <li>11 Walker, Darrell</li> <li>16 Owens, Rashad</li> <li>3 Roberts, Knox</li> </ul>	Solo 6 3 4 3 2 2 2 1	Ast 4 3 0 1 1 1 1 0 2	Total 8.0 5.0 4.5 4.0 3.5 3.5 2.5 2.0 2.0	Sacks-Yds 1.0-3 - 1.5-21 - 0.5-4 -	TFL-Yds 2.0-5 0.5-2 2.0-22 - 0.5-4 1.0-5 1.0-5	FF - - 2 -	FR-Yds - 1-0 - -	Int-Yds - - - - -	BrUp	-	0
<ul> <li><i>#</i> Davidson Academy</li> <li>7 Ball, Kendyle</li> <li>34 Quinn, AJ</li> <li>57 Brockman, Jalen</li> <li>5 Orr, Julius</li> <li>6 Rice, Kelvi</li> <li>13 Cruse, Hunter</li> <li>11 Walker, Darrell</li> <li>16 Owens, Rashad</li> <li>3 Roberts, Knox</li> <li>30 Mathews, Lance</li> </ul>	Solo 6 3 3 4 3 3 2 2 2 1 1	Ast 4 3 0 1 1 1 1 0 2 0	Total 8.0 5.0 4.5 4.0 3.5 3.5 2.5 2.0 2.0 1.0	Sacks-Yds 1.0-3 - 1.5-21 - 0.5-4 -	TFL-Yds 2.0-5 0.5-2 2.0-22 - 0.5-4 1.0-5 1.0-5	FF - - 2 -	FR-Yds - 1-0 - -	Int-Yds - - - - -	BrUp 1 - - - - - - - - - - - - - - - - - -	-	<u>OBH</u> - - 1 - - - - - - - - - - - - - - -
<ul> <li><i>#</i> Davidson Academy</li> <li>7 Ball, Kendyle</li> <li>34 Quinn, AJ</li> <li>57 Brockman, Jalen</li> <li>5 Orr, Julius</li> <li>6 Rice, Kelvi</li> <li>13 Cruse, Hunter</li> <li>11 Walker, Darrell</li> <li>16 Owens, Rashad</li> <li>3 Roberts, Knox</li> <li>30 Mathews, Lance</li> <li>88 Moss, Jaxson</li> </ul>	Solo 6 3 3 4 3 3 2 2 2 1 1 1 1	Ast 4 3 0 1 1 1 1 0 2 0 0 0	Total           8.0           5.0           4.5           4.0           3.5           2.5           2.0           2.0           1.0           1.0	Sacks-Yds 1.0-3 - 1.5-21 - 0.5-4 -	TFL-Yds 2.0-5 0.5-2 2.0-22 - 0.5-4 1.0-5 1.0-5	FF - - 2 -	FR-Yds - 1-0 - -	<u>Int-Yds</u>	BrUp 1 - - - - - - - - - - - - - - - - - -	-	<u>OBH</u> - - - - - - - - - - - - - - - - - - -
<ul> <li><i>#</i> Davidson Academy</li> <li>7 Ball, Kendyle</li> <li>34 Quinn, AJ</li> <li>57 Brockman, Jalen</li> <li>5 Orr, Julius</li> <li>6 Rice, Kelvi</li> <li>13 Cruse, Hunter</li> <li>11 Walker, Darrell</li> <li>16 Owens, Rashad</li> <li>3 Roberts, Knox</li> <li>30 Mathews, Lance</li> <li>88 Moss, Jaxson</li> <li>52 Muirhead, I.</li> </ul>	Solo 6 3 3 4 3 2 2 2 1 1 1 1 1 1 1	Ast 4 3 0 1 1 1 0 2 0 0 0 0 0	Total           8.0           5.0           4.5           4.0           3.5           2.5           2.0           1.0           1.0           1.0	Sacks-Yds 1.0-3 - 1.5-21 - 0.5-4 -	TFL-Yds 2.0-5 0.5-2 2.0-22 - 0.5-4 1.0-5 1.0-5	FF - - 2 -	FR-Yds - 1-0 - 1-16 - - - - - - - - - - - - - - - -	Int-Yds - - - - -	BrUp 1 - - - - - - - - - - - - - - - - - -	-	<u>OBH</u> - - 1 - - - - - - - - - - - - - - -

## Drive Chart (By Team) (Final) USJ vs Davidson Academy (Dec 3, 2020 at Cookeville, Tenn.)

			Drive S	Started		Driv	Consumed		
Team	Qtr	Spot	Time	Obtained	Spot	Time	How lost	PI - Yds	TOP
USJ	1st	U27	12:00	Kickoff	D00	10:09	*TOUCHDOWN	5 - 73	1:51.
USJ		D49	08:42	Punt	U49	06:32	Punt	3 - (2)	2:10
USJ		D47	05:01	Punt	D32	03:28	Punt	4 - 15	1:33
USJ		D41	00:00	Punt	D41	01:58	Fumble	0 - 0	0:00
USJ	2nd	U03	12:00	Punt	U10	10:46	Fumble	3 - 7	1:14
USJ		U44	10:09	Kickoff	D00	06:52	*TOUCHDOWN	6 - 56	3:17
USJ		D36	04:29	Punt	D00	03:44	<b>*TOUCHDOWN</b>	3 - 36	0:45.
USJ		U27	02:41	Kickoff	D37	01:21	Fumble	5 - 36	1:20
USJ		U32	00:06	Kickoff	U27	00:00	End of half	1 - (5)	0:06
USJ	3rd	U47	10:42	Punt	U30	09:33	Punt	2 - (17)	1:09
USJ		U44	06:27	Kickoff	D00	05:14	*TOUCHDOWN	3 - 56	1:13
USJ		U31	03:52	Kickoff	U32	02:36	Interception	3 - 1	1:16
USJ		U45	00:58	Kickoff	U45	00:00	Punt	3 - 0	0:58
USJ	4th	U35	10:44	Kickoff	U44	08:44	Downs	4 - 9	2:00
USJ		U35	07:37	Kickoff	U40	06:48	Punt	3 - 5	0:49
USJ		D19	06:48	Fumble	D25	05:59	Downs	4 - (6)	0:49.
USJ		D44	02:10	Downs	D00	01:30	*TOUCHDOWN	6 - 44	0:40

	1st	2nd	3rd	4th	1st	2nd	
USJ	Qtr	Qtr	Qtr	Qtr	Half	Half	Total
Time of possession	05:34	06:46	04:45	04:18	12:20	09:03	21:23
3rd down conversions	0-2	2-3	1-3	1-4	2-5	2-7	4-12
Average field position	U43	U34	U41	D49	U37	U46	U42
4th down conversions	0-0	0-0	0-0	0-2	0-0	0-2	0-2

Drive Started D							Drive	Drive Ended				onsum	ed		
Team	Qtr	Spot	Time		Obtai	ned	Spot	Tir	ne	How	lost		PI -	Yds	TOP
DAVIDA	1st	D20	10:09		Kickc	off	D26	08:	42	Punt			3 -	6	1:27
DAVIDA		D13	06:32		Punt		D04	05:	01	Punt			3 -	(9)	1:31
DAVIDA		D01	03:28		Punt		D06	01:	58	Punt			3 -	5	1:30
DAVIDA		D41	01:58		Fumb	ble	U43	00:	00	Punt			4 -	16	1:58
DAVIDA	2nd	U10	10:46		Fumb	ble	U00	10:	10	*TOL	ICHDO\	ΝN	2 -	10	0:36.
DAVIDA		D20	06:52		Kickc	off	D10	04:		Punt			3 -	(10)	2:23
DAVIDA		D20	03:44		Kickc	off	U00	02:	44		ICHDO\		4 -	80	1:00
DAVIDA		U47	01:21		Fumb	ble	U00	00:	06	*TOL	ICHDO\	ΝN	6 -	47	1:15
DAVIDA	3rd	D20	12:00	)	Kickc	off	U43	10:	42	Punt			5 -	37	1:18
DAVIDA		D32	09:33		Punt		U00	06:		*TOL	ICHDO\	ΝN	8 -	68	2:57.
DAVIDA		D20	05:14		Kickc	off	U00	03:			ICHDO\		4 -	00	1:22
DAVIDA		U29	02:36		Inter	ception	U00	00:		*TOL	ICHDO\	ΝN		29	1:38.
DAVIDA	4th	D33	12:00		Punt		U00	10:	44	*TOL	ICHDO\	ΝN	3 -	67	1:16 .
DAVIDA		U44	08:44		Dowr	าร	U00	07:	37	*TOL	ICHDO\	ΝN	4 -	44	1:07.
DAVIDA		D19	00:00	)	Punt		D19	06:		Fum	ble		0 -	0	0:00
DAVIDA		D25	05:59		Dowr	าร	D44	02:	10	Dow	ns		6 -	19	3:49
DAVIDA		D29	01:29		Kicko	off	D25	00:	00	End	of half		2 -	(4)	1:29
				15	+	2nd	3rd	I	4th		1st	2nc	4		
Davi	dson	Acadei	$m_{\lambda}$	Qt		Qtr	Qtr		Qtr	1	Half	Hal		Total	
		sessio		06:		05:14	05:5		07:42		1:40	13:3		25:19	_
	•	onversi		0-		0-2	3-4		07.42		0-6	3-5		3-11	
		Id posi		D1	•	0=2 D45	D41		D35		D32	D38		D34	
	•	onversi		0-		1-1	0-0		0-1		1-1	0-1		1-2	
1110		0.100.0	0110	0	0	• •	00							. ~	

## Drive Chart (By Quarter) (Final) USJ vs Davidson Academy (Dec 3, 2020 at Cookeville, Tenn.)

			Drive St	arted		Drive	e Ended	Consum	ned
Team	Qtr	Spot	Time	Obtained	Spot	Time	How lost	PI - Yds	TOP
USJ	1st	U27	12:00	Kickoff	D00	10:09	*TOUCHDOWN	5 - 73	1:51.
DAVIDA		D20	10:09	Kickoff	D26	08:42	Punt	3 - 6	1:27
USJ		D49	08:42	Punt	U49	06:32	Punt	3 - (2)	2:10
DAVIDA		D13	06:32	Punt	D04	05:01	Punt	3 - (9)	1:31
USJ		D47	05:01	Punt	D32	03:28	Punt	4 - 15	1:33
DAVIDA		D01	03:28	Punt	D06	01:58	Punt	3 - 5	1:30
USJ		D41	00:00	Punt	D41	01:58	Fumble	0 - 0	0:00
DAVIDA		D41	01:58	Fumble	U43	00:00	Punt	4 - 16	1:58
USJ	2nd	U03	12:00	Punt	U10	10:46	Fumble	3 - 7	1:14
DAVIDA		U10	10:46	Fumble	U00	10:10	*TOUCHDOWN	2 - 10	0:36.
USJ		U44	10:09	Kickoff	D00	06:52	*TOUCHDOWN	6 - 56	3:17
DAVIDA		D20	06:52	Kickoff	D10	04:29	Punt	3 - (10)	2:23
USJ		D36	04:29	Punt	D00	03:44	*TOUCHDOWN	3 - 36	0:45.
DAVIDA		D20	03:44	Kickoff	U00	02:44	*TOUCHDOWN	4 - 80	1:00
USJ		U27	02:41	Kickoff	D37	01:21	Fumble	5 - 36	1:20
DAVIDA		U47	01:21	Fumble	U00	00:06	*TOUCHDOWN	6 - 47	1:15
USJ		U32	00:06	Kickoff	U27	00:00	End of half	1 - (5)	0:06
DAVIDA	3rd	D20	12:00	Kickoff	U43	10:42	Punt	5 - 37	1:18
USJ		U47	10:42	Punt	U30	09:33	Punt	2 - (17)	1:09
DAVIDA		D32	09:33	Punt	U00	06:36	*TOUCHDOWN	8 - 68	2:57.
USJ		U44	06:27	Kickoff	D00	05:14	*TOUCHDOWN	3 - 56	1:13
DAVIDA		D20	05:14	Kickoff	U00	03:52	*TOUCHDOWN	4 - 80	1:22
USJ		U31	03:52	Kickoff	U32	02:36	Interception	3 - 1	1:16
DAVIDA		U29	02:36	Interception	U00	00:58	*TOUCHDOWN	5 - 29	1:38.
USJ		U45	00:58	Kickoff	U45	00:00	Punt	3 - 0	0:58
DAVIDA	4th	D33	12:00	Punt	U00	10:44	*TOUCHDOWN	3 - 67	1:16.
USJ		U35	10:44	Kickoff	U44	08:44	Downs	4 - 9	2:00
DAVIDA		U44	08:44	Downs	U00	07:37	*TOUCHDOWN	4 - 44	1:07.
USJ		U35	07:37	Kickoff	U40	06:48	Punt	3 - 5	0:49
DAVIDA		D19	00:00	Punt	D19	06:48	Fumble	0 - 0	0:00
USJ		D19	06:48	Fumble	D25	05:59	Downs	4 - (6)	0:49.
DAVIDA		D25	05:59	Downs	D44	02:10	Downs	6 - 19	3:49
USJ		D44	02:10	Downs	D00	01:30	<b>*TOUCHDOWN</b>	6 - 44	0:40
DAVIDA		D29	01:29	Kickoff	D25	00:00	End of half	2 - (4)	1:29

## Play-by-Play Summary (1st quarter) USJ vs Davidson Academy (Dec 3, 2020 at Cookeville, Tenn.)

Captains: Davidson Academy, AJ Quinn; USJ, Andrew Smith Blaine Verdung Davidson Academy wins toss & defers; USJ to receive, defend north goal
1-10 USJ 40 DAVIDAC ball on DAVIDAC40. Mathis, Roman kickoff 33 yards to the USJ27, fair catch by Horton, William.
1-10USJ 27Mayo, Myles rush for 5 yards to the USJ32 (Muirhead, I.).2-5USJ 32Smith, Andrew pass complete to Tabor, Tyke for 18 yards to the 50 yardline, 1ST DOWN USJP1
(Rice, Kelvi).
1-10 USJ 50 Smith, Andrew pass complete to Haynes, Steele for 26 yards to the DAVIDAC24, 1ST DOWN USJ P2 (Orr, Julius).
1-10 Davidac 24 Smith, Andrew pass complete to Haynes, Steele for 13 yards to the DAVIDAC11, 1ST DOWN P3 USJ, out-of-bounds (Orr, Julius).
1-10 Davidac 11 Haynes, Steele rush for 11 yards to the DAVIDACO, 1ST DOWN USJ, TOUCHDOWN, clock 10:09. R4 1-G Davidac 03 Pledger, Ben kick attempt good.
USJ 7, Davidson Academy 0
<i>5 plays, 73 yards, 1:51</i> Pledger, Ben kickoff 60 yards to the DAVIDAC0, touchback.
DAVIDSON ACADEMY drive start at 10:09.
<ul> <li>1-10 Davidac 20 Swinea, Griffin rush for loss of 2 yards to the DAVIDAC18 (Antwine, Logan).</li> <li>2-12 Davidac 18 Vetetoe, Jared pass complete to Quinn, AJ for 5 yards to the DAVIDAC23 (Haynes, Steele).</li> <li>3-7 Davidac 23 Vetetoe, Jared pass complete to Oliphant, P. for 3 yards to the DAVIDAC26 (Antwine,</li> </ul>
Logan). 4-4 Davidac 26 Vetetoe, Jared punt 23 yards to the DAVIDAC49, downed.
3 plays, 6 yards, 1:27
USJ drive start at 08:42. 1-10 Davidac 49 Smith, Andrew pass complete to Tabor, Tyke for 2 yards to the DAVIDAC47 (Quinn, AJ).
<ul> <li>2-8 Davidac 47 Smith, Andrew sacked for loss of 8 yards to the USJ45 (Rice, Kelvi; Brockman, Jalen).</li> <li>3-16 USJ 45 Mayo, Myles rush for 4 yards to the USJ49 (Rice, Kelvi).</li> </ul>
4-12 USJ 49 Pledger, Ben punt 38 yards to the DAVIDAC13, fair catch by Rice, Kelvi.
<i>3 plays, minus 2 yards, 2:10</i> DAVI DSON ACADEMY drive start at 06:32.
1-10 Davidac 13 Vetetoe, Jared pass incomplete to Quinn, AJ (Haynes, Steele).
2-10 Davidac 13 Vetetoe, Jared pass complete to Rice, Kelvi for loss of 3 yards to the DAVIDAC10 (Antwine, Logan).
<ul> <li>3-13 Davidac 10 Vetetoe, Jared sacked for loss of 6 yards to the DAVIDAC4 (Verdung, Blaine).</li> <li>4-19 Davidac 04 Vetetoe, Jared punt 43 yards to the DAVIDAC47, fair catch by Tabor, Tyke.</li> <li>3 plays, minus 9 yards, 1:31</li> </ul>
USJ drive start at 05:01.
1-10 Davidac 47 Haynes, Steele rush for 22 yards to the DAVIDAC25, 1ST DOWN USJ (Ball, Kendyle). R5 1-10 Davidac 25 Smith, Andrew pass incomplete to Coy, Andrew, QB hurry by Brockman, Jalen.
2-10 Davidac 25 Smith, Andrew pass incomplete to Haynes, Steele (Ball, Kendyle).
3-10 Davidac 25 Smith, Andrew pass complete to Haynes, Steele for loss of 7 yards to the DAVIDAC32 (Owens, Rashad).
4-17 Davidac 32 Pledger, Ben punt 31 yards to the DAVIDAC1, downed.
<i>4 plays, 15 yards, 1:33</i> DAVIDSON ACADEMY drive start at 03:28.
1-10 Davidac 01 Timeout Davidson Academy, clock 03:28.
1-10 Davidac 01 PENALTY DAVIDAC false start 0 yards to the DAVIDAC1. 1-10 Davidac 01 PENALTY DAVIDAC false start 0 yards to the DAVIDAC1.
1-10 Davidac 01 Swinea, Griffin rush for 3 yards to the DAVIDAC4 (Jones, Josh).
<ul> <li>2-7 Davidac 04 Swinea, Griffin rush for 2 yards to the DAVIDAC6 (Barnes, Parker).</li> <li>3-5 Davidac 06 Vetetoe, Jared pass incomplete to Quinn, AJ (Antwine, Logan).</li> </ul>
4-5 Davidac 06 Vetetoe, Jared punt 35 yards to the DAVIDAC41, Tabor, Tyke return 0 yards to the
DAVIDAC41, fumble by Tabor, Tyke recovered by DAVIDAC Castle, Caleb at DAVIDAC41. <i>3 plays, 5 yards, 1:30</i>
DAVIDSON ACADEMY drive start at 01:58.
1-10 Davidac 41 Vetetoe, Jared pass complete to Rice, Kelvi for 16 yards to the USJ43, 1ST DOWN DAVIDAC, P1 out-of-bounds (Phipps, Sawyer).
1-10 USJ 43 Swinea, Griffin rush for 2 yards to the USJ41 (Haynes, Steele; Jones, Josh).
<ul> <li>2-8 USJ 41 Vetetoe, Jared pass incomplete to Rice, Kelvi.</li> <li>3-8 USJ 41 Swinea, Griffin rush for loss of 2 yards to the USJ43 (Haynes, Steele).</li> </ul>
4-10 USJ 43 Vetetoe, Jared punt 41 yards to the USJ2, Tabor, Tyke return 1 yards to the USJ3 (Cruse, Hunter).
USJ drive start at 00:00.

END OF 1st QUARTER: USJ 7, Davidson Academy 0

## Play-by-Play Summary (1st quarter) USJ vs Davidson Academy (Dec 3, 2020 at Cookeville, Tenn.)

		Time		1st D	owns	5	Convers	sions			
Quarter Summary	Score	Poss	R	Р	Х	Т	3rd	4th	Rushing	Passing	Penalties
USJ	7	05:34	2	3	0	5	0-2	0-0	5-34	5-7-0-52	0-0
Davidson Academy	0	06:26	0	1	0	1	0-4	0-0	6-(-3)	4-7-0-21	2-0

### Quickie Statistics (1st quarter) USJ vs Davidson Academy (Dec 3, 2020 at Cookeville, Tenn.)

	USJ	DAVIDAC
Score	7	0
FIRST DOWNS	5	1
RUSHES-YARDS (NET)	5-34	63
PASSING YDS (NET)	52	21
Passes Att-Comp-Int	7-5-0	7-4-0
TOTAL OFFENSE PLAYS-YARDS	12-86	13-18
Fumble Returns-Yards	0-0	0-0
Punt Returns-Yards	2-1	0-0
Kickoff Returns-Yards	0-0	0-0
Interception Returns-Yards	0-0	0-0
Punts (Number-Avg)	2-34.5	4-35.5
Fumbles-Lost	1-1	0-0
Penalties-Yards	0-0	2-0
Possession Time	05:34	06:26
Third-Down Conversions	0 of 2	0 of 4
Fourth-Down Conversions	0 of 0	0 of 0

Davidson Academy

### USJ

Rushing Haynes, Steele Mayo, Myles Smith, Andrew	No. Gain Loss         Net         TD         Lg         Avg           2         33         0         33         1         22         16.5           2         9         0         9         0         5         4.5           1         0         8         -8         0         0         -8.0	<u>Rushing</u> Swinea, Griffin Vetetoe, Jared	No. Gain Loss         Net         TD         Lg         Avg           5         7         4         3         0         3         0.6           1         0         6         -6         0         0         -6.0
Passing Smith, Andrew	C-A-I         Yds         TD         Long         Sack           5-7-0         52         0         26         1	Passing Vetetoe, Jared	C-A-I Yds TD Long Sack 4-7-0 21 0 16 1
<u>Receiving</u> Haynes, Steele Tabor, Tyke	<u>No. Yards TD Long</u> 3 32 0 26 2 20 0 18	<u>Receiving</u> Rice, Kelvi Quinn, AJ Oliphant, P.	No.         Yards         TD         Long           2         13         0         16           1         5         0         5           1         3         0         3
<u>Punting</u> Pledger, Ben	No.         Yds         Avg         Long         In20         TB           2         69         34.5         38         2         0	Punting Vetetoe, Jared	No.YdsAvgLongIn20TB414235.54310
<u>Punt Returns</u> Tabor, Tyke	No. Yards TD Long 2 1 0 1	Punt Returns	No. Yards TD Long
Kick Returns	No. Yards TD Long	Kick Returns	No. Yards TD Long
Tackles Antwine, Logan Haynes, Steele Jones, Josh Phipps, Sawyer	UA-ATotalSacksTFL3-03.00.02.02-12.50.01.01-11.50.00.01-01.00.00.0	Tackles Rice, Kelvi Orr, Julius Cruse, Hunter Quinn, AJ	UA-ATotalSacksTFL2-12.50.50.52-02.00.00.01-01.00.00.01-01.00.00.0
<u>Qtr Time</u> 1st 10:09	Scoring Play USJ - Haynes, Steele 11 yd run (Pledge	r, Ben kick), 5-73 1:	<u>V-H</u> :51 7-0

## Play-by-Play Summary (2nd quarter) USJ vs Davidson Academy (Dec 3, 2020 at Cookeville, Tenn.)

	USU 0	03	Start of 2nd quarter, clock 12:00. Haynes, Steele rush for 8 yards to the USJ11 (Roberts, Knox).	
2-2	USJ	11	Smith, Andrew pass complete to Mayo, Myles for 1 yard to the USJ12 (Walker, Darrell; Quinn, AJ).	
3-1	USJ	12	Smith, Andrew rush for loss of 1 yard to the USJ11, fumble by Smith, Andrew recovered by DAVIDAC Quinn, AJ at USJ10.	
			<i>3 plays, 7 yards, 1:14</i>	
DAVII		USJ 10	VY drive start at 10:46. Timeout USJ, clock 10:46.	
		USJ 10	Quinn, AJ rush for 5 yards to the USJ5 (Jones, Josh).	
		USJ 05	Swinea, Griffin rush for 5 yards to the USJO, TOUCHDOWN, clock 10:10.	
	1-G	USJ 03	Laird, Cole kick attempt failed (blocked) (blocked by Tabor, Tyke).	
			USJ 7, Davidson Academy 6 2 plays, 10 yards, 0:37	
			Rice, Kelvi kickoff 21 yards to the USJ39, Pettigrew, B. return 5 yards to the USJ44.	
		tart at 1	0:09.	
	0 USJ		Mayo, Myles rush for 4 yards to the USJ48 (Ball, Kendyle; Quinn, AJ).	
	USJ 1 USJ		PENALTY USJ false start 5 yards to the USJ43. Smith, Andrew rush for loss of 3 yards to the USJ40 (Quinn, AJ;Brockman, Jalen).	
	4 USJ		Smith, Andrew rush for 16 yards to the DAVIDAC44, 1ST DOWN USJ.	R6
		vidac 44	Haynes, Steele rush for 11 yards to the DAVIDAC33, fumble forced by Orr, Julius, fumble	R7
			by Haynes, Steele recovered by USJ Haynes, Steele at DAVIDAC28, 1ST DOWN USJ.	
			PENALTY USJ false start (Tabor, Tyke) 5 yards to the DAVIDAC33.	
			Smith, Andrew pass incomplete to Haynes, Steele.	DO
		vidac 33	Smith, Andrew pass complete to Tabor, Tyke for 33 yards to the DAVIDACO, 1ST DOWN USJ, TOUCHDOWN, clock 06:52.	P8
1-G	Dav	ndac 03	Pledger, Ben kick attempt good. USJ 14, Davidson Academy 6	
			6 plays, 56 yards, 3:17	
			Pledger, Ben kickoff 60 yards to the DAVIDACO, touchback.	
DAVI			MY drive start at 06:52.	
			20 Vetetoe, Jared sacked for loss of 8 yards to the DAVIDAC12 (Jones, Josh).	
			<ul> <li>12 Orr, Julius rush for 3 yards to the DAVIDAC15 (Coy, Andrew; Haynes, Steele).</li> <li>15 Vetetoe, Jared sacked for loss of 5 yards to the DAVIDAC10 (Jones, Josh; Verdung, Blaine).</li> </ul>	
			10 Vetetoe, Jared punt 26 yards to the DAVIDAC36, downed.	
	7 20	Davidad	3 plays, minus 10 yards, 2:23	
		tart at C	)4:29.	
	0 Dav	vidac 36	Haynes, Steele rush for 2 yards to the DAVIDAC34 (Roberts, Knox; Ball, Kendyle).	
2-8	Dav	vidac 34	Smith, Andrew pass complete to Haynes, Steele for 28 yards to the DAVIDAC6, 1ST DOWN USJ,	P9
1-G	Day	idae 04	out-of-bounds (Brockman, Jalen). Mayo, Myles rush for 6 yards to the DAVIDACO, TOUCHDOWN, clock 03:44.	
1-G			Pledger, Ben kick attempt good.	
	Bui	1000 00	USJ 21, Davidson Academy 6	
			3 plays, 36 yards, 0:45	
			Pledger, Ben kickoff 60 yards to the DAVIDACO, touchback.	
DAVII			MY drive start at 03:44.	50
		Davidac USJ 48	20 Swinea, Griffin rush for 32 yards to the USJ48, 1ST DOWN DAVIDAC (Coy, Andrew). Vetetoe, Jared pass complete to Swinea, Griffin for loss of 2 yards to the 50 yardline	R2
	1-10	055 40	(Haynes, Steele).	
	2-12	Davidac		Р3
	1-10	USJ 38	Swinea, Griffin rush for 38 yards to the USJO, 1ST DOWN DAVIDAC, TOUCHDOWN, clock 02:44.	R4
	1-G	USJ 03	Swinea, Griffin pass attempt failed.	
			USJ 21, Davidson Academy 12	
			<i>4 plays, 80 yards, 1:03</i>	
USId	rive s	tart at C	Laird, Cole kickoff 33 yards to the USJ27, Haynes, Steele return 0 yards to the USJ27.	
	0 USJ		Smith, Andrew pass complete to Seals, Raleigh for 6 yards to the USJ33 (Quinn, AJ).	
2-4	USJ	33	Smith, Andrew pass incomplete to Seals, Raleigh.	
3-4			Haynes, Steele rush for 8 yards to the USJ41, 1ST DOWN USJ (Ball, Kendyle).	R10
1-1	0 USJ	41	Smith, Andrew pass complete to Tabor, Tyke for 4 yards to the USJ45, out-of-bounds	
∩ 4	1101	15	(Walker, Darrell).	
2-6	USJ	40	Smith, Andrew pass complete to Seals, Raleigh for 17 yards to the DAVIDAC38, fumble forced by Orr, Julius, fumble by Seals, Raleigh recovered by DAVIDAC Rice, Kelvi at	
			DAVIDAC37, Rice, Kelvi for 16 yards to the USJ47 (Coy, Andrew).	
			5 plays, 36 yards, 1:20	
DAVI			MY drive start at 01:21, DAVI DAC ball on USJ47.	
		USJ 47	Vetetoe, Jared pass complete to Quinn, AJ for 6 yards to the USJ41 (Haynes, Steele).	
	2-4	USJ 41	Vetetoe, Jared sacked for loss of 8 yards to the USJ49 (Jones, Josh).	

## Play-by-Play Summary (2nd quarter) USJ vs Davidson Academy (Dec 3, 2020 at Cookeville, Tenn.)

3-12 USJ 49 Vetetoe, Jared pass complete to Rice, Kelvi for 11 yards to the USJ38 (Coy, Andrew: Stamper, Nick).	
4-1 USJ 38 Vetetoe, Jared pass complete to Rice, Kelvi for 7 yards to the USJ31, 1ST DOWN DAVIDAC, PS out-of-bounds (Coy, Andrew).	5
1-10 USJ 31 Vetetoe, Jared rush for 3 yards to the USJ28, out-of-bounds (Antwine, Logan).	
2-7 USJ 28 Vetetoe, Jared pass complete to Orr, Julius for 28 yards to the USJ0, 1ST DOWN DAVIDAC, Pet TOUCHDOWN, clock 00:06.	6
1-G USJ 03 Laird, Cole kick attempt good.	
USJ 21, Davidson Academy 19	
6 plays, 47 yards, 1:15	

Laird, Cole kickoff 28 yards to the USJ32, Barksdale, J. return 0 yards to the USJ32.

USJ drive start at 00:06.

1-10 USJ 32 TEAM rush for loss of 5 yards to the USJ27.

LIIG		00.00	•								
				1	olay,	min	us 5 yar	ds, 0:0	16		
2-15 USJ 27 USJ	ball on USJ	140.			-		-				
	E۱	VD OF 2	nd Q	UAR	TER:	USJ	21, Da	vidsor	Academy 1	9	
		Time		1st D	owns	5	Conver	sions			
Quarter Summary	Score	Poss	R	Ρ	Х	Т	3rd	4th	Rushing	Passing	Penalties
USJ	14	06:42	3	2	0	5	2-3	0-0	10-50	6-8-0-90	2-10
Davidson Acaden	iy 19	05:18	2	3	0	5	0-2	1-1	9-65	6-6-0-62	0-0
	2										

## Quickie Statistics (Halftime) USJ vs Davidson Academy (Dec 3, 2020 at Cookeville, Tenn.)

	USJ	DAVIDAC
Score	21	19
FIRST DOWNS	10	6
RUSHES-YARDS (NET)	15-84	15-62
PASSING YDS (NET)	142	83
Passes Att-Comp-Int	15-11-0	13-10-0
TOTAL OFFENSE PLAYS-YARDS	30-226	28-145
Fumble Returns-Yards	0-0	1-16
Punt Returns-Yards	2-1	0-0
Kickoff Returns-Yards	3-5	0-0
Interception Returns-Yards	0-0	0-0
Punts (Number-Avg)	2-34.5	5-33.6
Fumbles-Lost	4-3	0-0
Penalties-Yards	2-10	2-0
Possession Time	12:16	11:44
Third-Down Conversions	2 of 5	0 of 6
Fourth-Down Conversions	0 of 0	1 of 1

Davidson Academy

#### USJ

000		Davideonniteadonny	
Rushing	No. Gain Loss Net TD Lg Avg	Rushing No. Gain Loss Net T	
Haynes, Steele	6 67 0 67 1 22 11.2		2 38 9.8
Mayo, Myles	4 19 0 19 1 6 4.8	Quinn, AJ 1 5 0 5	0 5 5.0
Smith, Andrew	4 16 13 3 0 16 0.8	Orr, Julius 1 3 0 3	0 3 3.0
TEAM	1 0 5 -5 0 0 -5.0		0 3 -4.8
Passing	C-A-I Yds TD Long Sack	Passing C-A-I Yds TD I	Long Sack
Smith, Andrew	11-15-0 142 1 33 1	Vetetoe, Jared 10-13-0 83 1	28 4
			20
Receiving	No. Yards TD Long	Receiving No. Yards TD Lo	ng
Haynes, Steele	4 60 0 28	Rice, Kelvi 4 31 0	16
Tabor, Tyke	4 57 1 33	Quinn, AJ 2 11 0	6
Seals, Raleigh	2 24 0 17		28
Mayo, Myles	1 1 0 1		12
mayor myroo			
Punting	<u>No. Yds Avg Long In20 TB</u>	Punting No. Yds Avg Long	<u>g In20 TB</u>
Pledger, Ben	2 69 34.5 38 2 0	Vetetoe, Jared 5 168 33.6 43	
-			
Punt Returns	No. Yards TD Long	Punt Returns No. Yards TD Lo	ng
Tabor, Tyke	2 1 0 1		
Kick Returns	No. Yards TD Long	Kick Returns No. Yards TD Loi	na
Haynes, Steele	1 0 0 0		<u>ig</u>
Barksdale, J.	1 0 0 0		
Dai KSuale, J.			
Tackles	UA-A Total Sacks TFL	Tackles UA-A Total Sacks	TFL
Haynes, Steele	4-2 5.0 0.0 2.0	Orr, Julius 4-0 4.0 0.0	0.0
Jones, Josh	4-2 5.0 2.5 2.5	Quinn, AJ 2-3 3.5 0.0	0.5
Antwine, Logan	4-0 4.0 0.0 2.0	Ball, Kendyle 2-2 3.0 0.0	0.0
Coy, Andrew	3-2 4.0 0.0 0.0	Rice, Kelvi 2-1 2.5 0.5	0.5
	32 1.0 0.0 0.0		0.0
Qtr Time	Scoring Play		V-H
1st 10:09	USJ - Haynes, Steele 11 yd run (Pledge	r, Ben kick), 5-73 1:51	7 - 0
2nd 10:10	DAVIDAC - Swinea, Griffin 5 yd run (Lai		7 - 6
06:52	USJ - Tabor, Tyke 33 yd pass from Smith, Andrew (Ple		14 - 6
03:44	USJ - Mayo, Myles 6 yd run (Pledger, Be		21 - 6
02:44	DAVIDAC - Swinea, Griffin 38 yd run (S		21 - 12
00:06	DAVIDAC - Orr, Julius 28 yd pass from Vetetoe, Jared		21 - 12
00.00	Draibito Off, Julius 20 yu puss nom veletoe, Juleu		21 1/

## Play-by-Play Summary (3rd quarter) USJ vs Davidson Academy (Dec 3, 2020 at Cookeville, Tenn.)

1-10	Davidac	Tyke), PENALTY USJ illegal block 10 yards to the USJ28, 1ST DOWN DAVIDAC.	R7 X9
1-10	USJ 28 USJ 28 USJ 25	1st and 10. Swinea, Griffin rush for 3 yards to the USJ25 (Haynes, Steele; Jones, Josh). Vetetoe, Jared sacked for loss of 18 yards to the USJ43 (Verdung, Blaine; Jones, Josh), PENALTY DAVIDAC intentional grounding (Vetetoe, Jared) 0 yards to the USJ43.	
3-25	USJ 43 USJ 43 USJ 43	3rd and 25. Vetetoe, Jared pass incomplete to Quinn, AJ. TEAM punt BLOCKED, recovered by USJ TEAM at USJ47 (blocked by Verdung, Blaine), out-of-bounds.	
		5 plays, 37 yards, 2:27	
1-10 USJ 1-10 USJ 1-10 USJ 1-10 USJ 1-15 USJ	47 47	USJ ball on USJ47. Clock 10:42. PENALTY USJ false start 5 yards to the USJ42. Smith, Andrew sacked for loss of 17 yards to the USJ25 (Brockman, Jalen), PENALTY USJ	
	05	intentional grounding (Smith, Andrew) 0 yards to the USJ25.	
2-32 USJ 2-32 USJ 3-27 USJ	25	2nd and 32. Smith, Andrew pass complete to Coy, Andrew for 5 yards to the USJ30 (Quinn, AJ). Pledger, Ben punt 48 yards to the DAVIDAC22, Rice, Kelvi return 10 yards to the DAVIDAC32, out-of-bounds (Hamm, Hudson; Finch, Kevin). <i>2 plays, minus 17 yards, 0:00</i>	
DAVIDSON	ACADEN	AY drive start at 09:33.	
1-10 2-8		32 Swinea, Griffin rush for 2 yards to the DAVIDAC34 (Jones, Josh; Verdung, Blaine).	R10 X11
	USJ 36 USJ 36	1st and 10. Swinea, Griffin rush for 12 yards to the USJ24, 1ST DOWN DAVIDAC (Antwine, Logan; Verdung, Blaine).	R12
1-10	USJ 24	Swinea, Griffin rush for 7 yards to the USJ17 (Stamper, Nick).	
	USJ 17	Swinea, Griffin rush for 2 yards to the USJ15 (Barnes, Parker).	
3-1 1-G	USJ 15 USJ 08	Vetetoe, Jared rush for 7 yards to the USJ8, 1ST DOWN DAVIDAC, out-of-bounds. Swinea, Griffin rush for 8 yards to the USJ0, TOUCHDOWN, clock 06:36.	R13
1-G	USJ 03	Laird, Cole kick attempt good.	
		Davidson Academy 26, USJ 21 8 plays, 68 yards, 3:06	
		Laird, Cole kickoff 43 yards to the USJ17, Haynes, Steele return 27 yards to the USJ44 (Moss, Jaxson).	
USJ drive s		Laird, Cole kickoff 43 yards to the USJ17, Haynes, Steele return 27 yards to the USJ44 (Moss, Jaxson). 6:27.	
USJ drive s 1-10 USJ 2-10 USJ	44	Laird, Cole kickoff 43 yards to the USJ17, Haynes, Steele return 27 yards to the USJ44 (Moss, Jaxson). 6:27. Haynes, Steele rush for no gain to the USJ44 (Ball, Kendyle; Quinn, AJ). Smith, Andrew pass complete to Haynes, Steele for loss of 5 yards to the USJ39,	
1-10 USJ 2-10 USJ 3-15 USJ	44 44 39	<ul> <li>Laird, Cole kickoff 43 yards to the USJ17, Haynes, Steele return 27 yards to the USJ44 (Moss, Jaxson).</li> <li>6:27.</li> <li>Haynes, Steele rush for no gain to the USJ44 (Ball, Kendyle; Quinn, AJ).</li> <li>Smith, Andrew pass complete to Haynes, Steele for loss of 5 yards to the USJ39, out-of-bounds (Walker, Darrell).</li> <li>Smith, Andrew pass complete to Tabor, Tyke for 61 yards to the DAVIDACO, 1ST DOWN USJ, TOUCHDOWN, clock 05:14.</li> </ul>	P11
1-10 USJ 2-10 USJ 3-15 USJ	44 44	<ul> <li>Laird, Cole kickoff 43 yards to the USJ17, Haynes, Steele return 27 yards to the USJ44 (Moss, Jaxson).</li> <li>6:27.</li> <li>Haynes, Steele rush for no gain to the USJ44 (Ball, Kendyle; Quinn, AJ).</li> <li>Smith, Andrew pass complete to Haynes, Steele for loss of 5 yards to the USJ39, out-of-bounds (Walker, Darrell).</li> <li>Smith, Andrew pass complete to Tabor, Tyke for 61 yards to the DAVIDACO, 1ST DOWN USJ, TOUCHDOWN, clock 05:14.</li> <li>Haynes, Steele rush attempt good.</li> </ul>	P11
1-10 USJ 2-10 USJ 3-15 USJ	44 44 39	<ul> <li>Laird, Cole kickoff 43 yards to the USJ17, Haynes, Steele return 27 yards to the USJ44 (Moss, Jaxson).</li> <li>6:27.</li> <li>Haynes, Steele rush for no gain to the USJ44 (Ball, Kendyle; Quinn, AJ).</li> <li>Smith, Andrew pass complete to Haynes, Steele for loss of 5 yards to the USJ39, out-of-bounds (Walker, Darrell).</li> <li>Smith, Andrew pass complete to Tabor, Tyke for 61 yards to the DAVIDACO, 1ST DOWN USJ, TOUCHDOWN, clock 05:14.</li> </ul>	P11
1-10 USJ 2-10 USJ 3-15 USJ 1-G Dav	44 44 39 <u>vidac 03</u>	Laird, Cole kickoff 43 yards to the USJ17, Haynes, Steele return 27 yards to the USJ44 (Moss, Jaxson). 6:27. Haynes, Steele rush for no gain to the USJ44 (Ball, Kendyle; Quinn, AJ). Smith, Andrew pass complete to Haynes, Steele for loss of 5 yards to the USJ39, out-of-bounds (Walker, Darrell). Smith, Andrew pass complete to Tabor, Tyke for 61 yards to the DAVIDACO, 1ST DOWN USJ, TOUCHDOWN, clock 05:14. Haynes, Steele rush attempt good. USJ 29, Davidson Academy 26 3 plays, 56 yards, 1:13 Pledger, Ben kickoff 60 yards to the DAVIDACO, touchback.	P11
1-10 USJ 2-10 USJ 3-15 USJ 1-G Dav DAVIDSON	44 44 39 <u>vidac 03</u>	Laird, Cole kickoff 43 yards to the USJ17, Haynes, Steele return 27 yards to the USJ44 (Moss, Jaxson). 6:27. Haynes, Steele rush for no gain to the USJ44 (Ball, Kendyle; Quinn, AJ). Smith, Andrew pass complete to Haynes, Steele for loss of 5 yards to the USJ39, out-of-bounds (Walker, Darrell). Smith, Andrew pass complete to Tabor, Tyke for 61 yards to the DAVIDACO, 1ST DOWN USJ, TOUCHDOWN, clock 05:14. Haynes, Steele rush attempt good. USJ 29, Davidson Academy 26 3 plays, 56 yards, 1:13 Pledger, Ben kickoff 60 yards to the DAVIDACO, touchback. AY drive start at 05:14. 20 Vetetoe, Jared pass complete to Quinn, AJ for 33 yards to the USJ47, 1ST DOWN DAVIDAC	P11
1-10 USJ 2-10 USJ 3-15 USJ 1-G Dav DAVIDSON 1-10	44 44 39 <u>vidac 03</u>	Laird, Cole kickoff 43 yards to the USJ17, Haynes, Steele return 27 yards to the USJ44 (Moss, Jaxson). 6:27. Haynes, Steele rush for no gain to the USJ44 (Ball, Kendyle; Quinn, AJ). Smith, Andrew pass complete to Haynes, Steele for loss of 5 yards to the USJ39, out-of-bounds (Walker, Darrell). Smith, Andrew pass complete to Tabor, Tyke for 61 yards to the DAVIDACO, 1ST DOWN USJ, TOUCHDOWN, clock 05:14. Haynes, Steele rush attempt good. USJ 29, Davidson Academy 26 3 plays, 56 yards, 1:13 Pledger, Ben kickoff 60 yards to the DAVIDACO, touchback. AY drive start at 05:14.	
1-10 USJ 2-10 USJ 3-15 USJ 1-G Dav DAVIDSON 1-10 1-10 2-7	44 44 39 <u>vidac 03</u> ACADEN Davidac USJ 47 USJ 44	Laird, Cole kickoff 43 yards to the USJ17, Haynes, Steele return 27 yards to the USJ44 (Moss, Jaxson). 6:27. Haynes, Steele rush for no gain to the USJ44 (Ball, Kendyle; Quinn, AJ). Smith, Andrew pass complete to Haynes, Steele for loss of 5 yards to the USJ39, out-of-bounds (Walker, Darrell). Smith, Andrew pass complete to Tabor, Tyke for 61 yards to the DAVIDACO, 1ST DOWN USJ, TOUCHDOWN, clock 05:14. Haynes, Steele rush attempt good. USJ 29, Davidson Academy 26 3 plays, 56 yards, 1:13 Pledger, Ben kickoff 60 yards to the DAVIDACO, touchback. /Y drive start at 05:14. 20 Vetetoe, Jared pass complete to Quinn, AJ for 33 yards to the USJ47, 1ST DOWN DAVIDAC (Mayo, Myles; Haynes, Steele). Vetetoe, Jared pass complete to Quinn, AJ for 3 yards to the USJ44 (Antwine, Logan). Vetetoe, Jared rush for 1 yard to the USJ43 (Antwine, Logan).	P14
1-10 USJ 2-10 USJ 3-15 USJ 1-G Dav DAVIDSON 1-10 1-10	44 44 39 <u>vidac 03</u> ACADEN Davidac USJ 47	Laird, Cole kickoff 43 yards to the USJ17, Haynes, Steele return 27 yards to the USJ44 (Moss, Jaxson). 6:27. Haynes, Steele rush for no gain to the USJ44 (Ball, Kendyle; Quinn, AJ). Smith, Andrew pass complete to Haynes, Steele for loss of 5 yards to the USJ39, out-of-bounds (Walker, Darrell). Smith, Andrew pass complete to Tabor, Tyke for 61 yards to the DAVIDACO, 1ST DOWN USJ, TOUCHDOWN, clock 05:14. Haynes, Steele rush attempt good. USJ 29, Davidson Academy 26 <i>3 plays, 56 yards, 1:13</i> Pledger, Ben kickoff 60 yards to the DAVIDACO, touchback. /Y drive start at 05:14. 20 Vetetoe, Jared pass complete to Quinn, AJ for 33 yards to the USJ47, 1ST DOWN DAVIDAC (Mayo, Myles; Haynes, Steele). Vetetoe, Jared pass complete to Quinn, AJ for 3 yards to the USJ44 (Antwine, Logan).	
1-10 USJ 2-10 USJ 3-15 USJ 1-G Dav DAVIDSON 1-10 1-10 2-7	44 44 39 <u>vidac 03</u> ACADEN Davidac USJ 47 USJ 44	Laird, Cole kickoff 43 yards to the USJ17, Haynes, Steele return 27 yards to the USJ44 (Moss, Jaxson). 6:27. Haynes, Steele rush for no gain to the USJ44 (Ball, Kendyle; Quinn, AJ). Smith, Andrew pass complete to Haynes, Steele for loss of 5 yards to the USJ39, out-of-bounds (Walker, Darrell). Smith, Andrew pass complete to Tabor, Tyke for 61 yards to the DAVIDACO, 1ST DOWN USJ, TOUCHDOWN, clock 05:14. Haynes, Steele rush attempt good. USJ 29, Davidson Academy 26 3 plays, 56 yards, 1:13 Pledger, Ben kickoff 60 yards to the DAVIDACO, touchback. /Y drive start at 05:14. 20 Vetetoe, Jared pass complete to Quinn, AJ for 33 yards to the USJ47, 1ST DOWN DAVIDAC (Mayo, Myles; Haynes, Steele). Vetetoe, Jared pass complete to Quinn, AJ for 3 yards to the USJ44 (Antwine, Logan). Vetetoe, Jared pass complete to Rice, Kelvi for 43 yards to the USJ0, 1ST DOWN DAVIDAC, TOUCHDOWN, clock 03:52. PENALTY DAVIDAC unsportsmanlike conduct 15 yards to the USJ18.	P14
1-10 USJ 2-10 USJ 3-15 USJ <u>1-G Dav</u> DAVIDSON 1-10 2-7 3-6 1-G	44 44 39 ACADEN Davidac USJ 47 USJ 44 USJ 43 USJ 03	Laird, Cole kickoff 43 yards to the USJ17, Haynes, Steele return 27 yards to the USJ44 (Moss, Jaxson). 6:27. Haynes, Steele rush for no gain to the USJ44 (Ball, Kendyle; Quinn, AJ). Smith, Andrew pass complete to Haynes, Steele for loss of 5 yards to the USJ39, out-of-bounds (Walker, Darrell). Smith, Andrew pass complete to Tabor, Tyke for 61 yards to the DAVIDACO, 1ST DOWN USJ, TOUCHDOWN, clock 05:14. Haynes, Steele rush attempt good. USJ 29, Davidson Academy 26 3 plays, 56 yards, 1:13 Pledger, Ben kickoff 60 yards to the DAVIDACO, touchback. AY drive start at 05:14. 20 Vetetoe, Jared pass complete to Quinn, AJ for 33 yards to the USJ47, 1ST DOWN DAVIDAC (Mayo, Myles; Haynes, Steele). Vetetoe, Jared pass complete to Quinn, AJ for 3 yards to the USJ44 (Antwine, Logan). Vetetoe, Jared pass complete to Rice, Kelvi for 43 yards to the USJ0, 1ST DOWN DAVIDAC, TOUCHDOWN, clock 03:52. PENALTY DAVIDAC unsportsmanlike conduct 15 yards to the USJ18. Laird, Cole kick attempt failed (blocked) (blocked by Tabor, Tyke). Davidson Academy 32, USJ 29	P14
1-10 USJ 2-10 USJ 3-15 USJ <u>1-G Dav</u> DAVIDSON 1-10 2-7 3-6 1-G	44 44 39 ACADEN Davidac USJ 47 USJ 44 USJ 43 USJ 03	Laird, Cole kickoff 43 yards to the USJ17, Haynes, Steele return 27 yards to the USJ44 (Moss, Jaxson). 6:27. Haynes, Steele rush for no gain to the USJ44 (Ball, Kendyle; Quinn, AJ). Smith, Andrew pass complete to Haynes, Steele for loss of 5 yards to the USJ39, out-of-bounds (Walker, Darrell). Smith, Andrew pass complete to Tabor, Tyke for 61 yards to the DAVIDACO, 1ST DOWN USJ, TOUCHDOWN, clock 05:14. Haynes, Steele rush attempt good. USJ 29, Davidson Academy 26 <i>3 plays, 56 yards, 1:13</i> Pledger, Ben kickoff 60 yards to the DAVIDACO, touchback. AY drive start at 05:14. 20 Vetetoe, Jared pass complete to Quinn, AJ for 33 yards to the USJ47, 1ST DOWN DAVIDAC (Mayo, Myles; Haynes, Steele). Vetetoe, Jared pass complete to Quinn, AJ for 3 yards to the USJ44 (Antwine, Logan). Vetetoe, Jared pass complete to Rice, Kelvi for 43 yards to the USJ0, 1ST DOWN DAVIDAC, TOUCHDOWN, clock 03:52. PENALTY DAVIDAC unsportsmanlike conduct 15 yards to the USJ18. Laird, Cole kick attempt failed (blocked) (blocked by Tabor, Tyke). Davidson Academy 32, USJ 29 <i>4 plays, 80 yards, 1:22</i>	P14
1-10 USJ 2-10 USJ 3-15 USJ <u>1-G Dav</u> DAVIDSON 1-10 2-7 3-6 1-G	44 44 39 ACADEN Davidac USJ 47 USJ 44 USJ 43 USJ 03 USJ 18	Laird, Cole kickoff 43 yards to the USJ17, Haynes, Steele return 27 yards to the USJ44 (Moss, Jaxson). 6:27. Haynes, Steele rush for no gain to the USJ44 (Ball, Kendyle; Quinn, AJ). Smith, Andrew pass complete to Haynes, Steele for loss of 5 yards to the USJ39, out-of-bounds (Walker, Darrell). Smith, Andrew pass complete to Tabor, Tyke for 61 yards to the DAVIDACO, 1ST DOWN USJ, TOUCHDOWN, clock 05:14. Haynes, Steele rush attempt good. USJ 29, Davidson Academy 26 <i>3 plays, 56 yards, 1:13</i> Pledger, Ben kickoff 60 yards to the DAVIDACO, touchback. MY drive start at 05:14. 20 Vetetoe, Jared pass complete to Quinn, AJ for 33 yards to the USJ47, 1ST DOWN DAVIDAC (Mayo, Myles; Haynes, Steele). Vetetoe, Jared pass complete to Quinn, AJ for 3 yards to the USJ44 (Antwine, Logan). Vetetoe, Jared pass complete to Rice, Kelvi for 43 yards to the USJ0, 1ST DOWN DAVIDAC, TOUCHDOWN, clock 03:52. PENALTY DAVIDAC unsportsmanlike conduct 15 yards to the USJ18. Laird, Cole kick attempt failed (blocked) (blocked by Tabor, Tyke). Davidson Academy 32, USJ 29 <i>4 plays, 80 yards, 1:22</i> Mathis, Roman kickoff 29 yards to the USJ31, fair catch by Walker, Will.	P14
1-10 USJ 2-10 USJ 3-15 USJ <u>1-G Dav</u> DAVI DSON 1-10 2-7 3-6 1-G 1-G USJ drive s 1-10 USJ	44 44 39 ACADEN Davidac USJ 47 USJ 44 USJ 43 USJ 03 USJ 18 tart at 0	Laird, Cole kickoff 43 yards to the USJ17, Haynes, Steele return 27 yards to the USJ44 (Moss, Jaxson). 6:27. Haynes, Steele rush for no gain to the USJ44 (Ball, Kendyle; Quinn, AJ). Smith, Andrew pass complete to Haynes, Steele for loss of 5 yards to the USJ39, out-of-bounds (Walker, Darrell). Smith, Andrew pass complete to Tabor, Tyke for 61 yards to the DAVIDACO, 1ST DOWN USJ, TOUCHDOWN, clock 05:14. Haynes, Steele rush attempt good. USJ 29, Davidson Academy 26 3 plays, 56 yards, 1:13 Pledger, Ben kickoff 60 yards to the DAVIDACO, touchback. AY drive start at 05:14. 20 Vetetoe, Jared pass complete to Quinn, AJ for 33 yards to the USJ47, 1ST DOWN DAVIDAC (Mayo, Myles; Haynes, Steele). Vetetoe, Jared pass complete to Quinn, AJ for 3 yards to the USJ44 (Antwine, Logan). Vetetoe, Jared pass complete to Rice, Kelvi for 43 yards to the USJ0, 1ST DOWN DAVIDAC, TOUCHDOWN, clock 03:52. PENALTY DAVIDAC unsportsmanlike conduct 15 yards to the USJ18. Laird, Cole kick attempt failed (blocked) (blocked by Tabor, Tyke). Davidson Academy 32, USJ 29 4 plays, 80 yards, 1:22 Mathis, Roman kickoff 29 yards to the USJ31, fair catch by Walker, Will. 3:52.	P14
1-10 USJ 2-10 USJ 3-15 USJ <u>1-G Dav</u> DAVI DSON 1-10 2-7 3-6 1-G 1-G USJ drive s	ACADEN Davidac 03 USJ 47 USJ 44 USJ 03 USJ 18 USJ 18 tart at 0 31	Laird, Cole kickoff 43 yards to the USJ17, Haynes, Steele return 27 yards to the USJ44 (Moss, Jaxson). 6:27. Haynes, Steele rush for no gain to the USJ44 (Ball, Kendyle; Quinn, AJ). Smith, Andrew pass complete to Haynes, Steele for loss of 5 yards to the USJ39, out-of-bounds (Walker, Darrell). Smith, Andrew pass complete to Tabor, Tyke for 61 yards to the DAVIDACO, 1ST DOWN USJ, TOUCHDOWN, clock 05:14. Haynes, Steele rush attempt good. USJ 29, Davidson Academy 26 <i>3 plays, 56 yards, 1:13</i> Pledger, Ben kickoff 60 yards to the DAVIDACO, touchback. MY drive start at 05:14. 20 Vetetoe, Jared pass complete to Quinn, AJ for 33 yards to the USJ47, 1ST DOWN DAVIDAC (Mayo, Myles; Haynes, Steele). Vetetoe, Jared pass complete to Quinn, AJ for 3 yards to the USJ44 (Antwine, Logan). Vetetoe, Jared pass complete to Rice, Kelvi for 43 yards to the USJ0, 1ST DOWN DAVIDAC, TOUCHDOWN, clock 03:52. PENALTY DAVIDAC unsportsmanlike conduct 15 yards to the USJ18. Laird, Cole kick attempt failed (blocked) (blocked by Tabor, Tyke). Davidson Academy 32, USJ 29 <i>4 plays, 80 yards, 1:22</i> Mathis, Roman kickoff 29 yards to the USJ1, fair catch by Walker, Will. 3:52.	P14

3 plays, 1 yard, 1:16

## Play-by-Play Summary (3rd quarter) USJ vs Davidson Academy (Dec 3, 2020 at Cookeville, Tenn.)

DAVIDSON	ACADEMY	drive start at 02:36.	
1-10	USJ 29	Timeout Davidson Academy, clock 02:36.	
1-10	USJ 29	Swinea, Griffin rush for 16 yards to the USJ13, 1ST DOWN DAVIDAC (Coy, Andrew).	R16
1-10	USJ 13	Quinn, AJ rush for 1 yard to the USJ12 (Antwine, Logan; Verdung, Blaine).	
2-9	USJ 12	Swinea, Griffin rush for 7 yards to the USJ5 (Verdung, Blaine; Jones, Josh).	
3-2	USJ 05	Swinea, Griffin rush for 4 yards to the USJ1, 1ST DOWN DAVIDAC (Haynes, Steele; Jones, Josh).	R17
1-G	USJ 01	Swinea, Griffin rush for 1 yard to the USJ0, TOUCHDOWN, clock 00:58.	
1-G	USJ 03	Laird, Cole kick attempt good.	
		Davidson Academy 39, USJ 29	
		5 plays, 29 yards, 1:38	

Mathis, Roman kickoff 20 yards to the USJ40, out-of-bounds, USJ ball on USJ40, PENALTY DAVIDAC illegal procedure 5 yards to the USJ45, 1st and 10, USJ ball on USJ45.

USJ drive start at 00:58.

1-10 USJ 45	Smith, Andrew rush	for no gain to the USJ45	Owens, Rashad)
1 10 000 10		for the gain to the bos to	

2-10 USJ 45 Smith, Andrew pass incomplete to Coy, Andrew.

3-10 USJ 45 Smith, Andrew pass incomplete to Seals, Raleigh.

4-10 USJ 45 Pledger, Ben punt 35 yards to the DAVIDAC20, Rice, Kelvi return 13 yards to the DAVIDAC33 (Hamm, Hudson).

DAVIDSON ACADEMY drive start at 00:00.

END OF 3rd QUARTER: Davidson Academy 39, USJ 29											
		Time		1st D	own	S	Conve	rsions			
Quarter Summary	Score	Poss	R	Р	Х	Т	3rd	4th	Rushing	Passing	Penalties
USJ	8	03:27	0	1	0	1	1-3	0-0	4-(-17)	4-7-1-62	4-20
Davidson Academy	20	06:06	7	2	2	11	3-4	0-0	18-120	3-4-0-79	3-20

3 plays, 0 yards, 0:58

### Quickie Statistics (3rd quarter) USJ vs Davidson Academy (Dec 3, 2020 at Cookeville, Tenn.)

	USJ	DAVIDAC
Score	29	39
FIRST DOWNS	11	17
RUSHES-YARDS (NET)	19-67	33-182
PASSING YDS (NET)	204	162
Passes Att-Comp-Int	22-15-1	17-13-0
TOTAL OFFENSE PLAYS-YARDS	41-271	50-344
Fumble Returns-Yards	0-0	1-16
Punt Returns-Yards	3-5	2-23
Kickoff Returns-Yards	4-32	0-0
Interception Returns-Yards	0-0	1-10
Punts (Number-Avg)	4-38.0	6-28.0
Fumbles-Lost	4-3	0-0
Penalties-Yards	6-30	5-20
Possession Time	15:43	17:50
Third-Down Conversions	3 of 8	3 of 10
Fourth-Down Conversions	0 of 0	1 of 1

Davidson Academy

#### USJ

Rushing	No. Gain Loss Net TD Lg Avg	Rushing No. Gain Loss Net TD Lg Avg
Haynes, Steele	7 67 0 67 1 22 9.6	Swinea, Griffin 21 194 4 190 4 38 9.0
Mayo, Myles	5 19 0 19 1 6 3.8	Quinn, AJ         2         6         0         6         0         5         3.0
TEAM	1 0 5 -5 0 0 -5.0	Orr, Julius 1 3 0 3 0 3 3.0
Smith, Andrew	6 16 30 -14 0 16 -2.3	Vetetoe, Jared 9 28 45 -17 0 17 -1.9
Passing	C-A-I Yds TD Long Sack	Passing C-A-I Yds TD Long Sack
Smith, Andrew	15-22-1 204 2 61 2	Vetetoe, Jared 13-17-0 162 2 43 5
Receiving	No. Yards TD Long	Receiving No. Yards TD Long
Haynes, Steele	6 56 0 28	Rice, Kelvi 5 74 1 43
Tabor, Tyke	5 118 2 61	Quinn, AJ 4 47 0 33
Seals, Raleigh	2 24 0 17	Orr, Julius 1 28 1 28
Coy, Andrew	1 5 0 5	Cruse, Hunter 1 12 0 12
, , , , , , , , , , , , , , , , , , ,		
Punting	<u>No. Yds Avg Long In20 TB</u>	Punting No. Yds Avg Long In20 TB
Pledger, Ben	4 152 38.0 48 2 0	Vetetoe, Jared 5 168 33.6 43 1 0
		TEAM 1 0 0.0 0 0
Punt Returns	No. Yards TD Long	Punt Returns No. Yards TD Long
Tabor, Tyke	2 1 0 1	Rice, Kelvi 2 23 0 13
Verdung, Blaine	1 4 0 0	
Kick Doturno		Kiele Determine Man Versile TD Large
Kick Returns	No. Yards TD Long	Kick Returns No. Yards TD Long
Haynes, Steele	2 27 0 27	KICK RETURNS NO. Yards ID Long
		KICK RETURNS INO. Yards ID Long
Haynes, Steele Barksdale, J.	2 27 0 27 1 0 0 0	
Haynes, Steele Barksdale, J. Tackles	2 27 0 27 1 0 0 0 UA-A Total Sacks TFL	Tackles UA-A Total Sacks TFL
Haynes, Steele Barksdale, J. <u>Tackles</u> Antwine, Logan	2 27 0 27 1 0 0 0 <u>UA-A Total Sacks TFL</u> 7-2 8.0 0.0 2.0	Tackles UA-A Total Sacks TFL Quinn, AJ 3-4 5.0 0.0 0.5
Haynes, Steele Barksdale, J. <u>Tackles</u> Antwine, Logan Jones, Josh	2         27         0         27           1         0         0         0           UA-A         Total         Sacks         TFL           7-2         8.0         0.0         2.0           4-7         7.5         3.0         3.0	Tackles         UA-A         Total         Sacks         TFL           Quinn, AJ         3-4         5.0         0.0         0.5           Ball, Kendyle         3-3         4.5         0.0         0.0
Haynes, Steele Barksdale, J. <u>Tackles</u> Antwine, Logan Jones, Josh Haynes, Steele	2         27         0         27           1         0         0         0           UA-A         Total         Sacks         TFL           7-2         8.0         0.0         2.0           4-7         7.5         3.0         3.0           4-6         7.0         0.0         2.0	Tackles         UA-A         Total         Sacks         TFL           Quinn, AJ         3-4         5.0         0.0         0.5           Ball, Kendyle         3-3         4.5         0.0         0.0           Orr, Julius         4-0         4.0         0.0         0.0
Haynes, Steele Barksdale, J. <u>Tackles</u> Antwine, Logan Jones, Josh	2         27         0         27           1         0         0         0           UA-A         Total         Sacks         TFL           7-2         8.0         0.0         2.0           4-7         7.5         3.0         3.0	Tackles         UA-A         Total         Sacks         TFL           Quinn, AJ         3-4         5.0         0.0         0.5           Ball, Kendyle         3-3         4.5         0.0         0.0
Haynes, Steele Barksdale, J. <u>Tackles</u> Antwine, Logan Jones, Josh Haynes, Steele	2         27         0         27           1         0         0         0           UA-A         Total         Sacks         TFL           7-2         8.0         0.0         2.0           4-7         7.5         3.0         3.0           4-6         7.0         0.0         2.0           5-2         6.0         0.0         0.0           Scoring Play         5         5         5	Tackles         UA-A         Total         Sacks         TFL           Quinn, AJ         3-4         5.0         0.0         0.5           Ball, Kendyle         3-3         4.5         0.0         0.0           Orr, Julius         4-0         4.0         0.0         0.0           Rice, Kelvi         3-1         3.5         0.5         0.5
Haynes, Steele Barksdale, J. <u>Tackles</u> Antwine, Logan Jones, Josh Haynes, Steele Coy, Andrew	2         27         0         27           1         0         0         0           UA-A         Total         Sacks         TFL           7-2         8.0         0.0         2.0           4-7         7.5         3.0         3.0           4-6         7.0         0.0         2.0           5-2         6.0         0.0         0.0           Scoring Play         5         5         5	Tackles         UA-A         Total         Sacks         TFL           Quinn, AJ         3-4         5.0         0.0         0.5           Ball, Kendyle         3-3         4.5         0.0         0.0           Orr, Julius         4-0         4.0         0.0         0.0           Rice, Kelvi         3-1         3.5         0.5         0.5
Haynes, Steele Barksdale, J. <u>Tackles</u> Antwine, Logan Jones, Josh Haynes, Steele Coy, Andrew <u>Otr Time</u>	2         27         0         27           1         0         0         0           UA-A         Total         Sacks         TFL           7-2         8.0         0.0         2.0           4-7         7.5         3.0         3.0           4-6         7.0         0.0         2.0           5-2         6.0         0.0         0.0           Scoring Play         USJ - Haynes, Steele 11 yd run (Pledgel	Tackles         UA-A         Total         Sacks         TFL           Quinn, AJ         3-4         5.0         0.0         0.5           Ball, Kendyle         3-3         4.5         0.0         0.0           Orr, Julius         4-0         4.0         0.0         0.0           Rice, Kelvi         3-1         3.5         0.5         0.5           V-H
Haynes, Steele Barksdale, J. <u>Tackles</u> Antwine, Logan Jones, Josh Haynes, Steele Coy, Andrew <u>Qtr Time</u> 1st 10:09	2         27         0         27           1         0         0         0           UA-A         Total         Sacks         TFL           7-2         8.0         0.0         2.0           4-7         7.5         3.0         3.0           4-6         7.0         0.0         2.0           5-2         6.0         0.0         0.0           Scoring Play         USJ - Haynes, Steele 11 yd run (Pledge           DAVIDAC - Swinea, Griffin 5 yd run (Lai	Tackles         UA-A         Total         Sacks         TFL           Quinn, AJ         3-4         5.0         0.0         0.5           Ball, Kendyle         3-3         4.5         0.0         0.0           Orr, Julius         4-0         4.0         0.0         0.0           Rice, Kelvi         3-1         3.5         0.5         0.5           V-H           r, Ben kick), 5-73 1:51         7 - 0           rd, Cole kick blockd), 2-10 0:37         7 - 6
Haynes, Steele Barksdale, J. <u>Tackles</u> Antwine, Logan Jones, Josh Haynes, Steele Coy, Andrew <u>Otr Time</u> 1st 10:09 2nd 10:10 06:52	2         27         0         27           1         0         0         0           UA-A         Total         Sacks         TFL           7-2         8.0         0.0         2.0           4-7         7.5         3.0         3.0           4-6         7.0         0.0         2.0           5-2         6.0         0.0         0.0           Scoring Play         USJ - Haynes, Steele 11 yd run (Pledgel DAVIDAC - Swinea, Griffin 5 yd run (Lai USJ - Tabor, Tyke 33 yd pass from Smith, Andrew (Pledgel DAVIDAC - Swinea, Griffin 5 yd run (Lai USJ - Tabor, Tyke 33 yd pass from Smith, Andrew (Pledgel DAVIDAC - Swinea, Griffin 5 yd run (Lai USJ - Tabor, Tyke 33 yd pass from Smith, Andrew (Pledgel DAVIDAC - Swinea, Griffin 5 yd run (Lai USJ - Tabor, Tyke 33 yd pass from Smith, Andrew (Pledgel DAVIDAC - Swinea, Griffin 5 yd run (Lai USJ - Tabor, Tyke 33 yd pass from Smith, Andrew (Pledgel DAVIDAC - Swinea, Griffin 5 yd run (Lai USJ - Tabor, Tyke 33 yd pass from Smith, Andrew (Pledgel DAVIDAC - Swinea, Griffin 5 yd run (Lai USJ - Tabor, Tyke 33 yd pass from Smith, Andrew (Pledgel DAVIDAC - Swinea, Griffin 5 yd run (Lai USJ - Tabor, Tyke 33 yd pass from Smith, Andrew (Pledgel DAVIDAC - Swinea, Griffin 5 yd run (Lai USJ - Tabor, Tyke 33 yd pass from Smith, Andrew (Pledgel DAVIDAC - Swinea, Griffin 5 yd run (Lai USJ - Tabor, Tyke 33 yd pass from Smith, Andrew (Pledgel DAVIDAC - Swinea, Griffin 5 yd run (Lai USJ - Tabor, Tyke 33 yd pass from Smith (Lai USJ - Tabor, Tyke 33 yd pass from Smith (Lai USJ - Tabor, Tyke 33 yd pass from Smith (Lai USJ - Tabor, Tyke 33 yd pass from Smith (Lai USJ - Tabor, Tyke 33 yd pass from Smith (Lai USJ -	Tackles         UA-A         Total         Sacks         TFL           Quinn, AJ         3-4         5.0         0.0         0.5           Ball, Kendyle         3-3         4.5         0.0         0.0           Orr, Julius         4-0         4.0         0.0         0.0           Rice, Kelvi         3-1         3.5         0.5         0.5           V-H           r, Ben kick), 5-73 1:51         7 - 0           rd, Cole kick blockd), 2-10 0:37         7 - 6           Idger, Ben kick), 6-56 3:17         14 - 6
Haynes, Steele Barksdale, J. <u>Tackles</u> Antwine, Logan Jones, Josh Haynes, Steele Coy, Andrew <u>Otr Time</u> 1st 10:09 2nd 10:10 06:52 03:44	2         27         0         27           1         0         0         0           UA-A         Total         Sacks         TFL           7-2         8.0         0.0         2.0           4-7         7.5         3.0         3.0           4-6         7.0         0.0         2.0           5-2         6.0         0.0         0.0           Scoring Play         USJ - Haynes, Steele 11 yd run (Pledger           DAVIDAC - Swinea, Griffin 5 yd run (Lai         USJ - Tabor, Tyke 33 yd pass from Smith, Andrew (Pledger, Berger, Be	$\begin{array}{c c c c c c c c c c c c c c c c c c c $
Haynes, Steele Barksdale, J. <u>Tackles</u> Antwine, Logan Jones, Josh Haynes, Steele Coy, Andrew <u>Otr Time</u> 1st 10:09 2nd 10:10 06:52 03:44 02:44	2         27         0         27           1         0         0         0           UA-A         Total         Sacks         TFL           7-2         8.0         0.0         2.0           4-7         7.5         3.0         3.0           4-6         7.0         0.0         2.0           5-2         6.0         0.0         0.0           Scoring Play         USJ - Haynes, Steele 11 yd run (Pledger           DAVIDAC - Swinea, Griffin 5 yd run (Lai         USJ - Tabor, Tyke 33 yd pass from Smith, Andrew (Pledger, Berger, Be	TacklesUA-ATotalSacksTFLQuinn, AJ $3-4$ $5.0$ $0.0$ $0.5$ Ball, Kendyle $3-3$ $4.5$ $0.0$ $0.0$ Orr, Julius $4-0$ $4.0$ $0.0$ $0.0$ Rice, Kelvi $3-1$ $3.5$ $0.5$ $0.5$ V-Hr, Ben kick), $5-731:51$ $7-0$ rd, Cole kick blockd), $2-100:37$ $7-6$ dger, Ben kick), $6-563:17$ $14-6$ en kick), $3-360:45$ $21-6$ winea, Griffin pass failed), $4-801:03$ $21-12$
Haynes, Steele Barksdale, J. <u>Tackles</u> Antwine, Logan Jones, Josh Haynes, Steele Coy, Andrew <u>Otr Time</u> 1st 10:09 2nd 10:10 06:52 03:44 02:44	2         27         0         27           1         0         0         0           UA-A         Total         Sacks         TFL           7-2         8.0         0.0         2.0           4-7         7.5         3.0         3.0           4-6         7.0         0.0         2.0           5-2         6.0         0.0         0.0           Scoring Play         USJ - Haynes, Steele 11 yd run (Pledger           DAVIDAC - Swinea, Griffin 5 yd run (Lai         USJ - Tabor, Tyke 33 yd pass from Smith, Andrew (Pledger, Ber           USJ - Mayo, Myles 6 yd run (Pledger, Ber         DAVIDAC - Swinea, Griffin 38 yd run (S           DAVIDAC - Orr, Julius 28 yd pass from Vetetoe, Jared	TacklesUA-ATotalSacksTFLQuinn, AJ $3-4$ $5.0$ $0.0$ $0.5$ Ball, Kendyle $3-3$ $4.5$ $0.0$ $0.0$ Orr, Julius $4-0$ $4.0$ $0.0$ $0.0$ Rice, Kelvi $3-1$ $3.5$ $0.5$ $0.5$ V-Hr, Ben kick), $5-731:51$ $7-0$ rd, Cole kick blockd), $2-100:37$ $7-6$ dger, Ben kick), $6-563:17$ $14-6$ en kick), $3-360:45$ $21-6$ winea, Griffin pass failed), $4-801:03$ $21-12$ Laird, Cole kick), $6-471:15$ $21-19$
Haynes, Steele Barksdale, J. <u>Tackles</u> Antwine, Logan Jones, Josh Haynes, Steele Coy, Andrew <u>Otr Time</u> 1st 10:09 2nd 10:10 06:52 03:44 02:44 00:06 3rd 06:36	2         27         0         27           1         0         0         0           UA-A         Total         Sacks         TFL           7-2         8.0         0.0         2.0           4-7         7.5         3.0         3.0           4-6         7.0         0.0         2.0           5-2         6.0         0.0         0.0           Scoring Play         USJ - Haynes, Steele 11 yd run (Pledger           DAVIDAC - Swinea, Griffin 5 yd run (Lai           USJ - Tabor, Tyke 33 yd pass from Smith, Andrew (Pledger, Ber           DAVIDAC - Swinea, Griffin 38 yd run (S           DAVIDAC - Swinea, Griffin 38 yd run (S           DAVIDAC - Swinea, Griffin 38 yd run (S           DAVIDAC - Swinea, Griffin 8 yd run (Lai	TacklesUA-ATotalSacksTFLQuinn, AJ $3-4$ $5.0$ $0.0$ $0.5$ Ball, Kendyle $3-3$ $4.5$ $0.0$ $0.0$ Orr, Julius $4-0$ $4.0$ $0.0$ $0.0$ Rice, Kelvi $3-1$ $3.5$ $0.5$ $0.5$ V-Hr, Ben kick), $5-731:51$ $7-0$ rd, Cole kick blockd), $2-100:37$ $7-6$ dger, Ben kick), $6-563:17$ $14-6$ en kick), $3-360:45$ $21-6$ winea, Griffin pass failed), $4-801:03$ $21-12$ Laird, Cole kick), $8-683:06$ $21-26$
Haynes, Steele Barksdale, J. <u>Tackles</u> Antwine, Logan Jones, Josh Haynes, Steele Coy, Andrew <u>Otr Time</u> 1st 10:09 2nd 10:10 06:52 03:44 02:44 00:06 3rd 06:36 05:14	2         27         0         27           1         0         0         0           UA-A Total Sacks TFL           7-2         8.0         0.0         2.0           4-7         7.5         3.0         3.0           4-6         7.0         0.0         2.0           5-2         6.0         0.0         0.0           Scoring Play           USJ - Haynes, Steele 11 yd run (Pledger           DAVIDAC - Swinea, Griffin 5 yd run (Lai           USJ - Tabor, Tyke 33 yd pass from Smith, Andrew (Pledger, Ber           DAVIDAC - Swinea, Griffin 38 yd run (S           DAVIDAC - Swinea, Griffin 38 yd run (S           DAVIDAC - Swinea, Griffin 38 yd run (S           DAVIDAC - Swinea, Griffin 8 yd run (Lai           USJ - Tabor, Tyke 61 yd pass from Smith, Andrew (Hay	TacklesUA-ATotalSacksTFLQuinn, AJ $3-4$ $5.0$ $0.0$ $0.5$ Ball, Kendyle $3-3$ $4.5$ $0.0$ $0.0$ Orr, Julius $4-0$ $4.0$ $0.0$ $0.0$ Rice, Kelvi $3-1$ $3.5$ $0.5$ $0.5$ V-Hr, Ben kick), $5-731:51$ $7-0$ rd, Cole kick blockd), $2-100:37$ $7-6$ dger, Ben kick), $6-563:17$ $14-6$ en kick), $3-360:45$ $21-12$ Laird, Cole kick), $6-471:15$ $21-12$ Laird, Cole kick), $8-683:06$ $21-26$ nes, Steele rush), $3-561:13$ $29-26$
Haynes, Steele Barksdale, J. <u>Tackles</u> Antwine, Logan Jones, Josh Haynes, Steele Coy, Andrew <u>Otr Time</u> 1st 10:09 2nd 10:10 06:52 03:44 02:44 00:06 3rd 06:36	2         27         0         27           1         0         0         0           UA-A         Total         Sacks         TFL           7-2         8.0         0.0         2.0           4-7         7.5         3.0         3.0           4-6         7.0         0.0         2.0           5-2         6.0         0.0         0.0           Scoring Play         USJ - Haynes, Steele 11 yd run (Pledger           DAVIDAC - Swinea, Griffin 5 yd run (Lai           USJ - Tabor, Tyke 33 yd pass from Smith, Andrew (Pledger, Ber           DAVIDAC - Swinea, Griffin 38 yd run (S           DAVIDAC - Swinea, Griffin 38 yd run (S           DAVIDAC - Swinea, Griffin 38 yd run (S           DAVIDAC - Swinea, Griffin 8 yd run (Lai	TacklesUA-ATotalSacksTFLQuinn, AJ $3-4$ $5.0$ $0.0$ $0.5$ Ball, Kendyle $3-3$ $4.5$ $0.0$ $0.0$ Orr, Julius $4-0$ $4.0$ $0.0$ $0.0$ Rice, Kelvi $3-1$ $3.5$ $0.5$ $0.5$ V-Hr, Ben kick), $5-731:51$ $7-0$ rd, Cole kick blockd), $2-100:37$ $7-6$ dger, Ben kick), $6-563:17$ $14-6$ en kick), $3-360:45$ $21-12$ Laird, Cole kick), $6-471:15$ $21-12$ Laird, Cole kick), $8-683:06$ $21-26$ nes, Steele rush), $3-561:13$ $29-26$ (Laird, Cole kick blockd), $4-801:22$ $29-32$

## Play-by-Play Summary (4th quarter) USJ vs Davidson Academy (Dec 3, 2020 at Cookeville, Tenn.)

1-10 Davidac 33 Start of 4th quarter, clock 12:00. 1-10 Davidac 33 Swinea, Griffin rush for 53 yards to the USJ14, 1ST DOWN DAVIDAC (Mayo, Myles;Coy,	R18
Andrew). 1-10 USJ 14 Vetetoe, Jared rush for loss of 6 yards to the USJ20 (Haynes, Steele). 2-16 USJ 20 Vetetoe, Jared pass complete to Rice, Kelvi for 20 yards to the USJ0, 1ST DOWN DAVIDAC,	P19
TOUCHDOWN, clock 10:44.	
1-G USJ 03 Laird, Cole kick attempt good.	
Davidson Academy 46, USJ 29 3 plays, 67 yards, 1:16	
Mathis, Roman kickoff 31 yards to the USJ29, out-of-bounds, USJ ball on USJ35.	
USJ drive start at 10:44.	
1-10 USJ 35 Mayo, Myles rush for 5 yards to the USJ40 (Ball, Kendyle; Cruse, Hunter).	
<ul> <li>2-5 USJ 40 Haynes, Steele rush for 1 yard to the USJ41 (Ball, Kendyle).</li> <li>3-4 USJ 41 Smith, Andrew rush for loss of 2 yards to the USJ39 (Ball, Kendyle).</li> </ul>	
4-6 USJ 39 Mayo, Myles rush for 5 yards to the USJ44 (Brockman, Jalen).	
4 plays, 9 yards, 2:00	
DAVIDSON ACADEMY drive start at 08:44.	020
1-10 USJ 44 Swinea, Griffin rush for 16 yards to the USJ28, 1ST DOWN DAVIDAC (Tabor, Tyke; Barnes, Parker).	R20
1-10 USJ 28 Vetetoe, Jared pass incomplete to Orr, Julius.	
2-10 USJ 28 Swinea, Griffin rush for 23 yards to the USJ5, 1ST DOWN DAVIDAC (Verdung, Blaine).	R21
1-G USJ 05 Vetetoe, Jared rush for 5 yards to the USJ0, TOUCHDOWN, clock 07:37.	
1-G USJ 03 Laird, Cole kick attempt good. Davidson Academy 53, USJ 29	
4 plays, 44 yards, 1:07	
Mathis, Roman kickoff 34 yards to the USJ26, out-of-bounds, USJ ball on USJ35.	
USJ drive start at 07:37. 1-10 USJ 35 Mayo, Myles rush for 5 yards to the USJ40 (Cruse, Hunter).	
2-5 USJ 40 Smith, Andrew pass incomplete to Tabor, Tyke.	
3-5 USJ 40 Smith, Andrew pass incomplete to Tabor, Tyke.	
4-5 USJ 40 Pledger, Ben punt 41 yards to the DAVIDAC19, Rice, Kelvi return 0 yards to the DAVIDAC19,	
fumble by Rice, Kelvi recovered by USJ Jones, Brooks at DAVIDAC19.	
<i>3 plays, 5 yards, 0:49</i> USJ drive start at 06:48.	
1-10 Davidac 19 Haynes, Steele rush for 5 yards to the DAVIDAC14 (Roberts, Knox; Brockman, Jalen).	
2-5 Davidac 14 Haynes, Steele rush for loss of 5 yards to the DAVIDAC19, fumble forced by Cruse, Hunter,	
fumble by Haynes, Steele recovered by USJ TEAM at DAVIDAC22, out-of-bounds.	
3-13 Davidac 22 Smith, Andrew pass incomplete to Coy, Andrew.	
4-13 Davidac 22 Smith, Andrew sacked for loss of 3 yards to the DAVIDAC25 (Ball, Kendyle), PENALTY USJ illegal block declined.	
4 plays, minus 6 yards, 0:49	
DAVIDSON ACADEMY drive start at 05:59.	
1-10 Davidac 25 Swinea, Griffin rush for 1 yard to the DAVIDAC26 (Haynes, Steele), PENALTY USJ illegal block (Phipps, Sawyer) 15 yards to the DAVIDAC41, 1ST DOWN DAVIDAC.	X22
1-10 Davidac 41 1st and 10.	
1-10 Davidac 41 Timeout USJ, clock 05:55. 1-10 Davidac 41 Swinea, Griffin rush for 1 yard to the DAVIDAC42 (Antwine, Logan; Williams, Gabe).	
2-9 Davidac 42 PENALTY DAVIDAC false start (Swinea, Griffin) 5 yards to the DAVIDAC37.	
2-14 Davidac 37 PENALTY USJ unsportsmanlike conduct 16 yards to the USJ47, 1ST DOWN DAVIDAC.	X23
1-10 USJ 47 Laird, Cole rush for loss of 1 yard to the USJ48 (Antwine, Logan), PENALTY DAVIDAC	
holding (Mathews, Lance) 11 yards to the DAVIDAC42, NO PLAY.	
1-21 Davidac 42 Vetetoe, Jared rush for 5 yards to the DAVIDAC47, out-of-bounds. 2-16 Davidac 47 Laird, Cole rush for no gain to the DAVIDAC47 (Jones, Josh).	
3-16 Davidac 47 Laird, Cole rush for loss of 4 yards to the DAVIDAC43 (Haynes, Steele).	
4-20 Davidac 43 PENALTY USJ personal foul 15 yards to the USJ42.	
4-5 USJ 42 PENALTY DAVIDAC false start 5 yards to the USJ47.	
4-10 USJ 47 TEAM rush for loss of 8 yards to the DAVIDAC45, fumble by TEAM recovered by DAVIDAC	
Phillips, Chris at DAVIDAC44, Phillips, Chris for no gain to the DAVIDAC44 (Phipps, Sawyer).	
6 plays, 19 yards, 3:49	
USJ drive start at 02:10.	
1-10 Davidac 44 Smith, Andrew pass incomplete to Haynes, Steele.	V10
2-10 Davidac 44 Smith, Andrew pass incomplete to Seals, Raleigh, PENALTY DAVIDAC holding (Mathews, Lance) 10 yards to the DAVIDAC34, 1ST DOWN USJ, NO PLAY.	X12
1-10 Davidac 34 Smith, Andrew pass incomplete to Haynes, Steele (Moss, Jaxson).	
2-10 Davidac 34 Smith, Andrew pass incomplete to Seals, Raleigh.	
3-10 Davidac 34 Smith, Andrew rush for 12 yards to the DAVIDAC22, 1ST DOWN USJ, out-of-bounds (Mathews,	R13

Lance). 1-10 Davidac 22 Smith, Andrew pass incomplete to Seals, Raleigh, QB hurry by Moss, Jaxson.

# Play-by-Play Summary (4th quarter) USJ vs Davidson Academy (Dec 3, 2020 at Cookeville, Tenn.)

2-10 Davidac 22 Smith, Andrew pass complete to Tabor, Tyke for 22 yards to the DAVIDACO, 1ST DOWN USJ, P TOUCHDOWN, clock 01:30.	14				
1-G Davidac 03 Morris, Drew pass attempt failed.					
Davidson Academy 53, USJ 35					
6 plays, 44 yards, 0:41					
Pledger, Ben kickoff 32 yards to the DAVIDAC28, Orr, Julius return 1 yards to the					
DAVĪDAC29.					
DAVI DSON ACADEMY drive start at 01:29.					
1-10 Davidac 29 TEAM rush for loss of 2 yards to the DAVIDAC27.					
2-12 Davidac 27 TEAM rush for loss of 2 yards to the DAVIDAC25.					
End of game, clock 00:00.					
2 plays, minus 4 yards, 1:29					
FINAL SCORE: Davidson Academy 53, USJ 35					
Time 1st Downs Conversions					
Quarter Summary Score Poss R P X T 3rd 4th Rushing Passing Penalties					
USJ 6 04:19 1 1 1 3 1-4 0-2 9-20 1-8-0-22 3-46					
Davidson Academy 14 07:41 3 1 2 6 0-1 0-1 13-81 1-2-0-20 4-31					

### Quickie Statistics (4th quarter) USJ vs Davidson Academy (Dec 3, 2020 at Cookeville, Tenn.)

	USJ	DAVIDAC
Score	35	53
FIRST DOWNS	14	23
RUSHES-YARDS (NET)	28-87	46-263
PASSING YDS (NET)	226	182
Passes Att-Comp-Int	30-16-1	19-14-0
TOTAL OFFENSE PLAYS-YARDS	58-313	65-445
Fumble Returns-Yards	0-0	1-16
Punt Returns-Yards	3-5	3-23
Kickoff Returns-Yards	4-32	1-1
Interception Returns-Yards	0-0	1-10
Punts (Number-Avg)	5-38.6	6-28.0
Fumbles-Lost	5-3	2-1
Penalties-Yards	9-76	9-51
Possession Time	20:02	25:31
Third-Down Conversions	4 of 12	3 of 11
Fourth-Down Conversions	0 of 2	1 of 2

Davidson Academy

#### USJ

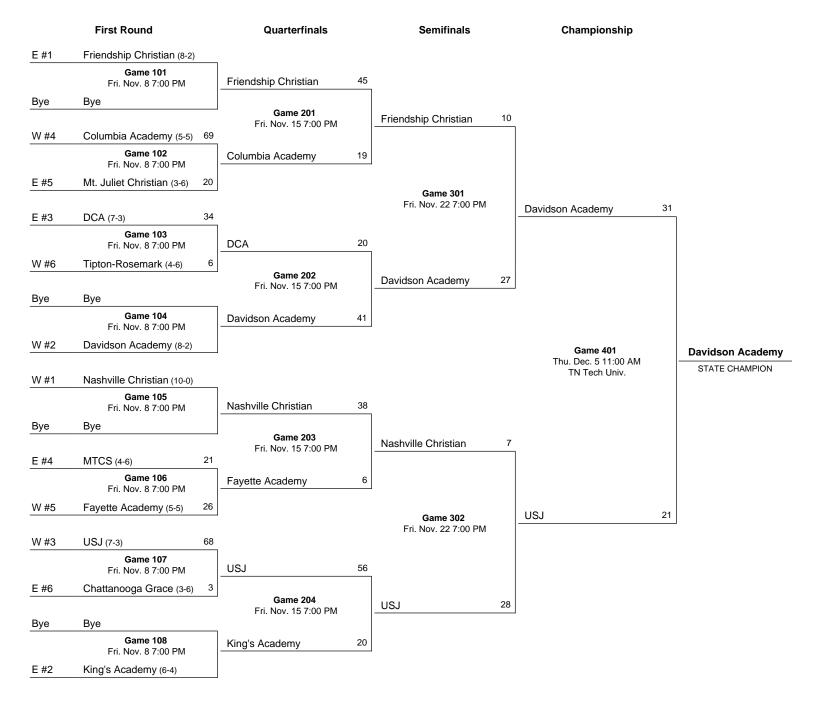
035		Davidson Academy	
Rushing	No. Gain Loss Net TD Lg Avg	Rushing No. Gain Loss Net TE	D Lg Avg
Haynes, Steele	10 73 8 65 1 22 6.5		4 53 10.9
Mayo, Myles	8 34 0 34 1 6 4.2	Quinn, AJ 2 6 0 6 (	0 5 3.0
TEĂM	1 0 5 -5 0 0 -5.0		0 3 3.0
Smith, Andrew	9 28 35 -7 0 16 -0.8	Laird, Cole 2 0 4 -4 (	0 -2.0
Passing	C-A-I Yds TD Long Sack	Passing C-A-I Yds TD L	ong Sack
Smith, Andrew	16-30-1 226 3 61 3	Vetetoe, Jared 14-19-0 182 3	43 5
Receiving	No. Yards TD Long	Receiving No. Yards TD Lor	ng
Tabor, Tyke	6 140 3 61	Rice, Kelvi 6 94 2	43
Haynes, Steele	6 56 0 28	Quinn, AJ 4 47 0 3	33
Seals, Raleigh	2 24 0 17	Orr, Julius 1 28 1 2	28
Coy, Andrew	1 5 0 5	Cruse, Hunter 1 12 0	12
Punting	<u>No. Yds Avg Long In20 TB</u>	Punting No. Yds Avg Long	
Pledger, Ben	5 193 38.6 48 3 0	Vetetoe, Jared 5 168 33.6 43	
		TEAM 1 0 0.0 0	0 0
Punt Returns	No. Yards TD Long	Punt Returns No. Yards TD Lon	
Tabor, Tyke	2 1 0 1	Rice, Kelvi 3 23 0 1	3
Verdung, Blaine	1 4 0 0		
Kiel, Detune			_
Kick Returns	No. Yards TD Long	Kick Returns No. Yards TD Lon	<u>10</u>
Haynes, Steele	2 27 0 27	Orr, Julius 1 1 0	I
Pettigrew, B.	1 5 0 5		
Tackles	UA-A Total Sacks TFL	Tackles UA-A Total Sacks	TFL
Haynes, Steele	7-6 10.0 0.0 4.0	Ball, Kendyle 6-4 8.0 1.0	2.0
Antwine, Logan	7-3 8.5 0.0 2.0	Quinn, AJ 3-4 5.0 0.0	0.5
Antwine, Logan	7-5 0.5 0.0 2.0	Quini, AS 5-4 5.0 0.0	0.5
Qtr Time	Scoring Play		V-H
1st 10:09	USJ - Haynes, Steele 11 yd run (Pledge	r. Ben kick). 5-73 1:51	7 - 0
2nd 10:10	DAVIDAC - Swinea, Griffin 5 yd run (La		7 - 6
06:52	USJ - Tabor, Tyke 33 yd pass from Smith, Andrew (Ple		14 - 6
03:44	USJ - Mayo, Myles 6 yd run (Pledger, Be		21 - 6
02:44	DAVIDAC - Swinea, Griffin 38 yd run (S		21 - 12
00:06	DAVIDAC - Orr, Julius 28 yd pass from Vetetoe, Jared		21 - 19
3rd 06:36	DAVIDAC - Swinea, Griffin 8 yd run (Lai		21 - 26
05:14	USJ - Tabor, Tyke 61 yd pass from Smith, Andrew (Hay		29 - 26
03:52	DAVIDAC - Rice, Kelvi 43 yd pass from Vetetoe, Jared		29 - 32
00:58	DAVIDAC - Swinea, Griffin 1 yd run (Lai		29 - 39
4th 10:44	DAVIDAC - Rice, Kelvi 20 yd pass from Vetetoe, Jared		29 - 46
07:37	DAVIDAC - Vetetoe, Jared 5 yd run (Lai		29 - 53
01:30	USJ - Tabor, Tyke 22 yd pass from Smith, Andrew (Mor		35 - 53
2.100		· · · · · · · · · · · · · · · · · · ·	

# Quickie Statistics (Final) USJ vs Davidson Academy (Dec 3, 2020 at Cookeville, Tenn.)

	3 、		
		USJ	DAVIDAC
	Score	35	53
	FIRST DOWNS	14	23
	RUSHES-YARDS (NET)	28-87	46-263
	PASSING YDS (NET)	226	182
	Passes Att-Comp-Int	30-16-1	19-14-0
	TOTAL OFFENSE PLAYS-YAR	DS 58-313	65-445
	Fumble Returns-Yards	0-0	1-16
	Punt Returns-Yards	3-5	3-23
	Kickoff Returns-Yards	4-32	1-1
	Interception Returns-Yards	0-0	1-10
	Punts (Number-Avg)	5-38.6	6-28.0
	Fumbles-Lost	5-3	2-1
	Penalties-Yards	9-76	9-51
	Possession Time	21:23	25:19
	Third-Down Conversions	4 of 12	3 of 11
	Fourth-Down Conversions	0 of 2	1 of 2
	Red-Zone Scores-Chances	2-3	5-5
USJ		Davidson Acad	lemy
Rushing	No. Gain Loss Net TD Lg Avg	Rushing	No. Gain Loss Net TD Lg Avg
Haynes, Steele	10 73 8 65 1 22 6.5	Swinea, Griffin	26 288 4 284 4 53 10.9
Mayo, Myles	8 34 0 34 1 6 4.2	Quinn, AJ	2 6 0 6 0 5 3.0
TEAM	1 0 5 -5 0 0 -5.0	Orr, Julius	1 3 0 3 0 3 3.0
Smith, Andrew	9 28 35 -7 0 16 -0.8	Laird, Cole	2 0 4 -4 0 0 -2.0
Passing	C-A-I Yds TD Long Sack	Passing	C-A-I Yds TD Long Sack
Smith, Andrew	16-30-1 226 3 61 3	Vetetoe, Jared	14-19-0 182 3 43 5
Deceiving	No. Yards TD Long	Deceiving	No Varda TD Long
Receiving		<u>Receiving</u> Rice, Kelvi	No. Yards TD Long 6 94 2 43
Tabor, Tyke Haynes, Steele	6 140 3 61 6 56 0 28	Quinn, AJ	6 94 2 43 4 47 0 33
Seals, Raleigh	2 24 0 17	Orr, Julius	1 28 1 28
Coy, Andrew	1 5 0 5	Cruse, Hunter	1 12 0 12
COy, Andrew	1 5 6 5	cruse, nunter	1 12 0 12
Punting	No. Yds Avg Long In20 TB	Punting	No. Yds Avg Long In20 TB
Pledger, Ben	5 193 38.6 48 3 0	Vetetoe, Jared	5 168 33.6 43 1 0
5		TEAM	1 0 0.0 0 0 0
Punt Returns	<u>No. Yards TD Long</u>	Punt Returns	<u>No. Yards TD Long</u>
Tabor, Tyke	2 1 0 1	Rice, Kelvi	3 23 0 13
Verdung, Blaine	1 4 0 0		
Kick Returns	No. Yards TD Long	Kick Returns	No. Yards TD Long
Haynes, Steele	2 27 0 27	Orr, Julius	
Pettigrew, B.	1 5 0 5		
Tackles	UA-A Total Sacks TFL	Tackles	UA-A Total Sacks TFL
Haynes, Steele	7-6 10.0 0.0 4.0	Ball, Kendyle	6-4 8.0 1.0 2.0
Antwine, Logan	7-3 8.5 0.0 2.0	Quinn, AJ	3-4 5.0 0.0 0.5
, antimito, Logan	, 6 6.6 6.6 2.6	canning 7 is	
Qtr Time	Scoring Play		V-H
1st 10:09	USJ - Haynes, Steele 11 yd run (Pledge	r, Ben kick), 5-73 1	
2nd 10:10	DAVIDAC - Swinea, Griffin 5 yd run (Lai		
06:52	USJ - Tabor, Tyke 33 yd pass from Smith, Andrew (Ple	dger, Ben kick), 6-56 3:17	14 - 6
03:44	USJ - Mayo, Myles 6 yd run (Pledger, Be		21 - 6
02:44	DAVIDAC - Swinea, Griffin 38 yd run (S		
00:06	DAVIDAC - Orr, Julius 28 yd pass from Vetetoe, Jared		
3rd 06:36	DAVIDAC - Swinea, Griffin 8 yd run (Lai		

3rd 05:14 USJ - Tabor, Tyke 61 yd pass from Smith, Andrew (Haynes, Steele rush), 3-56 1:13 29 - 26 29 - 32 29 - 39 29 - 46 03:52 DAVIDAC - Rice, Kelvi 43 yd pass from Vetetoe, Jared (Laird, Cole kick blockd), 4-80 1:22 DAVIDAC - Swinea, Griffin 1 yd run (Laird, Cole kick), 5-29 1:38 00:58 10:44 DAVIDAC - Rice, Kelvi 20 yd pass from Vetetoe, Jared (Laird, Cole kick), 3-67 1:16 4th 07:37 29 - 53 DAVIDAC - Vetetoe, Jared 5 yd run (Laird, Cole kick), 4-44 1:07 01:30 USJ - Tabor, Tyke 22 yd pass from Smith, Andrew (Morris, Drew pass failed), 6-44 0:40 35 - 53





#### Notes:

All times are local time. In the semifinal round the higher seeded team in each bracket shall host. If the two teams are the same seed, in odd-numbered years the top team in each bracket shall be the host team.



### Scoring Summary (Final) USJ vs Davidson Academy (Dec. 5, 2019 at Cookeville, Tenn.)

USJ (10-4) vs. Davidson Academy (11-2)

Date: Dec. 5, 2019 • Site: Cookeville, Tenn. • Stadium: Tucker Stadium Attendance:

Score by Quarters	1	2	3	4	Total
USJ	6	15	0	0	21
Davidson Academy	7	6	6	12	31

Qtr Time	Scoring Play	V-H
1st 11:44	DAVIDAC - Swinea, Griffin 64 yd run (Sweeten, Kyle kick), 1-64 0:16	0 - 7
01:34	USJ - Craig, Carter 41 yd pass from Smith, Cody (Pledger, Ben kick blockd), 8-56 3:47	6 - 7
2nd 05:00	USJ - Carlock, Wesley 50 yd pass from Smith, Cody (Haynes, Steele pass from Pledger, Ben), 6-95 1:17	14 - 7
03:39	DAVIDAC - Swinea, Griffin 36 yd run (Sweeten, Kyle kick blockd), 4-84 1:21	14 - 13
01:58	USJ - Haynes, Steele 1 yd run (Pledger, Ben kick), 2-1 0:41	21 - 13
3rd 05:39	DAVIDAC - Swinea, Griffin 8 yd run (Rawls, Bryce pass intcpt), 8-39 3:48	21 - 19
4th 11:56	DAVIDAC - Rawls, Bryce 5 yd run (Sweeten, Kyle kick failed), 7-80 2:47	21 - 25
03:02	DAVIDAC - Swinea, Griffin 3 yd run (Rawls, Bryce rush failed), 4-93 2:05	21 - 31

Kickoff time: 11:00 AM • End of Game: 1:49 PM • Total elapsed time: 2:49 Officials: Referee: Shane Wortman; Umpire: Alton Coleman; Linesman: Rick Hammond; Line judge: William Jelks; Back judge: Ricky Wade; Field judge: Jessie Ashley; Side judge: Monte Belew; Temperature: 52 deg. • Wind: S 5 mph • Weather: sunny, cool

Game MVP: Davidson Academy's Griffin Swinea

# Team Statistics (Final) USJ vs Davidson Academy (Dec. 5, 2019 at Cookeville, Tenn.)

	USJ	DAVIDAC
FIRST DOWNS	12	18
Rushing	3	11
Passing	9	5
Penalty	0	2
NET YARDS RUSHING	28	330
Rushing Attempts	24	47
Average Per Rush	1.2	7.0
Rushing Touchdowns	1	5
Yards Gained Rushing	55	377
Yards Lost Rushing	27	47
NET YARDS PASSING	242	107
Completions-Attempts-Int	16-27-0	7-9-0
Average Per Attempt	9.0	11.9
Average Per Completion	15.1	15.3
Passing Touchdowns	2	0
TOTAL OFFENSE YARDS	270	437
Total offense plays	51	56
Average Gain Per Play	5.3	7.8
Fumbles: Number-Lost	2-2	4-3
Penalties: Number-Yards	9-90	9-49
PUNTS-YARDS	3-84	2-81
Average Yards Per Punt	28.0	40.5
Net Yards Per Punt	28.0	39.0
Inside 20	1	1
50+ Yards	0	0
Touchbacks	0	0
Fair catch	1	0
KICKOFFS-YARDS	4-178	6-156
Average Yards Per Kickoff	44.5	26.0
Net Yards Per Kickoff	31.8	14.8
Touchbacks	1	0
Fair Catch Yards	0	0
Punt returns: Number-Yards-TD	1-3-0	1-0-0
Average Per Return	3.0	0.0
Kickoff returns: Number-Yds-TD	6-67-0	3-31-0
Average Per Return	11.2	10.3
Interceptions: Number-Yds-TD	0-0-0	0-0-0
Fumble Returns: Number-Yds-TD	2-29-0	0-0-0
Miscellaneous Yards	0	0
Possession Time	21:28	26:32
1st Quarter	6:21	5:39
2nd Quarter	2:45	9:15
3rd Quarter	5:29	6:31
4th Quarter	6:53	5:07
Third-Down Conversions	4 of 11	5 of 10
Fourth-Down Conversions	1 of 3	2 of 2
Red-Zone Scores-Chances	1-3	3-4
Touchdowns	1-3	3-4
Field goals	0-3	0-4
Sacks By: Number-Yards	1-1	3-17
PAT Kicks	1-2	1-3
Field Goals	0-1	0-0
Points off turnovers	7	0

## Individual Statistics (Final) USJ vs Davidson Academy (Dec. 5, 2019 at Cookeville, Tenn.)

### USJ

### Davidson Academy

Wallace, Tyler12Willis, Caleb6Haynes, Steele7Carlock, Wesley2	6       18       1       17       0       9       2.8         1       1       0       1       1       1       1.0         2       2       9       -7       0       2       -3.5         3       0       13       -13       0       0       -4.3	Rushing Swinea, Griffin Rawls, Bryce Rice, Jaiden McAdoo, Jaidyn Orr, Julius <u>TEAM</u> Totals	No. Gain Loss         Net         TD         Lg         Avg           24         296         11         285         4         69         11.9           13         78         1         77         1         16         5.9           2         0         1         -1         0         0         -0.5           1         0         2         -2         0         0         -2.0           3         3         10         -7         0         3         -2.3           4         0         22         -22         0         0         -5.5           47         377         47         330         5         69         7.0
Smith, Cody 15 Smith, Andrew	C-A-IYdsTDLongSack5-26-024725031-1-0-50006-27-02422503	Passing <u>Rawls, Bryce</u> Totals	C-A-IYdsTDLongSack7-9-010703517-9-01070351
ReceivingNoCarlock, WesleyCraig, CarterMcGrath, JosephLong, BrendanWallace, TylerTotals	o.         Yards         TD         Long           8         156         1         50           4         74         1         41           2         9         0         5           1         8         0         8           1         -5         0         0           16         242         2         50	<u>Receiving</u> Quinn, Aj Swinea, Griffin Russell, Canaan <u>Oliphant, P.</u> Totals	No.YardsTDLong34202022101313503519097107035
	YdsAvgLongIn20TB38428.0301038428.03010	<u>Punting</u> <u>Rawls, Bryce</u> Totals	No.YdsAvgLongIn20TB28140.5451028140.54510
	Punt       Kickoff       Intercept         Yds       Lg       No       Yds       Lg       No       Yds       Lg         3       3       0       0       0       0       0       0       0         0       0       2       4       4       0       0       0       0         0       0       1       0       0       0       0       0       0         0       0       1       0       0       0       0       0       0         0       0       1       23       23       0       0       0       0         0       0       1       40       40       0       0       0       0         0       0       1       40       40       0       0       0         3       6       67       40       0       0       0       0	Returns Rice, Kelvi <u>Rice, Jaiden</u> Totals	Punt       Kickoff       Intercept         No       Yds       Lg       No       Yds       Lg       No       Yds       Lg         1       0       0       1       14       14       0       0       0         0       0       0       2       17       12       0       0       0         1       0       0       3       31       14       0       0       0
Field goalsOtrPledger, Ben3rd		Field goals	Qtr Time Dist Result
Kickoffs No Pledger, Ben 4	<u>b. Yards Avg TB OB</u> 4 178 44.5 1 0	<u>Kickoffs</u> Rice, Kelvi Laird, Cole	No. YardsAvgTBOB11313.000514328.600
Craig, Carter Haynes, Steele	un Rcv KR PR IR Total -7 156 0 3 0 152 0 74 0 0 0 74 1 0 40 0 0 41 30 -5 0 0 0 25	<u>All-purpose</u> Swinea, Griffin Rawls, Bryce Quinn, Aj Russell, Canaan	RunRcvKRPRIRTotal28521000306770000770420004203500035

FUMBLES: USJ-Morris, Drew 1-1; Smith, Cody 1-1. Davidson Academy-Swinea, Griffin 1-1; Rawls, Bryce 1-1; TEAM 1-0; Rice, Kelvi 1-1.

### Defensive Statistics (Final) USJ vs Davidson Academy (Dec. 5, 2019 at Cookeville, Tenn.)

# USJ	Solo	Ast	Total	Sacks-Yds	TFL-Yds	FF	FR-Yds	Int-Yds	BrUp	Blks	QBH
41 Wallace, Tyler	8	3	9.5	-	2.0-5	1	-	-	-	1	-
64 Verdung, Blaine	6	1	6.5	1.0-1	2.0-2	-	-	-	-	-	1
24 Craig, Carter	5	3	6.5	-	-	-	-	-	-	-	-
4 Willis, Caleb	4	1	4.5	-	-	-	-	-	-	-	-
8 Carlock, Wesley	4	0	4.0	-	-	-	1-15	-	-	-	-
5 Long, Brendan	2	4	4.0	-	1.0-2	-	-	-	-	-	-
22 McGrath, Joseph	3	0	3.0	-	-	-	-	-	-	-	-
1 Tabor, Tyke	2	2	3.0	-	-	-	-	-	-	-	-
50 Jones, Josh	1	4	3.0	-	0.5-0	-	-	-	-	-	-
25 Haynes, Steele	1	2	2.0	-	1.5-8	-	1-14	-	-	-	-
79 Seals, Raleigh	1	0	1.0	-	1.0-2	-	-	-	-	-	1
16 Barnes, Parker	0	0	0.0	-	-	-	1-0	-	-	-	-
Totals	37	20	47.0	1.0-1	8.0-19	1	3-29	0-0	0	1	2
# Davidson Academy	Solo			Sacks-Yds	TFL-Yds	FF		Int-Yds	BrUp	Blks	QBH
33 Rawls, Bryce	6	3	7.5	1.0-5	2.5-11	-	1-0	-	-	-	-
44 Russell, Canaan	4	5	6.5	-	-	-	-	-	-	-	-
32 Ball, Kendyle	5	2	6.0	1.0-7	2.0-9	-	-	-	-	-	2
34 Quinn, Aj	4	2	5.0	1.0-5	2.5-7	1	-	-	-	-	3
17 Rice, Jaiden	4	0	4.0	-	2.0-14	-	-	-	2	1	-
15 Oliphant, P.	2	1	2.5	-	-	-	-	-	1	-	-
52 Litton, Eli	2	0	2.0	-	-	-	-	-	-	-	-
6 Rice, Kelvi	1	1	1.5	-	-	-	-	-	-	-	-
57 Brockman, Jalen	1	1	1.5	-	-	-	-	-	-	-	-
10 Orr, Julius	1	1	1.5	-	-	-	1-0	-	-	-	-
64 Pillow, Chris	0	3	1.5	-	-	-	-	-	-	-	-
26 Laird, Cole	1	0	1.0	-	-	-	-	-	-	-	-
1 Swinea, Griffin	1	0	1.0	-	-	-	-	-	1	-	-
2 Smithson, W.	0	1	0.5	-	-	-	-	-	-	-	-
Totals	32	20	42.0	3.0-17	9.0-41	1	2-0	0-0	4	1	5

### Participation Report (Final) USJ vs Davidson Academy (Dec. 5, 2019 at Cookeville, Tenn.)

USJ: 1-Tabor, Tyke, 4-Willis, Caleb, 5-Long, Brendan, 8-Carlock, Wesley, 12-Smith, Cody, 14-Smith, Andrew, 16-Barnes, Parker, 17-Phipps, Sawyer, 19-Morris, Drew, 22-McGrath, Joseph, 24-Craig, Carter, 25-Haynes, Steele, 27-Pledger, Ben, 41-Wallace, Tyler, 44-Rabun, Maddox, 50-Jones, Josh, 52-New, Jack, 64-Verdung, Blaine, 79-Seals, Raleigh.

Davidson Academy: 1-Swinea, Griffin, 2-Smithson, W., 6-Rice, Kelvi, 8-McAdoo, Jaidyn, 10-Orr, Julius, 14-Sweeten, Kyle, 15-Oliphant, P., 17-Rice, Jaiden, 26-Laird, Cole, 32-Ball, Kendyle, 33-Rawls, Bryce, 34-Quinn, Aj, 44-Russell, Canaan, 52-Litton, Eli, 57-Brockman, Jalen, 64-Pillow, Chris.

## Drive Chart (By Team) (Final) USJ vs Davidson Academy (Dec. 5, 2019 at Cookeville, Tenn.)

			Drive	Started	ł			Drive	Ended		С	onsum	ned
Team	Qtr	Spot	Time	Obta		Spot	Tim		How lost		PI -	Yds	TOP
USJ	1st	U30	11:44	Kick	off	D45	09:		Punt			25	2:34
USJ		U44	05:21	Punt		D00	01:	34	*TOUCHDO\	ΝN	8 -	56	3:47
USJ	2nd	U05	06:17	Punt		D00	05:	00	*TOUCHDO\	ΝN	6 -	95	1:17
USJ		D25	03:39	Kick	off	D24	02:	52	Downs		4 -	1	0:47
USJ		D01	02:39	Fum	ble	D00	01:	58	*TOUCHDO\	ΝN	2 -	1	0:41.
USJ	3rd	U26	12:00	Kick	off	U15	09:	27	Punt		3 -	(11)	2:33
USJ		U47	05:39	Kick	off	D06	02:	43	Missed FG		7 -	47	2:56.
USJ	4th	U21	11:56	Kick	off	U12	09:	55	Punt		3 -	(9)	2:01
USJ		U42	09:55	Fum	ble	D07	05:	07	Downs		12 -		4:48.
USJ		U32	03:02	Kick	off	U32	03:		Fumble		0 -	0	0:00
USJ		U44	02:03	Fum	ble	U43	01:	59	Fumble		1 -	(1)	0:04
		•									•	.,	
				1st	2nd	3rc	k	4th	1st	2no	d		
USJ				Qtr	Qtr	Qtr	ſ	Qtr	Half	Ha	lf	Total	
Time	e of pos	ssessio	n (	06:21	02:45	05:2	29	06:53	3 09:06	12:2	22	21:28	
3rd o	down c	onvers	ions	3-4	0-1	1-3	3	0-3	3-5	1-6	5	4-11	
Aver	age fie	eld posi	tion	U37	D41	U36	5	U35	U50	U30	6	U43	
4th d	down c	onvers	ions	0-0	0-1	0-0	)	1-2	0-1	1-2	2	1-3	
			Drive	Started	k			Drive	Ended		C	onsum	ned
Team	Qtr	Spot	Time	Obta		Spot	Tin		How lost			Yds	TOP
DAVIDA		D36	12:00	Kick	off	U00	11:		*TOUCHDO\	ΝN		64	0:16
DAVIDA		D15	09:10	Punt		D23	05:		Punt		6 -	8	3:49
DAVIDA		D20	01:34	Kicko	off	D50	06:		Punt		11 -		7:17
DAVIDA	2nd	D16	05:00	Kicko	off	U00	03:		*TOUCHDO\	ΝN		84	1:21
DAVIDA		D24	02:52	Dow		D16	02:		Fumble			(8)	0:13
DAVIDA		D41	01:58	Kicko	off	U13	00:		End of half			46	1:58.
DAVIDA		U39	09:27	Punt		U00	05:		*TOUCHDO\			39	3:48.
DAVIDA		D20	02:43		ed FG	U00	11:		*TOUCHDO\	ΝN		80	2:47.
DAVIDA		U42	00:00	Punt		U42	09:		Fumble		0 -		0:00
DAVIDA		D07	05:07	Dow	ns	U00	03:		*TOUCHDO\	ΝN		93	2:05.
DAVIDA		U32	03:02	Fum	ble	U30	02:	03	Fumble		2 -		0:59
DAVIDA													1. 50
		U43	01:59	Fum	ble	D42	00:	00	End of half		3 -	(15)	1:59
		U43	01:59			•						(15)	1:59
				1st	2nd	3rc	k	4th	1st	2nd	d		1:59
	idson	Acade	my	1st Qtr	2nd Qtr	3rc Qtr	k r	4th Qtr	1st Half	Ha	d If	Total	1:59
Time	idson e of pos	<u>Acade</u> ssessio	my n (	1st <u>Qtr</u> 05:39	2nd Qtr 09: 15	3rc <u>Qtr</u> 06:3	d r 31	4th <u>Qtr</u> 05:07	1st Half ' 14:54	Ha 11:3	d I <u>f</u> 38	<u>Total</u> 26:32	1:59
Time 3rd o	<u>idson</u> e of pos down c	<u>Acade</u> ssessio onvers	my n ( ions	1st <u>Qtr</u> 05:39 1-2	2nd Qtr 09:15 2-4	3rc <u>Qtr</u> 06: 3 1-2	d r 31 2	4th <u>Qtr</u> 05:07 1-2	1st Half 7 14:54 3-6	Ha 11:3 2-4	d I <u>f</u> 38 4	<u>Total</u> 26:32 5-10	_
Time 3rd o Aver	<u>idson</u> e of pos down c age fie	<u>Acade</u> ssessio	my n ( ions tion	1st <u>Qtr</u> 05:39	2nd Qtr 09: 15	3rc <u>Qtr</u> 06:3	d r 31 2 0	4th <u>Qtr</u> 05:07	1st Half ' 14:54	Ha 11:3	d I <u>f</u> 38 4 2	<u>Total</u> 26:32	— —

## Drive Chart (By Quarter) (Final) USJ vs Davidson Academy (Dec. 5, 2019 at Cookeville, Tenn.)

	Drive Started				Drive	Consum	ned		
Team	Qtr	Spot	Time	Obtained	Spot	Time	How lost	PI - Yds	TOP
DAVIDA	1st	D36	12:00	Kickoff	U00	11:44	*TOUCHDOWN	1 - 64	0:16
USJ		U30	11:44	Kickoff	D45	09:10	Punt	6 - 25	2:34
DAVIDA		D15	09:10	Punt	D23	05:21	Punt	6 - 8	3:49
USJ		U44	05:21	Punt	D00	01:34	*TOUCHDOWN	8 - 56	3:47
DAVIDA		D20	01:34	Kickoff	D50	06:17	Punt	11 - 30	7:17
USJ	2nd	U05	06:17	Punt	D00	05:00	*TOUCHDOWN	6 - 95	1:17
DAVIDA		D16	05:00	Kickoff	U00	03:39	*TOUCHDOWN	4 - 84	1:21
USJ		D25	03:39	Kickoff	D24	02:52	Downs	4 - 1	0:47
DAVIDA		D24	02:52	Downs	D16	02:39	Fumble	1 - (8)	0:13
USJ		D01	02:39	Fumble	D00	01:58	*TOUCHDOWN	2 - 1	0:41.
DAVIDA		D41	01:58	Kickoff	U13	00:00	End of half	9 - 46	1:58.
USJ	3rd	U26	12:00	Kickoff	U15	09:27	Punt	3 - (11)	2:33
DAVIDA		U39	09:27	Punt	U00	05:39	*TOUCHDOWN	8 - 39	3:48.
USJ		U47	05:39	Kickoff	D06	02:43	Missed FG	7 - 47	2:56.
DAVIDA		D20	02:43	Missed FG	U00	11:56	*TOUCHDOWN	7 - 80	2:47.
USJ	4th	U21	11:56	Kickoff	U12	09:55	Punt	3 - (9)	2:01
DAVIDA		U42	00:00	Punt	U42	09:55	Fumble	0 - 0	0:00
USJ		U42	09:55	Fumble	D07	05:07	Downs	12 - 51	4:48.
DAVIDA		D07	05:07	Downs	U00	03:02	*TOUCHDOWN	4 - 93	2:05 .
USJ		U32	03:02	Kickoff	U32	03:02	Fumble	0 - 0	0:00
DAVIDA		U32	03:02	Fumble	U30	02:03	Fumble	2 - 2	0:59
USJ		U44	02:03	Fumble	U43	01:59	Fumble	1 - (1)	0:04
DAVIDA		U43	01:59	Fumble	D42	00:00	End of half	3 - (15)	1:59

## Play-by-Play Summary (1st quarter) USJ vs Davidson Academy (Dec. 5, 2019 at Cookeville, Tenn.)

DCA captains: Ouinn, Rawls, Castle, Pillow USJ captains: Taylor, Verdung, Carlock, Smith USJ wins toss and defers, will defend south end zone 1-10 USJ 40 USJ ball on USJ40. Pledger, Ben kickoff 29 yards to the DAVIDAC31, Rice, Jaiden return 5 yards to the	
DAVIDAC36 (Wallace, Tyler). 1-10 Davidac 36 Swinea, Griffin rush for 64 yards to the USJ0, 1ST DOWN DAVIDAC, TOUCHDOWN, clock 11:44. 1-G USJ 03 Sweeten, Kyle kick attempt good.	R1
Davidson Academy 7, USJ 0	
1 play, 64 yards, 0:16	
Laird, Cole kickoff 30 yards to the USJ30, McGrath, Joseph return 0 yards to the USJ30.	
USJ drive start at 11:44. 1-10 USJ 30 PENALTY DAVIDAC offside (Orr, Julius) 5 yards to the USJ35. 1-5 USJ 35 Smith, Cody pass complete to Carlock, Wesley for loss of 5 yards to the USJ30 (Rice, Jaiden).	
<ul> <li>2-10 USJ 30</li> <li>3-9 USJ 31</li> <li>Willis, Caleb rush for 1 yard to the USJ31 (Ball, Kendyle; Pillow, Chris).</li> <li>Smith, Cody pass complete to Craig, Carter for 19 yards to the 50 yardline, 1ST DOWN USJ (Oliphant, P.).</li> </ul>	P1
<ul> <li>1-10 USJ 50 Wallace, Tyler rush for 5 yards to the DAVIDAC45 (Ball, Kendyle; Russell, Canaan).</li> <li>2-5 Davidac 45 Smith, Cody pass incomplete to McGrath, Joseph, QB hurry by Quinn, Aj.</li> </ul>	
<ul> <li>3-5 Davidac 45 Smith, Cody pass incomplete to Craig, Carter.</li> <li>4-5 Davidac 45 Pledger, Ben punt 30 yards to the DAVIDAC15, fair catch by Rice, Kelvi, PENALTY USJ holding declined.</li> </ul>	
6 plays, 25 yards, 2:34	
DAVIDSON ACADEMY drive start at 09:10. 1-10 Davidac 15 Swinea, Griffin rush for loss of 2 yards to the DAVIDAC13 (Seals, Raleigh). 2-12 Davidac 13 Swinea, Griffin rush for 4 yards to the DAVIDAC17 (Craig, Carter).	
3-8 Davidac 17 Rawls, Bryce pass complete to Quinn, Aj for 13 yards to the DAVIDAC30, 1ST DOWN DAVIDAC (Willis, Caleb).	P2
<ul> <li>1-10 Davidac 30 Rice, Jaiden rush for loss of 1 yard to the DAVIDAC29 (Wallace, Tyler; Jones, Josh).</li> <li>2-11 Davidac 29 Orr, Julius rush for loss of 6 yards to the DAVIDAC23 (Haynes, Steele).</li> <li>3-17 Davidac 23 Rawls, Bryce rush for no gain to the DAVIDAC23 (Wallace, Tyler).</li> </ul>	
4-17 Davidac 23 Rawls, Bryce punt 36 yards to the USJ41, Carlock, Wesley return 3 yards to the USJ44 (Oliphant, P.).	
6 plays, 8 yards, 3:49	
USJ drive start at 05:21. 1-10 USJ 44 Willis, Caleb rush for 9 yards to the DAVIDAC47 (Rawls, Bryce).	
2-1 Davidac 47 Willis, Caleb rush for 1 yard to the DAVIDAC46, 1ST DOWN USJ (Russell, Canaan).	R2
1-10 Davidac 46 Smith, Cody pass complete to Long, Brendan for 8 yards to the DAVIDAC38 (Rice, Jaiden), QB hurry by Ball, Kendyle.	
<ul> <li>2-2 Davidac 38 Wallace, Tyler rush for loss of 2 yards to the DAVIDAC40 (Ball, Kendyle).</li> <li>3-4 Davidac 40 Wallace, Tyler rush for 6 yards to the DAVIDAC34, 1ST DOWN USJ (Russell, Canaan; Brockman, Johan)</li> </ul>	R3
Jalen). 1-10 Davidac 34 Willis, Caleb rush for 2 yards to the DAVIDAC32 (Brockman, Jalen).	
2-8 Davidac 32 Carlock, Wesley rush for loss of 9 yards to the DAVIDAC41 (Rice, Jaiden).	
3-17 Davidac 41 Smith, Cody pass complete to Craig, Carter for 41 yards to the DAVIDACO, 1ST DOWN USJ,	P4
TOUCHDOWN, clock 01:34. <u>1-G Davidac 03</u> Pledger, Ben kick attempt failed (blocked) (blocked by Rice, Jaiden).	
Davidson Academy 7, USJ 6	
8 plays, 56 yards, 3:47	
Pledger, Ben kickoff 60 yards to the DAVIDACO, touchback.	
DAVIDSON ACADEMY drive start at 01:34. 1-10 Davidac 20 Swinea, Griffin rush for 7 yards to the DAVIDAC27 (Carlock, Wesley; Haynes, Steele),	
PENALTY DAVIDAC illegal block (Litton, Eli) 10 yards to the DAVIDAC27 (Callock, Wesley, Haynes, Steele),	
1-20 Davidac 10 Rice, Jaiden rush for no gain to the DAVIDAC10 (Tabor, Tyke;Long, Brendan).	
2-20 Davidac 10 Rawls, Bryce pass complete to Swinea, Griffin for 8 yards to the DAVIDAC18 (Tabor,	
Tyke; Willis, Caleb). END OF 1st QUARTER: Davidson Academy 7, USJ 6	
Time 1st Downs Conversions	
Quarter Summary Score Poss R P X T 3rd 4th Rushing Passing Penalties	
USJ606:2122043-40-08-134-6-0-630-0Davidson Academy705:3911021-20-07-592-2-0-212-15	

# Quickie Statistics (1st quarter) USJ vs Davidson Academy (Dec. 5, 2019 at Cookeville, Tenn.)

		USJ	DAVIDAC	
	Score	6	7	
	FIRST DOWNS	4	2	
	RUSHES-YARDS (NET)	8-13	7-59	
	PASSING YDS (NET)	63	21	
	Passes Att-Comp-Int	6-4-0	2-2-0	
	TOTAL OFFENSE PLAYS-YAR		9-80	
	Fumble Returns-Yards	0-0	0-0	
	Punt Returns-Yards	1-3	0-0	
	Kickoff Returns-Yards	1-0	1-5	
	Interception Returns-Yards	0-0	0-0	
	Punts (Number-Avg)	1-30.0	1-36.0	
	Fumbles-Lost	0-0	0-0	
	Penalties-Yards	0-0	2-15	
	Possession Time	06:21	05:39	
	Third-Down Conversions	3 of 4	1 of 2	
	Fourth-Down Conversions	0 of 0	0 of 0	
USJ		Davidson Acad	lemy	
Rushing	No. Gain Loss Net TD Lg Avg	Rushing	No. Gain Loss Net TD	Lg Avg
Willis, Caleb	4 13 0 13 0 9 3.2	Swinea, Griffin	3 68 2 66 1	64 22.0
Wallace, Tyler	3 11 2 9 0 6 3.0	Rawls, Bryce	1 0 0 0 0	0 0.0
Carlock, Wesley	1 0 9 -9 0 0 -9.0	Rice, Jaiden	2 0 1 -1 0	0 -0.5
		Orr, Julius	1 0 6 -6 0	0 -6.0
Passing	CAL Vds TD Long Sack	Passing		ng Sack
Smith, Cody	<u>C-A-I Yds TD Long Sack</u> 4-6-0 63 1 41 0	Rawls, Bryce	<u>C-A-I Yds TD Lo</u> 2-2-0 21 0	13 0
Simili, Obdy		Rums, Dryce		10 0
Receiving	No. Yards TD Long	Receiving	No. Yards TD Long	2
Craig, Carter	2 60 1 41	Quinn, Aj	1 13 0 13	3
Long, Brendan	1 8 0 8	Swinea, Griffin	1 8 0 8	3
Carlock, Wesley	1 -5 0 0			
Dupting	No Vda Ava Long Loop TD	Dupting		
<u>Punting</u> Pledger, Ben	No.         Yds         Avg         Long         In20         TB           1         30         30.0         30         1         0	Punting Rawls, Bryce	<u>No. Yds Avg Long</u> 1 36 36.0 36	<u>In20 TB</u> 0 0
Fleugel, Bell	1 30 30.0 30 1 0	Rawis, Di yce	1 30 30.0 30	0 0
Punt Returns	No. Yards TD Long	Punt Returns	No. Yards TD Long	1
Carlock, Wesley	1 3 0 3			<u>,                                     </u>
j				
Kick Returns	No. Yards TD Long	Kick Returns	No. Yards TD Long	1
McGrath, Joseph	1 0 0 0	Rice, Jaiden	1 5 0 5	5
Tackles	UA-A Total Sacks TFL	Tackles	UA-A Total Sacks	TFL
Wallace, Tyler	2-1 2.5 0.0 0.5	Rice, Jaiden	3-0 3.0 0.0	2.0
Willis, Caleb	1-1 1.5 0.0 0.0	Oliphant, P.	2-0 2.0 0.0	0.0
Seals, Raleigh	1-0 1.0 0.0 1.0	Russell, Canaan	1-2 2.0 0.0	0.0
Craig, Carter	1-0 1.0 0.0 0.0	Ball, Kendyle	1-2 2.0 0.0	1.0
<u>Otr</u> Time	Scoring Play			V-H
1st 11:44	DAVIDAC - Swinea, Griffin 64 yd run (S	weeten, Kyle kick).	1-64 0:16	0 - 7
01:34	USJ - Craig, Carter 41 yd pass from Smith, Cody (Plede			6 - 7

### Play-by-Play Summary (2nd quarter) USJ vs Davidson Academy (Dec. 5, 2019 at Cookeville, Tenn.)

	Davidac Davidac		Start of 2nd quarter, clock 12:00. Rawls, Bryce pass complete to Quinn, Aj for 20 yards to the DAVIDAC38, 1ST DOWN DAVIDAC	P3
	Davidac Davidac		(Carlock, Wesley), QB hurry by Seals, Raleigh. PENALTY DAVIDAC substitution infraction (Rice, Jaiden) 5 yards to the DAVIDAC33. Swinea, Griffin rush for 4 yards to the DAVIDAC37 (Willis, Caleb).	
2-11	Davidac Davidac Davidac	37	Swinea, Griffin rush for 1 yard to the DAVIDAC38 (Verdung, Blaine). Rawls, Bryce pass incomplete to McAdoo, Jaidyn, PENALTY USJ roughing passer 15 yards to	X4
	USJ 47 USJ 49		the USJ47, 1ST DOWN DAVIDAC, NO PLAY. McAdoo, Jaidyn rush for loss of 2 yards to the USJ49 (Long, Brendan). Swinea, Griffin rush for 3 yards to the USJ46 (Long, Brendan; Wallace, Tyler).	
	USJ 46 USJ 37		Rawls, Bryce pass complete to Oliphant, P. for 9 yards to the USJ37, 1ST DOWN DAVIDAC (Willis, Caleb). Orr, Julius rush for loss of 4 yards to the USJ41 (Wallace, Tyler; Haynes, Steele).	P5
	USJ 41		Orr, Julius rush for 3 yards to the USJ38 (Tabor, Tyke).	
	USJ 38 USJ 38		Timeout Davidson Academy, clock 07:17. TEAM rush for loss of 7 yards to the USJ45, fumble by TEAM recovered by DAVIDAC Rawls, Bryce at USJ45.	
	USJ 45 Davidac	50	PENALTY DAVIDAC DE (Rawls, Bryce) 5 yards to the 50 yardline. Rawls, Bryce punt 45 yards to the USJ5, downed.	
USJ drive s	start at O	6:17	<i>11 plays, 30 yards, 7:17</i> 1.	
1-10 US	J 05	Will	is, Caleb rush for loss of 1 yard to the USJ4 (Quinn, Aj).	
2-11 US	J 04	Smi Kelv	ith, Cody pass complete to Craig, Carter for 13 yards to the USJ17, 1ST DOWN USJ (Rice, vi).	Р5
1-10 US		Smi	ith, Cody pass complete to McGrath, Joseph for 4 yards to the USJ21 (Orr, Julius).	
2-6 US	J 21		ith, Cody pass complete to Carlock, Wesley for 19 yards to the USJ40, 1ST DOWN USJ vinea, Griffin).	P6
1-10 US	J 40	•	llace, Tyler rush for 10 yards to the 50 yardline, 1ST DOWN USJ (Rawls, Bryce).	R7
1-10 US	J 50		ith, Cody pass complete to Carlock, Wesley for 50 yards to the DAVIDACO, 1ST DOWN USJ,	P8
1-G Da	vidac 03		JCHDOWN, clock 05:00. dger, Ben pass attempt to Haynes, Steele good.	
			USJ 14, Davidson Academy 7	
		Dlor	<i>6 plays, 95 yards, 1:17</i> dger, Ben kickoff 58 yards to the DAVIDAC2, Rice, Kelvi return 14 yards to the	
			/IDAC16 (Craig, Carter; Haynes, Steele).	
			rive start at 05:00.	
1-10 2-3	Davidac Davidac		Swinea, Griffin rush for 7 yards to the DAVIDAC23 (Craig, Carter). Swinea, Griffin rush for 6 yards to the DAVIDAC29, 1ST DOWN DAVIDAC (Verdung, Blaine).	R6
	Davidac		Rawls, Bryce pass complete to Russell, Canaan for 35 yards to the USJ36, 1ST DOWN DAVIDAC	P7
1 10	USJ 36		(Tabor, Tyke). Swinea, Griffin rush for 36 yards to the USJ0, 1ST DOWN DAVIDAC, TOUCHDOWN, clock 03:39.	R8
	USJ 03		Sweeten, Kyle kick attempt failed (blocked) (blocked by Wallace, Tyler).	ко
			USJ 14, Davidson Academy 13	
			<i>4 plays, 84 yards, 1:21</i> Laird, Cole kickoff 25 yards to the USJ35, Haynes, Steele return 40 yards to the	
			DAVIDAC25 (Ball, Kendyle).	
USJ drive s				
1-10 Da 2-10 Da			ith, Cody pass incomplete to Carlock, Wesley (Oliphant, P.). ith, Cody pass complete to Craig, Carter for 1 yard to the DAVIDAC24 (Rice,	
		Kelv	vi;Rawls, Bryce).	
			eout USJ, clock 03:01.	
			ith, Cody pass incomplete to Craig, Carter. ith, Cody pass incomplete to Carlock, Wesley, QB hurry by Quinn, Aj.	
			4 plays, 1 yard, 0:47	
			rive start at 02:52. Swinea, Griffin rush for loss of 2 yards to the DAVIDAC22, fumble forced by Wallace,	
1-10	Davidad	27	Tyler, fumble by Swinea, Griffin recovered by USJ Carlock, Wesley at DAVIDAC16, Carlock,	
			Wesley for 15 yards to the DAVIDAC1 (Litton, Eli).	
USJ drive s	start at O	2:39	<i>1 play, minus 8 yards, 0:13</i> 9, USJ ball on DAVIDAC1.	
1-G Da	vidac 01	Wal	llace, Tyler rush for no gain to the DAVIDAC1 (Oliphant, P.;Pillow, Chris).	
	vidac 01 vidac 03		nes, Steele rush for 1 yard to the DAVIDACO, TOUCHDOWN, clock 01:58. dger, Ben kick attempt good.	
	1000 00		USJ 21, Davidson Academy 13	
			2 plays, 1 yard, 0:41	
			dger, Ben kickoff 31 yards to the DAVIDAC29, Rice, Jaiden return 12 yards to the /IDAC41 (Wallace, Tyler).	
		ЛYd	rive start at 01:58.	
1-10	Davidac	41	Swinea, Griffin rush for 3 yards to the DAVIDAC44 (Verdung, Blaine).	

### Play-by-Play Summary (2nd quarter) USJ vs Davidson Academy (Dec. 5, 2019 at Cookeville, Tenn.)

2-7	Davidac 44	Rawls, Bryce pass complete to Swinea, Griffin for 13 yards to the USJ43, 1ST DOWN DAVIDAC	P9
		(Carlock, Wesley).	
1-10	USJ 43	Swinea, Griffin rush for 7 yards to the USJ36 (Verdung, Blaine).	
2-3	USJ 36	Rawls, Bryce pass incomplete to Rice, Kelvi.	
3-3	USJ 36	Rawls, Bryce pass incomplete to Rice, Jaiden, QB hurry by Verdung, Blaine.	
4-3	USJ 36	PENALTY DAVIDAC false start (Webb, Jerrett) 5 yards to the USJ41.	
4-8	USJ 41	Rawls, Bryce rush for 9 yards to the USJ32, 1ST DOWN DAVIDAC (Craig, Carter).	R10
1-10	USJ 32	Timeout Davidson Academy, clock 00:40.	
1-10	USJ 32	Rawls, Bryce pass complete to Quinn, Aj for 9 yards to the USJ23 (Wallace, Tyler).	
2-1	USJ 23	Rawls, Bryce rush for 16 yards to the USJ7, 1ST DOWN DAVIDAC (Carlock, Wesley).	R11
1-G	USJ 07	Timeout Davidson Academy, clock 00:07.	
1-G	USJ 07	PENALTY DAVIDAC false start 5 yards to the USJ12.	
1-G	USJ 12	Rawls, Bryce sacked for loss of 1 yard to the USJ13 (Verdung, Blaine).	
		End of half, clock 00:00.	
		9 plays, 46 yards, 1:58	
		END OF 2nd OUARTER: US 21 Davidson Academy 13	

END OF 2nd QUARTER: USJ 21, Davidson Academy 13											
Time 1st Downs Conversions											
Quarter Summary	Score	Poss	R	Ρ	Х	Т	3rd	4th	Rushing	Passing	Penalties
USJ	15	02:45	1	3	0	4	0-1	0-1	4-10	5-8-0-87	1-15
Davidson Academy	6	09:15	4	4	1	9	2-4	1-1	16-73	5-7-0-86	4-20

### Quickie Statistics (Halftime) USJ vs Davidson Academy (Dec. 5, 2019 at Cookeville, Tenn.)

	USJ	DAVIDAC
Score	21	13
FIRST DOWNS	8	11
RUSHES-YARDS (NET)	12-23	23-132
PASSING YDS (NET)	150	107
Passes Att-Comp-Int	14-9-0	9-7-0
TOTAL OFFENSE PLAYS-YARDS	26-173	32-239
Fumble Returns-Yards	1-15	0-0
Punt Returns-Yards	1-3	0-0
Kickoff Returns-Yards	2-40	3-31
Interception Returns-Yards	0-0	0-0
Punts (Number-Avg)	1-30.0	2-40.5
Fumbles-Lost	0-0	2-1
Penalties-Yards	1-15	6-35
Possession Time	09:06	14:54
Third-Down Conversions	3 of 5	3 of 6
Fourth-Down Conversions	0 of 1	1 of 1

Davidson Academy

#### USJ

Rushing	No. Gain Loss Net TD Lg Avg	Rushing No. Gain Loss Net TD Lg Avg
Wallace, Tyler	5 21 2 19 0 10 3.8	Swinea, Griffin 12 135 10 125 2 64 10.4
Willis, Caleb	5 13 1 12 0 9 2.4	Rawls, Bryce 4 25 1 24 0 16 6.0
Haynes, Steele	1 1 0 1 1 1 1.0	Rice, Jaiden 2 0 1 -1 0 0 -0.5
Carlock, Wesley	1 0 9 -9 0 0 -9.0	McAdoo, Jaidyn 1 0 2 -2 0 0 -2.0
Dessing		
Passing	<u>C-A-I Yds TD Long Sack</u> 9-14-0 150 2 50 0	PassingC-A-IYdsTDLongSackRawls, Bryce7-9-01070351
Smith, Cody	9-14-0 150 2 50 0	Rawis, Bryce 7-9-0 107 0 35 1
Receiving	No. Yards TD Long	Receiving No. Yards TD Long
Craig, Carter	4 74 1 41	Quinn, Aj 3 42 0 20
Carlock, Wesley	3 64 1 50	Swinea, Griffin 2 21 0 13
Long, Brendan	1 8 0 8	Russell, Canaan 1 35 0 35
McGrath, Joseph	1 4 0 4	Oliphant, P. 1 9 0 9
D. us the s		
Punting	No. Yds Avg Long In20 TB	Punting No. Yds Avg Long In20 TB
Pledger, Ben	1 30 30.0 30 1 0	Rawls, Bryce         2         81         40.5         45         1         0
Punt Returns	No. Yards TD Long	Punt Returns No. Yards TD Long
Carlock, Wesley	1 3 0 3	
Kick Returns	No. Yards TD Long	Kick Returns No. Yards TD Long
Haynes, Steele	<u>1 40 0 40</u>	Rice, Jaiden 2 17 0 12
McGrath, Joseph	1 0 0 0	Rice, Kelvi 1 14 0 14
mooraan, sosopri		
Tackles	UA-A Total Sacks TFL	Tackles UA-A Total Sacks TFL
Wallace, Tyler	5-3 6.5 0.0 2.0	Rice, Jaiden 3-0 3.0 0.0 2.0
Verdung, Blaine	5-0 5.0 1.0 1.0	Ball, Kendyle 2-2 3.0 0.0 1.0
Craig, Carter	3-1 3.5 0.0 0.0	Oliphant, P. 2-1 2.5 0.0 0.0
Willis, Caleb	3-1 3.5 0.0 0.0	Rawls, Bryce 2-1 2.5 0.0 0.0
<u>Qtr Time</u>	Scoring Play	
1st 11:44	DAVIDAC - Swinea, Griffin 64 yd run (S	
01:34	USJ - Craig, Carter 41 yd pass from Smith, Cody (Pled	
2nd 05:00	USJ - Carlock, Wesley 50 yd pass from Smith, Cody (H	
03:39	DAVIDAC - Swinea, Griffin 36 yd run (S	
01.28	USL - Havnes Steele 1 vd run (Pledger	Ben kick) $2 \cdot 1 \cap 41$ $21 \cdot 13$

01:58 USJ - Haynes, Steele 1 yd run (Pledger, Ben kick), 2-1 0:41

21 - 13

### Play-by-Play Summary (3rd quarter) USJ vs Davidson Academy (Dec. 5, 2019 at Cookeville, Tenn.)

2-G USJ 13	Start of 3rd quarter, clock 12:00. DAVIDAC ball on DAVIDAC40. Laird, Cole kickoff 42 yards to the USJ18, Tabor, Tyke return 23 yards to the USJ41 (Ball, Kendyle), PENALTY USJ illegal block 15 yards to the USJ26, 1st and 10, USJ ball on	
	USJ26.	
USJ drive start at 1		
1-10 USJ 26 1-15 USJ 21	PENALTY USJ false start (Taylor, Cade) 5 yards to the USJ21. Smith, Cody pass complete to Carlock, Wesley for 9 yards to the USJ30 (Quinn, Ai).	
2-6 USJ 30	Smith, Cody pass complete to Carlock, Wesley for 6 yards to the USJ36 (Rice, Kelvi),	
2-0 03130	PENALTY USJ ineligible downfield on pass (Jones, Josh) 5 yards to the USJ25, NO PLAY.	
2-11 USJ 25	Smith, Cody sacked for loss of 5 yards to the USJ20 (Rawls, Bryce).	
3-16 USJ 20	Timeout USJ, clock 10:16.	
3-16 USJ 20	Smith, Andrew pass complete to Wallace, Tyler for loss of 5 yards to the USJ15 (Rawls,	
3 10 003 20	Bryce), QB hurry by Ball, Kendyle.	
4-21 USJ 15	Pledger, Ben punt 24 yards to the USJ39, downed.	
121 000 10	<i>3 plays, minus 11 yards, 2:33</i>	
DAVIDSON ACADE	MY drive start at 09:27.	
1-10 USJ 39	Swinea, Griffin rush for 3 yards to the USJ36 (Jones, Josh).	
2-7 USJ 36	Swinea, Griffin rush for 5 yards to the USJ31 (Wallace, Tyler).	
3-2 USJ 31	Swinea, Griffin rush for 1 yard to the USJ30 (Long, Brendan; Jones, Josh).	
4-1 USJ 30	Rawls, Bryce rush for 10 yards to the USJ20, 1ST DOWN DAVIDAC (Carlock, Wesley).	R12
1-10 USJ 20	Rawls, Bryce rush for 3 yards to the USJ17 (Craig, Carter).	
2-7 USJ 17	PENALTY DAVIDAC false start (Pillow, Chris) 5 yards to the USJ22.	
2-12 USJ 22	PENALTY DAVIDAC false start (Norton, Brown) 5 yards to the USJ27.	
2-17 USJ 27	Rawls, Bryce rush for 16 yards to the USJ11 (Long, Brendan; Craig, Carter).	
3-1 USJ 11	Rawls, Bryce rush for 3 yards to the USJ8, 1ST DOWN DAVIDAC (Willis, Caleb).	R13
1-G USJ 08	Swinea, Griffin rush for 8 yards to the USJ0, TOUCHDOWN, clock 05:39.	
1-G USJ 03	Rawls, Bryce pass attempt failed (intercepted), PENALTY DAVIDAC illegal motion declined.	
	USJ 21, Davidson Academy 19	
	8 plays, 39 yards, 3:48	
	Laird, Cole kickoff 13 yards to the USJ47, Phipps, Sawyer return 0 yards to the USJ47.	
USJ drive start at C		
1-10 USJ 47	Smith, Cody pass incomplete to Long, Brendan.	
2-10 USJ 47	Smith, Cody pass incomplete to Craig, Carter, QB hurry by Quinn, Aj.	DO
3-10 USJ 47	Smith, Cody pass complete to Carlock, Wesley for 44 yards to the DAVIDAC9, 1ST DOWN USJ	P9
1-G Davidac 09	(Rice, Jaiden). Wallace, Tyler rush for no gain to the DAVIDAC9 (Rawls, Bryce;Orr, Julius).	
	Wallace, Tyler rush for 1 yard to the DAVIDAC8 (Russell, Canaan; Pillow, Chris).	
	Carlock, Wesley rush for 2 yards to the DAVIDAC6 (Quinn, Aj; Russell, Canaan).	
	Pledger, Ben field goal attempt from 23 MISSED - wide left, spot at DAVIDAC20, clock	
	02:43.	
	7 plays, 47 yards, 2:56	
DAVIDSON ACADEN	MY drive start at 02:43.	
1-10 Davidac		
2-11 Davidac		R14
1-10 USJ 22	Swinea, Griffin rush for 2 yards to the USJ20 (Long, Brendan).	
2-8 USJ 20	Rawls, Bryce rush for 8 yards to the USJ12, 1ST DOWN DAVIDAC (Craig, Carter).	R15
1-10 USJ 12	Rawls, Bryce rush for no gain to the USJ12 (Wallace, Tyler).	
2-10 USJ 12	Swinea, Griffin rush for 7 yards to the USJ5 (McGrath, Joseph).	
	END OF 3rd QUARTER: USJ 21, Davidson Academy 19	
	Time 1st Downs Conversions	

		Time		1st D	owns	5	Conve	ersions			
Quarter Summary	Score	Poss	R	Р	Х	Т	3rd	4th	Rushing	Passing	Penalties
USJ	0	05:29	0	1	0	1	1-3	0-0	4-(-2)	3-5-0-48	3-25
Davidson Academy	6	06:31	4	0	0	4	1-2	1-1	14-124	0-0-0-0	2-10

# Quickie Statistics (3rd quarter) USJ vs Davidson Academy (Dec. 5, 2019 at Cookeville, Tenn.)

	USJ	DAVIDAC
Score	21	19
FIRST DOWNS	9	15
RUSHES-YARDS (NET)	16-21	37-256
PASSING YDS (NET)	198	107
Passes Att-Comp-Int	19-12-0	9-7-0
TOTAL OFFENSE PLAYS-YARDS	35-219	46-363
Fumble Returns-Yards	1-15	0-0
Punt Returns-Yards	1-3	0-0
Kickoff Returns-Yards	4-63	3-31
Interception Returns-Yards	0-0	0-0
Punts (Number-Avg)	2-27.0	2-40.5
Fumbles-Lost	0-0	2-1
Penalties-Yards	4-40	8-45
Possession Time	14:35	21:25
Third-Down Conversions	4 of 8	4 of 8
Fourth-Down Conversions	0 of 1	2 of 2

Davidson Academy

#### USJ

000		Daviason Academy	
Rushing	No. Gain Loss Net TD Lg Avg	Rushing No. Gain Loss Net 1	TD Lg Avg
Wallace, Tyler	7 22 2 20 0 10 2.9	Swinea, Griffin 20 220 11 209	3 64 10.4
Willis, Caleb	5 13 1 12 0 9 2.4	Rawls, Bryce 10 65 1 64	0 16 6.4
Haynes, Steele	1 1 0 1 1 1 1.0	Rice, Jaiden 2 0 1 -1	0 0 -0.5
Smith, Cody	1 0 5 -5 0 0 -5.0	McAdoo, Jaidyn 1 0 2 -2	0 0 -2.0
5		,	
Passing	C-A-I Yds TD Long Sack	Passing C-A-I Yds TD	Long Sack
Smith, Cody	11-18-0 203 2 50 1	Rawls, Bryce 7-9-0 107 0	35 1
Smith, Andrew	1-1-0 -5 0 0 0	·	
Receiving	<u>No. Yards TD Long</u>	Receiving No. Yards TD Lo	ong
Carlock, Wesley	5 117 1 50	Quinn, Aj 3 42 0	20
Craig, Carter	4 74 1 41	Swinea, Griffin 2 21 0	13
Long, Brendan	1 8 0 8	Russell, Canaan 1 35 0	35
McGrath, Joseph	1 4 0 4	Oliphant, P. 1 9 0	9
Punting	No. Yds Avg Long In20 TB	Punting No. Yds Avg Long	g In20 TB
Pledger, Ben	2 54 27.0 30 1 0	Rawls, Bryce 2 81 40.5 4	5 1 0
Punt Returns	No. Yards TD Long	Punt Returns No. Yards TD Lo	ong
Carlock, Wesley	1 3 0 3		
Kick Returns	<u>No. Yards TD Long</u>		ong
Haynes, Steele	1 40 0 40	Rice, Jaiden 2 17 0	12
Tabor, Tyke	1 23 0 23	Rice, Kelvi 1 14 0	14
Tackles	UA-A Total Sacks TFL	Tackles UA-A Total Sacks	
Wallace, Tyler	7-3 8.5 0.0 2.0	Rawls, Bryce 4-2 5.0 1.0	2.0
Verdung, Blaine	6-0 6.0 1.0 2.0	Rice, Jaiden 4-0 4.0 0.0	2.0
Craig, Carter	5-2 6.0 0.0 0.0	Ball, Kendyle 3-2 4.0 0.0	
Willis, Caleb	4-1 4.5 0.0 0.0	Russell, Canaan 1-4 3.0 0.0	0.0
<u>Qtr Time</u>	Scoring Play		V-H
1st 11:44	DAVIDAC - Swinea, Griffin 64 yd run (S		0 - 7
01:34	USJ - Craig, Carter 41 yd pass from Smith, Cody (Plede		6 - 7
2nd 05:00	USJ - Carlock, Wesley 50 yd pass from Smith, Cody (H		14 - 7
03:39	DAVIDAC - Swinea, Griffin 36 yd run (S		14 - 13
01:58	USJ - Haynes, Steele 1 yd run (Pledger,		21 - 13
3rd 05:39	DAVIDAC - Swinea, Griffin 8 yd run (Ra	wls, Bryce pass intcpt), 8-39 3:48	21 - 19

### Play-by-Play Summary (4th quarter) USJ vs Davidson Academy (Dec. 5, 2019 at Cookeville, Tenn.)

3-3 USJ 05 3-3 USJ 05	Start of 4th quarter, clock 12:00. Rawls, Bryce rush for 5 yards to the USJ0, 1ST DOWN DAVIDAC, TOUCHDOWN, clock 11:56.	R16
1-G USJ 03	Sweeten, Kyle kick attempt failed.	
	Davidson Academy 25, USJ 21	
	<i>7 plays, 80 yards, 2:47</i> Laird, Cole kickoff 33 yards to the USJ27, McGrath, Joseph return 4 yards to the USJ31 (Laird, Cole), PENALTY USJ illegal block (Coy, Andrew) 10 yards to the USJ21, 1st and 10, USJ ball on USJ21.	
USJ drive start at 1		
1-10 USJ 21	Wallace, Tyler rush for 1 yard to the USJ22 (Ball, Kendyle).	
2-9 USJ 22	Wallace, Tyler rush for 2 yards to the USJ24 (Rawls, Bryce).	
3-7 USJ 24 4-14 USJ 17	Smith, Cody sacked for loss of 7 yards to the USJ17 (Ball, Kendyle). PENALTY USJ false start (Stamper, Nick) 5 yards to the USJ12.	
4-19 USJ 12	Pledger, Ben punt 30 yards to the USJ42, Rice, Kelvi return 0 yards to the USJ42, fumble	
	by Rice, Kelvi recovered by USJ Barnes, Parker at USJ42.	
	3 plays, minus 9 yards, 2:01	
USJ drive start at C		
1-10 USJ 42 2-5 USJ 47	Willis, Caleb rush for 5 yards to the USJ47 (Rawls, Bryce). Timeout USJ, clock 09:19.	
2-5 USJ 47	Smith, Cody pass complete to Carlock, Wesley for 17 yards to the DAVIDAC36, 1ST DOWN USJ	P10
	(Smithson, W.; Russell, Canaan).	
1-10 Davidac 36		
2-5 Davidac 31	Smith, Cody pass complete to Carlock, Wesley for 1 yard to the DAVIDAC30 (Rice, Jaiden), PENALTY USJ IB off-setting, PENALTY DAVIDAC face mask off-setting, NO PLAY.	
2-5 Davidac 31	Smith, Cody pass incomplete to Long, Brendan (Rice, Jaiden), QB hurry by Quinn, Aj,	
	PENALTY USJ ineligible downfield on pass (Seals, Raleigh) 5 yards to the DAVIDAC36, NO	
	PLAY.	
2-10 Davidac 36 3-7 Davidac 33		
4-7 Davidac 33		
	Smith, Cody pass complete to Carlock, Wesley for 8 yards to the DAVIDAC25, 1ST DOWN USJ	P11
	(Quinn, Aj).	
1-10 Davidac 25		010
2-4 Davidac 19	Smith, Cody pass complete to Carlock, Wesley for 14 yards to the DAVIDAC5, 1ST DOWN USJ (Russell, Canaan).	P12
1-G Davidac 05		
	Wallace, Tyler rush for loss of 2 yards to the DAVIDAC7 (Rawls, Bryce; Quinn, Aj).	
	Smith, Cody pass incomplete to Craig, Carter (Swinea, Griffin).	
	Timeout Davidson Academy, clock 05:11. Smith, Cody pass incomplete to Carlock, Wesley (Rice, Jaiden).	
	12 plays, 51 yards, 4:48	
DAVIDSON ACADEM	MY drive start at 05:07.	
	507 Swinea, Griffin rush for 2 yards to the DAVIDAC9 (Craig, Carter; Jones, Josh).	
	PENALTY DAVIDAC false start (Brockman, Jalen) 4 yards to the DAVIDAC5.	
3-4 Davidac	<ul> <li>Rawls, Bryce rush for 8 yards to the DAVIDAC13 (Wallace, Tyler).</li> <li>Rawls, Bryce pass incomplete to Quinn, Aj, PENALTY USJ personal foul (Seals, Raleigh) 15</li> </ul>	X17
e i Danado	yards to the DAVIDAC28, 1ST DOWN DAVIDAC, NO PLAY.	
1-10 Davidac		R18
1-G USJ 03	Swinea, Griffin rush for 3 yards to the USJ0, TOUCHDOWN, clock 03:02.	
1-G USJ 03	Rawls, Bryce rush attempt failed. Davidson Academy 31, USJ 21	
1-G Davidac		
1-G Davidac	PENALTY USJ personal foul (Verdung, Blaine) 15 yards to the USJ45.	
1-G USJ 45	Timeout Davidson Academy, clock 03:02.	
	<i>4 plays, 93 yards, 2:05</i> Rice, Kelvi kickoff 13 yards to the USJ32, Morris, Drew return 0 yards to the USJ32,	
	fumble by Morris, Drew recovered by DAVIDAC Orr, Julius at USJ32.	
DAVIDSON ACADEM	MY drive start at 03:02.	
1-10 USJ 32	Swinea, Griffin rush for 2 yards to the USJ30 (Verdung, Blaine; Jones, Josh).	
2-8 USJ 30	Rawls, Bryce rush for 1 yard to the USJ29, fumble by Rawls, Bryce recovered by USJ	
	Haynes, Steele at USJ30, Haynes, Steele for 14 yards to the USJ44 (Litton, Eli). 2 plays, 2 yards, 0:59	
USJ drive start at C	)2:03, USJ ball on USJ44.	
1-10 USJ 44	Smith, Cody sacked for loss of 5 yards to the USJ39 (Quinn, Aj), fumble by Smith, Cody	
	recovered by DAVIDAC Rawls, Bryce at USJ43.	
	<i>1 play, minus 1 yard, 0:04</i> MY drive start at 01:59.	
1-10 USJ 43	TEAM rush for loss of 5 yards to the USJ48.	
2-15 USJ 48	TEAM rush for loss of 5 yards to the DAVIDAC47.	

### Play-by-Play Summary (4th quarter) USJ vs Davidson Academy (Dec. 5, 2019 at Cookeville, Tenn.)

3-20 Davidac 47 TEAM rush for loss of 5 yards to the DAVIDAC42.

End of	game,	clock	00:00.

		FINAL	SCC					<i>ards, 1::</i> lemy 31	<i>59</i> I, USJ 21		
Quarter Summary	Score	Time Poss	R	1st D P	owns X	; Т	Conve 3rd	rsions 4th	Rushing	Passing	Penalties
USJ	0	06:53	0	3	0	3	0-3	1-2	8-7	4-8-0-44	5-50
Davidson Academy	12	05:07	2	0	1	3	1-2	0-0	10-74	0-0-0-0	1-4

# Quickie Statistics (4th quarter) USJ vs Davidson Academy (Dec. 5, 2019 at Cookeville, Tenn.)

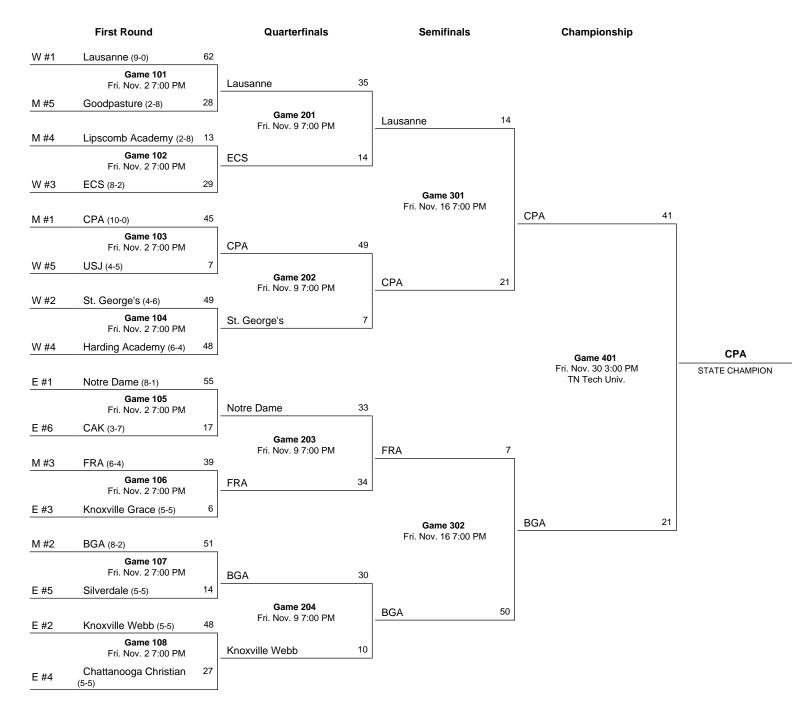
	USJ	DAVIDAC
Score	21	31
FIRST DOWNS	12	18
RUSHES-YARDS (NET)	24-28	47-330
PASSING YDS (NET)	242	107
Passes Att-Comp-Int	27-16-0	9-7-0
TOTAL OFFENSE PLAYS-YARDS	51-270	56-437
Fumble Returns-Yards	2-29	0-0
Punt Returns-Yards	1-3	1-0
Kickoff Returns-Yards	6-67	3-31
Interception Returns-Yards	0-0	0-0
Punts (Number-Avg)	3-28.0	2-40.5
Fumbles-Lost	2-2	4-3
Penalties-Yards	9-90	9-49
Possession Time	21:28	26:32
Third-Down Conversions	4 of 11	5 of 10
Fourth-Down Conversions	1 of 3	2 of 2

Davidson Academy

#### USJ

000		Daviason Academy	
Rushing	No. Gain Loss Net TD Lg Avg	Rushing No. Gain Loss	Net TD Lg Avg
Wallace, Tyler	12 34 4 30 0 10 2.5	Swinea, Griffin 24 296 11	285 4 69 11.9
Willis, Caleb	6 18 1 17 0 9 2.8	Rawls, Bryce 13 78 1	77 1 16 5.9
Haynes, Steele	1 1 0 1 1 1 1.0	Rice, Jaiden 2 0 1	-1 0 0 -0.5
Carlock, Wesley	2 2 9 -7 0 2 -3.5	McAdoo, Jaidyn 1 0 2	
ourious, westey			2 0 0 2.0
Passing	C-A-I Yds TD Long Sack	Passing C-A-I Yo	ds TD Long Sack
Smith, Cody	15-26-0 247 2 50 3		07 0 35 1
Smith, Andrew	1-1-0 -5 0 0 0		57 6 35 1
Smith, Andrew	1-1-0 -3 0 0 0		
Receiving	No. Yards TD Long	Receiving No. Yards	TD Long
Carlock, Wesley	8 156 1 50	Quinn, Aj 3 42	0 20
Craig, Carter	4 74 1 41	Swinea, Griffin 2 21	0 13
McGrath, Joseph		Russell, Canaan 1 35 Oliphant, P. 1 9	
Long, Brendan	1 8 0 8	Oliphant, P. 1 9	0 9
Dupting	No Vda Ava Long In20 TR	Dupting No Vdc A	a long looo TD
<u>Punting</u> Pledger, Ben	No.         Yds         Avg         Long         In20         TB           3         84         28.0         30         1         0	PuntingNo.YdsAvRawls, Bryce28140	<u>/g Long In20 TB</u> 5 45 1 0
Pleugel, bell	5 64 26.0 50 I U	Rawis, bijute 2 of 40	.5 45 1 0
Punt Returns	No. Yards TD Long	Punt Returns No. Yards	TD Long
Carlock, Wesley	<u>1 3 0 3</u>	Rice, Kelvi 1 0	
Callock, wesley	1 5 0 5	RICE, REIVI I U	0 0
Kick Returns	No. Yards TD Long	Kick Returns No. Yards	TD Long
McGrath, Joseph	2 4 0 4	Rice, Jaiden 2 17	0 12
Phipps, Sawyer	1 0 0 0	Rice, Kelvi 1 14	0 14
Thipps, Sawyer			0 14
Tackles	UA-A Total Sacks TFL	Tackles UA-A Total	Sacks TFL
Wallace, Tyler	8-3 9.5 0.0 2.0	Rawls, Bryce 6-3 7.5	1.0 2.5
Verdung, Blaine	6-1 6.5 1.0 2.0	Russell, Canaan 4-5 6.5	0.0 0.0
Craig, Carter	5-3 6.5 0.0 0.0	Ball, Kendyle 5-2 6.0	1.0 2.0
Willis, Caleb	4-1 4.5 0.0 0.0	Quinn, Aj 4-2 5.0	1.0 2.5
Qtr Time	Scoring Play		V-H
1st 11:44	DAVIDAC - Swinea, Griffin 64 yd run (S	weeten, Kyle kick), 1-64 0:16	0 - 7
01:34	USJ - Craig, Carter 41 yd pass from Smith, Cody (Pled		6 - 7
2nd 05:00	USJ - Carlock, Wesley 50 yd pass from Smith, Cody (H		14 - 7
03:39	DAVIDAC - Swinea, Griffin 36 yd run (S		14 - 13
01:58	USJ - Haynes, Steele 1 yd run (Pledger,		21 - 13
3rd 05:39	DAVIDAC - Swinea, Griffin 8 yd run (Ra		21 - 19
4th 11:56	DAVIDAC - Rawls, Bryce 5 yd run (Swe		21 - 25
03:02	DAVIDAC - Swinea, Griffin 3 yd run (Ra		21 - 23
03.02	DAVIDAG - SWITEA, GHITHITS YUTUH (Ka	wis, Dryce rush falled), $4-75$ 2.05	21 - 31



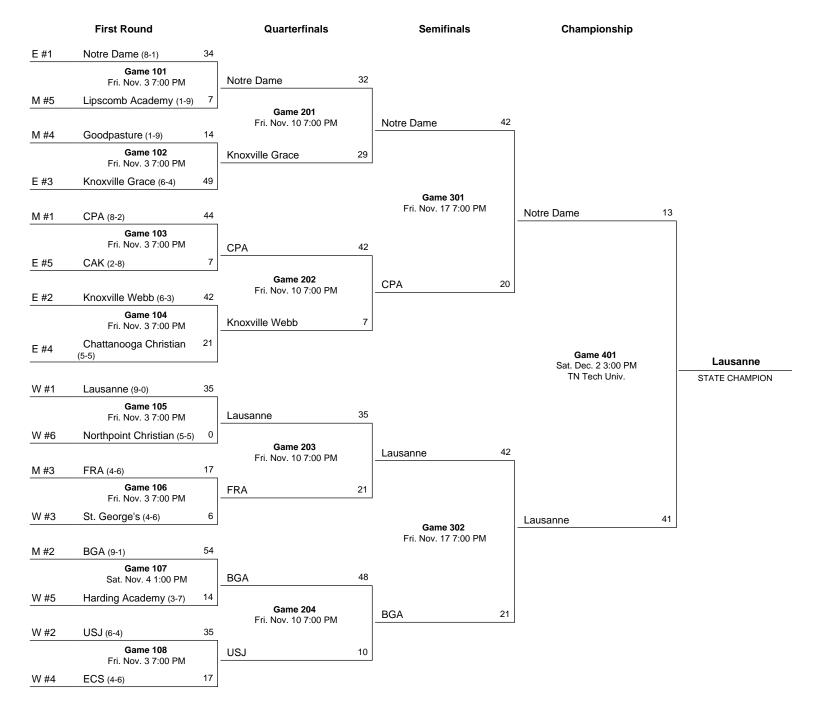


#### Notes:

All times are local time. The higher seed will host. If #1 West and #1 Middle meet in the semifinals, #1 Middle will host. If #2 Middle and #2 East meet in the quarterfinals, #2 East will host.








#### Notes:

All times are local time. The higher seed will host. If #1 East and #1 Middle meet in the semifinals, #1 East will host. If #2 Middle and #2 West meet in the quarterfinals, #2 Middle will Host.






#### Notes:

All times are local time. In the semifinal round the higher seeded team in each bracket shall host. If the two teams are the same seed, in even-numbered years the bottom team in each bracket shall be the host team.





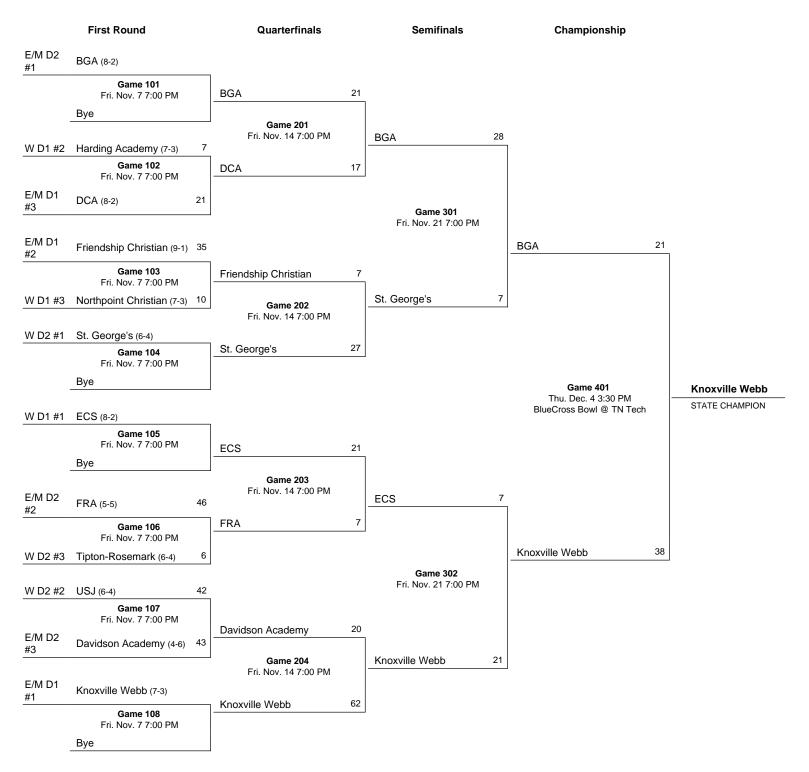




#### Notes:

All times are local time. In the semifinal round the higher seeded team in each bracket shall host. If the two teams are the same seed, in odd-numbered years the top team in each bracket shall be the host team.

#### November 7 - December 4, 2014



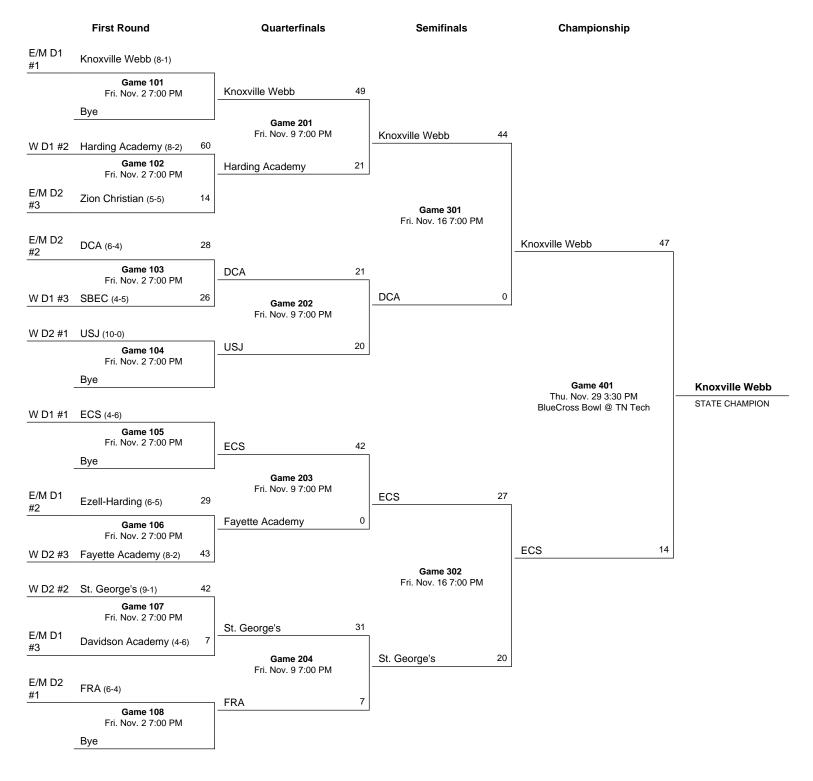


#### November 8 - December 5, 2013

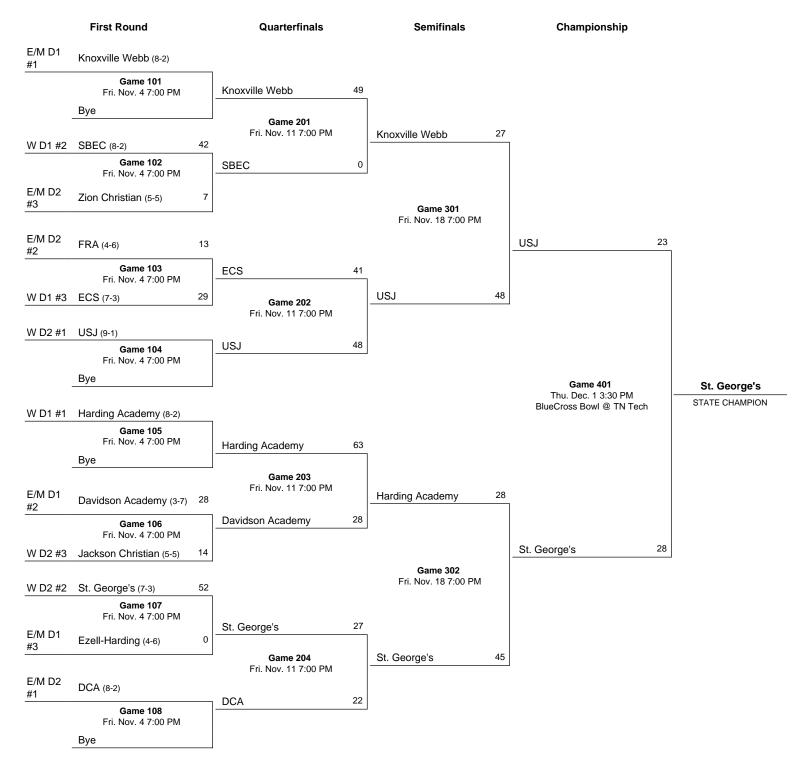












#### 2011 TSSAA BlueCross Bowl Division II Class A Championship Game St. George's Academy vs Univ. School-Jackson (Dec 01, 2011)

#### Scoring Summary

Scoring Summary (Final) St. George's Academy vs Univ. School-Jackson (Dec 01, 2011 at Cookeville, Tenn.) St. George's Academy (11-3) vs. Univ. School-Jackson (12-1) Date: Dec 01, 2011 Site: Cookeville, Tenn. Stadium: Tucker Stadium Attendance: Score by Quarters 1 2 3 4 Score \_\_\_\_\_ \_\_ \_\_ \_\_ \_\_ \_\_\_\_ St. George's Academy 14 0 7 7 - 28 Univ. School-Jackson 0 10 0 13 - 23 Scoring Summary: 1st 11:44 STG - Williams, Omar 60 yd run (Cowan, Henry kick) 1 play, 60 yards, TOP 0:16, STG 7 - USJ 0 01:50 STG - Williams, Omar 1 yd run (Cowan, Henry kick) 13 plays, 80 yards, TOP 5:55, STG 14 - USJ 0 2nd 04:10 USJ - Rushing, Chase 4 yd pass from Garner, Ryan (Smigielski, Troy kick) 9 plays, 75 yards, TOP 3:43, STG 14 - USJ 7 00:01 USJ - Smigielski, Troy 23 yd field goal 13 plays, 81 yards, TOP 2:17, STG 14 - USJ 10 3rd 03:06 STG - Williams, Omar 3 yd run (Cowan, Henry kick) 11 plays, 69 yards, TOP 5:05, STG 21 - USJ 10 4th 11:55 USJ - Mayhall, Lee 5 yd pass from Garner, Ryan (Smigielski, Troy kick) 9 plays, 59 yards, TOP 3:11, STG 21 - USJ 17 08:10 STG - Williams, Omar 15 yd run (Cowan, Henry kick) 9 plays, 66 yards, TOP 3:45, STG 28 - USJ 17 05:28 USJ - Glassman, Adam 5 yd run (Garner, Ryan pass intcpt) 8 plays, 55 yards, TOP 2:42, STG 28 - USJ 23

Total elapsed time: 2:49

Officials: Referee: William Cole; Umpire: Jim Ransom; Linesman: Scott Flerl; Line judge: Steve Plumbly; Back judge: Mark Thacker; Scorer: Janet Layman; Temperature: 60 Wind: Calm Weather: Mostly Sunny

Offensive MVP: Omar Williams, St. George Defensive MVP: Lee Mayhall, USJ

Kickoff time: 3:30 PM End of Game: 6:21

### **Team Statistics**

Team Statistics (Final) St. George's Academy vs Univ. School-Jackson (Dec 01, 2011 at Cookeville, Tenn.)

	STG	USJ
FIRST DOWNS	14	22
Rushing	13	
Passing	1	12
Penalty	0	3
NET YARDS RUSHING	324	107
Rushing Attempts	54	19
Average Per Rush	6.0	5.6
Rushing Touchdowns	4	1
Yards Gained Rushing	352	121
Yards Lost Rushing	28	14
NET YARDS PASSING	20	252
Completions-Attempts-Int	2-5-1	28-50-3
Average Per Attempt	4.0	5.0
Average Per Completion	10.0	9.0
Passing Touchdowns	0	2
TOTAL OFFENSE YARDS	344	359
Total offense plays	59	69
Average Gain Per Play	5.8	5.2
Fumbles: Number-Lost	1-0	2-1
Penalties: Number-Yards	9-93	6-48
PUNTS-YARDS.	4-124	1-35
Average Yards Per Punt Net Yards Per Punt	31.0 31.0	35.0 35.0
Inside 20	51.0 1	35.U 0
50+ Yards	1 0	0
Touchbacks	0	0
Fair catch	0	0
KICKOFFS-YARDS	5-160	5-202
Average Yards Per Kickoff	32.0	40.4
Net Yards Per Kickoff	24.4	26.6
Touchbacks	0	0
Punt returns: Number-Yards-TD.	0-0-0	0-0-0
Average Per Return	0.0	0.0
Kickoff returns: Number-Yds-TD	5-69-0	2-38-0
Average Per Return	13.8	19.0
Interceptions: Number-Yds-TD	3-33-0	1-8-0
Fumble Returns: Number-Yds-TD.	0 - 0 - 0	0 - 1 - 0
Miscellaneous Yards	0	0
Possession Time	27:01	20:59
1st Quarter	7:53	4:07
2nd Quarter	5:14	6:46
3rd Quarter	5:53	6:07
4th Quarter	8:01	3:59
Third-Down Conversions Fourth-Down Conversions	1 of 9 3 of 4	6 of 11 2 of 4
Red-Zone Scores-Chances	3-5	2 01 4 4-5
Touchdowns	3-5	4-5 3-5
Field goals	3-5 0-5	3-5 1-5
Sacks By: Number-Yards	3-13	1-9
PAT Kicks	4-4	2-2
Field Goals	0-0	1-1
		_

### **Individual Statistics**

#### Individual Statistics (Final)

St. George's Academy vs Univ. School-Jackson (Dec 01, 2011 at Cookeville, Tenn.)

No Gain Loss Net TD Lg Avg

#### St. George's Academy

Rushing

#### Univ. School-Jackson

Lindley, Hunter       2       1       0       1       1       0       1       1       1       0       1											
Cowan, Henry       1       2       0       2       0       2       2       0         Lindley, Hunter       2       1       0       1       0       1       0       1       0       1       0       1       0       1       0       1       0       1       0       1       0       1       0       1       0       1       0       1       0       1       0       1       0       1       0 <td< td=""><td>Williams, Omar</td><td>43</td><td>33</td><td>4</td><td>12</td><td>32</td><td>22</td><td>4</td><td>60</td><td>7</td><td>. 5</td></td<>	Williams, Omar	43	33	4	12	32	22	4	60	7	. 5
Lindley, Hunter       2       1       0       1       0       1       0.5         Bran, Alex       4       12       12       0       0       10       0.0         Team       2       0       4       -4       0       0       -2.0         Totals       54       352       28       324       4       60       6.0         Passing       Cmp-Att-Int       Yds       TD       Long       Sack         Bran, Alex       2-5-1       20       0       10       1         Totals       2-5-1       20       0       10       1         Receiving       No.       Yds       TD Long       1 <td>Markle, Tyler</td> <td>2</td> <td></td> <td>3</td> <td>0</td> <td></td> <td>3</td> <td>0</td> <td>3</td> <td>1</td> <td>. 5</td>	Markle, Tyler	2		3	0		3	0	3	1	. 5
Bran, Alex       4       12       12       0       0       10       0.0         Team       2       0       4       -4       0       0       -2.0         Totals       54       352       28       324       4       60       6.0         Passing       Cmp-Att-Int Yds TD       Long Sack         Bran, Alex       2-5-1       20       0       10       1         Totals       2-5-1       20       0       10       1         Receiving       No.       Yds       TD Long         Garuth,Blake       1       10       0       10         Bishop, Drew       1       10       0       10         Punting       No.       Yds       Avg Long In20       T         Bran, Alex       4       124       31.0       36       1         Totals       4       124       31.0       36       1         Bran, Alex       0       0       0       3       3       0       0         Bran, Alex       0       0       0       1       3       3       0       0         Brosoett, Parker       0       0	Cowan, Henry	1		2	0		2	0	2	2	. 0
Team       2       0       4       -4       0       0       -2.0         Totals       54       352       28       324       4       60       6.0         Passing       Cmp-Att-Int       Yds       TD       Long       Sack         Bran, Alex       2-5-1       20       0       10       1         Totals       2-5-1       20       0       10       1         Receiving       No.       Yds       TD       Long         Carruth,Blake       1       10       0       10         Bishop, Drew       1       10       0       10         Totals       2       20       0       10         Punting       No.       Yds       Avg Long In20       T         Bran, Alex       4       124       31.0       36       1         Totals       4       124       31.0       36       1         Bran, Alex       4       124       31.0       36       1         Bishop, Drew       0       0       3       3       0       0         Bishop, Drew       0       0       1       3       3	Lindley,Hunter	2		1	0		1	0	1	0	. 5
Totals       54       352       28       324       4       60       6.0         Passing       Cmp-Att-Int       Yds       TD       Long       Sack         Bran, Alex       2-5-1       20       0       10       1         Totals       2-5-1       20       0       10       1         Receiving       No.       Yds       TD       Long         Carruth,Blake       1       10       0       10         Bishop, Drew       1       10       0       10         Totals       2       20       0       10         Punting       No.       Yds       Avg Long       In20       T         Bran, Alex       4       124       31.0       36       1         Totals       4       124       31.0       36       1         Bran, Alex       4       124       31.0       36       1         Bishop, Drew       0       0       3       58       24       1       3         Bishop, Drew       0       0       0       1       3       0       0         Bishop, Drew       0       0       0	Bran, Alex	4	1	2	12		0	0	10	0	.0
Passing       Cmp-Att-Int       Yds       TD       Long       Sack         Bran, Alex       2-5-1       20       0       10       1         Totals       2-5-1       20       0       10       1         Receiving       No.       Yds       TD       Long         Carruth,Blake       1       10       0       10         Bishop, Drew       1       10       0       10         Totals       2       20       0       10         Punting       No.       Yds       Avg       Long       T         Bran, Alex       1       10       0       10       T         Bran, Alex       4       124       31.0       36       1         Hatteturns       No.Yds.Lg       No.Yds.Lg       No.Yds.Lg       No.Yds.Lg         Bishop, Drew       0       0       3       58       24       1       3       3         Fossett, Parker       0       0       0       1       3       3       0       0         Grisham,Austin       0       0       0       0       1       4       4	Team	2		0	4	-	-4	0	0	-2	. 0
Bran, Alex       2-5-1       20       0       10       1         Totals       2-5-1       20       0       10       1         Receiving       No.       Yds       TD Long         Carruth,Blake       1       10       0       10         Bishop, Drew       1       10       0       10         Totals       2       20       0       10         Punting       No.       Yds       Avg Long In20       T         Bran, Alex       4       124       31.0       36       1         Totals       4       124       31.0       36       1         Bran, Alex       4       124       31.0       36       1         Fotals       4       124       31.0       36       1         Totals       4       124       31.0       36       1         Bishop, Drew       0       0       3       58       24       1       3       3         Fossett, Parker       0       0       1       3       3       0       0         Robinson, McCar       0       0       0       1       4       4	Totals	54	35	2	28	32	24	4	60	6	. 0
Bran, Alex       2-5-1       20       0       10       1         Totals       2-5-1       20       0       10       1         Receiving       No. Yds       TD Long	Passing										
Receiving         No.         Yds         TD         Long           Carruth,Blake         1         10         0         10           Bishop, Drew         1         10         0         10           Totals         2         20         0         10           Punting         No.         Yds         Avg Long         In20         T           Bran, Alex         4         124         31.0         36         1           Totals         4         124         31.0         36         1           Bran, Alex         4         124         31.0         36         1           Mo.Yds.Lg         No.Yds.Lg         No.Yds.Lg         No.Yds.Lg         No.Yds.Lg           Bishop, Drew         0         0         3         58         24         1         3         3           Fossett, Parker         0         0         0         1         3         3         0         0           Robinson, McCar         0         0         0         1         8         0         0           Bran, Alex         0         0         0         0         0         1         4         4	Bran, Alex										
Carruth,Blake       1       10       0       10         Bishop, Drew       1       10       0       10         Totals       2       20       0       10         Punting       No.       Yds       Avg Long In20       T         Bran, Alex       4       124       31.0       36       1         Totals       4       124       31.0       36       1         Punts       Kickoffs       Intercept         All Returns       No.Yds.Lg       No.Yds.Lg       No.Yds.Lg         Bishop, Drew       0       0       3       58       24       1       3       3         Fossett, Parker       0       0       0       1       3       0       0       0         Robinson, McCar       0       0       0       1       8       0       0       0         Bran, Alex       0       0       0       0       1       4       4	Totals		2-5	-1		20	0		10		1
Carruth,Blake       1       10       0       10         Bishop, Drew       1       10       0       10         Totals       2       20       0       10         Punting       No.       Yds       Avg Long In20       T	-							-			
Totals       2       20       0       10         Punting       No. Yds       Avg Long In20       T         Bran, Alex       4       124       31.0       36       1         Totals       4       124       31.0       36       1         Punts       Kickoffs       Intercept         All Returns       No.Yds.Lg       No.Yds.Lg       No.Yds.Lg         Bishop, Drew       0       0       3       58       24       1       3       3         Fossett, Parker       0       0       0       1       3       3       0       0         Grisham,Austin       0       0       0       1       8       0       0       0	Carruth,Blake										
Punting       No. Yds       Avg Long In20       T         Bran, Alex       4       124       31.0       36       1         Totals       4       124       31.0       36       1         Punts       Kickoffs       Intercept         All Returns       No.Yds.Lg       No.Yds.Lg       No.Yds.Lg         Bishop, Drew       0       0       3       58       24       1       3       3         Fossett, Parker       0       0       1       3       3       0       0         Grisham,Austin       0       0       1       8       0       0       0         Bran, Alex       0       0       0       1       4       4	Bishop, Drew		1	10		0	10	)			
Bran, Alex       4       124       31.0       36       1         Totals       4       124       31.0       36       1         Punts Kickoffs Intercept         All Returns       No.Yds.Lg No.Yds.Lg No.Yds.Lg         Bishop, Drew       0       0       3       58       24       1       3       3         Fossett, Parker       0       0       1       3       3       0       0         Grisham,Austin       0       0       0       1       8       0       0         Bran, Alex       0       0       0       1       4       4	Totals		2	20		0	10	)			
Bran, Alex       4       124       31.0       36       1         Totals       4       124       31.0       36       1         Punts       Kickoffs       Intercept         All Returns       No.Yds.Lg No.Yds.Lg No.Yds.Lg         Bishop, Drew       0       0       3       58       24       1       3       3         Fossett, Parker       0       0       0       1       3       0       0       0         Grisham,Austin       0       0       0       1       8       0       0       0         Bran, Alex       0       0       0       0       1       4       4											
Punts         Kickoffs         Intercept           All Returns         No.Yds.Lg         No.Yds.Lg         No.Yds.Lg           Bishop, Drew         0         0         3         58         24         1         3         3           Fossett, Parker         0         0         0         1         3         0         0         0           Grisham,Austin         0         0         0         1         8         0         0         0	Bran, Alex										
All Returns         No.Yds.Lg No.Yds.Lg No.Yds.Lg           Bishop, Drew         0         0         3         58         24         1         3         3           Fossett, Parker         0         0         0         1         3         0         0         0           Robinson, McCar         0         0         0         1         8         0         0         0           Bran, Alex         0         0         0         0         1         4         4	Totals		4	124	3	1.0		86		1	
Bishop, Drew       0       0       0       3       58       24       1       3       3         Fossett, Parker       0       0       0       1       3       0       0       0         Robinson, McCar       0       0       0       0       1       26       26         Grisham, Austin       0       0       0       1       8       0       0         Bran, Alex       0       0       0       0       1       4		I	Punt	s	ĸi	ckof	fs	I	nt	erce	ept
Bishop, Drew       0       0       0       3       58       24       1       3       3         Fossett, Parker       0       0       0       1       3       3       0       0       0         Robinson, McCar       0       0       0       0       0       1       26       26         Grisham, Austin       0       0       0       1       8       0       0       0         Bran, Alex       0       0       0       0       1       4       4	All Returns										
Fossett, Parker       0       0       1       3       3       0       0         Robinson, McCar       0       0       0       0       0       1       26       26         Grisham, Austin       0       0       0       1       8       0       0       0         Bran, Alex       0       0       0       0       1       4       4											
Robinson, McCar       0       0       0       0       0       1       26       26         Grisham, Austin       0       0       0       1       8       0       0       0         Bran, Alex       0       0       0       0       0       1       4	_										
Grisham,Austin 0 0 0 1 8 8 0 0 0 Bran, Alex 0 0 0 0 0 0 1 4 4											
Bran, Alex 0 0 0 0 0 1 4 4											
	Totals										

Rushing			oss N			
Glassman,Adam	5	53	0	53 1	18 1	L0.6
Garner,Ryan	9	48	14	34 0	13	3.8
Mayhall,Lee	5	20	0	20 0	8	4.0
Totals	19	121	14 1	07 1	18	5.6
Passing	Cmp-	Att-I	nt Yds	TD L	ong S	Sack
Garner, Ryan	28		252	2	30	3
Totals	28	-50-3	252	2	30	3
Receiving			TD			
Mayhall,Lee			1			
Rushing,Chase	5	30	1	11		
Orr,Austin	3	21	0	9		
Butler,Thomas	2	17	0	11		
Richards,Michae	1	16	0	16		
Glassman,Adam	1	2	0	2		
Totals	28	252	2	30		
Punting	No.	Yds	Avg	Long	In2(	) Т
Garner, Ryan			35.0			
Totals	1	35	35.0	35	(	)
	Pu	nts	Kicko	ffs	Inter	cept
All Returns		ds.Lg	No.Yd	s.Lg	No.Yd	ls.Lg
Mayhall,Lee		0 0	2 3	8 20	0	0 0
Spates, Anthony	0	0 0	0	0 0	1	88
_						

0 0 0 2 38 20 1 8 8

Totals...

						Field goal atte	npts					
Field goal atte	empts											
						Smigielski,Troy		2nd (	0:01	23	yds -	Good
Kickoffs	No.	Yds	тв	ов	Avg	Kickoffs	No.	Yds	TB	OB	Avg	
Cowan, Henry	5	160	0	0	32.0	Anthony,Hunter	1	48	0	0	48.0	
						Smigielski,Troy	4	154	0	0	38.5	

**FUMBLES:** St. George's Academy-Williams, Omar 1-0. Univ. School-Jackson-Orr,Austin 1-1; Garner,Ryan 1-0.

### **Drive Chart**

	St. Geo	orge'	s Aca					(Final son (Dec		2011 at Cc	okeville,	Tenn
Team	Qtr Sp	pot I	Cime	Obtair	ned	Spot	: Time		ost	Consu Pl-Yds	TOP	
STG	lst S4					U00	11:44	*TOUCHI	DOWN	1-60	0:16	
STG	lst S2	20 0	)7:45	Fumble	2	U00	01:50	*TOUCH	DOWN	13-80	5:55#	
STG	lst U4	43 0	)1:42	Interd	ceptior	n U41	11:54	Punt		5-2		
STG	2nd U4	49 1	L1:08	Interd	ceptior	ı U25	07:53	Downs		6-24	3:15	
STG	2nd S3		04:10	Kickof	f	S40	02:18	Punt		3-7	1:52	
STG	2nd S4	41 0	0:01	Kickof	f	S41	00:00	End of	f half	0-0	0:01	
STG	3rd S3	30 1	L1:07	Punt		S34	10:19	Inter	ception	n 2-4 11-69 9-66 3-8	0:48	
STG	3rd S3		)8:11	Downs		U00	03:06	*TOUCH	DOWN	11-69	5:05#	
STG	4th S3		L1:55	Kickof	f	U00	08:10	*TOUCHI	DOWN	9-66	3:45#	
STG	4th S2		)5:28	Kickof	f	S37	03:39	Punt		3-8	1:49	
STG	4th U4		)2:39	Downs						47		
STG	4th U1	19 0	0:53	Intero	ceptior	ı U23	00:00	End of	f half	24	0:53#	
USJ	lst U4	40 1	L2:00	Posses	sion	U30	12:00	Kicko:	ff	010	0:00	
USJ	lst U3	33 1	1:44	Kickof	ff	S00		Fumble			3:59#	
USJ	lst U2		)1:50	Kickof	f	U27	01:42	Inter	ception	n 1-0		
USJ	2nd U1	12 1	L1:54	Punt		U29 S00 S06	11:08			n 3-17		
USJ	2nd U2	25 0	)7:53	Downs		S00	04:10			9-75		
USJ	2nd Ul	13 0	)2:18	Punt		S06	00:01	*FIELD	GOAL	13-81	2:17#	
USJ	3rd U3	31 1	L2:00	Kickof				Punt		3-4		
USJ	3rd U5	50 1	L0:19	Interd	eptior	n S31	08:11	Downs		7-19	2:08	
USJ	3rd U4	41 0		Kickof	f	S00	11:55	*TOUCH	DOWN	9-59	3:11#	
USJ	4th U4	45 0	08:10	Kickof	f	S00	05:28	*TOUCH	DOWN	8-55	2:42#	
USJ	4th U2	27 0	)3:39	Punt		U43	02:39	Downs		7-16	1:00	
USJ	4th U2	25 0	)1:05	Punt		U25	00:53	Inter	ception	9-59 8-55 7-16 n 1-0	0:12	
STG				1st Qtr	Qtr	Qtr	Qtr	Half	Half	Total		
	possess											
	n Conver					0/1		1/5				
	ld Posit			S39					S43			
4th Dow	n Conver	rsion	ıs	1/1	0/1				2/2			
USJ				1st Qtr	Qtr	Qtr	Qtr	Half	Half	Total		
	possess											
	n Conver											
	ld Posit			U30	U16	U40	2/3 U32	2/4 U22	U36	U29		
	n Conver		ıs	1/1	1/1	0/1	0/1		0/2			

Drive Chart (Final) 'enn.)

#### Drive Chart (By Quarter)

		Drive S	tarted		Drive 1	Ended	Consu	med
Team	Qtr Spo	t Time	Obtained	Spot	Time	How Lost	Pl-Yds	TOP
USJ	1st U40	12:00	Possession	U30	12:00	Kickoff	010	0:00
STG	1st S40	12:00	Kickoff	U00	11:44	*TOUCHDOWN	1-60	0:16
USJ	1st U33	11:44	Kickoff	S00	07:45	Fumble	9-67	3:59#
STG	1st S20	07:45	Fumble	U00	01:50	*TOUCHDOWN	13-80	5:55#
USJ	1st U27	01:50	Kickoff	U27	01:42	Interception	1-0	0:08
STG	1st U43	01:42	Interception	U41	11:54	Punt	5-2	1:48#
USJ	2nd U12	11:54	Punt	U29	11:08	Interception	3-17	0:46
STG	2nd U49	11:08	Interception	U25	07:53	Downs		3:15
USJ	2nd U25	07:53	Downs	S00	04:10	*TOUCHDOWN	9-75	3:43#
STG	2nd S33	04:10	Kickoff	S40	02:18	Punt	3-7	1:52
USJ	2nd U13	02:18	Punt		00:01	*FIELD GOAL	13-81	2:17#
STG	2nd S41	00:01	Kickoff	S41	00:00	End of half	0-0	0:01
USJ	3rd U31	12:00	Kickoff	U35	11:07			0:53
STG	3rd S30	11:07	Punt		10:19	Interception	2-4	0:48
USJ	3rd U50	10:19	Interception	S31	08:11	Downs	7-19	2:08
STG	3rd S31	08:11	Downs	U00	03:06	*TOUCHDOWN	11-69	5:05#
USJ	3rd U41	03:06	Kickoff	S00	11:55	*TOUCHDOWN	9-59	3:11#
STG	4th S34	11:55	Kickoff	U00	08:10			3:45#
USJ	4th U45	08:10	Kickoff	S00	05:28	*TOUCHDOWN	8-55	2:42#
STG	4th S29	05:28	Kickoff	S37	03:39	Punt	3-8	1:49
USJ	4th U27	03:39	Punt	U43	02:39	Downs	7-16	1:00
STG	4th U43	02:39	Downs	S50	01:05	Punt	47	1:34
USJ	4th U25	01:05	Punt	U25	00:53	Interception		
STG	4th U19	00:53	Interception	U23	00:00	End of half	24	0:53#

#### **Defensive Statistics**

#### Defensive Statistics (Final) St. George's Academy vs Univ. School-Jackson (Dec 01, 2011 at Cookeville, Tenn.) St. George's Academy Solo Ast Tot TFL/Yds FF FR-Yd Intc BrUp Blkd Sack/Yds QH ## Player \_\_\_\_\_ 10 Thomson, Matt 8 1 9 1 1 . o . 34 Grisham, Austin . . 1 . • . . . . . . . 1 1-4 4 . . . . 2 . 1.0/8 3 . . . 0.5/1 1 . 1 • • 1 . • . 1.0/3 . . . 0.5/1 2 . . 1.1 44 Markle, Tyler . • • . • . . . 73 Eleazer,Terry 1. 1 . . . • • . . . 16 Bishop, Drew 1-3 1 . . • . • • • • . 1-26 . 23 Robinson, McCar • • • • • . • . 1-0 TM Team Univ. School-Jackson Solo Ast Tot TFL/Yds FF FR-Yd Intc BrUp Blkd Sack/Yds QH ## Player \_\_\_\_\_ \_\_\_\_\_ 22 Wing,Matt 9 4 13 2.5/5 37 Hardin,Tyler 40 Mayhall,Lee 6 7 13 . . . . . • 1 • 45 Patterson,Josep 68 Hensley,Chase 28 Spates,Anthony • . . 1-8 . . • 66 Mansfield,Grant . . 21 Sanderson,Ryan . 1.0/9 . • . 88 Cain,Jonathan . . . . · · · · 14 Glassman,Adam • 1 . . . 1 46 Cape,Hays . 53 Buckley,Will 1 . • . . . 64 Hockaday,Edward 1 . . . . . • . 15 Rushing,Chase 1 • . • . . • • . . 0-1 . 19 Orr,Austin 1 . . • . . 1 1 26 Butler, Thomas • . . • 25 Anthony,Sy . 1 1 .

#### **Participation Report**

20 Brauss, Ben

Participation Report (Final)

. 1 1

St. George's Academy vs Univ. School-Jackson (Dec 01, 2011 at Cookeville, Tenn.)

St. George's Academy: 3-Young, Dylan, 4-Brown, William, 6-Cowan, Henry, 7-Bran, Alex, 10-Thomson, Matt, 16-Bishop, Drew,

17-Fossett, Parker, 22-Williams, Omar, 23-Robinson, McCar, 25-Loy, Chandler, 31-Feinstone, Alec, 34-Grisham, Austin,

36-Lindley,Hunter, 44-Markle, Tyler, 73-Eleazer,Terry, 74-Monger,Duncan, 75-Klesges,Josh, 87-Carruth,Blake.

Univ. School-Jackson: 2A-Hughes, Charlie, 12-Garner, Ryan, 14-Glassman, Adam, 15-Rushing, Chase, 19-Orr, Austin, 20-Brauss, Ben,

21-Sanderson,Ryan, 22-Wing,Matt, 25-Anthony,Sy, 26-Butler,Thomas, 27-Richards,Michae, 28-Spates,Anthony, 37-Hardin,Tyler,

40-Mayhall,Lee, 42-Anthony,Hunter, 43-Smigielski,Troy, 45-Patterson,Josep, 46-Cape,Hays, 53-Buckley,Will, 64-Hockaday,Edward,

66-Mansfield, Grant, 68-Hensley, Chase, 88-Cain, Jonathan.

#### **Box Score**

Box Score (Final) St. George's Academy vs Univ. School-Jackson (Dec 01, 2011 at Cookeville, Tenn.) Score by Quarters 1 2 3 4 Score -----\_ \_ \_\_\_\_ St. George's Academy 14 0 7 7 - 28 Record: (11-3) Univ. School-Jackson 0 10 0 13 - 23 Record: (12-1) Scoring Summary: 1st 11:44 STG - Williams, Omar 60 yd run (Cowan, Henry kick), 1-60 0:16, STG 7 - USJ 0 01:50 STG - Williams, Omar 1 yd run (Cowan, Henry kick), 13-80 5:55, STG 14 - USJ 0 2nd 04:10 USJ - Rushing, Chase 4 yd pass from Garner, Ryan (Smigielski, Troy kick), 9-75 3:43, STG 14 -TIG.T 7 00:01 USJ - Smigielski, Troy 23 yd field goal, 13-81 2:17, STG 14 - USJ 10 3rd 03:06 STG - Williams, Omar 3 yd run (Cowan, Henry kick), 11-69 5:05, STG 21 - USJ 10 4th 11:55 USJ - Mayhall,Lee 5 yd pass from Garner,Ryan (Smigielski,Troy kick), 9-59 3:11, STG 21 - USJ 17 08:10 STG - Williams, Omar 15 yd run (Cowan, Henry kick), 9-66 3:45, STG 28 - USJ 17

05:28 USJ - Glassman, Adam 5 yd run (Garner, Ryan pass intcpt), 8-55 2:42, STG 28 - USJ 23

STG USJ FIRST DOWNS..... 14 22 19-107 RUSHES-YARDS (NET)..... 54-324 PASSING YDS (NET)..... 20 252 Passes Att-Comp-Int..... 5-2-1 50-28-3 TOTAL OFFENSE PLAYS-YARDS..... 59-344 69-359 Fumble Returns-Yards..... 0-0 0-1 Punt Returns-Yards..... 0 - 00 - 0Kickoff Returns-Yards..... 5-69 2 - 38Interception Returns-Yards.... 3-33 1-8 Punts (Number-Avg)..... 4-31.0 1-35.0 Fumbles-Lost.... 1-0 2-1 Penalties-Yards.... 9-93 6-48 Possession Time.... 27:01 20:59 Third-Down Conversions..... 1 of 9 6 of 11 Fourth-Down Conversions...... 3 of 4 2 of 4 Red-Zone Scores-Chances..... 3-5 4-5 Sacks By: Number-Yards..... 3-13 1-9

**RUSHING:** St. George's Academy-Williams, Omar 43-322; Markle, Tyler 2-3; Cowan, Henry 1-2; Lindley, Hunter 2-1; Bran, Alex 4-0; Team 2-minus 4. Univ. School-Jackson-Glassman, Adam 5-53; Garner, Ryan 9-34; Mayhall, Lee 5-20.

**PASSING:** St. George's Academy-Bran, Alex 2-5-1-20. Univ. School-Jackson-Garner, Ryan 28-50-3-252.

**RECEIVING:** St. George's Academy-Carruth,Blake 1-10; Bishop, Drew 1-10. Univ. School-Jackson-Mayhall,Lee 16-166; Rushing,Chase 5-30; Orr,Austin 3-21; Butler,Thomas 2-17; Richards,Michae 1-16; Glassman,Adam 1-2.

**INTERCEPTIONS:** St. George's Academy-Robinson, McCar 1-26; Bran, Alex 1-4; Bishop, Drew 1-3. Univ. School-Jackson-Spates, Anthony 1-8.

**FUMBLES:** St. George's Academy-Williams, Omar 1-0. Univ. School-Jackson-Orr, Austin 1-1; Garner, Ryan 1-0.

Stadium: Tucker StadiumAttendance: 0Kickoff time: 3:30 PMEnd of Game: 6:21Total elapsed time: 2:49

Officials: Referee: William Cole; Umpire: Jim Ransom; Linesman: Scott Flerl; Line judge: Steve Plumbly; Back judge: Mark Thacker; Scorer: Janet Layman; Temperature: 60 Wind: Calm Weather: Mostly Sunny

Offensive MVP: Omar Williams, St. George Defensive MVP: Lee Mayhall, USJ

St. George's Academy vs Univ. School-Jackson (Dec 01, 2011 at Cookeville, Tenn.)

**SACKS (UA-A):** St. George's Academy-Young, Dylan 1-0; Loy, Chandler 1-0; Klesges, Josh 0-1; Monger, Duncan 0-1. Univ. School-Jackson-Sanderson, Ryan 1-0.

TACKLES (UA-A): St. George's Academy-Thomson, Matt 8-1; Grisham, Austin 8-0; Lindley, Hunter 6-2; Bran, Alex 5-1; Klesges, Josh 3-1; Loy, Chandler 3-1; Feinstone, Alec 2-1; Brown, William 2-1; Monger, Duncan 1-1; Young, Dylan 1-1; Eleazer, Terry 1-0; Markle, Tyler 1-0. Univ. School-Jackson-Wing, Matt 9-4; Hardin, Tyler 6-7; Mayhall, Lee 5-5; Patterson, Josep 5-3; Hensley, Chase 4-1; Spates, Anthony 3-0; Mansfield, Grant 2-0; Cain, Jonathan 1-1; Sanderson, Ryan 1-1; Glassman, Adam 1-1; Cape, Hays 1-0; Buckley, Will 1-0; Hockaday, Edward 1-0; Rushing, Chase 1-0; Orr, Austin 1-0; Brauss, Ben 0-1; Anthony, Sy 0-1; Butler, Thomas 0-1.

#### Player participation:

St. George's Academy: 3-Young, Dylan, 4-Brown, William, 6-Cowan, Henry, 7-Bran, Alex, 10-Thomson, Matt, 16-Bishop, Drew, 17-Fossett, Parker, 22-Williams, Omar, 23-Robinson, McCar, 25-Loy, Chandler, 31-Feinstone, Alec, 34-Grisham, Austin, 36-Lindley, Hunter, 44-Markle, Tyler, 73-Eleazer, Terry, 74-Monger, Duncan, 75-Klesges, Josh, 87-Carruth, Blake.

Univ. School-Jackson: 2A-Hughes,Charlie, 12-Garner,Ryan, 14-Glassman,Adam, 15-Rushing,Chase, 19-Orr,Austin, 20-Brauss,Ben, 21-Sanderson,Ryan, 22-Wing,Matt, 25-Anthony,Sy, 26-Butler,Thomas, 27-Richards,Michae, 28-Spates,Anthony, 37-Hardin,Tyler, 40-Mayhall,Lee, 42-Anthony,Hunter, 43-Smigielski,Troy, 45-Patterson,Josep, 46-Cape,Hays, 53-Buckley,Will, 64-Hockaday,Edward, 66-Mansfield,Grant, 68-Hensley,Chase, 88-Cain,Jonathan.

## Play-by-Play Summary (1st Quarter)

S 1-10 S40	Change of possession, USJ ball on USJ40, 1st and 10.
	Anthony,Hunter kickoff 45 yards to the STG15, out-of-bounds, <i>PENALTY USJ illegal procedure 5 yards to the USJ35</i> , NO PLAY. Anthony,Hunter kickoff 55 yards to the STG10, out-of-bounds, <i>PENALTY USJ illegal procedure 5 yards to the USJ30</i> , NO PLAY.
S 1-10 S40 N	Anthony,Hunter kickoff 48 yards to the STG22, Bishop, Drew return 18 yards to the STG40 (Hardin,Tyler). ST. GEORGE'S ACADEMY drive start at 12:00. Williams, Omar rush for 60 yards to the USJ0, <b>1ST DOWN STG</b> ,
	TOUCHDOWN, clock 11:44. Cowan, Henry kick attempt good.
	ST. GEORGE'S ACADEMY 7, UNIV. SCHOOL-JACKSON 0
	1 plays, 60 yards, TOP 00:16
	Cowan, Henry kickoff 45 yards to the USJ15, Mayhall,Lee return 18 yards to the USJ33 (Thomson, Matt).
U 1-10 U3	
U 1-10 U3	
U 2-2 U43	1 Garner,Ryan pass complete to Orr,Austin for 3 yards to the USJ44, <b>1ST</b> DOWN USJ, out-of-bounds (Grisham,Austin).
U 1-10 U44	4 Garner,Ryan pass complete to Mayhall,Lee for 30 yards to the STG26,
	1ST DOWN USJ, out-of-bounds (Lindley, Hunter).
U 1-10 S2	
U 2-7 S2 U 2-12 S2	
U 3-12 S2	
	(Feinstone, Alec;Lindley,Hunter).
U 4-1 S1'	7 Mayhall,Lee rush for 3 yards to the STG14, <b>1ST DOWN USJ</b> (Brown, William;Thomson, Matt).
U 1-10 S14	
U 2-6 S1	0 Garner,Ryan pass complete to Orr,Austin for 9 yards to the STG1, QB hurry by Monger,Duncan, fumble forced by Thomson, Matt, fumble by Orr,Austin recovered by STG Team at STG0, out-of-bounds, touchback.
	9 plays, 67 yards, TOP 03:59
S 1-10 S20 S	ST. GEORGE'S ACADEMY drive start at 07:45.
	Williams, Omar rush for 3 yards to the STG23 (Wing,Matt).
	Williams, Omar rush for 37 yards to the USJ40, <b>1ST DOWN STG</b> , out-of-bounds (Glassman,Adam).
	Bran, Alex pass incomplete to Brown, William.
S 2-10 U40 N	Williams, Omar rush for 12 yards to the USJ28, <b>1ST DOWN STG</b>
	(Mayhall,Lee).
	Fimeout Univ. School-Jackson, clock 06:42. Williams, Omar rush for loss of 1 yard to the USJ29
	(Hensley, Chase; Wing, Matt).
	Williams, Omar rush for 7 yards to the USJ22 (Cain, Jonathan).
	Bran, Alex rush for 10 yards to the USJ12, <b>1ST DOWN STG</b> (Mayhall,Lee).
	Williams, Omar rush for 3 yards to the USJ9 (Patterson,Josep;Wing,Matt).
	Williams, Omar rush for 6 yards to the USJ3 (Cain, Jonathan; Patterson, Josep).
	Markle, Tyler rush for no gain to the USJ3 (Hensley,Chase). Williams, Omar rush for 2 yards to the USJ1, <b>1ST DOWN STG</b>
	(Wing,Matt).
	Fimeout St. George's Academy, clock 02:30.
	Lindley,Hunter rush for no gain to the USJ1 (Hardin,Tyler;Patterson,Josep). Williams, Omar rush for 1 yard to the USJ0, TOUCHDOWN, clock 01:50.
	Cowan, Henry kick attempt good.

ST. GEORGE'S ACADEMY 14, UNIV. SCHOOL-JACKSON 0
13 plays, 80 yards, TOP 05:55
Cowan, Henry kickoff 33 yards to the USJ27, fair catch by Anthony,Sy. U 1-10 U27 UNIV. SCHOOL-JACKSON drive start at 01:50. U 1-10 U27 Garner,Ryan pass intercepted by Bran, Alex at the USJ47, Bran, Alex return 4 yards to the USJ43 (Rushing,Chase), QB hurry by Loy, Chandler.
S 1-10 U43 ST. GEORGE'S ACADEMY drive start at $01:42$ .
S 1-10 U43 Williams, Omar rush for 23 yards to the USJ20, <b>1ST DOWN STG</b> ,
out-of-bounds (Spates, Anthony).
S 1-10 U20 Williams, Omar rush for 1 yard to the USJ19 (Mansfield,Grant).
S 2-9 U19 Williams, Omar rush for no gain to the USJ19 (Mansfield,Grant).
S 3-9 U19 Bran, Alex rush for loss of 3 yards to the USJ22, out-of-bounds (Wing,Matt),
PENALTY STG holding 10 yards to the USJ32.
S 3-22 U32 3rd and 22.
S 3-22 U32 Bran, Alex sacked for loss of 9 yards to the USJ41 (Sanderson,Ryan).
========END OF 1st QUARTER===================================
ST. GEORGE'S ACADEMY 14, UNIV. SCHOOL-JACKSON 0

#### Play-by-Play Summary (2nd quarter)

```
Start of 2nd quarter, clock 12:00.
 S 4-31 U41
             Bran, Alex punt 29 yards to the USJ12, out-of-bounds.
 S 4-31 U41
 ----- 5 plays, 2 yards, TOP 01:48 -------
     U 1-10 U12
                  UNIV. SCHOOL-JACKSON drive start at 11:54.
     U 1-10 U12
                  Garner, Ryan pass complete to Mayhall, Lee for 2 yards to the USJ14 (Bran,
                  Alex;Lindley,Hunter), PENALTY STG face mask 15 yards to the USJ29, 1ST
                  DOWN USJ.
     U 1-10 U29
                 1st and 10.
     U 1-10 U29
                  Garner, Ryan pass incomplete to Rushing, Chase.
     U 2-10 U29
                  Garner, Ryan pass intercepted by Bishop, Drew at the USJ42, Bishop, Drew
                  return 3 yards to the USJ39, out-of-bounds (Hensley, Chase), PENALTY STG
                  illegal block declined, PENALTY STG holding 10 yards to the
                  USJ49, 1st and 10, STG ball on USJ49.
----- 3 plays, 17 yards, TOP 00:46 ------
 S 1-10 U49
              ST. GEORGE'S ACADEMY drive start at 11:08.
 S 1-10 U49
              Williams, Omar rush for 5 yards to the USJ44 (Wing, Matt).
 S 2-5 U44
             Bran, Alex pass complete to Bishop, Drew for 10 yards to the USJ34, 1ST
              DOWN STG (Spates, Anthony).
 S 1-10 U34 Williams, Omar rush for 1 yard to the USJ33 (Patterson, Josep).
 S 2-9 U33 Williams, Omar rush for 5 yards to the USJ28 (Wing,Matt).
 S 3-4 U28 Williams, Omar rush for 1 yard to the USJ27 (Mayhall,Lee;Sanderson,Ryan).
 S 4-3 U27 Timeout St. George's Academy, clock 08:00.
 S 4-3 U27 Cowan, Henry rush for 2 yards to the USJ25.
----- 6 plays, 24 yards, TOP 03:15 -----
     U 1-10 U25
                  UNIV. SCHOOL-JACKSON drive start at 07:53.
     U 1-10 U25
                  Garner, Ryan pass complete to Rushing, Chase for 4 yards to the USJ29
                  (Bran, Alex).
     U 2-6 U29
                  Garner, Ryan rush for 8 yards to the USJ37, 1ST DOWN USJ
                  (Lindley, Hunter).
     U 1-10 U37
                  Garner, Ryan pass incomplete to Orr, Austin.
     U 2-10 U37
                  Garner, Ryan pass complete to Mayhall, Lee for 2 yards to the USJ39
                  (Lindley, Hunter).
     U 3-8 U39
                  Garner, Ryan pass complete to Butler, Thomas for 11 yards to the 50
                  yardline, 1ST DOWN USJ.
                  Garner, Ryan pass complete to Butler, Thomas for 9 yards to the STG41,
     U 1-10 U50
                  out-of-bounds (Thomson, Matt), PENALTY STG pass interference 14 yards to
                  the STG36, 1ST DOWN USJ, NO PLAY.
     U 1-10 S36
                  Garner, Ryan pass complete to Richards, Michae for 16 yards to the STG20,
                  1ST DOWN USJ (Grisham, Austin).
                  PENALTY STG Encroachment 5 yards to the STG15.
     U 1-10 S20
     U 1-5 S15
                  Garner, Ryan pass complete to Butler, Thomas for 6 yards to the STG9,
                  1ST DOWN USJ (Thomson, Matt).
     U 1-G S09
                  Timeout St. George's Academy, clock 04:52.
     U 1-G S09
                  Garner, Ryan pass complete to Mayhall, Lee for 5 yards to the STG4
                  (Grisham, Austin), QB hurry by Loy, Chandler.
     U 2-G S04
                  Garner, Ryan pass complete to Rushing, Chase for 4 yards to the STG0,
                  TOUCHDOWN, clock 04:10.
                  Smigielski, Troy kick attempt good.
                       ------
                       ST. GEORGE'S ACADEMY 14, UNIV. SCHOOL-JACKSON 7
                       ______
----- 9 plays, 75 yards, TOP 03:43 -----
                  Smigielski, Troy kickoff 43 yards to the STG17, Bishop, Drew return 16
                  yards to the STG33 (Brauss, Ben; Hardin, Tyler).
 S 1-10 S33
              ST. GEORGE'S ACADEMY drive start at 04:10.
 S 1-10 S33
              Williams, Omar rush for 6 yards to the STG39 (Hardin, Tyler).
 S 2-4 S39
             Williams, Omar rush for 2 yards to the STG41 (Hardin, Tyler; Wing, Matt).
 S 3-2 S41 Williams, Omar rush for loss of 1 yard to the STG40 (Hensley, Chase).
 S 4-3 S40
             Timeout Univ. School-Jackson, clock 02:31.
 S 4-3 S40 Bran, Alex punt 34 yards to the USJ26, downed, PENALTY USJ personal foul
             13 yards to the USJ13, 1st and 10, USJ ball on USJ13.
----- 3 plays, 7 yards, TOP 01:52 ------
```

	1-10 1-10		UNIV. SCHOOL-JACKSON drive start at 02:18. Garner,Ryan pass complete to Mayhall,Lee for 20 yards to the USJ33, <b>1ST DOWN USJ</b> , out-of-bounds (Thomson, Matt).
U	1-10	U33	Garner, Ryan pass complete to Glassman, Adam for 2 yards to the USJ35 (Bran, Alex), QB hurry by Loy, Chandler.
U	2-8	U35	Garner, Ryan pass complete to Mayhall, Lee for 6 yards to the USJ41, out-of-bounds (Thomson, Matt).
U	3-2	U41	Garner,Ryan rush for 7 yards to the USJ48, <b>1ST DOWN USJ</b> (Klesges,Josh), <i>PENALTY STG personal foul 14 yards to the STG38</i> , <b>1ST</b> <b>DOWN USJ</b> .
U	1-10	S38	1st and 10.
U	1-10	S38	Garner, Ryan pass incomplete to Butler, Thomas (Loy, Chandler).
U	2-10	S38	Garner, Ryan pass incomplete to Rushing, Chase (Bran, Alex).
U	3-10	S38	Garner, Ryan rush for 6 yards to the STG32, out-of-bounds (Loy, Chandler).
U	4-4	S32	Garner,Ryan pass complete to Mayhall,Lee for 8 yards to the STG24, 1ST DOWN USJ (Lindley,Hunter).
-	1-10		Garner,Ryan pass incomplete to Mayhall,Lee, QB hurry by Monger,Duncan.
U	2-10	S24	Garner,Ryan rush for 13 yards to the STG11, <b>1ST DOWN USJ</b> (Loy, Chandler).
U	1-10	S11	Garner,Ryan pass complete to Mayhall,Lee for 5 yards to the STG6 (Grisham,Austin).
U	2-5	S06	Timeout Univ. School-Jackson, clock 00:09.
U	2-5	S06	Garner,Ryan pass incomplete to Mayhall,Lee (Bran, Alex).
U	3-5	S06	Smigielski, Troy field goal attempt from 23 GOOD, clock 00:01.
			ST. GEORGE'S ACADEMY 14, UNIV. SCHOOL-JACKSON 10
		13	plays, 81 yards, TOP 02:17
S 1-1( S 1-1(			Smigielski, Troy kickoff 27 yards to the STG33, Grisham, Austin return 8 yards to the STG41 (Cape, Hays). GEORGE'S ACADEMY drive start at 00:01. of half, clock 00:00.

ST. GEORGE'S ACADEMY 14, UNIV. SCHOOL-JACKSON 10

## Play-by-Play Summary (3rd quarter)

<ul> <li>Cowan, Henry kickoff 28 yards to the USJ31, fair catch by Anthony,Sy. U 1-10 U31 UNIV. SCHOL-JACKSON drive start at 12:00.</li> <li>U 1-10 U31 Garner,Ryan pass incomplete to Richards,Michae (Loy, Chandler). U 2-10 U31 Garner,Ryan pass incomplete to Richards,Michae (Loy, Chandler). U 3-10 U31 Garner,Ryan rush for 4 yards to the USJ35 (Klesges,Josh). U 4-6 U35 Garner,Ryan punt 35 yards to the STG30, out-of-bounds.</li> <li></li></ul>
<ul> <li>S 1-10 S30 Williams, Omar rush for 4 yards to the STG34 (Wing,Matt).</li> <li>S 2-6 S34 Bran, Alex pass intercepted by Spates,Anthony at the STG48, Spates,Anthony return 8 yards to the STG40 (Eleazer,Terry), <i>PENALTY USJ illegal block 10 yards to the 50 yardline</i>, 1st and 10, USJ ball on 50 yardline.</li> <li>2 plays, 4 yards, TOP 00:48</li></ul>
<ul> <li>U 1-10 U50 Glassman,Adam rush for 18 yards to the STG32, out-of-bounds (Brown, William), PENALTY USJ illegal block 10 yards to the STG42.</li> <li>U 1-2 S42 lst and 2.</li> <li>U 1-2 S42 Garner,Ryan pass incomplete to Butler,Thomas (Thomson, Matt).</li> <li>U 2-2 S42 Garner,Ryan pass complete to Rushing,Chase for 3 yards to the STG39, IST DOWN USJ (Grisham,Austin).</li> <li>U 1-10 S39 Mayhall,Lee rush for no gain to the STG39 (Feinstone, Alec).</li> <li>U 2-10 S39 Garner,Ryan pass incomplete to Rushing,Chase for 8 yards to the STG31 (Grisham,Austin).</li> <li>U 4-2 S31 Garner,Ryan pass incomplete to Rushing,Chase for 8 yards to the STG31 (Grisham,Austin).</li> <li>U 4-2 S31 Garner,Ryan pass incomplete to Orr,Austin.</li> <li></li></ul>
<ul> <li>U 2-2 S42 Garner, Ryan pass complete to Rushing, Chase for 3 yards to the STG39, IST DOWN USJ (Grisham, Austin).</li> <li>U 1-10 S39 Mayhall, Lee rush for no gain to the STG39 (Feinstone, Alec).</li> <li>U 2-10 S39 Garner, Ryan pass incomplete to Mayhall, Lee, QB hurry by Lindley, Hunter.</li> <li>U 3-10 S39 Garner, Ryan pass complete to Rushing, Chase for 8 yards to the STG31 (Grisham, Austin).</li> <li>U 4-2 S31 Garner, Ryan pass incomplete to Orr, Austin.</li> <li></li></ul>
<pre>U 1-10 S39 Mayhall,Lee rush for no gain to the STG39 (Feinstone, Alec). U 2-10 S39 Garner,Ryan pass incomplete to Mayhall,Lee, QB hurry by Lindley,Hunter. U 3-10 S39 Garner,Ryan pass complete to Rushing,Chase for 8 yards to the STG31 (Grisham,Austin). U 4-2 S31 Garner,Ryan pass incomplete to Orr,Austin. </pre>
<ul> <li>7 plays, 19 yards, TOP 02:08</li> <li>S 1-10 S31 ST. GEORGE'S ACADEMY drive start at 08:11.</li> <li>S 1-10 S31 Williams, Omar rush for 4 yards to the STG35 (Hardin,Tyler).</li> <li>S 2-6 S35 Williams, Omar rush for 12 yards to the STG47, <b>1ST DOWN STG</b> (Mayhall,Lee;Butler,Thomas).</li> <li>S 1-10 S47 Williams, Omar rush for loss of 3 yards to the STG44, fumble by Williams, Omar recovered by STG Williams, Omar at STG43.</li> <li>S 2-14 S43 Williams, Omar rush for 22 yards to the USJ35, <b>1ST DOWN STG</b> (Hensley,Chase).</li> <li>S 1-10 U35 Williams, Omar rush for 21 yards to the USJ14, <b>1ST DOWN STG</b> (Wing,Matt).</li> <li>S 1-10 U14 Williams, Omar rush for loss of 4 yards to the USJ18 (Patterson,Josep).</li> <li>S 2-14 U18 Bran, Alex pass complete to Carruth,Blake for 10 yards to the USJ8.</li> <li>S 3-4 U08 Williams, Omar rush for 2 yards to the USJ6 (Wing,Matt;Anthony,Sy).</li> <li>S 4-2 U06 Timeout St. George's Academy, clock 04:11.</li> <li>S 4-2 U06 Williams, Omar rush for 1 yard to the USJ3 (Hardin,Tyler;Glassman,Adam).</li> <li>S 1-G U04 Lindley,Hunter rush for 3 yards to the USJ0, TOUCHDOWN, clock 03:06.</li> </ul>
<ul> <li>S 1-10 S31 Williams, Omar rush for 4 yards to the STG35 (Hardin,Tyler).</li> <li>S 2-6 S35 Williams, Omar rush for 12 yards to the STG47, 1ST DOWN STG (Mayhall,Lee;Butler,Thomas).</li> <li>S 1-10 S47 Williams, Omar rush for loss of 3 yards to the STG44, fumble by Williams, Omar recovered by STG Williams, Omar at STG43.</li> <li>S 2-14 S43 Williams, Omar rush for 22 yards to the USJ35, 1ST DOWN STG (Hensley,Chase).</li> <li>S 1-10 U13 Williams, Omar rush for 21 yards to the USJ14, 1ST DOWN STG (Wing,Matt).</li> <li>S 1-10 U14 Williams, Omar rush for loss of 4 yards to the USJ18 (Patterson,Josep).</li> <li>S 2-14 U18 Bran, Alex pass complete to Carruth,Blake for 10 yards to the USJ8.</li> <li>S 3-4 U08 Williams, Omar rush for 2 yards to the USJ4, 1ST DOWN STG (Patterson,Josep).</li> <li>S 4-2 U06 Timeout St. George's Academy, clock 04:11.</li> <li>S 1-G U04 Lindley,Hunter rush for 1 yard to the USJ3 (Hardin,Tyler;Glassman,Adam).</li> <li>S 2-G U03 Williams, Omar rush for 3 yards to the USJ0, TOUCHDOWN, clock 03:06.</li> </ul>
<ul> <li>S 4-2 U06 Williams, Omar rush for 2 yards to the USJ4, <b>1ST DOWN STG</b> (Patterson, Josep).</li> <li>S 1-G U04 Lindley, Hunter rush for 1 yard to the USJ3 (Hardin, Tyler; Glassman, Adam).</li> <li>S 2-G U03 Timeout St. George's Academy, clock 03:11.</li> <li>S 2-G U03 Williams, Omar rush for 3 yards to the USJ0, TOUCHDOWN, clock 03:06.</li> </ul>
<pre>S 1-G U04 Lindley,Hunter rush for 1 yard to the USJ3 (Hardin,Tyler;Glassman,Adam). S 2-G U03 Timeout St. George's Academy, clock 03:11. S 2-G U03 Williams, Omar rush for 3 yards to the USJ0, TOUCHDOWN, clock 03:06.</pre>
ST. GEORGE'S ACADEMY 21, UNIV. SCHOOL-JACKSON 10
11 plays, 69 yards, TOP 05:05
Cowan, Henry kickoff 19 yards to the USJ41, fair catch by Butler, Thomas. U 1-10 U41 UNIV. SCHOOL-JACKSON drive start at 03:06. U 1-10 U41 Garner, Ryan pass incomplete to Mayhall, Lee. U 2-10 U41 Garner, Ryan pass complete to Orr, Austin for 9 yards to the 50 yardline (Thomson, Matt). U 3-1 U50 Mayhall, Lee rush for 6 yards to the STG44, <b>1ST DOWN USJ</b>
(Feinstone, Alec). U 1-10 S44 Garner, Ryan pass incomplete to Rushing, Chase (Bran, Alex).

U 2-10 S44 Garner, Ryan sacked for loss of 8 yards to the USJ48 (Loy, Chandler), fumble by Garner, Ryan recovered by USJ Glassman, Adam at USJ47.

- U 3-19 U47 Garner, Ryan pass complete to Mayhall, Lee for 29 yards to the STG24, **1ST DOWN USJ** (Thomson, Matt).
- U 1-10 S24 Glassman, Adam rush for 7 yards to the STG17 (Brown, William).
- U 2-3 S17 Garner, Ryan pass complete to Mayhall, Lee for 12 yards to the STG5, **1ST DOWN USJ** (Lindley, Hunter).

## Play-by-Play Summary (4th quarter)

U 1-G S05 Start of 4th quarter, clock 12:00. U 1-G S05 Garner,Ryan pass complete to Mayhall,Lee for 5 yards to the STG0, TOUCHDOWN, clock 11:55. Smigielski,Troy kick attempt good.
ST. GEORGE'S ACADEMY 21, UNIV. SCHOOL-JACKSON 17
9 plays, 59 yards, TOP 03:11
Smigielski,Troy kickoff 50 yards to the STG10, Bishop, Drew return 24 yards to the STG34 (Hardin,Tyler).
S 1-10 S34 ST. GEORGE'S ACADEMY drive start at 11:55.
S 1-10 S34 Williams, Omar rush for loss of 2 yards to the STG32 (Wing,Matt), PENALTY
STG holding 10 yards to the STG22. S 1-22 S22 1st and 22.
S 1-22 S22 Bran, Alex pass incomplete to Bishop, Drew (Mayhall,Lee), QB hurry by
Glassman, Adam.
S 2-22 S22 Timeout St. George's Academy, clock 11:32.
S 2-22 S22 Williams, Omar rush for 49 yards to the USJ29, <b>1ST DOWN STG</b>
(Orr,Austin). S 1-10 U29 Williams, Omar rush for 1 yard to the USJ28 (Hardin,Tyler).
S 2-9 U28 Williams, Omar rush for 3 yards to the USJ25 (Patterson, Josep).
S 3-6 U25 Williams, Omar rush for 5 yards to the USJ20 (Spates, Anthony).
S 4-1 U20 Bran, Alex rush for 2 yards to the USJ18, <b>1ST DOWN STG</b> (Wing, Matt).
S 1-10 U18 Markle, Tyler rush for 3 yards to the USJ15 (Mayhall,Lee). S 2-7 U15 Williams, Omar rush for 15 yards to the USJ0, <b>1ST DOWN STG</b> ,
S 2-7 U15 Williams, Omar rush for 15 yards to the USJ0, <b>1ST DOWN STG</b> , TOUCHDOWN, clock 08:10.
Cowan, Henry kick attempt good.
ST. GEORGE'S ACADEMY 28, UNIV. SCHOOL-JACKSON 17
9 plays, 66 yards, TOP 03:45
Cowan, Henry kickoff 35 yards to the USJ25, Mayhall,Lee return 20 yards to
the USJ45 (Markle, Tyler).
U 1-10 U45 UNIV. SCHOOL-JACKSON drive start at 08:10.
U 1-10 U45 Garner, Ryan pass incomplete to Mayhall, Lee.
U 2-10 U45 Garner,Ryan pass complete to Mayhall,Lee for 22 yards to the STG33, <b>1ST DOWN USJ</b> (Klesges,Josh), QB hurry by Grisham,Austin.
U 1-10 S33 Garner, Ryan pass complete to Mayhall, Lee for 3 yards to the STG30 (Bran,
Alex). U 2-7 S30 Garner,Ryan sacked for loss of 2 yards to the STG32
(Monger, Duncan; Klesges, Josh).
U 3-9 S32 Garner, Ryan rush for 10 yards to the STG22, <b>1ST DOWN USJ</b> ,
out-of-bounds (Grisham, Austin).
U 1-10 S22 Glassman,Adam rush for 17 yards to the STG5, <b>1ST DOWN USJ</b> (Grisham,Austin).
U 1-G S05 Garner,Ryan pass incomplete to Richards,Michae, QB hurry by Feinstone, Alec.
U 2-G S05 Glassman,Adam rush for 5 yards to the STG0, TOUCHDOWN, clock 05:28.
Garner, Ryan pass attempt failed (intercepted).
ST. GEORGE'S ACADEMY 28, UNIV. SCHOOL-JACKSON 23
8 plays, 55 yards, TOP 02:42
Smigielski, Troy kickoff 34 yards to the STG26, Fossett, Parker return 3
yards to the STG29 (Buckley, Will).
S 1-10 S29 ST. GEORGE'S ACADEMY drive start at 05:28.
S 1-10 S29 Williams, Omar rush for 2 yards to the STG31 (Patterson, Josep).
S 2-8 S31 Williams, Omar rush for 6 yards to the STG37 (Mayhall,Lee).
S 3-2 S37 Williams, Omar rush for no gain to the STG37 (Hardin, Tyler; Mayhall, Lee).

S 3-2 S37 Williams, Omar rush for no gain to the STG37 (Hardin, Tyler; Mayhall, Lee).

S 4-2 S37 Timeout Univ. School-Jackson, clock 03:52. S 4-2 S37 Bran, Alex punt 36 yards to the USJ27, downed. ----- 3 plays, 8 yards, TOP 01:49 -----U 1-10 U27 UNIV. SCHOOL-JACKSON drive start at 03:39. U 1-10 U27 Garner, Ryan pass incomplete to Mayhall, Lee, QB hurry by Klesges, Josh. U 2-10 U27 Garner, Ryan pass complete to Mayhall, Lee for 7 yards to the USJ34, out-of-bounds (Bran, Alex). U 3-3 U34 Garner, Ryan pass complete to Mayhall, Lee for 6 yards to the USJ40, 1ST DOWN USJ (Lindley, Hunter). U 1-10 U40 Garner, Ryan pass incomplete to Mayhall, Lee (Bishop, Drew). U 2-10 U40 Glassman, Adam rush for 6 yards to the USJ46 (Monger, Duncan). U 3-4 U46 Garner, Ryan pass incomplete to Rushing, Chase. U 4-4 U46 Garner, Ryan sacked for loss of 3 yards to the USJ43 (Young, Dylan), PENALTY USJ IF declined. ----- 7 plays, 16 yards, TOP 01:00 ------S 1-10 U43 ST. GEORGE'S ACADEMY drive start at 02:39. S 1-10 U43 Williams, Omar rush for 3 yards to the USJ40 (Mayhall,Lee). S 2-7 U40 Timeout Univ. School-Jackson, clock 02:32. S 2-7 U40 S 3-6 U39 Williams, Omar rush for 1 yard to the USJ39 (Mayhall, Lee; Hardin, Tyler). Timeout Univ. School-Jackson, clock 02:27. S 3-6 U39 Williams, Omar rush for no gain to the USJ39 (Hardin, Tyler), PENALTY STG holding 10 yards to the USJ49. S 3-16 U49 3rd and 16. S 3-16 U49 Williams, Omar rush for 4 yards to the USJ45 (Hardin, Tyler; Mayhall, Lee). S 4-12 U45 PENALTY STG delay of game 5 yards to the 50 yardline. S 4-17 S50 Bran, Alex punt 25 yards to the USJ25, downed. ------ 4 plays, minus 7 yards, TOP 01:34 -------U 1-10 U25 UNIV. SCHOOL-JACKSON drive start at 01:05. U 1-10 U25 Garner, Ryan pass intercepted by Robinson, McCar at the USJ45, Robinson, McCar return 26 yards to the USJ19 (Hockaday, Edward). ----- 1 plays, 0 yards, TOP 00:12 -----ST. GEORGE'S ACADEMY drive start at 00:53. S 1-10 U19 S 1-10 U19 Team rush for loss of 2 yards to the USJ21. S 2-12 U21 Team rush for loss of 2 yards to the USJ23. S 3-14 U23 End of game, clock 00:00. ------ 2 plays, minus 4 yards, TOP 00:53 -------

ST. GEORGE'S ACADEMY 28, UNIV. SCHOOL-JACKSON 23

### Play Breakdown Summary

				Play Breakdown Summary	y (Fi	inal)			
St. Geo	orge's	Acad	demy vs (	Univ. School-Jackson ()	Dec (	01, 20	)11 at C	ookeville,	Tenn.)
St. George's Acade				Univ. School-Jackso	'n				
Down	RUN PA	<u> 7 0 0</u>	Totol			PASS	Total		
2000				- •					
OVERALL		6	59	OVERALL		53	69		
1ST DOWN	22	2	24	1ST DOWN	6	26	32		
2ND DOWN-SHORT	2	0	2	2ND DOWN-SHORT	0	3	3		
2ND DOWN-MIDDLE	2	2	4	2ND DOWN-MIDDLE	2	3	5		
2ND DOWN-LONG	13	1	14	2ND DOWN-LONG	2	12	14		
3RD DOWN-SHORT	3	0	3	3RD DOWN-SHORT	2	0	2		
3RD DOWN-MIDDLE	5	0	5	3RD DOWN-MIDDLE	0	2	2		
3RD DOWN-LONG	2	1	3	3RD DOWN-LONG	3	4	7		
4TH DOWN	4	0	4	4TH DOWN	1	3	4		
St. George's Acade	emy			Univ. School-Jackso	n				
Formation R	UN PASS	sт	otal	Formation RU	JN PA	SS T	otal		
	53 (	6	59		6	53	69		
		-							

### **Play Breakdown**

Play Breakdown (Final) St. George's Academy vs Univ. School-Jackson (Dec 01, 2011 at Cookeville, Tenn.)

St. George's Academy (Sorted by Play type)

1ST DOWN RUN       (22 RUN, 2 PASS)         1-10 U49 #22       5 [         1-10 S30 #22       4 [         1-10 U43 #22       3 [         1-10 S20 #22       3 [         1-10 S29 #22       2 [         1-10 S31 #22       4 [         1-10 S31 #22       4 [         1-10 S31 #22       4 [         1-10 U35 #22       2 [         1-10 U14 #22       -3 [         1-10 U14 #22       -4 [         1-10 U12 #22       3 [         1-10 U12 #22       3 [         1-10 U20 #22       1 [         1-10 U20 #22       1 [         1-10 U29 #22       1 [         1-10 U34 #22       2 [         1-10 U34 #22       1 [         1-10 S33 #22       6 [         1-10 S40 #22       1 [         1-10 S40 #22       60 [         1-10 S34 #22       2 [         1-4       14         1-10 U18 #44       [         1-10 U19 #TM       -2 [	1ST DOWN PASS 1-22 S22 #7 to #16 - [ ] 1-10 U40 #7 to #4 - [ ]
2ND-SHORT RUN (2 RUN, 0 PASS) 2-3 U03 #22 3 [ ] 2-1 U01 #22 1 [ ]	2ND-SHORT PASS
2ND-MIDDLE RUN (2 RUN, 2 PASS)	2ND-MIDDLE PASS
2-4 S39 #22 2 [ ]	2-5 U44 #7 to #16 10 [ ]
2-6 S35 #22 12 [ ]	2-6 S34 #7 to #28 INT [ ]
2ND-LONG RUN       (13 RUN, 1 PASS)         2-7       U40 #22       1 [         2-7       S23 #22       37 [         2-8       S31 #22       6 [         2-14       S43 #22       22 [         2-10       U40 #22       12 [         2-11       U29 #22       7 [         2-9       U19 #22       0 [	2ND-LONG PASS 2-14 U18 #7 to #87 10 [ ]
2-7 U15 #22 15 [ ] 2-9 U28 #22 3 [ ]	

2-22 S22 #22 49 [ ] 2-7 U09 #22 6 [ ] 2-9 U33 #22 5 [ ] 2-12 U21 #TM -2 [ ]	
3RD-SHORT RUN       (3 RUN, 0 PASS)         3-2       S41 #22       -1 [         3-2       S37 #22       0 [         3-1       U03 #44       0 [	3RD-SHORT PASS
3RD-MIDDLE RUN       (5 RUN, 0 PASS)         3-4       U08 #22       2 [         3-6       U25 #22       5 [         3-6       U39 #22       0 [         3-4       U28 #22       1 [         3-4       U22 #7       10 [	3RD-MIDDLE PASS
3RD-LONG RUN       (2 RUN, 1 PASS)         3-16 U49 #22       4 [ ]         3-9 U19 #7       -3 [ ]	3RD-LONG PASS 3-22 U32 #7 to # SACK [ ]
4TH DOWN RUN       (4 RUN, 0 PASS)         4-2       U06 #22       2 [         4-1       U03 #22       2 [         4-3       U27 #6       2 [         4-1       U20 #7       2 [	4TH DOWN PASS

### **Play Breakdown**

Play Breakdown (Final) St. George's Academy vs Univ. School-Jackson (Dec 01, 2011 at Cookeville, Tenn.)

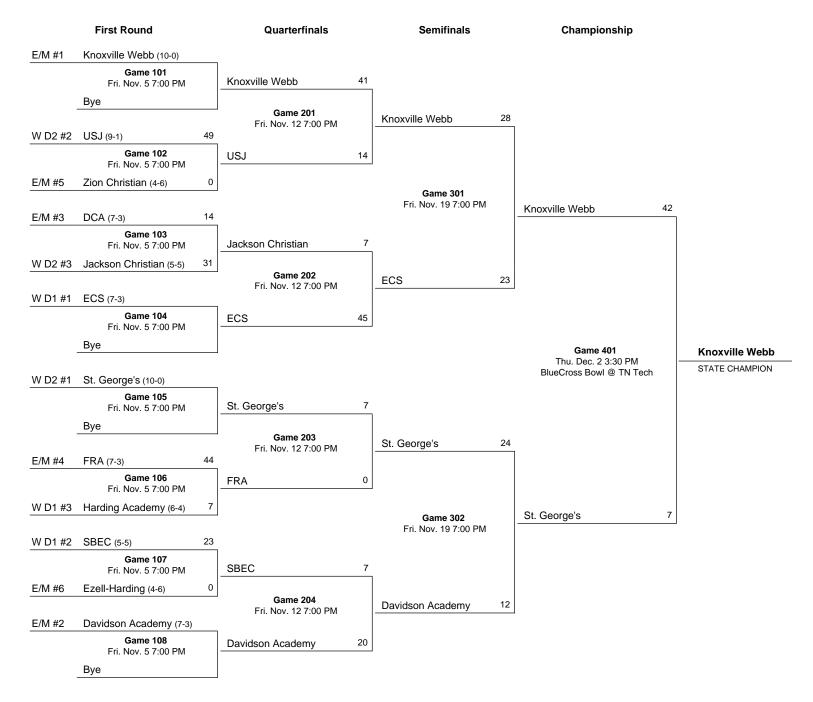
Univ. School-Jackson (Sorted by Play type)

1-10 U50 #14 1-10 S22 #14	7 [ 18 [ 17 [ 8 [ 3 [	26 ] ] ] ]	PASS)						$ \begin{array}{c} 1 - 1 \\ 1 - 1 \\ 1 - 1 \\ 1 - 1 \\ 1 - 1 \\ 1 - 1 \\ 1 - 1 \\ 1 - 2 \\ 1 - 5 \\ 1 - 1 \\ 1 - 5 $		U25 U29 S44 U37 U25 U31 S38 S42 S15 S36 S05	#12 #12 #12 #12 #12 #12 #12 #12 #12 #12	to to to to to to to to	<pre>#15 #15 #15 #15 #15 #15 #16 #26 #26 #26 #26 #26 #26 #27 #27 #27</pre>	5 4 5 - 7 - 8 INT 5 - 5 - 5 - 5 6 4 16 7 -	] [ [ ] [	) ) ) ) ) ) ) ) ) ) ] ] ] ] ]
														#40 #40		] [	] ]
														#40 #40		] ]	] ]
														#40		-	]
														#40		[	]
									1-1	0	U12	#12	tc	#40	) 2	[	]
									1-1	0	S11	#12	tc	#40	) 5	[	]
									1-1	0	U27	#12	t t c	#40	) –	[	]
									1-1	0	U40	#12	tc	#40	) –	[	]
									1-1	0	S24	#12	tc	#40	) –	[	]
									1-1	0	S14	#12	tc	#40	) 4	[	]
									1-1	0	U13	#12	tc	#40	20	[	]
									1-1	0	U27	#12	tc	#7	INT	[	]
2ND-SHORT RUN	(0 RUN	, 3	PASS)								HOR						
									2-2		S42	#12	tc	#15	5 3	[	]
									2-2		U41	#12	tc	#19	) 3	[	]
									2-3		S17	#12	tc	#40	) 12	[	]
2ND-MIDDLE RUI	N (2 RIII	Ν.	3 PASS	)					2ND	)–]∕	IIDD	LE P	ASS				
2-6 U29 #12	8 [			/											5 4	[	]

2-5 S05 #14 5 [ ]	2-6 S10 #12 to #19 9 [ ] 2-5 S06 #12 to #40 - [ ]
	2 3 500 m12 c0 m10 [ ]
2ND-LONG RUN (2 RUN, 12 PASS)	2ND-LONG PASS
2-10 S24 #12 13 [ ]	2-10 S38 #12 to #15 - [ ]
2-10 U40 #14 6 [ ]	2-10 U29 #12 to #16 INT [ ]
	2-10 U41 #12 to #19 9 [ ]
	2-12 S28 #12 to #26 - [ ]
	2-10 U31 #12 to #27 - [ ]
	2-10 U45 #12 to #40 22 [ ]
	2-10 U37 #12 to #40 2 [ ]
	2-8 U35 #12 to #40 6 [ ]
	2-10 S39 #12 to #40 - [ ]
	2-10 U27 #12 to #40 7 [ ]
	2-7 S30 #12 to # SACK [ ]
	2-10 S44 #12 to # - [ ]
3RD-SHORT RUN (2 RUN, 0 PASS) 3-2 U41 #12 7 [ ] 3-1 U50 #40 6 [ ]	3rd-short pass
3RD-MIDDLE RUN (0 RUN, 2 PASS)	3RD-MIDDLE PASS
3RD-MIDDLE RUN (0 RUN, 2 PASS)	3RD-MIDDLE PASS
3RD-MIDDLE RUN (0 RUN, 2 PASS)	3-4 U46 #12 to #15 - [ ]
3RD-MIDDLE RUN (0 RUN, 2 PASS)	
	3-4 U46 #12 to #15 - [ ]
3RD-MIDDLE RUN (0 RUN, 2 PASS) 3RD-LONG RUN (3 RUN, 4 PASS) 3-10 U31 #12 4 [ ]	3-4 U46 #12 to #15 - [ ] 3-3 U34 #12 to #40 6 [ ]
3RD-LONG RUN (3 RUN, 4 PASS)	3-4 U46 #12 to #15 - [ ] 3-3 U34 #12 to #40 6 [ ] 3RD-LONG PASS 3-10 S39 #12 to #15 8 [ ]
3RD-LONG RUN (3 RUN, 4 PASS) 3-10 U31 #12 4 [ ] 3-9 S32 #12 10 [ ]	3-4 U46 #12 to #15 - [ ] 3-3 U34 #12 to #40 6 [ ] 3RD-LONG PASS 3-10 S39 #12 to #15 8 [ ] 3-12 S28 #12 to #15 11 [ ]
3RD-LONG RUN (3 RUN, 4 PASS) 3-10 U31 #12 4 [ ]	3-4 U46 #12 to #15 - [ ] 3-3 U34 #12 to #40 6 [ ] 3RD-LONG PASS 3-10 S39 #12 to #15 8 [ ] 3-12 S28 #12 to #15 11 [ ]
3RD-LONG RUN       (3 RUN, 4 PASS)         3-10 U31 #12       4 [         3-9 S32 #12       10 [         3-10 S38 #12       6 [	3-4       U46       #12       to       #15       -       []         3-3       U34       #12       to       #40       6       []         3RD-LONG       PASS         3-10       S39       #12       to       #15       8       []         3-12       S28       #12       to       #15       11       []         3-8       U39       #12       to       #26       11       []         3-19       U47       #12       to       #40       29       []
3RD-LONG RUN       (3 RUN, 4 PASS)         3-10       U31 #12       4 [ ]         3-9       S32 #12       10 [ ]         3-10       S38 #12       6 [ ]         4TH DOWN RUN       (1 RUN, 3 PASS)	3-4 U46 #12 to #15 - [ ] 3-3 U34 #12 to #40 6 [ ] 3RD-LONG PASS 3-10 S39 #12 to #15 8 [ ] 3-12 S28 #12 to #15 11 [ ] 3-8 U39 #12 to #26 11 [ ] 3-19 U47 #12 to #40 29 [ ] 4TH DOWN PASS
3RD-LONG RUN       (3 RUN, 4 PASS)         3-10 U31 #12       4 [         3-9 S32 #12       10 [         3-10 S38 #12       6 [	3-4 U46 #12 to #15 - [ ] 3-3 U34 #12 to #40 6 [ ] 3RD-LONG PASS 3-10 S39 #12 to #15 8 [ ] 3-12 S28 #12 to #15 11 [ ] 3-8 U39 #12 to #26 11 [ ] 3-19 U47 #12 to #40 29 [ ] 4TH DOWN PASS 4-2 S31 #12 to #19 - [ ]
3RD-LONG RUN       (3 RUN, 4 PASS)         3-10       U31 #12       4 [ ]         3-9       S32 #12       10 [ ]         3-10       S38 #12       6 [ ]         4TH DOWN RUN       (1 RUN, 3 PASS)	3-4 U46 #12 to #15 - [ ] 3-3 U34 #12 to #40 6 [ ] 3RD-LONG PASS 3-10 S39 #12 to #15 8 [ ] 3-12 S28 #12 to #15 11 [ ] 3-8 U39 #12 to #26 11 [ ] 3-19 U47 #12 to #40 29 [ ] 4TH DOWN PASS

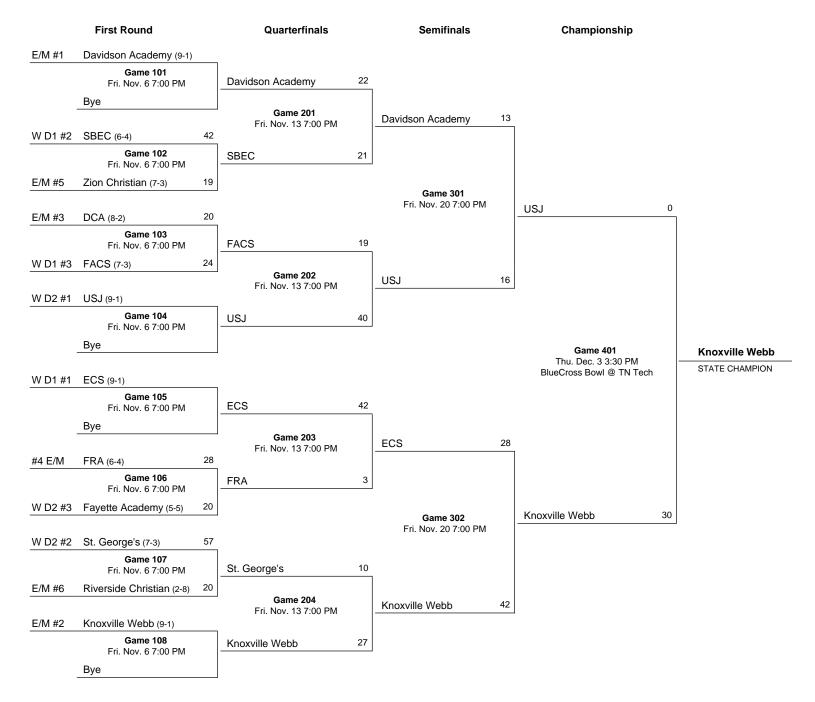
# 2010 Division II Class A Football Playoffs

### November 5 - December 2, 2010



# **2009 Division II Class A Football Playoffs**

### November 6 - December 3, 2009



## 2009 TSSAA BlueCross Bowl Division II Class A Championship Game

# Webb School Knoxvill vs Univ. S. of Jackson (Dec 03, 2009)

Scoring S	Sum	ima	ry				
Scoring Sum			-				
The Automate							
Webb School Knoxvill (12-1)							
Date: Dec 03, 2009 Site: Cookeville, Ten	n. Sta	adiu	m: T	ucke	er Sta	dium	n ? Attendance:
Score by Quarters	1	2	3	4	Sco	ore	
Webb School Knoxvill	7	7	7	9		30	
Univ. S. of Jackson	0	0	0	0		0	
SCORING SUMMARY							WEBB -USJ
1st 06:47 WEBB Wilhoite, David 20 yd pass from	Worm	nsley,	Parkei	r (Mar	tin,Nee	l kick)	
		9 p	lays, d	65 yar	rds, TO	P 3:45	7 - 0
2nd 00:02 WEBB Johnson,Clark 8 yd pass from \	Norms	ley,Pa	irker (	(Martii	n,Neel	kick)	
		8 p	lays,	73 yar	rds, TO	P 2:29	2 14 - 0
3rd 07:31 WEBB Blance, Aaron 5 yd run (Martin,	Neel k	ick)					
		10 p	lays, d	64 yar	rds, TO	P 4:29	21 - 0
4th 07:19 WEBB TEAM safety							
							23 - 0
01:08 WEBB Blance, Aaron 32 yd interceptio	n retur	n (Ma	rtin,N	leel ki	ck)		
							30 - 0
Kickoff time: 3:37 p.m ? End of Game: 5:55 ? Tota	l elap	sed ti	me: 2	:19			
Referee: Randy Fairbanks ? Umpire: Wayne Carter	? Lin	esma	n: Mi	ke W	innie ?	Line	judge: Danny
Edwards ? Back judge: Jim Cash ? Field judge: EC	O Bar	gerst	ock?	Score	er: Lay	man/N	Morris ?
Temperature: 39 ? Wind: WNW 6 ? Weather: Clou	dy						
Offensive MVP: #20 Caleb Blance (Webb)							

Defensive MVP: #20 Caleb Blance (Webb) Defensive MVP: #26 Bryan Berube (Webb)

### **Team Statistics**

### Team Statistics (Final)

The Automated ScoreBook

Wakh Cahaal Ka			e Automated ScoreBook
VVEDD SCHOOLKIN Feam Totals	OXVIII V WEBB	s Univ. USJ	. S. of Jackson (Dec 03, 2009 at Cookeville, Tenr
FIRST DOWNS	22	12	
	14	4	
Rushing			
Passing	6	8	
	2	0	
	292	72	
Rushing Attempts	54	20	
Average Per Rush	5.4	3.6	
Rushing Touchdowns	1	0	
ards Gained Rushing	312	86	
ards Lost Rushing	20	14	
NET YARDS PASSING	117	150	
Completions-Attempts-Int	7-11-0	10-25-2	
Average Per Attempt	10.6	6.0	
Average Per Completion	16.7	15.0	
Passing Touchdowns	2	0	
TOTAL OFFENSE YARDS	409	222	
Total offense plays	65	45	
Average Gain Per Play	6.3	4.9	
Fumbles: Number-Lost	6-2	2-0	
Penalties: Number-Yards	6-50	8-76	
PUNTS-YARDS	1-31	2-76	
Average Yards Per Punt	31.0	38.0	
Net Yards Per Punt	29.0	30.0	
nside 20	0	0	
50+ Yards	0	0	
Fouchbacks	0	0	
air catch	0	1	
KICKOFFS-YARDS	5-178	2-98	
Average Yards Per Kickoff	35.6	49.0	
Net Yards Per Kickoff	30.4	46.5	
Fouchbacks	0	0	
Punt returns: Number-Yards-TD		1-2-0	
Average Per Return	16.0	2.0	
Cickoff returns: Number-Yds-TD		5-26-0	
Average Per Return	2.5	5.2	
nterceptions: Number-Yds-TD	2-32-1	0-0-0	
Fumble Returns: Number-Yds-Tl		0-0-0	
Miscellaneous Yards	0	0	
Possession Time	30:09	17:51	
Ist Quarter	4:49	7:11	
2nd Quarter	7:11	4:49	
Brd Quarter	7:44	4:16	
1th Quarter	10:25	1:35	
Fhird-Down Conversions	4 of 9	2 of 7	
Fourth-Down Conversions	0 of 1	0 of 3	
Red-Zone Scores-Chances	2-4	0-1	
Sacks By: Number-Yards	2-7	0-0	
PAT Kicks	4-4	0-0	
Field Goals	0-1	0-0	

#### **Individual Statistics**

#### **Individual Statistics (Final)**

The Automated ScoreBook Webb School Knoxvill vs Univ. S. of Jackson (Dec 03, 2009 at Cookeville, Tenn.)

Webb School Knoxvill

RUSHING	No.	Ga	ain	Loss	s Ne	et T	D	Lg	Av	g.
Blance,Caleb	33	1	96	Z	19	2	0	20	5	.8
Blance, Aaron	13	1	03	13	3 9	0	1	58	6	.9
Wormsley,Parker	3		10	C	) 1	0	0	6	3	.3
Jones, Jarvus	1		2	C	)	2	0	2	2	.0
TEAM	2		1	C	)	1	0	0	0	.5
Carillon,Michae	2		0	3	3 -	-3	0	0	-1	.5
Totals	54	3	12	20	29	2	1	58	5	.4
PASSING	Cm	p-A	tt-	Int `	Yds	TD	L	ong	g Sa	ack
Wormsley,Parker		7-1	0-0		117	2	2	38	3	0
TEAM		0-1	I-0		0	C	)	(	C	0
Totals		7-1	1-0		117	2	2	38	3	0
RECEIVING N	lo. Y	′ds	TD	Lg						
Wilhoite, David	3	41	1	20						
Johnson,Clark	3	38	1	19						
Carillon,Michae	1	38	0	38						
Totals	71	17	2	38						
PUNTING No	. Yd	s A	lvg	Lon	g I	n20	ר כ	в		
Grayson, Jack	13	13	1.0	3	1	(	)	0		
Totals	13	13	1.0	3	1	(	)	0		
	Pu	nts		Kic	kof	fs	I	nte	rce	pt
ALL RETURNS N	lo Y	ds	Lg	No	/ds	Lg	Ν	οY	ds	Lg
Carillon,Michae	1	16	16	0	0	0		0	0	0
Berube, Bryan	1 0	0	0	0	0	0		0 1	0 0	0
Berube, Bryan	0	0	0	0	0	0		1 0	0 0	0
Berube,Bryan Nabors,Chad	0 0 0	0 0 0	0 0	0 1	0 -1	0		1 0 1	0 0	0 0 32
Berube,Bryan Nabors,Chad Blance,Aaron	0 0 0 1	0 0 0 16	0 0 0 16	0 1 1	0 -1 6 5	0 0 6 6		1 0 1 2	0 0 32 32	0 0 32
Berube,Bryan Nabors,Chad Blance,Aaron Totals ALL PURPOSE Blance,Caleb	0 0 1 <b>Rus</b>	0 0 16 <b>5h I</b>	0 0 16 <b>Rcv</b> 0	0 1 1 2 <b>KR</b> 0	0 -1 5 <b>PR</b> 0	0 0 6 1R 0	Т	1 0 1 2 <b>otal</b> 192	0 0 32 32	0 0 32
Berube,Bryan Nabors,Chad Blance,Aaron Totals ALL PURPOSE Blance,Caleb Blance,Aaron	0 0 1 <b>Rus</b>	0 0 16 <b>5h I</b> 92	0 0 16 <b>Rev</b> 0 0	0 1 2 <b>KR</b> 0 6	0 -1 6 5 <b>PR</b> 0 0	0 6 6 IR 0 32	Т	1 0 1 2 <b>5tal</b> 192 128	0 0 32 32	0 0 32
Berube, Bryan Nabors, Chad Blance, Aaron Totals ALL PURPOSE Blance, Caleb Blance, Aaron Carillon, Michae	0 0 1 <b>Rus</b>	0 0 16 5 <b>h i</b> 92 90 -3	0 0 16 <b>Rev</b> 0 38	0 1 2 <b>KR</b> 0 6 0	0 -1 5 <b>PR</b> 0 0 16	0 6 6 <b>IR</b> 0 32 0	Т	1 0 1 2 0tal 192 128 51	0 0 32 32	0 0 32
Berube,Bryan Nabors,Chad Blance,Aaron Totals ALL PURPOSE Blance,Caleb Blance,Aaron Carillon,Michae Wilhoite,David	0 0 1 <b>Rus</b>	0 0 116 5h I 72 70 -3 0	0 0 16 <b>Rev</b> 0 38 41	0 1 2 <b>KR</b> 0 6 0 0	0 -1 5 <b>PR</b> 0 16 0	0 6 6 <b>IR</b> 0 32 0 0	Т	1 0 1 2 0tal 192 128 51 41	0 0 32 32	0 0 32
Berube,Bryan Nabors,Chad Blance,Aaron Totals ALL PURPOSE Blance,Caleb Blance,Aaron Carillon,Michae Wilhoite,David Johnson,Clark	0 0 1 <b>Rus</b>	0 0 16 3 6 70 -3 0 0	0 0 16 <b>Rcv</b> 0 38 41 38	0 1 2 <b>KR</b> 0 6 0 0 0	0 -1 6 5 <b>PR</b> 0 0 16 0 0	0 0 6 6 1 R 0 32 0 0 0 0	Т	1 0 1 2 <b>otal</b> 192 128 51 41 38	0 0 32 32	0 0 32
Berube, Bryan Nabors, Chad Blance, Aaron Totals ALL PURPOSE Blance, Caleb Blance, Aaron Carillon, Michae Wilhoite, David Johnson, Clark Wormsley, Parker	0 0 1 <b>Rus</b>	0 0 16 <b>ih I</b> 22 20 -3 0 0	0 0 16 <b>Rcv</b> 0 38 41 38 0	0 1 2 <b>KR</b> 0 6 0 0 0 0 0	0 -1 5 <b>PR</b> 0 0 16 0 0 0	0 6 6 1R 0 32 0 0 0 0 0	Т	1 0 1 2 0 1 9 1 9 2 1 2 8 5 1 3 8 10	0 0 32 32 32	0 0 32
Berube, Bryan Nabors, Chad Blance, Aaron Totals ALL PURPOSE Blance, Caleb Blance, Aaron Carillon, Michae Wilhoite, David Johnson, Clark Wormsley, Parker Jones, Jarvus	0 0 1 <b>Rus</b>	0 0 16 <b>5h f</b> 22 0 -3 0 0 10 2	0 0 16 <b>Rcv</b> 0 0 38 41 38 0 0	0 1 2 <b>KR</b> 0 6 0 0 0 0 0 0	0 -1 6 5 <b>PR</b> 0 0 16 0 0 0 0	0 6 6 <b>IR</b> 0 32 0 0 0 0 0 0	Т	1 0 1 2 0000000000000000000000000000000		0 0 32
Berube, Bryan Nabors, Chad Blance, Aaron Totals ALL PURPOSE Blance, Caleb Blance, Caleb Blance, Aaron Carillon, Michae Wilhoite, David Johnson, Clark Wormsley, Parker Jones, Jarvus TEAM	0 0 1 <b>Rus</b>	0 0 16 3h I 92 -3 0 0 0 0 0 10 2 1	0 0 16 <b>Rev</b> 0 38 41 38 0 0 0	0 1 2 <b>KR</b> 0 6 0 0 0 0 0 0 0 0	0 -1 6 5 <b>PR</b> 0 0 16 0 0 0 0 0	0 6 6 1R 0 32 0 0 0 0 0 0 0 0	т	1 0 1 2 <b>otal</b> 192 128 51 41 38 10 2 1	0 0 32 32 32	0 0 32
Berube, Bryan Nabors, Chad Blance, Aaron Totals ALL PURPOSE Blance, Caleb Blance, Caleb Blance, Aaron Carillon, Michae Wilhoite, David Johnson, Clark Wormsley, Parker Jones, Jarvus TEAM Nabors, Chad	0 0 1 <b>Rus</b> ( ,	0 0 16 <b>ih f</b> 22 0 -3 0 0 0 0 10 2 1 0	0 0 16 <b>Rev</b> 0 38 41 38 0 0 0 0	0 1 2 <b>KR</b> 0 6 0 0 0 0 0 0 0 0 0 0 0	0 -1 6 5 <b>PR</b> 0 0 16 0 0 0 0 0 0	0 6 6 <b>IR</b> 0 32 0 0 0 0 0 0 0 0 0 0	Т	1 0 1 2 0 1 192 128 51 41 38 10 2 1 -1	0 0 32 32 32	0 0 32
Berube, Bryan Nabors, Chad Blance, Aaron Totals ALL PURPOSE Blance, Caleb Blance, Aaron Carillon, Michae Wilhoite, David Johnson, Clark Wormsley, Parker Jones, Jarvus TEAM Nabors, Chad Totals	0 0 1 <b>Russ</b> 0 1 9 0 0	0 0 116 3 16 2 20 -3 0 0 0 0 10 2 1 0 2 2	0 0 16 <b>Rev</b> 0 38 41 38 0 0 0 0 1117	0 1 2 <b>KR</b> 0 6 0 0 0 0 0 0 0 0	0 -1 6 5 <b>PR</b> 0 0 16 0 0 0 0 0 0	0 6 6 <b>IR</b> 0 32 0 0 0 0 0 0 0 0 0 0	Т	1 0 1 2 <b>otal</b> 192 128 51 41 38 10 2 1	0 0 32 32 32	0 0 32
Berube, Bryan Nabors, Chad Blance, Aaron Totals ALL PURPOSE Blance, Caleb Blance, Caleb Blance, Aaron Carillon, Michae Wilhoite, David Johnson, Clark Wormsley, Parker Jones, Jarvus TEAM Nabors, Chad	0 0 1 <b>Rus</b> 19 0 0 1 1 1 1 29	0 0 116 -3 0 -3 0 0 10 2 1 0 2 1 0 2 2 7 7 7 7	0 0 16 <b>Rev</b> 0 38 41 38 0 0 0 0 1117 <b>s</b>	0 1 2 <b>KR</b> 0 6 0 0 0 0 0 0 0 0 0 0 0 1 5	0 -1 6 5 <b>PR</b> 0 16 0 0 0 0 0 0 16	0 6 6 32 0 0 0 0 0 0 0 0 32	Т	1 0 1 2 <b>Dtal</b> 192 128 51 41 38 10 2 1 -1 462	0 0 32 32 32	0 0 32
Berube, Bryan Nabors, Chad Blance, Aaron Totals ALL PURPOSE Blance, Caleb Blance, Aaron Carillon, Michae Wilhoite, David Johnson, Clark Wormsley, Parker Jones, Jarvus TEAM Nabors, Chad Totals FIELD GOAL AT Martin, Neel 2n	0 0 1 <b>Rus</b> 5 5 7 7 1 29 7 7 7 7 7 7 7 7 7 7 7 7 7 7 7 7 7 7	0 0 16 3 16 2 0 0 0 0 0 0 0 10 2 1 0 0 2 7:0	0 0 16 <b>Rev</b> 0 38 41 38 0 0 0 0 1117 <b>S</b> 7 3!	0 1 2 <b>KR</b> 0 6 0 0 0 0 0 0 0 0 0 0 0 0 0 0 0 5 5 yar	0 -1 5 <b>PR</b> 0 0 16 0 0 0 0 0 16	0 6 6 32 0 0 0 0 0 0 0 0 32	Т	1 0 1 2 <b>Dtal</b> 192 128 51 41 38 10 2 1 -1 462	0 0 32 32 32	0 0 32
Berube, Bryan Nabors, Chad Blance, Aaron Totals ALL PURPOSE Blance, Caleb Blance, Caleb Blance, Aaron Carillon, Michae Wilhoite, David Johnson, Clark Wormsley, Parker Jones, Jarvus TEAM Nabors, Chad Totals FIELD GOAL AT Martin, Neel 2n KICKOFFS No.	0 0 1 <b>Rus</b> 5 5 7 7 1 29 7 7 7 7 7 7 7 7 7 7 7 7 7 7 7 7 7 7	0 0 16 3 16 3 2 0 0 0 2 1 0 2 1 0 2 1 0 2 1 0 2 7 1 0 7 2 7 10 7 10	0 0 16 <b>Rev</b> 0 38 41 38 0 0 0 1117 <b>S</b> 7 3!	0 1 2 <b>KR</b> 0 6 0 0 0 0 0 0 0 0 0 0 0 0 0 0 0 0 0	0 -1 6 5 <b>PR</b> 0 0 16 0 0 0 0 0 16 0 0 0 0 5	0 6 6 32 0 0 0 0 0 0 0 0 32	Т	1 0 1 2 <b>Dtal</b> 192 128 51 41 38 10 2 1 -1 462	0 0 32 32 32	0 0 32

#### Univ. S. of Jackson

RUSHING	No.	Gain	Loss	Net	TD Lg	J Avg.
Dietz,Eric	7	44	3	41	0 20	) 5.9
Overbey,Jake	13	42	11	31	0 13	3 2.4
Totals	20	86	14	72	0 20	3.6

PASSING (	Cmp-A	tt-Ir	nt Yds	ID	Long	Sack
Overbey,Jake	10-2	5-2	150	0	32	2
Totals	10-2	5-2	150	0	32	4
RECEIVING	No.	Yds	TD Lg	1		
Overbey, Presto	on 4	61	0 27	1		
Bright,Dusty	4	53	0 21			
Dietz, Eric	2	36	0 32	2		
Totals	10	150	0 32	2		
PUNTING	No.	Yds	Avg L	ong	In20	тв
Overbey, Presto	on 2	76	38.0	41	C	0
Totals	2	76	38.0	41	C	0
	_				_	-

	F	Punts	S	Ki	ckof	fs	Int	erce	pt
ALL RETURNS	No	Yds	Lg	No	Yds	Lg	No	Yds	Lg
Bright,Dusty	1	2	2	1	10	10	0	0	0
Dietz,Eric	0	0	0	2	16	12	0	0	0
Martindale,Aust	0	0	0	2	0	5	0	0	0
Totals	1	2	2	5	26	12	0	0	0

ALL PURPOSE	Rush	Rcv	KR	PR	IR	Total
Dietz, Eric	41	36	16	0	0	93
Bright,Dusty	0	53	10	2	0	65
Overbey, Preston	0	61	0	0	0	61
Overbey,Jake	31	0	0	0	0	31
Totals	72	150	26	2	0	250

#### FIELD GOAL ATTEMPTS

KICKOFFS	No.	Yds	ΤВ	ΟВ	Avg.
Overbey, Preston	1	63	0	0	63.0
Jones,Tyler	1	35	0	0	35.0

**FUMBLES:** Webb School Knoxvill-Blance, Caleb 2-1; TEAM 2-0; Wormsley, Parker 1-1; Nabors, Chad 1-0. Univ. S. of Jackson-Overbey, Jake 1-0; Dietz, Eric 1-0.

### **Drive Chart**

#### Drive Chart (Final) The Automated ScoreBook

Webb School Knoxvill vs Univ. S. of Jackson (Dec 03, 2009 at Cookeville, Tenn.)

Drive Started Drive Ended Consumed

Team Qtr Spot Time Obtained Spot Time How Lost PI-Yds TOP RZ

WEBB	1st W	V35	10:32	Punt		J00	06:4	47 *	TOUCH	DOWN	9-65	3:45
WEBB	1st W	V35	03:20	Downs		W31	02:	16	Punt		34	1:04
WEBB	2nd W	V47	11:49	Punt		J18	07:0	07	Missed	FG	9-35	4:42 #
WEBB	2nd W	V27	02:31	Downs		J00	00:0	02 *	TOUCH	DOWN	8-73	2:29 #
WEBB	3rd W	V36	12:00	Kickoff		J00	07:3	31 *	TOUCH	DOWN	10-64	4:29 #
WEBB	3rd W	V20	06:01	Interce	ption	J46	03:2	28	Fumble		7-34	2:33
WEBB	3rd W	V09	00:42	Downs		J05	07:3	33	Fumble		10-86	5:09 #
WEBB	4th W	V36	07:19	Kickoff		J23	01:2	21	Downs		10-41	5:58
WEBB	4th JO	00	01:08	Interce	ption	J00	01:0	08 *	TOUCH	DOWN	0-0	0:00
USJ	1st J2	21	12:00	Kickoff		J25	10:3	32	Punt		3-4	1:28
USJ	1st J3	30	06:47	Kickoff		W35	03:2	20	Downs		9-35	3:27
USJ	1st J4	40	02:16	Punt		J34	11:4	49	Punt		66	2:27
USJ	2nd J2	20	07:07	Missed	FG	W27	02:3	31	Downs		10-53	4:36
USJ	2nd J3	37	00:02	Kickoff		J37	00:0	00	End of	half	0-0	0:02
USJ	3rd J3	34	07:31	Kickoff		W23	06:0	01	Interce	ption	4-43	1:30
USJ	3rd J4	46	03:28	Fumble		W09	00:4	42	Downs		7-45	2:46 #
USJ	4th JO	05	07:33	Fumble		J00	07:	19 *	SAFETY	,	25	0:14
USJ	4th J2	24	01:21	Downs		J24	01:0	38	Interce	ption	1-0	0:13
USJ	4th J2	26	01:00	Kickoff		W40	00:0	00	End of	half	3-34	1:00
				1st	2nd	3r	d 4	4th	1st	2nd		
Webb	Schoo	ol Kr	noxvil	l Qtr	Qtr	Qt	r (	Qtr	Half	Half	Total	
Time of	of poss	essio	on	04:49	07:1	1 07:-	44 1	0:25	12:00	18:09	30:09	
3rd Do	own Co	nver	sions	2/3	0/1	0/	1 :	2/4	2/4	2/5	4/9	
Avera	ge field	l pos	ition	W35	W37	W2	21 V	V36	W36	W25	W30	
4th Do	own Co	nver	sions	0/0	0/0	0/0	0	0/1	0/0	0/1	0/1	
				1st	2nd	3r	d 4	4th	1st	2nd		
Univ.	S. of J	Jacks	son	Qtr	Qtr	Qt	r (	Qtr	Half	Half	Total	
Time o	of poss	essic	n	07:11	04:4	9 04:	16 0	1:35	12:00	05:51	17:51	
3rd Do	own Co	nver	sions	1/4	1/2	0/	1 (	0/0	2/6	0/1	2/7	
Avera	ge field	l pos	ition	J30	J28	J4(	0.	J18	J29	J27	J28	
4th Do	own Co	nver	sions	0/1	0/1	0/	1 (	0/0	0/2	0/1	0/3	

# Drive Chart (By Quarter)

		Dr	ive Sta	arted		Drive	Ended	Consu	med
Team	Qtr	Spot	Time	Obtained	Spot	Time	How Lost	PI-Yds	TOP RZ
USJ	1st	J21	12:00	Kickoff	J25	10:32	Punt	3-4	1:28
WEBB	1st	W35	10:32	Punt	J00	06:47 *	TOUCHDOWN	9-65	3:45
USJ	1st	J30	06:47	Kickoff	W35	03:20	Downs	9-35	3:27
WEBB	1st	W35	03:20	Downs	W31	02:16	Punt	34	1:04
USJ	1st	J40	02:16	Punt	J34	11:49	Punt	66	2:27
WEBB	2nd	W47	11:49	Punt	J18	07:07	Missed FG	9-35	4:42 #
USJ	2nd	J20	07:07	Missed FG	W27	02:31	Downs	10-53	4:36
WEBB	2nd	W27	02:31	Downs	J00	00:02 *	TOUCHDOWN	8-73	2:29 #
USJ	2nd	J37	00:02	Kickoff	J37	00:00	End of half	0-0	0:02
WEBB	3rd	W36	12:00	Kickoff	J00	07:31 *	TOUCHDOWN	10-64	4:29 #
USJ	3rd	J34	07:31	Kickoff	W23	06:01	Interception	4-43	1:30
WEBB	3rd	W20	06:01	Interception	J46	03:28	Fumble	7-34	2:33
USJ	3rd	J46	03:28	Fumble	W09	00:42	Downs	7-45	2:46 #
WEBB	3rd	W09	00:42	Downs	J05	07:33	Fumble	10-86	5:09 #
USJ	4th	J05	07:33	Fumble	J00	07:19 *	SAFETY	25	0:14
WEBB	4th	W36	07:19	Kickoff	J23	01:21	Downs	10-41	5:58
USJ	4th	J24	01:21	Downs	J24	01:08	Interception	1-0	0:13
WEBB	4th	J00	01:08	Interception	J00	01:08 *	TOUCHDOWN	0-0	0:00
USJ	4th	J26	01:00	Kickoff	W40	00:00	End of half	3-34	1:00

### **Defensive Statistics**

<b>Defensive Statistics</b>	(Final)
The Automated Sco	reBook

Webb School Knoxvill vs Univ. S. of Jackson (Dec 03, 2009 at Cookeville, Tenn.)
---

## Webb School Knoxvill Solo Ast Total TFL/Yds FF FR-Yds Int-Yds BrUp Blkd Sack/Yds QBH

##	Webb School Knoxvill	Sol	οА	st To	tal	TFL/Yds	FF	FR-Yds	Int-Yds	BrUp	Blkd	Sack/Yds	QBH
18	Whiteside, Donov	!	5	1	6	1.5/7						1/5	
76	Little,Hunter		3	3	6	1.5/4						1/2	2
33	Waters, Tre'		3	3	6	0.5/1							
4	Alexander, Justi		4		4	1.0/2				1			
1	Berube,Jason		2	2	4	0.5/2				1			
54	Campbell,Graham		2	1	3								
26	Berube,Bryan		1	2	3			•	1-0	1			1
27	Carillon,Michae		1	1	2					1			
57	Saas,Jake		1	1	2		1	•					
6	Nabors,Chad		1	1	2			•				•	
32	Peterson, Gordon		1		1			•					
80	Butler, Neil		1		1			•				•	
5	Blance, Aaron			1	1			•	1-32				
16	Dolinak, Jim			1	1			•	•				
71	Werner,Jay			1	1			•					
17	Blakley,Trey									1	•		
TM	TEAM			•					•				
	Univ. S. of Jackson So	lo A	st	Total	TF	L/Yds FF	FF	R-Yds In	t-Yds Br	Up Bl	kd Sa	ck/Yds QE	ЗH
40	Mayhall,Lee	9	4	13	2	2.0/5 1		1-0		1			
17	Overbey, Preston	7	1	8		. 1		1-0					
88	Cain,Jonathan	7		7	2	.0/5 .							
54	McWherter,Walke	6	1	7									
83	Bright, Dusty	3	4	7				•		·		•	•
21	Dietz, Eric	6	•	6	2	2.0/7 .		•		·		•	•
86	Hall,Grady	3	3	6	1	.0/1 .		•		•	•		
37	Hardin,Tyler	2	3	5	1	.0/3 .		•		•	•		
55	Weiner,Matthew	2	2	4				•		•	•		
79	Sharma, Dhun	2	2	4									
19	Murray,Roger	2	·	2		. 1							
66	Mansfield, Grant	1		1				•	·	•	•	•	

### **Participation Report**

### Participation Report (Final) The Automated ScoreBook

Webb School Knoxvill vs Univ. S. of Jackson (Dec 03, 2009 at Cookeville, Tenn.)

Webb School Knoxvill: 1-Berube, Jason, 3-Wilhoite, David, 4-Alexander, Justi, 5-Blance, Aaron, 6-Nabors, Chad, 10-Wormsley, Parker, 14-Grayson, Jack, 16-Dolinak, Jim, 17-Blakley, Trey, 18-Whiteside, Donov, 19-Martin, Neel, 20-Blance, Caleb, 22-Jones, Jarvus, 23-Johnson, Clark, 26-Berube, Bryan, 27-Carillon, Michae, 32-Peterson, Gordon, 33-Waters, Tre', 54-Campbell, Graham, 55-Letsinger, Luke, 57-Saas, Jake, 71-Werner, Jay, 76-Little, Hunter, 80-Butler, Neil.

**Univ. S. of Jackson**: 11-Overbey, Jake, 17-Overbey, Preston, 19-Murray, Roger, 21-Dietz, Eric, 33-Jones, Tyler, 37-Hardin, Tyler, 40-Mayhall, Lee, 54-McWherter, Walke, 55-Weiner, Matthew, 66-Mansfield, Grant, 79-Sharma, Dhun, 81-Martindale, Aust, 82-Martindale, Mill, 83-Bright, Dusty, 86-Hall, Grady, 88-Cain, Jonathan.

#### **Box Score**

Box Score (Final) Webb School Knoxvill vs Univ. S. of Jackson (Dec 03, 2009 at Cookeville, Tenn.)

		of Jackson (Dec 03, 2009 at Cookeville, Tenn.)
Score by Quarters 1 2 3 4		
Webb School Knoxvill 7 7 7 9 Univ. S. of Jackson. 0 0 0 0	9 - 30	Record: (12-1)
<pre>- USJ 0 2nd 00:02 WEBB - Johnson,Clark 8 yd - USJ 0 3rd 07:31 WEBB - Blance,Aaron 5 yd 4th 07:19 WEBB - TEAM safety, , WEB</pre>	pass from run (Mart B 23 - US	rom Wormsley,Parker (Martin,Neel kick), 9-65 3:45, WEBB 7 m Wormsley,Parker (Martin,Neel kick), 8-73 2:29, WEBB 14 in,Neel kick), 10-64 4:29, WEBB 21 - USJ 0 J 0 tion return (Martin,Neel kick), , WEBB 30 - USJ 0
FIRST DOWNS RUSHES-YARDS (NET) PASSING YDS (NET)	WEBB 22 54-292 117	USJ 12 20-72 150
Passes Att-Comp-Int TOTAL OFFENSE PLAYS-YARDS Fumble Returns-Yards Punt Returns-Yards Kickoff Returns-Yards Interception Returns-Yards Punts (Number-Avg) Fumbles-Lost Penalties-Yards Possession Time Third-Down Conversions Fourth-Down Conversions Red-Zone Scores-Chances Sacks By: Number-Yards	11-7-0 65-409 0-0 1-16 2-5 2-32 1-31.0 6-2 6-50 30:09 4 of 9 0 of 1 2-4 2-7	<b>45-222</b> 0-0 1-2 5-26 0-0 2-38.0 2-0 8-76 17:51
RUSHING: Webb School Knoxvill-Bl Wormsley,Parker 3-10; Jones,Jarv Univ. S. of Jackson-Dietz,Eric 7	rus 1-2;	TEAM 2-1; Carillon, Michae 2-minus 3.
<b>PASSING:</b> Webb School Knoxvill-We Univ. S. of Jackson-Overbey,Jake		
		e,David 3-41; Johnson,Clark 3-38; on-Overbey,Preston 4-61; Bright,Dusty
INTERCEPTIONS: Webb School Knoxy Univ. S. of Jackson-None.	/ill-Blan	nce,Aaron 1-32; Berube,Bryan 1-0.
		eb 2-1; TEAM 2-0; Wormsley,Parker on-Dietz,Eric 1-0; Overbey,Jake 1-0.
Kickoff time: 3:37 p.m End of G Officials: Referee: Randy Fairba	anks; Ump judge: J	
Offensive MVP: #20 Caleb Blance Defensive MVP: #26 Bryan Berube		

Webb School Knoxvill vs Univ. S. of Jackson (Dec 03, 2009 at Cookeville, Tenn.)

**SACKS (UA-A):** Webb School Knoxvill-Little,Hunter 1-0; Whiteside,Donov 1-0. Univ. S. of Jackson-None.

TACKLES (UA-A): Webb School Knoxvill-Whiteside,Donov 5-1; Little,Hunter 3-3; Waters,Tre' 3-3; Alexander,Justi 4-0; Berube,Jason 2-2; Campbell,Graham 2-1; Berube,Bryan 1-2; Saas,Jake 1-1; Nabors,Chad 1-1; Carillon,Michae 1-1; Peterson,Gordon 1-0; Butler,Neil 1-0; Blance,Aaron 0-1; Dolinak,Jim 0-1; Werner,Jay 0-1. Univ. S. of Jackson-Mayhall,Lee 9-4; Overbey,Preston 7-1; Cain,Jonathan 7-0; McWherter,Walke 6-1; Bright,Dusty 3-4; Dietz,Eric 6-0; Hall,Grady 3-3; Hardin,Tyler 2-3; Weiner,Matthew 2-2; Sharma,Dhun 2-2; Murray,Roger 2-0; Mansfield,Grant 1-0.

#### Player participation:

Webb School Knoxvill: 1-Berube,Jason, 3-Wilhoite,David, 4-Alexander,Justi, 5-Blance,Aaron, 6-Nabors,Chad, 10-Wormsley,Parker, 14-Grayson,Jack, 16-Dolinak,Jim, 17-Blakley,Trey, 18-Whiteside,Donov, 19-Martin,Neel, 20-Blance,Caleb, 22-Jones,Jarvus, 23-Johnson,Clark, 26-Berube,Bryan, 27-Carillon,Michae, 32-Peterson,Gordon, 33-Waters,Tre', 54-Campbell,Graham, 55-Letsinger,Luke, 57-Saas,Jake, 71-Werner,Jay, 76-Little,Hunter, 80-Butler,Neil. Univ. S. of Jackson: 11-Overbey,Jake, 17-Overbey,Preston, 19-Murray,Roger, 21-Dietz,Eric, 33-Jones,Tyler, 37-Hardin,Tyler, 40-Mayhall,Lee, 54-McWherter,Walke, 55-Weiner,Matthew, 66-Mansfield,Grant, 79-Sharma,Dhun, 81-Martindale,Aust, 82-Martindale,Mill, 83-Bright,Dusty, 86-Hall,Grady, 88-Cain,Jonathan.

### **Play-by-Play Summary**

#### Play-by-Play Summary

#### The Automated ScoreBook

Webb School Knoxvill vs Univ. S. of Jackson (Dec 03, 2009 at Cookeville, Tenn.)

**1st Quarter** 

			Blakley, Trey kickoff 34 yards to the USJ26, Martindale, Aust return -5 yards to the USJ21 (Berube, Bryan).
Usj		at Usj21	Overbey, Jake pass incomplete to Dietz, Eric, QB hurry by Little, Hunter.
Usj		at Usj21	Overbey, Jake pass complete to Overbey, Preston for 9 yards to the USJ30 (Waters, Tre'; Campbell, Graham).
Usj	3-1	at Usj30	PENALTY USJ Encroachment 5 yards to the USJ25.
Usj	3-6 4-6	at Usj25 at Usj25	Overbey, Jake pass incomplete to Martindale, Aust. Overbey, Preston punt 41 yards to the WEBB34, fair catch by Carillon, Michae.
Usj	4-0	at Usj25	Drive: 3 plays, 4 yards, TOP 01:28
Webl	b 1-10	at Webb34	WEBB SCHOOL KNOXVILL drive start at 10:32.
			WEBB ball on WEBB35.
	b 1-10		Blance, Aaron rush for 14 yards to the WEBB49, <b>1ST DOWN WEBB</b> , out-of-bounds (Mayhall, Lee).
	b 1-10		Blance, Caleb rush for 1 yard to the 50 yardline (Sharma, Dhun; Hall, Grady).
	b 2-9		Blance, Aaron rush for 5 yards to the USJ45 (Overbey, Preston).
	b 3-4	at Usj45	Blance, Caleb rush for 5 yards to the USJ40, <b>1ST DOWN WEBB</b> (Bright, Dusty).
Webl		at Usj40 at Usj36	Blance,Caleb rush for 4 yards to the USJ36 (McWherter,Walke). Wormsley,Parker pass complete to Johnson,Clark for 11 yards to the USJ25, <b>1ST DOWN</b>
		at Osjso i,Jonathan).	
		at Usj25	Blance,Caleb rush for 5 yards to the USJ20 (Overbey,Preston).
	b 2-5	at Usj20	Wormsley, Parker pass incomplete to Carillon, Michae (Mayhall, Lee).
Webl	o 3-5	at Usj20	Wormsley, Parker pass complete to Wilhoite, David for 20 yards to the USJ0, <b>1ST DOWN WEBB</b> , TOUCHDOWN,
clock	06:47		
			Martin, Neel kick attempt good.
			Webb School Knoxvill 7, Univ. S. of Jackson 0
			Drive: 9 plays, 65 yards, TOP 03:45
			Blakley, Trey kickoff 34 yards to the USJ26, Dietz, Eric return 0 yards to the USJ26, fumble by Dietz, Eric
			Eric at USJ30. UNIV. S. OF JACKSON drive start at 06:47, USJ ball on USJ30.
Usj Usj		at Usj30 at Usj30	Dietz, Eric rush for 2 yards to the USJ32 (Berube, Jason; Little, Hunter).
Usj	2-8		Overbey, Jake pass complete to Overbey, Preston for 27 yards to the WEBB41, <b>1ST DOWN USJ</b> (Berube, Jason).
Usj	1-10		Overbey, Jake rush for 2 yards to the WEBB39 (Saas, Jake; Werner, Jay).
Usj	2-8	at Webb39	Overbey, Jake rush for 5 yards to the WEBB34 (Waters, Tre').
Usj	3-3		Overbey, Jake rush for 3 yards to the WEBB31, <b>1ST DOWN USJ</b> (Whiteside, Donov).
Usj	1-10		Overbey, Jake pass incomplete to Bright, Dusty.
Usj	2-10		PENALTY USJ Encroachment 4 yards to the WEBB35.
Usj Usj			Overbey, Jake pass incomplete. Overbey, Jake pass incomplete to Overbey, Preston (Blakley, Trey), QB hurry by Berube, Bryan.
Usj			Overbey, Jake pass incomplete to Bright, Dusty, QB hurry by Little, Hunter.
03			Drive: 9 plays, 35 yards, TOP 03:27
Webl	b 1-10	at Webb35	WEBB SCHOOL KNOXVILL drive start at 03:20.
Webl			Wormsley, Parker pass incomplete to Johnson, Clark.
			Blance, Caleb rush for 2 yards to the WEBB37 (Sharma, Dhun).
	b 3-8		Blance, Aaron rush for loss of 6 yards to the WEBB31 (Dietz, Eric).
vvebi	b 4-14	at webb31	Grayson, Jack punt 31 yards to the USJ38, Bright, Dusty return 2 yards to the USJ40 (Nabors, Chad).
Usj	1_10	at Usj40	Drive: 3 plays, minus 4 yards, TOP 01:04 UNIV. S. OF JACKSON drive start at 02:16.
Usj		-	Overbey, Jake pass incomplete to Martindale, Aust.
Usj			Overbey, Jake pass complete to Overbey, Preston for 10 yards to the 50 yardline, <b>1ST DOWN USJ</b> .
Usj	1-10	at Usj50	Overbey, Jake rush for 1 yard to the WEBB49 (Little, Hunter).
Usj	2-9	at Webb49	Overbey, Jake rush for loss of 4 yards to the USJ47 (Berube, Jason; Little, Hunter), PENALTY USJ holding 10 yards
	e USJ3		
Usj		at Usj37	2nd and 23.
Usj		at Usj37 at Usj37	Overbey, Jake pass incomplete to Rushing, Chase (Alexander, Justi). Dietz, Eric rush for loss of 3 yards to the USJ34 (Whiteside, Donov; Waters, Tre').
Usj	5-23	at 03J37	Drive: 6 plays, minus 6 yards, TOP 02:27
			Mache Cohe and Charter in 2. The set of Lackage O

### Webb School Knoxvill 7, Univ. S. of Jackson 0

#### **2nd Quarter**

4-26 at Usj34 Start of 2nd guarter, clock 12:00. Usj Usi 4-26 at Usj34 Overbey, Preston punt 35 yards to the WEBB31, Carillon, Michae return 16 yards to the WEBB47 (Mansfield, Grant). Drive: 6 plays, minus 6 yards, TOP 02:27 Webb 1-10 at Webb47 WEBB SCHOOL KNOXVILL drive start at 11:49. Webb 1-10 at Webb47 Blance, Caleb rush for 3 yards to the 50 yardline (Weiner, Matthew). Webb 2-7 at Webb50 Wormsley, Parker pass complete to Wilhoite, David for 10 yards to the USJ40, 1ST DOWN WEBB (Overbey, Preston). Webb 1-10 at Usj40 Timeout Webb School Knoxvill, clock 10:45. Webb 1-10 at Usi40 Blance, Caleb rush for 8 yards to the USJ32 (Bright, Dusty; Hall, Grady). at Usj32 Blance, Caleb rush for 8 yards to the USJ24, 1ST DOWN WEBB (McWherter, Walke). Webb 2-2 Webb 1-10 at Usj24 TEAM rush for no gain to the USJ24, fumble by TEAM recovered by WEBB Harrison, Tyler at USJ24. Webb 2-10 at Usj24 Wormsley, Parker pass incomplete to Johnson, Clark (Mayhall, Lee), PENALTY USJ pass interference 12 yards to the USJ12, 1ST DOWN WEBB, NO PLAY. Webb 1-10 at Usj12 Blance, Caleb rush for loss of 3 yards to the USJ15 (Hardin, Tyler). Webb 2-13 at Usj15 PENALTY WEBB false start 5 yards to the USJ20. Webb 2-18 at Usj20 Blance, Aaron rush for 2 yards to the USJ18 (Mayhall, Lee). Webb 3-16 at Usj18 Timeout Webb School Knoxvill, clock 07:20. Webb 3-16 at Usj18 Wormsley, Parker pass incomplete to Johnson, Clark. Webb 4-16 at Usj18 Martin, Neel field goal attempt from 35 MISSED - short, spot at USJ20, clock 07:07. Drive: 9 plays, 35 yards, TOP 04:42 Usj 1-10 at Usj20 UNIV. S. OF JACKSON drive start at 07:07. 1-10 at Usj20 Overbey, Jake pass complete to Bright, Dusty for 17 yards to the USJ37, 1ST DOWN USJ, out-of-bounds Usj (Carillon, Michae). 1-10 at Usj37 Dietz, Eric rush for 4 yards to the USJ41 (Berube, Bryan; Waters, Tre'). Usj Usj 2-6 at Usj41 Overbey, Jake sacked for loss of 2 yards to the USJ39 (Little, Hunter). Usj 3-8 at Usj39 Overbey, Jake pass complete to Overbey, Preston for 15 yards to the WEBB46, 1ST DOWN USJ (Campbell, Graham). 1-10 at Webb46 Overbey, Jake rush for 9 yards to the WEBB37 (Blance, Aaron; Little, Hunter). Usi 2-1 at Webb37 Overbey, Jake pass complete to Dietz, Eric for 4 yards to the WEBB33, 1ST DOWN USJ (Waters, Tre'). Usj Dietz, Eric rush for 4 yards to the WEBB29 (Alexander, Justi). Usi 1-10 at Webb33 Usj 2-6 at Webb29 Overbey, Jake pass incomplete to Martindale, Aust (Carillon, Michae). Overbey, Jake rush for 2 yards to the WEBB27 (Whiteside, Donov). Usj 3-6 at Webb29 Usi 4-4 at Webb27 Timeout Univ. S. of Jackson, clock 02:36. Overbey, Jake pass incomplete to Overbey, Preston (Berube, Jason). Usj 4-4 at Webb27 Drive: 10 plays, 53 yards, TOP 04:36 Webb 1-10 at Webb27 WEBB SCHOOL KNOXVILL drive start at 02:31. Webb 1-10 at Webb27 Blance, Aaron rush for loss of 3 yards to the WEBB24 (Cain, Jonathan). Webb 2-13 at Webb24 PENALTY WEBB Encroachment 5 yards to the WEBB19. Webb 2-18 at Webb19 Wormsley, Parker pass complete to Carillon, Michae for 38 yards to the USJ43, 1ST DOWN WEBB (Mayhall,Lee). Webb 1-10 at Usj43 Blance, Caleb rush for 4 yards to the USJ39 (McWherter, Walke). at Usj39 Wormsley, Parker pass complete to Johnson, Clark for 19 yards to the USJ20, 1ST DOWN Webb 2-6 WEBB (Cain, Jonathan). Webb 1-10 at Usj20 TEAM rush for no gain to the USJ20, fumble by TEAM recovered by WEBB Wormsley, Parker at USJ19 (Murray, Roger). Webb 2-9 at Usj19 Timeout Webb School Knoxvill, clock 00:20. Wormsley, Parker pass complete to Wilhoite, David for 11 yards to the USJ8, **1ST DOWN WEBB** (Dietz, Eric). Webb 2-9 at Usj19 Webb 1-G at Usj08 TEAM pass incomplete. Wormsley, Parker pass complete to Johnson, Clark for 8 yards to the USJ0, TOUCHDOWN, clock 00:02. Webb 2-G at Usj08 Martin, Neel kick attempt good. Webb School Knoxvill 14, Univ. S. of Jackson 0 Drive: 8 plays, 73 yards, TOP 02:29 Blakley, Trey kickoff 33 yards to the USJ27, Bright, Dusty return 10 yards to the USJ37 (Butler, Neil). 1-10 at Usj37 UNIV. S. OF JACKSON drive start at 00:02. Usi Usj 1-10 at Usj37 End of half, clock 00:00.

#### Webb School Knoxvill 14, Univ. S. of Jackson 0

#### **3rd Quarter**

1-10 at Usj37 Start of 3rd guarter, clock 12:00. Usj Usi 1-10 at Usj37 PENALTY USJ delay of game 2 yards to the USJ35. Jones, Tyler kickoff 35 yards to the WEBB30, Blance, Aaron return 6 yards to the WEBB36 (Cain, Jonathan). Webb 1-10 at Webb36 WEBB SCHOOL KNOXVILL drive start at 12:00. Webb 1-10 at Webb36 Blance, Caleb rush for 10 yards to the WEBB46, 1ST DOWN WEBB (Mayhall, Lee). Blance, Caleb rush for loss of 1 yard to the WEBB45, fumble forced by Mayhall, Lee, fumble by Blance, Caleb Webb 1-10 at Webb46 recovered by WEBB Blance, Caleb at USJ45. at Usj45 Wormsley, Parker rush for 2 yards to the USJ43, 1ST DOWN WEBB (Hall, Grady). Webb 2-1 Webb 1-10 at Usi43 Blance, Aaron rush for 2 yards to the USJ41 (Dietz, Eric). at Usj41 Blance, Caleb rush for 9 yards to the USJ32, 1ST DOWN WEBB (McWherter, Walke). Webb 2-8 Webb 1-10 at Usj32 Blance, Caleb rush for 14 yards to the USJ18 (Mayhall, Lee), PENALTY WEBB holding 10 yards to the USJ28. Webb 1-6 at Usj28 1st and 6. Webb 1-6 at Usj28 Blance, Aaron rush for 1 yard to the USJ27 (McWherter, Walke; Bright, Dusty). at Usj27 Blance, Caleb rush for 15 yards to the USJ12, 1ST DOWN WEBB (Cain, Jonathan). Webb 2-5 Webb 1-10 at Usj12 Blance, Caleb rush for 7 yards to the USJ5 (Dietz, Eric). at Usj05 Blance, Aaron rush for 5 yards to the USJ0, **1ST DOWN WEBB**, TOUCHDOWN, clock 07:31. Webb 2-3 Martin, Neel kick attempt good. Webb School Knoxvill 21, Univ. S. of Jackson 0 Drive: 10 plays, 64 yards, TOP 04:29 Blakley, Trey kickoff 38 yards to the USJ22, Dietz, Eric return 12 yards to the USJ34 (Little, Hunter). 1-10 at Usj34 UNIV. S. OF JACKSON drive start at 07:31. Usj 1-10 at Usj34 Overbey, Jake pass complete to Bright, Dusty for 21 yards to the WEBB45, 1ST DOWN USJ (Berube, Jason). Usj 1-10 at Webb45 Overbey, Jake pass complete to Bright, Dusty for 17 yards to the WEBB28, **1ST DOWN** Usj USJ (Carillon, Michae; Berube, Bryan), PENALTY WEBB holding declined. 1-10 at Webb28 Overbey, Jake rush for 5 yards to the WEBB23 (Whiteside, Donov). Usj at Webb23 Overbey, Jake pass intercepted by Berube, Bryan at the WEBBO, Berube, Bryan return 0 yards to the WEBBO Usj 2-5 (Overbey, Preston), touchback. Drive: 4 plays, 43 yards, TOP 01:30 Webb 1-10 at Webb20 WEBB SCHOOL KNOXVILL drive start at 06:01. Webb 1-10 at Webb20 Blance, Aaron rush for 7 yards to the WEBB27 (Mayhall, Lee). Blance, Caleb rush for 8 yards to the WEBB35, 1ST DOWN WEBB (Overbey, Preston). Webb 2-3 at Webb27 Blance, Caleb rush for 20 yards to the USJ45, **1ST DOWN WEBB** (Mayhall, Lee; Bright, Dusty). Webb 1-10 at Webb35 Webb 1-10 at Usj45 Blance, Caleb rush for 2 yards to the USJ43 (Overbey, Preston). at Usj43 Blance, Caleb rush for 7 yards to the USJ36 (Mayhall, Lee). Webb 2-8 Webb 3-1 at Usj36 Carillon, Michae rush for loss of 2 yards to the USJ38 (Cain, Jonathan), PENALTY WEBB holding 10 yards to the USJ48. Webb 3-13 at Usj48 3rd and 13. Webb 3-13 at Usj48 Wormsley, Parker rush for no gain to the USJ48, fumble forced by Murray, Roger, fumble by Wormsley, Parker recovered by USJ Overbey, Preston at USJ46. Drive: 7 plays, 34 yards, TOP 02:33 Usj 1-10 at Usj46 UNIV. S. OF JACKSON drive start at 03:28. Usj 1-10 at Usj46 Overbey, Jake pass complete to Bright, Dusty for loss of 2 yards to the USJ44 (Alexander, Justi). 2-12 at Usj44 Overbey, Jake rush for 13 yards to the WEBB43, **1ST DOWN USJ** (Peterson, Gordon). Usj 1-10 at Webb43 Overbey, Jake pass complete to Dietz, Eric for 32 yards to the WEBB11, 1ST DOWN USJ (Alexander, Justi). Usi Overbey, Jake rush for no gain to the WEBB11, fumble forced by Saas, Jake, fumble by Overbey, Jake Usj 1-10 at Webb11 recovered by USJ TEAM at WEBB11. 2-10 at Webb11 Overbey, Jake pass incomplete to Martindale, Aust (Berube, Bryan). Usj Overbey, Jake rush for 2 yards to the WEBB9 (Whiteside, Donov). Usj 3-10 at Webb11 Usj 4-8 at Webb09 Timeout Univ. S. of Jackson, clock 00:50. at Webb09 Overbey, Jake pass incomplete to Overbey, Preston. 4-8 Usi Drive: 7 plays, 45 yards, TOP 02:46 Webb 1-10 at Webb09 WEBB SCHOOL KNOXVILL drive start at 00:42. Webb 1-10 at Webb09 Blance, Caleb rush for 9 yards to the WEBB18 (Bright, Dusty; Mayhall, Lee), PENALTY WEBB illegal block 10 yards to the WEBB8. Webb 1-11 at Webb08 1st and 11. Webb 1-11 at Webb08 Blance, Caleb rush for 6 yards to the WEBB14 (McWherter, Walke).

Drive: 2 plays, 5 yards, TOP 05:09

Webb School Knoxvill 21, Univ. S. of Jackson 0

#### 4th Quarter

Webb 2-5 at Webb14 Start of 4th guarter, clock 12:00. Webb 2-5 at Webb14 Blance, Aaron rush for 58 yards to the USJ28, 1ST DOWN WEBB, out-of-bounds (Dietz, Eric). Webb 1-10 at Usj28 Blance, Caleb rush for 2 yards to the USJ26 (Weiner, Matthew). Webb 2-8 at Usj26 Blance, Caleb rush for 2 yards to the USJ24 (Hardin, Tyler). Webb 3-6 at Usj24 Wormsley, Parker rush for 6 yards to the USJ18, **1ST DOWN WEBB** (Mayhall, Lee; Overbey, Preston). Webb 1-10 at Usj18 Blance, Caleb rush for 2 yards to the USJ16 (Hall, Grady; Hardin, Tyler), PENALTY USJ face mask 7 yards to the USJ9. Webb 1-1 at Usj09 1st and 1. at Usj09 Blance, Aaron rush for loss of 4 yards to the USJ13 (Mayhall, Lee). Webb 1-1 Webb 2-5 at Usj13 Blance, Caleb rush for 3 yards to the USJ10 (Sharma, Dhun). at Usj10 Blance, Caleb rush for 3 yards to the USJ7, fumble forced by Overbey, Preston, fumble by Blance, Caleb recovered Webb 3-2 by USJ Mayhall,Lee at USJ5. Drive: 10 plays, 86 yards, TOP 05:09 1-10 at Usj05 UNIV. S. OF JACKSON drive start at 07:33. Usj 1-10 at Usj05 Overbey, Jake pass incomplete to Overbey, Preston. Usj 2-10 at Usj05 Overbey, Jake sacked for loss of 5 yards to the USJ0 (Whiteside, Donov), TEAM safety, clock 07:19, PENALTY USJ Usj intentional grounding 20 yards to the USJO. Webb School Knoxvill 23, Univ. S. of Jackson 0 Drive: 2 plays, minus 5 yards, TOP 00:14 Overbey, Preston kickoff 63 yards to the WEBB37, Nabors, Chad return 0 yards to the WEBB37, fumble by Nabors, Chad recovered by WEBB TEAM at WEBB36. Webb 1-10 at Webb36 WEBB SCHOOL KNOXVILL drive start at 07:19, WEBB ball on WEBB36. Blance, Caleb rush for 2 yards to the WEBB38 (Hardin, Tyler; Weiner, Matthew). Webb 1-10 at Webb36 Webb 2-8 at Webb38 Blance, Caleb rush for 9 yards to the WEBB47, 1ST DOWN WEBB (Cain, Jonathan), PENALTY USJ face mask 16 yards to the USJ37, 1ST DOWN WEBB. Webb 1-10 at Usj37 1st and 10. Webb 1-10 at Usj37 Blance, Caleb rush for 3 yards to the USJ34 (McWherter, Walke). Webb 2-7 at Usj34 Carillon, Michae rush for loss of 1 yard to the USJ35 (Dietz, Eric). Webb 3-8 at Usj35 Blance, Caleb rush for 8 yards to the USJ27, 1ST DOWN WEBB (Hardin, Tyler; Mayhall, Lee). Webb 1-10 at Usj27 Timeout Webb School Knoxvill, clock 04:15 Webb 1-10 at Usj27 Blance, Aaron rush for 6 yards to the USJ21 (Bright, Dusty). Webb 2-4 at Usj21 Blance, Caleb rush for loss of 1 yard to the USJ22 (Hall, Grady), PENALTY WEBB holding 10 yards to the USJ32. Webb 2-15 at Usj32 2nd and 15. Webb 2-15 at Usj32 Jones, Jarvus rush for 2 yards to the USJ30 (Sharma, Dhun; Weiner, Matthew). Webb 3-13 at Usj30 Timeout Webb School Knoxvill, clock 02:13. Webb 3-13 at Usj30 Blance, Aaron rush for 3 yards to the USJ27 (Bright, Dusty). Blance, Caleb rush for 4 yards to the USJ23 (Hall, Grady). Webb 4-10 at Usj27 Drive: 10 plays, 41 yards, TOP 05:58 Usj 1-10 at Usj23 UNIV. S. OF JACKSON drive start at 01:21. 1-10 at Usj23 USJ ball on USJ24. Usj Usi 1-10 at Usj24 Overbey, Jake pass intercepted by Blance, Aaron at the USJ32, Blance, Aaron return 32 yards to the USJ0, TOUCHDOWN, clock 01:08. Drive: 1 plays, 0 yards, TOP 00:13 Martin, Neel kick attempt good. Webb School Knoxvill 30, Univ. S. of Jackson 0 Blakley, Trey kickoff 39 yards to the USJ21, Martindale, Aust return 5 yards to the USJ26 (Nabors, Chad; Dolinak, Jim). 1-10 at Usj26 UNIV. S. OF JACKSON drive start at 01:00. Usj 1-10 at Usj26 Dietz, Eric rush for 20 yards to the USJ46, 1ST DOWN USJ (Alexander, Justi). Usi Usj 1-10 at Usj46 Dietz, Eric rush for 13 yards to the WEBB41, **1ST DOWN USJ** (Campbell, Graham). Usj 1-10 at Webb41 Dietz, Eric rush for 1 yard to the WEBB40 (Waters, Tre').

Usj 2-9 at Webb40 End of game, clock 00:00.


Drive: 3 plays, 34 yards, TOP 01:00

#### **FINAL SCORE**

#### Webb School Knoxvill 30, Univ. S. of Jackson 0


November 7 - December 5, 2008





November 5 - December 4, 2004






November 7 - December 5, 2003





November 8 - December 6, 2002





November 2 - November 30, 2001





November 3 - December 1, 2000





#### **Box Score**

Box Score (Final) Christ Presby. Acad. vs U. School of Jackson (Dec. 1, 2000 at Murfreesboro, TN)

#### Score by Quarters 1 2 3 4 Score

Christ Presby. Acad.	0	35	0	14	- 49	Record: (15-0)
U. School of Jackson	0	21	0	6	- 27	Record: (13-2)

#### Scoring Summary:

2nd 11:24 CPA - LATIMER, D. 11 yd run (WILLIAMS, D. kick), 17-89 8:11, CPA 7 - USJ 0
09:29 USJ - ROBERTSON, J. 27 yd pass from DELOACH, R. (METCALF, A. kick), 6-79 1:55, CPA 7 - USJ 7
09:10 CPA - STONE, B. 73 yd pass from ATCHISON, B. (WILLIAMS, D. kick failed), 1-73 0:19, CPA 13 - USJ 7
07:23 USJ - FAY, G. 1 yd run (METCALF, A. kick), 4-83 1:47, CPA 13 - USJ 14
05:34 USJ - FAY, G. 1 yd run (METCALF, A. kick), 5-48 1:22, CPA 13 - USJ 21
04:26 CPA - LATIMER, D. 11 yd run (STONE, B. pass), 3-53 1:08, CPA 21 - USJ 21
04:26 CPA - ATCHISON, B. 8 yd run (WILLIAMS, D. kick), 1-8 0:05, CPA 28 - USJ 21
01:27 CPA - WALLACE, C. 57 yd run (WILLIAMS, D. kick), 14-80 8:18, CPA 42 - USJ 21
4th 11:10 CPA - LATIMER, D. 1 yd run (WILLIAMS, D. kick), 14-80 8:18, CPA 42 - USJ 21
08:11 CPA - ATCHISON, B. 23 yd run (WILLIAMS, D. kick), 4-43 0:56, CPA 49 - USJ 21
00:14 USJ - PAYNE, F. 6 yd pass from DELOACH, R. (METCALF, A. kick blockd), 6-63 2:19, CPA 49 - USJ 27

	CPA	USJ
FIRST DOWNS	18	21
RUSHES-YARDS (NET)	43-281	27-93
PASSING YDS (NET)	111	402
Passes Att-Comp-Int	7-3-1	43-19-2
TOTAL OFFENSE PLAYS-YARDS	50-392	70-495
Fumble Returns-Yards	0-0	0-0
Punt Returns-Yards	0-0	0-0
Kickoff Returns-Yards	3-84	8-69
Interception Returns-Yards	2-15	1-9
Punts (Number-Avg)	2-14.5	1-33.0
Fumbles-Lost	0-0	1-1
Penalties-Yards	6-53	10-75
Possession Time	23:34	24:26
Sacks By: Number-Yards	3-18	1-2

RUSHING: Christ Presby. Acad.-LATIMER, D. 25-131; ATCHISON, B. 9-77; WALLACE, C. 4-69; STONE, B. 3-5; HIGH, A. 1-3; HOOPER, W. 1-minus 4. U. School of Jackson-FAY, G. 14-83; PAYNE, F. 5-11; DELOACH, R. 8-minus 1.

**PASSING:** Christ Presby. Acad.-ATCHISON, B. 3-6-1-111; STONE, B. 0-1-0-0. U. School of Jackson-DELOACH, R. 18-42-2-364; PAYNE, F. 1-1-0-38.

**RECEIVING:** Christ Presby. Acad.-STONE, B. 3-111. U. School of Jackson-PAYNE, F. 10-162; ROBERTSON, J. 7-202; FAY, G. 1-29; SIKES, J. 1-9.

**INTERCEPTIONS:** Christ Presby. Acad.-ATCHISON, J. 1-14; WILLIAMS, D. 1-1. U. School of Jackson-SIKES, J. 1-9.

FUMBLES: Christ Presby. Acad.-None. U. School of Jackson-DELOACH, R. 1-1.

Stadium: Floyd Attendance: 5318 Kickoff time: 3:28 End of Game: 6:26 Total elapsed time: 2:58 Officials: Referee: David Birkner; Umpire: Doug Dillinger; Linesman: Randy Hodge; Line judge: Lynn Griffith; Back judge: Howard Hinson; Scorer: Morris & Layman; Temperature: 44 Wind: Calm Weather: Cloudy

Offensive MVP: David Latimer, CPA Defensive MVP: Johnny Shields, CPA Christ Presby. Acad. vs U. School of Jackson (Dec. 1, 2000 at Murfreesboro, TN)

SACKS (UA-A): Christ Presby. Acad.-FARNSWORTH, J. 1-0; SHIELDS, J. 1-0; ROSS, S. 1-0. U. School of Jackson-DELOACH, S. 1-0.

TACKLES (UA-A): Christ Presby. Acad.-LATIMER, D. 4-4; SHIELDS, J. 5-2; FARNSWORTH, J. 4-3; WALLACE, C. 6-0; HORN, J. 4-1; GILL, M. 3-2; STONE, B. 3-1; ATCHISON, J. 3-0; CORDER, J. 2-1; ROSS, S. 2-0; WILLIAMS, D. 1-1; ATCHISON, B. 1-1; HIGH, A. 1-0; GREENWOOD, S. 1-0; PATE, B. 0-1; TIPPS, H. 0-1. U. School of Jackson-SHEFFIELD, R. 6-2; FAY, G. 4-4; WARREN, A. 5-0; SIKES, J. 4-1; MALOAN, D. 3-0; CAMPBELL, N. 3-0; WOODS, W. 2-1; GRINALDS, J. 2-1; PHILLIPS, J. 2-0; COOK, R. 1-1; RICHARDSON, J. 0-2; TAYLOR, P. 1-0; DELOACH, S. 1-0; COLE, S. 1-0; CARROLL, J. 1-0; PAYNE, F. 0-1; YOUNG, R. 0-1.

#### Game Starters:

Christ Presby. Acad.

U. School of Jackson

POS	##	OFFENSE	POS	##	OFFENSE
WR	3	HORN, J.	WR	7	WILLIAMS, T.
LT	77	CORDER, J.	LT	66	BADDOUR, M.
LG	70	ROSS, S.	LG	77	SHEARIN, J.
С	62	GREENWOOD, S.	С	55	DELOACH, S.
RG	63	TIPPS, H.	RG	65	COOK, R.
RT	78	SHIELDS, J.	RT	53	TAYLOR, P.
TE	8	WALLACE, C.	TE	12	CAMPBELL, N.
FL	10	STONE, B.	WR	41	SIGLER, B.
QB	7	ATCHISON, B.	QB	10	DELOACH, R.
TB	2	LATIMER, D.	TB	2	PAYNE, F.
FB	12	HIGH, A.	FB	47	FAY, G.
POS	##	DEFENSE	POS	##	DEFENSE
DE	78	SHIELDS, J.	LE	68	GRINALDS, J.
DT	77	CORDER, J.	LT	63	PHILLIPS, J.
NG	79	FARNSWORTH, J.	RT	65	COOK, R.
DE	70	ROSS, S.	RE	12	CAMPBELL, N.
LB	8	WALLACE, C.	LB	22	RAGON, R.
LB	22	GILL, M.	LB	50	MALOAN, D.
LB	9	ATCHISON, J.	LB	47	FAY, G.
CB	5	WILLIAMS, D.	LB	55	DELOACH, S.
FS	10	STONE, B.	LCB	37	SIKES, J.
SS	2	LATIMER, D.	FS	9	RICHARDSON, J.
CB	3	HORN, J.	SS	44	SHEFFIELD, R.
-					

#### Player participation:

Christ Presby. Acad.: 23-PATE, B., 44-HOOPER, W..

U. School of Jackson: 3-METCALF, A., 15-WOODS, W., 20-ROBERTSON, J., 31-WARREN, A., 32-COLE, S., 57-YOUNG, R., 81-CARROLL, J..

#### **Scoring Summary**

Scoring Summary (Final) 2000 BLUECROSS BOWL Christ Presby. Acad. vs U. School of Jackson (Dec. 1, 2000 at Murfreesboro, TN) Christ Presby. Acad. (15-0) vs. U. School of Jackson (13-2) Date: Dec. 1, 2000 Site: Murfreesboro, TN Stadium: Floyd Attendance: 5318 Score by Quarters 1 2 3 4 Score \_\_\_\_\_ -- -- -- --\_\_\_\_ Christ Presby. Acad. 0 35 0 14 - 49 U. School of Jackson 0 21 0 6 - 27 Scoring Summary: 2nd 11:24 CPA - LATIMER, D. 11 yd run (WILLIAMS, D. kick) 17 plays, 89 yards, TOP 8:11, CPA 7 - USJ 0 09:29 USJ - ROBERTSON, J. 27 yd pass from DELOACH, R. (METCALF, A. kick) 6 plays, 79 yards, TOP 1:55, CPA 7 - USJ 7 09:10 CPA - STONE, B. 73 yd pass from ATCHISON, B. (WILLIAMS, D. kick failed) 1 play, 73 yards, TOP 0:19, CPA 13 - USJ 7 07:23 USJ - FAY, G. 1 yd run (METCALF, A. kick) 4 plays, 83 yards, TOP 1:47, CPA 13 - USJ 14 05:34 USJ - FAY, G. 1 yd run (METCALF, A. kick) 5 plays, 48 yards, TOP 1:22, CPA 13 - USJ 21 04:26 CPA - LATIMER, D. 11 yd run (STONE, B. pass) 3 plays, 53 yards, TOP 1:08, CPA 21 - USJ 21 04:06 CPA - ATCHISON, B. 8 yd run (WILLIAMS, D. kick) 1 play, 8 yards, TOP 0:05, CPA 28 - USJ 21 01:27 CPA - WALLACE, C. 57 yd run (WILLIAMS, D. kick) 2 plays, 55 yards, TOP 0:58, CPA 35 - USJ 21 4th 11:10 CPA - LATIMER, D. 1 yd run (WILLIAMS, D. kick) 14 plays, 80 yards, TOP 8:18, CPA 42 - USJ 21 08:11 CPA - ATCHISON, B. 23 yd run (WILLIAMS, D. kick) 4 plays, 43 yards, TOP 0:56, CPA 49 - USJ 21 00:14 USJ - PAYNE, F. 6 yd pass from DELOACH, R. (METCALF, A. kick blockd) 6 plays, 63 yards, TOP 2:19, CPA 49 - USJ 27

Kickoff time: 3:28 End of Game: 6:26 Total elapsed time: 2:58
Officials: Referee: David Birkner; Umpire: Doug Dillinger;
Linesman: Randy Hodge; Line judge: Lynn Griffith; Back judge: Howard Hinson;
Scorer: Morris & Layman;
Temperature: 44 Wind: Calm Weather: Cloudy

Offensive MVP: David Latimer, CPA Defensive MVP: Johnny Shields, CPA

### **Team Statistics**

Team Statistics (Final) 2000 BLUECROSS BOWL Christ Presby. Acad. vs U. School of Jackson (Dec. 1, 2000 at Murfreesboro, TN) CPA USJ FIRST DOWNS..... 18 21 Rushing..... 15 4 2 15 Passing..... 1 2 Penalty..... 27 Rushing Attempts..... 43 Yards Gained Rushing..... 299 116 Yards Lost Rushing..... 18 23 281 93 NET YARDS RUSHING..... NET YARDS PASSING..... 111 402 7 43 Passes Attempted..... 19 Passes Completed..... 3 Had Intercepted..... 1 2 TOTAL OFFENSIVE PLAYS..... 50 70 392 495 TOTAL NET YARDS..... 7.8 Average Gain Per Play..... 7.1 Fumbles: Number-Lost..... 0-0 1-1 Penalties: Number-Yards..... 6-53 10-75 Number of Punts-Yards..... 2-29 1-33 Average Per Punt..... 14.5 33.0 Punt Returns: Number-Yards.... 0-0 0-0 Kickoff Returns: Number-Yards. 3-84 8-69 Interceptions: Number-Yards... 2-15 1-9 Fumble Returns: Number-Yards.. 0-0 0-0 Miscellaneous Yards..... 0 0 Possession Time..... 23:34 24:26 Third-Down Conversions..... 5 of 8 6 of 14 Fourth-Down Conversions..... 1 of 1 2 of 5 1-2 Sacks By: Number-Yards..... 3-18

### **Individual Statistics**

#### Individual Statistics (Final) 2000 BLUECROSS BOWL Presby Acad VS II School of Jackson (Doc. 1, 2000 at Murfreesbore

Christ Presby. Acad. vs U. School of Jackson (Dec. 1, 2000 at Murfreesboro, TN)

#### Christ Presby. Acad.

Rushing	No	Gair	ı L	oss	Ne	t T	DL	g A	vg
LATIMER, D.			_	10	13	1	3 1	35	.2
ATCHISON, B.	9	79 69	)	2	7	7	2 2	38	.6
WALLACE, C.			)	0	6	9	1 5	3 8 7 17 5 1 3 3	.2
STONE, B.	3	5	7	2		5	0.	51	.7
HIGH, A.	1	: (	3	0		3	0	33	.0
HOOPER, W. Totals	⊥ ∕\2	299	)	4 10	- 20	4 1	0 6 5	0 -4	.0
IULAIS	43	295	,	10	20	T	6 5	/ 0	. 5
Passing		t-Cm <u>r</u>	<b>-</b> 1	nt Y	'ds	TD	Long	g Sc	k
ATCHISON, B.		6-3-	-1	1	11	1	7	3	-
STONE, B. Totals		1-0-	- 0		0	0		0	0
Totals		7-3-	-1	1	.11	1	7	3	1
Receiving						-			
STONE, B.		3 1							
		3 1							
Punting	No	э. 3	(ds	P	lvg	Lon	g I	n20	
WILLIAMS, D. Totals		∠ 2							
100115		2	29	14	t.J	5	T	0	
		Punts							_
All Returns	No	.Yds.	Ъg	No.	Yds	.Lg	No	.Yds	.Lg
STONE, B.	0	0	0	1	44	44	0	0	0
ATCHISON, J.									
WILLIAMS, D.									
		0							
WALLACE, C.									
Totals	0	0	0	3	84	44	2	15	14
Field goal atte	mpt	5							

-----

#### U. School of Jackson

n	:	Ne	le	t	т	D	Lg	ſ	A٦	⁄g
 7	3	8	8	3		2	27	,	5.	. 9
		1								
		-								
5	3	9	9	3		2	27	'	3.	. 4
-	21	7ds			D	L	ong	r :	Scł	c
8 –		364	ł							
-0	1	38	3	(	0		38	;	(	)
9-		38 102	2	2	2		80	)	1.1	3
rd		rd I								
 16		1			 80					
		1								
2		0		2	29					
		0			9					
40	;	2		8	80					
rd		Avg	J	Lo	on	g	In	120	D	
3		 3.0	)		3	3			- C	
3		3.0	)		3	3		(	C	
		ckof								_
.L	. 1	.Yds	ls 		Lg 		No.	Y	ls.	. Lo
		29								
		13								
		-3								
		30								
		69	59		20		1		9	9
		0.		. 4	- 0			-	-	± ,

#### Field goal attempts

METCALF, A. 3rd 07:28 32 yds - Missed

FUMBLES: Christ Presby. Acad.-None. U. School of Jackson-DELOACH, R. 1-1.

### **Drive Chart**

2000 BLUECROSS BOWL Christ Presby. Acad. vs U. School of Jackson (Dec. 1, 2000 at Murfreesboro, TN) Drive Ended Drive Started Consumed Drive Started Drive Ended Consumed Qtr Spot Time Obtained Spot Time How Lost Pl-Yds TOP Team \_\_\_\_\_ 1st C11 07:35 Interception U00 11:24 \*TOUCHDOWN 17-89 08:11 CPA 1st C1107:35InterceptionU0011:24 \*TOUCHDOWN17-8908:112nd C2709:29KickoffU0009:10 \*TOUCHDOWN1-7300:192nd C2607:23KickoffC2606:56Interception2-000:272nd C4705:34KickoffU0004:26 \*TOUCHDOWN3-5301:082nd U0804:11FumbleU0004:06 \*TOUCHDOWN1-800:052nd C4502:25PuntU0001:27 \*TOUCHDOWN2-5500:582nd C1400:00InterceptionC1412:00End of half0-000:003rd C4812:00KickoffC4310:06Punt3--501:543rd C2007:28Missed FGU0011:10\*TOUCHDOWN14-8008:184th U4309:07DownsU0008:11\*TOUCHDOWN4-4300:564th C3403:37DownsC3202:33Punt3--201:044th U4700:14KickoffU4800:00End of half1--100:14 CPA 1st U2212:00KickoffC1807:35Interception13-6004:252nd U2111:24KickoffC0009:29\*TOUCHDOWN6-7901:552nd U1709:10KickoffC0007:23\*TOUCHDOWN4-8301:47 USJ USJ USJ 2nd U1709:10KickoffC0007:23\*TOUCHDOWN4-8301:472nd C4806:56InterceptionC0005:34\*TOUCHDOWN5-4801:222nd U2604:26KickoffU1804:11Fumble1--800:152nd U2404:06KickoffU2202:25Punt4--201:412nd U1601:27KickoffC0700:00Interception8-7701:273rd C4110:06PuntC1507:28Missed FG7-2602:384th U2511:10KickoffU4309:07Downs5-1802:034th U2708:11KickoffC3403:37Downs12-3904:344th U3702:33PuntC0000:14\*TOUCHDOWN6-6302:19 USJ USJ USJ USJ USJ USJ USJ USJ CPA 1st 2nd 3rd 4th 1st 2nd Qtr Qtr Qtr Qtr Half Half Total \_\_\_\_\_ Time of possession 07:35 03:33 09:22 03:04 11:08 12:26 23:34 3rd Down Conversions2/30/02/31/22/33/55/8Avg Field PositionC11C47C34C48C41C42C414th Down Conversions1/10/00/00/01/10/01/1 lst 2nd 3rd 4th 1st 2nd Qtr Qtr Qtr Qtr Half Half Total USJ \_\_\_\_\_ Time of possession04:2508:2702:3808:5612:5211:3424:263rd Down Conversions2/42/40/12/54/82/66/14Avg Field PositionU22U26C41U29U25U37U294th Down Conversions1/10/10/01/31/21/32/5

Drive Chart (Final)

Drive	Chart	(By	Quarter)
-------	-------	-----	----------

Team	Qtr Spot	-			-	Ended How Lost		
USJ	1st U22	12:00	Kickoff	C18	07:35	Interception	13-60	04:25
CPA	1st C11	07:35	Interception	U00	11:24	*TOUCHDOWN	17-89	08:11
USJ	2nd U21	11:24	Kickoff	C00	09:29	*TOUCHDOWN	6-79	01:55
CPA	2nd C27	09:29	Kickoff	U00	09:10	*TOUCHDOWN	1-73	00:19
USJ	2nd U17	09:10	Kickoff	C00	07:23	*TOUCHDOWN	4-83	01:47
CPA	2nd C26	07:23	Kickoff	C26	06:56	Interception	2-0	00:27
USJ	2nd C48	06:56	Interception	C00		*TOUCHDOWN	5-48	01:22
CPA	2nd C47	05:34	Kickoff	U00	04:26	*TOUCHDOWN	3-53	01:08
USJ	2nd U26	04:26	Kickoff	U18	04:11	Fumble		00:15
CPA	2nd U08	04:11	Fumble	U00	04:06	*TOUCHDOWN	1-8	00:05
USJ	2nd U24	04:06	Kickoff	U22	02:25	Punt	42	01:41
CPA	2nd C45	02:25	Punt	U00	01:27	*TOUCHDOWN	2-55	00:58
USJ	2nd U16	01:27	Kickoff	C07	00:00	Interception	8-77	01:27
CPA	2nd C14	00:00	Interception	C14	12:00	End of half	0-0	00:00
CPA	3rd C48	12:00	Kickoff	C43	10:06	Punt	35	01:54
USJ	3rd C41	10:06	Punt	C15	07:28	Missed FG	7-26	02:38
CPA	3rd C20	07:28	Missed FG	U00	11:10	*TOUCHDOWN	14-80	08:18
USJ	4th U25	11:10	Kickoff	U43	09:07	Downs	5-18	02:03
CPA	4th U43	09:07	Downs	U00	08:11	*TOUCHDOWN	4-43	00:56
USJ	4th U27	08:11	Kickoff	C34	03:37	Downs	12-39	04:34
CPA	4th C34	03:37	Downs	C32	02:33	Punt	32	01:04
USJ	4th U37	02:33	Punt	C00	00:14	*TOUCHDOWN	6-63	02:19
CPA	4th U47	00:14	Kickoff	U48	00:00	End of half	11	00:14

## **Defensive Statistics**

			Dei	fensive S 2000 BL				l)			
Christ Presby.	Acad	l. vs	U. So	chool of	Jacl	kson (I	Dec. 1	, 20	00 at	Murfreest	ooro, TN)
Christ Presby. Acad. ## Player	UT	AT	Total	ForLoss	FF	FR-Yd	Intc	PD	Blkd	Sack/Yds	QH
2 LATIMER, D.	4		8	1-2				1			
78 SHIELDS, J.	5	2	8 7	3-10	1					1/8	
79 FARNSWORTH, J.	4	3	7	2-7						1/6	
<pre>78 SHIELDS, J. 79 FARNSWORTH, J. 8 WALLACE, C. 3 HORN, J. 22 GILL, M. 10 STONE, B. 9 ATCHISON, J. 77 CORDER, J. 70 ROSS, S. 5 WILLIAMS, D. 7 ATCHISON, B. 12 HIGH, A. 62 GREENWOOD, S. 63 TIPPS, H.</pre>	б		б							/	
3 HORN, J.	4	1	5							/	
22 GILL, M.	3	2	5						•	/	
10 STONE, B.	3	1	4				•		•	/	
9 ATCHISON, J.	3		3	1-3	•		1-14	1		/	
77 CORDER, J.	2	1	3						•	/	
70 ROSS, S.	2		2	1-4		1-0			•	1/4	
5 WILLIAMS, D.	1	1	2				1-1	3	•	/	
7 ATCHISON, B.	1	1	2				•		•	/	
12 HIGH, A.	1		1				•		•	/	
62 GREENWOOD, S.	1		1				•			/	
63 TIPPS, H.	•	1	1						•	/	
23 PATE, B.	1 • •	1	1		•		•		•	/	•
U. SCHOOL OF Jackson											
U. School of Jackson ## Player		AT	Total	ForLoss	FF	FR-Yd	Intc	PD	Blkd	Sack/Yds	QH
<b>## Player</b>  44 SHEFFIELD, R.	<b>UT</b>  6	2	8	ForLoss 	FF 	FR-Yd 	Intc 	PD 	Blkd 	Sack/Yds /	QH
<b>## Player</b>  44 SHEFFIELD, R. 47 FAV C	<b>UT</b>  6 4	 2 4	8 8 8	ForLoss 1-4	FF 	•	Intc 	·	Blkd 	<b>Sack/Yds</b> / /	QН 
<b>## Player</b>  44 SHEFFIELD, R. 47 FAV C	<b>UT</b>  6 4	 2 4	8 8 8	1-4	FF 	•	·		Blkd 	/	QH
<b>## Player</b>  44 SHEFFIELD, R. 47 FAV C	<b>UT</b>  6 4	 2 4	8 8 8	1-4	FF 	•		· · ·	Blkd 	/ /	QH 
<pre>## Player 44 SHEFFIELD, R. 47 FAY, G. 31 WARREN, A. 37 SIKES, J. 50 MALOAN, D.</pre>	<b>UT</b>  6 4 5 4 3	2 4 1	8 8 5 5 3	1-4	FF 	•		· · ·	Blkd 	/ /	QH  - - - -
<pre>## Player 44 SHEFFIELD, R. 47 FAY, G. 31 WARREN, A. 37 SIKES, J. 50 MALOAN, D.</pre>	<b>UT</b>  6 4 5 4 3	2 4 1	8 8 5 5 3	1-4	FF  - - - - - - -	•		· · ·	Blkd 	/ /	QH 
<pre>## Player 44 SHEFFIELD, R. 47 FAY, G. 31 WARREN, A. 37 SIKES, J. 50 MALOAN, D.</pre>	<b>UT</b>  6 4 5 4 3	2 4 1	8 8 5 5 3	1-4	FF  - - - - - - - - - -	•		· · ·	Blkd  - - - - - - - - - - - -	/ /	QH 
<pre>## Player 44 SHEFFIELD, R. 47 FAY, G. 31 WARREN, A. 37 SIKES, J. 50 MALOAN, D. 12 CAMPBELL, N. 68 GRINALDS, J. 15 WOODS, W.</pre>	UT 6 4 5 4 3 2 2	2 4 1 1 1	8 8 5 5 3 3 3 3 3 3	1-4	FF  - - - - - - - - - -	•		· · ·	Blkd  - - - - - - - - - - - - - - -	/ /	QH 
<pre>## Player 44 SHEFFIELD, R. 47 FAY, G. 31 WARREN, A. 37 SIKES, J. 50 MALOAN, D. 12 CAMPBELL, N. 68 GRINALDS, J. 15 WOODS, W.</pre>	UT 6 4 5 4 3 2 2	2 4 1 1 1	8 8 5 5 3 3 3 3 3 3	1-4	 - - - - - - -	•	1-9	· · · 1 · ·	Blkd  - - - - - - - - - - - - - - -	/ /	QH
<pre>## Player 44 SHEFFIELD, R. 47 FAY, G. 31 WARREN, A. 37 SIKES, J. 50 MALOAN, D. 12 CAMPBELL, N. 68 GRINALDS, J. 15 WOODS, W. 63 PHILLIPS, J. 65 COOK, R.</pre>	UT 6 4 5 4 3 2 2 2 2 1	2 4 1 1 1	8 8 5 5 3	1-4	 - - - - - - -	•	1-9	· · · 1 · ·	Blkd 	/ /	QH
<pre>## Player 44 SHEFFIELD, R. 47 FAY, G. 31 WARREN, A. 37 SIKES, J. 50 MALOAN, D. 12 CAMPBELL, N. 68 GRINALDS, J. 15 WOODS, W. 63 PHILLIPS, J. 65 COOK, R. 9 RICHARDSON, J.</pre>	UT 6 4 5 4 3 2 2 2 2 1	2 4 1 1 1 1 2	8 8 5 3 3 3 3 3 2 2 2 2	1-4	 - - - - - - -	•	1-9	· · · · · · · · · · · · · · · · · · ·	Blkd  - - - - - - - - - - - - - - -	           	QH
<pre>## Player 44 SHEFFIELD, R. 47 FAY, G. 31 WARREN, A. 37 SIKES, J. 50 MALOAN, D. 12 CAMPBELL, N. 68 GRINALDS, J. 15 WOODS, W. 63 PHILLIPS, J. 65 COOK, R. 9 RICHARDSON, J.</pre>	UT 6 4 5 4 3 2 2 2 2 1 1	2 4 1 1 1 1 2	8 8 5 3 3 3 3 2 2 2 2 1	1-4	 - - - - - - - - - - - - -	•	1-9	· · · · · · · · · · · · · · · · · · ·	Blkd 	           	QH
<pre>## Player 44 SHEFFIELD, R. 47 FAY, G. 31 WARREN, A. 37 SIKES, J. 50 MALOAN, D. 12 CAMPBELL, N. 68 GRINALDS, J. 15 WOODS, W. 63 PHILLIPS, J. 65 COOK, R. 9 RICHARDSON, J. 81 CARROLL, J. 32 COLE, S.</pre>	UT 6 4 5 4 3 2 2 2 2 1 1	2 4 1 1 1 1 2	8 8 5 3 3 3 3 2 2 2 2 1	1-4	 - - - - - - - - - - - - -	•	1-9	· · · · · · · · · · · · · · · · · · ·	Blkd 	           	QH
<pre>## Player 44 SHEFFIELD, R. 47 FAY, G. 31 WARREN, A. 37 SIKES, J. 50 MALOAN, D. 12 CAMPBELL, N. 68 GRINALDS, J. 15 WOODS, W. 63 PHILLIPS, J. 65 COOK, R. 9 RICHARDSON, J. 81 CARROLL, J. 32 COLE, S. 53 TAYLOR, P.</pre>	UT 6 4 5 4 3 2 2 2 1 1 1 1	2 4 1 1 1 1 2	8 8 5 5 3 3 3 3 3 2 2 2 2 1 1 1	1-4	 - - - - - - - - - - - - -	•	1-9	· · · · · · · · · · · · · · · · · · ·	Blkd 	               	QH 
<pre>## Player 44 SHEFFIELD, R. 47 FAY, G. 31 WARREN, A. 37 SIKES, J. 50 MALOAN, D. 12 CAMPBELL, N. 68 GRINALDS, J. 15 WOODS, W. 63 PHILLIPS, J. 65 COOK, R. 9 RICHARDSON, J. 81 CARROLL, J. 32 COLE, S. 53 TAYLOR, P.</pre>	UT 6 4 5 4 3 2 2 2 1 1 1 1	2 4 1 1 1 1 2	8 8 5 5 3 3 3 3 3 2 2 2 2 1 1 1	1-4	 - - - - - - - - - - - - -	•	1-9	· · · · · · · · · · · · · · · · · · ·	Blkd 	               	QH 
<pre>## Player 44 SHEFFIELD, R. 47 FAY, G. 31 WARREN, A. 37 SIKES, J. 50 MALOAN, D. 12 CAMPBELL, N. 68 GRINALDS, J. 15 WOODS, W. 63 PHILLIPS, J. 65 COOK, R. 9 RICHARDSON, J. 81 CARROLL, J. 32 COLE, S. 53 TAYLOR, P.</pre>	UT 6 4 5 4 3 2 2 2 2 1 1	2 4 1 1 1 1 2	8 8 5 5 3 3 3 3 3 2 2 2 2 1 1 1	1-4	 - - - - - - - - - - - - -	•	1-9	· · · · · · · · · · · · · · · · · · ·	B1kd 	                 	QH 

# Quickie Statistics

Christ Presby.			atistics (Final Jackson (Dec. 1		freesboro, TN)
		C	PA USJ		
Score			49 27		
	• • • • • • • • • • • • • • • • •		18 21		
	NET)		81 27-93		
PASSING YDS (N	ET)	. 1	.11 402		
Passes Att-Com	p-Int	. 7-3	-1 43-19-2		
	PLAYS-YARDS		92 70-495		
	-Yards		-0 0-0		
	ards		-0 0-0		
	s-Yards		84 8-69		
Interception Re	eturns-Yards	. 2-	15 1-9		
Punts (Number-A	Avg)	. 2-14	.5 1-33.0		
			-0 1-1		
Possession Time	e	. 23:	34 24:26		
Christ	t Presby. Acad.		U. Sc	hool of Jacks	son
_ 1'		-	- 1 -		
Rushing	No Yds TD Lg		Rushing	No Yds TD	
LATIMER, D.	25 131 3 13		FAY, G.	14 83 2	27 5.9
ATCHISON, B.	9 77 2 23	8.6	PAYNE, F.	5 11 0	7 2.2
WALLACE, C.	4 69 1 57	17.2	DELOACH, R.	8 -1 0	9 -0.1
STONE, B.	3 5 0 5	1.7			
BIONE, D.	5 5 0 5	±• /			
			<b>D</b>		
Passing	AttCmpInt Yds				
ATCHISON, B.	6-3-1 111	1 73	DELOACH, R.	42-18-2	364 2 80
STONE, B.	1-0-0 0	0 0	PAYNE, F.	1-1-0	38 0 38
Receiving	No. Yds T	D Long	Receiving	No. Yds	TD Long
STONE, B.		1 73	PAYNE, F.	10 162	1 80
SIONE, B.	3 111	1 /3			
			ROBERTSON, J.	7 202	1 53
			FAY, G.	1 29	0 29
			SIKES, J.	1 9	0 9
Punting	No. Avg Lo	ng T20	Punting	No. Avq	Long I20
5			5	5	-
WILLIAMS, D.	2 14.5	31 0	DELOACH, R.	1 33.0	33 0
Punt returns	No. Yds T	D Long	Punt returns	No. Yds	TD Long
		2			2
	-			-	
Kick returns		D Long	Kick returns	No. Yds	TD Long
HORN, J.	2 39	0 21	WOODS, W.	4 30	0 20
STONE, B.	1 44	0 44	PAYNE, F.	3 29	0 14
- ,			,		
Team Otr Time	Scoring play		Cor	wersion	Plays-Vards TOP C

Team	Qtr Time	Scoring play	Conversion	Plays-Yards	TOP	CPA - USJ
CPA	2nd 11:24	LATIMER, D. 11 yd run	WILLIAMS, D. kick	17-89	8:11	7 - 0
USJ	2nd 09:29	ROBERTSON, J. 27 yd pass from DELOACH, R.	METCALF, A. kick	6-79	1:55	7 - 7
CPA	2nd 09:10	STONE, B. 73 yd pass from ATCHISON, B.	WILLIAMS, D. kick failed	1-73	0:19	13 - 7
USJ	2nd 07:23	FAY, G. 1 yd run	METCALF, A. kick	4-83	1:47	13 - 14
USJ	2nd 05:34	FAY, G. 1 yd run	METCALF, A. kick	5-48	1:22	13 - 21
CPA	2nd 04:26	LATIMER, D. 11 yd run	STONE, B. pass	3-53	1:08	21 - 21
CPA	2nd 04:06	ATCHISON, B. 8 yd run	WILLIAMS, D. kick	1-8	0:05	28 - 21
CPA	2nd 01:27	WALLACE, C. 57 yd run	WILLIAMS, D. kick	2-55	0:58	35 - 21
CPA	4th 11:10	LATIMER, D. 1 yd run	WILLIAMS, D. kick	14-80	8:18	42 - 21
CPA	4th 08:11	ATCHISON, B. 23 yd run	WILLIAMS, D. kick	4-43	0:56	49 - 21
USJ	4th 00:14	PAYNE, F. 6 yd pass from DELOACH, R.	METCALF, A. kick blockd	6-63	2:19	49 - 27

#### **Play-by-Play Summary (1st Quarter)**

WILLIAMS, D. kickoff 52 yards to the USJ8, PAYNE, F. return 14 yards to the USJ22 (GILL, M.; TIPPS, H.). PAYNE, F. rush for 7 yards to the USJ29 (LATIMER, D.; STONE, B.). U 1-10 U22 U 2-3 U29 DELOACH, R. pass incomplete to PAYNE, F.. U 3-3 U29 DELOACH, R. rush for 5 yards to the USJ34, **1ST DOWN USJ** (LATIMER, D.). U 1-10 U34 PAYNE, F. rush for no gain to the USJ34 (LATIMER, D.; SHIELDS, J.). DELOACH, R. pass complete to PAYNE, F. for loss of 2 yards to the USJ32 U 2-10 U34 (LATIMER, D.). U 3-12 U32 PAYNE, F. pass complete to ROBERTSON, J. for 38 yards to the CPA30, **1ST DOWN USJ** (STONE, B.). U 1-10 C30 DELOACH, R. pass incomplete to PAYNE, F.. U 2-10 C30 DELOACH, R. pass incomplete to PAYNE, F.. U 3-10 C30 DELOACH, R. pass incomplete to ROBERTSON, J.. U 4-10 C30 DELOACH, R. pass complete to ROBERTSON, J. for 13 yards to the CPA17, 1ST DOWN USJ (LATIMER, D.; HORN, J.). U 1-10 C17 DELOACH, R. pass incomplete to ROBERTSON, J.. U 2-10 C17 PAYNE, F. rush for loss of 1 yard to the CPA18 (FARNSWORTH, J.; SHIELDS, J.). U 3-11 C18 DELOACH, R. pass intercepted by WILLIAMS, D. at the CPA10, WILLIAMS, D. return 1 yards to the CPA11 (SIKES, J.). ----- 13 plays, 60 yards, TOP 04:25 -----CHRIST PRESBY. ACAD. drive start at 07:35 (1st). C 1-10 C11 C 1-10 C11 LATIMER, D. rush for 8 yards to the CPA19 (SHEFFIELD, R.). PENALTY USJ offside 5 yards to the CPA24, 1ST DOWN CPA. C 2-2 C19 C 1-10 C24 LATIMER, D. rush for 4 yards to the CPA28 (COOK, R.;FAY, G.). LATIMER, D. rush for 4 yards to the CPA32 (FAY, G.;RICHARDSON, J.). C 2-6 C28 C 3-2 C32 LATIMER, D. rush for 1 yard to the CPA33 (CAMPBELL, N.). LATIMER, D. rush for 5 yards to the CPA38, **1ST DOWN CPA** (SHEFFIELD, C 4-1 C33 R.). C 1-10 C38 ATCHISON, B. rush for 6 yards to the CPA44 (FAY, G.), PENALTY CPA holding 10 yards to the CPA34. C 1-14 C34 1st and 14. C 1-14 C34 LATIMER, D. rush for 13 yards to the CPA47 (SIKES, J.). C 2-1 C47 LATIMER, D. rush for no gain to the CPA47 (FAY, G.). ATCHISON, B. rush for 3 yards to the 50 yardline, 1ST DOWN CPA (FAY, C 3-1 C47 G.). C 1-10 C50 LATIMER, D. rush for 3 yards to the USJ47 (GRINALDS, J.). C 2-7 U47 LATIMER, D. rush for 6 yards to the USJ41 (MALOAN, D.). C 3-1 U41 ATCHISON, B. rush for 3 yards to the USJ38, 1ST DOWN CPA (MALOAN, D.). C 1-10 U38 ATCHISON, B. pass complete to STONE, B. for 5 yards to the USJ33 (SIKES, J.). C 2-5 U33 LATIMER, D. rush for 10 yards to the USJ23, 1ST DOWN CPA (GRINALDS, J.). =======END OF 1st QUARTER========== CHRIST PRESBY. ACAD. 0, U. SCHOOL OF JACKSON 0

# Play-by-Play Summary (2nd quarter)

<pre>C 1-10 U23 Start of 2nd quarter, clock 12:00. C 1-10 U23 ATCHISON, B. rush for 12 yards to the USJ11, 1ST DOWN CPA (SHEFFIELD, R.;SIKES, J.). C 1-10 U11 LATIMER, D. rush for 11 yards to the USJ0, 1ST DOWN CPA, TOUCHDOWN, clock 11:24. WILLIAMS, D. kick attempt good.</pre>					
CHRIST PRESBY. ACAD. 7, U. SCHOOL OF JACKSON 0					
17 plays, 89 yards, TOP 08:11					
<ul> <li>WILLIAMS, D. kickoff 46 yards to the USJ14, WOODS, W. return 7 yards to the USJ21 (GILL, M.).</li> <li>U 1-10 U21 U. SCHOOL OF JACKSON drive start at 11:24 (2nd).</li> <li>U 1-10 U21 PAYNE, F. rush for 4 yards to the USJ25 (ROSS, S.).</li> <li>U 2-6 U25 DELOACH, R. pass incomplete to ROBERTSON, J</li> <li>U 3-6 U25 DELOACH, R. pass complete to ROBERTSON, J. for 43 yards to the CPA32, IST DOWN USJ (HORN, J.).</li> </ul>					
<pre>U 1-10 C32 FAY, G. rush for 5 yards to the CPA27 (SHIELDS, J.). U 2-5 C27 DELOACH, R. pass incomplete to CAMPBELL, N U 3-5 C27 DELOACH, R. pass complete to ROBERTSON, J. for 27 yards to the CPA0, IST DOWN USJ, TOUCHDOWN, clock 09:29. METCALF, A. kick attempt good.</pre>					
CHRIST PRESBY. ACAD. 7, U. SCHOOL OF JACKSON 7					
U 1-G U40 PENALTY USJ offside 5 yards to the USJ35.					
<ul> <li>METCALF, A. kickoff 56 yards to the CPA9, HORN, J. return 18 yards to the CPA27 (COLE, S.).</li> <li>C 1-10 C27 CHRIST PRESBY. ACAD. drive start at 09:29 (2nd).</li> <li>C 1-10 C27 ATCHISON, B. pass complete to STONE, B. for 73 yards to the USJ0, 1ST DOWN CPA, TOUCHDOWN, clock 09:10.</li> <li>WILLIAMS, D. kick attempt failed.</li> </ul>					
CHRIST PRESBY. ACAD. 13, U. SCHOOL OF JACKSON 7					
C 1-G C40 CPA ball on USJ40. 1 plays, 73 yards, TOP 00:19					
WILLIAMS, D. kickoff 31 yards to the USJ9, PAYNE, F. return 8 yards to the USJ17 (WALLACE, C.).					
U 1-10 U17 U. SCHOOL OF JACKSON drive start at 09:10 (2nd). U 1-10 U17 FAY, G. rush for 2 yards to the USJ19 (SHIELDS, J.). U 2-8 U19 DELOACH, R. pass complete to PAYNE, F. for 80 yards to the CPA1, <b>1ST</b> DOWN USJ (LATIMER, D.).					
U 1-G CO1 DELOACH, R. rush for no gain to the CPA1 (CORDER, J.). U 2-G CO1 PENALTY CPA offside 0 yards to the CPA1. U 2-G CO1 FAY, G. rush for 1 yard to the CPA0, TOUCHDOWN, clock 07:23. METCALF, A. kick attempt good.					
CHRIST PRESBY. ACAD. 13, U. SCHOOL OF JACKSON 14					

-----

----- 4 plays, 83 yards, TOP 01:47 ------METCALF, A. kickoff 55 yards to the CPA5, HORN, J. return 21 yards to the CPA26 (WOODS, W.). C 1-10 C26 CHRIST PRESBY. ACAD. drive start at 07:23 (2nd). C 1-10 C26 ATCHISON, B. pass incomplete to STONE, B.. C 2-10 C26 ATCHISON, B. pass intercepted by SIKES, J. at the USJ43, SIKES, J. return 9 yards to the CPA48 (WALLACE, C.). ----- 2 plays, 0 yards, TOP 00:27 ------U 1-10 C48 U. SCHOOL OF JACKSON drive start at 06:56 (2nd). U 1-10 C48 DELOACH, R. pass incomplete to ROBERTSON, J. (LATIMER, D.). U 2-10 C48 PENALTY CPA offside 5 yards to the CPA43. U 2-5 C43 FAY, G. rush for 27 yards to the CPA16, 1ST DOWN USJ (SHIELDS, J.). U 1-10 C16 DELOACH, R. pass incomplete to ROBERTSON, J. (HORN, J.), PENALTY CPA holding 8 yards to the CPA8, NO PLAY. U 1-2 C08 FAY, G. rush for loss of 3 yards to the CPA11 (ATCHISON, J.). U 2-5 C11 Timeout U. School of Jackson, clock 05:43. U 2-5 C11 DELOACH, R. pass complete to PAYNE, F. for 10 yards to the CPA1, 1ST DOWN USJ (STONE, B.). U 1-G C01 FAY, G. rush for 1 yard to the CPA0, TOUCHDOWN, clock 05:34. METCALF, A. kick attempt good. \_\_\_\_\_ CHRIST PRESBY. ACAD. 13, U. SCHOOL OF JACKSON 21 \_\_\_\_\_ U 1-G U40 USJ ball on USJ40. ----- 5 plays, 48 yards, TOP 01:22 -----METCALF, A. kickoff 57 yards to the CPA3, STONE, B. return 44 yards to the CPA47 (CARROLL, J.). C 1-10 C47 CHRIST PRESBY. ACAD. drive start at 05:34 (2nd). C 1-10 C47 LATIMER, D. rush for 9 yards to the USJ44 (SHEFFIELD, R.). Timeout Christ Presby. Acad., clock 04:50. C 2-1 U44 C 2-1 U44 ATCHISON, B. pass complete to STONE, B. for 33 yards to the USJ11, 1ST DOWN CPA. LATIMER, D. rush for 11 yards to the USJ0, **1ST DOWN CPA**, TOUCHDOWN, C 1-10 U11 clock 04:26. ATCHISON, B. pass attempt to STONE, B. good. CHRIST PRESBY. ACAD. 21, U. SCHOOL OF JACKSON 21 ----- 3 plays, 53 yards, TOP 01:08 ------WILLIAMS, D. kickoff 54 yards to the USJ6, WOODS, W. return 20 yards to the USJ26 (HORN, J.). U 1-10 U26 U. SCHOOL OF JACKSON drive start at 04:26 (2nd). U 1-10 U26 DELOACH, R. sacked for loss of 8 yards to the USJ18 (SHIELDS, J.), fumble by DELOACH, R. recovered by CPA ROSS, S. at USJ18 (TAYLOR, P.). ------ 1 plays, minus 8 yards, TOP 00:15 ------CHRIST PRESBY. ACAD. drive start at 04:11 (2nd). C 1-10 U18 C 1-10 U18 CPA ball on USJ8. C 1-G U08 ATCHISON, B. rush for 8 yards to the USJ0, TOUCHDOWN, clock 04:06. WILLIAMS, D. kick attempt good. \_\_\_\_\_ CHRIST PRESBY. ACAD. 28, U. SCHOOL OF JACKSON 21 ------

C 1-G C40 PENALTY USJ offside 5 yards to the CPA45. ----- 1 plays, 8 yards, TOP 00:05 ------WILLIAMS, D. kickoff 40 yards to the USJ15, WOODS, W. return 9 yards to the USJ24 (ATCHISON, B.). U 1-10 U24 U. SCHOOL OF JACKSON drive start at 04:06 (2nd). U 1-10 U24 FAY, G. rush for 4 yards to the USJ28 (ATCHISON, J.), PENALTY USJ clipping 14 yards to the USJ14. U 1-20 U14 1st and 20. U 1-20 U14 DELOACH, R. rush for 9 yards to the USJ23 (GILL, M.). U 2-11 U23 FAY, G. rush for loss of 1 yard to the USJ22 (SHIELDS, J.). U 3-12 U22 DELOACH, R. pass incomplete to PAYNE, F.. U 4-12 U22 DELOACH, R. punt 33 yards to the CPA45, out-of-bounds. ------ 4 plays, minus 2 yards, TOP 01:41 ------CHRIST PRESBY. ACAD. drive start at 02:25 (2nd). C 1-10 C45 C 1-10 C45 ATCHISON, B. sacked for loss of 2 yards to the CPA43 (DELOACH, S.). C 2-12 C43 WALLACE, C. rush for 57 yards to the USJ0, 1ST DOWN CPA, TOUCHDOWN, clock 01:27. WILLIAMS, D. kick attempt good. \_\_\_\_\_\_ CHRIST PRESBY. ACAD. 35, U. SCHOOL OF JACKSON 21 \_\_\_\_\_ ----- 2 plays, 55 yards, TOP 00:58 ------WILLIAMS, D. kickoff 35 yards to the USJ25, WOODS, W. return -6 yards to the USJ19, RICHARDSON, J. for loss of 3 yards to the USJ16 (ATCHISON, B.; PATE, в.). U 1-10 U16 U. SCHOOL OF JACKSON drive start at 01:18 (2nd), USJ ball on USJ16. U 1-10 U16 PENALTY CPA personal foul 15 yards to the USJ31, 1ST DOWN USJ. U 1-10 U31 DELOACH, R. pass complete to PAYNE, F. for 8 yards to the USJ39 (WILLIAMS, D.;LATIMER, D.). DELOACH, R. pass complete to PAYNE, F. for 10 yards to the USJ49, **1ST** U 2-2 U39 DOWN USJ (HORN, J.). U 1-10 U49 DELOACH, R. pass complete to ROBERTSON, J. for 11 yards to the CPA40, 1ST DOWN USJ (WILLIAMS, D.). U 1-10 C40 DELOACH, R. pass incomplete to SIKES, J., PENALTY CPA personal foul 15 yards to the CPA25, **1ST DOWN USJ**, NO PLAY. U 1-10 C25 Timeout Christ Presby. Acad., clock 00:23. U 1-10 C25 DELOACH, R. pass complete to PAYNE, F. for 17 yards to the CPA8, 1ST DOWN USJ. U 1-G C08 DELOACH, R. pass incomplete to ROBERTSON, J.. U 2-G CO8 DELOACH, R. rush for 1 yard to the CPA7 (FARNSWORTH, J.;GILL, M.). U 3-G C07 Timeout U. School of Jackson, clock 00:07. U 3-G CO7 DELOACH, R. pass incomplete to PAYNE, F.. U 4-G C07 Timeout Christ Presby. Acad., clock 00:02. U 4-G C07 DELOACH, R. pass intercepted by ATCHISON, J. at the CPA0, ATCHISON, J. return 14 yards to the CPA14, ATCHISON, J. for no gain to the CPA14. ----- 8 plays, 77 yards, TOP 01:18 ------C 1-10 C14 CHRIST PRESBY. ACAD. drive start at 00:00 (2nd). C 1-10 C14 End of 1st half, clock 00:00. ========END OF 2nd QUARTER=========== CHRIST PRESBY. ACAD. 35, U. SCHOOL OF JACKSON 21 

# Play-by-Play Summary (3rd quarter)

C 1-10 C14 Start of 3rd quarter, clock 12:00.
WILLIAMS, D. kickoff 34 yards to the CPA48, on-side kick, recovered by CPA on CPA48.
C 1-10 C48 CHRIST PRESBY. ACAD. drive start at 12:00 (3rd).
C 1-10 C48 LATIMER, D. rush for 5 yards to the USJ47 (MALOAN, D.).
C 2-5 U47 LATIMER, D. rush for loss of 4 yards to the CPA49 (FAY, G.;RICHARDSON, J.), <i>PENALTY CPA holding declined</i> .
C 3-9 C49 LATIMER, D. rush for loss of 6 yards to the CPA43 (PHILLIPS, J.).
C 4-15 C43 WILLIAMS, D. punt -2 yards to the CPA41, out-of-bounds.
U 1-10 C41 U. SCHOOL OF JACKSON drive start at 10:06 (3rd).
U 1-10 C41 FAY, G. rush for 9 yards to the CPA32 (LATIMER, D.;ROSS, S.), <i>PENALTY USJ holding 11 yards to the USJ48</i> , NO PLAY.
U 1-21 U48 DELOACH, R. pass complete to FAY, G. for 29 yards to the CPA23, <b>1ST</b> DOWN USJ (FARNSWORTH, J.).
U 1-10 C23 DELOACH, R. pass incomplete, <i>PENALTY USJ ineligible downfield on pass declined</i> .
U 2-10 C23 FAY, G. rush for 19 yards to the CPA4, <b>1ST DOWN USJ</b> (HORN, J.).
U 1-G CO4 DELOACH, R. sacked for loss of 6 yards to the CPA10 (FARNSWORTH, J.).
U 2-G C10 <i>PENALTY USJ IL 5 yards to the CPA15</i> . U 2-G C15 DELOACH, R. pass incomplete to FAY, G
U 3-G C15 DELOACH, R. pass incomplete to FAY, G
U 4-G C15 METCALF, A. field goal attempt from 32 MISSED - wide right, spot at
CPA20, clock 07:28.
7 plays, 26 yards, TOP 02:38
C 1-10 C20 ATCHISON, B. rush for 21 yards to the CPA41, <b>1ST DOWN CPA</b> (SHEFFIELD, R.).
C 1-10 C41 LATIMER, D. rush for 6 yards to the CPA47 (COOK, R.).
C 2-4 C47 LATIMER, D. rush for 3 yards to the 50 yardline (SIKES, J.).
C 3-1 C50 LATIMER, D. rush for 5 yards to the USJ45, <b>1ST DOWN CPA</b> (CAMPBELL,
N.). C 1-10 U45 LATIMER, D. rush for 8 yards to the USJ37 (SHEFFIELD, R.).
C 2-2 U37 LATIMER, D. rush for 4 yards to the USJ33, <b>1ST DOWN CPA</b> (FAY,
G.; PAYNE, F.).
C 1-10 U33 STONE, B. rush for 5 yards to the USJ28 (WOODS, W.;GRINALDS, J.).
C 2-5 U28 Timeout Christ Presby. Acad., clock 03:24.
C 2-5 U28 WALLACE, C. rush for 3 yards to the USJ25 (WARREN, A.).
C 3-2 U25 WALLACE, C. rush for 8 yards to the USJ17, <b>1ST DOWN CPA</b> (YOUNG, R.;SHEFFIELD, R.).
C 1-10 U17 LATIMER, D. rush for 9 yards to the USJ8 (WARREN, A.).
C 2-1 U08 HIGH, A. rush for 3 yards to the USJ5, <b>1ST DOWN CPA</b> (WARREN, A.).
C 1-G U05 WALLACE, C. rush for 1 yard to the USJ4 (CAMPBELL, N.).
========END OF 3rd QUARTER===================================
CHRIST PRESBY. ACAD. 35, U. SCHOOL OF JACKSON 21

#### Play-by-Play Summary (4th quarter)

C 2-G U04 Start of 4th quarter, clock 12:00. C 2-G U04 ATCHISON, B. rush for 3 yards to the USJ1 (FAY, G.). C 3-G U01 LATIMER, D. rush for 1 yard to the USJ0, TOUCHDOWN, clock 11:10. WILLIAMS, D. kick attempt good. \_\_\_\_\_ CHRIST PRESBY. ACAD. 42, U. SCHOOL OF JACKSON 21 \_\_\_\_\_ ----- 14 plays, 80 yards, TOP 08:18 ------WILLIAMS, D. kickoff 42 yards to the USJ18, PAYNE, F. return 7 yards to the USJ25 (WALLACE, C.). U. SCHOOL OF JACKSON drive start at 11:10 (4th). U 1-10 U25 U 1-10 U25 DELOACH, R. pass complete to PAYNE, F. for 15 yards to the USJ40, 1ST DOWN USJ (GREENWOOD, S.). U 1-10 U40 FAY, G. rush for 7 yards to the USJ47 (WALLACE, C.). U 2-3 U47 DELOACH, R. pass incomplete to SIKES, J. (WILLIAMS, D.). U 3-3 U47 DELOACH, R. sacked for loss of 4 yards to the USJ43 (ROSS, S.). U 4-7 U43 Timeout U. School of Jackson, clock 09:13. U 4-7 U43 DELOACH, R. pass incomplete to PAYNE, F.. ----- 5 plays, 18 yards, TOP 02:03 ------C 1-10 U43 CHRIST PRESBY. ACAD. drive start at 09:07 (4th). C 1-10 U43 LATIMER, D. rush for 12 yards to the USJ31, 1ST DOWN CPA (WARREN, A.). C 1-10 U31 LATIMER, D. rush for 3 yards to the USJ28 (WARREN, A.), PENALTY USJ face mask 5 yards to the USJ23. C 1-2 U23 1st and 2. C 1-2 U23 ATCHISON, B. pass incomplete to STONE, B. (COOK, R.). C 2-2 U23 ATCHISON, B. rush for 23 yards to the USJ0, 1ST DOWN CPA, TOUCHDOWN, clock 08:11. WILLIAMS, D. kick attempt good. \_\_\_\_\_ CHRIST PRESBY. ACAD. 49, U. SCHOOL OF JACKSON 21 \_\_\_\_\_ ----- 4 plays, 43 yards, TOP 00:56 ------WILLIAMS, D. kickoff 46 yards to the USJ14, SIKES, J. return 13 yards to the USJ27 (HIGH, A.). U 1-10 U27 U. SCHOOL OF JACKSON drive start at 08:11 (4th). U 1-10 U27 PAYNE, F. rush for 1 yard to the USJ28 (FARNSWORTH, J.; CORDER, J.). U 2-9 U28 DELOACH, R. pass incomplete to SIKES, J.. U 3-9 U28 DELOACH, R. pass complete to PAYNE, F. for 11 yards to the USJ39, 1ST DOWN USJ (GILL, M.). U 1-10 U39 DELOACH, R. pass incomplete to PAYNE, F.. U 2-10 U39 PENALTY USJ false start 5 yards to the USJ34. U 2-15 U34 FAY, G. rush for 7 yards to the USJ41 (FARNSWORTH, J.). U 3-8 U41 DELOACH, R. pass complete to PAYNE, F. for 7 yards to the USJ48 (WALLACE, C.). DELOACH, R. rush for 2 yards to the 50 yardline, **1ST DOWN USJ** U 4-1 U48 (FARNSWORTH, J.). U 1-10 U50 DELOACH, R. pass complete to ROBERTSON, J. for 17 yards to the CPA33, 1ST DOWN USJ (STONE, B.). U 1-10 C33 FAY, G. rush for 4 yards to the CPA29 (CORDER, J.). U 2-6 C29 DELOACH, R. pass incomplete to ROBERTSON, J.. U 3-6 C29 DELOACH, R. pass incomplete to ROBERTSON, J.. U 4-6 C29 DELOACH, R. pass complete to ROBERTSON, J. for 29 yards to the CPA0, clock 03:43, PENALTY USJ IL 5 yards to the CPA34, NO PLAY.

U 4-11 C34 Timeout U. School of Jackson, clock 03:43. DELOACH, R. pass incomplete to ROBERTSON, J., PENALTY USJ IL U 4-11 C34 declined. ----- 12 plays, 39 yards, TOP 04:34 -----C 1-10 C34 CHRIST PRESBY. ACAD. drive start at 03:37 (4th). C 1-10 C34 HOOPER, W. rush for loss of 4 yards to the CPA30 (PHILLIPS, J.). C 2-14 C30 STONE, B. pass incomplete. C 3-14 C30 STONE, B. rush for 2 yards to the CPA32 (SHEFFIELD, R.). C 4-12 C32 Timeout U. School of Jackson, clock 02:41. C 4-12 C32 WILLIAMS, D. punt 31 yards to the USJ37, fair catch by PAYNE, F.. ----- 3 plays, minus 2 yards, TOP 01:04 -----U 1-10 U37 U. SCHOOL OF JACKSON drive start at 02:33 (4th). U 1-10 U37 PENALTY USJ personal foul 15 yards to the USJ22. U 1-25 U22 1st and 10. U 1-10 U22 DELOACH, R. pass incomplete to ROBERTSON, J. (WILLIAMS, D.). U 2-10 U22 FAY, G. rush for 4 yards to the USJ26 (ATCHISON, J.). U 3-6 U26 DELOACH, R. pass complete to SIKES, J. for 9 yards to the USJ35, 1ST DOWN USJ. U 1-10 U35 FAY, G. rush for 6 yards to the USJ41 (WALLACE, C.). U 2-4 U41 DELOACH, R. pass complete to ROBERTSON, J. for 53 yards to the CPA6, 1ST DOWN USJ (LATIMER, D.). U 1-G C06 Timeout U. School of Jackson, clock 00:18. U 1-G C06 DELOACH, R. pass complete to PAYNE, F. for 6 yards to the CPA0, TOUCHDOWN, clock 00:14. METCALF, A. kick attempt failed (blocked). CHRIST PRESBY. ACAD. 49, U. SCHOOL OF JACKSON 27 \_\_\_\_\_ ----- 6 plays, 63 yards, TOP 02:19 ------METCALF, A. kickoff 7 yards to the USJ47, on-side kick, recovered by CPA on USJ47, WALLACE, C. for 1 yard to the USJ46 (WOODS, W.). C 1-10 U46 CHRIST PRESBY. ACAD. drive start at 00:14 (4th), CPA ball on USJ46. C 1-10 U46 STONE, B. rush for loss of 2 yards to the USJ48. C 2-12 U48  $\,$  End of 2nd half, clock 00:00. ------ 1 plays, minus 2 yards, TOP 00:14 ------CHRIST PRESBY. ACAD. 49, U. SCHOOL OF JACKSON 27

\_\_\_\_\_\_

November 5 - December 3, 1999





Notes:

November 6 - December 4, 1998





Notes:

#### **Box Score**

Box Score (Final) Trousdale County vs USJ (Dec 04, 1998 at Nashville, Tenn.)								
Score by Quarte	ers 1	2 3 4	Score					
Trousdale Count USJ	-			Record: (14-1) Record: (14-1)				
Scoring Summary	<b>7:</b>							

1st 07:46 TC - Travis Marshall 2 yd run (Frazier Osborne kick), 7 plays, 51 yards, TOP 3:16, TC 7 - USJ 0
03:54 USJ - A.J. Reed 1 yd run (Brett Teubner kick failed), 10 plays, 80 yards, TOP 3:52, TC 7 - USJ 6
01:44 TC - Travis Marshall 1 yd run (Frazier Osborne kick), 5 plays, 66 yards, TOP 2:10, TC 14 - USJ 12
04:10 TC - Thomas Payne 6 yd run (Frazier Osborne kick), 7 plays, 64 yards, TOP 2:10, TC 14 - USJ 12
04:10 TC - Thomas Payne 6 yd run (Frazier Osborne kick), 7 plays, 64 yards, TOP 2:46, TC 21 - USJ 12
3rd 08:49 TC - Thomas Payne 2 yd run (Frazier Osborne kick), 7 plays, 57 yards, TOP 3:11, TC 28 - USJ 12
05:27 TC - Shawn Vaughn 7 yd run (Frazier Osborne kick), 2 plays, 48 yards, TOP 1:33, TC 35 - USJ 12
01:07 TC - Shawn Vaughn 12 yd run (Frazier Osborne kick), 2 plays, 16 yards, TOP 0:45, TC 49 - USJ 12
4th 10:38 USJ - Lee Hays 9 yd pass from A.J. Reed (A.J. Reed pass failed), 5 plays, 62 yards, TOP 2:39, TC 56 - USJ 18
07:59 TC - Shawn Vaughn 10 yd run (Frazier Osborne kick), 2 plays, 81 yards, TOP 0:50, TC 63 - USJ 18

	TC	USJ
FIRST DOWNS	21	13
RUSHES-YARDS (NET)	49-546	47-136
PASSING YDS (NET)	0	107
Passes Att-Comp-Int	1-0-1	14-6-1
TOTAL OFFENSE PLAYS-YARDS	50-546	61-243
Fumble Returns-Yards	0-0	0-0
Punt Returns-Yards	5-9	0-0
Kickoff Returns-Yards	3-32	5-83
Interception Returns-Yards	1-3	1-20
Punts (Number-Avg)	1-10.0	7-28.9
Fumbles-Lost	2-1	4-2
Penalties-Yards	4-55	4-34
Possession Time	21:14	26:46
Sacks By: Number-Yards	1-7	0-0

**RUSHING:** Trousdale County-Thomas Payne 18-287; Eli Sanders 16-132; Travis Marshall 8-66; Shawn Vaughn 7-61. USJ-A.J. Reed 18-61; Tripp Tucker 19-56; Ryan November 5-14; D. Blankenship 3-7; Franklin Payne 1-1; Lee Hays 1-minus 3.

**PASSING:** Trousdale County-Thomas Payne 0-1-1-0. USJ-A.J. Reed 6-14-1-107.

**RECEIVING:** Trousdale County-. USJ-Brennan Berg 3-47; Lee Hays 2-27; Franklin Payne 1-33.

**INTERCEPTIONS:** Trousdale County-Craig Moreland 1-3. USJ-Brennan Berg 1-20.

Stadium: Vanderbilt Stadium Attendance: 4000 Kickoff time: 3:30 pm End of Game: 5:50 pm Total elapsed time: 2:20 Officials: Referee: W.O. Smith; Umpire: Steve Garton; Linesman: Vick Francescon; Line judge: Tim Beard; Back judge: W.T. Smith; Scorer: Brent Ross; Temperature: 72 Wind: S 10-15 Weather: Sunny

Offensive MVP: Thomas Payne, Trousdale County Defensive MVP: John Carey, Trousdale County Trousdale County vs USJ (Dec 04, 1998 at Nashville, Tenn.)

SACKS (UA-A): Trousdale County-Daniel Towns 1-0. USJ-None.

**TACKLES (UA-A):** Trousdale County-John Carey 7-2; Michael Scruggs 5-3; Travis Marshall 5-1; C. Timberlake 4-1; Daniel Towns 3-1; Thomas Payne 3-1; D. Harper 2-2; Eli Sanders 2-1; Browdy Fain 1-2; Adam Bratton 2-0; Craig Moreland 2-0; James Keller 1-1; Robert Duncan 1-1; Shawn Vaughn 1-0; Deion Burnley 1-0; Clint Anderson 1-0; Adam Keeton 1-0; R. Woodmore 0-1; Nick Moore 0-1. USJ-Rob Byrd 6-3; Andrew White 4-5; Brennan Berg 6-2; Sam Baddour 3-4; Lee Hays 3-3; Russell Cook 2-2; Jeff Gayton 1-3; A.J. Reed 2-1; Jason Fite 2-1; Franklin Payne 1-2; Harley Jones 1-0; David Duncan 1-0; D. Blankenship 0-1; Zac Fite 0-1.

Player participation:

Trousdale County: 8-Thomas Payne, 11-Eli Sanders, 12-Robert Duncan, 20-Travis Marshall, 21-Nick Moore, 24-D. Harper, 33-R. Woodmore, 34-Craig Moreland, 37-Browdy Fain, 40-Shawn Vaughn, 42-Frazier Osborne, 50-Daniel Towns, 57-Clint Anderson, 62-Adam Keeton, 71-James Keller, 73-Michael Scruggs, 74-Blake Holder, 77-Deion Burnley, 78-Adam Bratton, 80-C. Timberlake,

84-John Carey.

USJ: 2-Franklin Payne, 10-A.J. Reed, 14-Brett Teubner, 21-Brennan Berg, 22-David Duncan, 23-Tripp Tucker, 25-Lee Hays, 32-D. Blankenship, 33-Jason Fite, 34-Ryan November, 50-Sam Baddour, 52-Harley Jones, 63-Andrew White, 65-Russell Cook,

72-Rob Byrd, 78-Jeff Gayton, 80-Zac Fite.

# Play-by-Play Summary (1st Quarter)

T 1-10 T40 T 1-10 T40	Clo	wins toss and defers. USJ to receive and defend north goal. ck 12:00. ball on TC40.
U 1-10 U 2-4 U 2-9 U 3-9 U 4-7	to U18 U24 U19 U19 U21	zier Osborne kickoff 58 yards to the USJ2, Franklin Payne return 16 yards the USJ18 (Browdy Fain). A.J. Reed rush for 6 yards to the USJ24, out-of-bounds. <i>PENALTY USJ false start 5 yards to the USJ19</i> . A.J. Reed pass incomplete to Brennan Berg. Tripp Tucker rush right for 2 yards to the USJ21 (Adam Keeton). A.J. Reed punt 34 yards to the TC45, D. Harper return 4 yards to the TC49 (Lee Hays; Sam Baddour). plays, 3 yards, TOP 00:58
T 1-10 T49 T 1-10 T49 T 1-10 U30 T 2-6 U26 T 3-3 U23 T 4-3 U23	Tho <b>TC</b> Eli Eli Tra Eli	USDALE COUNTY drive start at 11:02 (1st). mas Payne rush over right tackle for 21 yards to the USJ30, <b>1ST DOWN</b> (Andrew White). Sanders rush over left tackle for 4 yards to the USJ26 (Andrew White). Sanders rush over right tackle for 3 yards to the USJ23 (Jeff Gayton). vis Marshall rush for no gain to the USJ23 (Zac Fite;Jason Fite). Sanders rush up middle for 12 yards to the USJ11, <b>1ST DOWN TC</b> ssell Cook).
T 1-10 U11 T 2-1 U02	Tra <b>TC</b> ,	wn Vaughn rush left for 9 yards to the USJ2 (Sam Baddour). vis Marshall rush over left tackle for 2 yards to the USJ0, <b>1ST DOWN</b> TOUCHDOWN, clock 07:46. zier Osborne kick attempt good.
	ria	Ziel obbolite kiek detempt good.
		TROUSDALE COUNTY 7, USJ 0
	7	plays, 51 yards, TOP 03:16
		zier Osborne kickoff 60 yards to the USJ0, touchback.
U 1-10		USJ drive start at 07:46 (1st).
U 1-10 U 1-10		A.J. Reed rush right for 14 yards to the USJ34, <b>1ST DOWN USJ</b> (D. Harper). Lee Hays rush left for loss of 3 yards to the USJ31 (D. Harper;John Carey), <i>PENALTY TC face mask 15 yards to the USJ46</i> , <b>1ST DOWN USJ</b> .
U 1-10		1st and 10.
U 1-10		A.J. Reed pass complete to Brennan Berg for 21 yards to the TC33, <b>1ST</b> DOWN USJ (Travis Marshall).
U 1-10 U 2-6	133 T29	Tripp Tucker rush left for 4 yards to the TC29 (John Carey).
0 2-0	127	A.J. Reed pass complete to Lee Hays for 18 yards to the TC11, <b>1ST DOWN USJ</b> (Thomas Payne).
U 1-10	T11	Tripp Tucker rush over right tackle for 6 yards to the TC5 (D. Harper).
U 2-4	Т05	Tripp Tucker rush over left tackle for 3 yards to the TC2 (C. Timberlake).
U 3-1	T02	Timeout USJ, clock 04:49.
U 3-1	T02	A.J. Reed rush left for 1 yard to the TC1, <b>1ST DOWN USJ</b> (Robert Duncan).
U 1-G U 2-G	T01 T01	A.J. Reed rush quarterback sneek for no gain to the TC1 (John Carey). A.J. Reed rush quarterback sneek for 1 yard to the TC0, TOUCHDOWN, clock 03:54.
		Brett Teubner kick attempt failed.
		TROUSDALE COUNTY 7, USJ 6
	10	plays, 80 yards, TOP 03:52

T T	1-10 1-10 2-7 3-2	T34 T37	<ul> <li>Brett Teubner kickoff 37 yards to the TC23, Eli Sanders return to the TC33, fumble by Eli Sanders recovered by TC Brandon Eden at TC34.</li> <li>TROUSDALE COUNTY drive start at 03:54 (1st), TC ball on TC34.</li> <li>Eli Sanders rush up middle for 3 yards to the TC37 (Rob Byrd).</li> <li>Travis Marshall rush right for 5 yards to the TC42 (Sam Baddour).</li> <li>Thomas Payne rush left for 4 yards to the TC46 (Lee Hays), PENALTY TC holding 10 yards to the TC36.</li> </ul>
Т	3-8	т3б	3rd and 8.
Т	3-8	Т36	Thomas Payne rush draw play for 63 yards to the USJ1, <b>1ST DOWN TC</b> (Jason Fite).
Т	1-G	U01	Travis Marshall rush over left tackle for 1 yard to the USJ0, TOUCHDOWN, clock 01:44.
			Frazier Osborne kick attempt good.
			TROUSDALE COUNTY 14, USJ 6
			- 5 plays, 67 yards, TOP 02:10
			Frazier Osborne kickoff 60 yards to the USJ0, touchback.
	U	1-10 U	20 USJ drive start at 01:44 (1st).
	U	1-10 U	20 A.J. Reed rush right for 5 yards to the USJ25 (Browdy Fain;Travis Marshall).
	U	2-5 U	A.J. Reed sacked for loss of 7 yards to the USJ18 (Daniel Towns).
	U	3-12 U	18 A.J. Reed pass complete to Brennan Berg for 15 yards to the USJ33,
			1ST DOWN USJ (Craig Moreland).
			====END OF 1st QUARTER==== TROUSDALE COUNTY 14, USJ 6 ====================================

#### Play-by-Play Summary (2nd quarter)

Play-by-Play Summary (2nd quarter)	
U 1-10 U33 Start of 2nd quarter, clock 12:00.	
U 1-10 U33 A.J. Reed pass incomplete to Brennan Berg (Craig Moreland).	
U 2-10 U33 Tripp Tucker rush up middle for 2 yards to the USJ35 (Daniel Towns).	
U 3-8 U35 A.J. Reed rush right for 3 yards to the USJ38, out-of-bounds (Travis	
Marshall).	
U 4-5 U38 Timeout Trousdale County, clock 11:04.	
U 4-5 U38 A.J. Reed punt 32 yards to the TC30, D. Harper return 1 yards to the	
TC31 (Harley Jones).	
6 plays, 18 yards, TOP 02:50	
T 1-10 T31 TROUSDALE COUNTY drive start at 10:54 (2nd).	
T 1-10 T31 Shawn Vaughn rush left for loss of 1 yard to the TC30 (Andrew White; Jeff	
Gayton).	
T 2-11 T30 Thomas Payne rush over left tackle for 17 yards to the TC47, <b>1ST DOWN</b>	
TC (Lee Hays; A.J. Reed).	
T 1-10 T47 Eli Sanders rush up middle for 2 yards to the TC49 (Rob Byrd).	
T 2-8 T49 Thomas Payne pass intercepted by Brennan Berg at USJ44, Brennan Berg return	
20 yards to the TC36, out-of-bounds (Travis Marshall).	
4 plays, 18 yards, TOP 01:48	
U 1-10 T36 USJ drive start at $09:06$ (2nd).	
U 1-10 T36 Tripp Tucker rush up middle for 3 yards to the TC33 (Daniel Towns).	
U 2-7 T33 D. Blankenship rush up middle for 3 yards to the TC30 (Michael Scruggs)	•
U 3-4 T30 Tripp Tucker rush to the TC37, fumble by Tripp Tucker recovered by USJ	
Tripp Tucker at TC34.	
U 4-8 T34 A.J. Reed pass complete to Franklin Payne for 33 yards to the TC1,	
<b>1ST DOWN USJ</b> (Eli Sanders).	
U 1-G T01 A.J. Reed rush quarterback sneek for 1 yard to the TCO, TOUCHDOWN, cloc	k
06:56.	
A.J. Reed pass attempt failed.	
TROUSDALE COUNTY 14, USJ 12	
U 1-G U40 PENALTY USJ offside 5 yards to the USJ35.	
U 1-G U40 PENALTY USJ offside 5 yards to the USJ35. 5 plays, 36 yards, TOP 02:10	
Brett Teubner kickoff 39 yards to the TC26, Travis Marshall return 10	
yards to the TC36 (David Duncan).	
T 1-10 T36 TROUSDALE COUNTY drive start at 06:56 (2nd).	
T 1-10 T36 Eli Sanders rush over right tackle for 10 yards to the TC46, <b>1ST DOWN</b>	
<b>TC</b> (Brennan Berg).	
T 1-10 T46 Thomas Payne rush for 11 yards to the USJ43, <b>1ST DOWN TC</b> (Rob Byrd).	
T 1-10 U43 Eli Sanders rush up middle for 8 yards to the USJ35 (Andrew White).	
T 2-2 U35 Timeout USJ, clock 05:37.	
T 2-2 U35 Thomas Payne rush right for 4 yards to the USJ31, <b>1ST DOWN TC</b>	
(Brennan Berg;Sam Baddour).	
T 1-10 U31 Eli Sanders rush over left tackle for 24 yards to the USJ7, <b>1ST DOWN</b>	
TC (Andrew White;Franklin Payne).	
T 1-G U07 Eli Sanders rush up middle for 1 yard to the USJ6 (Sam Baddour; Rob Byrd).	
T 2-G U06 Thomas Payne rush right for 6 yards to the USJ0, TOUCHDOWN, clock 04:10.	
Frazier Osborne kick attempt good.	
TROUSDALE COUNTY 21, USJ 12	
TROUSDALE COUNTY 21, USJ 12	
TROUSDALE COUNTY 21, USJ 12	

Frazier Osborne kickoff 54 yards to the USJ6, Franklin Payne return 20 yards to the USJ26 (Eli Sanders;Browdy Fain).

U 1-10 U26 USJ drive start at 04:10 (2nd). U 1-10 U26 Tripp Tucker rush right for 2 yards to the USJ28 (Thomas Payne). U 2-8 U28 A.J. Reed rush right for 1 yard to the USJ29, out-of-bounds (Travis Marshall). U 3-7 U29 A.J. Reed rush left for 3 yards to the USJ32 (Thomas Payne). U 4-4 U32 A.J. Reed punt 32 yards to the TC36, D. Harper return 3 yards to the TC39 (Lee Hays). ------ 3 plays, 6 yards, TOP 01:41 -----т 1-10 т39 TROUSDALE COUNTY drive start at 02:29 (2nd). T 1-10 T39 Thomas Payne rush over left end for 6 yards to the TC45 (Lee Hays). T 2-4 T45 Thomas Payne rush up middle for no gain to the TC45 (Rob Byrd). T 3-4 T45 Thomas Payne rush left for loss of 3 yards to the TC42 (Russell Cook;Andrew White), PENALTY TC illegal motion declined. T 4-7 T42 Thomas Payne punt 10 yards to the USJ48, downed. ------ 3 plays, 3 yards, TOP 01:50 ------U 1-10 U48 USJ drive start at 00:39 (2nd). U 1-10 U48 USJ ball on USJ49. U 1-10 U49 Tripp Tucker rush up middle for 5 yards to the TC46 (John Carey). U 2-5 T46 A.J. Reed pass intercepted by Craig Moreland at TC22, Craig Moreland return 3 yards to the TC25 (Brennan Berg). ----- 2 plays, 5 yards, TOP 00:30 ----т 1-10 т25 TROUSDALE COUNTY drive start at 00:09 (2nd). T 1-10 T25 Thomas Payne rush for loss of 1 yard to the TC24. T 2-11 T24 End of 1st half, clock 00:00. Trousdale to receive. USJ to kick and defend south goal. ====END OF 2nd QUARTER=====

====END OF 2nd QUARTER===== TROUSDALE COUNTY 21, USJ 12

#### Play-by-Play Summary (3rd quarter) T 2-11 T24 Start of 3rd quarter, clock 12:00, USJ ball on USJ40.

T 2-11 T24 Start of 3rd quarter, clock 12:00, USJ ball on USJ40.
<ul> <li>Brett Teubner kickoff 28 yards to the TC32, D. Harper return 11 yards to the TC43 (Brennan Berg).</li> <li>T 1-10 T43 TROUSDALE COUNTY drive start at 12:00 (3rd).</li> <li>T 1-10 T43 Eli Sanders rush over left guard for 2 yards to the TC45 (Brennan Berg).</li> <li>T 2-8 T45 Thomas Payne rush over left end for 24 yards to the USJ31, 1ST DOWN TC, out-of-bounds (Brennan Berg).</li> <li>T 1-10 U31 Thomas Payne rush over left end for 19 yards to the USJ12, 1ST DOWN TC (Jeff Gayton;Franklin Payne).</li> <li>T 1-10 U12 Eli Sanders rush over right tackle for 1 yard to the USJ11 (Sam Baddour;Rob Byrd).</li> <li>T 2-9 U11 Shawn Vaughn rush left for 8 yards to the USJ3 (Sam Baddour).</li> </ul>
T 3-1 U03 Thomas Payne rush over left end for 1 yard to the USJ2, <b>1ST DOWN TC</b> (Andrew White). T 1-G U02 Thomas Payne rush for 2 yards to the USJ0, TOUCHDOWN, clock 08:49. Frazier Osborne kick attempt good.
TROUSDALE COUNTY 28, USJ 12
7 plays, 57 yards, TOP 03:11
Frazier Osborne kickoff 37 yards to the USJ23, out-of-bounds, USJ ball on
USJ35. U 1-10 U35 USJ drive start at 08:49 (3rd).
U 1-10 U35 Tripp Tucker rush right for 1 yard to the USJ36 (Travis Marshall),
PENALTY USJ holding 10 yards to the USJ26.
U 1-19 U26 lst and 19. U 1-19 U26 A.J. Reed rush up middle for 16 yards to the USJ42 (John Carey).
U 2-3 U42 Tripp Tucker rush over right tackle for loss of 1 yard to the USJ41 (C. Timberlake).
U 3-4 U41 A.J. Reed pass incomplete to Lee Hays.
U 4-4 U41 A.J. Reed punt 15 yards to the TC44, out-of-bounds, PENALTY USJ
illegal procedure declined.
4 plays, 6 yards, TOP 01:49
T 1-10 T44 TROUSDALE COUNTY drive start at 07:00 (3rd).
T 1-10 T44 Eli Sanders rush up middle for 6 yards to the TC50 (Andrew White;Lee Hays).
T 2-4 T50 Eli Sanders rush over right tackle for 8 yards to the USJ42, <b>1ST DOWN</b> TC (A.J. Reed).
T 1-10 U42 Eli Sanders rush over left end for 35 yards to the USJ7, <b>1ST DOWN TC</b>
(Jason Fite). T 1-G U07 Shawn Vaughn rush over left tackle for 7 yards to the USJ0, TOUCHDOWN, clock
05:27. Frazier Osborne kick attempt good.
Flazier obborne kiek accempt good.
TROUSDALE COUNTY 35, USJ 12
4 plays, 56 yards, TOP 01:33
Frazier Osborne kickoff 48 yards to the USJ12, Franklin Payne return to the USJ23, fumble by Franklin Payne recovered by USJ Brennan Berg at USJ23.
U 1-10 U23 Clock 05:27.
U 1-10 U23 Ryan November rush up middle for 1 yard to the USJ24 (Adam Bratton).
U 2-9 U24 A.J. Reed rush right for loss of 1 yard to the USJ23 (Michael Scruggs). U 3-10 U23 Franklin Payne rush reverse for 1 yard to the USJ24 (Michael Scruggs).

U 3-10 U23 Franklin Payne rush reverse for 1 yard to the USJ24 (Michael Scruggs). U 4-9 U24 A.J. Reed punt 26 yards to the USJ50, D. Harper return 2 yards to the

USJ48 (D. Blankenship; Brennan Berg). ----- 3 plays, 1 yards, TOP 02:15 ------T 1-10 U48 TROUSDALE COUNTY drive start at 03:12 (3rd). T 1-10 U48 Shawn Vaughn rush left for 16 yards to the USJ32, 1ST DOWN TC (A.J. Reed). T 1-10 U32 Timeout USJ, clock 03:02. T 1-10 U32 Thomas Payne rush over right end for 32 yards to the USJ0, 1ST DOWN TC, TOUCHDOWN, clock 02:55. Frazier Osborne kick attempt good. \_\_\_\_\_ TROUSDALE COUNTY 42, USJ 12 \_\_\_\_\_ ----- 2 plays, 48 yards, TOP 00:17 ------Frazier Osborne kickoff 38 yards to the USJ22, net recovery by Daniel Towns, USJ ball on USJ22. U 1-10 U22 USJ drive start at 02:55 (3rd). U 1-10 U22 Tripp Tucker rush left for 2 yards to the USJ24 (John Carey; Michael Scruggs). A.J. Reed pass complete to Lee Hays for 13 yards to the USJ37 (Michael U 2-8 U24 Scruggs), PENALTY USJ illegal block 14 yards to the USJ10, NO PLAY. U 2-22 U10 A.J. Reed rush to the USJ17, fumble forced by Blake Holder, fumble by A.J. Reed recovered by TC John Carey at USJ17. ------ 2 plays, minus 5 yards, TOP 01:03 -------TROUSDALE COUNTY drive start at 01:52 (3rd). T 1-10 U17 T 1-10 U17 TC ball on USJ16. T 1-10 U16 Travis Marshall rush up middle for 4 yards to the USJ12 (Jeff Gayton; Andrew White). T 2-6 U12 Shawn Vaughn rush left for 12 yards to the USJ0, 1ST DOWN TC, TOUCHDOWN, clock 01:07. Frazier Osborne kick attempt good. TROUSDALE COUNTY 49, USJ 12 \_\_\_\_\_ ----- 2 plays, 16 yards, TOP 00:45 ------Frazier Osborne kickoff 41 yards to the USJ19, out-of-bounds, USJ ball on USJ35. U 1-10 U35 USJ drive start at 01:07 (3rd). U 1-10 U35 A.J. Reed rush for loss of 1 yard to the USJ34 (Michael Scruggs; Daniel Towns). U 2-11 U34 Ryan November rush up middle for 6 yards to the USJ40 (John Carey). ====END OF 3rd QUARTER===== TROUSDALE COUNTY 49, USJ 12 \_\_\_\_\_

### Play-by-Play Summary (4th quarter)


	y Summary (4th quarter)
	Start of 4th quarter, clock 12:00.
U 3-5	
0 4-5	U40 A.J. Reed punt 33 yards to the TC27, D. Harper return to the TC27,
	fumble by D. Harper recovered by USJ Tripp Tucker at TC26.
	3 plays, 5 yards, TOP 01:21
U 1-10	) T26 USJ drive start at 11:46 (4th).
U 1-10	
	DOWN USJ (D. Harper; Robert Duncan).
U 1-10	
U 2-9	
U 3-9	T14 Tripp Tucker rush right for 5 yards to the TC9, out-of-bounds (Craig
	Moreland).
U 4-4	
	USJ, TOUCHDOWN, clock 10:38.
	A.J. Reed pass attempt failed.
	TROUSDALE COUNTY 49, USJ 18
	5 plays, 26 yards, TOP 01:08
	Brett Teubner kickoff 22 yards to the TC38, on-side kick, recovered by
- 1 10 20	TC on TC38.
T 1-10 T38	
Т 1-10 ТЗ8	Travis Marshall rush right for 39 yards to the USJ23, <b>1ST DOWN TC</b> (Franklin Payne), <i>PENALTY TC clipping 15 yards to the USJ38</i> .
T 1-25 U38	
T 1-10 U38	
T 2-3 U31	
	(Rob Byrd).
T 1-10 U21	
T 2-5 U16	5 Thomas Payne rush left for 6 yards to the USJ10, <b>1ST DOWN TC</b> (Rob
	Byrd).
T 1-G U10	Shawn Vaughn rush left for 10 yards to the USJ0, TOUCHDOWN, clock 07:59.
	Frazier Osborne kick attempt good.
	TROUSDALE COUNTY 56, USJ 18
	6 plays, 62 yards, TOP 02:37
	Frazier Osborne kickoff 47 yards to the USJ13, Franklin Payne return 18
	yards to the USJ31 (Eli Sanders).
U 1-10	-
U 1-10	
U 2-10	
U 3-5	
U 4-1	
	<b>USJ</b> (John Carey).
U 1-10	) U48 A.J. Reed pass incomplete to Brennan Berg.
U 2-10	-
U 3-7	
U 4-7	
	7 plays, 20 yards, TOP 02:41

T 1-10 T19 El	COUSDALE COUNTY drive start at 05:18 (4th). i Sanders rush up middle for 6 yards to the TC25 (Russell Cook;Rob Byrd).
	nomas Payne rush left for 75 yards to the USJO, <b>1ST DOWN TC</b> ,
	DUCHDOWN, clock 04:28.
۴Ľ	azier Osborne kick attempt good.
	TROUSDALE COUNTY 63, USJ 18
2	2 plays, 81 yards, TOP 00:50
	azier Osborne kickoff 56 yards to the USJ4, Franklin Payne return 18 yards the USJ22 (Shawn Vaughn).
U 1-10 U22	-
U 1-10 U22	
	Scruggs).
U 2-10 U22	D. Blankenship rush up middle for 4 yards to the USJ26 (Michael
	Scruggs;C. Timberlake).
U 3-6 U26	A.J. Reed rush right for 5 yards to the USJ31 (C. Timberlake).
U 4-1 U31	Ryan November rush up middle for 1 yard to the USJ32, <b>1ST DOWN</b>
	<b>USJ</b> (John Carey).
U 1-10 U32	Tripp Tucker rush up middle for no gain to the USJ32 (Michael Scruggs).
U 2-10 U32	Tripp Tucker rush up middle for 11 yards to the USJ43, <b>1ST DOWN</b>
	<b>USJ</b> (Thomas Payne;Nick Moore), PENALTY TC face mask 15 yards to the
	TC42, <b>1ST DOWN USJ</b> .
U 1-10 T42	
U 1-10 T42	Tripp Tucker rush up middle for 8 yards to the TC34 (R. Woodmore;James
	Keller).
U 2-2 T34	Tripp Tucker rush right for loss of 1 yard to the TC35 (Deion Burnley).
U 3-3 T35	
8	B plays, 43 yards, TOP 04:28

======FINAL SCORE====== TROUSDALE COUNTY 63, USJ 18

November 7 - December 5, 1997





Notes:

November 8 - December 6, 1996





November 3 - December 1, 1995

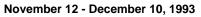




November 11 - December 9, 1994









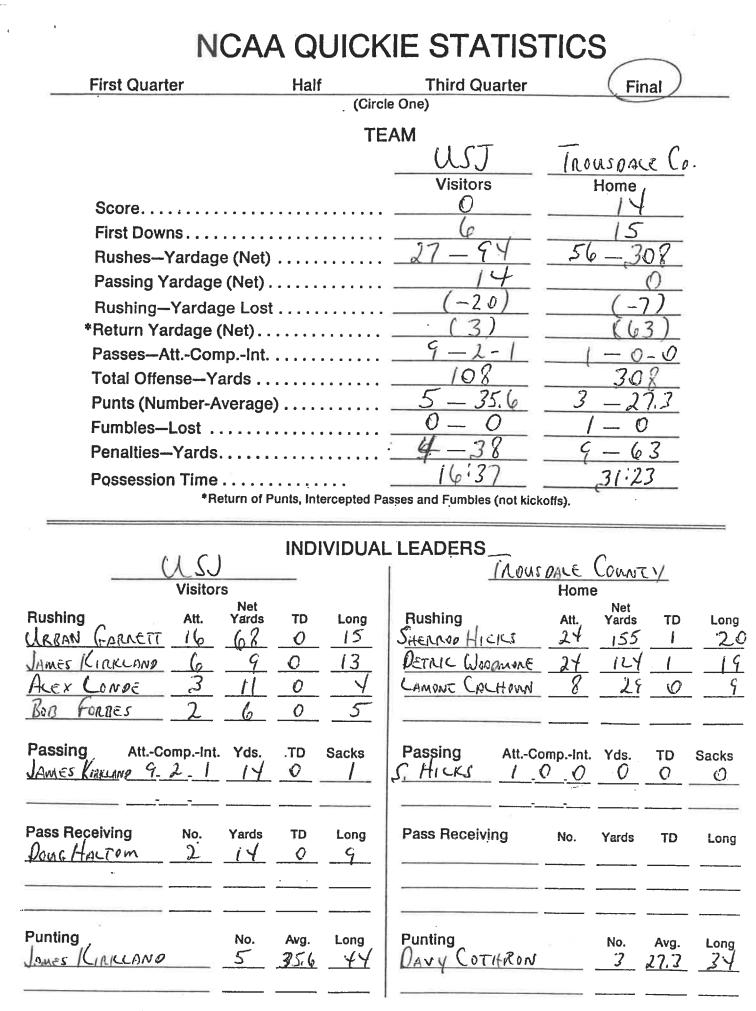


CLINIC         Source         Source         Finnessee         High school         BOOTBALL         CHAMPIONSHIPS	CLASS 1-A CHAMPIONSHIP 3:30 P.M. Friday, December 10, 1993 Dudley Field Vanderbilt University Stadium
UNIVER	SITY SCHOOL OF JACKSON vs. TROUSDALE COUNTY
SCORE:	TROUSDALE COUNCY 14 USJ O
FINAL RECORDS:	TROUSDALE COUNTY (12-1) USJ (13-2)
MVP: Offini Defense	1: SHERROD HICKS (TROUSDALE COUNTY) =: JASON BROWER (USJ)
ATTENDANCE:	7000 (pst)

TEAMS	1	2	3	4	TOTAL
TROUSDALE CO	0	0	O	14	14
OF STAKESON	0	0	0	O	$\mathcal{O}$

## -SCORING SUMMARY-

TEAM SCORING	PLAYER SCORING AND HOW	QUARTER	EXTRA PT.	TIME REMAINING	KEY PLAY IN DRIVE-	SCORE NOW
TROUSDACE	SHERROD HICKS IS YARD RUN	4	LAMONT CALHOUN KICK	6:54	SHERROD HICKS 33 YARD RUNT RETURN	7-0
TROUSDACE COUNTY	PLAYER SCORING AND HOW SHERROD HICKS IS YARD RUN DETRIC WOODMORE IO YARD RUN	4	LAMON T CALHOUN KICK		ROUCHING KICKER KEPT DRIVE ALIVE	14-0
_						
					_	
						24

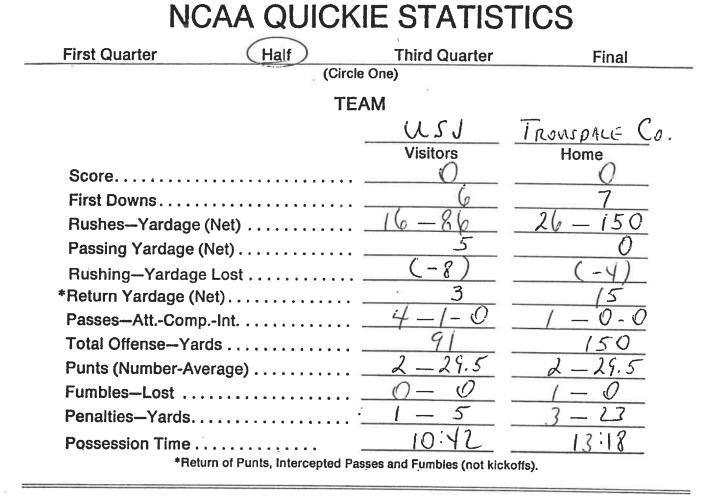


Copyright 1984 National Collegiate Athletic Association

CLASS A STATE CHAMPIONSHIP TROUSDALE COUNTY VS. UNIVERSITY SCHOOL OF JACKSON Vanderbilt Stadium Nashville, TN Dec. 10, 1993 3:30 p.m. University School wins the toss and defers. Trousdale Co. will receive. Kirkland to kick, Hicks back to receive. Hicks returns to the Trousdale 25. TROUSDALE CO. BALL (11:53) Hicks QB Woodmore over left tackle for gain of 13 (Kirkland) FD 1-10-T25 Calhoun up the middle for 7 (Eldridge and Londe) 1-10-T38 2-3-T45 Woodmore tries left again for 5 (Eldridge) FD Woodmore tripped up after gain of 1 (Forbes) 1 - 10 - T50Hicks runs around right end for gain of 6 (Brower) 2-9-049 Woodmore tries to break tackle and gets 4 (Haltom) 3-2-043 Woodmore goes left again and gains 7 (Haltom) 1-10-U39 Hicks keeps and bolts for 10 (Scott) FD 2-3-032 Penalty before the play. Offsides on TC, loss of 5 1-10-U22 Woodmore up the middle for 6 (Wilson) 1-15-027 Hicks keeps and scoots left for 4 (Lombe) 2-9-U21 Hicks dropped for loss of 3 (Forbes) 3-5-U17 Hicks pass for Locke broken up in endzone by Haltom 4-8-U20 UNIVERSITY SCHOOL BALL (5:30) J. Kirland QB Garrett breaks many tackles for gain of 15 (Helm) FD 1-10-U20 Garrett up the gut for 3 (Puzzo) 1-10-035 J.Kirkland around left end for 6 (Cothron) 2-7-U38 Garrett carries for 2 3-1-U44 Kirkland pass complete to Haltom for 5 (Hicks) 1-10-046 2-5-T49 Garrett takes pitch for 2 (#40) Garrett over left tackle for 3 (#40) 3-3-T47 Penalty. Delay of Game on US. 1-10-T44 J. Kirkland pass incomplete for Haltom 1-15-T49 2-15-T49 Garrett bolts left for 7 (Dean) J. Kirkland bomb incomplete for Haltom 3-8-T42 J. Kirkland 41-yd punt taken by Hicks at 1, returns 15 to 16. 4 - 8 - T42Penalty on the play. Clipping, 8 yards. TROUSDALE COUNTY BALL (0:43) Calhoun up the middle for 2 (Wilkerson) 1 - 10 - T8Woodmore bounds up middle for 7 (Brower) 2-8-T10 End of First Quarter, Trousdale County 0, University School 0

#### SECOND QUARTER PLAY BY PLAY Trousdale ball 3-1-T17 Woodmore bulls over left tackle for 9 (Wilkerson) FD 1-10-T26 Woodmore over left tackle for 5 (Patrick) 2-5-T31 Woodmore fumbles pitch, Hicks recovers for loss of 1 Calhoun takes handoff and nets 3 (Forbes) 3-6-T30 Cothron punts 34-yds to Haltom at 33, returns 3 to 36. (Eldridge) 4-3-733 USJ BALL (9:36) J. Kirkland QB 1-10-U36 Garrett takes pitch left for 13 (Dean) FD 1-10-U49 Londe up middle for 4 (#40) 2-6-T47 J. Kirkland keeps right for 4 (#40) Garrett hops over right side for 5 (#40, Cothron) FD 3-2-T43 Garrett up the middle for 4 (S. Valentine) 1-10-T38 J. Kirkland eludes rush and scrambles right for 13 (Puzzo) FD 2-6-T34 1-10-T21 Londe grinds through gut for 3 (T. Towns) J. Kirkland dumped for loss of 4 (Evitts) 2-7-T18 3-11-T22 Garrett accepts pitch right, stacked up for 1 (Locke) J. Kirkland 37-yard field goal wide right 4-10-T21 TROUSDALE COUNTY BALL (5:01) Hicks QB Woodmore carries for gain of 1 (Brower) 1-10-T21 2-9-T22 Woodmore angles right for pick up of 15 (J.Kirkland) FD 1-10-T36 Hicks takes handoff for gain of 5 (Wilkerson) Cothron gb, Woodmore for 3 (Wilkerson) 2-5-T41 Cothron gb, Woodmore right for 1 (Garrett) 3-2-744 Holding Penalty on TC. 10 yards Hicks right for 5 (Brower) 3-11-T35 Cothron 25-punt fair caught at USJ 35 4-6-T40 UNIVERSITY SCHOOL BALL (2:10) J. Kirkland QB Timeout Trousdale County J. Kirkland pass for McNatt broken up by Dean 1-10-U35 2-10-035 Garrett swallowed for loss of 4 (S. Valentine) Garrett takes pitch right and gains 9 (#40) 3-14-V31 J. Kirkland 18-yard punt rolls out at TC 42 4-5-U40 ----TROUSDALE COUNTY BALL (0:45) Hicks QB 1-10-T42 Woodmore cuts and gains 7 (Brower) Hicks keeps and scampers left for 19 (J. Kirkland) FD 2-3-T49 Timeout Trousdale County (0:32) 1-10-U32 1-10-U32 Hicks takes pitch left for 9 (Haltom) Calhoun 40-vard field goal attempt is no good 2-1-U23 END OF FIRST HALF: TROUSDALE COUNTY 0, UNIVERSITY SCHOOL OF JACKSON 0

100.00



		1	IND	VIDUA	L LEADERS	-	~		
Visitors					Home				
Rushing GARRETT ICINKLAND LONDE	Att. 12 4 2	Net Yards <u>60</u> <u>19</u> 7	ପ ଓ ଓ ଓ	Long 15 13 4	Rushing WOODMORE HICKS CALIFOUN	Att. 14 	Net Yards 68 70 12	тр () () ()	Long 13 19 7
Passing AttC	compint.	Yds.	.TD	Sacks	Passing Att. <u>Hicks</u> /	-CompInt.	Yds.	TD Ø	Sacks
Pass Receiving	No. 	Yards		Long	Pass Receiving	No.	Yards	TD	Long
Punting		No. 2	Avg. 29.5	Long 41	Punting COTHRON	-	No. 2	Avg. 29.5	Long 34

Copyright 1984 National Collegiate Athletic Association

THIRD QUARTER PLAY BY PLAY Note: The ubiquitous #40 of first half fame is Sam Cornwell (TCHS) USJ will receive the second half kickoff. Calhoun kick rolls out of bounds at the USJ 26. USJ will take the ball at their own 35.

, 9

USJ BALL (12:00) J. Kirkland QB 1-10-U35 Forbes cuts over left guard for 5 (Helm) Forbes up middle for 1 (T. Towns, Cornwell) 2-5-U40 Garrett takes pitch right for 1 (Cornwell) Penalty. Holding 3-4-041 declined. Penalty before the snap, 5 yards on USJ. 4-3-042 Kirkland 32-punt taken by Dean at 31, returns 15 to 46 4-8-U37 J. (Haltom) TROUSDALE BALL (10:23) Cothron QB Woodmore around left end for 11 (Eldridge, Wilkerson). Holding 1 - 10 - T46on TC. 10 yards. Hicks up middle for 4 (Brower) 1-20-T36 Hicks takes pitch left and runs for 15 (Haltom). Penalty on 2-16-T40 Trousdale, holding, 10 yards. Calhoun up gut for 3 (Wilson) 2-26-T30 Hicks spun around after gain of 3 (Haltom) 3-23-T33 Cothron 23-yd punt downed at USJ 41 4-20-T36 USJ BALL (7:30) J. Kirkland QB J. Kirkland pass for Haltom is dropped 1-10-U41 left and dropped for gain of (S. 2 takes pitch 2-10-U41 Garrett Valentine, Cothron) J. Kirkland sacked for loss of 11 (Evitts) 3-8-U43 J. Kirkland 44-yd punt taken by Dean at 24, no return (Brower) 4-19-U32 TROUSDALE COUNTY BALL (5:42) Cothron QB Hicks felled for no gain (Forbes) 1-10-T24 Hicks receives pitch left for 9 (J. Kirkland, Patrick) 2-10-T24 Woodmore through the middle for 4 (Kirkendol) FD 3-1-T33 Woodmore uses familiar left side for 6 (Wilson) 1-10-T37 Woodmore, deja vu, left side for 4 (Wilkerson) FD 2-4-T43 Penalty before snap. Offside on TCHS. 5 yards 1 - 10 - T47Hicks follows horde of blockers left for 17 (Kirkendol) FD 1-15-T42 Calhoun rumbles up middle for 9 (Londe) 1-10-U41 Hicks takes pitch left and jukes for 20 (Garrett) FD 2-1-032 Calhoun dives for 3 (Eldridge) 1-10-U12 Hicks takes pitch left for 2 (Forbes) 2-7-U9 3-5-U7 END OF THIRD QUARTER, STILL NO SCORE

FOURTH QUARTER PLAY BY PLAY TROUSDALE BALL Woodmore bores left for pickup of 4 (pile of tacklers) Calhoun dives over top for no gain (host of tacklers) 3-5-07 4-1-U3 UNIVERSITY SCHOOL BALL (11:06) J. Kirkland QB Whistle before snap. TCHS, five yard penalty 1-10-03 Londe up gut for 4 1-5-U8 Garrett for loss of one (Evitts) J. Kirkland keeps but can't find hole for 1 (Helm) 2-1-012 Kirland 43-punt to Hicks at own 45, returns 33 to USJ 22 3-2-U11 4-1-U12 J. (Forbes) TROUSDALE BALL (8:55) Cothron QB Hicks takes pitch right for 1 (Forbes) 1-10-U22 Hicks angles left for 2 (Brower) 2-9-U21 Woodmore bounces right for 4 (Brower) Hicks streaks around left end for 15-yd Touchdown 3-7-U19 4-3-U15 Calhoun PAT is good Trousdale 7, USJ 0 Drive: 22 yards in four plays, in 2:01. Calhoun kicks off, out of bounds at 30. USJ ball at own 35 USJ BALL (6:54) J. Kirkland QB Pass intercepted by Dean at USJ 45 1-10-U35 TROUSDALE COUNTY BALL (6:48) Cothron QB Calhoun churns up middle for 2 (Scott) 1-10-U44 Woodmore stacked up after loss of 1 (Forbes) 2-8-U42 Hicks tries left side cutback again for 3 (Scott) 3-9-043 Penalty on play. Clipping on TCHS, declined. Cothron back to punt, 21-yard punt taken at 19 by Haltom, returns 4-6-040 three yards to 22 (Evitts). Penalty. Roughing the kicker. 15 yards, automatic first down Woodmore will not go down and gains 19 (J. Kirkland) FD Flags before play. TCHS in neutral zone. 5 yards. 1-10-U25 Woodmore opts for left side and gets 4 (Wilkerson) 1-6-U6 1-11-U11 Woodmore moves right this time for 2 (Forbes) 2-7-U7 TIMEOUT USJ, their 1st (2:45) 3-5-U5 Penalty. False Start. 5 yards Woodmore over left tackle for paydirt. 10-yard 10 jaunt 3-5-05 3-10-U10 Calhoun kick is good. (2:39) TROUSDALE COUNTY 14, USJ 0 44 yards on 7 plays, 4:09 off the clock Calhoun kicks off, downed at 32 USJ BALL (2:39) J. Kirkland QB Kirkland pass left complete to Haltom for 9 (Hicks) 1-10-032 Kirkland rolls right pass complete to McNatt for 9. 2-1-041 Penalty. Holding, 13 yards. Garrett takes draw up the middle for 6 (Puzzo) 2-14-028 TIMEOUT UNIVERSITY SCHOOL (2:09) 3-8-U34 Kirkland throws incomplete for McNatt 3-8-U34 Kirkland pass incomplete, intended for McNatt 4-8-U34 TROUSDALE COUNTY BALL (1:59) Hicks QB Hicks up the gut for 8 (Wilkerson) 1-10-U34 Hicks sneaks for gain of 3 (Leslie) FD 2-2-U26 Hicks falls on ball for loss of 1 1-10-U23 2-11-U24 Hicks kneels for loss of 1 and clock runs out

	o,																		
Lerensive Statistics TOTALS	SACK			(1-)															
	Æ																		
0	INT									(0)									
Statistics	A	0	N	(		~	0	1	0	0		-							
	-	M	m	$\mathbb{C}$	t	~	3	9	, <b>~</b>	N	-	N							
	OTHER	小~~~~~~~~~~~~~~~~~~~~~~~~~~~~~~~~~~~~								Mark Dov-									
	QB SACKS			11-															
	FUMBLE RECOVERY							ż											
	INT.									1									
	ASSISTS		_		_	_		11 12			-								
	TACKLES	113		111	111			IZ				-	ß	29					
	NO.	2	68	61 111	1111 05	54	jC.		9	221	8	16 11	ALL ALL ALL						
TROUSDARG CO	PLAYER	VALENTINE	HELM	EVITTS	TOWNS	LOCKE	PUZZO	CURNWEZL	HICKS	DEAN	WOODMORE	COTHRON	CH ROAN						

4	0,																			
S	SACK																			
AL	FR																			
0 Т	INT																			
T	۲	m		Q	t	[	m	2	5	0	m	N	Q	_	0					
	-	2	N	3	6	3	5	7	6	t	$\infty$	2	2	0	2					
	OTHER										T 3 Less									
	QB SACKS																			
ื้อเสแจแตร	FUMBLE RECOVERY																			
	INT.																			
	ASSISTS	n			1111		111	11			III	11		1						
	TACKLES	M	[]		66 RHAILI	111	H ₩	SS MIII	Ī	HH	HTH ZH		-		ĬI	55				
School	NO.	In	1126	76 111	66	111 89	32 144	So	16 141	10 111	42	34	Soll	L					-	
UNIVERSITY S	PLAYER	SCOTT.	LESLIE	WILSON		5	LONDE	WILKERSON		KIRKLAND	FURBES	CARRETT		Mc NATT						

הפופווטועם טומווטוונט

November 13 - December 12, 1992





November 15 - December 14, 1991





November 9 - November 9, 1990





November 10 - December 9, 1989





November 4 - December 3, 1988





November 6 - December 5, 1987



