

South Fulton High School Boys' Basketball South Fulton, TN



POSTSEASON HISTORY REPORT GENERATED APRIL 23, 2024

Summary

Championship Record: 5-7 Appearances (8): 2002, 2001, 2000, 1999, 1998, 1988, 1983, 1962 Finals Appearances/Runners-up (1): 2000 Championships (1): 2000

Finals Appearances

Year	Class	Award	Detail
2000	Class A	Team Champions	(29-2)

Awards

Year	Award	Name	Class
2000	Most Valuable Player	Trey Pearson	Class A
2002	Mr. Basketball	Trey Pearson	Class A

2002 Class A State Boys' Basketball Tournament March 13 - March 16, 2002 · Murphy Center - MTSU - Murfreesboro, TN





Official Basketball Box Score GAME TOTALS FINAL STATISTICS Donelson Christian Wildcats vs South Fulton Red Devils 03/13/02 11:45 AM at Murfreesboro, Tenn Murphy Center							
VISITORS: Donelson Christian Wildcats 28-6							
TOT-FG $3-PT$ REBOUNDS##Player NameFG-FGAFG-FGAFT-FTAOFDETOTPFTPATOBLKSMIN10LORDS, Mike* $2-8$ $2-6$ $2-2$ 2 4 6 2 8 3 6 0 1 36 14GRAVES, Joe* $0-2$ $0-2$ $2-4$ 0 2 2 4 2 5 5 0 0 36 23KIDD, Jonathan* $0-0$ $0-0$ $2-2$ 0 2 2 2 5 5 0 0 31 32HERNDON, Boomer* $18-22$ $0-0$ $1-7$ 8 14 22 2 37 2 0 5 2 36 44WILSON, Matthew* $5-9$ $0-0$ $9-13$ 2 4 6 3 19 2 4 3 0 36 42WOODEN, Chris $0-1$ $0-0$ 0 0 0 0 0 1 0 5 Totals $25-42$ $2-8$ $16-28$ 12 30 42 13 68 17 21 8 3 180							
TOTAL FG% 1st Half: 12-21 57.1% 2nd Half: 10-17 58.8% OT: 3-4 75.0% Game: 59.5% DEAL 3-Pt. FG% 1st Half: 0-2 0.0% 2nd Half: 2-6 33.3% OT: 0-0 0.0% Game: 25.0% REE F Throw % 1st Half: 8-12 66.7% 2nd Half: 7-12 58.3% OT: 1-4 25.0% Game: 57.1% 4	BS						
HOME TEAM: South Fulton Red Devils 24-6							
TOT-FG $3-PT$ REBOUNDS##Player NameFG-FGAFG-FGAFT-FTAOFDETOTPFTPATOBLK SMIN22TAYLOR, Justin* $2-10$ $1-6$ $0-0$ 0 0 2 5 0 0 1 35 24PEARSON, Trey* $15-29$ $1-3$ $12-14$ 4 8 12 2 43 2 1 1 7 34 44WAYCASTER, Michael* $4-11$ $0-0$ $0-0$ 2 1 3 4 8 2 3 0 2 29 51ADAMS, William* $2-3$ $0-0$ $0-1$ 1 0 1 34 42 0 0 30 55ALEXANDER, Jacque* $0-5$ $0-2$ $1-2$ 2 2 4 4 1 0 1 0 1 30 20TIBBS, Michael $0-5$ $0-2$ $1-2$ 2 4 4 1 0 1 0 1 30 20TIBBS, Michael $0-2$ $0-1$ $0-0$ 0 0 0 0 0 0 1 0 2 4 52LARSON, Rick $2-3$ $2-3$ $0-0$ 0 0 0 0 0 0 0 0 0 12 TEAM $25-63$ $4-15$ $13-17$ 10 13 23 <td></td>							
TOTAL FG% 1st Half: 15-30 50.0%2nd Half: 8-28 28.6%OT: 2-5 40.0%Game: 39.7%DEAL3-Pt. FG% 1st Half: 4-11 36.4%2nd Half: 0-30.0%OT: 0-10.0%Game: 26.7%REFF Throw % 1st Half: 2-450.0%2nd Half: 9-11 81.8%OT: 2-2100 %Game: 76.5%2							
Officials: Technical fouls: Donelson Christian Wildcats-None. South Fulton Red Devils-None. Attendance: Score by Periods 1st 2nd 3rd 4th OT Total Donelson Christian Wildcats 18 14 12 17 7 - 68 South Fulton Red Devils 12 24 10 15 6 - 67							

Play-By-Play Donelson Christian Wildcats vs South Fulton Red Devils 03/13/02 11:45 AM at Murfreesboro, Tenn. - Murphy Center 1st PERIOD Play-by-Play (Page 1) TIME SCORE MAR VISITORS: Donelson Christian W HOME TEAM: South Fulton Red Dev _____ 07:43 0-2 V 2 GOOD! JUMPER by HERNDON, Boomer 07:43 ASSIST by KIDD, Jonathan MISSED JUMPER by ALEXANDER, Jacque 07:25 07:25 BLOCK by WILSON, Matthew 07:23 REBOUND (DEF) by HERNDON, Boomer 07:13 TURNOVR by WILSON, Matthew MISSED JUMPER by WAYCASTER, Michael 06:56 06:56 REBOUND (DEF) by WILSON, Matthew 06:44 0-4 V 4 GOOD! JUMPER by HERNDON, Boomer 06:44 ASSIST by WILSON, Matthew TURNOVR by WAYCASTER, Michael 06:30 06:28 STEAL by LORDS, Mike 06:03 0-6 V 6 GOOD! JUMPER by HERNDON, Boomer 06:03 ASSIST by GRAVES, Joe MISSED 3 PTR by TAYLOR, Justin 05:48 05:48 REBOUND (DEF) by HERNDON, Boomer FOUL by ALEXANDER, Jacque 05:22 05:22 0-7 V 7 GOOD! FT SHOT by LORDS, Mike 05:22 0-8 V 8 GOOD! FT SHOT by LORDS, Mike MISSED JUMPER by PEARSON, Trey 05:12 05:12 REBOUND (DEF) by LORDS, Mike 04:51 TURNOVR by GRAVES, Joe STEAL by PEARSON, Trey 04:50 04:41 2-8 V 6 GOOD! JUMPER by PEARSON, Trey 04:41 FOUL by KIDD, Jonathan 04:41 MISSED FT SHOT by PEARSON, Trey 04:41 REBOUND (DEF) by GRAVES, Joe MISSED 3 PTR by GRAVES, Joe 04:31 04:31 REBOUND (OFF) by HERNDON, Boomer 04:17 2-10 V 8 GOOD! DUNK by HERNDON, Boomer 04:17 ASSIST by KIDD, Jonathan MISSED JUMPER by PEARSON, Trey 04:03 04:03 REBOUND (DEF) by GRAVES, Joe 03:36 TURNOVR by KIDD, Jonathan STEAL by PEARSON, Trey 03:35 GOOD! JUMPER by WAYCASTER, Michael 03:31 4-10 V 6 03:17 MISSED 3 PTR by LORDS, Mike REBOUND (DEF) by ALEXANDER, Jacque 03:17 GOOD! JUMPER by PEARSON, Trey 03:08 6-10 V 4 02:56 TURNOVR by LORDS, Mike STEAL by PEARSON, Trey 02:54 02:52 8-10 V 2 GOOD! JUMPER by PEARSON, Trey 02:39 8-12 V 4 GOOD! DUNK by HERNDON, Boomer 02:39 ASSIST by LORDS, Mike MISSED 3 PTR by ALEXANDER, Jacque 02:20 02:20 REBOUND (DEF) by HERNDON, Boomer FOUL by WAYCASTER, Michael 01:47 01:47 MISSED FT SHOT by WILSON, Matthew 01:47 REBOUND (OFF) by (DEADBALL) 01:47 8-13 V 5 GOOD! FT SHOT by WILSON, Matthew GOOD! JUMPER by ADAMS, William 01:26 10-13 V 3 01:26 FOUL by LORDS, Mike MISSED FT SHOT by ADAMS, William 01:26 01:26 REBOUND (DEF) by HERNDON, Boomer FOUL by TIBBS, Michael 01:07 01:07 10-14 V 4 GOOD! FT SHOT by WILSON, Matthew 1st PERIOD Play-by-Play (Page 2) HOME TEAM: South Fulton Red Dev TIME SCORE MAR VISITORS: Donelson Christian W

REBOUND (DEF) by PEARSON, Trey GOOD! JUMPER by TAYLOR, Justin	01:07 00:57 00:38	12-14	V 2	MISSED JUMPER by WILSON, Matthew
REBOUND (DEF) by PEARSON, Trey TURNOVR by PEARSON, Trey	00:38 00:28 00:25			STEAL by HERNDON, Boomer
FOUL by TIBBS, Michael	00:24 00:24 00:24	12-16	V 4	GOOD! JUMPER by HERNDON, Boomer MISSED FT SHOT by HERNDON, Boomer
	00:24	12-18	V 6	REBOUND (OFF) by LORDS, Mike GOOD! JUMPER by HERNDON, Boomer ASSIST by KIDD, Jonathan
MISSED 3 PTR by PEARSON, Trey	00:00 00:00			REBOUND (DEF) by (TEAM)
Donelson Christia	an Wildo	ats 18,	Sout	h Fulton Red Devils 12
2nd PERIOD Play-by-Play (Page 1) HOME TEAM: South Fulton Red Dev	TIME	SCORE	MAR	VISITORS: Donelson Christian W
MIGGED HINDED by DEADGON Brow	07.51			
MISSED JUMPER by PEARSON, Trey REBOUND (OFF) by WAYCASTER, Michael	07:51 07:51			
MISSED JUMPER by WAYCASTER, Michael	07:47			
	07:47 07:38			REBOUND (DEF) by HERNDON, Boomer TURNOVR by KIDD, Jonathan
STEAL by ALEXANDER, Jacque	07:36			Totalovit by http://oblacham
TURNOVR by ALEXANDER, Jacque	07 : 33			
GOOD! 3 PTR by LARSON, Rick	07:21	15-18	17 3	TURNOVR by GRAVES, Joe
ASSIST by WAYCASTER, Michael	06:57	10 10	v J	
-	06:34			MISSED JUMPER by WOODEN, Chris
	06:34			REBOUND (OFF) by WILSON, Matthew
REBOUND (DEF) by PEARSON, Trey	06:31 06:31			MISSED JUMPER by WILSON, Matthew
	06:25	17-18	V 1	
ASSIST by PEARSON, Trey	06 : 25			
FOUL by LARSON, Rick	06:11 06:10			
STEAL by WAYCASTER, Michael	06:09			TURNOVR by GRAVES, Joe
GOOD! JUMPER by WAYCASTER, Michael		19-18	H 1	
	05:46			MISSED JUMPER by LORDS, Mike
	05:46		N7 1	REBOUND (OFF) by HERNDON, Boomer GOOD! JUMPER by HERNDON, Boomer
FOUL by WAYCASTER, Michael	05:40	19 20	VI	GOOD: COMPER BY MERNDON, BOOMET
TURNOVR by WAYCASTER, Michael	05:22			
FOUL by TIBBS, Michael	05:15	10.01	0	
	05:15 05:15			GOOD! FT SHOT by WILSON, Matthew GOOD! FT SHOT by WILSON, Matthew
GOOD! JUMPER by PEARSON, Trey	04:54			
ASSIST by ADAMS, William	04:54			
CHEAT by DEADCON HYON	04:45 04:44			TURNOVR by LORDS, Mike
STEAL by PEARSON, Trey GOOD! 3 PTR by TAYLOR, Justin		24-22	н 2	
ASSIST by PEARSON, Trey	04:39			
FOUL by ALEXANDER, Jacque	04:20			
	04:20 04:20			MISSED FT SHOT by WILSON, Matthew REBOUND (OFF) by HERNDON, Boomer
	04:20			MISSED JUMPER by HERNDON, BOOMER
	04:18			REBOUND (OFF) by HERNDON, Boomer
GOOD! 3 PTR by LARSON, Rick	04:02	24-24 27-24		GOOD! JUMPER by HERNDON, Boomer
MISSED 3 PTR by TAYLOR, Justin	03:51 03:38			TURNOVR by GRAVES, Joe
THE STANDY TATLON, DUSTIN	03:38			REBOUND (DEF) by HERNDON, Boomer
FOUL by TAYLOR, Justin	03:26			-
				GOOD! FT SHOT by WILSON, Matthew GOOD! FT SHOT by WILSON, Matthew

GOOD! FT SHOT by PEARSON, Trey GOOD! FT SHOT by PEARSON, Trey GOOD! 3 PTR by PEARSON, Trey STEAL by ALFORD, Michael MISSED JUMPER by ALFORD, Michael	03:16 03:13 03:13	28-26 29-26 29-28 32-28	Н 3 Н 1	FOUL by GRAVES, Joe GOOD! JUMPER by WILSON, Matthew ASSIST by HERNDON, Boomer TURNOVR by KIDD, Jonathan
2nd PERIOD Play-by-Play (Page 2) HOME TEAM: South Fulton Red Dev			MAR	VISITORS: Donelson Christian W
REBOUND (OFF) by ADAMS, William GOOD! JUMPER by PEARSON, Trey ASSIST by ADAMS, William	02:45	34-28	Н б	TURNOVR by LORDS, Mike
TURNOVR by ALFORD, Michael	02:13 01:58 01:58			MISSED JUMPER by WILSON, Matthew REBOUND (OFF) by HERNDON, Boomer
MISSED 3 PTR by TAYLOR, Justin	01:41 01:41 01:23			GOOD! JUMPER by HERNDON, Boomer REBOUND (DEF) by HERNDON, Boomer GOOD! JUMPER by WILSON, Matthew
MISSED 3 PTR by LARSON, Rick	01:23 01:03 01:03 00:52			ASSIST by HERNDON, Boomer REBOUND (DEF) by (TEAM) MISSED JUMPER by WILSON, Matthew
BLOCK by PEARSON, Trey REBOUND (DEF) by PEARSON, Trey MISSED 3 PTR by ALFORD, Michael	00:52 00:50 00:42			
STEAL by PEARSON, Trey GOOD! DUNK by PEARSON, Trey	00:42 00:22 00:21	36-32	ц Л	REBOUND (DEF) by LORDS, Mike TURNOVR by GRAVES, Joe
STEAL by ALFORD, Michael MISSED JUMPER by PEARSON, Trey	00:10 00:08 00:05	50-52	п 4	TURNOVR by WOODEN, Chris
	00:05			REBOUND (DEF) by LORDS, Mike

South Fulton Red Devils 36, Donelson Christian Wildcats 32

3rd PERIOD Play-by-Play (Page 1) HOME TEAM: South Fulton Red Dev				VISITORS: Donelson Christian W
STEAL by TAYLOR, Justin	07:42 07:41			TURNOVR by WILSON, Matthew
TURNOVR by WAYCASTER, Michael				STEAL by HERNDON, Boomer MISSED JUMPER by LORDS, Mike
				REBOUND (OFF) by HERNDON, Boomer MISSED JUMPER by HERNDON, Boomer REBOUND (OFF) by WILSON, Matthew
MISSED JUMPER by PEARSON, Trey REBOUND (OFF) by PEARSON, Trey	06:50	36-34	Н2	GOOD! JUMPER by WILSON, Matthew
MISSED JUMPER by PEARSON, Trey REBOUND (OFF) by PEARSON, Trey	06:47 06:47			
MISSED JUMPER by PEARSON, Trey REBOUND (OFF) by PEARSON, Trey MISSED JUMPER by PEARSON, Trey				
	06:40 06:32 06:24			REBOUND (DEF) by KIDD, Jonathan TURNOVR by WILSON, Matthew FOUL by WILSON, Matthew
GOOD! JUMPER by WAYCASTER, Michael FOUL by PEARSON, Trey	06:14 06:05	38-34	Н 4	
REBOUND (DEF) by (TEAM)	05:43 05:43			MISSED 3 PTR by LORDS, Mike

MISSED 3 PTR by ALEXANDER, Jacque 05:33 BLOCK by WILSON, Matthew 05:33 05:32 REBOUND (DEF) by (TEAM) FOUL by TAYLOR, Justin 05:32 05:26 TURNOVR by KIDD, Jonathan 05:25 STEAL by PEARSON, Trey 05:25 40-34 н 6 GOOD! JUMPER by PEARSON, Trey 05:25 FOUL by KIDD, Jonathan 05:25 41-34 н 7 GOOD! FT SHOT by PEARSON, Trey 05:16 TURNOVR by WILSON, Matthew 05:16 TIMEOUT 30sec 04:47 FOUL by WILSON, Matthew MISSED FT SHOT by ALEXANDER, Jacque 04:47 REBOUND (OFF) by (DEADBALL) 04:47 GOOD! FT SHOT by ALEXANDER, Jacque 04:47 42-34 H 8 04:37 TURNOVR by LORDS, Mike GOOD! JUMPER by ADAMS, William 04:20 44-34 H 10 03:57 44-36 H 8 GOOD! DUNK by HERNDON, Boomer 03:57 ASSIST by GRAVES, Joe MISSED 3 PTR by TAYLOR, Justin 03:43 REBOUND (OFF) by WAYCASTER, Michael 03:43 MISSED JUMPER by WAYCASTER, Michael 03:39 03:39 REBOUND (DEF) by HERNDON, Boomer 03:26 44-39 H 5 GOOD! 3 PTR by LORDS, Mike 03:26 ASSIST by GRAVES, Joe 02:57 46-39 н 7 GOOD! JUMPER by PEARSON, Trey 02:42 46-41 H 5 GOOD! JUMPER by WILSON, Matthew MISSED JUMPER by TAYLOR, Justin 02:17 02:17 REBOUND (DEF) by HERNDON, Boomer FOUL by ALEXANDER, Jacque 02:04 02:04 46-42 H 4 GOOD! FT SHOT by WILSON, Matthew 02:04 MISSED FT SHOT by WILSON, Matthew 02:04 REBOUND (OFF) by LORDS, Mike 3rd PERIOD Play-by-Play (Page 2) HOME TEAM: South Fulton Red Dev TIME SCORE MAR VISITORS: Donelson Christian W _____ FOUL by LARSON, Rick 01:51 01:47 MISSED JUMPER by HERNDON, Boomer REBOUND (DEF) by ALEXANDER, Jacque 01:47 01:46 FOUL by HERNDON, Boomer MISSED JUMPER by WAYCASTER, Michael 01:27 01:27 BLOCK by WILSON, Matthew 01:25 REBOUND (DEF) by HERNDON, Boomer 01:15 MISSED 3 PTR by LORDS, Mike 01:15 REBOUND (OFF) by HERNDON, Boomer 01:13 46-44 H 2 GOOD! JUMPER by HERNDON, Boomer MISSED JUMPER by TAYLOR, Justin 00:06 00:06 REBOUND (DEF) by HERNDON, Boomer 00:00 MISSED 3 PTR by GRAVES, Joe REBOUND (DEF) by (TEAM) 00:00 South Fulton Red Devils 46, Donelson Christian Wildcats 44 4th PERIOD Play-by-Play (Page 1) TIME SCORE MAR VISITORS: Donelson Christian W HOME TEAM: South Fulton Red Dev _____ MISSED JUMPER by WAYCASTER, Michael 07:43 07:43 BLOCK by HERNDON, Boomer REBOUND (DEF) by HERNDON, Boomer 07:41

07:23

07:00

06:46

06:45

REBOUND	(Di	55)	рĀ	HERNDON,	BOOIII
TURNOVR	by	KII	DD,	Jonathan	

REBOUND (DEF) by LORDS, Mike TURNOVR by LORDS, Mike

STEAL by WAYCASTER, Michael

REBOUND (OFF) by (TEAM)07:10MISSED JUMPER by WAYCASTER, Michael07:00

GOOD! JUMPER by PEARSON, Trey 06:42 48-44 H 4 ASSIST by WAYCASTER, Michael 06:42 06:30 48-46 H 2 GOOD! JUMPER by WILSON, Matthew 06:30 ASSIST by LORDS, Mike MISSED JUMPER by PEARSON, Trey 06:10 REBOUND (OFF) by ALEXANDER, Jacque 06:10 05:48 FOUL by LORDS, Mike MISSED FT SHOT by PEARSON, Trey 05:48 REBOUND (OFF) by (DEADBALL) 05:48 GOOD! FT SHOT by PEARSON, Trey 05:48 49-46 Н 3 FOUL by ADAMS, William 05:39 05:39 49-47 H 2 GOOD! FT SHOT by WILSON, Matthew 05:39 49-48 H 1 GOOD! FT SHOT by WILSON, Matthew MISSED JUMPER by WAYCASTER, Michael 05:22 05:22 REBOUND (DEF) by KIDD, Jonathan 05:08 49-50 V 1 GOOD! JUMPER by HERNDON, Boomer 05:08 ASSIST by GRAVES, Joe MISSED JUMPER by PEARSON, Trey 04:46 REBOUND (OFF) by PEARSON, Trey 04:46 MISSED JUMPER by PEARSON, Trey 04:41 04:41 BLOCK by HERNDON, Boomer REBOUND (OFF) by ALEXANDER, Jacque 04:38 04:30 FOUL by GRAVES, Joe 04:30 FOUL by GRAVES, Joe GOOD! FT SHOT by PEARSON, Trey GOOD! FT SHOT by PEARSON, Trey 04:30 50-50 т 2 04:30 51-50 н 1 04:21 FOUL by WAYCASTER, Michael 04:21 MISSED FT SHOT by HERNDON, Boomer 04:21 REBOUND (OFF) by (DEADBALL) 04:21 51-51 T 3 GOOD! FT SHOT by HERNDON, Boomer 04:09 FOUL by WILSON, Matthew

 GOOD! FT SHOT by PEARSON, Trey
 04:09
 52-51
 H 1

 GOOD! FT SHOT by PEARSON, Trey
 04:09
 53-51
 H 2

 FOUL by PEARSON, Trey 03:37 03:35 53-52 H 1 GOOD! FT SHOT by GRAVES, Joe 03:35 MISSED FT SHOT by GRAVES, Joe REBOUND (DEF) by PEARSON, Trey 03:35 FOUL by HERNDON, Boomer 03:35
 GOOD! FT SHOT by PEARSON, Trey
 03:35
 54-52
 H 2

 GOOD! FT SHOT by PEARSON, Trey
 03:35
 55-52
 H 3
 03:30 TURNOVR by LORDS, Mike STEAL by PEARSON, Trey 03:28 GOOD! JUMPER by PEARSON, Trey 03:26 57-52 н 5 03:13 57-54 H 3 GOOD! JUMPER by HERNDON, Boomer ASSIST by GRAVES, Joe 03:13 MISSED JUMPER by ALEXANDER, Jacque 03:00 4th PERIOD Play-by-Play (Page 2) TIME SCORE MAR VISITORS: Donelson Christian W HOME TEAM: South Fulton Red Dev _____ 03:00 BLOCK by HERNDON, Boomer 02:57 REBOUND (DEF) by WILSON, Matthew 03:00 02:46 57-57 T 4 GOOD! 3 PTR by LORDS, Mike 02:46 ASSIST by WILSON, Matthew 02:28 MISSED JUMPER by PEARSON, Trey 02:28 REBOUND (DEF) by WILSON, Matthew FOUL by WAYCASTER, Michael 02:21 02:21 57-58 V 1 GOOD! FT SHOT by KIDD, Jonathan 02:21 57-59 V 2 GOOD! FT SHOT by KIDD, Jonathan MISSED JUMPER by ALEXANDER, Jacque 01:53 01:53 BLOCK by HERNDON, Boomer 01:51 REBOUND (DEF) by HERNDON, Boomer 01:44 MISSED 3 PTR by LORDS, Mike REBOUND (OFF) by HERNDON, Boomer 01:44 FOUL by ALEXANDER, Jacque 01:40 TIMEOUT TEAM 01:40 01:40 MISSED FT SHOT by HERNDON, Boomer 01:40 REBOUND (OFF) by (DEADBALL)

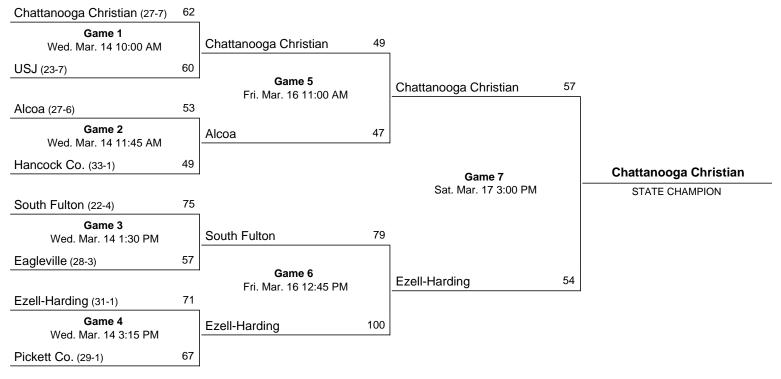
01:40 MISSED FT SHOT by HERNDON, Boomer REBOUND (DEF) by PEARSON, Trey 01:40 01:35 59-59 Т 5 GOOD! JUMPER by PEARSON, Trey 01:16 59-61 V 2 GOOD! DUNK by HERNDON, Boomer GOOD! JUMPER by PEARSON, Trey 00:40 61-61 т 6 00:15 TIMEOUT 30sec South Fulton Red Devils 61, Donelson Christian Wildcats 61 OT PERIOD Play-by-Play (Page 1) HOME TEAM: South Fulton Red Dev TIME SCORE MAR VISITORS: Donelson Christian W _____ 03:50 FOUL by ADAMS, William 03:50 MISSED FT SHOT by HERNDON, Boomer 03:50 REBOUND (OFF) by (DEADBALL) 03:50 MISSED FT SHOT by HERNDON, Boomer REBOUND (DEF) by PEARSON, Trey 03:50 03:43 63-61 Н 2 GOOD! JUMPER by PEARSON, Trey 03:15 MISSED JUMPER by HERNDON, Boomer REBOUND (DEF) by WAYCASTER, Michael 03:15 GOOD! JUMPER by PEARSON, Trey 02:59 65-61 H 4 02:23 65-63 H 2 GOOD! JUMPER by HERNDON, Boomer 02:23 ASSIST by KIDD, Jonathan 02:02 FOUL by GRAVES, Joe
 GOOD! FT SHOT by PEARSON, Trey
 01:58
 66-63
 H 3

 GOOD! FT SHOT by PEARSON, Trey
 01:58
 67-63
 H 4
 01:50 67-65 H 2 GOOD! JUMPER by HERNDON, Boomer 01:50 ASSIST by LORDS, Mike MISSED JUMPER by ADAMS, William 01:33 REBOUND (DEF) by HERNDON, Boomer 01:33 01:07 67-67 T 7 GOOD! JUMPER by HERNDON, Boomer ASSIST by KIDD, Jonathan 01:07 MISSED JUMPER by TAYLOR, Justin 00:05 00:05 BLOCK by HERNDON, Boomer 00:03 REBOUND (DEF) by WILSON, Matthew FOUL by ADAMS, William 00:01 TIMEOUT TEAM 00:01 00:01 67-68 V 1 GOOD! FT SHOT by GRAVES, Joe 00:01 MISSED FT SHOT by GRAVES, Joe 00:01 REBOUND (DEF) by PEARSON, Trey MISSED 3 PTR by PEARSON, Trey 00:01 00:01 REBOUND (DEF) by (TEAM)

Donelson Christian Wildcats 68, South Fulton Red Devils 67

2001 Class A State Boys' Basketball Tournament March 14 - March 17, 2001 · Murphy Center - MTSU - Murfreesboro, TN





Official Basketball Box Score -- GAME TOTALS -- FINAL STATISTICS South Fulton Red Devils vs Eagleville Eagles 03/14/01 1:30 PM at Murphy Athletic Center

													-
VISITORS: South Fulton Red Devils 23-5 TOT-FG 3-PT REBOUNDS													
## Player Name	FG-FGA		FT-FTA		DE	TOT	PF	ΤP	A	ТО	BLK	S MIN	í
22 Taylor, Justin *	U	2-3	0-0	0	3	3	2	8	1	1	0	2 25	
24 Pearson, Trey * 34 Gordon, B.J. *	0 10	2 - 4	4-5	2	7	9	2	22	5	4	3	6 31	
	8-12 10-20	0 - 1 0 - 0	0-0 5-6	1 8		5 10	3 2	16 25	1 2	2 3	0 1	2 26 3 31	
44 Waycaster, Michael *		0-0	0 - 0	0 1		1	2	25 4	2	1	1 0	3 24	
10 Cobb, Clarence	0-0	0-0	0-0	Ū	0	0	0	0	0	0 0	Ő	0 1	
12 Fields, Tyler	0-1	0-1	0-0	0	0	0	0	0	0	0	0	0 1	
14 Waggoner, Ryan	0-0	0-0	0-0	0	1	1	0	0	0	0	0	0 1	
20 Tibbs, Michael	0-1	0-1	0-1	0	1	1	0	0	0	1	0	1 5	
30 Alford, Michael	0-0	0-0	0-0	0	0	0	0	0	0	0	0	0 1	
42 Graves, Ryan 51 Adams, William	0-0 0-1	0 - 0 0 - 0	0 - 0 0 - 0	0 1	0	0 1	1 1	0	0	0 1	0 0	0 0+ 1 7	
52 Larson, Rick	0 - 1 0 - 0	0-0	0 - 0	0	0	0	0	0	0	0	0	0 1	
54 Greer, Adam	0-0	0-0	0-1	0	Õ	Õ	Õ	Õ	Ő	ı 1	Õ	0 1	
55 Alexander, Jacques	0-1	0-1	0-0	0	0	0	0	0	1	1	0	0 5)
TEAM				1	4	5					_		
Totals	31-66	4-11	9-13	14	22	36	14	75	12	15	4	18 160	
TOTAL FG% 1st Half: 16-36			alf: 15					me:				ADB	
3-Pt. FG% 1st Half: 2-7	28.6%	2nd Ha		-4		.0%		me:				EBS	
F Throw % 1st Half: 5-8	62.5%	2nd Ha	$a \perp t$: 4	-5	80	.08	Gai	me:	69	.2%		1	
													·
HOME TEAM: Eagleville Eag													
## Player Name	TOT-FG FG-FGA	3-PT FG-FGA	ድጥ_ድጥላ		BOUI		PF	ΤP	7\	ΨO	BIK	S MIN	r
03 Browning, Rich *		2-5	0-0	0	DЕ З	3	1	6	1 1	3	0	0 31	
20 Jones, Kerry *		0-3	0-0	0	4	4	4	2	3	5	ı 1	0 21	
32 Jarboe, Matt *	0 9	0-2	0-0	1		9	2	12	5	7	3	3 31	
43 Overton, William *	0 0	0-0	4-8	2		3	1	16	0	1	1	0 20	
51 Henry, Chris *		0-0	1-1	0		2	2	5	0	2	0	0 15	
10 Jones, Lee 11 Miller, Nathan	0 - 0 0 - 0	0 - 0 0 - 0	0 - 0 0 - 0	0 0		0 1	0 1	0 0	0 0	0 1	0 0	0 1 1 1	
12 Oglesby, Thaddeus	0-0	0 - 0	0 - 0	0	0	0	0	0	0	0	0	$\begin{array}{ccc} 1 & 1 \\ 1 & 1 \end{array}$	
13 Tucker, Kurtis	0-1	0-0	0-0	0	Õ	Õ	Õ	Õ	Ő	Õ	Õ	0 1	
21 Huggins, Ryan	4-7	2-4	0-0	0	0	0	5	10	0	3	0	0 16)
23 Burns, B.J	0-0	0-0	0-0			0					0		
40 Parker, Adam	2-2	0-0	0-2 0-0	2	1	3	0				0		
42 Pirtle, Mark	0-0 1-3	0-0 0-1	0 - 0 0 - 0	0	0	0	1	0 2			0 0	0 2 1 20	
44 Alldaffer, Ryan TEAM	1-2	0-1	0-0	2			T	Z	0	5	0	1 20	
Totals	24-48	4-15	5-11			31	17	57	15	26	5	6 162	
TOTAL FG% 1st Half: 13-22	59.1%	2nd Ha	alf: 11	-26	42	.3%	Gai	me:	50	. 0 %	DF	ADB	
3-Pt. FG% 1st Half: 3-7			alf: 1										
F Throw % 1st Half: 1-3	33.3%	2nd Ha	alf: 4	-8	50	.0%	Gai	me:	45	.5%		2	
													· _
Officials:													
Technical fouls: South Fu	lton Rec	l Devils	s-None.	Ea	gle	vill	e Ea	gle	s-No	one			
Attendance: Score by Periods	1	.st 2nd	d 3rd	4t	h	Tota	al						
South Fulton Red Devils			5 19				aı 75						
Eagleville Eagles					0.		57						

st PERIOD Play-by-Play (Page 1) OME TEAM: Eagleville Eagles	TIME			VISITORS: South Fulton Red Devils
OUL by Jones, Kerry	07 : 53			
	07:53	0-1	V 1	GOOD! FT SHOT by Pearson, Trey
	07:53			MISSED FT SHOT by Pearson, Trey
	07:53			REBOUND (OFF) by (DEADBALL)
	07:53	0-2	V 2	GOOD! FT SHOT by Pearson, Trey
ISSED JUMPER by Jones, Kerry	07:40			
EBOUND (OFF) by (TEAM)	07:40			
OUL by Henry, Chris	07:30			
URNOVR by Henry, Chris	07:30			
	07:19			MISSED JUMPER by Waycaster, Michael
EBOUND (DEF) by Jarboe, Matt	07:19			
ISSED JUMPER by Henry, Chris	07:06			
	07:06			REBOUND (DEF) by Gordon, B.J.
	06:59			MISSED JUMPER by Waycaster, Michael
LOCK by Jarboe, Matt	06:59			
	06:57			REBOUND (OFF) by Gordon, B.J.
	06:54			MISSED JUMPER by Gordon, B.J.
EBOUND (DEF) by Jones, Kerry	06:54			
ISSED JUMPER by Browning, Rich	06:49			
	06:49			BLOCK by Pearson, Trey
	06:46			REBOUND (DEF) by Pearson, Trey
	06:39			MISSED JUMPER by Pearson, Trey
LOCK by Jarboe, Matt	06:39			, , , , , , , , , , , , , , , , , , ,
EBOUND (DEF) by Browning, Rich	06:37			
,,,	06:35			FOUL by Taylor, Justin
OOD! LAYUP by Overton, William	06:23	2-2	ጥ 1	
SSIST by Jarboe, Matt	06:23		± ±	
bibi by baibbe, nace	06:03			TURNOVR by Jennings, Chris
URNOVR by Jarboe, Matt	05:51			Tornovic by beinings, entry
onwork by barboe, mate	05:51			STEAL by Waycaster, Michael
	05:30	2 4	TT 0	GOOD! LAYUP by Waycaster, Michael
	05:38	2-4	VZ	ASSIST by Jennings, Chris
URNOVR by Browning, Rich	05:38			ASSIST by Jennings, Chills
URNOVR Dy Browning, Rich	05:23	26	57 A	GOOD! JUMPER by Jennings, Chris
		2-0	V 4	GOOD! JUMPER by Jennings, Chris
URNOVR by Jones, Kerry	05:02			
	05:02			STEAL by Pearson, Trey
OUL by Jones, Kerry	05:02			
	04:52			MISSED JUMPER by Jennings, Chris
EBOUND (DEF) by Jones, Kerry	04:52			
URNOVR by Jones, Kerry	04:45			
	04:44			STEAL by Pearson, Trey
	04:42	2-8	V 6	GOOD! JUMPER by Gordon, B.J.
	04:26			FOUL by Jennings, Chris
ISSED FT SHOT by Overton, William	04:26			
EBOUND (OFF) by (DEADBALL)	04:26			
OOD! FT SHOT by Overton, William	04:26	3-8		
	04:10	3-10	V 7	GOOD! JUMPER by Jennings, Chris
URNOVR by Henry, Chris	04:00			
	03:44			MISSED 3 PTR by Gordon, B.J.
EBOUND (DEF) by Jarboe, Matt	03:44			
URNOVR by Alldaffer, Ryan	03:18			
-	03:15			STEAL by Tibbs, Michael
	03:13			MISSED JUMPER by Jennings, Chris
	03:13			REBOUND (OFF) by Jennings, Chris
	03:08		V 9	GOOD! JUMPER by Jennings, Chris
OUL by Jarboe, Matt	03:08	,	2	· · · · · · · · · · · · · · · · · · ·
st PERIOD Play-by-Play (Page 2)				
	TIME	SCORE	MAR	VISITORS: South Fulton Red Devils
OME TEAM: Eagleville Eagles IMEOUT 30sec	03:08			
	03:08 03:08	3-13	V 10	GOOD! FT SHOT by Jennings, Chris
		3-13	V 10	GOOD! FT SHOT by Jennings, Chris

	02:41		MISSED 3 PTR by Taylor, Justin
REBOUND (DEF) by Browning, Rich	02:41		
TURNOVR by Alldaffer, Ryan	02:35		
	02:34		STEAL by Gordon, B.J.
	02:32	3-15	V 12 GOOD! JUMPER by Gordon, B.J.
GOOD! DUNK by Jones, Kerry	02:27	5-15	V 10
ASSIST by Alldaffer, Ryan	02:27		
	02:11	5-17	V 12 GOOD! JUMPER by Pearson, Trey
TURNOVR by Jones, Kerry	02:04		
	02:03		STEAL by Taylor, Justin
	02:01	5-19	V 14 GOOD! JUMPER by Taylor, Justin
GOOD! 3 PTR by Browning, Rich	01:42	8-19	V 11
ASSIST by Jarboe, Matt	01:42		
FOUL by Jones, Kerry	01:30		
	01:30	8-20	V 12 GOOD! FT SHOT by Pearson, Trey
	01:30	8-21	V 13 GOOD! FT SHOT by Pearson, Trey
GOOD! LAYUP by Jarboe, Matt	01:16	10-21	V 11
	01:06	10-23	V 13 GOOD! JUMPER by Pearson, Trey
GOOD! JUMPER by Jarboe, Matt	00:49	12-23	V 11
ASSIST by Alldaffer, Ryan	00:49		
	00:34		FOUL by Pearson, Trey
	00:34		TURNOVR by Pearson, Trey
GOOD! JUMPER by Jarboe, Matt	00:20	14-23	V 9
ASSIST by Alldaffer, Ryan	00:20		
	00:08		MISSED JUMPER by Pearson, Trey
REBOUND (DEF) by Jarboe, Matt	00:08		
MISSED 3 PTR by Alldaffer, Ryan	00:00		
	00:00		REBOUND (DEF) by (TEAM)

South Fulton Red Devils 23, Eagleville Eagles 14

2nd PERIOD Play-by-Play (Page 1) HOME TEAM: Eagleville Eagles				VISITORS: South Fulton Red Devils
MISSED JUMPER by Huggins, Ryan	07:55			
		14 05		
TUDNOVD by Ungging Duon	07:38	14-25	VII	GOOD! JUMPER by Jennings, Chris
TURNOVR by Huggins, Ryan				CHENT by Jappings Chuis
Fold by Ungging Buon	07:25 07:25			STEAL by Jennings, Chris
FOUL by Huggins, Ryan	07:25			TURNOVR by Pearson, Trey
STEAL by Alldaffer, Ryan	07:13			IORNOVR Dy Pearson, Trey
GOOD! JUMPER by Huggins, Ryan		16-25	Ω 17	
ASSIST by Alldaffer, Ryan	07:11	10-25	v 9	
ASSIST Dy Alluallel, Nyan				MISSED JUMPER by Waycaster, Michael
				REBOUND (OFF) by Jennings, Chris
				GOOD! JUMPER by Jennings, Chris
FOUL by Huggins, Ryan	06:55	10 27	V II	coob. contak by contings, chilis
1001 Sy haggino, kyan	06:55			MISSED FT SHOT by Jennings, Chris
REBOUND (DEF) by Henry, Chris				nicold if onor by conninge, onite
GOOD! JUMPER by Henry, Chris		18-27	V 9	
ASSIST by Alldaffer, Ryan	06:38	10 11		
	06:16			MISSED JUMPER by Waycaster, Michael
REBOUND (DEF) by Jarboe, Matt				
	06:14			FOUL by Waycaster, Michael
MISSED 3 PTR by Browning, Rich	05:55			· • •
- J.	05:55			REBOUND (DEF) by Tibbs, Michael
FOUL by Browning, Rich	05:48			-
	05:48			MISSED FT SHOT by Tibbs, Michael
	05:48			REBOUND (OFF) by Jennings, Chris
	05:45	18-30	V 12	GOOD! 3 PTR by Pearson, Trey
	05:45			ASSIST by Alexander, Jacques
GOOD! 3 PTR by Huggins, Ryan	05:32	21-30	V 9	
ASSIST by Jarboe, Matt	05:32			
	05:19			MISSED 3 PTR by Tibbs, Michael
	05:19			REBOUND (OFF) by Jennings, Chris
	05:16			MISSED JUMPER by Jennings, Chris

REBOUND (DEF) by Jarboe, Matt 05:16 GOOD! JUMPER by Huggins, Ryan 04:51 23-30 V 7 04:38 23-32 V 9 GOOD! JUMPER by Pearson, Trey GOOD! JUMPER by Alldaffer, Ryan 04:16 25-32 V 7 04:05 MISSED 3 PTR by Alexander, Jacques REBOUND (DEF) by Henry, Chris 04:05 03:54 MISSED 3 PTR by Huggins, Ryan REBOUND (DEF) by (TEAM) 03:54 03:52 MISSED JUMPER by Jennings, Chris REBOUND (DEF) by Jarboe, Matt 03:52 MISSED JUMPER by Gordon, B.J. 03:24 BLOCK by Overton, William 03:24 REBOUND (DEF) by (TEAM) 03:24 03:09 MISSED 3 PTR by Pearson, Trey REBOUND (DEF) by Overton, William 03:09 TURNOVR by Pirtle, Mark 02**:**56 02:35 25-34 V 9 GOOD! JUMPER by Jennings, Chris TURNOVR by Jarboe, Matt 02:28 02:27 STEAL by Pearson, Trey 02:25 25-36 V 11 GOOD! JUMPER by Gordon, B.J. 02:25 ASSIST by Pearson, Trey GOOD! JUMPER by Overton, William 02:07 27-36 V 9 ASSIST by Jarboe, Matt 02:07 2nd PERIOD Play-by-Play (Page 2) HOME TEAM: Eagleville Eagles TIME SCORE MAR VISITORS: South Fulton Red Devils _____ 02:07 FOUL by Waycaster, Michael MISSED FT SHOT by Overton, William 02:07 02:07 REBOUND (DEF) by Gordon, B.J. 01:53 MISSED JUMPER by Pearson, Trey REBOUND (OFF) by Waycaster, Michael 01:53 01:52 27-39 V 12 GOOD! 3 PTR by Taylor, Justin 01:52 ASSIST by Waycaster, Michael 01:42 30-39 V 9 GOOD! 3 PTR by Huggins, Ryan ASSIST by Alldaffer, Ryan 01:42 01:05 MISSED JUMPER by Jennings, Chris REBOUND (DEF) by Alldaffer, Ryan 01:05 MISSED 3 PTR by Jarboe, Matt 00:56 REBOUND (OFF) by Overton, William 00:56 TURNOVR by Overton, William 00:53 00:24 MISSED JUMPER by Taylor, Justin REBOUND (DEF) by Alldaffer, Ryan 00:24 TIMEOUT 30sec 00:16 TURNOVR by Huggins, Ryan 00:03 00:01 STEAL by Pearson, Trey South Fulton Red Devils 39, Eagleville Eagles 30 3rd PERIOD Play-by-Play (Page 1)

HOME TEAM: Eagleville Eagles	TIME	SCORE	MAR	VISITORS: South Fulton Red Devils
	07:43	30-39	v 9	MISSED JUMPER by Jennings, Chris
	07:43			REBOUND (OFF) by Jennings, Chris
	07:39			MISSED JUMPER by Jennings, Chris
	07:35			REBOUND (OFF) by Jennings, Chris
	07:33	30-41	V 11	GOOD! JUMPER by Jennings, Chris
MISSED 3 PTR by Jarboe, Matt	07:25			
REBOUND (OFF) by Overton, William	07:25			
GOOD! JUMPER by Overton, William	07:22	32-41	V 9	
	07:07			MISSED JUMPER by Waycaster, Michael
REBOUND (DEF) by Jones, Kerry	07:07			
MISSED JUMPER by Browning, Rich	07:00			
	07:00			BLOCK by Jennings, Chris
REBOUND (OFF) by (TEAM)	06:58			
TURNOVR by Jarboe, Matt	06:54			
	06:53			STEAL by Taylor, Justin
	06:50			TURNOVR by Taylor, Justin

06:43 FOUL by Waycaster, Michael 06:43 33-41 V 8 GOOD! FT SHOT by Overton, William 06:43REBOUND (DEF) by Pearson, Trey06:42MISSED JUMPER by Pearson, Trey06:42REBOUND (OFF) by Pearson, Trey06:39MISSED JUMPER by Pearson, Trey 06:39 REBOUND (DEF) by Jones, Kerry 06:34 FOUL by Taylor, Justin GOOD! JUMPER by Overton, William 06:17 35-41 V 6 ASSIST by Jarboe, Matt 06:17 FOUL by Adams, William 06:17 TIMEOUT 30sec 06:17 MISSED FT SHOT by Overton, William 06:15 06:15 REBOUND (DEF) by Gordon, B.J. 05:58 MISSED JUMPER by Adams, William 05:58 REBOUND (OFF) by Adams, William 05:54 TURNOVR by Pearson, Trey STEAL by Jarboe, Matt 05:53 GOOD! JUMPER by Overton, William 05:47 37-41 V 4 ASSIST by Browning, Rich 05:47 05:47 FOUL by Gordon, B.J. GOOD! FT SHOT by Overton, William 05:47 38-41 V 3 05:34 38-43 V 5 GOOD! JUMPER by Gordon, B.J. 05:34 ASSIST by Jennings, Chris MISSED JUMPER by Alldaffer, Ryan 05:17 05:17 REBOUND (DEF) by Pearson, Trey 04:39 MISSED 3 PTR by Pearson, Trey REBOUND (DEF) by (TEAM) 04:39 TURNOVR by Jarboe, Matt 04:28 04:26 STEAL by Adams, William 04:19 38-46 V 8 GOOD! 3 PTR by Taylor, Justin 04:19 ASSIST by Gordon, B.J. 04:13 FOUL by Pearson, Trey 04:13 TURNOVR by Pearson, Trey FOUL by Alldaffer, Ryan 04:11 TURNOVR by Alldaffer, Ryan 04:09 04:04 38-48 V 10 GOOD! JUMPER by Jennings, Chris 03:49 41-48 V 7 GOOD! 3 PTR by Browning, Rich ASSIST by Jones, Kerry 03:49 03:34 41-50 V 9 GOOD! JUMPER by Gordon, B.J. 3rd PERIOD Play-by-Play (Page 2) HOME TEAM: Eagleville Eagles TIME SCORE MAR VISITORS: South Fulton Red Devils _____ 03:34 ASSIST by Taylor, Justin 03:26 FOUL by Gordon, B.J. 03:16FOUL by Gordon, B.J. GOOD! FT SHOT by Overton, William 03:16 42-50 V 8 MISSED FT SHOT by Overton, William 03:16 03:16 REBOUND (DEF) by Jennings, Chris 03:14 TURNOVR by Jennings, Chris MISSED JUMPER by Overton, William 03:08 03:08 BLOCK by Pearson, Trey 03:06 REBOUND (DEF) by Taylor, Justin 02:48 TURNOVR by Alexander, Jacques MISSED 3 PTR by Browning, Rich 02:34 02:34 REBOUND (DEF) by Taylor, Justin 02:23 42-52 V 10 GOOD! JUMPER by Pearson, Trey MISSED JUMPER by Overton, William 02:04 02:04 REBOUND (DEF) by Pearson, Trey 01:56 42-54 V 12 GOOD! JUMPER by Pearson, Trey TURNOVR by Browning, Rich 01:41 01:41 STEAL by Pearson, Trey FOUL by Jarboe, Matt 01:41 TIMEOUT TEAM 01:41 01:23 TURNOVR by Adams, William GOOD! LAYUP by Jarboe, Matt 01:22 44-54 V 10 00:45 MISSED JUMPER by Jennings, Chris

REBOUND (DEF) by Jarboe, Matt	00:45			
TURNOVR by Jarboe, Matt	00:37 00:21	44-56	V 12	GOOD! JUMPER by Gordon, B.J.
	00:21	11 00	V 12	ASSIST by Waycaster, Michael
GOOD! JUMPER by Henry, Chris ASSIST by Jones, Kerry	00:12 00:12	46-56	V 10	
ASSIST by comes, Kerry	00:12			FOUL by Jennings, Chris
GOOD! FT SHOT by Henry, Chris		47-56		COOPL TRUPER by Manager to Michael
	00:03			GOOD! JUMPER by Waycaster, Michael ASSIST by Pearson, Trey
South Fultor	Red De	vils 58	Ead	leville Eagles 47
			, Dag	ieville Lagres I/
4th PERIOD Play-by-Play (Page 1 HOME TEAM: Eagleville Eagles	TIME			VISITORS: South Fulton Red Devils
TURNOVR by Jones, Kerry				
		47-60		STEAL by Waycaster, Michael GOOD! JUMPER by Pearson, Trey
TURNOVR by Huggins, Ryan	07:49		V IJ	GOOD: JOMPER Dy realson, hey
ionatovit og naggino, ngan	07:26			STEAL by Waycaster, Michael
FOUL by Henry, Chris	06:38			
				GOOD! 3 PTR by Pearson, Trey
GOOD! JUMPER by Jarboe, Matt		49-63	V 14	
MICCED TIMPED by Hormer Chris	06:08			TURNOVR by Waycaster, Michael
MISSED JUMPER by Henry, Chris	05:54 05:54			BLOCK by Pearson, Trey
	05:52			REBOUND (DEF) by Taylor, Justin
	05:48			MISSED JUMPER by Jennings, Chris
	05:48			REBOUND (OFF) by Pearson, Trey
	05:43			TURNOVR by Jennings, Chris
STEAL by Jarboe, Matt	05:42			
MISSED 3 PTR by Jones, Kerry	05:34 05:34			REBOUND (DEF) by (TEAM)
	05:14			MISSED JUMPER by Taylor, Justin
REBOUND (DEF) by Jarboe, Matt	05:14			
TURNOVR by Jarboe, Matt	05:10			
	05:08			STEAL by Gordon, B.J.
FOUL by Huggins, Ryan	05:02			
BLOCK by Jarboe, Matt	04:42 04:42			MISSED JUMPER by Gordon, B.J.
REBOUND (DEF) by Browning, Rich	04:42			
TURNOVR by Browning, Rich	04:39			
1 5.	04:38			STEAL by Jennings, Chris
	04:36			MISSED JUMPER by Waycaster, Michael
	04:36			REBOUND (OFF) by Jennings, Chris
		49-65	V 16	GOOD! JUMPER by Jennings, Chris
TUDNOVD by Jones Verry	04:29 04:25			TIMEOUT 30sec
TURNOVR by Jones, Kerry	04:23			STEAL by Jennings, Chris
		49-67	V 18	GOOD! JUMPER by Jennings, Chris
	04:16			ASSIST by Pearson, Trey
MISSED 3 PTR by Huggins, Ryan	04:04			
	04:04			REBOUND (DEF) by Jennings, Chris
	04:01			TURNOVR by Gordon, B.J.
MISSED 3 PTR by Jones, Kerry	03:49 03:49			REBOUND (DEF) by Gordon, B.J.
	03:49			MISSED JUMPER by Taylor, Justin
BLOCK by Jones, Kerry	03:39			
4 · · · · · 4	03:37			REBOUND (OFF) by (TEAM)
FOUL by Huggins, Ryan	03:21			
FOUL by Jones, Kerry	03:17			
	03:05			MISSED JUMPER by Jennings, Chris
FOUL by Orighter William	03:05			REBOUND (OFF) by Jennings, Chris
FOUL by Overton, William	03:04 03:04	49-68	V 1 Q	GOOD! FT SHOT by Jennings, Chris
	03:04			GOOD! FT SHOT by Jennings, Chris
	03:04		20	TIMEOUT 30sec

GOOD! JUMPER by Overton, William ASSIST by Jones, Kerry	02:59 02:59 02:38	51-69	V 18	TURNOVR by Gordon, B.J.
STEAL by Jarboe, Matt	02:36			
4th PERIOD Play-by-Play (Page 2) HOME TEAM: Eagleville Eagles	TIME		MAR	VISITORS: South Fulton Red Devils
MISSED JUMPER by Jones, Kerry	02:33			
FOUL by Huggins, Ryan	02:33 02:12		V 10	REBOUND (DEF) by Pearson, Trey GOOD! FT SHOT by Jennings, Chris
MISSED 3 PTR by Browning, Rich	02:12 02:04			GOOD! FT SHOT by Jennings, Chris
	02:04 02:00 02:00	51-73	V 22	REBOUND (DEF) by Pearson, Trey GOOD! JUMPER by Gordon, B.J. ASSIST by Pearson, Trey
TURNOVR by Jarboe, Matt	01:52 01:51 01:49		V 24	STEAL by Pearson, Trey GOOD! JUMPER by Gordon, B.J.
MISSED 3 PTR by Jones, Kerry REBOUND (OFF) by Jarboe, Matt	01:49 01:31 01:31			ASSIST by Pearson, Trey
GOOD! JUMPER by Jarboe, Matt TIMEOUT 30sec		53-75	V 22	
STEAL by Miller, Nathan	01:01 01:01 01:01			TURNOVR by Tibbs, Michael
MISSED FT SHOT by Parker, Adam REBOUND (OFF) by (DEADBALL) MISSED FT SHOT by Parker, Adam	01:01 01:01 01:01 01:01			FOUL by Graves, Ryan
	01:01 00:46			REBOUND (DEF) by Waggoner, Ryan MISSED 3 PTR by Fields, Tyler
REBOUND (DEF) by Miller, Nathan TURNOVR by Miller, Nathan FOUL by Miller, Nathan	00:46 00:41 00:36			
REBOUND (DEF) by Parker, Adam MISSED JUMPER by Tucker, Kurtis	00:36 00:36 00:32			MISSED FT SHOT by Greer, Adam
REBOUND (OFF) by Parker, Adam GOOD! JUMPER by Parker, Adam	00:32 00:28 00:22	55-75	V 20	TURNOVR by Greer, Adam
STEAL by Oglesby, Thaddeus MISSED JUMPER by Oglesby, Thaddeus REBOUND (OFF) by Parker, Adam	00:21 00:20 00:20			-
GOOD! JUMPER by Parker, Adam	00:17	57-75	V 18	

South Fulton Red Devils 75, Eagleville Eagles 57

Official Basketball Box Score -- GAME TOTALS -- FINAL STATISTICS Ezell Harding Eagles vs South Fulton Red Devils 03/16/01 12:45 PM at Murphy Athletic Center _____ VISITORS: Ezell Harding Eagles 32-1 TOT-FG 3-PT REBOUNDS FG-FGA FG-FGA FT-FTA OF DE TOT PF TP A TO BLK S MIN ## Player Name 20 Davis, Erik..... * 6-6 3-3 5-6 1 0 1 4 20 1 6 0 1 19

 TEAM....
 2
 2

 Totals.....
 34-54
 7-13
 25-31
 16
 24
 40
 14
 100
 12
 14
 5
 5
 160

 TOTAL FG% 1st Half: 18-26 69.2%2nd Half: 16-28 57.1%Game: 63.0%DEADB3-Pt. FG% 1st Half: 4-6 66.7%2nd Half: 3-7 42.9%Game: 53.8%REBS F Throw % 1st Half: 7-8 87.5% 2nd Half: 18-23 78.3% Game: 80.6% 4 _____ HOME TEAM: South Fulton Red Devils 23-5 TOT-FG 3-PTREBOUNDS## Player NameFG-FGA FG-FGA FT-FTA OF DE TOT PF TP A TO BLK S MIN22 Taylor, Justin.....*2-51-30-001155100124 Pearson, Trey.....*18-354-810-1161745033043034 Gordon, B.J.....*4-100-20-00114831023140 Jennings, Chris.....*3-70-12-24262822113244 Waycaster, Michael...*4-60-00-11123800TOT-FG 3-PT REBOUNDS 1 1 TEAM..... Totals..... 31-65 5-16 12-14 12 6 18 23 79 9 7 1 9 158 TOTAL FG% 1st Half: 14-29 48.3%2nd Half: 17-36 47.2%Game: 47.7%DEADB3-Pt. FG% 1st Half: 2-6 33.3%2nd Half: 3-10 30.0%Game: 31.3%REBSF Throw % 1st Half: 4-4 100 %2nd Half: 8-10 80.0%Game: 85.7%0 Officials: Technical fouls: Ezell Harding Eagles-None. South Fulton Red Devils-None. Attendance: Score by Periods1st2nd3rd4thTotalEzell Harding Eagles....21262627-100South Fulton Red Devils....13211629-79 Trey Pearson from South Fulton broke the TSSAA record with the most points in a game with 50; also scored most points in one quarter with 23 in 4th quarter.

1st PERIOD Play-by-Play (Page 1) HOME TEAM: South Fulton Red Devils TIME SCORE MAR VISITORS: Ezell Harding Eagles _____ 07:40 0-3 V 3 GOOD! 3 PTR by Davis, Erik 07:40 ASSIST by Owens, Antoine MISSED 3 PTR by Pearson, Trey 06:36 06:36 REBOUND (DEF) by Terrell, Julian 06:28 TURNOVR by Davis, Erik STEAL by Gordon, B.J. 06:26 MISSED JUMPER by Gordon, B.J. 06:23 06:23 REBOUND (DEF) by Owens, Antoine FOUL by Waycaster, Michael 06:16 06:16 MISSED FT SHOT by Blackburn, A.J. 06:16 REBOUND (OFF) by (DEADBALL) 06:16 0-4 V 4 GOOD! FT SHOT by Blackburn, A.J. TURNOVR by Jennings, Chris 05:59 05:58 STEAL by Davis, Erik 05:55 0-6 V 6 GOOD! JUMPER by Davis, Erik MISSED JUMPER by Pearson, Trey 05:37 05:37 REBOUND (DEF) by Owens, Antoine 05:27 0-8 V 8 GOOD! JUMPER by Owens, Antoine 05:27 ASSIST by Henderson, Austin FOUL by Pearson, Trey 05:27 TIMEOUT 30sec 05:27 05:27 0-9 V 9 GOOD! FT SHOT by Owens, Antoine GOOD! 3 PTR by Taylor, Justin 05:07 3-9 V 6 ASSIST by Gordon, B.J. 05:07 04:52 MISSED JUMPER by Blackburn, A.J. 04:52 REBOUND (OFF) by Terrell, Julian 04:49 3-11 V 8 GOOD! JUMPER by Terrell, Julian MISSED JUMPER by Pearson, Trey 04:21 04:21 REBOUND (DEF) by Owens, Antoine 04:10 MISSED JUMPER by Blackburn, A.J. 04:10 REBOUND (OFF) by Davis, Erik 04:07 3-13 V 10 GOOD! JUMPER by Davis, Erik TURNOVR by Pearson, Trey 03:24 TIMEOUT 30sec 03:24 FOUL by Taylor, Justin 03:16 03:12 3-15 V 12 GOOD! JUMPER by Blackburn, A.J. 03:12 ASSIST by Owens, Antoine 02:57 FOUL by Davis, Erik MISSED JUMPER by Pearson, Trey 02:48 REBOUND (OFF) by Pearson, Trey 02:48 Development by Pearson, Trey 02:43 5-15 V 10 02:31 5-17 V 12 FOUL by Davis, Erik 02:31 5-17 V 12 GOOD! JUMPER by Blackburn, A.J. MISSED JUMPER by Waycaster, Michael 02:13 02:13 REBOUND (DEF) by (TEAM) 02:00 MISSED JUMPER by Shelly, J.P. 02:00 REBOUND (DEF) by Gordon, B.J. MISSED JUMPER by Pearson, Trey 01:52 01:52 REBOUND (DEF) by Terrell, Julian 01:43 MISSED 3 PTR by Henderson, Austin REBOUND (DEF) by Waycaster, Michael 01:43 GOOD! JUMPER by Pearson, Trey 01:38 7-17 V 10 01:23 7-19 V 12 GOOD! JUMPER by Blackburn, A.J. GOOD! JUMPER by Pearson, Trey 01:11 9-19 V 10 00:47 9-21 V 12 GOOD! JUMPER by Terrell, Julian 00:21 FOUL by Blackburn, A.J. 1st PERIOD Play-by-Play (Page 2) HOME TEAM: South Fulton Red Devils TIME SCORE MAR VISITORS: Ezell Harding Eagles _____ _____ GOOD! FT SHOT by Pearson, Trey 00:21 10-21 V 11 GOOD! FT SHOT by Pearson, Trey 00:21 11-21 V 10 00:09 MISSED JUMPER by Terrell, Julian 00:09 REBOUND (OFF) by Terrell, Julian

STEAL by Pearson, Trey00:06TURNOVR by Terrell, JulianGOOD! JUMPER by Pearson, Trey00:06FOUL by Owens, Antoine

Ezell Harding Eagles 21, South Fulton Red Devils 13

	TIME			VISITORS: Ezell Harding Eagles
		15-21		
SSIST by Pearson, Trey	07:49			
DUL by Gordon, B.J.	07:26			
	07:07	15-24	V 9	GOOD! 3 PTR by Shelly, J.P.
	07:07			ASSIST by Blackburn, A.J.
	06:53			FOUL by Owens, Antoine
SSED JUMPER by Pearson, Trey	06:49			
	06:49			REBOUND (DEF) by Terrell, Julian
UL by Waycaster, Michael	06:36			
OUL by Pearson, Trey	06:22			
	06:22	15-25	V 10	GOOD! FT SHOT by Terrell, Julian
	06:22	15-26	V 11	GOOD! FT SHOT by Terrell, Julian
OD! JUMPER by Pearson, Trey	06:08	17-26	V 9	
SIST by Gordon, B.J.	06:08			
-	05:56	17-28	V 11	GOOD! JUMPER by Owens, Antoine
SSED JUMPER by Pearson, Trey	05:43			-
	05:43			
	05:40			FOUL by Terrell, Julian
OD! FT SHOT by Pearson, Trey	05:40	18-28	V 10	-
	05:40	19-28	V 9	
				GOOD! JUMPER by Blackburn, A.J.
	05:34			ASSIST by Shelly, J.P.
	05:03			
-	05:03			
	04:59			
	04:59			
		21-30	V 9	
	04:45	<u> </u>	. ,	MISSED 3 PTR by Shelly, J.P.
	04:45			REBOUND (OFF) by Blackburn, A.J.
	04:41			TURNOVR by Blackburn, A.J.
SSED 3 PTR by Jennings, Chris	04:28			,
	04:28			
	04:22			
	04:22			
	04:13			
bobb complex by waycaster, menaer	04:13			BLOCK by Terrell, Julian
	04:13			REBOUND (DEF) by Blackburn, A.J.
UL by Gordon, B.J.	04:13			REDOUND (DEL) by Drackbarn, n.o.
on by cordon, b.c.		21-31	<u></u> 10	GOOD! FT SHOT by Blackburn, A.J.
				GOOD! FT SHOT by Blackburn, A.J.
OD! JUMPER by Jennings, Chris		23-32		boob. If shor by brackbarn, A.O.
				GOOD! JUMPER by Shelly, J.P.
	03:34	25-34		coop. contait by onerry, o.r.
SIST by Jennings, Chris	03:34	20-04	v O	
otor by demitings, chirts	03:34	26-27	T 7 11	GOOD! 3 PTR by Blackburn, A.J.
	03:14	20 01	v ⊥⊥	ASSIST by Owens, Antoine
DD! JUMPER by Gordon, B.J.	02:57	28-37	77 Q	MODIOL BY OWENS, ANCOLNE
D. Comment by Cordon, D.C.	02:37	20 01	v .)	MISSED JUMPER by Blackburn, A.J.
	02:43			REBOUND (OFF) by Terrell, Julian
	02:43			MISSED JUMPER by Terrell, Julian
	02:41			REBOUND (OFF) by Terrell, Julian
			77 1 1	GOOD! JUMPER by Terrell, Julian
		20-39	V TT	GOOD: DOWLER DY LETTETT' DUITUU
ODI TIMPER by Cordon P I		30-20	77 O	
OD! JUMPER by Gordon, B.J.	02:24	30-39 30-42		COODI 3 DED by Davia Exit
-	02:24 02:13			GOOD! 3 PTR by Davis, Erik
DD! JUMPER by Gordon, B.J. RNOVR by Gordon, B.J.	02:24			GOOD! 3 PTR by Davis, Erik STEAL by Terrell, Julian

2nd PERIOD Play-by-Play (Page 2) HOME TEAM: South Fulton Red Devils TIME SCORE MAR VISITORS: Ezell Harding Eagles _____ 01:41 30-44 V 14 GOOD! JUMPER by Owens, Antoine GOOD! JUMPER by Jennings, Chris 01:08 32-44 V 12 00:51FOUL by Davis, Erik00:51TURNOVR by Davis, Erik GOOD! JUMPER by Gordon, B.J.00:3434-44V10ASSIST by Jennings, Chris00:34 00:22 TURNOVR by Terrell, Julian STEAL by Taylor, Justin 00:21 TURNOVR by Jennings, Chris 00:19 00:17 STEAL by Blackburn, A.J. 00:16 34-46 V 12 GOOD! JUMPER by Blackburn, A.J. 00:15 FOUL by Waycaster, Michael 00:15 34-47 V 13 GOOD! FT SHOT by Blackburn, A.J. 00:00 MISSED 3 PTR by Gordon, B.J. 00:00 REBOUND (DEF) by Owens, Antoine Ezell Harding Eagles 47, South Fulton Red Devils 34 3rd PERIOD Play-by-Play (Page 1) HOME TEAM: South Fulton Red Devils TIME SCORE MAR VISITORS: Ezell Harding Eagles _____ 07:17 34-47 V 13 TURNOVR by Owens, Antoine STEAL by Gordon, B.J. 07:16 GOOD! JUMPER by Waycaster, Michael 07:13 36-47 V 11 ASSIST by Taylor, Justin 07:13 GOOD! JUMPER by Waycaster, Michael 06:59 38-47 V 9 06:52 38-49 V 11 GOOD! JUMPER by Terrell, Julian GOOD! JUMPER by Pearson, Trey 06:38 40-49 V 9 FOUL by Tavlor, Justin 06:38 06:23 FOUL by Davis, Erik 06:23 TURNOVR by Davis, Erik MISSED JUMPER by Pearson, Trey 06:14 06:14 BLOCK by Terrell, Julian REBOUND (OFF) by (TEAM)06:12MISSED JUMPER by Pearson, Trey06:05 06:05 BLOCK by Terrell, Julian 06:03 REBOUND (DEF) by Blackburn, A.J. FOUL by Gordon, B.J. 05:59 05:59 40-50 V 10 GOOD! FT SHOT by Blackburn, A.J. 05:59 MISSED FT SHOT by Blackburn, A.J. REBOUND (OFF) by Terrell, Julian 05:59 05:58 TURNOVR by Terrell, Julian STEAL by Jennings, Chris 05:57 MISSED 3 PTR by Taylor, Justin 05:44 05:44 REBOUND (DEF) by Henderson, Austin 05:41 MISSED JUMPER by Henderson, Austin 05:41 REBOUND (OFF) by Terrell, Julian 05:41 FOUL by Pearson, Trey 05:41 40-51 V 11 GOOD! FT SHOT by Terrell, Julian 05:41 40-52 V 12 GOOD! FT SHOT by Terrell, Julian 05:28 MISSED JUMPER by Pearson, Trey REBOUND (OFF) by Pearson, Trey 05:28 05:25 MISSED JUMPER by Pearson, Trey REBOUND (OFF) by Pearson, Trey 05:25 05:22 FOUL by Terrell, Julian
 GOOD!
 FT SHOT by Pearson, Trey
 05:22
 41-52
 V 11

 GOOD!
 FT SHOT by Pearson, Trey
 05:22
 42-52
 V 10
 05:03 MISSED JUMPER by Owens, Antoine BLOCK by Jennings, Chris 05:03 05:01 REBOUND (OFF) by Terrell, Julian 04:59 42-54 V 12 GOOD! JUMPER by Terrell, Julian GOOD! JUMPER by Pearson, Trey 04:48 44-54 V 10 04:34 44-56 V 12 GOOD! JUMPER by Terrell, Julian MISSED JUMPER by Gordon, B.J. 04:15 04:15 REBOUND (DEF) by Terrell, Julian

STEAL by Pearson, Trey	04:03 03:56 03:53 03:52			MISSED 3 PTR by Henderson, Austin REBOUND (OFF) by Blackburn, A.J. TURNOVR by Blackburn, A.J.
TURNOVR by Pearson, Trey	03:51 03:43 03:43	44-59	V 15	GOOD! 3 PTR by Shelly, J.P. ASSIST by Henderson, Austin
GOOD! LAYUP by Pearson, Trey FOUL by Pearson, Trey		46-59	V 13	
MISSED JUMPER by Pearson, Trey	03:15 02:58	46-61	V 15	GOOD! JUMPER by Shelly, J.P.
2xd DEDIOD Dian by Dian (Dago 2)	02:58			REBOUND (DEF) by Owens, Antoine
3rd PERIOD Play-by-Play (Page 2) HOME TEAM: South Fulton Red Devils	TIME	SCORE	MAR	VISITORS: Ezell Harding Eagles
MISSED 3 PTR by Tibbs, Michael	02:51 02:51 02:38	46-64	V 18	GOOD! 3 PTR by Shelly, J.P. ASSIST by Henderson, Austin
	02:38 02:32 02:32	46-66	V 20	REBOUND (DEF) by Blackburn, A.J. GOOD! JUMPER by Terrell, Julian ASSIST by Blackburn, A.J.
GOOD! FT SHOT by Pearson, Trey		47-66		FOUL by Blackburn, A.J.
GOOD! FT SHOT by Pearson, Trey	02:20 01:49 01:49	48-66	V 18	MISSED JUMPER by Russell, Matt REBOUND (OFF) by Terrell, Julian
FOUL by Jennings, Chris	01:49 01:49			GOOD! FT SHOT by Terrell, Julian
MISSED JUMPER by Jennings, Chris	01:49 01:43 01:43	48-68	V 20	GOOD! FT SHOT by Terrell, Julian BLOCK by Terrell, Julian
	01:42 01:36			REBOUND (DEF) by Henderson, Austin MISSED JUMPER by Russell, Matt
MISSED JUMPER by Gordon, B.J.	01:36 01:28 01:21	48-70	V 22	REBOUND (OFF) by Terrell, Julian GOOD! JUMPER by Terrell, Julian
FOUL by Taylor, Justin	01:21 01:17			REBOUND (DEF) by Terrell, Julian
REBOUND (DEF) by Jennings, Chris MISSED JUMPER by Taylor, Justin	00:57 00:57 00:50			MISSED 3 PTR by Owens, Antoine
FOUL by Taylor, Justin	00:50 00:45 00:45	48-72	V 24	REBOUND (DEF) by Owens, Antoine GOOD! JUMPER by Shelly, J.P.
GOOD! FT SHOT by Jennings, Chris	00:45 00:31	48-73 49-73		GOOD! FT SHOT by Shelly, J.P. FOUL by Terrell, Julian
GOOD! FT SHOT by Jennings, Chris	00:31 00:18	4973 50-73		MISSED JUMPER by Russell, Matt
REBOUND (DEF) by Taylor, Justin MISSED 3 PTR by Taylor, Justin	00:18 00:03 00:03			REBOUND (DEF) by Owens, Antoine
REBOUND (DEF) by Jennings, Chris	00:00 00:00			MISSED 3 PTR by Henderson, Austin
Ezell Harding	Eagles	73, Sou	th Fu	lton Red Devils 50
4th PERIOD Play-by-Play (Page 1) HOME TEAM: South Fulton Red Devils	TIME	SCORE		VISITORS: Ezell Harding Eagles
	07:55 07:48 07:48 07:45 07:45		V 23	MISSED JUMPER by Shelly, J.P. REBOUND (OFF) by Terrell, Julian MISSED 3 PTR by Blackburn, A.J. REBOUND (OFF) by Blackburn, A.J. MISSED JUMPER by Blackburn, A.J. REBOUND (OFF) by Terrell, Julian
	0/:42	50-75	v ∠5	GOOD! JUMPER by Terrell, Julian


07:33 53-75 V 22 GOOD! 3 PTR by Pearson, Trey 07:18 MISSED JUMPER by Terrell, Julian REBOUND (DEF) by Pearson, Trey 07:18 GOOD! JUMPER by Waycaster, Michael 07:08 55-75 V 20 ASSIST by Pearson, Trey 07:08 06:55 55-77 V 22 GOOD! JUMPER by Davis, Erik GOOD! JUMPER by Pearson, Trey 06:44 57-77 V 20 06:33 57-79 V 22 GOOD! JUMPER by Blackburn, A.J. 06:33 ASSIST by Terrell, Julian 06:20 59-79 V 20 GOOD! JUMPER by Pearson, Trey 06:08 59-81 V 22 GOOD! JUMPER by Blackburn, A.J. 06:06 TIMEOUT 30sec GOOD! 3 PTR by Pearson, Trey 05:58 62-81 V 19 05:50 TURNOVR by Davis, Erik 05:50 STEAL by Pearson, Trey TURNOVR by Pearson, Trey 05:44 05:43 STEAL by Terrell, Julian FOUL by Taylor, Justin 05:38 05:38 62-82 V 20 GOOD! FT SHOT by Blackburn, A.J. 05:38 62-83 V 21 GOOD! FT SHOT by Blackburn, A.J. MISSED JUMPER by Pearson, Trey 05:28 05:28 BLOCK by Terrell, Julian REBOUND (OFF) by Pearson, Trey 05:25 GOOD! JUMPER by Waycaster, Michael 05:22 64-83 V 19 FOUL by Blackburn, A.J. 05:22 MISSED FT SHOT by Waycaster, Michael 05:22 REBOUND (OFF) by Jennings, Chris00.22MISSED JUMPER by Jennings, Chris05:22REBOUND (OFF) by Pearson, Trey05:22GOOD! JUMPER by Pearson, Trey05:2066-83V 1705:16TURNOVR by Davis, Erik REBOUND (OFF) by Jennings, Chris 05:22 STEAL by Tibbs, Michael05:15GOOD! 3 PTR by Pearson, Trey05:0969-83 V 14 ASSIST by Gordon, B.J. 05:09 FOUL by Jennings, Chris 04:50 MISSED FT SHOT by Terrell, Julian 04:50 04:50 REBOUND (OFF) by (DEADBALL) 04:50 69-84 V 15 GOOD! FT SHOT by Terrell, Julian MISSED 3 PTR by Pearson, Trey 04:41 04:41 REBOUND (DEF) by Owens, Antoine 04:02 69-87 V 18 GOOD! 3 PTR by Davis, Erik 04:02 ASSIST by Blackburn, A.J. GOOD! JUMPER by Pearson, Trey 03:46 71-87 V 16 03:39 FOUL by Gordon, B.J. TIMEOUT TEAM 03:39 03:39 71-88 V 17 GOOD! FT SHOT by Davis, Erik 03:39 MISSED FT SHOT by Davis, Erik 03:39 REBOUND (OFF) by Owens, Antoine FOUL by Tibbs, Michael 03:01 4th PERIOD Play-by-Play (Page 2) HOME TEAM: South Fulton Red Devils TIME SCORE MAR VISITORS: Ezell Harding Eagles _____ 03:01 71-89 V 18 GOOD! FT SHOT by Davis, Erik 03:01 71-90 V 19 GOOD! FT SHOT by Davis, Erik MISSED 3 PTR by Pearson, Trey 02:49 02:49 REBOUND (DEF) by Shelly, J.P. 02:29 71-92 V 21 GOOD! JUMPER by Blackburn, A.J. 02:24 ASSIST by Davis, Erik MISSED 3 PTR by Tibbs, Michael 02:15 02:15 REBOUND (DEF) by (TEAM) FOUL by Tibbs, Michael 02:12 02:12 71-93 V 22 GOOD! FT SHOT by Davis, Erik 02:12 71-94 V 23 GOOD! FT SHOT by Davis, Erik 02:05 71-96 V 25 GOOD! JUMPER by Blackburn, A.J. 01:53 MISSED JUMPER by Gordon, B.J. 01:53 REBOUND (DEF) by Terrell, Julian 01:47 TURNOVR by Blackburn, A.J.

STEAL by Pearson, Trey	01:46	
GOOD! JUMPER by Gordon, B.J.	01:41 73-96 V 23	
ASSIST by Pearson, Trey	01:41	
	01:33 TURNOVR by Davis, Erik	
MISSED 3 PTR by Pearson, Trey	01:26	
	01:26 REBOUND (DEF) by Henderson	, Austin
FOUL by Tibbs, Michael	00:55	
	00:55 MISSED FT SHOT by Shelly,	J.P.
	00:55 REBOUND (OFF) by (DEADBALL)
	00:55 73-97 V 24 GOOD! FT SHOT by Shelly, J	.P.
GOOD! JUMPER by Pearson, Trey	00:44 75-97 V 22	
	00:44 FOUL by Goolsby, Jacob	
GOOD! FT SHOT by Pearson, Trey	00:44 76-97 V 21	
FOUL by Tibbs, Michael	00:38	
	00:27 76-98 V 22 GOOD! FT SHOT by Shelly, J	.P.
	00:41 76-99 V 23 GOOD! FT SHOT by Shelly, J	.P.
GOOD! JUMPER by Pearson, Trey	00:35 78-99 V 21	
FOUL by Tibbs, Michael	00:29	
	00:29 MISSED FT SHOT by Shelly,	J.P.
	00:29 REBOUND (OFF) by (DEADBALL)
	00:29 78-100 V 22 GOOD! FT SHOT by Shelly, J	.P.
	00:22 FOUL by Burney, Jacob	
GOOD! FT SHOT by Pearson, Trey	00:22 79-100 V 21	
MISSED FT SHOT by Pearson, Trey	00:22	
	00:22 REBOUND (DEF) by Thompson,	J.T.
	00:15 TURNOVR by Thompson, J.T.	
TURNOVR by Cobb, Clarence	00:12	
	00:09 STEAL by Thompson, J.T.	

Ezell Harding Eagles 100, South Fulton Red Devils 79

2000 Class A State Boys' Basketball Tournament March 14 - March 18, 2000 · Murphy Center - MTSU - Murfreesboro, TN





Official Basketball Box Score -- GAME TOTALS -- FINAL STATISTICS Summertown High School Eagles vs So. Fulton Red Devils 03/14/00 6:00 PM at Murphy Center, Murfreesboro, TN

______ VISITORS: Summertown High School Eagles 26-7 3-PT REBOUNDS TOT-FG FG-FGA FG-FGA FT-FTA OF DE TOT PF ## Player Name TP A TO BLK S MIN 10 Fleeman, Kasey..... * 3-10 1-4 0-0 0 0 0 7 2 5 3 0 22 2 0 2 0-2 12 Hine, Ben..... * 1-2 0 - 02 4 2 4 3 0 1 21 22 Richardson, Terry... * 3-9 0-0 0 4 4 2 3-9 9 2 0 0 0 24 34 Bosheers, Kade..... * 3-6 0-0 2-5 1 8 9 1 8 2 1 1 0 20 55 Voss, Brandon..... * 6-12 0-0 4-5 2 4 6 4 16 0 0 0 0 24 0 0 0 11 Griffin, Matthew.... 0-0 0-0 0-0 0 0 0 0 0 0 0+1 0 1 0 - 11-2 0 14 Bennett, Larry..... 0-1 1 0 0 0 0 1 20 Bergin, Lydon..... 0-0 0-0 0-0 0 0 0 1 0 0 0 0 0 1 23 Haddock, Trent..... 0-0 0-0 0 0 0 0-0 0 0 0 0 0 0 0+0-0 0-0 0-0 0 0 0 0 0 0 0 0 24 Curtis, Josh..... 0 0 +

 32 Self, Brandon.....
 0-0
 0-0
 0-0

 33 Warchak, Nathan....
 0-0
 0-0
 0-0

 0 0 0 0 0 0 0 0 0 0+0 0 0 33 Warchak, Nathan.... 1 0 0 0 0 0 0+2-41-20-00-00-00-0 0 1 1 0 5 0 40 Hughes, Chad..... 1 0 0 6 42 Fredritz, Justin.... 0 1 1 2 0 0 1 0 0 4 0 0 0 52 Powell, Lee..... 0-0 0-0 0-0 0 0 0 0 0 1 TEAM..... 1 1 5-16 7-14 Totals..... 18-44 4 21 25 20 48 10 9 1 3 124 2nd Half: 9-23 39.1% Game: 40.9% TOTAL FG% 1st Half: 9-21 42.9% DEADB 2nd Half: 1-8 12.5% Game: 31.3% 3-Pt. FG% 1st Half: 4-8 50.0% REBS F Throw % 1st Half: 3-5 60.0% 2nd Half: 4-9 44.4% Game: 50.0% 4 _____ HOME TEAM: So. Fulton Red Devils 26-2 TOT-FG 3-PT REBOUNDS FG-FGA FG-FGA FT-FTA OF DE TOT PF ## Player Name TP A TO BLK S MIN 24 Pearson, Trey..... * 9-14 1-2 2-3 1 2 3 1 21 3 2 0 2 24 34 Gordon, B.J.... * 5-5 0 7 7 0-0 1-2 3 11 3 1 0 19 1 3 50 Dame, Craig..... * 2-9 1-3 5-6 0 3 1 10 2 1 0 1 21 53 Doty, Bryan..... * 4-6 0 3 3 0-2 4-8 2 12 2 0 0 0 24 55 Nelms, Jerrod..... * 1-2 0-0 2-4 2 2 4 4 0 1 0 1 1 7 0-0 0-0 0 1 0 1 10 Cobb, Clarence..... 0-0 0 0 0 0 0 0+ 0-1 0-1 0-0 0 0 0 0 20 Tibbs, Michael..... 0 0 0 0 0 1 22 Taylor, Justin..... 0-0 0-0 0-0 0 0 0 0 0 0 0 0 0 1 30 Graves, Ryan..... 0-0 0-0 0-0 0 0 0 0 0 0 0 0 0 0+0-3 0-2 0-0 2-2 0-0 0-1 0 1 1 42 Bailey, Robert..... 0 0 0 0 0 0 8 2 5 7 3 4 1 0 0 0 44 Waycaster, Michael.. 17 0-0 0-0 0-0 0 0 0 0 0 0 0 0 51 Adams, William..... 1 52 Larson, Rick..... 0-0 0-0 0-0 0 0 0 1 0 0 0 0 0 0+3 3 TEAM..... 23-42 2-10 14-24 6 26 32 12 62 11 5 0 5 123 Totals.... TOTAL FG% 1st Half: 11-22 50.0% 2nd Half: 12-20 60.0% Game: 54.8% DEADB 3-Pt. FG% 1st Half: 0-6 0.0% 2nd Half: 2-4 50.0% Game: 20.0% REBS F Throw % 1st Half: 4-8 50.0% 2nd Half: 10-16 62.5% Game: 58.3% 2 Officials:

Technical fouls: Summertown High School Eagles-None. So. Fulton Red Devils-None. Attendance: Score by Periods 1st 2nd 3rd 4th Total Summertown High School Eagles. 14 11 9 14 - 48

So. Fulton Red Devils..... 15 11 19 17 - 62

Official Basketball Box Score -- 1st Half Summertown High School Eagles vs So. Fulton Red Devils 03/14/00 6:00 PM at Murphy Center, Murfreesboro, TN

VISITORS: Summertown High		-	5		DOID	ma							
	TOT-FG	3-PT		RE.	BOUI	NDS							
## Player Name	FG-FGA	FG-FG2	A FT-FT	A OF	DE	TOT	PF	TP	A	TO	BLK	S	MIN
10 Fleeman, Kasey *	1-6	1-3	0-0	0	0	0	1	3	1	1	0	1	16
12 Hine, Ben *	0-1	0-0	0-2	0	2	2	1	0	4	2	0	0	14
22 Richardson, Terry *	3-5	3-5	0-0	0	3	3	1	9	1	0	0	0	16
34 Bosheers, Kade *	1-2	0-0	1-1	0	4	4	1	3	1	1	0	0	15
55 Voss, Brandon *	3-6	0-0	2-2	1	3	4	1	8	0	0	0	0	16
40 Hughes, Chad	1-1	0-0	0-0	0	0	0	0	2	0	0	0	0	2
42 Fredritz, Justin	0-0	0-0	0-0	0	0	0	1	0	0	1	0	0	1
TEAM													
Totals	9-21	4-8	3-5	1	12	13	6	25	7	5	0	1	80
TOTAL FG% 1st Half: 9-21	42.9%	2nd H	Half:	0-0	0	08	Ga	me:	42.	98	DE	ADE	3
3-Pt. FG% 1st Half: 4-8	50.0%	2nd H	Half:	0-0	0	08	Ga	me:	50.	.08	R	EBS	5
F Throw % 1st Half: 3-5	60.0%	2nd H	Half:	0-0	0	.08	Ga	me:	60.	.08		1	

HOME TEAM: So. Fulton Red Devils TOT-FG 3-PT REBOUNDS ## Player Name FG-FGA FG-FGA FT-FTA OF DE TOT PF TP A TO BLK S MIN 24 Pearson, Trey..... * 5-7 0-1 0-0 1 0 1 0 10 2 0 0 1 16 34 Gordon, B.J..... * 1-1 0-0 1-2 0 2 2 1 3 0 1 0 0 11 50 Dame, Craig..... * 1-6 0-2 0-0 0 2 2 1 2 1 0 0 0 13

 24 Tearson, Hey......
 x
 0-1
 0-1
 0
 1
 0
 10
 2
 0
 0
 1
 16

 34 Gordon, B.J......
 *
 1-1
 0-0
 1-2
 0
 2
 1
 3
 0
 1
 0
 0
 11

 50 Dame, Craig......
 *
 1-6
 0-2
 0-0
 0
 2
 1
 2
 1
 0
 0
 11

 50 Dame, Craig......
 *
 1-6
 0-2
 0-0
 0
 2
 2
 1
 2
 1
 0
 0
 13

 53 Doty, Bryan.................
 *
 2-3
 0-1
 2-4
 0
 2
 2
 0
 6
 1
 0
 0
 1

 55 Nelms, Jerrod.......
 *
 0-0
 0-1
 1
 2
 1
 1
 0
 0
 0
 1
 6

 42 Bailey, Robert......
 0-3
 0-2
 0-0
 0
 1
 1
 0
 0
 0
 0
 0
 0
 1

 TeAM.......
 11-22
 0-6
 4-8</t

Technical fouls: Summertown High School Eagles-None. So. Fulton Red Devils-None. Attendance: Score by Periods 1st 2nd Total Summertown High School Eagles. 14 11 - 25 So. Fulton Red Devils...... 15 11 - 26 Official Basketball Box Score -- GAME TOTALS -- FINAL STATISTICS Lookout Valley Yellow Jackets vs So. Fulton Red Devils 03/16/00 7:00 PM at Murphy Center Murfreesboro, TN

			00 F										
VISITORS: Lookout Valley	Yellow J	ackets	32-5										
	TOT-FG	3-PT		REF	BOUN	IDS							
## Player Name	FG-FGA	FG-FGA	FT-FTA	OF	DE	TOT	\mathbf{PF}	\mathbf{TP}	A	то	BLK	S	MIN
10 Alford, Isaac *	3-12	2-8	0-0	3	2	5	2	8	5	4	0	3	32
14 Pendergrass, Jason *	3-5	1-2	0-0	1	0	1	4	7	2	1	0	4	26
30 Pointer, Sidney *	12-20	0-3	3-5	4	1	5	2	27	1	4	0	0	32
34 Watkins, James *	5-6	0-0	5-7	1	1	2	5	15	0	0	1	2	31
44 Taylor, Carlos *	7-10	0-0	0-0	3	2	5	4	14	4	5	0	2	26
12 Darby, Dakarl	0-4	0-2	0-0	0	2	2	2	0	2	1	0	0	10
24 Walker, Dacota	0-0	0-0	0-0	0	0	0	1	0	0	0	0	0	0
42 Jackson, Cardell	1-1	0-0	0-0	0	0	0	2	2	0	0	0	0	3
TEAM				1		1							
Totals	31-58	3-15	8-12	13	8	21	22	73	14	15	1	11	160
				_									
TOTAL FG% 1st Half: 12-25	48.0%	2nd Ha	alf: 19	-33	57.	6%	Ga	me:	53.	. 48	DE	ADE	3
3-Pt. FG% 1st Half: 0-5	0.0%	2nd Ha	alf: 3	-10	30.	0୫	Ga	me:	20	.0%	R	EBS	3
F Throw % 1st Half: 4-7	57.1%	2nd Ha	alf: 4	-5	80.	08	Ga	me:	66.	. 78		2	
HOME TEAM: So. Fulton Red	Devils	28-3											
	And the second second second	-											

		TOT-FG	3-PT		REF	BOUI	NDS							
##	Player Name	FG-FGA	FG-FGA	FT-FTA	OF	DE	TOT	\mathbf{PF}	TP	A	то	BLK	S	MIN
24	Pearson, Trey *	8-13	0-1	10-13	5	4	9	1	26	3	2	1	4	32
34	Gordon, B.J *	2-7	0-2	2-2	2	4	6	4	6	2	4	0	2	22
50	Dame, Craig *	2-6	0-1	2-2	0	0	0	5	6	10	4	0	1	31
53	Doty, Bryan *	6-8	0-0	5-7	4	3	7	3	17	1	4	0	1	32
55	Nelms, Jerrod *	6-9	0-3	0-0	1	0	1	2	12	0	1	0	0	24
42	Bailey, Robert	2-3	2-2	1-2	1	1	2	0	7	0	2	0	0	11
44	Waycaster, Michael	2-2	0-0	0-0	1	2	3	0	4	0	0	0	0	8
	TEAM					3	3							
	Totals	28-48	2-9	20-26	14	17	31	15	78	16	17	1	8	160
TOT	TAL FG% 1st Half: 16-28	57.1%	2nd H	alf: 12-	-20	60	. 08	Ga	me:	58.	. 38	DEZ	ADE	3
3-1	Pt. FG% 1st Half: 1-6	16.7%	2nd H	alf: 1-	-3	33.	. 38	Ga	me:	22.	.28	RI	EBS	5
F 1	Throw % 1st Half: 5-6	83.3%	2nd H	alf: 15-	-20	75	. 08	Ga	me:	76.	98	3	3	

Officials: Technical fouls: Lookout Valley Yellow Jackets-None. So. Fulton Red Devils-None. Attendance: Score by Periods 1st 2nd 3rd 4th Total Lookout Valley Yellow Jackets. 15 13 22 23 - 73 So. Fulton Red Devils...... 20 18 17 23 - 78

Official Basketball Box Score -- 1st Half Lookout Valley Yellow Jackets vs So. Fulton Red Devils

03/16/00 7:00 PM at Murphy Center Murfreesboro, TN

VISITORS: Lookout Valley					DOTR	T							
	TOT-FG	3-PT			BOUI				_				-
## Player Name			A FT-FT					TP			BLK		
10 Alford, Isaac *		0-2	0-0	2		3	0	2	2	2	0	1	16
14 Pendergrass, Jason *	1-1	0-0	0-0		-	0	1	2		1	0	2	
30 Pointer, Sidney *	6-9	0-1	1-2				1	13		-	0	0	
34 Watkins, James *	2-3	0-0	3-5		-	_	1	7		0	1	0	
44 Taylor, Carlos *	2-3	0-0	0-0	0	_		3	4		2	0	2	12
12 Darby, Dakarl	0-3	0-2	0-0	0		1	1	0		0	0	0	5
24 Walker, Dacota	0-0	0-0	0-0	0		0	1	0	0	0	0	0	C
42 Jackson, Cardell TEAM	0-0	0-0	0-0	0	0	0	0	0	0	0	0	0	2
Totals	12-25	0-5	4-7	6	3	9	8	28	5	8	1	5	80
TOTAL FG% 1st Half: 12-25	48.0%	2nd	Half:	0-0	Ο.	.0%	Ga	me:	48	.08	DE	ADI	в
3-Pt. FG% 1st Half: 0-5	0.0%	2nd	Half:	0-0	0	.08	Ga	me:	0	.08	RI	EBS	S
F Throw % 1st Half: 4-7	57.1%	2nd	Half:	0-0	0	.08	Ga	me:	57	.18	:	1	
HOME TEAM: So. Fulton Red													
	TOT-FG	3-PT		REI	BOUN	NDS							
## Player Name	FG-FGA	FG-FG	A FT-FI				\mathbf{PF}	TP	A	то	BLK	S	MIN
24 Pearson, Trey *	6-8	0-1	3-4	3	3	6	1	15	3	1	1	1	16
34 Gordon, B.J *	1-4	0-2	0-0	1	1	2	3	2	1	2	0	1	12
50 Dame, Craig *	0-3	0-1	0-0	0	0	0	2	0	3	2	0	1	16
53 Doty, Bryan *	3-5	0-0	2-2	4	3	7	2	8	1	2	0	1	16
55 Nelms, Jerrod *	3-4	0-1	0-0	0	0	0	0	6	0	1	0	0	10
42 Bailey, Robert	1-2	1-1	0-0	1	0	1	0	3	0	1	0	0	4
44 Waycaster, Michael	2-2	0-0	0-0	1	1	2	0	4	0	0	0	0	6
TEAM					1	1							
Totals	16-28	1-6	5-6	10	9	19	8	38	8	9	1	4	80
TOTAL FG% 1st Half: 16-28	57.1%	2nd	Half:	0-0	ο.	.08	Ga	me:	57.	18	DEZ	4DE	3
3-Pt. FG% 1st Half: 1-6	16.7%		Half:	0-0	Ο.	.08		me:			RI	EBS	5
F Throw % 1st Half: 5-6	83.3%	2-2	Half:	0-0	0	08	Ca		83.	20		C	

Technical fouls: Lookout Valley Yellow Jackets-None. So. Fulton Red Devils-None. Attendance: Score by Periods 1st 2nd Total Lookout Valley Yellow Jackets. 15 13 - 28 So. Fulton Red Devils..... 20 18 - 38 Official Basketball Box Score -- GAME TOTALS -- FINAL STATISTICS Cosby High School Eagles vs So. Fulton Red Devils 03/18/00 1:00 PM at Murphy Center Murfreesboro, TN

3-Pt. FG% 1st Half: 4-9 44.4% 2nd Half: 0-7 0.0% Game: 25.0% R	S MI 2 2 3 3 3 2
20 Williams, Josh * 2-5 0-0 1-3 6 6 12 4 5 2 3 1 22 Coggins, Eric * 6-14 3-7 1-2 1 0 1 3 16 0 1 0 23 Woody, Andrew * 1-6 1-4 0-1 0 4 4 4 3 0 5 0 30 Cutshaw, Josh * 2-5 0-1 3-4 4 5 9 3 7 2 9 0 33 Shults, Blake * 4-7 0-1 1-1 0 6 6 3 9 0 3 3 21 McMahan, Josh 0-1 0-1 1-1 0 6 6 3 9 0 3 3 21 McMahan, Josh 0-1 0-1 0-0 0 0 0 0 0 0 0 0 0 34 Ford, Josh 0-1 0-1 0-0 0 0 0 0 0 0 0 0 0 54 Williams, Tyler 0-2 0-0 0-0 2 0 2 0 0 0 0 0 TEAM 16-44 4-16 9-14 15 23 38 21 45 5 22 4 TOTAL FG% 1st Half: 11-27 40.7% 2nd Half: 5-17 29.4% Game: 36.4% DE 3-Pt. FG% 1st Half: 1-1 100 % 2nd Half: 0-7 0.0% Game: 25.0% R F Throw % 1st Half: 1-1 100 % 2nd Half: 8-13 61.5% Game: 64.3% HOME TEAM: So. Fulton Red Devils 29-2 TOT-FG 3-PT REBOUNDS ## Player Name FG-FGA FG-FGA FT-FTA OF DE TOT PF TP A TO BLK 24 Pearson, Trey * 7-14 1-3 8-12 1 5 6 3 23 1 4 0 34 Gordon, B.J * 3-9 0-3 1-1 3 3 6 4 7 1 1 0 54 Gardon, B.J * 3-11 0-1 1-4 1 3 4 3 7 6 2 0 55 Nelms, Jerrod * 3-11 0-1 1-4 1 3 4 3 7 6 2 0 55 Nelms, Jerrod * 4-7 2-3 0-0 3 3 6 3 10 0 1 0 10 Cobb, Clarence 0-0 0-0 0-0 0 0 0 0 0 0 0 0 22 Taylor, Justin 0-0 0-0 0-0 0 1 1 0 0 0 0 0 22 Taylor, Justin 0-1 0-0 0-0 1 1 2 1 0 0 1 1 51 Adams, William 0-1 0-1 0-0 0 0 0 0 0 0 0 0 0 0	2 2 3 3
22 Coggins, Eric * 6-14 3-7 1-2 1 0 1 3 16 0 1 0 23 Woody, Andrew * 1-6 1-4 0-1 0 4 4 4 3 3 0 5 0 30 Cutshaw, Josh * 2-5 0-1 3-4 4 5 9 3 7 2 9 0 33 Shults, Blake * 4-7 0-1 1-1 0 6 6 3 9 0 3 3 21 McMahan, Josh 0-1 0-1 1 0-0 0 0 0 0 0 0 0 0 0 0 34 Ford, Josh 0-1 0-1 0-0 0 0 0 0 0 0 0 0 0 0 54 Williams, Tyler 0-2 0-0 0-0 2 0 2 0 0 0 0 0 0 54 Williams, Tyler 16-44 4-16 9-14 15 23 38 21 45 5 22 4 TOTAL FG% 1st Half: 11-27 40.7% 2nd Half: 5-17 29.4% Game: 36.4% DE 3-Pt. FG% 1st Half: 1-27 40.7% 2nd Half: 0-7 0.0% Game: 25.0% R F Throw % 1st Half: 1-1 100 % 2nd Half: 8-13 61.5% Game: 64.3% 	3 3
23 Woody, Andrew * 1-6 1-4 0-1 0 4 4 4 3 0 5 0 30 Cutshaw, Josh * 2-5 0-1 3-4 4 5 9 3 7 2 9 0 33 Shults, Blake * 4-7 0-1 1-1 0 6 6 3 9 0 3 3 21 McMahan, Josh 1-4 0-2 3-3 2 0 2 4 5 1 1 0 34 Ford, Josh 0-1 0-1 0-0 0 0 0 0 0 0 0 0 0 54 Williams, Tyler 0-2 0-0 0-0 2 0 2 0 0 0 0 0 TEAM 16-44 4-16 9-14 15 23 38 21 45 5 22 4 TOTAL FG% 1st Half: 11-27 40.7% 2nd Half: 5-17 29.4% Game: 36.4% DE 3-Pt. FG% 1st Half: 1-1 100 % 2nd Half: 5-17 29.4% Game: 36.4% DE F Throw % 1st Half: 1-1 100 % 2nd Half: 8-13 61.5% Game: 64.3% F Throw % 1st Half: 1-1 100 % 2nd Half: 8-13 61.5% Game: 64.3% HOME TEAM: So. Fulton Red Devils 29-2 TOT-FG 3-PT REBOUNDS ## Player Name FG-FGA FG-FGA FT-FTA OF DE TOT PF TP A TO BLK 24 Pearson, Trey * 7-14 1-3 8-12 1 5 6 3 23 1 4 0 34 Gordon, B.J * 3-9 0-3 1-1 3 3 6 4 7 1 1 0 50 Dame, Craig * 0-2 0-2 5-6 1 0 1 3 5 5 1 1 53 Doty, Bryan * 3-11 0-1 1-4 1 3 4 3 7 6 2 0 55 Nelms, Jerrod * 4-7 2-3 0-0 3 3 6 3 10 0 1 0 10 Cobb, Clarence 0-0 0-0 0-0 0 0 0 0 0 0 0 0 22 Taylor, Justin 0-0 0-0 0-0 0 1 1 1 0 0 0 0 22 Taylor, Justin 0-0 0-0 0-0 0 1 1 1 0 0 0 0 22 Taylor, Justin 0-0 0-0 0-0 0 1 1 2 1 0 0 1 0 14 Maycaster, Michael 0-1 0-0 0-0 1 1 2 1 0 0 1 1 51 Adams, William 0-1 0-1 0-0 0 0 0 0 0 0 0 0 0	
30 Cutshaw, Josh * 2-5 0-1 3-4 4 5 9 3 7 2 9 0 33 Shults, Blake * 4-7 0-1 1-1 0 6 6 3 9 0 3 3 21 McMahan, Josh 1-4 0-2 3-3 2 0 2 4 5 1 1 0 34 Ford, Josh 0-1 0-1 0-0 0	5 2
33 Shults, Blake * 4-7 0-1 1-1 0 6 6 3 9 0 3 3 21 McMahan, Josh 1-4 0-2 3-3 2 0 2 4 5 1 1 0 34 Ford, Josh 0-1 0-1 0-0 0	0 3
21 McMahan, Josh $1-4$ $0-2$ $3-3$ 2 0 2 4 5 1 1 0 34 Ford, Josh $0-1$ $0-1$ $0-0$ 0	0 3
34 Ford, Josh 0-1 0-1 0-0 0<	0 1
54 Williams, Tyler 0-2 0-0 0-0 2 0 0 0 0 TEAM 16-44 4-16 9-14 15 23 38 21 45 5 22 TOTAL FG% 1st Half: 11-27 40.7% 2nd Half: 5-17 29.4% Game: 36.4% DE 3-Pt. FG% 1st Half: 4-9 44.4% 2nd Half: 0-7 0.0% Game: 25.0% R F Throw % 1st Half: 1-1 100 % 2nd Half: 8-13 61.5% Game: 64.3% HMME TeFG 3-PT REBOUNDS FG-FGA FG-FGA FG-FGA FG-FGA FG-FGA FG-FGA FG-FGA 1 1 0 34 Gordon, B.J	0
TEAM22Totals16-444-169-1415233821455224TOTAL FG% 1st Half:11-2740.7%2nd Half:5-1729.4%Game:36.4%DE3-Pt. FG% 1st Half:4-944.4%2nd Half:0-70.0%Game:25.0%RFThrow % 1st Half:1-1100 %2nd Half:8-1361.5%Game:64.3%	0
Totals $16-44$ $4-16$ $9-14$ 15 23 38 21 45 5 22 4 TOTAL FG% 1st Half: $11-27$ 40.7% $2nd$ Half: $5-17$ 29.4% Game: 36.4% DE $3-Pt.$ FG% 1st Half: $4-9$ 44.4% $2nd$ Half: $0-7$ 0.0% Game: 25.0% RFThrow % 1st Half: $1-1$ 100 $2nd$ Half: $8-13$ 61.5% Game: 64.3%	U
TOTAL FG% 1st Half: $11-27$ 40.7%2nd Half: $5-17$ 29.4%Game: 36.4 %DE3-Pt. FG% 1st Half: $4-9$ 44.4%2nd Half: $0-7$ 0.0%Game: 25.0 %RF Throw % 1st Half: $1-1$ 100 %2nd Half: $8-13$ 61.5 %Game: 64.3 %HOME TEAM: So. Fulton Red Devils $29-2$ TOT-FG $3-PT$ REBOUNDS## Player NameFG-FGA FG-FGA FT-FTA OF DE TOT PF TP A TO BLK24 Pearson, Trey	8 16
3-Pt. FG% 1st Half: 4-9 44.4% 2nd Half: 0-7 0.0% Game: 25.0% R F Throw % 1st Half: 1-1 100 % 2nd Half: 8-13 61.5% Game: 64.3% HOME TEAM: So. Fulton Red Devils 29-2 TOT-FG 3-PT REBOUNDS ## Player Name FG-FGA FG-FGA FT-FTA OF DE TOT PF TP A TO BLK 24 Pearson, Trey * 7-14 1-3 8-12 1 5 6 3 23 1 4 0 34 Gordon, B.J * 3-9 0-3 1-1 3 3 6 4 7 1 1 0 50 Dame, Craig	0 10
F Throw % 1st Half: $1-1$ 100 % $2nd$ Half: $8-13$ 61.5 %Game: 64.3 %HOME TEAM: So. Fulton Red Devils 29-2 TOT-FG 3-PTREBOUNDS## Player NameFG-FGA FG-FGA FT-FTA OF DE TOT PF TP A TO BLK24 Pearson, Trey* $7-14$ $1-3$ $8-12$ 1 5 6 3 23 1 4 0 34 Gordon, B.J* $3-9$ $0-3$ $1-1$ 3 3 6 4 7 1 0 50 Dame, Craig* $0-2$ $0-2$ $5-6$ 1 0 1 3 5 1 1 53 Doty, Bryan* $3-11$ $0-1$ $1-4$ 1 3 4 3 7 6 2 10 Cobb, Clarence $0-0$ $0-0$ 0 0 0 0 0 0 0 0 0 20 Tibbs, Michael $0-0$ $0-0$ $0-0$ 0 0 0 0 0 0 0 0 0 22 Taylor, Justin $0-0$ $0-0$ $0-0$ 0 <t< td=""><td>ADB</td></t<>	ADB
HOME TEAM: So. Fulton Red Devils $29-2$ TOT-FG $3-PT$ REBOUNDS## Player NameFG-FGA FG-FGA FT-FTA OF DE TOT PF TP A TO BLK24 Pearson, Trey* $7-14$ $1-3$ $8-12$ 1 5 6 3 23 1 4 0 34 Gordon, B.J* $3-9$ $0-3$ $1-1$ 3 3 6 4 7 1 1 0 50 Dame, Craig* $0-2$ $0-2$ $5-6$ 1 0 1 3 5 5 1 53 Doty, Bryan* $3-11$ $0-1$ $1-4$ 1 3 4 3 7 6 2 0 55 Nelms, Jerrod* $4-7$ $2-3$ $0-0$ 3 3 6 3 10 0 1 0 10 Cobb, Clarence $0-0$ $0-0$ 0 0 0 0 0 0 0 0 0 0 22 Taylor, Justin $0-0$ $0-0$ $0-0$ 0 0 0 0 0 0 0 0 0 0 44 Waycaster, Michael $0-1$ $0-0$ 0 0 0 0 0 0 0 0 0 0	EBS
TOT-FG $3-PT$ REBOUNDS##Player NameFG-FGAFG-FGAFT-FTAOFDETOTPFTPATOBLK24Pearson, Trey* $7-14$ $1-3$ $8-12$ 15632314034Gordon, B.J* $3-9$ $0-3$ $1-1$ 3364711050Dame, Craig* $0-2$ $0-2$ $5-6$ 1013551153Doty, Bryan* $3-11$ $0-1$ $1-4$ 1343762055Nelms, Jerrod* $4-7$ $2-3$ $0-0$ 33631001000<	2
TOT-FG $3-PT$ REBOUNDS##Player NameFG-FGAFG-FGAFT-FTAOFDETOTPFTPATOBLK24Pearson, Trey* $7-14$ $1-3$ $8-12$ 15632314034Gordon, B.J* $3-9$ $0-3$ $1-1$ 3364711050Dame, Craig* $0-2$ $0-2$ $5-6$ 1013551153Doty, Bryan* $3-11$ $0-1$ $1-4$ 1343762055Nelms, Jerrod* $4-7$ $2-3$ $0-0$ 3363100100010Cobb, Clarence0-0 $0-0$ $0-0$ $0-0$ 00<	
##Player Name $FG-FGA$ $FG-FGA$ $FT-FTA$ OFDETOTPFTPATOBLK24Pearson, Trey*7-141-3 $8-12$ 15632314034Gordon, B.J* $3-9$ 0-31-13364711050Dame, Craig* $0-2$ $0-2$ $5-6$ 1013551153Doty, Bryan* $3-11$ $0-1$ $1-4$ 1343762055Nelms, Jerrod* $4-7$ $2-3$ $0-0$ 33631001010Cobb, Clarence0-0 $0-0$ $0-0$ 0 000000020Tibbs, Michael0-0 $0-0$ $0-0$ 0 000000022Taylor, Justin0-0 $0-0$ $0-0$ 0 <t< td=""><td></td></t<>	
24 Pearson, Trey* 7-14 1-3 8-12 1 5 6 3 23 1 4 0 34 Gordon, B.J	S MI
34 Gordon, B.J	5 3
50 Dame, Craig * 0-2 0-2 5-6 1 0 1 3 5 5 1 1 53 Doty, Bryan * 3-11 0-1 1-4 1 3 4 3 7 6 2 0 55 Nelms, Jerrod * 4-7 2-3 0-0 3 3 6 3 10 0 1 0 10 Cobb, Clarence 0-0 0-0 0-0 0	4 2
55 Nelms, Jerrod * 4-7 2-3 0-0 3 3 6 3 10 0 1 0 10 Cobb, Clarence 0-0 0-0 0-0 0 </td <td>1 3</td>	1 3
10 Cobb, Clarence 0-0 0-0 0-0 0 <td< td=""><td>1 3</td></td<>	1 3
20 Tibbs, Michael 0-0 0-0 0-0 0 <td< td=""><td>0 1</td></td<>	0 1
22 Taylor, Justin0-00-00-0011000042 Bailey, Robert1-11-12-20000501044 Waycaster, Michael0-10-00-01121001151 Adams, William0-10-10-00000000	0 0-
42 Bailey, Robert 1-1 1-1 2-2 0 0 0 5 0 1 0 44 Waycaster, Michael 0-1 0-0 0-0 1 1 2 1 0 1 1 51 Adams, William 0-1 0-1 0-0 0 0 0 0 0 0	0 0
44 Waycaster, Michael 0-1 0-0 1 1 2 1 0 1 1 51 Adams, William 0-1 0-1 0-0 0 0 0 0 0 0 0 0	0 0-
51 Adams, William 0-1 0-1 0-0 0 0 0 0 0 0 0 0	0
	0 1
52 Larson, Rick, $0-0$ $0-0$ $0-0$ $0-0$ 0 0 0 0 0 0 0 0 0	0 0-
	0 0-
TEAM 1 1	
Totals 18-46 4-14 17-25 11 16 27 17 57 13 11 2	
TOTAL FG% 1st Half: 8-24 33.3% 2nd Half: 10-22 45.5% Game: 39.1% DE	11 16
3-Pt. FG% 1st Half: 2-9 22.2% 2nd Half: 2-5 40.0% Game: 28.6% R	
F Throw % 1st Half: 3-6 50.0% 2nd Half: 14-19 73.7% Game: 68.0%	ADB

Technical fouls: Cosby High School Eagles-None. So. Fulton Red Devils-None. Attendance: Score by Periods 1st 2nd 3rd 4th Total

Cosby High School Eagles..... 15 12 8 10 - 45 So. Fulton Red Devils..... 12 9 15 21 - 57 MVP-Trey Pearson; Sidney Pointer, Adam Asberry, James Watkins, Nathan Aaron, Bryan Doty, Eric Coggins, Josh Cutshaw, Blake Shults, B.J. Gordon Official Basketball Box Score -- 1st Half Cosby High School Eagles vs So. Fulton Red Devils 03/18/00 1:00 PM at Murphy Center Murfreesboro, TN

VISITORS: Cosby High School Eagles

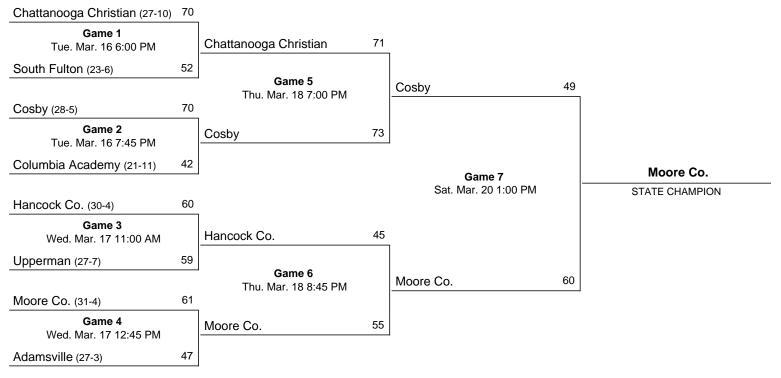
vibilet. cobby migh bene	or huged												
	TOT-FG	3-PT		RE	BOU	NDS							
## Player Name	FG-FGA	FG-FGA	FT-FT	A OF	DE	TOT	\mathbf{PF}	\mathbf{TP}	A	то	BLK	S	MIN
20 Williams, Josh *	1-2	0-0	0-0	2	2	4	2	2	2	1	1	0	12
22 Coggins, Eric *	6-11	3-6	0-0	1	0	1	0	15	0	1	0	3	16
23 Woody, Andrew *	1 - 4	1-2	0-0	0	3	З	3	3	0	3	0	3	13
30 Cutshaw, Josh *	1-2	0-0	0-0	1	2	3	0	2	1	2	0	0	16
33 Shults, Blake *	1-3	0-0	1-1	0	4	4	1	3	0	1	1	0	16
21 McMahan, Josh	1-3	0-1	0-0	2	0	2	1	2	1	0	0	0	4
54 Williams, Tyler	0-2	0-0	0-0	2	0	2	0	0	0	0	0	0	3
Totals	11-27	4-9	1-1	8	11	19	7	27	4	8	2	6	80
TOTAL FG% 1st Half: 11-27	40.7%	2nd H	alf:	0-0	0	. 08	Ga	me:	40.	78	DEZ	4DE	3
3-Pt. FG% 1st Half: 4-9	44.48	2nd H	alf:	0-0	0	. 0%	Ga	me:	44.	48	RI	EBS	5
F Throw % 1st Half: 1-1	100 %	2nd H	alf: 0	0-0	0	. 08	Ga	me:	100)	0)	

HOME TEAM: So. Fulton Red	Devils												
	TOT-FG	3-рт		REE	SOUN	1DS							
## Player Name	FG-FGA	FG-FGA	FT-FT	A OF	DE	TOT	\mathbf{PF}	\mathbf{TP}	A	то	BLK	S	MIN
24 Pearson, Trey *	3-7	0-2	2-4	0	3	з	1	8	0	3	0	3	16
34 Gordon, B.J *	2-5	0-2	0-0	1	0	1	1	4	1	1	0	1	13
50 Dame, Craig *	0-1	0-1	0-0	1	0	1	0	0	1	1	1	1	16
53 Doty, Bryan *	0-5	0-1	1-2	1	2	3	2	1	4	2	0	0	16
55 Nelms, Jerrod *	3-6	2-3	0-0	3	3	6	1	8	0	1	0	0	15
42 Bailey, Robert	0-0	0-0	0-0	0	0	0	0	0	0	1	0	0	3
44 Waycaster, Michael	0-0	0-0	0-0	0	0	0	0	0	0	0	0	0	1
TEAM				1		1							
Totals	8-24	2-9	3-6	7	8	15	5	21	6	9	1	5	80
TOTAL FG% 1st Half: 8-24	33.3%	2nd H	alf:	0-0	Ο.	08	Ga	me:	33.	. 3%	DEA	1 DE	3
3-Pt. FG% 1st Half: 2-9	22.28	2nd H	alf:	0-0	Ο.	08	Ga	me:	22.	.28	RE	EBS	5
F Throw % 1st Half: 3-6	50.0%	2nd H	alf:	0-0	Ο.	0%	Ga	me:	50.	.08	1		

Officials: Technical fouls: Cosby High School Eagles-None. So. Fulton Red Devils-None. Attendance: Score by Periods 1st 2nd Total Cosby High School Eagles..... 15 12 - 27 So. Fulton Red Devils...... 12 9 - 21

1999 Class A State Boys' Basketball Tournament March 16 - March 20, 1999 · Murphy Center - MTSU - Murfreesboro, TN





OFFICIAL NCAA BASKETBALL BOX SCORE Site: MURFREESBORO, TENNESSEE SOUTH FULTON HIGH SCHOOL (23-7) Date: March 16, 1999 Total=3-Pts Pebounds

	-TO	tal	m 3-1	Pts		r	Rel	ooui	nds-			r i		r	r		-
FULT (VISITORS)		AT									TP		A	то	BK	ST	MIN
24 PEARSON, TREY	E 5	10	2	3	2	2	0	3	3	3	14		2	1	0	3	24
52 PUCKETT, MEL	E 5 E 6	16	1	6	1	2	1	5	6	2	14		0	0	1	1	
44 HILL, MICHAEL	c 1		0	6 0	1	2 2 2	0	1	1	4	3		1	0		1	
53 DOTY, BRYAN	g 2	3	0	0	0	0	2	1					0	0	0	0	14
54 MCFARLAND, JOSH	g 6		3	7	0	0	0	0			15		2	6	0		32
22 BROWN, DEE	0				2	3 0	1 1	1 1	2 2	4	2		3			3	23
50 BRYANT, PHILLIP	0					0	1		2	1			1			0	
34 GORDON, B.J.	0			1		0							0	0	1	0	
42 BALLEY, ROBERT	0	0	0	0	0	0	0	0	0	0	0		0	0	0	0	1
40 WAYCASTER, MICHAEL																	DN
10 FORREST, BRIAN																	
20 MULCAHY, ROBBY																	1
32 DAME, CRAIG																	
51 NELMS, JASON																	
55 NELMS, JERROD																	DN
Team Totals							2	1	3					0			
TOTALS	20	50	6	18	6	9	7	14	21	20	52	2	9	12	2	10	16
		1	u		u			цт			Ll F			nd a		L	
Tot FG %: 1st Half: 11-20	5	423		21	nd I	Tali	F.				75 r					.400	
3-Pt FG %: 1st Half: 4-1											36						
FT % : 1st Half: 1-2											L4						
	- •	200						-		• / -			00				
HATTANOOGA CHRISTIAN SCHOO	DL (28-3	10)														
	-TO	tal-	π3-1	Pts			Rel	oour	nds-			1	-				

CIATIANOOGA CIINIDIIAN DEIIOO							Del						•				
CHAT (HOME)				ets				DF			mp		A	-	вк	ST	MN
CHAI (HOME)	гG	AI	гG	AI	L T	AI	OF	DF	10	PF	IP		А	10	BK	SI	
32 TRIMIEW, MARTIN f 50 McCOY, JONATHAN f 20 STANTON, AARON c 10 HOLWERDA, JASON g 14 STEINER, JOHN g 44 PETTIT, JESSE 12 ZEHNDER, JEFF 4 COURTNEY, RUSSELL 40 HENEGAR, CHRIS 24 VISSER, RYAN 30 STRUNK, MATT 34 DOWNUM, CLARK 42 GARDNER, PAUL	2 3 0 13 3 0 0 	7 5 15 7 5 2 1 	0052000	1 0 7 5 0 1 0 	3 2 1 6 0 0	34 21 62 00 	1 1 0 1 0	3 4 3 2 5 3 1 0 	4 5 4 5 4 1 0 	0 3 0	6 9 2 32 14 6 0 		02226100	2 3 5 2 1 0 0 	0 2 0 0 1 0 0 	2 1 1 0 0 0 	28 32 20 30 12 5 3 DNP DNP DNP DNP DNP
Team Totals							2	2	4					0			
TOTALS	24	43	7	14	15	20	7	24	31	12	70		13	16	3	6	160
Tot FG %: 1st Half: 14-25 3-Pt FG %: 1st Half: 6-10 FT % : 1st Half: 3- 3 OFFICIALS: Technical Fouls: none Attendance:	. (500		2r	nd H	Half	E:	10-1	L8 4	. 5 . 2 . 7 . 7	56 50 06	-18	Ga Ga Ga	ame ame ame	:	. 55 . 50 . 75	D

OFFICIAL NCAA BASKETBALL BOX SCORE - FIRST HALF SOUTH FULTON HIGH SCHOOL

Date: March 16, 1999

SOUTH FULTON HIGH SCHOOL		-TO1	tal-	-2-1	Pts			Reb	2011	nde-		Dat	e:	Ma	arci	1 10	, -	1999
FULT (VISITORS)					AT							TP		A	то	BK	ST	MN
 24 PEARSON, TREY 52 PUCKETT, MEL 44 HILL, MICHAEL 53 DOTY, BRYAN 54 MCFARLAND, JOSH 22 BROWN, DEE 50 BRYANT, PHILLIP 34 GORDON, B.J. 10 FORREST, BRIAN 20 MULCAHY, ROBBY 32 DAME, CRAIG 40 WAYCASTER, MICHAEL 42 BALLEY, ROBERT 51 NELMS, JASON 	f c g g	3 2 1 2 3 0 0 0 0 0 0 0 0 0 0	6 9 1 3 5 1 0 1 0 0 0 0 0 0	1 0 0 3 0 0 0 0 0 0 0 0 0 0 0 0	2 4 0 4 0 1 0 0 0 0 0 0 0 0 0	0 0 1 0 0 0 0 0 0 0 0 0 0 0 0 0 0 0	0 0 2 0 0 0 0 0 0 0 0 0 0 0 0 0 0 0 0 0	0 1 0 0 0 0 0 0	1 3 1 0 0 0 0 1 0 0 0 0 0 0 0	1 4 1 2 0 1 0 1 0 0 0 0 0 0 0	1 1 1 1 0 0 0 0 0 0 0 0 0 0	7 4 3 4 9 0 0 0 0 0 0 0 0 0 0		0 0 0 1 2 0 0 0 0 0 0 0 0 0 0	1 0 0 1 1 0 0 0 0 0 0 0 0 0	0 0 0 0 0 0 0 0 0 0 0 0 0 0 0 0	0 0 1 0 2 0 0 0 0 0 0 0 0 0 0 0	10 13 9 16 10 3 6
55 NELMS, JERROD	2	0	0	0	0	0	0	0	0	0	0	0		0	0	0	0	
Team Totals								1	1	2					0			
TOTALS		11	26	4	11	1	2	5	7	12	5	27][3	3	1	3	80
									I	Dead	lbal	Ll R	eb	our	nds :	: 3	., (): 1

TotFG %:1st Half:11-26.4233-PtFG %:1st Half:4-11.364FT %:1st Half:1-2.500

CHATTANOOGA CHRISTIAN SCHOOL

	COGA CHRISTIAN SCHO			al	-3-1	?ts _T	,		Ret	ooui	lds			ſ					·
CHAT	(HOME)		FG	AT	FG	AT	FT						TP		A	то	BK	ST	MN
50 McC 20 STA 10 HOI 14 STE 44 PE7 12 ZEF 4 COU 24 VIS 30 STF 34 DOW 40 HEN	COY, JONATHAN ANTON, AARON	f f g g	2 0 0 7 3 2 0 0 0 0 0 0 0 0 0	6 2 0 9 4 4 0 0 0 0 0 0 0 0	4 2 0 0 0 0 0 0 0	1 0 6 3 0 0 0 0 0 0 0 0	0 2 0 0 0 0 0 0 0 0 0	1 0 0 2 0 0 0 0 0 0 0 0 0 0	0 1 0 1 0 0 0 0 0 0 0 0	1 1 1 3 2 1 0 0 0 0 0 0 0	1 2 1 2 3 3 1 0 0 0 0 0 0	000000000000000000000000000000000000000	0 18 10 4 0 0 0 0 0 0 0		0 2 1 1 2 1 0 0 0 0 0 0 0	0 1 2 2 0 0 0 0 0 0 0 0 0 0 0 0 0 0 0	0 0 0 0 0 0 0 0 0 0 0 0 0 0	1 0 0 0 0 0 0 0 0 0 0 0 0 0	15 16 9 14 16 7 3
Теа	am Totals	1		1	1	1	1		1	0	1	1	11	1		0			
TOT	TALS		14	25	6	10	3	3	4	10	14	4	37	7	7	5	1	1	80
Tot	FG %: 1st Half: 14	-2	5	.50	50					1	Dead	lba]	Ll F	leb	our	nds	: (D, (0: 0

.

Tot FG %: 1st Half: 14-25 .560 3-Pt FG %: 1st Half: 6-10 .600 FT % : 1st Half: 3- 3 1.000

OFFICIALS: Technical Fouls: Attendance:

	r1st-	-2nd-	-TOT-	-TOT-	Tot
FULT	27				27
CHAT	37				37
L					

1998 Class A State Boys' Basketball Tournament March 18 - March 21, 1998 · Murphy Center - MTSU - Murfreesboro, TN





OFFICIAL NCAA BASKETBALL BOX SCORE

Site: Murfreesboro, Tenn Date: March 18, 1998

C	th Fulton High School (24 - 7	7)										е.					
		TC	tal-	-3-F	ts-	FT	AT	Ret	our DF	nds- To	PF	717		A	TO	ΒX	ST	MN
24 30 22 52 20 44 50 51 51 52 51 53	Lynch, Matthew Mullins, Ryan Adams, John Paul	f 3 f 1 g 6 g 6 2 1 1 2 1 0 0 0 0 0 1	3 8 2 2 5 13 5 13 5 13 5 13 5 13 5 13 5 13 6 13 7 5 13 5 10 0 0 0 0 0	0 0 0 1 0 0 0 0 0 0 0 0 0 0 0 0 0	1 0 0 2 0 0 0 0 4 1 0 0 0 0 0	0 0 3 4 11 0 0 0 1 0	0 0 3 5 14 2 0 0 2 0 0 2 0 0 2 0	1	6 2 0 6 1 4 4 1 1 0 1 0 0 0	8 2 0 7 3 8 5 2 1 0 1 0 0 0	4 0 3 1 1 3 3 1 2 1 0 0 0 0	$ \begin{array}{c} 6\\ 2\\ 15\\ 17\\ 15\\ 2\\ 4\\ 2\\ 1\\ 0\\ 2\\ 2\\ \end{array} $		0 0 5 1 1 0 0 1 0 0 0 0 0 0	$2 \\ 1 \\ 0 \\ 4 \\ 3 \\ 0 \\ 0 \\ 0 \\ 0 \\ 0 \\ 0 \\ 0 \\ 0 \\ 0$	$ 1 \\ 0 \\ 0 \\ 1 \\ 0 \\ 1 \\ 0 \\ $	$ 1 \\ 1 \\ 0 \\ 5 \\ 2 \\ 3 \\ 1 \\ 1 \\ 0 \\ 1 \\ 0 \\ $	21 5 7 30 28 21 10 12 16 4 3 1 1 1 1 1 1
	Team Totals							2	1	3	1				0			
	TOTALS	24	57	1	8	21	28	13	27	40	19	70		8	12	3	15	16
FT	t FG %: 1st Half: 12-33 Pt FG %: 1st Half: 1- 8 % : 1st Half: 6- 8 py High School (24-10)	3 · 3 ·	343 125 750 tal _T	-3-P	2r 2r	nd H nd H nd H	Ialf Ialf	Reb	2-2 0- .5-2	22 0 20 nds-	.54	0050	Г	Ga Ga	ame: ame:		. 421 . 123 . 750	5
Cos	s (HOME)	FG	AT	FG	AT	FT	AT	OF	DF	То	PF	TP	F	A	TO			-
24 40 23 34 22 33	McGaha, Michael f Webb, Josh f Coggins, Shawn G Savard, David g Rodgers, Seth g Coggins, Eric Shults, Blake	3 5 5 5 3	12 9 14 3	0 ≟0	4 7 0 6 0 2 0 0	-4	3 0 12 6 0 0 0 1			10 0 14 5 2 0 0 3	3 5 2 4 0 0 1 4	13 10	- A	2 0 0 0 0 0 0 0 1	7 4 3 4 4 4 0 1	0 0 0 0 0 0 0 0	1 0 0 0 1 0 0 0 0 0 0 0	31 15 31 12 21 5 12 12 12
44 54 14 25 35	Williams, Josh Frisbee, Kevin Williams, Tyler Anthony, Tony Bryant, Shan Sparks, Craig Cutshaw, Josh	00000		0 0 0 0 0 	0 0 1 0 0 	0 0 0 0 0 	0 0 0 0 0 0 	0 0 0 0 0 	0 0 0 0 	0 0 0 0 	1 0 0 0 	0 0 0 0 	-	0 0 0 0	0 0 0 0 	0 0 0 	000000000000000000000000000000000000000	0+
44 54 14 25 35	Frisbee, Kevin Williams, Tyler Anthony, Tony Bryant, Shan Sparks, Craig	0 0 0 0	0 0 1 0	0 0 0	0 0 1 0	0 0 0 0	0 0 0 0	0 0 0 0	0 0 0 0	0 0 0 0 5	0 0 0 	0 0 0 0 	.	0 0 0 	0 0 0 	0 0 0 	000000000000000000000000000000000000000	0+ 0+ 0+ DN
44 54 14 25 35	Frisbee, Kevin Williams, Tyler Anthony, Tony Bryant, Shan Sparks, Craig Cutshaw, Josh	0 0 0 0	0 0 1 0 0 	0 0 0 0 	0 0 1 0	0 0 0 0 	0 0 0 0 	0 0 0 0 	0 0 0 3 23	0 0 0 5 39	0 0 0 20	0 0 0		0 0 0 3	0 0 0 0 27	0 0 0 	0	0+ 0+ DN

Comments: TSSAA Boys' Class A State Tournament Quarterfinal

OFFICIAL NCAA BASKETBALL BOX SCORE - FIRST HALF South Fulton High School Dehounde

Date: March 18, 1998

South Fulton high School	т	rot	al-	-3-E	Pts-			Rel	oour	nds-					-			
SERVE VISCORE,		G	AT	EG	AT	FT	AT	OF	DE	To	PF	TP		.4	TO	Bh	51	212
<pre>24 Lynch, Matthew 30 Mullins, Ryan 40 Adams, John Paul 22 Brown, Dee 54 McFarland, Josh 52 Puckett, Melvin 20 Cude, Tim 44 Hill, Michael 34 Barclay, Greg 50 Dame, Craig 42 Bailey, Robert 51 Nelms, Jason 53 Doty, Bryan 55 Nelms, Jerrod</pre>	1	$ \begin{array}{c} 1\\1\\2\\2\\0\\2\\1\\0\\0\\0\\0\\0\\0\\0\end{array} $	4 2 1 7 6 5 1 3 5 1 0 0 0 0	0 0 0 1 0 0 0 0 0 0 0 0 0 0	1 0 0 2 0 0 0 0 4 1 0 0 0 0 0	$\begin{array}{c} 0 \\ 0 \\ 2 \\ 0 \\ 4 \\ 0 \\ 0 \\ 0 \\ 0 \\ 0 \\ 0 \\ 0 \\ 0$	0 0 2 0 6 0 0 0 0 0 0 0 0 0	2 0 1 1 4 1 1 0 0 0 0 0 0 0 0	2 2 0 4 0 3 1 1 1 0 0 0 0 0	$\begin{array}{c} 4\\ 2\\ 0\\ 5\\ 1\\ 7\\ 2\\ 2\\ 1\\ 0\\ 0\\ 0\\ 0\\ 0\\ 0\\ 0\\ 0\\ 0\\ 0\\ 0\\ 0\\ 0\\$	2 0 2 0 0 2 3 1 2 0 0 0 0 0 0	2 2 6 5 8 0 4 2 0 0 0 0 0 0		0 0 4 1 1 0 0 1 0 0 0 0 0 0 0	1 1 2 2 0 0 0 0 0 0 0 0 0 0 0 0 0	0 0 0 0 0 1 0 0 0 0 0 0 0 0	0 1 2 1 2 1 1 0 0 0 0 0 0 0	9 5 3 16 13 13 1 10 7 3
Team Totals								1	1	2					0			
TOTALS	1	2	35	1	8	6	8	11	15	26	12	31		7	8	1	8	80
									Ε)ead	lbal	ll R	ebo	und	ds:	1	L. 1	1: 2

Tot FG %: 1st Half: 12-35 .343 3-Pt FG %: 1st Half: 1-8 .125 FT % : 1st Half: 6-8 .750

Cosby High School

Cosby High School	-	1	2 1				Rot		nds-			_					
Cos (HOME)	FG	tal- AT	FG	AT	FT	AT	OF	DF	To	PF	TP		A	TO	BK	ST	MN
11McGaha, Michaelf24Webb, Joshf40Coggins, Shawnc23Savard, Davidg34Rodgers, Sethg22Coggins, Eric33Shults, Blake20Williams, Josh14Anthony, Tony25Bryant, Shan30Cutshaw, Josh35Sparks, Craig44Frisbee, Kevin54Williams, Tyler	0 3 2 0 0 0 0 0 0 0 0 0 0 0 0 0 0 0 0 0	1 3 6 7 2 2 0 1 0 0 0 0 0 0 0 0	0 0 0 0 0 0 0 0 0 0 0 0 0 0 0	1 2 0 2 0 2 0 0 0 0 0 0 0 0 0 0 0 0	2 0 2 3 0 0 0 0 0 0 0 0 0 0 0 0	3 9 3 0 0 0 0 0 0 0 0 0 0	2 0 2 1 0 0 0 0 0 0 0 0 0 0	3 6 2 1 0 0 0 0 0 0 0 0 0 0 0 0	5 0 8 3 1 0 0 1 0 0 0 0 0 0 0 0	1 4 1 0 0 1 1 0 0 0 0 0 0 0 0 0	2 0 8 7 0 0 0 0 0 0 0 0 0 0 0 0		1 0 0 0 0 0 0 0 0 0 0 0 0 0	4 3 1 2 2 0 0 1 0 0 0 0 0 0 0 0 0	0 0 0 0 0 0 0 0 0 0 0 0 0	1 0 0 0 0 0 0 0 0 0 0 0 0 0 0 0 0	16 5 16 16 9 8 4 6
Team Totals							0	1	1					0			
TOTALS	5	22	0	7	7	15	6	13	19	9	17		1	13	0	1	80
	1	!l									11 F					3,): 3
Tot FG %: 1st Half: 5- 3-Pt FG %: 1st Half: 0- FT % : 1st Half: 7- OFFICIALS: Ron Barnett,Gary Technical Fouls:	7 15	.22 .00 .46 nats	00 57	, c			· ·	15	SC	ole SI	by	19	t-2 1	tir	2	-OT-	Tot- 31 17
Attendance: Comments: TSSAA Boys' Class	A S	Stat	te 1	four	nan	nent	: Qı	lar	ter	fina	al						

OFFICIAL NCAA BASKETBALL BOX SCORE

Site: Murfreesboro, Tenn.

1st-2nd-OT-OT-Tot30 43 73

37

18

.

55

EHCS (VISITORS)	To	AT	FG	AT	FT	AT	OF	DF	То	PF	TP		A	10	BK	ST	
	2 7 6	10 10 0	1 0 1		7 7 3 0 0 0 	4 4	1 0 0 0 1	10 0 12 4 3 0 1 	0 13 4 3	0 2 2 0 0	0	-	6250100 	2 6 4 2 4 0 0 	1 0 0 0 0 	02	31 32 32 32 1 0+ DN DN DN DN
Team Totals			1				0	0	0			L		0			
	25	39	3	6	20	26	3	30	33	9	73	3	14	18	1	4	16
3-Pt FG %: 1st Half: 2- 5		542 400 567		21	nd F	lalf	••	1 - 1	15	.80	00		Ga Ga	nds ame ame ame	:	3. .64 .50 .76	1 0
Tot FG %: 1st Half: 13-24 3-Pt FG %: 1st Half: 2-5 FT % : 1st Half: 2-3 outh Fulton High School (2	4-8	400 567	2 - 1	21 21	nd H nd H	Half Half	Ret	12-1 1- 18-2	15 123 nds-	.80 1.00 .78)0)0 33		Ga Ga	ame: ame: ame:	:	.64	1 0 9
Tot FG %: 1st Half: 13-24 3-Pt FG %: 1st Half: 2- 5 FT % : 1st Half: 2- 3	4-8 To FG 3 1 0 1	400 567) tal- 1AT 13 1 1 9 20 3 3 13 3 	3-I FG 1 0 0 1 3 0 1 0 0 	21 2r AT 7 0 0 7 8 0 3 2 0 	FT 1 0 0 1 4 0 0 1 0 	AT 2 0 2 5	Ret OF 2 0 1 2 3 0 0 2 4 4 	12-1 1- 18-2	15 123 nds- To 2	. 80 . 00 . 78 PF 5 0 4 2 2 0	TP 8 2 0 4 19 2 3 13		Ga Ga Ga	ame: ame: ame:	:	. 64 . 50 . 76 . 76 . 76 . 76 . 76 . 76 . 76 . 76	1 0 9 2 2 1 2 2 2 1 2 2 2 2 1 2 2 2 2 2 2 2
Tot FG %: 1st Half: 13-24 3-Pt FG %: 1st Half: 2- 5 FT % : 1st Half: 2- 3 outh Fulton High School (2 SFHS (HOME) 24 Lynch, Matthew f 30 Mullins, Ryan f 40 Adams, John Paul c 22 Brown, Dee g 54 McFarland, Josh g 20 Cude, Tim 34 Barclay, Greg 52 Puckett, Melvin 44 Hill, Michael 42 Bailey, Robert 50 Dame, Craig 51 Nelms, Jason 53 Doty, Bryan	4-8 To FG 3 1 0 1 6 6 1 1 1 6 2 2 	400 567) tal- 1AT 13 1 1 9 20 3 3 13 3 	3-I FG 1 0 0 1 3 0 1 0 0 	21 2r AT 7 0 0 7 8 0 3 2 0 	FT 1 0 0 1 4 0 0 1 0 	AT 2 0 0 2 5 0 0 1 0 	Ret OF 2 0 1 2 3 0 0 2 4 4 	2 - 1 1 - 1 - 0 UF 0 2 0 1 3 1 0 3 2 2 	15 1 23 To 2 2 1 3 6 1 0 5 6 	.800 .78 .78 .78 .78 .78 .78 .78 .78 .78 .78	TP 82044192311344		Gá Gá Gá Gá Gá Gá Gá Gá Gá Gá Gá Gá Gá G	TO 11 10 31 20 10 	BK 0 1 0 0 0 0 0 0 0 0 0 0 0 0 0 0 0 0	. 64 . 50 . 76 . 76 . 76 . 76 . 76 . 76 . 76 . 76	1 0 9 23212 12 32212 12 12 12 12 12 12 12 12 12 12 12 12

 Tot FG %: 1st Half: 7-24
 .292
 2nd Half: 14-42
 .333
 Game: .318

 3-Pt FG %: 1st Half: 1-9
 .111
 2nd Half: 5-18
 .278
 Game: .222

 FT %: 1st Half: 3-5
 .600
 2nd Half: 4-5
 .800
 Game: .700

 EHCS

OFFICIALS: Danny Chandler, Alvin Walker, Jeb Hartne Technical Fouls: Brown, D $\frac{C(HS)}{C(HS)} = \begin{bmatrix} 26 & 10 & 16 & 25 & 500 & 500 \\ \hline 10 & 10 & 10 & 25 & 500 & 500 & 500 \\ \hline 10 & 10 & 25 & 500$ SFHS

12 OFFICIAL NCAA BASKETBALL BOX SCORE - FIRST HALF Ezell-Harding Christian School Date: March 20, 1998 Totalm3-PtsmrrReboundsmr

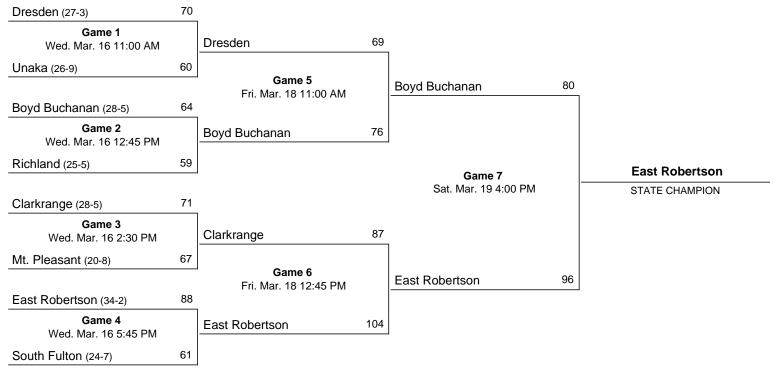
	-To	tal-	r3−1	2t S-			Ret	DOUL	nd S-	1	11 1			1	T	1	
EHCS (VISITORS)	FG	AT	FG	AT	FT					PF	TP		A	TO	BK	ST	MN
22 Shirey, Gerrod f 40 Graham, Cary f 32 McCain, Lucas c 12 Sarver, Ron g 24 Withrow, Trent g 10 Taylor, Ryan 14 Trisler, David 20 Hunt, Andy 30 Jenkins, Steven 34 Jamison, Brian 42 Jones, Jonathan 50 Polk, Andy 52 Walters, Bret 54 Budke, Mark	$ \begin{array}{c} 6 \\ 1 \\ 4 \\ 2 \\ 0 \\ 0 \\ 0 \\ 0 \\ 0 \\ 0 \\ 0 \\ 0 \\ 0 \\ 0$	$ \begin{array}{r} 1 \\ 0 \\ 3 \\ 6 \\ 5 \\ 0 \\ $	$ \begin{array}{c} 1\\0\\0\\1\\0\\0\\0\\0\\0\\0\\0\\0\\0\\0\\0\\0\\0\\0\\0\\0$	$ 1 \\ 2 \\ 1 \\ 1 \\ 0 \\ $	0 1 1 0 0 0 0 0 0 0 0 0 0 0 0 0 0 0	$\begin{array}{c} 0 \\ 2 \\ 1 \\ 0 \\ 0 \\ 0 \\ 0 \\ 0 \\ 0 \\ 0 \\ 0 \\ 0$	0 0 1 0 0 0 0 0 0 0 0 0 0 0 0	$\begin{array}{c} 7 \\ 0 \\ 5 \\ 2 \\ 1 \\ 0 \\ 0 \\ 0 \\ 0 \\ 0 \\ 0 \\ 0 \\ 0 \\ 0$	$\begin{array}{c} 7 \\ 0 \\ 2 \\ 1 \\ 0 \\ 0 \\ 0 \\ 0 \\ 0 \\ 0 \\ 0 \\ 0 \\ 0$	0 1 0 1 1 0 0 0 0 0 0 0 0 0 0 0 0	0 0 0		3 2 3 0 0 0 0 0 0 0 0 0 0 0 0 0	$ \begin{array}{c} 1\\ 1\\ 2\\ 0\\ 0\\ 0\\ 0\\ 0\\ 0\\ 0\\ 0\\ 0\\ 0\\ 0\\ 0\\ 0\\$		0 1 0 0 0 0 0 0 0 0 0 0 0 0 0 0 0	16 16 16 16 16
Team Totals							0	0	0			_		0			
TOTALS	13	24	2	5	2	3	1	15	16	3	30)	8	7	0	2	80
Tot FG %: 1st Half: 13- 3-Pt FG %: 1st Half: 2- FT % : 1st Half: 2-	5	. 5.	00					I	Dead	lba:	11 F	let	oour	nds	: (), (): 0
South Fulton High School	TEC	tal-	-3-1 FG	Pts-	FT		Rel				TP		A	ТО	BK	ST	MN
SFHS (HOME)	FG																
f Katthari f	1 1	5	0	2	1 1	2	0	0	0	1	3		0	1	0	0	16

DI IIC) (110:12)												H						
30 M 40 A 22 E 54 M 20 C 34 E 52 F 44 H 42 E 50 D 51 M 53 D	Lynch, Matthew f Mullins, Ryan f Adams, John Paul c Brown, Dee g AcFarland, Josh g Dude, Tim Barclay, Greg Puckett, Melvin Hill, Michael Bailey, Robert Dame, Craig Nelms, Jason Doty, Bryan Nelms, Jerrod	1 0	5 1 1 3 5 3 2 3 1 0	0 0 0 0 0 0 0 0 0 0 0 0 0 0 0	2 0 2 1 0 2 2 0 0 0 0 0 0 0 0 0 0	$ \begin{array}{c} 1\\ 0\\ 1\\ 1\\ 0\\ 0\\ 0\\ 0\\ 0\\ 0\\ 0\\ 0\\ 0\\ 0\\ 0\\ 0\\ 0\\$	2 0 2 1 0 0 0 0 0 0 0 0 0 0 0 0 0	0 0 1 0 0 0 0 0 0 0 0 0 0 0 0	0 2 0 1 2 0 0 3 1 0 0 0 0 0 0	0 2 1 1 2 0 0 3 2 0 0 0 0 0 0 0	1 0 2 1 1 1 0 0 0 0 0 0 0 0 0	3 2 0 1 3 2 3 2 2 0 0 0 0 0 0 0		0 1 0 1 1 1 0 0 0 0 0 0 0 0 0 0	1 0 2 0 1 0 1 0 0 0 0 0 0 0	0 1 0 0 0 0 0 0 0 0 0 0 0 0 0 0	0 1 0 2 3 0 0 0 0 0 0 0 0 0 0 0	16 7 6 13 16 10 3 7 2 	
	Team Totals							0	2	2					0				_
1	TOTALS	7	24	1	9	3	5	2	11	13	6	18		4	5	1	6	80	
FT OFFIC Techr	-Pt FG %: 1st Half: 1-	9 5	.29 .11 .60	11 00		EHH. SFA	5	10	8	5	EH	I Re b ICS THS	¥ 1s 3	qu	art	ers): 2 -Tot 30 18	

Attendance: Comments: TSSAA Class A Boys State Tournament -- Semifinal

1988 Class A State Boys' Basketball Tournament March 16 - March 19, 1988 · Vanderbilt Memorial Gym - Nashville, TN





OFFICIAL NCAA BASKETBALL BOX SCORE

Nashville, Tennessee Doie <u>3-16-88</u> and Memorial Gym

·H · · ·

VISITORS (Last Name, First)				De:	ie <u>2</u>	-16-	00	Sile	111	em	orial	- 074	<u>m</u>	•		99 Lau P 997 - 99 av
NO. SOUTH FULTON (24.8	Tob F3	FGA	G I	FGA	FT	FTA	Ca l	Det	Tet	pit	TP	A	170	SLK	S	MIN
32 BRITT, Tim 1	4	8			0	0	5	4-	9	4	8	2	3		1	
44 ST. JOHN, Shannon 1	5	8			7	1	1	0	1	4	11	1	1		2	
50 VALIGHN, Scott c	4	16			6	7	4	6	10	2	14	17	4	2	1	
22 VOWELL, Tab 9	4	9	2	2	4	4	1	4	5	1	14	2	2		1	
30 MCNEAL, Tim 9	2	11	2	6	0	0	1	1	2	2	6	1	3			
12 ROSE, Langston	0	1			0	0	2	0	2	1	0		1			
24 CONEAL, Ronnie	2	6	7	2	0	0	0	0	0	0	5	3	2			
4 HOBBS, Larry	0	2			0	0	0	1	1	1	0		1	1	2	
10 COPPER, Sean	0	0			0	0	0	0	0	1	0				7	
33 BRITTON, Brad	0	1	0	1	0	0	0	1	1	1	0		2		†	
34 LYON, Chris	1				1	2	1	0	7	D						
42 BURTON, Dale	0	· 7			\overline{o}	0	0	0	0	0	0		 -			
TEBUR ION, Parc								-								
TTAN DEDAUBIDO Gaciudad in	Totole		!!		J[2	0	2	1	<u> </u>	L	J	l]		
TEAM REBOUNDS (included in TOTALS		64-	5	11	12	lef-	in mark			17	61	10	18	3	6	
	AT A VIA MERINAL MENT		**************************************	أمدين - مري ، ، ، مريدها جو	34.	Armeteringer 14 - Conve.	Gar	riverte, interestador for ² e		7.4		Dead				
TOTAL FG %: 1st Heli <u>34</u> 3-Pt. FG %: 1st Heli <u>33</u> .	3		n <mark>d</mark> Ha nd Ha	fail f annen	50.0	Contraction of the second second	Gar			5.5			ounds		3	
FT %: 1st Helf	.0		nd He	······································	30.0	Mark	Gar			5,7						
HOME (Last Name, First)								~								
NO. EAST ROBERTSON (35-2) To: F(3	FGA	FG	Flan	[77]	FTA	0a	Def	Tot	pp	TP	A	10	BLK	S	MIN
33 GROVES, Carlus 1	10	15			-7	9	8	8	16	3	27	2	2	4	4	
23 VALIGHN, Jimbo 1	6	15	3	4	1	1	1	3	4	1	16	1	2		1	
42 BELL, Marcus a	7	8			1	1	4	7	11	3	15	2	1		2	
35 MURPHY, Neil 9	5	12	1	5	2	2	3	2	5	1	13	3	1		2	
45 COOK, Anthony g	2	8	0	interest and a second second second	2	2	0	1	1	2		7	1		2	
10 DOTSON, Tyrone	3	7	1	2	0	1	0	1	1	3	7		4		1	
52 WALL, Chris	1	2			2	2	2	0	2	-	4		har - an in a working a		1	
5 LUCAS, David	0	0								Lange ;		1	1			the large of the second day
and the second			5 _ F	1	0	0	0	0	0		Land		1		$\frac{1}{1}$	
32 GOOSTREE Phil		1			0	0	00	0		1	0		1		1	
32 GOOSTREE, Phil 34 KIRBY Joff	0	1							000	10	0		1		1	
32 GOOSTREE, Phil 34 KIRBY, Jeff					0	0	0	0	0	10	0		1			
Second Second and a second statements to an another a second	0	1		1000 a + 100 a + 100 a + 100 1000 a + 100 a + 100 a + 100 1000 a + 100 a + 100 a + 100 1000 a + 100 a + 100 a + 100 1000 a + 100 a + 100 a + 100 1000 a + 100 a + 100 a + 100 1000 a + 100 a + 100 a + 100 1000 a + 100 a + 100 a + 100 1000 a + 100 a + 100 a + 100 1000 a + 100 a + 100 a + 100 1000 a + 100 a + 100 a + 100 1000 a + 100 a + 100 a + 100 1000 a + 100 a + 100 a + 100 1000 a + 1000 1000 a + 1000 100	0	0	0	0	0	10	0		1			
Second Second and a second statements to an another a second	0	1			0	0	0	0	0	10	0		1			
Second Second and a second statements to an another a second	0	1			0	0	0	0	0	10	0					
34 KIRBY, Jeff	0	1			0	0	00	000	0	1	0				<u>,</u>	
34 KIRBY, Jeff TEAM REBOUNDS (Included in	0 0 Totals)	1			00	0	00	00	0	101	000				1	
34 KIRBY, Jeff TEAM REBOUNDS (included in TOTALS	0 0 10 10 10 10 10 10 10 10 10 10 10 10	10			00	0 9	00	0 0 3 25	0 0	1 0 1	0	for any more of	13	4	14	
34 KIRBY, Jeff TEAM REBOUNDS (included in TOTALS	0 0 Totals) 34 4.4	10		L.	00	0 1 1 19	0 0 1 19	0 0 3 25	0 0 4 44 50	1	0000	Dead	stan II	1	14	
34 KIRBY, Jeff TEAM REBOUNDS (included in TOTALS	0 0 Totals) 34 4.4	10		L.	00	0 1 1 19	0 0 1 19	0 0 3 25	0 0 4 44 50 4	1 0 1	0000	Dead	Search and a second	1	14	
34 KIRBY, Jeff TEAM REBOUNDS (included in TOTALS TOTAL FG %: 1st Half 3-PL FG %: 1st Half 2 FF %: 1st Half 7	0 0 10 10 10 10 10 10 10 10 10 10 10 10	1 0 68 2 2 2 2	nd H nd Hi nd Hi	L.	00	0 1 19 3	0 0 1 19 Gai Gai	0 0 3 25 110 110	0 0 4 44 50 4.7	10170.001.7	0000	Dea: Reb	itali unde	1	999 - 200 - 200 - 200 200 - 200 - 200 - 200 200 - 200 - 200 - 200 - 200	
34 KIRBY, Jeff TEAM REBOUNDS (included in TOTALS	0 0 10 10 10 10 10 10 10 10 10 10 10 10	1 0 68 2 2 2 2	nd H nd Hi nd Hi	L.	00	0 1 1 1 9	0 0 0 0 0 0 0 0 0 0 0 0 0 0 0 0 0 0 0	0 0 3 25 10 10 10 10 10 10 10 10 10 10 10 10 10	0 0 4 44 50 4 7	1 0 1 1 17 0.0 1.7 8.9	000	Dead Reba	ibali nunde ot	1)] [EPV-40.
34 KIRBY, Jeff TEAM REBOUNDS (included in TOTALS TOTAL FG %: 1st Half 4 3-PL FG %: 1st Half 2 FT %: 1st Half 7 OFFICIALS: Ken Dyer, Bar	0 0 10 10 10 10 10 10 10 10 10 10 10 10	1 0 68 2 2 2 2	nd H nd Hi nd Hi	L.	00	0 1 1 1 9 3	0 0 1 19 0 0 0 0 0 0 0 0 0 0 0 0 0 0 0 0	0 0 3 25 10 10 10 10 10 10 10 10 10 10 10 10 10	0 0 4 4 4 5 6 4 7 1	1 0 1 17 0,0 1.7 8.9	0 0 0 8 8 8 8 191 H. 13 - 10	Deat Reb 2-d R. 14-2	ikali nunde OT	1	07 F	519) (s).
34 KIRBY, Jeff TEAM REBOUNDS (included in TOTALS TOTAL FG %: 1st Half 4 3-FL FG %: 1st Half 2 FT %: 1st Half 7	0 0 10 10 10 10 10 10 10 10 10 10 10 10	1 0 68 2 2 2 2 2 2 2 2 2 2 2 2 2 2 2 2 2 2	nd Fi nd Fi nd Hi is	L.	00	0 1 1 1 9 3	0 0 1 19 0 0 0 0 0 0 0 0 0 0 0 0 0 0 0 0	0 0 3 25 10 10 10 10 10 10 10 10 10 10 10 10 10	0 0 4 4 4 5 6 4 7 1	1 0 1 17 0,0 1.7 8.9	000	Deat Reb 2-d R. 14-2	ikali nunde OT	1	07 F	EPV-40.

1983 Class A State Boys' Basketball Tournament March 16 - June 19, 1983 · Vanderbilt Memorial Gym - Nashville, TN

East Robertson (31-4)	64					
Game 1 Wed. Mar. 16 6:00 PM		East Robertson	70	1		
South Fulton (26-5)	60					
Goodpasture (29-4)	66	Game 5 Fri. Mar. 18 12:00 PM		East Robertson	73	
Game 2 Wed. Mar. 16 3:00 PM		Goodpasture	65			
Univ. School - JC (21-10)	61					East Robertson
Hampton (18-13)	63			Game 7 Sat. Mar. 19 5:00 PM		STATE CHAMPION
2 OT Game 3 Wed. Mar. 16 12:00 PM		Hampton	68	1		
Houston Co. (27-2)	57	Game 6				
		Fri. Mar. 18 1:30 PM		Hampton	67	
Kenton (19-11)	60					
Game 4 Wed. Mar. 16 1:30 PM		Kenton	61			
Upperman (25-9)	53					



	4													
	FICIAL NCAA BASKETE	ALL	. Box	SCOR	E C	Date	3/14/3	<u> </u>	Site MEMI	DRIAL	Gym	, NASI	IVILLO	i, Trai
No	EAST ROBERTSON		FG	FGA	FT	FTA	REB	PF	ТР	A	то	BLK	S	MIN
5		ť	4	14	5	6	5	1	13					
10	and the second	f	1				1					+		
11	JAMES SMITH	ç	10	18	2	4	4	0	22		+	+	<u> </u>	
14		g	$\frac{1}{1}$	1-10-							<u> </u>			
3		g	8	16	3	4	5	3	[9]		<u> </u>			
23			2	3	1	2	6	0	5			1		
3			2	3		$\overline{1}$	2	:2	5					
32	1	1	0	0	0	0	3	0	0			<u> </u>		
33	A REAL PROPERTY OF A REAL PROPER		0	1	0	0	4 *	4	0			1		
45		446 4***, 3*** / **** - *****	1			- <u>`</u>								
50	And a second statements of the second statement of the													
52		Wite - 18 - 19 - 19 - 19 - 19 - 19 - 19 - 19												
				1								<u>├</u> }		
				1										
- 18-12-18-18-18-18-18-18-18-18-18-18-18-18-18-	TEAM REBOUNDS (included in To	tais)	l		·	1	6		L	L	L	<u> </u>		
	TOTALS		26	55	12	117	35	10	64					
	FG %: 1st Half 600	(15	-25)	in the second seco	+ 36	7 (1)	-30) G	A CONTRACTOR OF THE OWNER	Completion of the other states of the other states of the	است من ا		L		
ION	mm 14. 4. 141-14 25.0	(1.	- 41	_ 2nd Hal	f 84.6	<u> </u>			10.6		Dead Rebo		5	
No.	SOUTH FULTON		FG	FGA	न	FTA	REB	PF	TP	A	TO	BLK	S	MIN
10	PATRICK HUBBS	f	3	9	1	2	6	2	7					
20	TONY HUBBS	1	0	5	0	0	0	.	0					
え	BRUCE GROOMS	¢	2	6	3	4	3	4	7	-				
24	STUART BLOODWORTH	g												
30	JEFF WIL HAVEKS	g									÷.,			
32	BARRY WILLIAMS		9	12	3	4	7	4	21					
34	JIMMY PIERCE													
40	HAROLD HUTCHERSON		0		0	2	1	0	0					
42	TONY PIRTLE													
44	GREG BRITTON		1		0	0		2	2					
50	ALIEN DICKERSON													
54	KEN TOLBERT		11	20	TT	2	5	3	23					
	n an						¥.							
	na na seu de la seconda de		an a sharaan a saara					i						
	TEAM REBOUNDS (Included in Tot	als)	di Africa (dana rayanga Kanana)	Lans - 1990 - 1990 - 1990 - 1990 - 1990 - 1990 - 1990 - 1990 - 1990 - 1990 - 1990 - 1990 - 1990 - 1990 - 1990 -			2			L			J.	
	TOTALS	T	26	541	8	14	25	16	60		1		T	
-anner da		- distant with the same	(9-29)	2nd Half	40.0		-25) Ga	and the second s		•	the set			
	FT %: 1st Half) (0-2)	2nd Half				me_5			Deadt Rebou	inds	7	
											3	RD. 4	LTH	
FEI	CIALS						SCORE B	Y PERIO	DS 1st La	2nd M	¢. 0	6 (d.	3 1	INAL
	CIALS:			nya manga na manganga da mag	9 10 10 10 10 10 10 10 10 10 10 10 10 10 1	influentimetro esta pe	E, ROBE	Stage - Statestation - Section	DS 1st 14.	2nd 15			11	INAL 64

.

HALFTIME STATISTICS

SCORE

FIELD GOALS MADE-ATTEMPTED/PERCENTAGE FREE THROWS MADE-ATTEMPTED/PERCENTAGE REBOUNDS

· • ·

SCORING LEADERS

EAST ROBE	RTSON
31	
15-25	60.0
1-4	25.0
15	
	and the second se

SOUTH FULTON 32 16-29 55.2 0-2 0.0 10

Smith 14 Blattemore

Williams Tolle 14

REBOUNDING LEADERS

PLAYERS WITH 3 OR MORE FOULS

Turphy apman

Williams P. Hobbs 2

1962 State Boys' Basketball Tournament

March 12 - March 17, 1962

First Round Second Round Quarterfinals Semifinals Championship 55 Summertown (24-6) OT 48 Summertown Game 1 Mon. Mar. 12 53 Obion Co. 44 Hampton Game 17 Tue. Mar. 13 9 PM Hampton (35-9) 57 Game 2 Mon. Mar. 12 Hampton Knoxville East 55 Bye 6 OT Game 25 Thu. Mar. 15 4 PM Knoxville East (30-4) Knoxville East 69 Game 3 Mon. Mar. 12 Bye Game 18 Tue. Mar. 13 7:30 PM Knoxville East 46 Treadwell (23-11) Bradley Central 62 Game 4 Mon. Mar. 12 Treadwell 65 Bye Game 29 Fri. Mar. 16 7 PM Bradley Central (30-5) Bradley Central Game 5 Mon. Mar. 12 50 Bye 61 Bradley Central Game 19 Tue. Mar. 13 2:30 PM Jackson (33-3) Game 6 Mon. Mar. 12 39 Jackson Bye Game 26 Fri. Mar. 16 2:30 PM Bradley Central 60 Nashville East (26-7) Nashville East 69 Game 7 Mon. Mar. 12 Bye Game 20 Tue. Mar. 13 4 PM Nashville East 59 Kittrell (35-2) Game 8 Mon. Mar. 12 65 Kittrell Bye Game 32 Sat. Mar. 17 8:30 PM Bradley Central STATE CHAMPION Meigs Co. (30-5) 72 Meigs Co. 87 Game 9 Mon. Mar. 12 45 Savannah 48 Meigs Co. Game 21 Wed. Mar. 14 2:30 PM South Fulton (15-14) Game 10 Mon. Mar. 12 36 South Fulton Bye Knoxville Fulton 49 Game 27 Thu. Mar. 15 7:30 PM Knoxville Fulton (21-8) Knoxville Fulton 66 Game 11 Mon. Mar. 12 Bye

Game 22 Wed. Mar. 14 4 PM Knovxille Fulton 49 Memphis Central (31-4) Game 12 Mon. Mar. 12 Memphis Central 60 Bye Game 30 Fri. Mar. 16 8:30 PM White Co. (25-5) Game 13 Mon. Mar. 12 White Co. 63 Knoxville Fulton 53 Bye White Co. 50 Game 23 Wed. Mar. 14 7:30 PM BGA (26-4) Game 14 Mon. Mar. 12 BGA 43 Bye Game 28 Thu. Mar. 15 9 PM White Co. 42 Donelson (23-4) 56 Donelson Game 15 Mon. Mar. 12 Bye Game 24 Wed. Mar. 14 9 PM Donelson 40 Happy Valley (29-8) Game 16 Mon. Mar. 12 52 Happy Valley

Consolation Contests

Bye

Mar. 17 7:00 PM Game 31 Third Place White Co. 59, Knoxville East 51 Stats



	100		• •	* *			
Melgs Co.	G	F	T	S. Fulton	G	F	T
Letner	9	0-0	18	Winston	0	0-1	0
Bowman	4	3-3	11	Isbell	3	0-0	6
Miller	9	1-3	19	Peeples	6	2-3	14
D. Wilson	9	4-5	22	Hardy	0	0-3	0
Davis	3	2-4	8	Brann	6	1-3	13
Rice	2	0-1	4	Organ	1	0-0	2
Roberts	0	0-0	0	Colley	0	1-1	1
Perkinson	0	0-0	0	Murray	0	0-1	0
J. Wilson	2	1-2	5	Fulkner	0	0-0	0
Edgeman	0	0-0	0	Hyland	0	0-0	0
Totals	38	11-18	87	Totals	16	4-12	36
Meiss Co				17 34	16	20-	-87
South Fu	lto	n		6 5	15	10-	-36