

Ravenwood High School Football Brentwood, TN



POSTSEASON HISTORY REPORT GENERATED JULY 6, 2025

Summary

Championship Record: 37-14 Appearances (16): 2024, 2023, 2022, 2021, 2020, 2019, 2018, 2017, 2016, 2015, 2014, 2013, 2008, 2006, 2005, 2004 Finals Appearances/Runners-up (5): 2005, 2006, 2014, 2015, 2019 Championships (2): 2015, 2005

Finals Appearances

Year	Class	Award	Detail
2005	Class 5A	Team Champions	(14-1)
2006	Class 5A	Team Runner-Up	(10-5)
2014	Class 6A	Team Runner-Up	(14-1)
2015	Class 6A	Team Champions	(14-1)
2019	Class 6A	Team Runner-Up	(13-2)

Awards

Year	Award	Name	Class
2015	Tennessee Titans Mr. Football Kicker of the Year	Crews Holt	

December 7 - December 7, 2024



Notes:

All times are local time. In the first and second rounds the higher seeded team hosts. In the third round and semifinals in even-numbered years the bottom team hosts. If two teams from the same region meet in the third round, the team seeded higher in the region standings shall host.




November 3 - December 2, 2023



Notes:

All times are local time. In the first and second rounds the higher seeded team shall be the host school. In the third round and semifinals in odd-numbered years the top team in each bracket shall be the host team. If two teams from the same region meet in the third round, the team seeded higher in the region standings shall host.

November 4 - December 3, 2022




Notes:

All times are local time. In the first and second rounds the higher seeded team shall be the host school. In the third round and semifinals in even-numbered years the bottom team in each bracket shall be the host team. If two teams from the same region meet in the third round, the team seeded higher in the region standings shall host.



November 5 - December 4, 2021





Notes:

All times are local time. In the first and second rounds the higher seeded team shall be the host school. In the third round and semifinals in odd-numbered years the top team in each bracket shall be the host team. If two teams from the same region meet in the third round, the team seeded higher in the region standings shall host.

November 6 - December 5, 2020



Notes:

All times are local time. In the first and second rounds the higher seeded team shall be the host school. In the third round and semifinals in even-numbered years the bottom team in each bracket shall be the host team. If two teams from the same region meet in the third round, the team seeded higher in the region standings shall host.



November 8 - December 7, 2019





Notes:

All times are local time. In the first and second rounds the higher seeded team shall be the host school. In the third round and semifinals in odd-numbered years the top team in each bracket shall be the host team. If two teams from the same region meet in the third round, the team seeded higher in the region standings shall host.

Scoring Summary (Final) Ravenwood vs Maryville (Dec. 7, 2019 at Cookeville, Tenn.)

Ravenwood (13-2) vs. Maryville (15-0) Date: Dec. 7, 2019 • Site: Cookeville, Tenn. • Stadium: Tucker Stadium Attendance:

Score by Quarters	1	2	3	4	Total
Ravenwood	7	0	0	14	21
Maryville	14	14	14	0	42

Qtr Time	Scoring Play	V-H
1st 10:08	MARYVL - Hodge, Travonis 1 yd run (Price, Corbin kick), 6-80 1:52	0 - 7
05:15	MARYVL - Chambers, Cade 1 yd run (Price, Corbin kick), 3-6 1:22	0 - 14
01:48	RVNWOOD - Mason, Andrew 28 yd pass from Garcia, Brian (Akers, Luke kick), 7-61 3:15	7 - 14
2nd 07:20	MARYVL - Maples, Ashton 11 yd pass from Chambers, Cade (Price, Corbin kick), 12-70 6:20	7 - 21
00:24	MARYVL - Chambers, Cade 33 yd run (Price, Corbin kick), 13-86 4:12	7 - 28
3rd 05:24	MARYVL - Hodge, Travonis 26 yd run (Price, Corbin kick failed), 8-76 3:28	7 - 34
02:50	MARYVL - Davis, Albert 9 yd pass from Chambers, Cade (Davis, Albert pass from Chambers, Cade), 5-39 2:25	7 - 42
4th 02:22	RVNWOOD - Garcia, Brian 5 yd run (Akers, Luke kick), 8-59 6:35	14 - 42
00:27	RVNWOOD - Briningstool 21 yd pass from Garcia, Brian (Akers, Luke kick), 6-53 1:03	21 - 42

Kickoff time: 7:07 pm • End of Game: 9:36 pm • Total elapsed time: 2:29 Officials: Referee: Tom Moore; Umpire: Jason Morgan; Linesman: Mike Blackwood; Line judge: Jeff Murphy; Back judge: Kirk Moore; Field judge: James Summers; Side judge: Kyle Pearson; Temperature: 43 • Wind: N 3 mph • Weather: Clear

Most Valuable Player: Cade Chambers, Maryville

Team Statistics (Final) Ravenwood vs Maryville (Dec. 7, 2019 at Cookeville, Tenn.)

	RVNWOO	MARYVL
FIRST DOWNS	14	20
Rushing	3	11
Passing	9	8
Penalty	2	1
NET YARDS RUSHING	42	201
Rushing Attempts	23	39
Average Per Rush	1.8	5.2
Rushing Touchdowns	1	4
Yards Gained Rushing	89	217
Yards Lost Rushing	47	16
NET YARDS PASSING	170	172
Completions-Attempts-Int	12-25-1	13-18-0
Average Per Attempt	6.8	9.6
Average Per Completion	14.2	13.2
Passing Touchdowns	2	2
TOTAL OFFENSE YARDS	212	373
Total offense plays	48	57
Average Gain Per Play	4.4	6.5
Fumbles: Number-Lost	2-2	1-1
Penalties: Number-Yards	7-46	3-40
PUNTS-YARDS	3-119	2-76
Average Yards Per Punt	39.7	38.0
Net Yards Per Punt	39.7	38.0
Inside 20	2	1
50+ Yards	0	0
Touchbacks	0	0
Fair catch	3	0
KICKOFFS-YARDS	2-116	7-246
Average Yards Per Kickoff	58.0	35.1
Net Yards Per Kickoff	35.0	22.1
Touchbacks	1	1
Fair Catch Yards	0	0
Punt returns: Number-Yards-TD	0-0-0	0-0-0
Average Per Return	0.0	0.0
Kickoff returns: Number-Yds-TD	6-71-0	1-26-0
Average Per Return	11.8	26.0
Interceptions: Number-Yds-TD	0-0-0	1-0-0
Fumble Returns: Number-Yds-TD	0-0-0	0-0-0
Miscellaneous Yards	0	0
Possession Time	22:18	25:42
1st Quarter	5:25	6:35
2nd Quarter	3:08	8:52
3rd Quarter	6:07	5:53
4th Quarter	7:38	4:22
Third-Down Conversions	3 of 9	9 of 12
Fourth-Down Conversions	2 of 2	1 of 1
Red-Zone Scores-Chances	1-2	4-4
Touchdowns	1-2	4-4
Field goals	0-2	0-4
Sacks By: Number-Yards	0-0	2-29
PAT Kicks	3-3	4-5
Field Goals	0-0	0-0
Points off turnovers	7	21

Individual Statistics (Final) Ravenwood vs Maryville (Dec. 7, 2019 at Cookeville, Tenn.)

Ravenwood

Maryville

Duching	No Coipless Not TD La Ava	Duching	No Coiplose Not TD La Ava
Rushing Rice, Antonio	No. Gain Loss Net TD Lg Avg 9 34 2 32 0 13 3.6	<u>Rushing</u> Hodge, Travonis	<u>No. Gain Loss Net TD Lg Avg</u> 17 118 6 112 2 26 6.6
Grimes, Reggie	2 19 0 19 0 15 9.5	Chambers, Cade	10 76 0 76 2 33 7.6
Pace, Connor	4 2 3 -1 0 1 -0.2	McGill, Parker	8 15 4 11 0 6 1.4
Garcia, Brian	8 34 42 -8 1 12 -1.0	Davis, Albert	1 6 0 6 0 6 6.0
Totals	23 89 47 42 1 15 1.8	Sloan, Brody	1 2 0 2 0 2 2.0
		Phillips, J.	1 0 1 -1 0 0 -1.0
		TEAM	1 0 5 -5 0 0 -5.0
		Totals	39 217 16 201 4 33 5.2
Passing	C-A-I Yds TD Long Sack	Passing	C-A-I Yds TD Long Sack
Garcia, Brian	12-25-1 170 2 35 <u>2</u>	Chambers, Cade	13-18-0 172 2 69 0
Totals	12-25-1 170 2 35 2	Totals	13-18-0 172 2 69 0
lotais		lotais	
Receiving	No. Yards TD Long	Receiving	No. Yards TD Long
Briningstool	5 65 1 21	Davis, Albert	6 114 1 69
Mason, Andrew	3 44 1 28	Hodge, Travonis	4 29 0 14
Craig, Shane	2 45 0 35	Maples, Ashton	2 19 1 11
Johnston, Ross	2 16 0 12	Shiver, Tanner	1 10 0 10
Totals	12 170 2 35	Totals	13 172 2 69
Punting		Dupting	No. Yds Avg Long In20 TB
		PLINING	
<u>v</u>	<u>No. Yds Avg Long In20 TB</u> 3 119 39 7 45 2 0	<u>Punting</u> Sloan, Brody	
Akers, Luke	NO. Yds Avg Long In20 IB 3 119 39.7 45 2 0 3 119 39.7 45 2 0	Sloan, Brody Totals	2 76 38.0 44 1 0 2 76 38.0 44 1 0
<u>v</u>	3 119 39.7 45 2 0	Sloan, Brody	2 76 38.0 44 1 0
Akers, Luke	3 119 39.7 45 2 0 3 119 39.7 45 2 0 Punt Kickoff Intercept	<u>Sloan, Brody</u> Totals	2 76 38.0 44 1 0 2 76 38.0 44 1 0 Punt Kickoff Intercept
Akers, Luke Totals Returns	3 119 39.7 45 2 0 3 119 39.7 45 2 0 Punt Kickoff Intercept No Yds Lg No Yds Lg	<u>Sloan, Brody</u> Totals <u>Returns</u>	2 76 38.0 44 1 0 2 76 38.0 44 1 0 Punt Kickoff Intercept No Yds Lg No Yds Lg No Yds Lg
Akers, Luke Totals <u>Returns</u> Andrews, Trevor	3 119 39.7 45 2 0 3 119 39.7 45 2 0 Punt Kickoff Intercept No Yds Lg No Yds Lg 0 0 0 4 43 14 0 0	<u>Sloan, Brody</u> Totals <u>Returns</u> Crowder, Drew	2 76 38.0 44 1 0 2 76 38.0 44 1 0 Punt Kickoff Intercept No Yds Lg No Yds Lg 0 0 0 0 0 1 0
Akers, Luke Totals Returns Andrews, Trevor Smitherman, Jt	3 119 39.7 45 2 0 3 119 39.7 45 2 0 Punt Kickoff Intercept No Yds Lg No Yds Lg 0 0 0 4 43 14 0 0 0 0 0 2 28 19 0 0 0	<u>Sloan, Brody</u> Totals <u>Returns</u> Crowder, Drew Davis, Albert	2 76 38.0 44 1 0 2 76 38.0 44 1 0 Punt Kickoff Intercept No Yds Lg No Yds Lg 0 0 0 0 1 0 0 0 0 1 2 0 0 0 1 2 1 2
Akers, Luke Totals <u>Returns</u> Andrews, Trevor	3 119 39.7 45 2 0 3 119 39.7 45 2 0 Punt Kickoff Intercept No Yds Lg No Yds Lg 0 0 0 4 43 14 0 0	<u>Sloan, Brody</u> Totals <u>Returns</u> Crowder, Drew	2 76 38.0 44 1 0 2 76 38.0 44 1 0 Punt Kickoff Intercept No Yds Lg No Yds Lg 0 0 0 0 0 1 0
Akers, Luke Totals Returns Andrews, Trevor Smitherman, Jt	3 119 39.7 45 2 0 3 119 39.7 45 2 0 Punt Kickoff Intercept No Yds Lg No Yds Lg 0 0 0 4 43 14 0 0 0 0 0 2 28 19 0 0 0	<u>Sloan, Brody</u> Totals <u>Returns</u> Crowder, Drew Davis, Albert	2 76 38.0 44 1 0 2 76 38.0 44 1 0 Punt Kickoff Intercept No Yds Lg No Yds Lg 0 0 0 0 1 0 0 0 0 1 2 0 0 0 1 2 1 2
Akers, Luke Totals <u>Returns</u> Andrews, Trevor <u>Smitherman, Jt</u> Totals <u>Field goals</u>	3 119 39.7 45 2 0 3 119 39.7 45 2 0 Punt Kickoff Intercept No Yds Lg No Yds Lg 0 0 0 4 43 14 0 0 0 0 0 2 28 19 0 0 0 0 0 0 6 71 19 0 0 0 Qtr Time Dist Result	<u>Sloan, Brody</u> Totals <u>Returns</u> Crowder, Drew <u>Davis, Albert</u> Totals <u>Field goals</u>	2 76 38.0 44 1 0 2 76 38.0 44 1 0 Punt Kickoff Intercept No Yds Lg No Yds Lg 0 0 0 0 1 0 0 0 0 0 1 26 26 0 0 0 0 0 1 26 26 1 0 0 0 0 0 1 26 26 1 0 0 0 0 0 1 26 26 1 0 0 0 0 0 1 26 26 1 0 0 0 0 0 1 26 26 1 0 0 0 0 0 1 26 26 1 0 0
Akers, Luke Totals Returns Andrews, Trevor Smitherman, Jt Totals Field goals Kickoffs	3 119 39.7 45 2 0 3 119 39.7 45 2 0 Punt Kickoff Intercept No Yds Lg No Yds Lg No Yds Lg 0 0 0 4 43 14 0 0 0 0 0 0 2 28 19 0 0 0 0 0 0 6 71 19 0 0 0 0 0 0 6 71 19 0 0 0 0 0 155 Result No. Yards Avg TB OB	Sloan, Brody Totals Returns Crowder, Drew Davis, Albert Totals Field goals Kickoffs	2 76 38.0 44 1 0 2 76 38.0 44 1 0 Punt Kickoff Intercept No Yds Lg No Yds Lg 0 0 0 0 1 0 0 0 0 0 1 26 26 0 0 0 0 0 1 26 26 1 0 0 0 0 0 1 26 26 1 0 0 0 0 0 1 26 26 1 0 0 0 0 0 1 26 26 1 0 0 0 0 0 1 26 26 1 0 0 0 0 1 26 26 1 0 0 0 1 1 1 1 1 1 1 1 0 1 1 1<
Akers, Luke Totals <u>Returns</u> Andrews, Trevor <u>Smitherman, Jt</u> Totals <u>Field goals</u>	3 119 39.7 45 2 0 3 119 39.7 45 2 0 Punt Kickoff Intercept No Yds Lg No Yds Lg 0 0 0 4 43 14 0 0 0 0 0 2 28 19 0 0 0 0 0 0 6 71 19 0 0 0 Qtr Time Dist Result	<u>Sloan, Brody</u> Totals <u>Returns</u> Crowder, Drew <u>Davis, Albert</u> Totals <u>Field goals</u>	2 76 38.0 44 1 0 2 76 38.0 44 1 0 Punt Kickoff Intercept No Yds Lg No Yds Lg 0 0 0 0 1 0 0 0 0 0 1 26 26 0 0 0 0 0 1 26 26 1 0 0 0 0 0 1 26 26 1 0 0 0 0 0 1 26 26 1 0 0 0 0 0 1 26 26 1 0 0 0 0 0 1 26 26 1 0 0 0 0 0 1 26 26 1 0 0
Akers, Luke Totals Returns Andrews, Trevor Smitherman, Jt Totals Field goals Kickoffs	3 119 39.7 45 2 0 3 119 39.7 45 2 0 Punt Kickoff Intercept No Yds Lg No Yds Lg No Yds Lg 0 0 0 4 43 14 0 0 0 0 0 0 2 28 19 0 0 0 0 0 0 6 71 19 0 0 0 0 0 0 6 71 19 0 0 0 0 0 155 Result No. Yards Avg TB OB	Sloan, Brody Totals Returns Crowder, Drew Davis, Albert Totals Field goals Kickoffs Orren, Seth All-purpose	2 76 38.0 44 1 0 2 76 38.0 44 1 0 Punt Kickoff Intercept No Yds Lg No Yds Lg 0 0 0 0 1 0 0 0 0 0 1 26 26 0 0 0 0 0 1 26 26 1 0 0 0 0 0 1 26 26 1 0 0 0 0 0 1 26 26 1 0 0 0 0 0 1 26 26 1 0 0 0 0 0 1 26 26 1 0 0 0 0 0 1 26 26 1 0 0 0 1 26 35.1 1 0 0 0 1 1 0 <t< td=""></t<>
Akers, Luke Totals Returns Andrews, Trevor Smitherman, Jt Totals Field goals Kickoffs Akers, Luke	3 119 39.7 45 2 0 3 119 39.7 45 2 0 Punt Kickoff Intercept No Yds Lg No Yds Lg 0 0 0 4 43 14 0 0 0 0 0 2 28 19 0 0 0 0 0 0 6 71 19 0 0 0 Qtr Time Dist Result	Sloan, Brody Totals Returns Crowder, Drew Davis, Albert Totals Field goals Kickoffs Orren, Seth	2 76 38.0 44 1 0 2 76 38.0 44 1 0 Punt Kickoff Intercept No Yds Lg No Yds Lg 0 0 0 0 1 0 0 0 0 0 1 26 26 0 0 0 0 0 1 26 26 1 0 0 0 0 0 1 26 26 1 0 0 0 0 0 1 26 26 1 0 0 0 0 0 1 26 26 1 0 0 0 0 0 1 26 26 1 0 0 0 0 0 1 26 26 1 0 0 0 1 26 35.1 1 0 0 0 0 1 0 <t< td=""></t<>
Akers, Luke Totals Returns Andrews, Trevor Smitherman, Jt Totals Field goals Kickoffs Akers, Luke All-purpose	3 119 39.7 45 2 0 3 119 39.7 45 2 0 Punt Kickoff Intercept No Yds Lg No Yds Lg 0 0 0 4 43 14 0 0 0 0 0 2 28 19 0 0 0 0 0 0 6 71 19 0 0 0 Qtr Time Dist Result	Sloan, Brody Totals Returns Crowder, Drew Davis, Albert Totals Field goals Kickoffs Orren, Seth All-purpose Davis, Albert Hodge, Travonis	2 76 38.0 44 1 0 2 76 38.0 44 1 0 Punt Kickoff Intercept No Yds Lg No Yds Lg 0 0 0 0 1 0 0 0 0 0 0 1 0 0 0 0 0 0 1 26 26 0 0 0 0 0 0 1 26 26 1 0 0 0 0 0 1 26 26 1 0 0 0 0 0 1 26 26 1 0 0 0tr Time Dist Result No. No. Yards Avg TB OB 7 246 35.1 1 0 No No No No Run Rcv KR PR IR Total No No No
Akers, Luke Totals Returns Andrews, Trevor Smitherman, Jt Totals Field goals Kickoffs Akers, Luke All-purpose Briningstool	3 119 39.7 45 2 0 3 119 39.7 45 2 0 Punt Kickoff Intercept No Yds Lg No Yds Lg 0 0 0 4 43 14 0 0 0 0 0 2 28 19 0 0 0 0 0 0 6 71 19 0 0 0 Qtr Time Dist Result	Sloan, Brody Totals Returns Crowder, Drew Davis, Albert Totals Field goals Kickoffs Orren, Seth All-purpose Davis, Albert	2 76 38.0 44 1 0 2 76 38.0 44 1 0 Punt Kickoff Intercept No Yds Lg No Yds Lg 0 0 0 0 1 0 0 0 0 0 0 1 0 0 0 0 0 0 1 26 26 0 0 0 0 0 0 1 26 26 1 0 0 0 0 0 1 26 26 1 0 0 0 0 0 1 26 26 1 0 0 0 0 0 1 26 35.1 1 0 0 0 Run Rcv KR PR IR Total 6 114 26 0 0 146

FUMBLES: Ravenwood-Garcia, Brian 2-2. Maryville-Phillips, J. 1-1.

Defensive Statistics (Final) Ravenwood vs Maryville (Dec. 7, 2019 at Cookeville, Tenn.)

# Ravenwood	Solo	Ast	Total	Sacks-Yds	TFL-Yds	FF	FR-Yds	Int-Yds	BrUp	Blks	QBH
14 Grimes, Reggie	4	4	6.0	-	0.5-2	-	-	-	-	-	-
45 Colson, E.	4	4	6.0	-	-	-	-	-	-	-	-
44 Smith, Jordan	4	2	5.0	-	1.5-5	-	-	-	-	-	1
53 Barton, Graham	4	1	4.5	-	0.5-2	-	-	-	2	-	-
23 Dawson, Myles	2	5	4.5	-	-	-	-	-	-	-	-
47 Miller, Avery	1	7	4.5	-	0.5-1	-	-	-	-	-	-
1 Moorman, G.	3	1	3.5	-	-	-	-	-	-	-	-
28 Fisher, Jackson	3	0	3.0	-	-	-	-	-	-	-	-
26 Severance, Ben	2	1	2.5	-	-	-	-	-	-	-	-
21 Gatlin, Ian	2	1	2.5	-	-	-	-	-	-	-	-
25 Rice, Bryan	1	0	1.0	-	-	-	-	-	-	-	-
24 Creech, John	1	0	1.0	-	-	-	-	-	-	-	-
52 Davis, Richard	0	1	0.5	-	-	-	1-0	-	-	-	-
19 Molette, Lee	0	1	0.5	-	-	-	-	-	-	-	-
Totals	31	28	45.0	0.0-0	3.0-10	0	1-0	0-0	2	0	1
# Maryville	Solo			Sacks-Yds	TFL-Yds		FR-Yds	Int-Yds	BrUp	Blks	QBH
23 Shelton, Mason	6	2	7.0	Sacks-Yds 2.0-29	TFL-Yds 2.0-29	FF 1	FR-Yds 1-0	Int-Yds -	BrUp -	Blks -	QBH -
23 Shelton, Mason 26 Orren, Seth	6 4		7.0 5.5					Int-Yds - -	BrUp - -	Blks -	<u>QBH</u> - -
23 Shelton, Mason 26 Orren, Seth 13 Jett, Jackson	6 4 3	2	7.0 5.5 3.5	2.0-29			1-0 - -	Int-Yds - - -	BrUp - -	Blks - -	<u>QBH</u> - -
23 Shelton, Mason 26 Orren, Seth 13 Jett, Jackson 17 Burchfield, Lou	6 4 3 2	2 3	7.0 5.5 3.5 3.0	2.0-29				Int-Yds - - - -	BrUp - - 1	Blks - - -	<u>OBH</u> - - -
23 Shelton, Mason 26 Orren, Seth 13 Jett, Jackson 17 Burchfield, Lou 30 Myers, William	6 4 3	2 3 1	7.0 5.5 3.5 3.0 2.5	2.0-29	2.0-29 - -		1-0 - -	<u>Int-Yds</u> - - - - -	- - -	BIks - - - -	<u>QBH</u> - - - -
23 Shelton, Mason 26 Orren, Seth 13 Jett, Jackson 17 Burchfield, Lou 30 Myers, William 80 Cox, Michael	6 4 3 2	2 3 1 2	7.0 5.5 3.5 3.0 2.5 2.0	2.0-29 - - -	2.0-29 - -		1-0 - -	Int-Yds - - - - - - -	- - -	BIks - - - - - -	<u>QBH</u> - - - - -
 23 Shelton, Mason 26 Orren, Seth 13 Jett, Jackson 17 Burchfield, Lou 30 Myers, William 80 Cox, Michael 1 Burks, Dj 	6 4 3 2 2 2 2 1	2 3 1 2 1	7.0 5.5 3.5 3.0 2.5 2.0 1.5	2.0-29 - - - -	2.0-29 - - 1.0-1 - - -		1-0 - -	Int-Yds - - - - - - - - - -	- - -	BIks - - - - - - - -	<u>QBH</u> - - - - - -
23 Shelton, Mason 26 Orren, Seth 13 Jett, Jackson 17 Burchfield, Lou 30 Myers, William 80 Cox, Michael	6 4 3 2 2 2	2 3 1 2 1 0	7.0 5.5 3.5 2.5 2.0 1.5 1.5	2.0-29 - - - -	2.0-29 - - 1.0-1 - - - 1.0-2		1-0 - -	Int-Yds - - - - - - - - - - - - -	- - -	Blks 	<u>QBH</u> - - - - - - - - -
 23 Shelton, Mason 26 Orren, Seth 13 Jett, Jackson 17 Burchfield, Lou 30 Myers, William 80 Cox, Michael 1 Burks, Dj 32 Braden, Zach 45 Ensley, Ethan 	6 4 3 2 2 2 1 1 1	2 3 1 2 1 0 1	7.0 5.5 3.5 3.0 2.5 2.0 1.5 1.5 1.5	2.0-29 - - - -	2.0-29 - - 1.0-1 - - -		1-0 - -	Int-Yds - - - - - - - - - - - - - - - - - -	- - -	Blks 	<u>QBH</u> - - - - - - - - - - - -
 23 Shelton, Mason 26 Orren, Seth 13 Jett, Jackson 17 Burchfield, Lou 30 Myers, William 80 Cox, Michael 1 Burks, Dj 32 Braden, Zach 45 Ensley, Ethan 28 Garner, Brock 	6 4 3 2 2 2 2 1 1	2 3 1 2 1 0 1 1	7.0 5.5 3.5 3.0 2.5 2.0 1.5 1.5 1.5 1.0	2.0-29 - - - -	2.0-29 - - 1.0-1 - - - 1.0-2		1-0 - -	Int-Yds - - - - - - - - - - - - - - - - - - -	- - -	Blks - - - - - - - - - - - - - - - - - - -	QBH - - - - - - - - - - - - - - - - - - -
 23 Shelton, Mason 26 Orren, Seth 13 Jett, Jackson 17 Burchfield, Lou 30 Myers, William 80 Cox, Michael 1 Burks, Dj 32 Braden, Zach 45 Ensley, Ethan 	6 4 3 2 2 2 1 1 1	2 3 1 2 1 0 1 1 1	7.0 5.5 3.5 3.0 2.5 2.0 1.5 1.5 1.5	2.0-29 - - - -	2.0-29 - - 1.0-1 - - - 1.0-2		1-0 - -	Int-Yds - - - - - - - - - - - - - - - - - - -	- - -	Blks - - - - - - - - - - - - - - - - - - -	QBH - - - - - - - - - - - - - - - - - - -
 23 Shelton, Mason 26 Orren, Seth 13 Jett, Jackson 17 Burchfield, Lou 30 Myers, William 80 Cox, Michael 1 Burks, Dj 32 Braden, Zach 45 Ensley, Ethan 28 Garner, Brock 	6 4 3 2 2 2 1 1 1 1 1	2 3 1 2 1 0 1 1 1 1 0	7.0 5.5 3.5 3.0 2.5 2.0 1.5 1.5 1.5 1.0	2.0-29 - - - -	2.0-29 - - 1.0-1 - - - 1.0-2		1-0 - -	Int-Yds	- - -	Blks - - - - - - - - - - - - - - - - - - -	QBH - - - - - - - - - - - - - - - - - - -
 23 Shelton, Mason 26 Orren, Seth 13 Jett, Jackson 17 Burchfield, Lou 30 Myers, William 80 Cox, Michael 1 Burks, Dj 32 Braden, Zach 45 Ensley, Ethan 28 Garner, Brock 20 Rouse, Caleb 	6 4 3 2 2 2 1 1 1 1 1 1	2 3 1 2 1 0 1 1 1 1 0 0	7.0 5.5 3.5 3.0 2.5 2.0 1.5 1.5 1.5 1.0 1.0 1.0 0.5	2.0-29 - - - -	2.0-29 - - 1.0-1 - - - 1.0-2		1-0 - -	Int-Yds	- - - 1 - - - - - -	Blks - - - - - - - - - - - - - - - - - - -	QBH - - - - - - - - - - - - - - - - - - -
 23 Shelton, Mason 26 Orren, Seth 13 Jett, Jackson 17 Burchfield, Lou 30 Myers, William 80 Cox, Michael 1 Burks, Dj 32 Braden, Zach 45 Ensley, Ethan 28 Garner, Brock 20 Rouse, Caleb 85 Brooks, Matthew 12 Shiver, Tanner 50 Peek, Colton 	6 4 3 2 2 2 1 1 1 1 1 1 0	2 3 1 2 1 0 1 1 1 0 0 2	7.0 5.5 3.5 3.0 2.5 2.0 1.5 1.5 1.5 1.0 1.0 1.0 0.5 0.5	2.0-29 - - - -	2.0-29 - - 1.0-1 - - - 1.0-2		1-0 - -	Int-Yds	- - - - - - - - - - 1	Blks - - - - - - - - - - - - - - - - - - -	QBH - - - - - - - - - - - - - - - - - - -
 23 Shelton, Mason 26 Orren, Seth 13 Jett, Jackson 17 Burchfield, Lou 30 Myers, William 80 Cox, Michael 1 Burks, Dj 32 Braden, Zach 45 Ensley, Ethan 28 Garner, Brock 20 Rouse, Caleb 85 Brooks, Matthew 12 Shiver, Tanner 	6 4 3 2 2 2 1 1 1 1 1 1 0 0	2 3 1 2 1 0 1 1 1 0 0 2 1	7.0 5.5 3.5 3.0 2.5 2.0 1.5 1.5 1.5 1.0 1.0 1.0 0.5	2.0-29 - - - -	2.0-29 - - 1.0-1 - - - 1.0-2		1-0 - -	Int-Yds - - - - - - - - - - - - - - - - - - -	- - - - - - - - - - 1	Blks - - - - - - - - - - - - - - - - - - -	

Drive Chart (By Team) (Final) Ravenwood vs Maryville (Dec. 7, 2019 at Cookeville, Tenn.)

			Drive	e Starteo	k		Dri	ve E	Ended		Consu	med
Team	Qtr	Spot	Time	Obta	ined	Spot	Time	F	How lost		PI - Yds	TOP
RVNWO	1st	R32	10:03	Kick	off	R33	08:51		Punt		3 - 1	1:12
RVNWO		R17	07:18	Punt		R06	06:37		Fumble		2 - (11)	0:41
RVNWO		R39	05:03	Kick	off	MOO	01:48	*	*TOUCHDO	ΝN	7 - 61	3:15
RVNWO	2nd	R32	07:14	Kick	off	R41	04:36		Punt		6 - 9	2:38
RVNWO		R40	00:16	Kick	off	M41	00:00		End of half		3 - 19	0:16
RVNWO	3rd	R50	11:55	Kick	off	M24	08:52		Fumble		8 - 26	3:03.
RVNWO		R20	05:24	Kick	off	R20	05:15		Interception	n	2 - 0	0:09
RVNWO		R37	02:14	Kick	off	R43	00:00		Punt		3 - 6	2:14
RVNWO	4th	R41	08:57	Punt		MOO	02:22	*	*TOUCHDO	ΝN	8 - 59	6:35.
RVNWO		R47	01:30	Fum	ble	MOO	00:27	*	*TOUCHDO	ΝN	6 - 53	1:03
				1st	2nd	3rc	4	th	1st	2nd	b	
Rave	enwoo	d		Qtr	Qtr	Qtr	· C	2tr	Half	Hal	f Tota	1
Time	of pos	sessio	n	05:25	03:08	06:0	7 07	: 38	08:33	13:4	15 22:1	8
3rd c	lown c	onvers	ions	0-2	2-3	0-2	1	-2	2-5	1-4	l 3-9	
Avera	age fie	ld posi	tion	R29	R36	R35	5 R	44	R32	R39	9 R35	1
4th d	lown c	onvers	ions	1-1	0-0	0-0	1	-1	1-1	1-1	2-2	
			Drive	e Starteo	k		Dri	ve E	Ended		Consu	med
Team	Qtr	Spot	Time	Obta	ined	Spot	Time	ŀ	How lost		PI - Yds	TOP
MARYVL	1st	M20	12:00	Kick	off	R00	10:08	*	*TOUCHDO	ΝN	6 - 80	1:52.
MARYVL		M31	08:51	Punt		M39	07:18		Punt		3 - 8	1:33
		DO6	06.27	Eum	hlo	DOO	$OE \cdot 1E$	*		A/NI	2 6	1.22

	10120	12.00	RIGROTT	1.00	10.00	10001100111	0 00	1.02.
MARYVL	M31	08:51	Punt	M39	07:18	Punt	3 - 8	1:33
MARYVL	R06	06:37	Fumble	R00	05:15	*TOUCHDOWN	3 - 6	1:22 .
MARYVL	M30	01:40	Kickoff	R00	07:20	*TOUCHDOWN	12 - 70	6:20.
MARYVL 2nd	M14	04:36	Punt	R00	00:24	*TOUCHDOWN	13 - 86	4:12
MARYVL 3rd	M24	08:52	Fumble	R00	05:24	*TOUCHDOWN	8 - 76	3:28
MARYVL	R39	05:15	Interception	R00	02:50	*TOUCHDOWN	5 - 39	2:25 .
MARYVL 4th	M19	12:00	Punt	M27	08:57	Punt	4 - 8	3:03
MARYVL	M48	02:20	Kickoff	R47	01:30	Fumble	2 - 5	0:50
MARYVL	M49	00:25	Kickoff	M44	00:00	End of half	1 - (5)	0:25
							-	

	1st	2nd	3rd	4th	1st	2nd	
Maryville	Qtr	Qtr	Qtr	Qtr	Half	Half	Total
Time of possession	06:35	08:52	05:53	04:22	15:27	10:15	25:42
3rd down conversions	3-4	5-6	1-1	0-1	8-10	1-2	9-12
Average field position	M43	M14	M42	M38	M37	M40	M39
4th down conversions	0-0	1-1	0-0	0-0	1-1	0-0	1-1

Drive Chart (By Quarter) (Final) Ravenwood vs Maryville (Dec. 7, 2019 at Cookeville, Tenn.)

			Drive St	arted		Drive	e Ended	Consum	ned
Team	Qtr	Spot	Time	Obtained	Spot	Time	How lost	PI - Yds	TOP
MARYVL	1st	M20	12:00	Kickoff	R00	10:08	*TOUCHDOWN	6 - 80	1:52.
RVNWO		R32	10:03	Kickoff	R33	08:51	Punt	3 - 1	1:12
MARYVL		M31	08:51	Punt	M39	07:18	Punt	3 - 8	1:33
RVNWO		R17	07:18	Punt	R06	06:37	Fumble	2 - (11)	0:41
MARYVL		R06	06:37	Fumble	R00	05:15	*TOUCHDOWN	3 - 6	1:22.
RVNWO		R39	05:03	Kickoff	MOO	01:48	*TOUCHDOWN	7 - 61	3:15
MARYVL		M30	01:40	Kickoff	R00	07:20	*TOUCHDOWN	12 - 70	6:20.
RVNWO	2nd	R32	07:14	Kickoff	R41	04:36	Punt	6 - 9	2:38
MARYVL		M14	04:36	Punt	R00	00:24	*TOUCHDOWN	13 - 86	4:12
RVNWO		R40	00:16	Kickoff	M41	00:00	End of half	3 - 19	0:16
RVNWO	3rd	R50	11:55	Kickoff	M24	08:52	Fumble	8 - 26	3:03 .
MARYVL		M24	08:52	Fumble	R00	05:24	*TOUCHDOWN	8 - 76	3:28
RVNWO		R20	05:24	Kickoff	R20	05:15	Interception	2 - 0	0:09
MARYVL		R39	05:15	Interception	R00	02:50	*TOUCHDOWN	5 - 39	2:25.
RVNWO		R37	02:14	Kickoff	R43	00:00	Punt	3 - 6	2:14
MARYVL	4th	M19	12:00	Punt	M27	08:57	Punt	4 - 8	3:03
RVNWO		R41	08:57	Punt	MOO	02:22	*TOUCHDOWN	8 - 59	6:35.
MARYVL		M48	02:20	Kickoff	R47	01:30	Fumble	2 - 5	0:50
RVNWO		R47	01:30	Fumble	MOO	00:27	*TOUCHDOWN	6 - 53	1:03
MARYVL		M49	00:25	Kickoff	M44	00:00	End of half	1 - (5)	0:25

Play-by-Play Summary (1st quarter) Ravenwood vs Maryville (Dec. 7, 2019 at Cookeville, Tenn.)

Maryville captains: Russell, Chambers, Orren, Davis Ravenwood captains: Mason, Miller, Barton, Shouse Maryville won toss and receives; Ravenwood will defend North goal Akers, Luke kickoff 60 yards to the MARYVLO, touchback. Hodge, Travonis rush for 15 yards to the MARYVL35 (Moorman, G.), PENALTY MARYVL holding 1-10 Maryvl 20 10 yards to the MARYVL25. 1-5 Maryvl 25 1st and 5. 1 - 5Maryvl 25 Chambers, Cade pass incomplete to Sloan, Brody (Barton, Graham). Chambers, Cade pass complete to Davis, Albert for 69 yards to the RVNWOOD6, 1ST DOWN 2-5 Maryvl 25 P1 MARYVL (Rice, Bryan) Rvnwood 06 McGill, Parker rush for 2 yards to the RVNWOOD4 (Barton, Graham). 1-G Rvnwood 04 Timeout Maryville, clock 10:50. 2-G 2-G Rvnwood 04 Chambers, Cade rush for 3 yards to the RVNWOOD1 (Dawson, Myles; Miller, Avery). 3-G Rvnwood 01 Hodge, Travonis rush for 1 yard to the RVNWOOD0, TOUCHDOWN, clock 10:08. 1-G Rvnwood 03 Price, Corbin kick attempt good Maryville 7, Ravenwood 0 6 plays, 80 yards, 1:57 Orren, Seth kickoff 36 yards to the RVNWOOD24, Andrews, Trevor return 8 yards to the RVNWOOD32 (Orren, Seth). RAVENWOOD drive start at 10:03. 1-10 Rvnwood 32 Rice, Antonio rush for 3 yards to the RVNWOOD35 (Orren, Seth). 2-7 Rvnwood 35 Pace, Connor rush for loss of 2 yards to the RVNWOOD33 (Braden, Zach). 3-9 Rvnwood 33 Garcia, Brian pass incomplete to Johnston, Ross. Rvnwood 33 Akers, Luke punt 36 yards to the MARYVL31, fair catch by Davis, Albert. 4-9 3 plays, 1 yard, 1:12 MARYVILLE drive start at 08:51. 1-10 Maryvl 31 Hodge, Travonis rush for 3 yards to the MARYVL34 (Grimes, Reggie). 2-7 Maryvl 34 Chambers, Cade pass incomplete to Davis, Albert (Barton, Graham). Maryvl 34 3-7 Hodge, Travonis rush for 5 yards to the MARYVL39 (Colson, E.). 4-2 Maryvl 39 Sloan, Brody punt 44 yards to the RVNWOOD17, downed. 3 plays, 8 yards, 1:33 RAVENWOOD drive start at 07:18. 1-10 Rvnwood 17 Rice, Antonio rush for 1 yard to the RVNWOOD18 (Shelton, Mason). 2-9 Rvnwood 18 Garcia, Brian sacked for loss of 11 yards to the RVNWOOD7 (Shelton, Mason), fumble by Garcia, Brian recovered by MARYVL Burchfield, Lou at RVNWOOD6. 2 plays, minus 11 yards, 0:41 MARYVILLE drive start at 06:37. 1-G Rvnwood 06 Hodge, Travonis rush for 4 yards to the RVNWOOD2 (Barton, Graham). 2-G Rvnwood 02 McGill, Parker rush for 1 yard to the RVNWOOD1 (Barton, Graham). 3-G Rvnwood 01 Chambers, Cade rush for 1 yard to the RVNWOODO, TOUCHDOWN, clock 05:15. Rvnwood 03 Price, Corbin kick attempt good. 1-G Maryville 14, Ravenwood 0 3 plays, 6 yards, 1:34 Orren, Seth kickoff 30 yards to the RVNWOOD30, Smitherman, Jt return 9 yards to the RVNWOOD39 (Shiver, Tanner; Orren, Seth). RAVENWOOD drive start at 05:03. 1-10 Rvnwood 39 Garcia, Brian pass complete to Craig, Shane for 10 yards to the RVNWOOD49, 1ST DOWN P1 RVNWOOD (Myers, William). 1-10 Rvnwood 49 Rice, Antonio rush for 4 yards to the MARYVL47 (Burks, Dj). 2-6 Maryvl 47 Garcia, Brian pass complete to Briningstool for 14 yards to the MARYVL33, 1ST DOWN P2 RVNWOOD (Brooks, Matthew; Burks, Dj). Garcia, Brian pass complete to Briningstool for 4 yards to the MARYVL29 (Jett, 1-10 Maryvl 33 Jackson; Brooks, Matthew). Rice, Antonio rush for 4 yards to the MARYVL25 (Myers, William). 2-6 Maryvl 29 3-2 Maryvl 25 Pace, Connor rush for 1 yard to the MARYVL24 (Shelton, Mason). Maryvl 24 Timeout Ravenwood, clock 01:57. 4-1 Maryvl 24 PENALTY RVNWOOD false start (Craig, Shane) 4 yards to the MARYVL28. 4-1 4-5 Maryvl 28 Garcia, Brian pass complete to Mason, Andrew for 28 yards to the MARYVLO, 1ST DOWN P3 RVNWOOD, TOUCHDOWN, clock 01:48. 1-G Maryvl 03 Akers, Luke kick attempt good. Maryville 14, Ravenwood 7 7 plays, 61 yards, 3:23 Akers, Luke kickoff 56 yards to the MARYVL4, Davis, Albert return 26 yards to the MARYVL30 (Moorman, G.). MARYVILLE drive start at 01:40.

1-10 Maryvl 30 Timeout Maryville, clock 01:40.

1-10 MaryvI 30 Chambers, Cade rush for 4 yards to the MARYVL34 (Colson, E.; Dawson, Myles).

2-6 Maryvl 34 Hodge, Travonis rush for no gain to the MARYVL34 (Miller, Avery; Dawson, Myles).

3-6 Maryvl 34 Hodge, Travonis rush for 12 yards to the MARYVL46, 1ST DOWN MARYVL (Creech, John).

Play-by-Play Summary (1st quarter) Ravenwood vs Maryville (Dec. 7, 2019 at Cookeville, Tenn.)

		END OF	1st (QUAR	RTER	R: Ma	aryville	14, Ra	venwood 7		
		Time		1st D	owns	5	Conve	rsions			
Quarter Summary	Score	Poss	R	Ρ	Х	Т	3rd	4th	Rushing	Passing	Penalties
Ravenwood	7	05:16	0	3	0	3	0-2	1-1	7-(-1)	4-5-0-56	1-4
Maryville	14	06:44	1	1	0	2	2-3	0-0	12-51	1-3-0-69	1-10

Quickie Statistics (1st quarter) Ravenwood vs Maryville (Dec. 7, 2019 at Cookeville, Tenn.)

		RVNWOOD	MARYVL
	Score	7	14
	FIRST DOWNS	3	2
	RUSHES-YARDS (NET)	71	12-51
	PASSING YDS (NET)	56	69
	Passes Att-Comp-Int	5-4-0	3-1-0
	TOTAL OFFENSE PLAYS-YAR		15-120
	Fumble Returns-Yards	0-0	0-0
	Punt Returns-Yards	0-0	0-0
	Kickoff Returns-Yards	2-17	1-26
	Interception Returns-Yards	0-0	0-0
	Punts (Number-Avg)	1-36.0	1-44.0
	Fumbles-Lost	1-1	0-0
	Penalties-Yards	1-4	1-10
	Possession Time	05:16	06:44
	Third-Down Conversions	0 of 2	3 of 4
	Fourth-Down Conversions	1 of 1	0 of 0
Ravenwood		Maryville	
Rushing	No. Gain Loss Net TD Lg Avg	Rushing	No. Gain Loss Net TD Lg Avg
Rice, Antonio	4 12 0 12 0 4 3.0	Hodge, Travonis	7 40 0 40 1 15 5.7
Pace, Connor	2 1 2 -1 0 1 -0.5	Chambers, Cade	3 8 0 8 1 4 2.7
Garcia, Brian	1 0 12 -12 0 0-12.0	McGill, Parker	2 3 0 3 0 2 1.5
Passing	C-A-I Yds TD Long Sack	Passing	C-A-I Yds TD Long Sack
Garcia, Brian	4-5-0 56 1 28 1	Chambers, Cade	1-3-0 69 0 69 0
Receiving	No. Yards TD Long	Receiving	No. Yards TD Long
Briningstool	2 18 0 14	Davis, Albert	1 69 0 69
Mason, Andrew	1 28 1 28	Davis, Albert	
Craig, Shane	1 10 0 10		
-			
Punting	No. Yds Avg Long In20 TB	Punting	No. Yds Avg Long In20 TB
Akers, Luke	1 36 36.0 36 0 0	Sloan, Brody	1 44 44.0 44 1 0
Punt Returns	No. Yards TD Long	Punt Returns	No. Yards TD Long
Kick Returns	No. Yards TD Long	Kick Returns	No. Yards TD Long
Smitherman, Jt	1 9 0 9	Davis, Albert	1 26 0 26
Andrews, Trevor	1 8 0 8		
Tackles	UA-A Total Sacks TFL	Tackles	UA-A Total Sacks TFL
Barton, Graham	3-0 3.0 0.0 0.0	Shelton, Mason	3-0 3.0 1.0 1.0
Moorman, G.	2-0 2.0 0.0 0.0	Orren, Seth	2-1 2.5 0.0 0.0
Colson, E.	1-1 1.5 0.0 0.0	Myers, William	2-0 2.0 0.0 0.0
Dawson, Myles	0-3 1.5 0.0 0.0	Burks, Dj	1-1 1.5 0.0 0.0
Otr Time	Scoring Play		V-H
1st 10:08	MARYVL - Hodge, Travonis 1 yd run (Pr		
05:15	MARYVL - Chambers, Cade 1 yd run (Pr		
01:48	RVNWOOD - Mason, Andrew 28 yd pass from Garcia,	brian (Akers, Luke Kick), 7-6	51 3:23 7 - 14

Play-by-Play Summary (2nd quarter) Ravenwood vs Maryville (Dec. 7, 2019 at Cookeville, Tenn.)

 3-2 Rowwood 46 McGill, Parker rush for 1 yard to the RVMWOOD36, IST DOWN MARYVL (Grimes, Regile, Molectie, Lee). 110 Rowwood 35 Cheambers, Cade pass complete to Davis, Albert for 14 yards to the RVMWOOD22, IST DOWN MARYVL (Grimes, Regile, Molectie, Lee). 110 Rowwood 20 Davis, Albert rush for 2 yards to the RVMWOOD20 (Dawson, Myles). 24. Rowwood 12 McGill, Parker rush for 2 yards to the RVMWOOD20 (Dawson, Myles). 25. Rowwood 12 McGill, Parker rush for 2 yards to the RVMWOOD21, IST DOWN MARYU (Barton, Graham). 26. Rowwood 10 Chambers, Cade pass complete to Maples, Ashton for 11 yards to the RVMWOOD0, IST DOWN 10 Rowwood 10 Chambers, Cade pass complete to Maples, Ashton for 11 yards to the RVMWOOD0, IST DOWN 110 Rowwood 30 Rice, Antonia rush for 2 yards to the RVMWOOD23. Andrews, Trevor return 9 yards to the RVMWOOD23. Moreover return 9 yards to the RVMWOOD34 (Orren, Seth: Burchfield, Lou). RAVENWOOD drive start at 07:14. 110 Rowwood 38 Rice, Antonia rush for 2 yards to the RVMWOOD34. (Orren, Seth: Burchfield, Lou). RAVENWOOD 4 Rice, Antonia rush for 2 yards to the RVMWOOD38. Ravin 40 B Rice, Antonia rush for 2 yards to the RVMWOOD38. Rowwood 40 B Rice, Antonia rush for 2 yards to the RVWWOOD46. Rowwood 41 Rice, Antonia rush for 3 yards to the MARYVL49 (Lett, Jackson). Rowwood 41 Rice, Antonia rush for 3 yards to the MARVVL49 (Lett, Jackson). Rowwood 41 Rice, Rush Rush Rush Rush Rush Rush Rush Rush		Maryvl 46 Maryvl 46 Maryvl 48	Start of 2nd quarter, clock 12:00. Chambers, Cade rush for 2 yards to the MARYVL48 (Dawson, Myles). Chambers, Cade pass complete to Hodge, Travonis for 6 yards to the RVNWOOD46 (Smith, Jardan)	
 1-10 Ronwood 36 Chämbers, Cade pass complete to Davis, Albert for 14 yards to the RVMWODD22, 1ST DOWN MARYUL (Maorman, G.). 1-10 Ronwood 22 McGill, Parker rush for 2 yards to the RVMWODD20 (Dawson, Myles). 2-8 Ronwood 14 Hodge, Travonis rush for 3 yards to the RVMWODD11, IST DOWN MARYUL (Barton, Graham). R5 Ronwood 14 Hodge, Travonis rush for 3 yards to the RVMWODD21, IST DOWN MARYUL (Barton, Graham). R5 Ronwood 12 Price. Carbin kick attempt qood. 1-0 Ronwood 12 Price. Carbin kick attempt qood. MaryUllie 21, Ravenwood 7. 2-7 Ronwood 32 Rice, Antonia rush for 2 yards to the RVMWODD23. Andrews. Trevor return 9 yards to the RVMWODD2 drive start at 07.14. 2-8 Ronwood 34 Rice, Antonia rush for 2 yards to the RVMWODD34 (Orren, Seth: Burchfield, Lou). 2-8 Ronwood 34 Rice, Antonia rush for 2 yards to the RVMWODD34. 2-9 Ronwood 34 Rice, Antonia rush for 2 yards to the RVMWODD34. 2-9 Ronwood 44 Rice, Antonia rush for 3 yards to the RAWVL49 (Jett, Jackson). 2-10 Ronwood 45 Garcia, Brian pass incomplete to Andrews, Trevor (Crowder, Drew). 3-11 Ronwood 41 Garcia, Brian pass incomplete to Craig, Shane, OB hurry by Peak, Colton. 2-12 Ronwood 41 Garcia, Brian pass incomplete to Andrews, Trevor (Crowder, Drew). 3-14 Ronwood 41 Timeout MaryVII. (Fisher, Jackson). 2-17 Ronwood 41 Timeout MaryVII. (Solt 45. 4-17 Ronwood 41 Timeout MaryVII. (Solt 44.5. 4-17 Ronwood 41 Timeout MaryVII. (Solt 44.5. 4-17 Ronwood 41 Timeout MaryVII. (Pather, Jackson). 1-10 MaryVI 42 Chambers, Cade pass complete to Hodge, Travonis for 3 yards to the MARYVL28, IST DOWN MARYVI. (Solton, E.). 1-10 MaryVI 42 Chambers, Cade pass complete to Hodge, Travonis for 3 yards to the MARYVL28, IST DOWN MARYVI. (Colson, E.). 1-10 MaryVI 42 Chambers, Cade pass complete to Hodge, Travonis for 4 yards to the MARYVL4			Hodge, Travonis rush for 9 yards to the RVNWOOD36, 1ST DOWN MARYVL (Grimes,	R3
 1-10 Rvnwood 22 McGill, Parker rush for 2 yards to the RVNWOOD120 (Dawson, Myles). 2-8 Rvnwood 14 Hodge, Travonis rush for 3 yards to the RVNWOOD14 (Dawson, Myles). 3-2 Rvnwood 14 Hodge, Travonis rush for 3 yards to the RVNWOOD11, IST DOWN MARYVL (Barton, Graham). R5 Morwood 17 TouchThoWs, Cack 07:20. 1-6 Rvnwood 20 Rice, Corbin kick atternot good. 1-7 Rvnwood 22 Rice, Antonio rush for 3 yards to the RVNWOOD23, Andrews, Trevor return 9 yards to the RVNWOOD32 (Dawson, Start at 07:14. 1-10 Rvnwood 32 Rice, Antonio rush for 2 yards to the RVNWOOD34 (Orren, Seth; Burchfield, Lou). 2-8 Rvnwood 34 Rice, Antonio rush for 2 yards to the RVNWOOD34. (Orren, Seth; Burchfield, Lou). 2-8 Rvnwood 34 Rice, Antonio rush for 2 yards to the RVNWOOD34. (Orren, Seth; Burchfield, Lou). 2-9 Rvnwood 34 Rice, Antonio rush for 3 yards to the RVNWOOD34. (Orren, Seth; Burchfield, Lou). 2-10 Rvnwood 48 Rice, Antonio rush for 3 yards to the RVNWOOD34. 2-7 Rvnwood 46 Rice, Antonio rush for 3 yards to the RVNWOOD34. 2-7 Rvnwood 46 Rice, Antonio rush for 3 yards to the RVNWOOD46. 2-12 Rvnwood 46 Rice, Antonio rush for 3 yards to the RVNWOOD46. 2-12 Rvnwood 46 Rice, Antonio rush for 3 yards to the MARYVL49 (Jett, Jackson). 2-13 Rvnwood 41 Karcs, Luke punt 45 yards to the MARVVL49. 2-14 Rvnwood 41 Karcs, Luke punt 45 yards to the MARVVL49 (Lett, Scharc, Barkan pass incomplete to Andrews, Trevor (Crowder, Drew). 2-17 Rvnwood 41 Karcs, Luke punt 45 yards to the MARVVL4. (Barc atch by Davis, Albert. 2-17 Rvnwood 41 Karcs, Luke punt 45 yards to the MARVVL4. (Barc atch by RVVL48. (Colton. 2-17 Maryv131 Chambers, Cade pass complete to Hodge, Travonis for 14 yards to the MARVVL28. (ST DOWN MARVVL (Colson, E.). 2-10 Maryv132 Chambers, Cade pass complete to Hodge, Travonis for 3 yards to the MARVVL	1-10	Rvnwood 36	Chambers, Cade pass complete to Davis, Albert for 14 yards to the RVNWOOD22, 1ST DOWN	P4
Maryville 21, Ravenwood 7 12 plays: 70 yards, 6.26 Orren, Seth Kickoff 37 yards to the RVNWOOD23, Andrews, Trevor return 9 yards to the RVNWOOD2 G2 Rice, Antonio rush for 2 yards to the RVNWOOD34 (Orren, Seth, Burchfield, Lou). 2-8 Rvmwood 32 Rice, Antonio rush for 2 yards to the RVNWOOD34 (Orren, Seth, Burchfield, Lou). 2-8 Rvmwood 38 Garcia, Brian pass complete to Mason, Andrew for 10 yards to the RVNWOOD48, IST DOWN P4 71-0 Rvmwood 48 Rice, Antonio rush for 3 yards to the MARV/L49 (Jett, Jackson). P4 2-7 Maryvil 49 PENALTY RVWWOOD substitution Infraction 5 yards to the RVNWOOD44. P4 2-12 Rvmwood 41 Garcia, Brian pass incomplete to Andrews, Trevor (Crowder, Drew). P4 3-17 Rvmwood 41 Garcia, Brian pass incomplete to Andrews, Trevor (Srowder, Drew). P4 4-17 Rvmwood 41 Garcia, Brian pass incomplete to Hodge, Travonis for 14 yards to the MARVVL28, IST DOWN P7 1-10 Maryvil 49 Chambers, Cade pass complete to Hodge, Travonis for 3 yards to the MARVVL28, Grimes, Reggie: Miller, Avery). P1 1-10 Maryvil 40 Chambers, Cade pass complete to Hodge, Travonis for 3 yards to the MARVVL28, Grimes, Reggie: Miller, Avery). P6 1-10 Maryvil 31 Chambers, Cade pass complete to Hodge,	2-8 3-2 1-10	Rvnwood 20 Rvnwood 14 Rvnwood 11	McGill, Parker rush for 2 yards to the RVNWOOD20 (Dawson, Myles; Miller, Avery). Davis, Albert rush for 6 yards to the RVNWOOD14 (Dawson, Myles). Hodge, Travonis rush for 3 yards to the RVNWOOD11, 1ST DOWN MARYVL (Barton, Graham). Chambers, Cade pass complete to Maples, Ashton for 11 yards to the RVNWOOD0, 1ST DOWN MARYVL, TOUCHDOWN, clock 07:20.	
12 plays, 70 yards, 6:26 Orren, Seth kickoff 37 yards to the RVNWOOD23, Andrews, Trevor return 9 yards to the RVNWOOD32 (Burchfield, Lou). RAVENWOOD drive start at 07:14. 1-10 Romood 34 Rice, Antonio rush for 2 yards to the RVNWOOD34. 2-8 Romood 34 Rice, Antonio rush for 4 yards to the RVNWOOD38. 3-8 Romood 34 Rice, Antonio rush for 3 yards to the RVNWOOD48. 2-10 Romood 34 Rice, Antonio rush for 3 yards to the MARYVL49 (Jett, Jackson). 2-7 Maryul 9 2-11 Romood 46 PENALTY RVNWOOD delay of game 5 yards to the RVNWOOD46. 2-12 Romood 41 Garcia, Brian pass incomplete to Andrews, Trevor (Growder, Drew). 3-11 Romood 41 Garcia, Brian pass incomplete to Andrews, Trevor (Growder, Drew). 3-17 Romood 41 Garcia, Brian pass incomplete to Andrews, Trevor (Growder, Drew). 3-17 Romood 41 Garcia, Brian pass incomplete to Andrews, Trevor (Growder, Drew). 3-17 Romood 41 Garcia, Brian pass incomplete to Andrews, Trevor (Growder, Drew). 3-17 Romood 41 Garcia, Brian pass complete to Hodge, Travonis for 14 yards to the MARYVL28, IST DOWN MARYVL28. (Gramber, Cade pass complete to Hodge, Travonis for 14 yards to the MARYVL28, IST DOWN MARYVL28. (Gramber, Cade pass complete to Hodge, Travonis for 3 yards to the MARYVL28.	1-6	RVNW000 03		
Orren, Seth kickoff 37 yards to the RVNWOOD23, Andrews, Trevor return 9 yards to the RVVWOOD32 (Burchfield, Lou). RAVENWOOD3 drive start at 07.14. 1-10 Rvnwood 32 Rice, Antonio rush for 2 yards to the RVNWOOD34 (Orren, Seth:Burchfield, Lou). 2-8 Rvnwood 34 Rice, Antonio rush for 2 yards to the RVNWOOD36. 3-4 Rvnwood 38 Geria, Brian pass complete to Mason, Andrew for 10 yards to the RVNWOOD48, 1ST DOWN P4 RVNWOOD 48 Rice, Antonio rush for 3 yards to the MARYVL49 (Jett, Jackson). 2-7 Maryvl 49 PENALTY RVNWOOD busbitution infraction 5 yards to the RVNWOOD46. 2-12 Rvnwood 41 Beria, Brian pass incomplete to Andrews, Trevor (Crowder, Drew). 3-17 Rvnwood 41 Garcia, Brian pass incomplete to Craig, Shane, OB hurry by Peek, Colton. 4-17 Rvnwood 41 Garcia, Brian pass incomplete to Craig, Shane, OB hurry by Peek, Colton. 4-17 Rvnwood 41 Kers, Luke punt 45 yards to the MARYVL14, fair catch by Davis, Albert. <i>6 plays</i> . <i>9 yards</i> , <i>2</i> :38 MARYV11LE drive start at 04:36. 1-10 Maryvl 28 Chambers, Cade pass complete to Hodge, Travonis for 14 yards to the MARYVL28, 1ST DOWN MARYVL (Fisher, Jackson). 2-7 Maryvl 31 Hodge, Travonis rush for loss of 3 yards to the MARYVL28 (Grimes, Reggie: Miller, Avery). 3-10 Maryvl 28 Chambers, Cade pass complete to Hodge, Travonis for 3 yards to the MARYVL49 (Gatlin, Ian). 3-2 Maryvl 31 Chambers, Cade pass complete to Hodge, Travonis for 4 yards to the MARYVL49 (Gatlin, Ian). 3-2 Maryvl 31 Chambers, Cade pass complete to Davis, Albert for 4 yards to the MARYVL49 (Gatlin, Ian). 3-2 Maryvl 31 Chambers, Cade pass complete to Davis, Albert for 4 yards to the RVNWOOD45, 1ST DOWN MARYVL (Maryvl 40 Chambers, Cade pass complete to Davis, Albert for 4 yards to the RVNWOOD45, 1ST DOWN 4-10 Rvnwood 33 Chambers, Cade pass complete to Davis, Albert for 13 yards to the RVNWOOD45, 1ST DOWN 4-10 Rvnwood 33 Chambers, Cade pass complete to Davis, Albert for 13 yards to the RVNWOOD45, 1ST DOWN 4-10 Rvnwood 33 Chambers, Cade pass complete to Hodge, Travonis, Celsa, Travanis, Calwass, Myles). 2-				
 3.4 Rvnwood 38 Garcia, Brian pass complete to Mason, Andrew for 10 yards to the RVNWOOD48, 1ST DOWN RVNWOOD (Orren, Seth). 1.10 Rvnwood 48 Rice, Antonio rush for 3 yards to the MARYVL49 (Jett, Jackson). 2.7 Maryvl 49 PENALTY RVNWOOD belay of game 5 yards to the RVNWOOD46. 2.12 Rvnwood 41 Garcia, Brian pass incomplete to Andrews, Trevor (Growder, Drew). 3.17 Rvnwood 41 Timeout Maryville, clock 04:45. 4.17 Rvnwood 41 Timeout Maryville, clock 04:45. 4.17 Rvnwood 41 Akers, Luke punt 45 yards to the MARVL14, fair catch by Davis, Albert. <i>a plays. P yards, 2:38</i> WARYVILLE drive start at 04:36. 1.10 Maryvl 28 Chambers, Cade pass complete to Hodge, Travonis for 14 yards to the MARYVL31 (Colson, E.; Gattin, Ian). 2.7 Maryvl 31 Hodge, Travonis for 3 yards to the MARYVL28 (Grimes, Reggie: Miller, Avery). 3.10 Maryvl 28 Chambers, Cade rush for 13 yards to the MARYVL28 (Grimes, Reggie). 2.6 Maryvl 41 Chambers, Cade pass complete to Hodge, Travonis for 4 yards to the RARYVL49 (Gattin, Ian). 2.7 Maryvl 31 Hodge, Travonis for 3 yards to the MARYVL49 (Gattin, Ian). 3.2 Maryvl 41 Chambers, Cade rush for 13 yards to the MARYVL49 (Gattin, Ian). 3.2 Maryvl 42 Chambers, Cade pass complete to Hodge, Travonis for 4 yards to the RVNWOOD45, 1ST DOWN MARVVL (Gittin, Ian). 3.2 Maryvl 43 Chambers, Cade pass complete to Davis, Albert for 4 yards to the RVNWOOD45, 1ST DOWN MARVVL (Gattin, Ian). 3.4 Rvnwood 44 Chambers, Cade pass complete to Hodge, Travonis for 6 yards to the RVNWOOD45, 1ST DOWN MARVVL (Gattin, Ian). 4.10 Rvnwood 32 Chambers, Cade pass complete to Davis, Albert for 13 yards to the RVNWOOD45, 1ST DOWN MARVVL (Gattin, Ian). 4.10 Rvnwood 32 Chambers, Cade pass incomplete to Hodge, Travonis Go 6 yards to the RVNWOOD45, 1ST DOWN MARVVL (Gattin, Ian). 4.10 Rvnwood	1-10 Rvr	wood 32 Rice	Orren, Seth kickoff 37 yards to the RVNWOOD23, Andrews, Trevor return 9 yards to the RVNWOOD32 (Burchfield, Lou). t at 07:14. e, Antonio rush for 2 yards to the RVNWOOD34 (Orren, Seth; Burchfield, Lou).	
 1-10 Rvnwood 48 Rice, Antonio rush for 3 yards to the MARYVL49 (Jett, Jackson). 2-7 MaryV149 PENALTY RVNWOOD substitution infraction 5 yards to the RVNWOOD46. 2-12 Rvnwood 41 Garcia, Brian pass incomplete to Andrews, Trevor (Crowder, Drew). 3-17 Rvnwood 41 Garcia, Brian pass incomplete to Craig, Shane, OB hurry by Peek, Colton. 4-17 Rvnwood 41 Timeout Maryville, clock 04:45. 4-17 Rvnwood 41 Akers, Luke punt 45 yards to the MARVVL14, fair catch by Davis, Albert. 6 plays, 9 yards, 2:38 MARYVILLE drive start at 04:36. 1-10 Maryv112 Chambers, Cade pass complete to Hodge, Travonis for 14 yards to the MARYVL28, 1ST DOWN P7 MARVVL (Fisher, Jackson). 1-10 Maryv128 Chambers, Cade pass complete to Hodge, Travonis for 3 yards to the MARYVL31 (Colson, E:Gatin, Ian). 2-7 Maryv131 Hodge, Travonis rush for 13 yards to the MARYVL43 (Grimes, Reggie: Miller, Avery). 3-10 Maryv128 Chambers, Cade rush for 13 yards to the MARYVL41, 1ST DOWN MARYVL (Colson, E.). R8 1-10 Maryv141 Chambers, Cade pass complete to Davis, Albert for 4 yards to the MARYVL49 (Gatlin, Ian). 2-6 Maryv145 Chambers, Cade pass complete to Davis, Albert for 4 yards to the MARYVL49 (Gatlin, Ian). 2-8 Rvnwood 45 Chambers, Cade pass complete to Davis, Albert for 13 yards to the RVNWOOD45, 1ST DOWN MARYVL (Gatlin, Ian). 3-10 Rvnwood 45 Chambers, Cade pass complete to Davis, Albert for 13 yards to the RVNWOOD45, 1ST DOWN MARYVL (Gatlin, Ian). 3-2 Maryv149 Chambers, Cade pass complete to Davis, Albert for 13 yards to the RVNWOOD45, 1ST DOWN MARYVL (Gatlin, Ian). 3-10 Rvnwood 35 Chambers, Cade pass incomplete to Hodge, Travonis, CB hurry by Smith, Jordan. 3-11 Rvnwood 46 Chambers, Cade pass incomplete to Hodge, Travonis, CB		wood 38 Gar	cia, Brian pass complete to Mason, Andrew for 10 yards to the RVNWOOD48, 1ST DOWN	P4
 MARYVILLE drive start at 04:36. 1-10 Maryvl 14 Chambers, Cade pass complete to Hodge, Travonis for 14 yards to the MARYVL28, 1ST DOWN P7 MARYVL (Fisher, Jackson). 1-10 Maryvl 28 Chambers, Cade pass complete to Hodge, Travonis for 3 yards to the MARYVL31 (Colson, E: Gatlin, Ian). 2-7 Maryvl 31 Hodge, Travonis rush for loss of 3 yards to the MARYVL28 (Grimes, Reggie: Miller, Avery). 3-10 Maryvl 28 Chambers, Cade rush for 13 yards to the MARYVL41, 1ST DOWN MARYVL (Colson, E.). R8 Chambers, Cade pass complete to Davis, Albert for 4 yards to the MARYVL49 (Gatlin, Ian). 2-6 Maryvl 45 Chambers, Cade pass complete to Davis, Albert for 4 yards to the MARYVL49 (Gatlin, Ian). 3-2 Maryvl 45 Chambers, Cade pass complete to Davis, Albert for 4 yards to the RVNWOOD45, 1ST DOWN P9 MARYVL (Miller, Avery). 1-10 Rvnwood 45 Chambers, Cade pass complete to Davis, Albert for 1 yards to the RVNWOOD33, 1ST DOWN P10 MARYVL (Gatlin, Ian). 3-11 Rvnwood 45 Chambers, Cade pass incomplete to Hodge, Travonis. 2-8 Rvnwood 43 Hodge, Travonis rush for loss of 3 yards to the RVNWOOD46 (Barton, Graham; Smith, Jordan). 3-11 Rvnwood 33 Chambers, Cade pass incomplete to Hodge, Travonis. 2-10 Rvnwood 33 Chambers, Cade pass incomplete to Hodge, Travonis, OB hurry by Smith, Jordan. 3-10 Rvnwood 33 Chambers, Cade pass incomplete to Hodge, Travonis, OB hurry by Smith, Jordan. 3-10 Rvnwood 33 Chambers, Cade pass incomplete to RVNWOOD0, 1ST DOWN MARYVL, TOUCHDOWN, clock 00:92/H1 1-G Rvnwood 03 Price, Corbin kick attempt good. 13 plays. 86 yards; 4:20 Orren, Seth kickoff 34 yards to the RVNWOOD26, Andrews, Trevor return 14 yards to the RVNWOOD40 (Orren, Seth; Myers, William). RAVENWOOD drive start at 00:16. 1-10 Rvnwood 40 Garcia, Brian rush for 7 yards to the RVNWOOD26, Andrews, Trevor return 14 yards to the RVNWO	2-7 Mar 2-12 Rvr 2-17 Rvr 3-17 Rvr 4-17 Rvr	wood 48 Rice yvl 49 PEN wood 46 PEN wood 41 Gan wood 41 Gan wood 41 Tim	e, Antonio rush for 3 yards to the MARYVL49 (Jett, Jackson). ALTY RVNWOOD substitution infraction 5 yards to the RVNWOOD46. ALTY RVNWOOD delay of game 5 yards to the RVNWOOD41. cia, Brian pass incomplete to Andrews, Trevor (Crowder, Drew). cia, Brian pass incomplete to Craig, Shane, QB hurry by Peek, Colton. eout Maryville, clock 04:45. rs, Luke punt 45 yards to the MARYVL14, fair catch by Davis, Albert.	
1-10 Maryvl 14 Chambers, Cade pass complete to Hodge, Travonis for 14 yards to the MARYVL28, 1ST DOWN P7 MARYVL (Fisher, Jackson). Chambers, Cade pass complete to Hodge, Travonis for 3 yards to the MARYVL31 (Colson, E.; Gatlin, Ian). P7 2-7 Maryvl 31 Hodge, Travonis rush for loss of 3 yards to the MARYVL43 (Grimes, Reggie; Miller, Avery). R8 1-10 Maryvl 42 Chambers, Cade rush for 13 yards to the MARYVL43 (Grimes, Reggie). P8 2-6 Maryvl 41 Chambers, Cade pass complete to Davis, Albert for 4 yards to the MARYVL45 (Grimes, Reggie). P9 2-6 Maryvl 49 Chambers, Cade pass complete to Hodge, Travonis for 6 yards to the MARYVL49 (Gatlin, Ian). P9 3-2 Maryvl 49 Chambers, Cade pass complete to Hodge, Travonis for 6 yards to the RVNWOOD45, 1ST DOWN P9 MARYL (Miller, Avery). 1-10 Rvnwood 43 Hodge, Travonis rush for loss of 3 yards to the RVNWOOD46 (Barton, Graham; Smith, Jordan). 3-11 3-11 Rvnwood 33 Chambers, Cade pass incomplete to Hodge, Travonis. 2-10 Rvnwood 33 Chambers, Cade pass incomplete to Hodge, Travonis. 2-10 Rvnwood 33 Chambers, Cade pass incomplete to Hodge, Travonis. 2-10 Rvnwood 33 Chambers, Cade pass incomplete to Hodge, Travonis. 2-10 Rvnwood 33 Cham		- drive start		
E.; Gatlin, Ian). 4-7 Maryvl 31 Hodge, Travonis rush for loss of 3 yards to the MARYVL28 (Grimes, Reggie; Miller, Avery). Hodge, Travonis rush for 13 yards to the MARYVL41, 1ST DOWN MARYVL (Colson, E.). R8 1-10 Maryvl 41 Chambers, Cade rush for 4 yards to the MARYVL45 (Grimes, Reggie). 2-6 Maryvl 45 Chambers, Cade pass complete to Davis, Albert for 4 yards to the MARYVL49 (Gatlin, Ian). 3-2 Maryvl 45 Chambers, Cade pass complete to Hodge, Travonis for 6 yards to the RVNWOOD45, 1ST DOWN MARYVL (Miller, Avery). 1-10 Rvnwood 45 Chambers, Cade rush for 2 yards to the RVNWOOD43 (Colson, E.; Dawson, Myles). 2-8 Rvnwood 43 Hodge, Travonis rush for loss of 3 yards to the RVNWOOD46 (Barton, Graham; Smith, Jordan). 3-11 Rvnwood 45 Chambers, Cade pass complete to Davis, Albert for 13 yards to the RVNWOOD33, 1ST DOWN MARYVL (Gatlin, Ian). 1-10 Rvnwood 33 Chambers, Cade pass incomplete to Hodge, Travonis. 2-10 Rvnwood 33 Chambers, Cade pass incomplete to Hodge, Travonis. 2-10 Rvnwood 33 Chambers, Cade pass incomplete to Hodge, Travonis. 2-10 Rvnwood 33 Chambers, Cade pass incomplete to Hodge, Travonis, QB hurry by Smith, Jordan. 3-10 Rvnwood 33 Chambers, Cade pass incomplete to Hodge, Travonis, QB hurry by Smith, Jordan. 3-10 Rvnwood 33 Chambers, Cade pass incomplete to Hodge, Travonis, QB hurry by Smith, Jordan. 3-10 Rvnwood 33 Chambers, Cade pass incomplete to Hodge, Travonis, QB hurry by Smith, Jordan. 3-10 Rvnwood 40 Corren, Seth kickoff 34 yards to the RVNWOOD26, Andrews, Trevor return 14 yards to the RVNWOOD40 (Orren, Seth; Myers, William). RAVENWOOD drive start at 00:16. 1-10 Rvnwood 47 3-3 Rvnwood 47 Garcia, Brian pass incomplete to Craig, Shane (Shiver, Tanner). 3-3 Rvnwood 47 Garcia, Brian pass complete to Johnston, Ross for 12 yards to the MARYVL41, 1ST DOWN RVNWOOD (Shelton, Mason). End of half, clock 00:00. 3 plays, 19 yards, 0:16	1-10	Maryvl 14	Chambers, Cade pass complete to Hodge, Travonis for 14 yards to the MARYVL28, 1ST DOWN MARYVL (Fisher, Jackson).	Ρ7
 3-10 Maryvl 28 Chambers, Cade rush for 13 yards to the MARYVL41, 1ST DOWN MARYVL (Colson, E.). R8 1-10 Maryvl 41 Chambers, Cade rush for 4 yards to the MARYVL45 (Grimes, Reggie). 2-6 Maryvl 45 Chambers, Cade pass complete to Davis, Albert for 4 yards to the MARYVL49 (Gatlin, Ian). 3-2 Maryvl 49 Chambers, Cade pass complete to Hodge, Travonis for 6 yards to the RVNWOOD45, 1ST DOWN P9 MARYVL (Miller, Avery). 1-10 Rvnwood 45 Chambers, Cade pass complete to Hodge, Travonis for 6 yards to the RVNWOOD33, 1ST DOWN P10 MARYVL (Gatlin, Ian). 3-11 Rvnwood 46 Chambers, Cade pass complete to Hodge, Travonis. 2-8 Rvnwood 33 Chambers, Cade pass incomplete to Hodge, Travonis. QB hurry by Smith, Jordan. 3-10 Rvnwood 33 Chambers, Cade pass incomplete to Hodge, Travonis, QB hurry by Smith, Jordan. 3-10 Rvnwood 33 Chambers, Cade pass incomplete to Hodge, Travonis, QB hurry by Smith, Jordan. 3-10 Rvnwood 33 Chambers, Cade pass incomplete to Hodge, Travonis, QB hurry by Smith, Jordan. 3-10 Rvnwood 33 Chambers, Cade rush for 33 yards to the RVNWOODD, 1ST DOWN MARYVL, TOUCHDOWN, clock 00:92/#1 1-G Rvnwood 03 Price, Corbin kick attempt good. Maryville 28, Ravenwood 7 1-3 plays, 86 yards, 4:20 Orren, Seth kickoff 34 yards to the RVNWOOD26, Andrews, Trevor return 14 yards to the RVNWOOD40 (Orren, Seth; Myers, William). RAVENWOOD drive start at 00:16. 1-10 Rvnwood 47 Garcia, Brian rush for 7 yards to the RVNWOOD47. 2-3 Rvnwood 47 Garcia, Brian pass incomplete to Johnston, Ross for 12 yards to the MARYVL41, 1ST DOWN P5 RVNWOOD (Shelton, Mason). End of half, clock 00:00. 		5	E.; Gatlin, Ian).	
 3-2 Maryvl 49 Chambers, Cade pass complete to Hodge, Travonis for 6 yards to the RVNWOOD45, 1ST DOWN P9 MARYVL (Miller, Avery). 1-10 Rvnwood 45 Chambers, Cade rush for 2 yards to the RVNWOOD43 (Colson, E.; Dawson, Myles). 2-8 Rvnwood 43 Hodge, Travonis rush for loss of 3 yards to the RVNWOOD46 (Barton, Graham; Smith, Jordan). 3-11 Rvnwood 46 Chambers, Cade pass complete to Davis, Albert for 13 yards to the RVNWOOD33, 1ST DOWN P10 MARYVL (Gatlin, Ian). 1-10 Rvnwood 33 Chambers, Cade pass incomplete to Hodge, Travonis. 2-10 Rvnwood 33 Chambers, Cade pass incomplete to Hodge, Travonis, QB hurry by Smith, Jordan. 3-10 Rvnwood 33 Chambers, Cade pass incomplete to Hodge, Travonis, QB hurry by Smith, Jordan. 3-10 Rvnwood 33 Chambers, Cade rush for 33 yards to the RVNWOOD0, 1ST DOWN MARYVL, TOUCHDOWN, clock 00;92%1 1-G Rvnwood 03 Price, Corbin kick attempt good. Maryville 28, Ravenwood 7 13 plays, 86 yards, 4:20 Orren, Seth kickoff 34 yards to the RVNWOOD26, Andrews, Trevor return 14 yards to the RVNWOOD40 (Orren, Seth; Myers, William). RAVENWOOD drive start at 00:16. 1-10 Rvnwood 40 Garcia, Brian rush for 7 yards to the RVNWOOD47. 2-3 Rvnwood 47 Garcia, Brian pass incomplete to Craig, Shane (Shiver, Tanner). 3-3 Rvnwood 47 Garcia, Brian pass incomplete to Johnston, Ross for 12 yards to the MARYVL41, 1ST DOWN P5 RVNWOOD (Shelton, Mason). End of half, clock 00:00. 3 plays, 19 yards, 0:16	3-10	Maryvl 28	Chambers, Cade rush for 13 yards to the MARYVL41, 1ST DOWN MARYVL (Colson, E.).	R8
 1-10 Rvnwood 45 Chambers, Cade rush for 2 yards to the RVNWOOD43 (Colson, E.; Dawson, Myles). 2-8 Rvnwood 43 Hodge, Travonis rush for loss of 3 yards to the RVNWOOD46 (Barton, Graham; Smith, Jordan). 3-11 Rvnwood 46 Chambers, Cade pass complete to Davis, Albert for 13 yards to the RVNWOOD33, 1ST DOWN P10 MARYVL (Gatlin, Ian). 1-10 Rvnwood 33 Chambers, Cade pass incomplete to Hodge, Travonis. 2-10 Rvnwood 33 Chambers, Cade pass incomplete to Hodge, Travonis, QB hurry by Smith, Jordan. 3-10 Rvnwood 33 Chambers, Cade pass incomplete to Hodge, Travonis, QB hurry by Smith, Jordan. 3-10 Rvnwood 33 Chambers, Cade rush for 33 yards to the RVNWOOD0, 1ST DOWN MARYVL, TOUCHDOWN, clock 00;92141 1-G Rvnwood 03 Price, Corbin kick attempt good. Maryville 28, Ravenwood 7 <i>13 plays, 86 yards, 4:20</i> Orren, Seth kickoff 34 yards to the RVNWOOD26, Andrews, Trevor return 14 yards to the RVNWOOD drive start at 00:16. 1-10 Rvnwood 40 Garcia, Brian rush for 7 yards to the RVNWOOD47. 2-3 Rvnwood 47 Garcia, Brian pass incomplete to Johnston, Ross for 12 yards to the MARYVL41, 1ST DOWN P5 RVNWOOD (Shelton, Mason). End of half, clock 00:00. <i>3 plays, 19 yards, 0:16</i>			Chambers, Cade pass complete to Hodge, Travonis for 6 yards to the RVNWOOD45, 1ST DOWN	P9
 1-10 Rvnwood 33 Chambers, Cade pass incomplete to Hodge, Travonis. 2-10 Rvnwood 33 Chambers, Cade pass incomplete to Hodge, Travonis, QB hurry by Smith, Jordan. 3-10 Rvnwood 33 Chambers, Cade rush for 33 yards to the RVNWOOD0, 1ST DOWN MARYVL, TOUCHDOWN, clock 00 f2#1 1-G Rvnwood 03 Price, Corbin kick attempt good. Maryville 28, Ravenwood 7 13 plays, 86 yards, 4:20 Orren, Seth kickoff 34 yards to the RVNWOOD26, Andrews, Trevor return 14 yards to the RVNWOOD40 (Orren, Seth; Myers, William). RAVENWOOD drive start at 00:16. 1-10 Rvnwood 40 Garcia, Brian rush for 7 yards to the RVNWOOD47. 2-3 Rvnwood 47 Garcia, Brian pass incomplete to Craig, Shane (Shiver, Tanner). 3-3 Rvnwood 47 Garcia, Brian pass complete to Johnston, Ross for 12 yards to the MARYVL41, 1ST DOWN P5 RVNWOOD (Shelton, Mason). End of half, clock 00:00.	2-8	Rvnwood 43	Chambers, Cade rush for 2 yards to the RVNWOOD43 (Colson, E.; Dawson, Myles). Hodge, Travonis rush for loss of 3 yards to the RVNWOOD46 (Barton, Graham; Smith, Jordan). Chambers, Cade pass complete to Davis, Albert for 13 yards to the RVNWOOD33, 1ST DOWN	P10
<i>13 plays, 86 yards, 4:20</i> Orren, Seth kickoff 34 yards to the RVNWOOD26, Andrews, Trevor return 14 yards to the RVNWOOD40 (Orren, Seth;Myers, William). RAVENWOOD drive start at 00:16. 1-10 Rvnwood 40 Garcia, Brian rush for 7 yards to the RVNWOOD47. 2-3 Rvnwood 47 Garcia, Brian pass incomplete to Craig, Shane (Shiver, Tanner). 3-3 Rvnwood 47 Garcia, Brian pass complete to Johnston, Ross for 12 yards to the MARYVL41, 1ST DOWN P5 RVNWOOD (Shelton, Mason). End of half, clock 00:00. <i>3 plays, 19 yards, 0:16</i>	2-10 3-10	Rvnwood 33 Rvnwood 33	Chambers, Cade pass incomplete to Hodge, Travonis. Chambers, Cade pass incomplete to Hodge, Travonis, QB hurry by Smith, Jordan. Chambers, Cade rush for 33 yards to the RVNWOOD0, 1ST DOWN MARYVL, TOUCHDOWN, clock 0)0:F2741
Orren, Seth kickoff 34 yards to the RVNWOOD26, Andrews, Trevor return 14 yards to the RVNWOOD40 (Orren, Seth;Myers, William). RAVENWOOD drive start at 00:16. 1-10 Rvnwood 40 Garcia, Brian rush for 7 yards to the RVNWOOD47. 2-3 Rvnwood 47 Garcia, Brian pass incomplete to Craig, Shane (Shiver, Tanner). 3-3 Rvnwood 47 Garcia, Brian pass complete to Johnston, Ross for 12 yards to the MARYVL41, 1ST DOWN P5 RVNWOOD (Shelton, Mason). End of half, clock 00:00. 3 plays, 19 yards, 0:16				
3-3 Rvnwood 47 Garcia, Brian pass complete to Johnston, Ross for 12 yards to the MARYVL41, 1ST DOWN P5 RVNWOOD (Shelton, Mason). End of half, clock 00:00. <i>3 plays, 19 yards, 0:16</i>	1-10 Rvr	wood 40 Gar	Orren, Seth kickoff 34 yards to the RVNWOOD26, Andrews, Trevor return 14 yards to the RVNWOOD40 (Orren, Seth; Myers, William). rt at 00:16. cia, Brian rush for 7 yards to the RVNWOOD47.	
		wood 47 Gar RVN	cia, Brian pass complete to Johnston, Ross for 12 yards to the MARYVL41, 1ST DOWN IWOOD (Shelton, Mason). of half, clock 00:00.	P5
			END OF 2nd QUARTER: Maryville 28, Ravenwood 7	

		Time		1st D	owns	6	Convei	sions			
Quarter Summary	Score	Poss	R	Р	Х	Т	3rd	4th	Rushing	Passing	Penalties
Ravenwood	0	02:54	0	2	0	2	2-3	0-0	4-16	2-5-0-22	2-10
Maryville	14	09:06	4	5	0	9	5-6	1-1	12-69	8-10-0-71	0-0

Quickie Statistics (Halftime) Ravenwood vs Maryville (Dec. 7, 2019 at Cookeville, Tenn.)

	-		
		RVNWOOD	MARYVL
	Score	7	28
	FIRST DOWNS	5	11
	RUSHES-YARDS (NET)	11-15	24-120
	PASSING YDS (NET)	78	140
	Passes Att-Comp-Int	10-6-0	13-9-0
	TOTAL OFFENSE PLAYS-YAR		37-260
	Fumble Returns-Yards	0-0	0-0
	Punt Returns-Yards	0-0	0-0
	Kickoff Returns-Yards	4-40	1-26
	Interception Returns-Yards	0-0	0-0
	Punts (Number-Avg)	2-40.5	1-44.0
	Fumbles-Lost	1-1	0-0
	Penalties-Yards	3-14	1-10
	Possession Time	08:10	15:50
	Third-Down Conversions	2 of 5	8 of 10
	Fourth-Down Conversions	1 of 1	1 of 1
Ravenwood		Maryville	
Rushing	No. Gain Loss Net TD Lg Avg	Rushing	No. Gain Loss Net TD Lg Avg
Rice, Antonio	7 21 0 21 0 4 3.0	Chambers, Cade	8 62 0 62 2 33 7.8
Pace, Connor	2 1 2 -1 0 1 -0.5	Hodge, Travonis	11 52 6 46 1 15 4.2
Garcia, Brian	2 7 12 -5 0 7 -2.5	McGill, Parker	4 6 0 6 0 2 1.5
		Davis, Albert	1 6 0 6 0 6 6.0
Passing	C-A-I Yds TD Long Sack	Passing	C-A-I Yds TD Long Sack
Garcia, Brian	6-10-0 78 1 28 1	Chambers, Cade	9-13-0 140 1 69 0
Receiving	<u>No. Yards TD Long</u> 2 38 1 28	Receiving	<u>No. Yards TD Long</u> 4 100 0 69
Mason, Andrew Briningstool		Davis, Albert Hodge, Travonis	4 100 0 69 4 29 0 14
Johnston, Ross	2 18 0 14 1 12 0 12	Maples, Ashton	1 11 1 11
Craig, Shane	1 10 0 10	maples, Ashton	
craig, Shane	1 10 0 10		
Punting	No. Yds Avg Long In20 TB	Punting	No. Yds Avg Long In20 TB
Akers, Luke	2 81 40.5 45 1 0	Sloan, Brody	1 44 44.0 44 1 0
Punt Returns	No. Yards TD Long	Punt Returns	No. Yards TD Long
	<u></u>		
Kick Returns	<u>No. Yards TD Long</u>	Kick Returns	<u>No. Yards TD Long</u>
Andrews, Trevor	3 31 0 14	Davis, Albert	1 26 0 26
Smitherman, Jt	1 9 0 9		
Tackles	UA-A Total Sacks TFL	Tackles	UA-A Total Sacks TFL
Barton, Graham	4-1 4.5 0.0 0.5	Orren, Seth	3-3 4.5 0.0 0.0
Dawson, Myles	2-5 4.5 0.0 0.0	Shelton, Mason	4-0 4.0 1.0 1.0
Grimes, Reggie	3-2 4.0 0.0 0.5	Myers, William	2-1 2.5 0.0 0.0
Colson, E.	2-3 3.5 0.0 0.0	Jett, Jackson	1-1 1.5 0.0 0.0
Qtr Time	Scoring Play		V-H
1st 10:08	MARYVL - Hodge, Travonis 1 yd run (Pri	ice, Corbin kick), 6-8	
05:15	MARYVL - Chambers, Cade 1 yd run (Pr	ice, Corbin kick), 3-	6 1:34 0 - 14
01:48	RVNWOOD - Mason, Andrew 28 yd pass from Garcia,		
2nd 07:20	MARYVL - Maples, Ashton 11 yd pass from Chambers,		
00:24	MARYVL - Chambers, Cade 33 yd run (F	Price, Corbin kick), 1	3-86 4:20 7 - 28

Play-by-Play Summary (3rd quarter) Ravenwood vs Maryville (Dec. 7, 2019 at Cookeville, Tenn.)

1-10	Mar	yvI 41	Start of 3rd quarter, clock 12:00. MARYVL ball on MARYVL40.	
		-	Orren, Seth kickoff 29 yards to the RVNWOOD31, Smitherman, Jt return 19 yards to the 50 yardline (Orren, Seth).	
			start at 11:55.	
			Rice, Antonio rush for loss of 2 yards to the RVNWOOD48 (Ensley, Ethan). Rice, Antonio rush for 13 yards to the MARYVL39, 1ST DOWN RVNWOOD (Shelton,	R6
1-10 2-9		yvl 39 yvl 38	Mason; Burchfield, Lou). Pace, Connor rush for 1 yard to the MARYVL38 (Ensley, Ethan; Peek, Colton).	
3-5 1-10	Mar Mar	yvl 34 yvl 15	Grimes, Reggie rush for 4 yards to the MARYVL34 (Shelton, Mason; Braden, Zach). Garcia, Brian pass complete to Johnston, Ross for 4 yards to the MARYVL30 (Jett, Jackson), PENALTY MARYVL roughing passer 15 yards to the MARYVL15, 1ST DOWN RVNWOOD. Garcia, Brian rush for 4 yards to the MARYVL11.	Х7
2-6 2-6 3-7	Mar	yvl 11 yvl 11 yvl 12	2nd and 6. Pace, Connor rush for loss of 1 yard to the MARYVL12 (Burchfield, Lou). Garcia, Brian rush for loss of 7 yards to the MARYVL19, fumble by Garcia, Brian recovered	
			by MARYVL Shelton, Mason at MARYVL24.	
			8 plays, 26 yards, 3:03	
		drive st Maryvl 2	 art at 08:52. Chambers, Cade pass complete to Davis, Albert for 5 yards to the MARYVL29 (Moorman, G.; Severance, Ben). 	
1		Maryvl 2 Maryvl 3 Rynwood	9 Hodge, Travonis rush for 8 yards to the MARYVL37, 1ST DOWN MARYVL (Smith, Jordan).	R12 R13
	2-6		4 45 Chambers, Cade pass complete to Maples, Ashton for 8 yards to the RVNWOOD37, 1ST DOWN MARYVL (Colson, E.).	P14
	l-10 2-1		 37 Chambers, Cade rush for 9 yards to the RVNWOOD28 (Severance, Ben). 28 McGill, Parker rush for 2 yards to the RVNWOOD26, 1ST DOWN MARYVL (Colson, E.; Miller, 	R15
1	I-10	Rvnwood	Avery). 26 Hodge, Travonis rush for 26 yards to the RVNWOOD0, 1ST DOWN MARYVL, TOUCHDOWN, clock 05:24.	R16
1	I-G	Rvnwood	3 03 PENALTY RVNWOOD encroachment 2 yards to the RVNWOOD1.	
1	I-G		d 01 Price, Corbin kick attempt failed.	
			Maryville 34, Ravenwood 7	
1	I-G	Maryvl 4		
			<i>8 plays, 76 yards, 3:28</i>	
	wor	D drivo	Orren, Seth kickoff 45 yards to the RVNWOODO, touchback.	
			start at 05:24. Garcia, Brian pass incomplete to Briningstool.	
			Garcia, Brian pass intercepted by Crowder, Drew at the RVNWOOD39, Crowder, Drew return 0 yards to the RVNWOOD39.	
			2 plays, 0 yards, 0:09	
			art at 05:15.	
			3 39 Chambers, Cade rush for 5 yards to the RVNWOOD34 (Smith, Jordan; Miller, Avery).	
	2-5 3-1		3 34 Hodge, Travonis rush for 4 yards to the RVNWOOD30 (Grimes, Reggie; Miller, Avery). 3 30 McGill, Parker rush for 1 yard to the RVNWOOD29, 1ST DOWN MARYVL (Davis, Richard; Grimes, Reggie).	R17
		Rvnwood	29 Hodge, Travonis rush for 10 yards to the RVNWOOD19, 1ST DOWN MARYVL (Colson, E.). 3 19 PENALTY RVNWOOD personal foul 10 yards to the RVNWOOD9, 1ST DOWN MARYVL.	R18 X19
1	I-G	Rvnwood	d 09 Chambers, Cade pass complete to Davis, Albert for 9 yards to the RVNWOOD0, TOUCHDOWN, clock 02:50.	
1	I-G	Rvnwood	1 03 Chambers, Cade pass attempt to Davis, Albert good.	
			Maryville 42, Ravenwood 7	
			<i>5 plays, 39 yards, 3:01</i> Orren, Seth kickoff 35 yards to the RVNWOOD25, Andrews, Trevor return 12 yards to the	
			RVNWOOD37 (Jett, Jackson).	
RAVEN	woo	D drive	start at 02:14.	
			Garcia, Brian rush for 6 yards to the RVNWOOD43.	
2-4	Rvn	wood 43	Garcia, Brian pass incomplete to Johnston, Ross.	
3-4			Garcia, Brian pass incomplete to Craig, Shane (Burchfield, Lou).	
4-4	Rvn	wood 43	Akers, Luke punt 38 yards to the MARYVL19, fair catch by Davis, Albert. 3 plays, 6 yards, 2:14	
	III F	drive st	art at 00:00.	

END OF 3rd QUARTER: Maryville 42, Ravenwood 7

Play-by-Play Summary (3rd quarter) Ravenwood vs Maryville (Dec. 7, 2019 at Cookeville, Tenn.)

		Time		1st D	owns	5	Convers	sions			
Quarter Summary	Score	Poss	R	Ρ	Х	Т	3rd	4th	Rushing	Passing	Penalties
Ravenwood	0	05:26	1	0	1	2	0-2	0-0	8-13	1-5-1-4	3-27
Maryville	14	06:29	6	1	1	8	1-1	0-0	10-83	3-3-0-22	1-15

Quickie Statistics (3rd quarter) Ravenwood vs Maryville (Dec. 7, 2019 at Cookeville, Tenn.)

	RVNWOOD	MARYVL
Score	7	42
FIRST DOWNS	7	19
RUSHES-YARDS (NET)	19-28	34-203
PASSING YDS (NET)	82	162
Passes Att-Comp-Int	15-7-1	16-12-0
TOTAL OFFENSE PLAYS-YARDS	34-110	50-365
Fumble Returns-Yards	0-0	0-0
Punt Returns-Yards	0-0	0-0
Kickoff Returns-Yards	6-71	1-26
Interception Returns-Yards	0-0	1-0
Punts (Number-Avg)	3-39.7	1-44.0
Fumbles-Lost	2-2	0-0
Penalties-Yards	6-41	2-25
Possession Time	13:36	22:19
Third-Down Conversions	2 of 7	9 of 11
Fourth-Down Conversions	1 of 1	1 of 1

Ravenwood

Ravenwood <u>Rushing</u> Rice, Antonio Grimes, Reggie Pace, Connor Garcia, Brian	No. Gain LossNetTDLgAvg9342320133.61404044.0423-101-0.251724-707-1.4	Chambers, Cade 10 76 0 76 McGill, Parker 6 9 0 9 Davis, Albert 1 6 0 6	D Lg Avg 2 26 6.6 2 33 7.6 0 2 1.5 0 6 6.0
<u>Passing</u> Garcia, Brian	<u>C-A-I Yds TD Long Sack</u> 7-15-1 82 1 28 1	PassingC-A-IYdsTDLChambers, Cade12-16-01622	<u>ong Sack</u> 69 0
<u>Receiving</u> Mason, Andrew Briningstool Johnston, Ross Craig, Shane	No.YardsTDLong238128218014216012110010	Hodge, Travonis 4 29 0	<u>ng</u> 69 14 11
Punting Akers, Luke	No.YdsAvgLongIn20TB311939.74520	PuntingNo.YdsAvgLongSloan, Brody14444.044	
Punt Returns	No. Yards TD Long	Punt Returns No. Yards TD Lor	<u>ıg</u>
Kick Returns Andrews, Trevor Smitherman, Jt	No.YardsTDLong443014228019	<u>Kick Returns No. Yards TD Lor</u> Davis, Albert 1 26 0 2	n <u>g</u> 26
Tackles	UA-A Total Sacks TFL	Tackles UA-A Total Sacks	TFL
Colson, E. Grimes, Reggie	4-4 6.0 0.0 0.0 4-4 6.0 0.0 0.5	Orren, Seth 4-3 5.5 0.0 Shelton, Mason 4-2 5.0 1.0	0.0 1.0
Barton, Graham	4-1 4.5 0.0 0.5	Jett, Jackson 3-1 3.5 0.0	0.0
Dawson, Myles	2-5 4.5 0.0 0.0	Burchfield, Lou 2-2 3.0 0.0	1.0
Qtr Time	Scoring Play		V-H
1st 10:08	MARYVL - Hodge, Travonis 1 yd run (Pri		0 - 7
05:15	MARYVL - Chambers, Cade 1 yd run (Pr		0 - 14 7 - 14
01:48 2nd 07:20	RVNWOOD - Mason, Andrew 28 yd pass from Garcia, I MARYVL - Maples, Ashton 11 yd pass from Chambers,		7 - 14
00:24	MARYVL - Chambers, Cade 33 yd run (P		7 - 21
3rd 05:24	MARYVL - Hodge, Travonis 26 yd run (P		7 - 34
02:50	MARYVL - Davis, Albert 9 yd pass from Chambers, Cac		7 - 42

Play-by-Play Summary (4th quarter) Ravenwood vs Maryville (Dec. 7, 2019 at Cookeville, Tenn.)

1-10 Maryvl		
1-10 Maryvl		P20
1 10 Mamud	MARYVL (Fisher, Jackson).	
1-10 Maryvl 2-8 Maryvl		
3-12 Maryvi		
4-12 Maryvi		
	4 plays, 8 yards, 3:03	
RAVENWOOD drive		
	Garcia, Brian sacked for loss of 18 yards to the RVNWOOD23 (Shelton, Mason), PENALTY	
	RVNWOOD intentional grounding (Garcia, Brian) 5 yards to the RVNWOOD18.	
2-33 Rvnwood 18		
2-33 Rvnwood 18	B Garcia, Brian pass complete to Craig, Shane for 35 yards to the MARYVL47, 1ST DOWN	Х9
	RVNWOOD (Rouse, Caleb), PENALTY MARYVL personal foul (Shelton, Mason) 15 yards to the	
	MARYVL32, 1ST DOWN RVNWOOD.	
1-10 Maryvl 32	1st and 10.	
1-10 Maryvl 32	Grimes, Reggie rush for 15 yards to the MARYVL17, 1ST DOWN RVNWOOD (Shelton, Mason).	R10
1-10 Maryvl 17	Timeout Maryville, clock 05:13.	
1-10 Maryvl 17	Garcia, Brian pass incomplete to Briningstool (Brooks, Matthew). 2nd and 10.	
2-10 Maryvl 17 2-10 Maryvl 17	Garcia, Brian rush for 12 yards to the MARYVL5, 1ST DOWN RVNWOOD.	R11
1-G MaryvI 05	Garcia, Brian pass incomplete to Craig, Shane.	K I I
2-G Maryvi 05	Garcia, Brian pass incomplete to Graig, Shane.	
3-G Maryvi 05	Garcia, Brian rush for 5 yards to the MARYVLO, TOUCHDOWN, clock 02:22.	
1-G MaryvI 03	Akers, Luke kick attempt good.	
	Maryville 42, Ravenwood 14	
	8 plays, 59 yards, 6:37	
	Akers, Luke kickoff 12 yards to the MARYVL48, on-side kick, recovered by MARYVL Ward,	
	Sean on MARYVL48.	
MARYVILLE drive s		
1-10 Maryvl	3	
2-4 Rvnwoo	d 46 Phillips, J. rush for loss of 3 yards to the RVNWOOD49, fumble by Phillips, J. recovered	
	by RVNWOOD Davis, Richard at RVNWOOD47.	
RAVENWOOD drive	2 plays, 5 yards, 0:50	
	Garcia, Brian pass complete to Briningstool for 12 yards to the MARYVL41, 1ST DOWN	P12
	RVNWOOD (Garner, Brock).	112
1-10 Maryvl 41	Garcia, Brian pass incomplete to Briningstool.	
2-10 Maryvl 41	Garcia, Brian pass complete to Mason, Andrew for 6 yards to the MARYVL35 (Cox, Michael).	
3-4 Maryvl 35	Timeout Ravenwood, clock 00:47.	
3-4 MaryvI 35	Garcia, Brian pass incomplete to Craig, Shane.	
4-4 Maryvl 35	Garcia, Brian pass complete to Briningstool for 14 yards to the MARYVL21, 1ST DOWN	P13
	RVNWOOD (Cox, Michael).	
1-10 Maryvl 21	Garcia, Brian pass complete to Briningstool for 21 yards to the MARYVLO, 1ST DOWN	P14
	RVNWOOD, TOUCHDOWN, clock 00:27.	
1-G Maryvl 03	Akers, Luke kick attempt good.	
	Maryville 42, Ravenwood 21	
1-G Rvnwood 40) Timeout Ravenwood, clock 00:27.	
	6 plays, 53 yards, 1:05	
	Akers, Luke kickoff 11 yards to the MARYVL49, on-side kick, recovered by MARYVL Orren,	
MARYVILLE drive s	Seth on MARYVL49.	
1-10 Maryvi		
	End of game, clock 00:00.	
	1 play, minus 5 yards, 0:25	
	FINAL SCORE: Maryville 42, Ravenwood 21	

		Time		1st D	owns	5	Conve	rsions			
Quarter Summary	Score	Poss	R	Р	Х	Т	3rd	4th	Rushing	Passing	Penalties
Ravenwood	14	07:42	2	4	1	7	1-2	1-1	4-14	5-10-0-88	1-5
Maryville	0	04:18	0	1	0	1	0-1	0-0	5-(-2)	1-2-0-10	1-15

Quickie Statistics (4th quarter) Ravenwood vs Maryville (Dec. 7, 2019 at Cookeville, Tenn.)

	RVNWOOD	MARYVL
Score	21	42
FIRST DOWNS	14	20
RUSHES-YARDS (NET)	23-42	39-201
PASSING YDS (NET)	170	172
Passes Att-Comp-Int	25-12-1	18-13-0
TOTAL OFFENSE PLAYS-YARDS	48-212	57-373
Fumble Returns-Yards	0-0	0-0
Punt Returns-Yards	0-0	0-0
Kickoff Returns-Yards	6-71	1-26
Interception Returns-Yards	0-0	1-0
Punts (Number-Avg)	3-39.7	2-38.0
Fumbles-Lost	2-2	1-1
Penalties-Yards	7-46	3-40
Possession Time	21:18	26:37
Third-Down Conversions	3 of 9	9 of 12
Fourth-Down Conversions	2 of 2	1 of 1

Maryville

Ravenwood

Ravenwood		ivial yvine	
Rushing	No. Gain Loss Net TD Lg Avg	Rushing No. Gain Loss Net TE	D Lg Avg
Rice, Antonio	9 34 2 32 0 13 3.6		2 26 6.6
Grimes, Reggie	2 19 0 19 0 15 9.5		2 33 7.6
Pace, Connor	4 2 3 -1 0 1 -0.2		0 6 1.4
Garcia, Brian	8 34 42 -8 1 12 -1.0		0 6 6.0
Passing	C-A-I Yds TD Long Sack	Passing C-A-I Yds TD L	ong Sack
Garcia, Brian	12-25-1 170 2 35 2	Chambers, Cade 13-18-0 172 2	69 0
earoia, brian			0, 0
Receiving	No. Yards TD Long	Receiving No. Yards TD Lor	าต
Briningstool	5 65 1 21		<u>.9</u> 69
Mason, Andrew	3 44 1 28		14
Craig, Shane	2 45 0 35		11
Johnston, Ross	2 16 0 12		10
John Storr, 1033	2 10 0 12		10
Punting	No. Yds Avg Long In20 TB	Punting No. Yds Avg Long	In20 TB
Akers, Luke	3 119 39.7 45 2 0	Sloan, Brody 2 76 38.0 44	
Punt Returns	No. Yards TD Long	Punt Returns No. Yards TD Lon	าต
			19
Kick Returns	<u>No. Yards TD Long</u>	Kick Returns No. Yards TD Lon	າດ
Andrews, Trevor	4 43 0 14		26
Smitherman, Jt	2 28 0 19		
onnan, st	2 20 0 17		
Tackles	UA-A Total Sacks TFL	Tackles UA-A Total Sacks	TFL
Colson, E.	4-4 6.0 0.0 0.0	Shelton, Mason 6-2 7.0 2.0	2.0
Grimes, Reggie	4-4 6.0 0.0 0.5	Orren, Seth 4-3 5.5 0.0	0.0
Smith, Jordan	4-2 5.0 0.0 1.5	Jett, Jackson 3-1 3.5 0.0	0.0
Barton, Graham	4-1 4.5 0.0 0.5	Burchfield, Lou 2-2 3.0 0.0	1.0
<u>Qtr</u> Time	Scoring Play		V-H
1st 10:08	MARYVL - Hodge, Travonis 1 yd run (Pri	ice, Corbin kick), 6-80 1:57	0 - 7
05:15	MARYVL - Chambers, Cade 1 yd run (Pri		0 - 14
01:48	RVNWOOD - Mason, Andrew 28 yd pass from Garcia, I		7 - 14
2nd 07:20	MARYVL - Maples, Ashton 11 yd pass from Chambers,		7 - 21
00:24	MARYVL - Chambers, Cade 33 yd run (P		7 - 28
3rd 05:24	MARYVL - Hodge, Travonis 26 yd run (P		7 - 34
02:50		de (Davis, Albert pass from Chambers, Cade), 5-39 3:01	7 - 42
4th 02:22	RVNWOOD - Garcia, Brian 5 yd run (Ake		14 - 42
00:27	RVNWOOD - Briningstool 21 yd pass from Garcia, Brian		21 - 42
00.27	Reference Dimingstoor 21 ya pass nom Gardia, Dha		<u>-</u> -

November 2 - November 29, 2018



Notes:

All times are local time. In the first and second rounds the higher seeded team shall be the host school. In the third round and semifinals in even-numbered years the bottom team in each bracket shall be the host team. If two teams from the same region meet in the third round, the team seeded higher in the region standings shall host.



November 3 - December 1, 2017



Notes:

All times are local time. In the first and second rounds the higher seeded team shall be the host school. In the third round and semifinals in odd-numbered years the top team in each bracket shall be the host team. If two teams from the same region meet in the third round, the team seeded higher in the region standings shall host.



November 4 - December 3, 2016



Notes:

All times are local time. In all play-off games the higher seed shall host in the first, second, and third round of the playoffs. In the semifinals in even-numbered years the bottom team in each bracket shall be the host team. If two teams from the same region meet in the semifinal round, the team seeded higher in the region standings shall host.



November 6 - December 5, 2015



Notes:

All times are local time. In all play-off games the higher seed shall host in the first, second, and third round of the playoffs. In the semifinals in odd-numbered years the top team in each bracket shall be the host team. If



two teams from the same region meet in the semifinal round, the team seeded higher in the region standings shall host.

Scoring Summary (Final) The Automated ScoreBook Ravenwood vs Maryville (Dec 05, 2015 at Cookeville, Tenn.)

Ravenwood (14-1) vs. Maryville (14-1) Date: Dec 05, 2015 • Site: Cookeville, Tenn. • Stadium: Tucker Stadium Attendance:

Score by Quarters	1	2	3	4	Total
Ravenwood	3	17	3	3	26
Maryville	7	10	0	0	17

Qtr Time	Scoring Play	V-H
1st 05:59	RAV - Crews Holt 23 yd field goal, 11-75 4:17	3 - 0
03:25	MARY - Blake Watson 11 yd pass from Dylan Hopkins (Matthew Cone kick), 7-75 2:34	3 - 7
2nd 11:51	MARY - Matthew Cone 42 yd field goal, 8-19 2:49	3 - 10
10:28	RAV - Chris Rowland 63 yd pass from Andrew Rappe (Crews Holt kick), 3-70 1:23	10 - 10
09:05	MARY - Brian Tillery 12 yd pass from Dylan Hopkins (Matthew Cone kick), 3-63 1:23	10 - 17
03:33	RAV - Crews Holt 27 yd field goal, 15-62 5:32	13 - 17
01:09	RAV - Carter Nelson 5 yd pass from Chris Rowland (Crews Holt kick), 3-28 0:29	20 - 17
3rd 07:54	RAV - Crews Holt 42 yd field goal, 12-34 4:06	23 - 17
4th 05:29	RAV - Crews Holt 33 yd field goal, 4-7 1:24	26 - 17

Kickoff time: 7:00 pm • End of Game: 9:46 pm • Total elapsed time: 2:46 Officials: Referee: David Wade; Umpire: Chris Gilley; Linesman: T.Washington; Line judge: Kevin Davis; Back judge: Brandon Pipkin; Field judge: Greg Boston; Side judge: Michael Hays; Center judge: Danny Jones; Temperature: 41 • Wind: Calm • Weather: Clear & Cold Offensive MVP: Crews Holt (Ravenwood) Defensive MVP: T.D. Blackmon (Maryville)

Team Statistics (Final) The Automated ScoreBook Ravenwood vs Maryville (Dec 05, 2015 at Cookeville, Tenn.)

	RAV	MARY
FIRST DOWNS	17	13
Rushing	11	3
Passing	5	9
Penalty	1	1
NET YARDS RUSHING	155	68
Rushing Attempts	57	27
Average Per Rush	2.7	2.5
Rushing Touchdowns	0	0
Yards Gained Rushing	202	112
Yards Lost Rushing	47	44
NET YARDS PASSING	156	198
Completions-Attempts-Int	10-15-1	10-24-3
Average Per Attempt	10.4	8.2
Average Per Completion	15.6	19.8
Passing Touchdowns	2	2
TOTAL OFFENSE YARDS	311	266
Total offense plays	72	51
Average Gain Per Play	4.3	5.2
Fumbles: Number-Lost	1-0	1-1
Penalties: Number-Yards	7-60	7-77
PUNTS-YARDS	3-104	5-145
Average Yards Per Punt	34.7	29.0
Net Yards Per Punt	28.0	27.6
Inside 20	1	2
50+ Yards	0	0
Touchbacks	1	0
Fair catch	2	0
KICKOFFS-YARDS	7-248	4-128
Average Yards Per Kickoff	35.4	32.0
Net Yards Per Kickoff	23.9	25.8
Touchbacks	0	0
Punt returns: Number-Yards-TD	2-7-0	0-0-0
Average Per Return	3.5	0.0
Kickoff returns: Number-Yds-TD	2-25-0	4-81-0
Average Per Return	12.5	20.2
Interceptions: Number-Yds-TD	3-17-0	1-4-0
Fumble Returns: Number-Yds-TD	0-0-0	0-0-0
Miscellaneous Yards	0	0
Possession Time	29:44	18:16
1st Quarter	5:02	6:58
2nd Quarter	8:41	3:19
3rd Quarter	7:45	4:15
4th Quarter	8:16	3:44
Third-Down Conversions	8 of 17	2 of 9
Fourth-Down Conversions	0 of 1	1 of 1
Red-Zone Scores-Chances	4-5	3-4
Touchdowns	1-5	2-4
Field goals	3-5	1-4
Sacks By: Number-Yards	2-21	1-7
PAT Kicks	2-2	2-2
Field Goals	4-5	1-1
Points off turnovers	7	3

Individual Statistics (Final) The Automated ScoreBook Ravenwood vs Maryville (Dec 05, 2015 at Cookeville, Tenn.)

Ravenwood

Maryville

Rushing Connor Jeffries Andrew Rappe Chris Rowland <u>TEAM</u> Totals	No. Gain LossNetTDLgAvg22804760203.5227620560152.512466400123.31017-1700-17.057202471550202.7	RushingNo. Gain LossNetTDLgAvgJordan Ervin6281270194.5Christian Markham5309210234.2Dylan Hopkins114328150231.4Isaiah Cobb1808088.0Dylan Hopkins2211020.5Brian Tillery1105-500-5.0Totals2711244680232.5
Passing Andrew Rappe Chris Rowland Totals	C-A-IYdsTDLongSack9-14-115116311-1-0515010-15-11562631	PassingC-A-IYdsTDLongSackDylan Hopkins9-23-31392292Christian Markham1-1-0590590Totals10-24-31982592
Receiving Chris Rowland Nathan Facer Carter Nelson <u>Nathan Freeman</u> Totals	No. YardsTDLong51171632280172615150510156263	ReceivingNo.YardsTDLongBrian Tillery347119Christian Markham237029Dylan Hopkins159059Dylan Hopkins121021Kelby Brock112012Blake Watson11111Kyle Cunningham1505Cameron Walker0600Totals10198259
Punting Grayson Linde Totals	No.YdsAvgLongIn20TB310434.74211310434.74211	PuntingNo.YdsAvgLongIn20TBLuke Orren514529.04120Totals514529.04120
Returns Chris Rowland Andrew Lutgens Caelen Gleaves Tahj Williams Nate Stoner Totals	Punt Kickoff Intercept No Yds Lg No Yds Lg 2 7 7 0 18 18 0 0 0 0 0 0 0 0 1 6 6 0 0 0 2 7 5 0 0 0 0 0 0 0 0 1 11 11 0 0 0 0 0 0 0 0 0 2 7 7 2 25 18 3 17 11	PuntKickoffInterceptReturnsNo YdsLgNo YdsLgNo YdsLgT.D. Blackmon00000144Roman Nelson000100000Drake Martin00015050000Jordan Ervin00048150144
Field goals Crews Holt Crews Holt Crews Holt Crews Holt Crews Holt	Qtr Time Dist Result 1st 05:59 23 yards Good 2nd 03:33 27 yards Good 2nd 01:53 48 yards Missed 3rd 07:54 42 yards Good 4th 05:29 33 yards Good	Field goalsQtrTimeDistResultMatthew Cone2nd11:5142 yardsGood
Kickoffs Crews Holt	No. Yards Avg TB OB 7 248 35.4 0 0	KickoffsNo.YardsAvgTBOBMatthew Cone412832.000
All-purpose Chris Rowland Connor Jeffries Andrew Rappe Nathan Facer	RunRcvKRPRIRTotal401171870182760000765600005602800028	All-purposeRunRcvKRPRIRTotalJordan Ervin270500077Dylan Hopkins155900074Christian Markham213700058Brian Tillery14700048

FUMBLES: Ravenwood-Andrew Rappe 1-0. Maryville-Dylan Hopkins 1-1.

Defensive Statistics (Final) The Automated ScoreBook Ravenwood vs Maryville (Dec 05, 2015 at Cookeville, Tenn.)

# Ravenwood	Solo	Ast	Total S	Sacks-Yds	TFL-Yds	FF	FR-Yds	Int-Yds	BrUp	Blks	QBH
19 John Thompson	5	5	10	-	1.5-5	-	-	-	-	-	-
9 Nate Stoner	4	1	5	-	-	-	-	1-0	-	-	-
17 Andrew Lutgens	3	2	5	-	1.0-2	-	-	1-6	-	-	-
48 Jack Kopecky	2	0	2	2.0-21	2.0-21	1	1-0	-	-	-	-
21 Nick Stallcup	2	0	2	-	-	-	-	-	1	-	-
89 Brad Bloedorn	1	1	2	-	0.5-5	-	-	-	1	-	-
3 Argodele Babalola	1	1	2	-	-	-	-	-	1	-	-
10 Sean Spence	1	1	2	-	-	-	-	-	-	-	-
54 Jordan Moore	1	1	2	-	-	-	-	-	-	-	-
6 Tahj Williams	0	2	2	-	1.0-5	-	-	1-11	-	-	-
85 D'Angelo Rice	1	0	1	-	-	-	-	-	-	-	-
20 Darius Harper	1	0	1	-	-	-	-	-	-	-	-
97 Crews Holt	1	0	1	-	-	-	-	-	-	-	-
29 Graham Wallace	1	0	1	-	-	-	-	-	-	-	-
44 Connor Jeffries	1	0	1	-	-	-	-	-	-	-	-
43 Grayson Linde	1	0	1	-	-	-	-	-	-	-	-
32 Caelen Gleaves	0	1	1	-	-	-	-	-	1	-	-
1 Zach Erickson	0	1	1	-	-	-	-	-	-	-	-
Totals	26	16	42	2.0-21	6.0-38	1	1-0	3-17	4	0	0
# Maryville	Solo			Sacks-Yds	TFL-Yds	FF	FR-Yds	Int-Yds	BrUp	Blks	QBH
27 T.D. Blackmon	12	4	16	Sacks-Yds -	1.0-5	FF -	FR-Yds -	Int-Yds 1-4	-	Blks -	<u>QBH</u>
27 T.D. Blackmon5 Drake Martin	12 6	4 2	16 8			FF - -	FR-Yds - -		BrUp - 3	Blks -	<u>QBH</u> - -
27 T.D. Blackmon5 Drake Martin76 Colton Murrell	12 6 5	4 2 3	16 8 8	- -	1.0-5 1.0-3 -	FF - - -	FR-Yds - - -		-	Blks - -	<u>OBH</u> - -
27 T.D. Blackmon5 Drake Martin76 Colton Murrell88 Matt Young	12 6	4 2 3 1	16 8		1.0-5 1.0-3	FF - - -	FR-Yds - - - -		-	BIks - - -	<u>QBH</u> - - -
 27 T.D. Blackmon 5 Drake Martin 76 Colton Murrell 88 Matt Young 70 Blake Oliveira 	12 6 5 6	4 2 3 1 0	16 8 8 7 6	- -	1.0-5 1.0-3 -	FF - - - -	FR-Yds - - - - -		-	Blks - - - -	<u>OBH</u> - - - -
 27 T.D. Blackmon 5 Drake Martin 76 Colton Murrell 88 Matt Young 70 Blake Oliveira 20 Josh Yaokum 	12 6 5 6	4 2 3 1 0 2	16 8 7 6 6	- -	1.0-5 1.0-3 - 2.0-8 - -	- - -	FR-Yds - - - - - -	1-4 - - -	-	Blks - - - - - -	<u>OBH</u> - - - - -
 27 T.D. Blackmon 5 Drake Martin 76 Colton Murrell 88 Matt Young 70 Blake Oliveira 20 Josh Yaokum 23 Tyler Zwolinski 	12 6 5 6 4 4	4 2 3 1 0 2 1	16 8 7 6 5	- - 1.0-7 -	1.0-5 1.0-3 - 2.0-8 - - 1.0-2	- - -	FR-Yds - - - - - - - -	1-4 - - -	- 3 - - - -	Blks - - - - - - -	<u>OBH</u> - - - - - -
 27 T.D. Blackmon 5 Drake Martin 76 Colton Murrell 88 Matt Young 70 Blake Oliveira 20 Josh Yaokum 23 Tyler Zwolinski 44 Trejaun Purty 	12 6 5 6 4 4 4	4 2 3 1 0 2 1 1	16 8 7 6 5 5	- - 1.0-7 -	1.0-5 1.0-3 - 2.0-8 - -		FR-Yds - - - - - - - - - - - -	1-4 - - -	-	Blks - - - - - - - - - - - - -	<u>OBH</u> - - - - - - -
 27 T.D. Blackmon 5 Drake Martin 76 Colton Murrell 88 Matt Young 70 Blake Oliveira 20 Josh Yaokum 23 Tyler Zwolinski 44 Trejaun Purty 40 Roman Nelson 	12 6 5 6 4 4 4 3	4 2 3 1 0 2 1 1 1	16 8 7 6 5 5 4	- - 1.0-7 -	1.0-5 1.0-3 - 2.0-8 - - 1.0-2		FR-Yds - - - - - - - - - - - - - - - -	1-4 - - -	- 3 - - - -	BIks - - - - - - - - - - - - - - - - - - -	<u>OBH</u> - - - - - - - - - - - -
 27 T.D. Blackmon 5 Drake Martin 76 Colton Murrell 88 Matt Young 70 Blake Oliveira 20 Josh Yaokum 23 Tyler Zwolinski 44 Trejaun Purty 40 Roman Nelson 14 Hunter Townsend 	12 6 5 6 4 4 4 3 2	4 2 3 1 0 2 1 1 1 1 0	16 8 7 6 5 5 4 2	- - 1.0-7 - - -	1.0-5 1.0-3 - 2.0-8 - - 1.0-2 1.0-1		- - - - - -	1-4 - - -	- 3 - - - -		<u>OBH</u> - - - - - - - - - - - - - - - - - - -
 27 T.D. Blackmon 5 Drake Martin 76 Colton Murrell 88 Matt Young 70 Blake Oliveira 20 Josh Yaokum 23 Tyler Zwolinski 44 Trejaun Purty 40 Roman Nelson 14 Hunter Townsend 62 Jack Williams 	12 6 5 6 4 4 4 3 2 2	4 2 3 1 0 2 1 1 1 1 0 0	16 8 7 6 5 5 4 2 2	- - 1.0-7 - - -	1.0-5 1.0-3 - 2.0-8 - - 1.0-2 1.0-1		- - - - - -	1-4 - - -	- 3 - - - -		<u>QBH</u> - - - - - - - - - - - - - - - - - - -
 27 T.D. Blackmon 5 Drake Martin 76 Colton Murrell 88 Matt Young 70 Blake Oliveira 20 Josh Yaokum 23 Tyler Zwolinski 44 Trejaun Purty 40 Roman Nelson 14 Hunter Townsend 62 Jack Williams 2 Isaiah Cobb 	12 6 5 6 4 4 4 3 2	4 2 3 1 0 2 1 1 1 1 0	16 8 7 6 5 5 4 2 2 2	- - 1.0-7 - - - - - - -	1.0-5 1.0-3 - 2.0-8 - - 1.0-2 1.0-1		- - - - - -	1-4 - - -	- 3 - - - -		QBH
 27 T.D. Blackmon 5 Drake Martin 76 Colton Murrell 88 Matt Young 70 Blake Oliveira 20 Josh Yaokum 23 Tyler Zwolinski 44 Trejaun Purty 40 Roman Nelson 14 Hunter Townsend 62 Jack Williams 2 Isaiah Cobb 25 Dylan Delozier 	12 6 5 6 4 4 3 2 2 2 1 1	4 2 3 1 0 2 1 1 1 0 0 0 1 1	16 8 7 6 5 5 4 2 2 2 2 2	- - 1.0-7 - - - - - - -	1.0-5 1.0-3 - 2.0-8 - - 1.0-2 1.0-1		- - - - - -	1-4 - - -	- 3 - - - -		QBH - - - - - - - - - - - - - - - - - - -
 27 T.D. Blackmon 5 Drake Martin 76 Colton Murrell 88 Matt Young 70 Blake Oliveira 20 Josh Yaokum 23 Tyler Zwolinski 44 Trejaun Purty 40 Roman Nelson 14 Hunter Townsend 62 Jack Williams 2 Isaiah Cobb 	12 6 5 6 4 4 3 2 2 1	4 2 3 1 0 2 1 1 1 1 0 0 1	16 8 7 6 5 5 4 2 2 2	- - - - - - - - - - - - - - - - - - -	1.0-5 1.0-3 - 2.0-8 - - 1.0-2 1.0-1		- - - - - -	1-4 - - -	- 3 - - - -		QBH - - - - - - - - - - - - - - - - - - -
 27 T.D. Blackmon 5 Drake Martin 76 Colton Murrell 88 Matt Young 70 Blake Oliveira 20 Josh Yaokum 23 Tyler Zwolinski 44 Trejaun Purty 40 Roman Nelson 14 Hunter Townsend 62 Jack Williams 2 Isaiah Cobb 25 Dylan Delozier 18 Josh Rouse 22 Jordan Ervin 	12 6 5 6 4 4 3 2 2 2 1 1 1 1 1	4 2 3 1 0 2 1 1 1 0 0 1 1 0 0	16 8 7 6 5 5 4 2 2 2 2 2 1 1	- - - - - - - - - - - - - - - - - - -	1.0-5 1.0-3 - 2.0-8 - - 1.0-2 1.0-1		- - - - - -	1-4 - - -	- 3 - - - -		QBH - - - - - - - - - - - - - - - - - - -
 27 T.D. Blackmon 5 Drake Martin 76 Colton Murrell 88 Matt Young 70 Blake Oliveira 20 Josh Yaokum 23 Tyler Zwolinski 44 Trejaun Purty 40 Roman Nelson 14 Hunter Townsend 62 Jack Williams 2 Isaiah Cobb 25 Dylan Delozier 18 Josh Rouse 	12 6 5 6 4 4 3 2 2 2 1 1 1	4 2 3 1 0 2 1 1 1 0 0 1 1 1 0	16 8 7 6 5 5 4 2 2 2 2 2 1	- - - - - - - - - - - - - - - - - - -	1.0-5 1.0-3 - 2.0-8 - - 1.0-2 1.0-1		- - - - - -	1-4 - - -	- 3 - - - -		QBH
 27 T.D. Blackmon 5 Drake Martin 76 Colton Murrell 88 Matt Young 70 Blake Oliveira 20 Josh Yaokum 23 Tyler Zwolinski 44 Trejaun Purty 40 Roman Nelson 14 Hunter Townsend 62 Jack Williams 2 Isaiah Cobb 25 Dylan Delozier 18 Josh Rouse 22 Jordan Ervin 72 Lakin McCall 29 Ramadan Gibril 	12 6 5 6 4 4 3 2 2 2 1 1 1 1 1	4 2 3 1 0 2 1 1 1 0 0 1 1 0 0	16 8 7 6 5 5 4 2 2 2 2 2 1 1	- - - - - - - - - - - - - - - - - - -	1.0-5 1.0-3 - 2.0-8 - - 1.0-2 1.0-1		- - - - - -	1-4 - - -	- 3 - - - -		QBH - - - - - - - - - - - - - - - - - - -
 27 T.D. Blackmon 5 Drake Martin 76 Colton Murrell 88 Matt Young 70 Blake Oliveira 20 Josh Yaokum 23 Tyler Zwolinski 44 Trejaun Purty 40 Roman Nelson 14 Hunter Townsend 62 Jack Williams 2 Isaiah Cobb 25 Dylan Delozier 18 Josh Rouse 22 Jordan Ervin 72 Lakin McCall 	12 6 5 6 4 4 4 3 2 2 1 1 1 1 1 0	4 2 3 1 0 2 1 1 1 0 0 1 1 0 0 1	16 8 7 6 5 5 4 2 2 2 2 2 1 1 1	- - - - - - - - - - - - - - - - - - -	1.0-5 1.0-3 - 2.0-8 - - 1.0-2 1.0-1		- - - - - -	1-4 - - -	- 3 - - - -		<u>OBH</u>

Drive Chart (By Team) (Final) The Automated ScoreBook Ravenwood vs Maryville (Dec 05, 2015 at Cookeville, Tenn.)

	Drive Started					Drive	Consum	ned	
Team	Qtr	Spot	Time	Obtained	Spot	Time	How lost	PI - Yds	TOP
RAV	1st	R19	10:16	Punt	M06	05:59	*FIELD GOAL	11 - 75	4:17.
RAV		R38	03:25	Kickoff	R39	02:40	Interception	2 - 1	0:45
RAV	2nd	R30	11:51	Kickoff	M00	10:28	*TOUCHDOWN	3 - 70	1:23
RAV		R28	09:05	Kickoff	M10	03:33	*FIELD GOAL	15 - 62	5:32.
RAV		M20	02:58	Fumble	M31	01:53	Missed FG	4 - (11)	1:05 .
RAV		M28	01:38	Interception	M00	01:09	*TOUCHDOWN	3 - 28	0:29.
RAV		R12	00:12	Punt	R16	00:00	End of half	1 - 4	0:12
RAV	3rd	R41	12:00	Kickoff	M25	07:54	*FIELD GOAL	12 - 34	4:06
RAV		R09	06:04	Interception	R44	02:25	Punt	7 - 35	3:39
RAV	4th	R34	12:00	Punt	M47	08:48	Punt	6 - 19	3:12
RAV		M23	06:53	Punt	M16	05:29	*FIELD GOAL	4 - 7	1:24 .
RAV		R46	04:37	Punt	M42	02:36	Punt	5 - 12	2:01
RAV		R20	01:39	Interception	R05	00:00	Downs	4 - (15)	1:39

	1st	2nd	3rd	4th	1st	2nd	
Ravenwood	Qtr	Qtr	Qtr	Qtr	Half	Half	Total
Time of possession	05:02	08:41	07:45	08:16	13:43	16:01	29:44
3rd down conversions	2-3	3-5	2-4	1-5	5-8	3-9	8-17
Average field position	R28	R44	R25	R44	R39	R37	R38
4th down conversions	0-0	0-0	0-0	0-1	0-0	0-1	0-1

		Drive Started				Driv	Consumed		
Team	Qtr	Spot	Time	Obtained	Spot	Time	How lost	PI - Yds	TOP
MARY	1st	R46	12:00	Kickoff	M47	10:16	Punt	3 - (7)	1:44
MARY		M25	05:59	Kickoff	R00	03:25	*TOUCHDOWN	7 - 75	2:34.
MARY		R44	02:40	Interception	R25	11:51	*FIELD GOAL	8 - 19	2:49.
MARY	2nd	M37	10:28	Kickoff	R00	09:05	*TOUCHDOWN	3 - 63	1:23.
MARY		M32	03:33	Kickoff	M20	02:58	Fumble	2 - (12)	0:35
MARY		M20	01:53	Missed FG	M25	01:38	Interception	2 - 5	0:15
MARY		M37	01:09	Kickoff	M44	00:12	Punt	3 - 7	0:57
MARY	3rd	M40	12:00	Possession	M40	12:00	Kickoff	0 - 0	0:00
MARY		M39	07:54	Kickoff	R12	06:04	Interception	5 - 49	1:50.
MARY		M33	02:25	Punt	M48	00:00	Punt	4 - 15	2:25
MARY	4th	M08	08:48	Punt	M01	06:53	Punt	3 - (7)	1:55
MARY		M29	05:29	Kickoff	M24	04:37	Punt	3 - (5)	0:52
MARY		M20	02:36	Punt	R33	01:39	Interception	9 - 47	0:57
MARY		R05	00:00	Downs	R05	00:00	End of half	0 - 0	0:00

	1st	2nd	3rd	4th	1st	2nd	
Maryville	Qtr	Qtr	Qtr	Qtr	Half	Half	Total
Time of possession	06:58	03:19	04:15	03:44	10:17	07:59	18:16
3rd down conversions	2-3	0-2	0-1	0-3	2-5	0-4	2-9
Average field position	M45	M31	M36	M19	M37	M25	M32
4th down conversions	0-0	0-0	0-0	1-1	0-0	1-1	1-1

Drive Chart (By Quarter) (Final) The Automated ScoreBook Ravenwood vs Maryville (Dec 05, 2015 at Cookeville, Tenn.)

			Drive St	tarted		Driv	e Ended	Consum	ned
Team	Qtr	Spot	Time	Obtained	Spot	Time	How lost	PI - Yds	TOP
MARY	1st	R46	12:00	Kickoff	M47	10:16	Punt	3 - (7)	1:44
RAV		R19	10:16	Punt	M06	05:59	*FIELD GOAL	11 - 75	4:17.
MARY		M25	05:59	Kickoff	R00	03:25	*TOUCHDOWN	7 - 75	2:34 .
RAV		R38	03:25	Kickoff	R39	02:40	Interception	2 - 1	0:45
MARY		R44	02:40	Interception	R25	11:51	*FIELD GOAL	8 - 19	2:49.
RAV	2nd	R30	11:51	Kickoff	M00	10:28	*TOUCHDOWN	3 - 70	1:23
MARY		M37	10:28	Kickoff	R00	09:05	*TOUCHDOWN	3 - 63	1:23 .
RAV		R28	09:05	Kickoff	M10	03:33	*FIELD GOAL	15 - 62	5:32.
MARY		M32	03:33	Kickoff	M20	02:58	Fumble	2 - (12)	0:35
RAV		M20	02:58	Fumble	M31	01:53	Missed FG	4 - (11)	1:05.
MARY		M20	01:53	Missed FG	M25	01:38	Interception	2 - 5	0:15
RAV		M28	01:38	Interception	M00	01:09	*TOUCHDOWN	3 - 28	0:29.
MARY		M37	01:09	Kickoff	M44	00:12	Punt	3 - 7	0:57
RAV		R12	00:12	Punt	R16	00:00	End of half	1 - 4	0:12
MARY	3rd	M40	12:00	Possession	M40	12:00	Kickoff	0 - 0	0:00
RAV		R41	12:00	Kickoff	M25	07:54	*FIELD GOAL	12 - 34	4:06
MARY		M39	07:54	Kickoff	R12	06:04	Interception	5 - 49	1:50.
RAV		R09	06:04	Interception	R44	02:25	Punt	7 - 35	3:39
MARY		M33	02:25	Punt	M48	00:00	Punt	4 - 15	2:25
RAV	4th	R34	12:00	Punt	M47	08:48	Punt	6 - 19	3:12
MARY		M08	08:48	Punt	M01	06:53	Punt	3 - (7)	1:55
RAV		M23	06:53	Punt	M16	05:29	*FIELD GOAL	4 - 7	1:24.
MARY		M29	05:29	Kickoff	M24	04:37	Punt	3 - (5)	0:52
RAV		R46	04:37	Punt	M42	02:36	Punt	5 - 12	2:01
MARY		M20	02:36	Punt	R33	01:39	Interception	9 - 47	0:57
RAV		R20	01:39	Interception	R05	00:00	Downs	4 - (15)	1:39
MARY		R05	00:00	Downs	R05	00:00	End of half	0 - 0	0:00

Play-by-Play Summary (1st quarter) Ravenwood vs Maryville (Dec 05, 2015 at Cookeville, Tenn.)

Captains for Maryville		
<i>Captains for Ravenwo Maryville has won the</i>	<i>nod: 19, 23, 34, 17</i> <i>p toss. They will receive the football.</i> Holt kickoff 56 yards to the MARY4, Ervin return 50 yards to the RAV46, out-of-bounds	
	(Holt).	
1-10 RAV 46 2-9 RAV 45 2-20 Mary 44 3-17 Mary 47 4-17 Mary 47	Érvin rush for 1 yard to the RAV45 (Babalola). Hopkins pass complete to Tillery for 20 yards to the RAV25 (Stoner; Spence), PENALTY MARY holding (Ja. Wall) 11 yards to the MARY44, NO PLAY. Hopkins rush for 3 yards to the MARY47 (Thompson). Hopkins pass incomplete to B. Watson.	
· · · · · · · · · · · · · · · · · · ·	3 plays, minus 7 yards, 1:44	
RAVENWOOD drive		
1-10 RAV 19 2-7 RAV 22	Jeffries rush for 3 yards to the RAV22 (Oliveira). Jeffries rush for 1 yard to the RAV23 (Zwolinski; Delozier).	
3-6 RAV 23	Rowland rush for 6 yards to the RAV29, 1ST DOWN RAV (Yoakum).	R1
1-10 RAV 29	Jeffries rush for 20 yards to the RAV49, 1ST DOWN RAV (Townsend).	R2
1-10 RAV 49	Rappe rush for 3 yards to the MARY48 (Purty).	
2-7 Mary 48	Jeffries rush for 1 yard to the MARY47 (Blackmon).	
3-6 Mary 47	PENALTY MARY encroachment (Purty) 5 yards to the MARY42.	50
3-1 Mary 42 1-G Mary 02	Rappe pass complete to Rowland for 40 yards to the MARY2, 1ST DOWN RAV (Martin). Rowland rush for loss of 5 yards to the MARY7 (Blackmon).	P3
2-G Mary 07	Jeffries rush for 3 yards to the MARY4 (Zwolinski).	
3-G Mary 04	Rappe rush for loss of 2 yards to the MARY6 (Zwolinski).	
4-G Mary 06	Holt field goal attempt from 23 GOOD, clock 05:59.	
	Ravenwood 3, Maryville 0	
	<i>11 plays, 75 yards, 4:17</i> Holt kickoff 50 yards to the MARY10, Martin return 15 yards to the MARY25 (Wallace).	
MARYVILLE drive st		
1-10 Mary 25		
2-10 Mary 25	Markham rush for 23 yards to the MARY48, 1ST DOWN MARY, out-of-bounds (Stallcup), PENALTY	X2
	RAV face mask (Stallcup) 15 yards to the RAV37, 1ST DOWN MARY.	
1-10 RAV 37	1st and 10.	
1-10 RAV 37 2-11 RAV 38	Hopkins rush for loss of 1 yard to the RAV38 (Williams; Thompson). Tillery rush for 1 yard to the RAV37 (Moore).	
3-10 RAV 37	Hopkins pass complete to Tillery for 19 yards to the RAV18, 1ST DOWN MARY	P3
	(Thompson; Lutgens).	
1-10 RAV 18	Markham rush for 2 yards to the RAV16 (Lutgens).	
2-8 RAV 16	PENALTY RAV encroachment (Bloedorn) 5 yards to the RAV11.	D 4
2-3 RAV 11	Hopkins pass complete to B. Watson for 11 yards to the RAV0, 1ST DOWN MARY, TOUCHDOWN, clock 03:25.	P4
1-G RAV 03	Cone kick attempt good.	
	Maryville 7, Ravenwood 3	
	7 plays, 75 yards, 2:34	
	Cone kickoff 45 yards to the RAV15, Gleaves return 5 yards to the RAV20, Rowland for 18	
	yards to the RAV38 (Rouse).	
1-10 RAV 38	start at 03:25, RAV ball on RAV38. Rowland rush for 1 yard to the RAV39 (Oliveira).	
2-9 RAV 39	Rappe pass intercepted by Blackmon at the RAV48, Blackmon return 4 yards to the RAV44	
	(Jeffries).	
	2 plays, 1 yard, 0:45	
MARYVILLE drive st		
1-10 RAV 44 2-10 RAV 44	Hopkins pass incomplete to Tillery.	
3-9 RAV 44	Hopkins rush for 1 yard to the RAV43 (Thompson). Hopkins pass complete to Markham for 29 yards to the RAV14, 1ST DOWN MARY, out-of-bounds	P5
0 / 1010 10	(Stoner).	10
1-10 RAV 14	Hopkins rush for 4 yards to the RAV10 (Erickson; Babalola).	
2-6 RAV 10	Ervin rush for 2 yards to the RAV8 (Harper).	
3-4 RAV 08	Hopkins rush for loss of 2 yards to the RAV10 (Lutgens), PENALTY MARY illegal block (Jo.	
3-21 RAV 25	Wall) 15 yards to the RAV25. 3rd and 21.	
3-21 KAV 23	END OF 1st QUARTER: Maryville 7, Ravenwood 3	
	Time 1st Downs Conversions	
Quarter Sum		
Ravenwood Maryville	3 05:02 2 1 0 3 2-3 0-0 10-31 1-2-1-40 2-20 7 06:58 1 3 1 5 1-2 0-0 10-34 3-6-0-59 3-31	
iviai yville	7 00.30 1 3 1 3 1-2 0-0 10-34 3-0-0-39 3-31	

Quickie Statistics (1st quarter) Ravenwood vs Maryville (Dec 05, 2015 at Cookeville, Tenn.)

	RAV MARY
Score	3 7
FIRST DOWNS	3 5
RUSHES-YARDS (NET)	10-31 10-34
PASSING YDS (NET)	40 59
Passes Att-Comp-Int	2-1-1 6-3-0
TOTAL OFFENSE PLAYS-YA	RDS 12-71 16-93
Fumble Returns-Yards	0-0 0-0
Punt Returns-Yards	1-0 0-0
Kickoff Returns-Yards	1-23 2-65
Interception Returns-Yards	0-0 1-4
Punts (Number-Avg)	0-0.0 1-34.0
Fumbles-Lost	0-0 0-0
Penalties-Yards	2-20 3-31
Possession Time	05:02 06:58
Third-Down Conversions	2 of 3 2 of 3
Fourth-Down Conversions	0 of 0 0 of 0
Ravenwood	Maryville
Rushing No. Gain Loss Net TD Lg Avg	Rushing No. Gain Loss Net TD Lg Avg
Connor Jeffries 5 28 0 28 0 20 5.6	Christian Markham 2 25 0 25 0 23 12.5
Chris Rowland 3 7 5 2 0 6 0.7	Dylan Hopkins 4 8 2 6 0 4 1.5
Andrew Rappe 2 3 2 1 0 3 0.5	Jordan Ervin 2 3 0 3 0 2 1.5
	Brian Tillery 1 1 0 1 0 1 1.0
Passing C-A-I Yds TD Long Sack	Passing C-A-I Yds TD Long Sack
Andrew Rappe 1-2-1 40 0 40 0	PassingC-A-IYdsTDLongSackDylan Hopkins3-6-0591290
Receiving No. Yards TD Long	Receiving No. Yards TD Long
Chris Rowland 1 40 0 40	Christian Markham 1 29 0 29
	Brian Tillery 1 19 0 19
	Blake Watson 1 11 1 11
Punting No. Yds Avg Long In20 TB	Punting No. Yds Avg Long In20 TB
	Luke Orren 1 34 34.0 34 1 0
Punt Returns No. Yards TD Long	Punt Returns No. Yards TD Long
Chris Rowland 1 0 0 0	
Kick Returns No. Yards TD Long	Kick Returns No. Yards TD Long
Caelen Gleaves 1 5 0 5	Jordan Ervin 1 50 0 50
Chris Rowland 0 18 0 18	Drake Martin 1 15 0 15
Tackles UA-A Total Sacks TFL	Tackles UA-A Total Sacks TFL
John Thompson 2-2 4 0.0 0.5	Tyler Zwolinski 2-1 3 0.0 1.0
Andrew Lutgens 2-1 3 0.0 1.0	T.D. Blackmon 2-0 2 0.0 1.0
Argodele Babalola 1-1 2 0.0 0.0	Blake Oliveira 2-0 2 0.0 0.0
Connor Jeffries 1-0 1 0.0 0.0	Josh Rouse 1-0 1 0.0 0.0
<u>Otr</u> Time Scoring Play	V-H
1st 05:59 RAV - Crews Holt 23 yd field goal, 11-	
O3:25 MARY - Blake Watson 11 yd pass from Dylan Hopkir	is (Matthew Cone kick), 7-75 2:34 3 - 7

Play-by-Play Summary (2nd quarter) Ravenwood vs Maryville (Dec 05, 2015 at Cookeville, Tenn.)

	Start of 2nd guarter, alcale 12:00	
3-21 RAV 25 3-21 RAV 25	Start of 2nd quarter, clock 12:00. Hopkins pass incomplete to Markham.	
4-21 RAV 25	Cone field goal attempt from 42 GOOD, clock 11:51.	
	Maryville 10, Ravenwood 3 8 plays, 19 yards, 2:49	
	Cone kickoff 32 yards to the RAV28, Gleaves return 2 yards to the RAV30 (Cobb).	
RAVENWOOD drive		
1-10 RAV 30	Jeffries rush for 3 yards to the RAV33 (Yoakum; Blackmon).	
2-7 RAV 33	Rappe rush for 4 yards to the RAV37 (Oliveira).	P4
3-3 RAV 37	Rappe pass complete to Rowland for 63 yards to the MARYO, 1ST DOWN RAV, TOUCHDOWN, clock 10:28.	P4
1-G Mary 03	Holt kick attempt good.	
	Maryville 10, Ravenwood 10	
	<i>3 plays, 70 yards, 1:23</i> Holt kickoff 23 yards to the MARY37, fair catch by Cunningham.	
MARYVILLE drive s		
1-10 Mary 37		
	(Jae. Williams) 11 yards to the MARY26, NO PLAY.	_
1-21 Mary 26 1-10 RAV 15		P6
2-7 RAV 12	Markham rush for 3 yards to the RAV12 (Lutgens). Hopkins pass complete to Tillery for 12 yards to the RAV0, 1ST DOWN MARY, TOUCHDOWN,	P7
27 1000 12	clock 09:05.	.,
1-G RAV 03	Cone kick attempt good.	
	Maryville 17, Ravenwood 10	
	<i>3 plays, 63 yards, 1:23</i> Cone kickoff 32 yards to the RAV28, fair catch by Gleaves.	
RAVENWOOD drive		
1-10 RAV 28	Rappe pass complete to Freeman for 5 yards to the RAV33 (Nelson).	
2-5 RAV 33	PENALTY RAV false start (Cassin) 5 yards to the RAV28.	
2-10 RAV 28 3-10 RAV 28	Rappe pass incomplete to Facer (Martin). Rappe rush for 13 yards to the RAV41, 1ST DOWN RAV (Nelson; Purty).	R5
1-10 RAV 28	Rappe pass incomplete to Facer (Purty).	K5
2-10 RAV 41	Jeffries rush for 8 yards to the RAV49 (Blackmon).	
3-2 RAV 49	Jeffries rush for 11 yards to the MARY40, 1ST DOWN RAV (Nelson).	R6
1-10 Mary 40	Rappe sacked for loss of 7 yards to the MARY47 (Young), PENALTY MARY face mask 15 yards	
1-2 Mary 32	to the MARY32. 1st and 2.	
1-2 Mary 32	Rappe pass complete to Nelson for 1 yard to the MARY31 (Martin; Murrell).	
2-1 Mary 31	Jeffries rush for 2 yards to the MARY29, 1ST DOWN RAV (Oliveira).	R7
1-10 Mary 29	Rowland rush for 2 yards to the MARY27 (Yoakum).	
2-8 Mary 27	PENALTY MARY personal foul 15 yards to the MARY12, 1ST DOWN RAV.	X8
1-10 Mary 12 2-9 Mary 11	Jeffries rush for 1 yard to the MARY11 (Jac. Williams). Rowland rush for 5 yards to the MARY6 (Yoakum), PENALTY RAV holding (Harmon) 15 yards to	
	the MARY21.	
2-19 Mary 21	2nd and 19.	
2-19 Mary 21	Rowland rush for 3 yards to the MARY18 (Oliveira).	
3-16 Mary 18 4-8 Mary 10	Rappe pass complete to Rowland for 8 yards to the MARY10 (Townsend). Holt field goal attempt from 27 GOOD, clock 03:33.	
4-0 Ivial y 10	Maryville 17, Ravenwood 13	
	15 plays, 62 yards, 5:32	
	Holt kickoff 28 yards to the MARY32, fair catch by Cunningham.	
MARYVILLE drive s 1-10 Mary 32		
2-8 Mary 34		
	by RAV Kopecky at MARY20.	
	2 plays, minus 12 yards, 0:35	
RAVENWOOD drive		
1-10 Mary 20 2-10 Mary 20	Rappe pass incomplete to Facer (Martin). Rappe rush for loss of 11 yards to the MARY31, fumble by Rappe recovered by RAV TEAM at	
2 10 1141 9 20	MARY31, out-of-bounds.	
3-21 Mary 31	Jeffries rush for no gain to the MARY31 (Young).	
4-21 Mary 31	Timeout Ravenwood, clock 01:57.	
4-21 Mary 31	Holt field goal attempt from 48 MISSED - short, spot at MARY20, clock 01:53. <i>4 plays, minus 11 yards, 1:05</i>	
MARYVILLE drive s		
1-10 Mary 20		
2-5 Mary 25	Hopkins pass intercepted by Williams at the MARY39, Williams return 11 yards to the	
	MARY28, out-of-bounds (Ervin).	
	2 plays, 5 yards, 0:15	

Play-by-Play Summary (2nd quarter) Ravenwood vs Maryville (Dec 05, 2015 at Cookeville, Tenn.)

RAVEN	WOOD drive	e start at 01:38.	
1-10	Mary 28	Rappe rush for 15 yards to the MARY13, 1ST DOWN RAV (Yoakum;Blackmon).	R9
1-10	Mary 13	Rappe rush for 3 yards to the MARY10 (Murrell), PENALTY MARY personal foul 5 yards to the MARY5.	
1-2	Mary 05	1st and 2.	
1-2	Mary 05	Rowland pass complete to Nelson for 5 yards to the MARYO, 1ST DOWN RAV, TOUCHDOWN, clock	P10
		01:09.	
1-G	Mary 03	Holt kick attempt good.	
		Ravenwood 20, Maryville 17	
		3 plays, 28 yards, 0:29	
		Holt kickoff 39 yards to the MARY21, Martin return 16 yards to the MARY37 (D. Rice).	
MARYV	ILLE drive s	start at 01:09.	
	1-10 Mary 3 ⁻	7 Markham rush for 2 yards to the MARY39 (Thompson).	
	2-8 Mary 39	9 Hopkins rush for 5 yards to the MARY44 (Stallcup).	

2-8 Mary 393-3 Mary 444-3 Mary 44 Hopkins pass incomplete to Brock (Stallcup).

Timeout Ravenwood, clock 00:25.

Orren punt 41 yards to the RAV15, Rowland return 7 yards to the RAV22 (Blackmon), PENALTY 4-3 Mary 44 RAV illegal block (Babalola) 10 yards to the RAV12, 1st and 10, RAV ball on RAV12. 3 plays, 7 yards, 0:57

RAVENWOOD drive start at 00:12.

1-10 RAV 12 Jeffries rush for 4 yards to the RAV16 (Young).

End of half, clock 00:00.

	1 play,	4 yards, 0:12
END OF 2nd	d QUARTER: R	avenwood 20, Maryville 17
Time	1st Downs	Conversions

		Time		ISCO	owns	5	Conve	rsions			
Quarter Summary	Score	Poss	R	Р	Х	Т	3rd	4th	Rushing	Passing	Penalties
Ravenwood Maryville		08:41 03:19		2 2			3-5 0-2	0-0 0-0	16-56 6-3	5-8-0-82 2-5-1-71	3-30 4-46

Quickie Statistics (Halftime) Ravenwood vs Maryville (Dec 05, 2015 at Cookeville, Tenn.)

RAV MARY Score 20 17 FIRST DOWNS 10 7 RUSHES-YARDS (NET) 26-87 16-37 PASSING YDS (NET) 122 130 Passes Att-Comp-Int 10-6-1 11-5-1 TOTAL OFFENSE PLAYS-YARDS 36-209 27-167 Fumble Returns-Yards 2-7 0-0 Kickoff Returns-Yards 2-7 0-0 Kickoff Returns-Yards 1-0 1-1 Ponts Returns-Yards 5-50 7-77 Possession Time 13:43 10:17 Third-Down Conversions 5 of 8 2 of 5 Fourth-Down Conversions 0 of 0 0 30 0 23 7.5 Fumbles-Lost 18 0 15 2.2 0 6 0.0 Ravenwood Maryville Rushing No. Gain Loss Net TD Lg Avg Connor Jeffries 12 57<0 57<0 2.0 4.8 Christian Markham 4 30 0 30 0 213 7.5 Chris Rowland 6
FIRST DOWNS 10 7 RUSHES-YARDS (NET) 26-87 16-37 PASSING YDS (NET) 122 130 Passes Att-Comp-Int 10-6-1 11-5-1 TOTAL OFFENSE PLAYS-YARDS 0-0 0-0 Punt Returns-Yards 2-7 0-0 Kickoff Returns-Yards 2-25 3-81 Interception Returns-Yards 1-0 1-1 Punts (Number-Avg) 0-0.0 2-37.5 Fumbles-Lost 1-0 1-1 Pensities-Yards 5-50 7-77 Possession Time 13:43 10:17 Third-Down Conversions 5 of 8 2 of 5 Fourth-Down Conversions 0 of 0 0 of 0 Andrew Rappe 8 38 20 16 4 0 5 5 Andrew Rappe 8 38 20 16 2 0 3 0 2 1.5 Brian Tillery 1 1 0 1 1 0 1 1.0 Puts (Number-Avg) 0 6 0 5 0.5
RUSHES-YARDS (NET) 26-87 16-37 PASSING YDS (NET) 122 130 Passes Att-Comp-Int 10-6-1 11-5-1 TOTAL OFFENSE PLAYS-YARDS 36-209 27-167 Fumble Returns-Yards 2-25 3-81 Interception Returns-Yards 2-25 3-81 Interception Returns-Yards 2-25 3-81 Interception Returns-Yards 5-50 7-77 Possession Time 13:43 10:17 Third-Down Conversions 5 of 8 2 of 5 Fourth-Down Conversions 5 of 8 2 of 5 Andrew Rappe 8 20 18 0 15 2.2 Dylan Hopkins 8 20 16 4 0 5 0.5 Christan Markham 4 30 3 0 2 1.5 Andrew Rappe 6 17 5 1 5 0 5 0 5 Passing C-A-I Yds TD Long Sack Andrew Rappe 5 1 1 1 1 1 1 1 1 1 1
PASSING YDS (NET) 122 130 Passes Att-Comp-Int 10-6-1 11-5-1 TOTAL OFFENSE PLAYS-YARDS 36-209 27-167 Fumble Returns-Yards 0-0 0-0 Point Returns-Yards 2-25 3-81 Interception Returns-Yards 1-0 1-1 Punts (Number-Avg) 0-0.0 2-37.5 Fumbles-Lost 1-0 1-1 Pensit Network 5-50 7-77 Possession Time 13:43 10:17 Third-Down Conversions 5 of 8 2 of 5 Fourth-Down Conversions 5 of 8 2 of 5 Connor Jeffries 12 57 0 57 0 20 4.8 Andrew Rappe 8 8 20 16 4 0 2 3 0 2 2 1 Passing C-A-I Yds TD Long Sack Andrew Rappe 4-10 1 1 1 1 1 1 1 1 1 1 1 1 1 1 1 1 1 1 <td< td=""></td<>
Passes Att. Comp-Int 10-6-1 11-5-1 TOTAL OFFENSE PLAYS-YARDS 36-209 27-167 Fumble Returns-Yards 2-27 0-0 Rickoff Returns-Yards 2-27 0-0 Kickoff Returns-Yards 2-27 0-0 Rickoff Returns-Yards 1-11 1-4 Punts (Number-Avg) 0-0.0 2-37.5 Fumbles-Lost 1-0 1-1 Penalties-Yards 5-50 7-77 Possession Time 13:43 10:17 Third-Down Conversions 5 of 8 2 of 5 Fourth-Down Conversions 0 of 0 0 of 0 Ravenwood Maryville Rushing No. Gain Loss Net TD Lg Avg Connor Jeffries 12 57<0
TOTAL OFFENSE PLAYS-YARDS 36-209 27-167 Fumble Returns-Yards 0-0 0-0 Punt Returns-Yards 2-7 0-0 Kickoff Returns-Yards 2-25 3-81 Interception Returns-Yards 2-37.5 Fumbles-Lost 1-0 1-1 Penati (Number-Avg) 0-0.0 2-37.5 Fumbles-Lost 1-0 1-1 Penatics-Yards 5-50 7-77 Possession Time 13:43 10:17 Third-Down Conversions 5 of 8 2 of 5 Fourth-Down Conversions 0 of 0 0 of 0 Connor Jeffries 12 57 0 57 0 20 4.8 Christlan Markham 4 30 0 30 0 23 7.5 Andrew Rappe 8 38 20 18 0 15 2.2 Dylan Hopkins 8 20 16 4 0 5 0.5 5 Christlan Markham 1 0 1 0 1 1.0 1 1.0 1 1.0
Fumble Returns-Yards 0-0 0-0 Punt Returns-Yards 2-7 0-0 Kickoff Returns-Yards 1-11 1-4 Punts (Number-Avg) 0-0 2-37.5 Fumbles-Lost 1-0 1-1 Penalties-Yards 5-50 7-77 Possession Time 13:43 10:17 Third-Down Conversions 5 of 8 2 of 5 Fourth-Down Conversions 0 of 0 0 of 0 Ravenwood Maryville Rushing No. Gain Loss Net TD Lg Avg Connor Jeffries 12 57 0 57 0 20 4.8 Christian Markham 4 30 0 30 0 2 3.5 Chris Rowland 6 17 5 12 0 6 2.0 Jordan Ervin 2 3 0 3 0 2 1 1 0 1 1 0 1 1 0 1 1 1 1 1 0 1 1 1 1 1 1 1 1
Punt Returns-Vards2-70-0Kickoff Returns-Yards2-253-81Interception Returns-Yards1-111-4Punts (Number-Avg)0-0.02-37.5Fumbles-Lost1-01-1Penalties-Yards5-507-77Possession Time13:4310:17Third-Down Conversions5 of 82 of 5Fourth-Down Conversions0 of 00 of 0RavenwoodMaryvilleRushingNo. Gain LossNet TDLg AvgConnor Jeffries12570 570 204.8Andrew Rappe83820180 152.2Christian Markham4300300 237.5Brian Tillery110101PassingC-A-IYdsTDLongSackAndrew Rappe5.9-11171631Christian Markham1-105150PassingC-A-IYdsTDLongSackAndrew Rappe5.9-11171631Christian Markham1-10590ReceivingNo. YardsTDLongSackAndrew Rappe2615Oris Rowland3111163Dylan Hopkins15.905.9Nathan Freeman1505Nathan Freeman1505 </td
Kickoff Returns-Yards 2-25 3-81 Interception Returns-Yards 1-11 1-4 Punts (Number-Avg) 0-0.0 2-37.5 Fumbles-Lost 1-0 1-1 Penaltiles-Yards 5-50 7-77 Possession Time 13:43 10:17 Third-Down Conversions 5 of 8 2 of 5 Fourth-Down Conversions 0 of 0 0 of 0 Ravenwood Maryville Rushing No. Gain Loss Net TD Lg Avg Christian Markham 4 30 0 30 0 23 7.5 Andrew Rappe 8 38 20 18 15 2.0 Jordan Ervin 2 3 0 1 1 1
$\begin{array}{c c c c c c c c c c c c c c c c c c c $
Punts (Number-Avg) 0-0.0 2-37.5 Fumbles-Lost 1-0 1-1 Penalties-Yards 5-50 7-77 Possession Time 13:43 10:17 Third-Down Conversions 5 of 8 2 of 5 Fourth-Down Conversions 0 of 0 0 of 0 Ravenwood Maryville Rushing No. Gain Loss Net TD Lg Avg Connor Jeffries 12 57 0 57 0 20 4.8 Christian Markham 4 30 0 30 0 23 7.5 Andrew Rappe 8 38 20 18 0 15 2.2 Dylan Hopkins 8 20 16 4 0 5 0.5 Chris Rowland 6 17 5 12 0 6 2.0 1.1 1 0 1
$\begin{array}{c c c c c c c c c c c c c c c c c c c $
Possession Time13:4310:17 Third-Down ConversionsRavenwoodMaryvilleRavenwoodMaryvilleRushingNo. Gain LossNet TDLg Avg Connor Jeffries12570570204.8Andrew Rappe12570570204.8Connor Jeffries12570570204.8Andrew Rappe617512062.0Chris Rowland617512062.0PassingC-A-IYdsTD LongSackAndrew Rappe5-9-11171631Chris Rowland1-1-05150Chris Rowland1-1-05150ReceivingNo. YardsTD LongBrian Tillery2311Chris Rowland3111163Brian Tillery2311Christian Markham1290291ReceivingNo. YardsTD LongBrian Tillery23111PuntingNo. YdsAvg Long In20TBPuntingNo. YardsTDLongPunt ReturnsNo. YardsTDLongTDLongPunt ReturnsNo. YardsTDLongPunt ReturnsNo. YardsTDLongPunt ReturnsNo. YardsTDLong
$\begin{array}{c c c c c c c c c c c c c c c c c c c $
Fourth-Down Conversions 0 of 0 0 of 0 0 of 0 Ravenwood Maryville Rushing No. Gain Loss Net TD Lg Avg Connor Jeffries 12 57 0 57 0.20 4.8 Andrew Rappe 8 38 20 18 0.15 2.2 Dylan Hopkins 8 20 16 4 0 5 0.5 Christian Markham 4 30 0 3 0.2 1.5 Dylan Hopkins 8 20 16 4 0 5 0.5 Dylan Hopkins 8 20 16 4 0 1 1.0 1 0 1 0 1 1.0 1 0 1 1.0 1 1.0 1 1.0 1 1.0 1 1.0 1 1.0 1 1.0 1 1.0 1 1.0 1 1.0 1 1.0 1 1.0 1 1 1
Ravenwood Maryville Rushing No. Gain Loss Net TD Lg Avg Connor Jeffries 12 57 0 57 0 20 4.8 Andrew Rappe 6 17 5 12 0 6 2.0 6 2.0 0 30 0 30 0 23 7.5 Chris Rowland 6 17 5 12 0 6 2.0 0 30 0 3 0 2 1.5 Brian Tillery 1 1 0 1 0 1 0 1 1.0
Rushing No. Gain Loss Net TD Lg Avg Connor Jeffries 12 57 0 57 0 20 4.8 Andrew Rappe 8 38 20 18 0 15 2.2 Dylan Hopkins 8 20 16 4 0 5 0.5 Chris Rowland 6 17 5 12 0 6 2.0 Brian Tillery 1 1 0 1 0 1 1.0 1 1 0 1 1.0 1 1 0 1 1 0 1 1.0 1 1 0 1 1 0 1 1.0 1 1 1 0 1 1.0 1 1.0 1 1.0 1 1.0 1 1.0 1 1.0 1 1.0 1 1.0 1 1.0 1 1.0 1 1.0 1 1.0 1 1.0 1.0 <
Rushing No. Gain Loss Net TD Lg Avg Connor Jeffries 12 57 0 57 0 20 4.8 Andrew Rappe 8 38 20 18 0 15 2.2 Dylan Hopkins 8 20 16 4 0 5 0.5 Chris Rowland 6 17 5 12 0 6 2.0 Brian Tillery 1 1 0 1 0 1 1.0 1 1 0 1 1.0 1 1 0 1 1 0 1 1.0 1 1 0 1 1 0 1 1.0 1 1 1 0 1 1.0 1 1.0 1 1.0 1 1.0 1 1.0 1 1.0 1 1.0 1 1.0 1 1.0 1 1.0 1 1.0 1 1.0 1 1.0 1.0 <
Connor Jeffries 12 57 0 57 0 20 4.8 Christian Markham 4 30 0 30 0 23 7.5 Andrew Rappe 8 38 20 18 0 15 2.2 Dylan Hopkins 8 20 16 4 0 5 0.5 Chris Rowland 6 17 5 12 0 6 2.0 0 3 0 2 1.5 Brian Tillery 1 1 0 1 0 1 1.0 Passing C-A-I Yds TD Long Sack Dylan Hopkins 4-10-1 71 2 29 1 Chris Rowland 1-1-0 5 1 5 0 Christian Markham 1-1-0 59 0 59 0 Receiving No. Yards TD Long Brian Tillery 2 31 1 19 0 59 0 59 0 59 0 59 0 59 1 11 1
Andrew Rappe Chris Rowland 8 38 20 18 0 15 2.2 Dylan Hopkins 8 20 16 4 0 5 0.5 Chris Rowland 6 17 5 12 0 6 2.0 Dylan Hopkins 8 20 16 4 0 5 0.5 Passing C-A-I Yds TD Long Sack Jordan Ervin 2 3 0 3 0 2 1.5 Passing C-A-I Yds TD Long Sack Passing C-A-I Yds TD Long Sack Dylan Hopkins 4-10-1 71 2 29 1 Chris Rowland 1 1-1-0 5 1 5 0 Passing C-A-I Yds TD Long Sack Chris Rowland 3 111 1 63 1 Christian Markham 1-1-0 59 0 59 0 59 0 59 0 59 0 59 0 59 0 59
Chris Rowland 6 17 5 12 0 6 2.0 Jordan Ervin Brian Tillery 2 3 0 3 0 2 1.5 Passing C-A-I Yds <td< th=""> Long Sack Passing C-A-I Yds<td< th=""> Long Sack Andrew Rappe 5-9-1 117 1 63 1 Dylan Hopkins 4-10-1 71 2 29 1 Chris Rowland 1 1-1-0 5 1 5 0 Passing C-A-I Yds<td< th=""> Long Sack Chris Rowland No. Yards TD Long Brian Tillery 1 1 0 1 1.0 Receiving No. Yards TD Long Brian Tillery 2 31 1 19 0 59 0 59 0 59 0 59 0 29 111 11 11 11 11 11 11 11 11 11 11 11 11 11 11 11 11 11 1</td<></td<></td<>
Brian Tillery11010101101110111<
Andrew Rappe5-9-11171631Chris Rowland1-1-05150ReceivingNo.YardsTDLongChris Rowland3111163Carter Nelson2615Nathan Freeman1505PuntingNo.YdsAvgLongPuntingNo.YdsAvgLongPunt ReturnsNo.YardsTDLongChris Rowland2707
Andrew Rappe5-9-11171631Chris Rowland1-1-05150ReceivingNo.YardsTDLongChris Rowland3111163Carter Nelson2615Nathan Freeman1505PuntingNo.YdsAvgLongPuntingNo.YdsAvgLongPunt ReturnsNo.YardsTDLongChris Rowland2707
Chris Rowland1-1-05150Christian Markham1-1-0590590ReceivingNo.YardsTDLongReceivingNo.YardsTDLongChris Rowland3111163Brian Tillery231119Carter Nelson2615DDylan Hopkins159059Nathan Freeman1505Christian Markham129029Blake Watson11111111111PuntingNo.YdsAvgLongTBPuntingNo.YdsAvgLongPunt ReturnsNo.YardsTDLongPunt ReturnsNo.YardsTDLongChris Rowland2707Punt ReturnsNo.YardsTDLong
ReceivingNo.YardsTDLongChris Rowland3111163Carter Nelson2615Nathan Freeman1505PuntingNo.YdsAvgLongPuntingNo.YdsAvgLongPunt ReturnsNo.YardsTDLong2707
Chris Rowland3111163Brian Tillery231119Carter Nelson2615Dylan Hopkins159059Nathan Freeman1505Christian Markham129029Blake Watson1111111111PuntingNo.YdsAvgLongTDLongPunt ReturnsNo.YardsTDLongPunt ReturnsNo.YardsTDLongPunt ReturnsNo.YardsTDLongChris Rowland2707Punt ReturnsNo.YardsTDLong
Carter Nelson2615Dylan Hopkins159059Nathan Freeman1505Christian Markham129029Blake Watson1111111111PuntingNo.YdsAvgLongTBPuntingNo.YdsAvgLongTBPunt ReturnsNo.YardsTDLong27537.54120Punt ReturnsNo.YardsTDLongPunt ReturnsNo.YardsTDLongChris Rowland27077Punt ReturnsNo.YardsTDLong
Nathan Freeman1505Christian Markham129029Blake Watson11111111111PuntingNo.YdsAvgLongIntegerNo.YdsAvgLongIntegerIntegerPunt ReturnsNo.YardsTDLongPunt ReturnsNo.YardsTDLongChris Rowland2707Punt ReturnsNo.YardsTDLong
Blake Watson111111PuntingNo.YdsAvgLongIn20TBPunt ReturnsNo.YardsTDLong27537.54120Punt ReturnsNo.YardsTDLongPunt ReturnsNo.YardsTDLongChris Rowland2707771111
PuntingNo.YdsAvgLongIn20TBPunt ReturnsNo.YardsTDLong27537.54120Punt ReturnsNo.YardsTDLongPunt ReturnsNo.YardsTDLongChris Rowland27077Punt ReturnsNo.YardsTDLong
Luke Orren27537.54120Punt ReturnsNo. YardsTDLongPunt ReturnsNo. YardsTDLongChris Rowland2707
Luke Orren27537.54120Punt ReturnsNo. YardsTDLongPunt ReturnsNo. YardsTDLongChris Rowland2707
Chris Rowland 2 7 0 7
Chris Rowland 2 7 0 7
Kick Returns No. Yards TD Long Kick Returns No. Yards TD Lona
Caelen Gleaves 2 7 0 5 Drake Martin 2 31 0 16
Chris Rowland 0 18 0 18 Jordan Ervin 1 50 0 50
Tackles UA-A Total Sacks TFL Tackles UA-A Total Sacks TFL
John Thompson 4-2 6 0.0 0.5 T.D. Blackmon 4-2 6 0.0 1.0
Andrew Lutgens 3-1 4 0.0 1.0 Blake Oliveira 5-0 5 0.0 0.0
Nate Stoner 2-0 2 0.0 0.0 Josh Yaokum 3-2 5 0.0 0.0
Nick Stallcup 2-0 2 0.0 0.0 Matt Young 3-0 3 1.0 1.0
Otr Time Scoring Play V-H
Otr Time Scoring Play V-H 1st 05:59 RAV - Crews Holt 23 yd field goal, 11-75 4:17 3 - 0
O3: 25 MARY - Blake Watson 11 yd pass from Dylan Hopkins (Matthew Cone kick), 7-75 2:34 3 - 7
2nd 11:51 MARY - Matthew Cone 42 yd field goal, 8-19 2:49 3 - 10
10: 28 RAV - Chris Rowland 63 yd pass from Andrew Rappe (Crews Holt kick), 3-70 1:23 10 - 10
09: 05 MARY - Brian Tillery 12 yd pass from Dylan Hopkins (Matthew Cone kick), 3-63 1:23 10 - 17
03:33RAV - Crews Holt 27 yd field goal, 15-62 5:3213 - 1701:09RAV - Carter Nelson 5 yd pass from Chris Rowland (Crews Holt kick), 3-28 0:2920 - 17

Play-by-Play Summary (3rd quarter) Ravenwood vs Maryville (Dec 05, 2015 at Cookeville, Tenn.)

	Start of 3rd guarter, clock 12:00.	
2-6 RAV 16	Change of possession, MARY ball on MARY40, 1st and 10.	
MARYVILLE drive		
	Cone kickoff 19 yards to the RAV41, fair catch by Hughes.	
RAVENWOOD drive		
1-10 RAV 41	Rappe rush for 5 yards to the RAV46, out-of-bounds (Martin).	
2-5 RAV 46	Rappe rush for 4 yards to the 50 yardline (Murrell).	
3-1 RAV 50	Rowland rush for 5 yards to the MARY45, 1ST DOWN RAV (Blackmon).	R11
1-10 Mary 45	Rowland rush for 7 yards to the MARY38 (Martin; Blackmon).	
2-3 Mary 38	Jeffries rush for 2 yards to the MARY36 (Murrell).	
3-1 Mary 36	Rappe rush for 1 yard to the MARY35, 1ST DOWN RAV (Purty).	R12
1-10 Mary 35	Jeffries rush for no gain to the MARY35 (Blackmon; Murrell).	
2-10 Mary 35	Rappe pass complete to Facer for 11 yards to the MARY24, 1ST DOWN RAV (Martin).	P13
1-10 Mary 24	Jeffries rush for loss of 3 yards to the MARY27 (Martin).	
2-13 Mary 27	Jeffries rush for 2 yards to the MARY25 (Murrell).	
3-11 Mary 25	Rappe pass incomplete to Facer (Martin).	
4-11 Mary 25	Holt field goal attempt from 42 GOOD, clock 07:54.	
	Ravenwood 23, Maryville 17	
	12 plays, 34 yards, 4:06	
	Holt kickoff 21 yards to the MARY39, Nelson return 0 yards to the MARY39.	
MARYVILLE drive		
1-10 Mary 3	3	
2-7 Mary 4		P8
1-10 RAV 37		R9
1-10 RAV 14		
2-8 RAV 12	Hopkins pass intercepted by Lutgens at the RAV3, Lutgens return 6 yards to the RAV9 (Hopkins; McCall).	
	5 plays, 49 yards, 1:50	
RAVENWOOD drive		
1-10 RAV 09	Rappe rush for 3 yards to the RAV12 (Jac. Williams).	
2-7 RAV 12	Jeffries rush for 8 yards to the RAV20, 1ST DOWN RAV (Blackmon).	R14
1-10 RAV 20	Rowland rush for 3 yards to the RAV23 (Martin).	
2-7 RAV 23	Rappe pass complete to Facer for 17 yards to the RAV40, 1ST DOWN RAV, out-of-bounds	P15
	(Blackmon).	
1-10 RAV 40	Rappe rush for 5 yards to the RAV45 (Blackmon).	
2-5 RAV 45	Jeffries rush for 4 yards to the RAV49 (Young; Murrell).	
3-1 RAV 49	Rappe rush for no gain to the RAV49 (Purty).	
4-1 RAV 49	PENALTY RAV delay of game 5 yards to the RAV44.	
4-6 RAV 44	Linde punt 23 yards to the MARY33, fair catch by Markham.	
	7 plays, 35 yards, 3:39	
MARYVILLE drive		
1-10 Mary 3		R10
1-10 RAV 48		
2-2 RAV 40	5	
3-7 RAV 45		
4-14 Mary 4		
	<i>4 plays, 15 yards, 2:25</i>	
RAVENWOOD drive		
	END OF 3rd QUARTER: Ravenwood 23, Maryville 17	

		Time		1st D	owns	5	Conve	rsions			
Quarter Summary	Score	Poss	R	Ρ	Х	Т	3rd	4th	Rushing	Passing	Penalties
Ravenwood	3	07:45	3	2	0	5	2-4	0-0	15-46	2-3-0-28	1-5
Maryville	0	04:15	2	1	0	3	0-1	0-0	7-43	1-2-1-21	0-0

Quickie Statistics (3rd quarter) Ravenwood vs Maryville (Dec 05, 2015 at Cookeville, Tenn.)

		RAV	MARY	
	Score	23	17	
	FIRST DOWNS	15	10	
	RUSHES-YARDS (NET)	41-133	23-80	
	PASSING YDS (NET)	150	151	
	Passes Att-Comp-Int	13-8-1	13-6-2	
	TOTAL OFFENSE PLAYS-YAR	DS 54-283	36-231	
	Fumble Returns-Yards	0-0	0-0	
	Punt Returns-Yards	2-7	0-0	
	Kickoff Returns-Yards	2-25	4-81	
	Interception Returns-Yards	2-17	1-4	
	Punts (Number-Avg)	1-23.0	3-31.0	
	Fumbles-Lost	1-0	1-1	
	Penalties-Yards	6-55	7-77	
	Possession Time	21:28	14:32	
	Third-Down Conversions	7 of 12	2 of 6	
	Fourth-Down Conversions	0 of 0	0 of 0	
Ravenwood		Maryville		
Rushing	No. Gain Loss Net TD Lg Avg	Rushing	No. Gain Lo	oss Net TD Lg Avg
Connor Jeffries	18 73 3 70 0 20 3.9	Christian Markham	4 30	0 30 0 23 7.5
Andrew Rappe	14 56 20 36 0 15 2.6	Jordan Ervin	4 25	0 25 0 19 6.2
Chris Rowland	9 32 5 27 0 7 3.0	Dylan Hopkins	10 43	23 20 0 23 2.0
		Isaiah Cobb	1 8	0 8 0 8 8.0
Passing	C-A-I Yds TD Long Sack	Passing	C-A-I	Yds TD Long Sack
Andrew Rappe	7-12-1 145 1 63 1	Dylan Hopkins	5-12-2	92 2 29 2
Chris Rowland	1-1-0 5 1 5 0	Christian Markham	1-1-0	59 0 59 0
Dessiving		Dessiving	No. Yard	
<u>Receiving</u> Chris Rowland	<u>No. Yards TD Long</u> 3 111 1 63	<u>Receiving</u> Brian Tillery	$2 3^{\circ}$	
Nathan Facer	2 28 0 17	Dylan Hopkins	1 5	
Carter Nelson	2 6 1 5	Christian Markham	1 29	
Nathan Freeman	1 5 0 5	Dylan Hopkins	1 2	
Punting	No. Yds Avg Long In20 TB	Punting	No. Yds	Avg Long In20 TB
Grayson Linde	1 23 23.0 23 0 0	Luke Orren	3 93	31.0 41 2 0
-				
Punt Returns Chris Rowland	No. Yards TD Long	Punt Returns	No. Yards	<u>s TD Long</u>
CHIIS ROWIAHU	2 1 0 1			
Kick Returns	No. Yards TD Long	Kick Returns	No. Yards	<u>s TD Long</u>
Caelen Gleaves	2 7 0 5	Drake Martin	2 31	
Chris Rowland	0 18 0 18	Jordan Ervin	1 50	
Tackles	UA-A Total Sacks TFL	Tackles	UA-A Tota	al Sacks TFL
John Thompson	4-4 8 0.0 0.5	T.D. Blackmon		2 0.0 1.0
Andrew Lutgens	3-2 5 0.0 1.0	Drake Martin	5-2	7 0.0 1.0
Nate Stoner	3-1 4 0.0 0.0	Colton Murrell	4-3	7 0.0 0.0
Nick Stallcup	2-0 2 0.0 0.0	Blake Oliveira	5-0	5 0.0 0.0
•				
<u>Qtr Time</u>	Scoring Play			<u>V-H</u>
1st 05:59	RAV - Crews Holt 23 yd field goal, 11-7		24	3 - 0
03:25 2nd 11:51	MARY - Blake Watson 11 yd pass from Dylan Hopkins (MARY - Matthew Cone 42 yd field goal, a		04	3 - 7 3 - 10
10:28	RAV - Chris Rowland 63 yd pass from Andrew Rappe (10 - 10
09:05	MARY - Brian Tillery 12 yd pass from Dylan Hopkins (M			10 - 17
03:33	RAV - Crews Holt 27 yd field goal, 15-62			13 - 17
01:09	RAV - Carter Nelson 5 yd pass from Chr		olt kick), 3-2	

 01:09
 RAV - Carter Nelson 5 yd pass from Chris Rowland (Crews Holt kick), 3-28 0:29
 20 - 17

 3rd
 07:54
 RAV - Crews Holt 42 yd field goal, 12-34 4:06
 23 - 17

Play-by-Play Summary (4th quarter) Ravenwood vs Maryville (Dec 05, 2015 at Cookeville, Tenn.)

1-10 RAV 34	Start of 4th quarter, clock 12:00.	
1-10 RAV 34	Rappe rush for 2 yards to the RAV36 (Blackmon).	
2-8 RAV 36 3-4 RAV 40	Rappe pass complete to Rowland for 4 yards to the RAV40 (Blackmon).	R16
3-4 RAV 40 1-10 RAV 46	Jeffries rush for 6 yards to the RAV46, 1ST DOWN RAV (Blackmon). Rappe rush for 4 yards to the 50 yardline (Zwolinski).	RIO
2-6 RAV 50	Jeffries rush for 1 yard to the MARY49 (Young).	
3-5 Mary 49	Rappe rush for 2 yards to the MARY47 (Blackmon).	
4-3 Mary 47	Linde punt 39 yards to the MARY8, fair catch by Brock.	
· · · · · · · · · · · · · · · · · · ·	6 plays, 19 yards, 3:12	
MARYVILLE drive		
1-10 Mary (28 Ervin rush for 3 yards to the MARY11 (Spence).	
2-7 Mary î	5	
3-8 Mary 1	5	
4-17 Mary (
	<i>3 plays, minus 7 yards, 1:55</i>	
RAVENWOOD driv		
1-10 Mary 23	Rappe rush for 1 yard to the MARY22 (Murrell).	
2-9 Mary 22 3-7 Mary 20	Rowland rush for 2 yards to the MARY20 (Young). Rappe rush for 4 yards to the MARY16, out-of-bounds.	
4-3 Mary 16	Holt field goal attempt from 33 GOOD, clock 05:29.	
	Ravenwood 26, Maryville 17	
	4 plays, 7 yards, 1:24	
	Holt kickoff 31 yards to the MARY29, fair catch by Cobb.	
MARYVILLE drive		
1-10 Mary 2	Hopkins rush for loss of 5 yards to the MARY24 (Thompson).	
2-15 Mary 2	Hopkins pass incomplete to Brock.	
3-15 Mary 2		
4-15 Mary 2		
	3 plays, minus 5 yards, 0:52	
RAVENWOOD driv		
1-10 RAV 46 2-9 RAV 47	Rappe rush for 1 yard to the RAV47 (Martin).	R17
1-10 Mary 41	Rowland rush for 12 yards to the MARY41, 1ST DOWN RAV (Zwolinski). Jeffries rush for loss of 1 yard to the MARY42 (Young), PENALTY RAV IF declined.	R17
2-11 Mary 42	Jeffries rush for no gain to the MARY42 (Oliveira).	
3-11 Mary 42	Timeout Maryville, clock 02:57.	
3-11 Mary 42	PENALTY RAV false start (Freeman) 5 yards to the MARY47.	
3-16 Mary 47	Rappe rush for 5 yards to the MARY42, out-of-bounds (Delozier).	
4-11 Mary 42	Timeout Maryville, clock 02:45.	
4-11 Mary 42	Linde punt 42 yards to the MARYO, touchback.	
	5 plays, 12 yards, 2:01	
MARYVILLE drive		
1-10 Mary 2		
2-5 Mary 2		P11
1-10 Mary 3		
2-10 Mary 3 3-10 Mary 3		
4-10 Mary 3		P12
	RAV49, 1ST DOWN MARY, out-of-bounds (Stoner).	112
1-10 RAV 4		
2-10 RAV 4		P13
	(Gleaves; Thompson).	
1-10 RAV 3		
1-10 RAV 3	Hopkins pass intercepted by Stoner at the RAVO, Stoner return 0 yards to the RAVO,	
	touchback.	
	9 plays, 47 yards, 0:57	
RAVENWOOD driv		
1-10 RAV 20	Rappe pass complete to Rowland for 2 yards to the RAV22 (Yoakum).	
2-8 RAV 22	Timeout Maryville, clock 01:33.	
2-8 RAV 22	Rowland rush for loss of 1 yard to the RAV21 (Purty).	
3-9 RAV 21 4-8 RAV 22	Rappe rush for 1 yard to the RAV22 (Nelson). Timeout Ravenwood, clock 00:04.	
4-8 RAV 22 4-8 RAV 22	TEAM rush for loss of 17 yards to the RAV5.	
	4 plays, minus 15 yards, 1:39	
MARYVILLE drive	, 5 5	
	End of game, clock 00:00.	
	FINAL SCORE: Ravenwood 26, Maryville 17	

Play-by-Play Summary (4th quarter) Ravenwood vs Maryville (Dec 05, 2015 at Cookeville, Tenn.)

		Time		1st D	owns	5	Convers	ions			
Quarter Summary	Score	Poss	R	Ρ	Х	Т	3rd	4th	Rushing	Passing	Penalties
Ravenwood	3	08:16	2	0	0	2	1-5	0-1	16-22	2-2-0-6	1-5
Maryville	0	03:44	0	3	0	3	0-3	1-1	4-(-12)	4-11-1-47	0-0

Quickie Statistics (4th quarter) Ravenwood vs Maryville (Dec 05, 2015 at Cookeville, Tenn.)

	RAV	MARY
Score	26	17
FIRST DOWNS	17	13
RUSHES-YARDS (NET)	57-155	27-68
PASSING YDS (NET)	156	198
Passes Att-Comp-Int	15-10-1	24-10-3
TOTAL OFFENSE PLAYS-YARDS	72-311	51-266
Fumble Returns-Yards	0-0	0-0
Punt Returns-Yards	2-7	0-0
Kickoff Returns-Yards	2-25	4-81
Interception Returns-Yards	3-17	1-4
Punts (Number-Avg)	3-34.7	5-29.0
Fumbles-Lost	1-0	1-1
Penalties-Yards	7-60	7-77
Possession Time	29:44	18:16
Third-Down Conversions	8 of 17	2 of 9
Fourth-Down Conversions	0 of 1	1 of 1

Maryville

Ravenwood

05:29

4th

Ravenwoou		ivial yvine		
Rushing	No. Gain Loss Net TD Lg Avg	Rushing N	lo. Gain Loss Net TD) Lg Avg
Connor Jeffries	22 80 4 76 0 20 3.5	Jordan Ervin	6 28 1 27 0	
Andrew Rappe	22 76 20 56 0 15 2.5	Christian Markham	5 30 9 21 0	
Chris Rowland	12 46 6 40 0 12 3.3	Dylan Hopkins	11 43 28 15 0	
TEAM	1 0 17 -17 0 0-17.0	Isaiah Cobb	1 8 0 8 0	
Passing	C-A-I Yds TD Long Sack	Passing	C-A-I Yds TD L	ong Sack
Andrew Rappe	9-14-1 151 1 63 1	Dylan Hopkins	9-23-3 139 2	29 2
Chris Rowland	1-1-0 5 1 5 0	Christian Markham	1-1-0 59 0	59 0
Receiving	No. Yards TD Long		No. Yards TD Lon	
Chris Rowland	5 117 1 63	Brian Tillery		9
Nathan Facer	2 28 0 17	Christian Markham	2 37 0 2	29
Carter Nelson	2 6 1 5	Dylan Hopkins		59
Nathan Freeman	1 5 0 5	Dylan Hopkins	1 21 0 2	21
Punting	<u>No. Yds Avg Long In20 TB</u>		lo. Yds Avg Long	In20 TB
Grayson Linde	3 104 34.7 42 1 1	Luke Orren	5 145 29.0 41	2 0
Punt Returns	No. Yards TD Long	Punt Returns	No. Yards TD Lon	g
Chris Rowland	2 7 0 7			
Kiel Deturne	No Varda TD Lang	Kiels Deturne		~
<u>Kick Returns</u> Caelen Gleaves	<u>No. Yards TD Long</u> 2 7 0 5	Kick Returns I Drake Martin	<u>No. Yards TD Lon</u> 2 31 0 1	<u>g</u> 6
Chris Rowland	0 18 0 18	Jordan Ervin		0
	0 18 0 18	JOIGAITEIVIII	1 50 0 5	0
Tackles	UA-A Total Sacks TFL	Tackles l	JA-A Total Sacks	TFL
John Thompson	5-5 10 0.0 1.5		12-4 16 0.0	1.0
Nate Stoner	4-1 5 0.0 0.0		6-2 8 0.0	1.0
Andrew Lutgens	3-2 5 0.0 1.0	Colton Murrell	5-3 8 0.0	0.0
Nick Stallcup	2-0 2 0.0 0.0		6-1 7 1.0	2.0
		5		
Qtr Time	Scoring Play			V-H
1st 05:59	RAV - Crews Holt 23 yd field goal, 11-7	5 4:17		3 - 0
03:25	MARY - Blake Watson 11 yd pass from Dylan Hopkins			3 - 7
2nd 11:51	MARY - Matthew Cone 42 yd field goal,			3 - 10
10:28	RAV - Chris Rowland 63 yd pass from Andrew Rappe (10 - 10
09:05	MARY - Brian Tillery 12 yd pass from Dylan Hopkins (N			10 - 17
03:33	RAV - Crews Holt 27 yd field goal, 15-6.			13 - 17
01:09	RAV - Carter Nelson 5 yd pass from Chr		t kick), 3-28 0:29	20 - 17
3rd 07:54	RAV - Crews Holt 42 yd field goal, 12-3			23 - 17
4th 05:20	PAV Crows Holt 22 yd field goal 4.7.1			26 17

26 - 17

RAV - Crews Holt 33 yd field goal, 4-7 1:24

2014 Class 6A Football Playoffs

November 7 - December 6, 2014





Scoring Summary

Scoring Summary (Final) Maryville HS (15-0) vs. Ravenwood HS (14-1)

Date	e: De	ec 0 <u>6,</u>	2014	Site: Cool	keville	e, Ter	nn.	Sta	adium:	Tucke	er Stadium
		So	ore l	by Quarters	1	2	3	4	ОТ	Score	2
		M	aryvi	lle HS	7	13	8	0	7	35	5
		Ra	aven	wood HS	28	0	0	0	6	34	ŀ
	SCO	RING SI	JMMA	λλ							MHS -RHS
	1st	09:14	RHS	Rappe 1 yd run	(Holt k	ick)					
						5 J	olays,	33 ya	rds, TOF	P 1:15	0 – 7
		06:38	RHS	Rowland, S. 34	yd run	(Holt k	ick)				
						,	<u> </u>	54 ya	rds, TOF	P 1:02	0 – 14
		03:54	MHS	Vaught 1 yd rur	ח (Orrer		,				
		02.07	DUC		o from				rds, TOF	2:44	7 – 14
		02:07	RHS	Brown 8 yd pas	S Irom.		•		к) ords, TOF	0 1.17	7 – 21
		00:41	RHS	Jefferson 65 yd	nass fr	,		5		1.47	7 - 21
		00.11	i li li c	Senersen ee ya	pussii		•		rds, TOF	P 0:11	7 – 28
	2nd	03:18	MHS	Hopkins 5 yd ru	ın (Orre		, ,,	2	, -		
						5 J	olays,	37 ya	rds, TOF	P 1:27	13 – 28
		00:49	MHS	Brock 65 yd pas	ss from	Vaugh	t (Orr	en, L.	kick)		
						2 J	olays,	67 ya	rds, TOP	<i>0:44</i>	20 – 28
	3rd	00:47	MHS	Miller 19 yd pas	s from	Ensley	(Mille	r pass	s from Ei	nsley)	
								55 ya	rds, TOF	P 1:16	28 – 28
	OT	12:00	MHS	Vaught 3 yd rur	n (Orrer		,				
		40.00	DUIC	D 10 1	6				rds, TOF		35 – 28
		12:00	RHS	Percy 10 yd pas	s from		•	•			25 24
						3	piays	, u ya	rds, TOF	0:00	35 – 34

Kickoff time: 7:07 PM End of Game: 9:57 Total elapsed time: 2:50 Referee: Joseph Wilson Umpire: Delane Rice Linesman: Robert Casteel Line judge: Grant Farmer Back judge: James Woody Field judge: Clint Humphrey Side judge: Roy Cross Alternate: ECO G. Murphy

Temperature: 43 Wind: NNE@11 Weather: Cold, Windy

Offensive MVP: Cole Brown (Ravenwood)

Defensive MVP: T.D. Blackmon (Maryville)

Team Statistics

		Те
Team Totals	MHS	RHS
FIRST DOWNS	25	14
Rushing	17	6
Passing	6	8
Penalty	2	0

NET YARDS RUSHING	290	124
Rushing Attempts	50	32
Average Per Rush	5.8	3.9
Rushing Touchdowns	3	2
Yards Gained Rushing	310	140
Yards Lost Rushing	20	16
NET YARDS PASSING	198	271
Completions-Attempts-Int	11-26-0	18-25-0
Average Per Attempt	7.6	10.8
Average Per Completion	18.0	15.1
Passing Touchdowns	2	3
TOTAL OFFENSE YARDS	488	395
Total offense plays	76	57
Average Gain Per Play	6.4	6.9
Fumbles: Number-Lost	2-2	0-0
Penalties: Number-Yards	1-10	6-51
PUNTS-YARDS	3-85	5-155
Average Yards Per Punt	28.3	31.0
Net Yards Per Punt	28.3	31.0
Inside 20	1	1
50+ Yards	0	0
Touchbacks	0	0
Fair catch	1	1
KICKOFFS-YARDS	4-180	5-300
Average Yards Per Kickoff	45.0	60.0
Net Yards Per Kickoff	26.8	40.0
Touchbacks	1	5
Punt returns: Number-Yards-TD	0-0-0	0-0-0
Average Per Return	0.0	0.0
Kickoff returns: Number-Yds-TD	0-0-0	3-53-0
Average Per Return	0.0	17.7
Interceptions: Number-Yds-TD	0-0-0	0-0-0
Fumble Returns: Number-Yds-TD	0-0-0	1-11-0
Miscellaneous Yards	0	0
Possession Time	23:49	24:11
1st Quarter	7:45	4:15
2nd Quarter	7:16	4:44
3rd Quarter	5:48	6:12
4th Quarter	3:00	9:00
OT Quarter	0:00	0:00
Third-Down Conversions	6 of 12	4 of 12
Fourth-Down Conversions	1 of 3	1 of 1
Red-Zone Scores-Chances	3-5	3-4
Touchdowns	3-5	3-4
Field goals	0-5	0-4
Sacks By: Number-Yards	1-10	2-19
PAT Kicks	3-4	4-4
Field Goals	0-0	0-2
Points off turnovers	0	7

Individual Statistics

Individual Statistics (Final)

	Maryville HS						
RUSHING	No.	Gain	Loss	Net	TD	Lg	Avg.
Hopkins	14	129	0	129	1	26	9.2
Burgess	13	50	0	50	0	12	3.8
Vaught	13	65	15	50	2	16	3.8

Shinsky	8	49	0	49	0	14	6.1	
Ensley	2	17	5	12	0	17	6.0	
Totals	50	310	20	290	3	26	5.8	
PASSING	Cmp-	Att-Int	Yds	TD	Lon	g S	ack	
Vaught	8-1	15-0	123	1	6	5	1	
Ensley	3-1	11-0	75	1	4	5	1	
Totals	11-	26-0	198	2	6	5	2	

RECEIVING	NO.	Yds	U	Lg	
Brock	6	147	1	65	
Miller	3	33	1	19	
Tillery	2	18	0	11	
Totals	11	198	2	65	

PUNTING	No.	Yds	Avg	Long	In20	ΤВ
Orren, L.	3	85	28.3	34	1	0
Totals	3	85	28.3	34	1	0

		Punts		Kickoffs			In	Intercept		
ALL RETURNS	No	Yds	Lg	No	Yds	Lg	No	Yds	Lg	
Totals	0	0	0	0	0	0	0	0	0	

ALL PURPOSE	Rush	Rcv	KR	PR	IR	Total
Brock	0	147	0	0	0	147
Hopkins	129	0	0	0	0	129
Burgess	50	0	0	0	0	50
Vaught	50	0	0	0	0	50
Shinsky	49	0	0	0	0	49
Miller	0	33	0	0	0	33
Tillery	0	18	0	0	0	18
Ensley	12	0	0	0	0	12
Totals	290	198	0	0	0	488

FIELD GOAL ATTEMPTS

KICKOFFS	No.	Yds	ΤВ	ОВ	Avg.
Orren, L.	4	180	1	0	45.0

FUMBLES: Maryville HS-Hopkins 1-1; Brock 1-1. Ravenwood HS-None.

Rappe	3	8	0	8	1	4	2.7
Jefferson	2	11	5	6	0	11	3.0
Totals	32	140	16	124	2	34	3.9

PASSING	Cmp-Att-Int	Yds	TD	Long	Sack
Brown	17-22-0	263	2	65	1
Jefferson	1-3-0	8	1	8	0
Totals	18-25-0	271	3	65	1

RECEIVING	No.	Yds	TD	Lg
Percy	8	127	1	45
Jefferson	7	117	1	65
Burt	2	19	0	19
Brown	1	8	1	8
Totals	18	271	3	65

PUNTING	No.	Yds	Avg	Long	ln20	тв
Linde	5	155	31.0	40	1	0
Totals	5	155	31.0	40	1	0

	Punts			К	ickoff	s	Intercept			
ALL RETURNS	No	Yds	Lg	No	Yds	Lg	No	Yds	Lg	
Jefferson	0	0	0	1	19	19	0	0	0	
Rowland, C.	0	0	0	2	34	21	0	0	0	
Totals	0	0	0	3	53	21	0	0	0	

ALL PURPOSE	Rush	Rcv	KR	PR	IR	Total
Jefferson	6	117	19	0	0	142
Percy	0	127	0	0	0	127
Rowland, S.	73	0	0	0	0	73
Rowland, C.	27	0	34	0	0	61
Burt	0	19	0	0	0	19
Brown	10	8	0	0	0	18
Rappe	8	0	0	0	0	8
Totals	124	271	53	0	0	448

FIELD	GOAL AT	TEMPTS		
Holt	3rd	09:12	51 yards	Missed
Holt	4th	00:00	32 yards	Blocked

KICKOFFS	No.	Yds	ΤВ	OB	Avg.
Holt	5	300	5	0	60.0

Drive Chart

							Dr	ive (Chart (Final)		
		Dri	ve Start	ted		Driv	еE	nded		Consu	med	
Team	Qtr	Spot	Time	Obtained	Spot	Time		How	Lost	PI-Yds	TOP	RZ
MHS	1st	M20	12:00	Kickoff	M44	10:29		Fum	ole	4-24	1:31	
MHS	1st	M20	09:14	Kickoff	M20	07:40		Punt		5-0	1:34	
MHS	1st	M20	06:38	Kickoff	R00	03:54	*	TOU	CHDOWN	8-80	2:44	#
MHS	1st	M20	02:07	Kickoff	M40	00:52		Punt		4-20	1:15	
MHS	1st	M20	00:41	Kickoff	R10	06:55		Dow	ns	18-70	5:46	#
MHS	2nd	R37	04:45	Punt	R00	03:18	*	TOU	CHDOWN	5-37	1:27	#
MHS	2nd	M33	01:33	Punt	R00	00:49	*	TOU	CHDOWN	2-67	0:44	
MHS	3rd	M40	12:00	Possessior	n M40	12:00		Kicko	off	0-0	0:00	
MHS	3rd	M20	09:12	Missed FG	R13	06:36		Dow	ns	12-67	2:36	#
MHS	3rd	R43	05:21	Punt	R43	03:25		Punt		3-0	1:56	
MHS	3rd	M45	02:03	Punt	R00	00:47	*	TOU	CHDOWN	5-55	1:16	#
MHS	4th	M19	10:09	Punt	R13	07:09		Fum	ole	8-68	3:00	
RHS	1st	R40	12:00	Possessior	n R40	12:00		Kicko	off	0-0	0:00	
RHS	1st	M33	10:29	Fumble	MOO	09:14	*	TOU	CHDOWN	5-33	1:15	#
RHS	1st	R46	07:40	Punt	MOO	06:38	*	TOU	CHDOWN	5-54	1:02	
RHS	1st	R38	03:54	Kickoff	MOO	02:07	*	TOU	CHDOWN	4-62	1:47	#
RHS	1st	R35	00:52	Punt	MOO	00:41	*	TOU	CHDOWN	1-65	0:11	
RHS	2nd	R10	06:55	Downs	R05	04:45		Punt		3–5	2:10	
RHS	2nd	R25	03:18	Kickoff	R27	01:33		Punt		3-2	1:45	
RHS	2nd	R20	00:49	Kickoff	M41	00:00		End	of half	2-39	0:49	
RHS	3rd	R50	12:00	Kickoff	M34	09:12		Miss	ed FG	6-16	2:48	
RHS	3rd	R13	06:36	Downs	R11	05:21		Punt		4-2	1:15	
RHS	3rd	R17	03:25	Punt	R22	02:03		Punt		3-5	1:22	
RHS	3rd	R50	00:47	Kickoff	M37	10:09		Punt		7-13	2:38	
RHS	4th	R13	07:09	Fumble	M15	00:00		Miss	ed FG	15-72	7:09	#
RHS	OT	M10	12:00	Missed FG	M10	00:00	*	TOU	CHDOWN	3-0	0:00	#
			1st	t 2nd	3rd	4th		1st	2nd			
Maryvi	ille HS	5	Qti	r Qtr	Qtr	Qtr		Half	Half	Total		
Time of	f posse	ession	07:4	5 07:16	05:48	03:00	1	15:01	08:48	23:49		
3rd Dov	wn Coi	nversior	ns 1/3	8 2/4	2/4	1/1		3/7	3/5	6/12		
Averag	e field	positio	n M20	D M48	M40	M19		M28	M35	M30		
4th Dov	wn Cor	nversior	ns 0/0) 1/2	0/1	0/0		1/2	0/1	1/3		
			1st	t 2nd	3rd	4th		1st	2nd			
Raven	wood	HS	Qtı	r Qtr	Qtr	Qtr		Half	Half	Total		
Time of	f posse	ession	04:1	5 04:44	06:12	09:00	C	08:59	15:12	24:11		
3rd Dov	wn Coi	nversior	ns 2/2	2 0/2	0/3	2/5		2/4	2/8	4/12		
Averag	e field	positio	n R46	6 R18	R32	R13		R34	R28	R32		
4th Dov	wn Cor	nversior	ns 0/0	0/0	0/0	1/1		0/0	1/1	1/1		

Drive Chart (By Quarter)

RZ
#
#
#
#

MHS	2nd	R37	04:45	Punt	R00	03:18	*	TOUCHDOWN	5-37	1:27	#
RHS	2nd	R25	03:18	Kickoff	R27	01:33		Punt	3-2	1:45	
MHS	2nd	M33	01:33	Punt	R00	00:49	*	TOUCHDOWN	2-67	0:44	
RHS	2nd	R20	00:49	Kickoff	M41	00:00		End of half	2-39	0:49	
MHS	3rd	M40	12:00	Possession	M40	12:00		Kickoff	0-0	0:00	
RHS	3rd	R50	12:00	Kickoff	M34	09:12		Missed FG	6-16	2:48	
MHS	3rd	M20	09:12	Missed FG	R13	06:36		Downs	12-67	2:36	#
RHS	3rd	R13	06:36	Downs	R11	05:21		Punt	4–2	1:15	
MHS	3rd	R43	05:21	Punt	R43	03:25		Punt	3-0	1:56	
RHS	3rd	R17	03:25	Punt	R22	02:03		Punt	3-5	1:22	
MHS	3rd	M45	02:03	Punt	R00	00:47	*	TOUCHDOWN	5-55	1:16	#
RHS	3rd	R50	00:47	Kickoff	M37	10:09		Punt	7-13	2:38	
MHS	4th	M19	10:09	Punt	R13	07:09		Fumble	8-68	3:00	
RHS	4th	R13	07:09	Fumble	M15	00:00		Missed FG	15-72	7:09	#
RHS	ОТ	M10	12:00	Missed FG	M10	00:00	*	TOUCHDOWN	3-0	0:00	#

Defensive Statistics

					D)efer	nsive S	Statistic	s (Fina	al)		
##	Maryville HS	Solo	Ast	Total	TFL/Yds	FF	FR-Yds	Int-Yds	BrUp I	Blkd	Sack/Yds	QBH
27	Blackmon	6		6.0			•			1	•	•
79	Jackson	4	3	5.5	1.5/10		•				0.5/5	•
23	Zwolinski	4		4.0			•				•	•
26	Henderson	4		4.0			•		2		•	•
76	Murrell	3	2	4.0	0.5/5		•				0.5/5	•
4	Russell, C.	3		3.0			•				•	•
2	Shinsky	3		3.0			•				•	•
3	Bristol, P.	3		3.0			•				•	•
41	Dudley	2		2.0			•				•	•
44	Clabough	2		2.0			•				•	•
88	Young	2		2.0								1
20	Yoakum	2		2.0								
78	Koons	1	1	1.5								
57	Watts	1		1.0								
5	Martin	1		1.0								
90	Orren, L.	1		1.0								
16	Blevins	1		1.0							•	
##	Ravenwood H	IS Sol	lo As	t Tota	I TFL/Yo	ds FF	FR-Yo	ds Int-Yo	ds BrUp	Blk	d Sack/Yd	s QBH
13	Barton		7	. 7.0	Ο.	1	1-0					
3	Burt		5	2 6.0	0 1.0/14	1.			1		. 1.0/14	
10	Spence		4	4 6.0	0 1.0/5			•			. 1.0/5	
54	Moore		4	3 5.	5 1.0/3	1		•				
29	Smith, J.		5	. 5.0	0 1.0/1			•				
11	Stewart		4	2 5.0	Ο.			•				
33	МсКау		3	2 4.0	Ο.			•				
8	Axon		3	. 3.0	О.			•				
15	Frawley		2	1 2.	5.			•				
5	Nash		1	3 2.	5.			•				
4	Jeronimus		2	. 2.0	Ο.		. 1-11	•			· ·	
19	Thompson		1	2 2.0	Ο.			•			· ·	
89	Bloedorn		1	1 1.	5.			•	1		· ·	
93	Yoshihara		1	1 1.	5.							
17	Lutgens		1	1 1.	5.							
6	Percy		1	. 1.0	D.							

Participation Report

Participation Report (Final)

Maryville HS: 1-Vaught, 2-Shinsky, 3-Bristol, P., 4-Russell, C., 5-Martin, 6-Brock, 16-Blevins, 17-Ensley, 20-Yoakum, 21-Tillery, 23-Zwolinski, 26-Henderson, 27-Blackmon, 28-Burgess, 41-Dudley, 43-Hopkins, 44-Clabough, 57-Watts, 76-Murrell, 78-Koons, 79-Jackson, 81-Miller, 88-Young, 90-Orren, L..

Ravenwood HS: 2-Jefferson, 3-Burt, 4-Jeronimus, 5-Nash, 6-Percy, 8-Axon, 10-Spence, 11-Stewart, 12-Brown, 13-Barton, 15-Frawley, 16-Rappe, 17-Lutgens, 19-Thompson, 23-Rowland, C., 24-Rowland, S., 29-Smith, J., 33-McKay, 43-Linde, 54-Moore, 89-Bloedorn, 93-Yoshihara, 97-Holt.

Box Score

Box Score (Final)

Score by Quarters 1 2 3 4 OT Score
Maryville HS
<pre>Scoring Summary: lst 09:14 RHS - Rappe 1 yd run (Holt kick), 5-33 1:15, MHS 0 - RHS 7 06:38 RHS - Rowland, S. 34 yd run (Holt kick), 5-54 1:02, MHS 0 - RHS 14 03:54 MHS - Vaught 1 yd run (Orren, L. kick), 8-80 2:44, MHS 7 - RHS 14 02:07 RHS - Brown 8 yd pass from Jefferson (Holt kick), 4-62 1:47, MHS 7 - RHS 21 00:41 RHS - Jefferson 65 yd pass from Brown (Holt kick), 1-65 0:11, MHS 7 - RHS 28 2nd 03:18 MHS - Hopkins 5 yd run (Orren, L. kick failed), 5-37 1:27, MHS 13 - RHS 28 00:49 MHS - Brock 65 yd pass from Vaught (Orren, L. kick), 2-67 0:44, MHS 20 - RHS 28 3rd 00:47 MHS - Miller 19 yd pass from Ensley (Miller pass from Ensley), 5-55 1:16, MHS 28 - RHS 28 OT 12:00 MHS - Vaught 3 yd run (Orren, L. kick), 3-0 0:00, MHS 35 - RHS 28 12:00 RHS - Percy 10 yd pass from Brown (Brown pass intcpt), 3-0 0:00, MHS 35 - RHS 34</pre>
MHS RHS FIRST DOWNS
Kickoff Returns-Yards 0-0 3-53 Interception Returns-Yards 0-0 0-0 Punts (Number-Avg) 3-28.3 5-31.0 Fumbles-Lost 2-2 0-0 Penalties-Yards 1-10 6-51 Possession Time 23:49 24:11 Third-Down Conversions 6 of 12 4 of 12 Fourth-Down Conversions 1 of 3 1 of 1 Red-Zone Scores-Chances 3-5 3-4 Sacks By: Number-Yards 1-10 2-19
RUSHING: Maryville HS-Hopkins 14-129; Burgess 13-50; Vaught 13-50; Shinsky 8-49; Ensley 2-12. Ravenwood HS-Rowland, S. 14-73; Rowland, C. 3-27; Brown 10-10; Rappe 3-8; Jefferson 2-6.
PASSING: Maryville HS-Vaught 8-15-0-123; Ensley 3-11-0-75. Ravenwood HS-Brown 17-22-0-263; Jefferson 1-3-0-8.
RECEIVING: Maryville HS-Brock 6-147; Miller 3-33; Tillery 2-18. Ravenwood HS-Percy 8-127; Jefferson 7-117; Burt 2-19; Brown 1-8.
INTERCEPTIONS: Maryville HS-None. Ravenwood HS-None. FUMBLES: Maryville HS-Brock 1-1; Hopkins 1-1. Ravenwood HS-None.
Stadium: Tucker Stadium Attendance: 0 Kickoff time: 7:07 PM End of Game: 9:57 Total elapsed time: 2:50
Officials: Referee: Joseph Wilson; Umpire: Delane Rice; Linesman: Robert Casteel; Line judge: Grant Farmer; Back judge: James Woody; Field judge: Clint Humphrey; Side judge: Roy Cross; Alternate: ECO G. Murphy; Temperature: 43 Wind: NNE@11 Weather: Cold, Windy
Offensive MVP: Cole Brown (Ravenwood) Defensive MVP: T.D. Blackmon (Maryville)

Maryville HS vs Ravenwood HS (Dec 06, 2014 at Cookeville, Tenn.)

SACKS (UA-A): Maryville HS-Murrell 0-1; Jackson 0-1. Ravenwood HS-Spence 1-0; Burt 1-0.

TACKLES (UA-A): Maryville HS-Blackmon 6-0; Jackson 4-3; Zwolinski 4-0; Henderson 4-0; Murrell 3-2; Bristol, P. 3-0; Shinsky 3-0; Russell, C. 3-0; Yoakum 2-0; Clabough 2-0; Young 2-0; Dudley 2-0; Koons 1-1; Watts 1-0; Orren, L. 1-0; Blevins 1-0; Martin 1-0. Ravenwood HS-Barton 7-0; Burt 5-2; Spence 4-4; Moore 4-3; Smith, J. 5-0; Stewart 4-2; McKay 3-2; Axon 3-0; Frawley 2-1; Nash 1-3; Jeronimus 2-0; Thompson 1-2; Yoshihara 1-1; Bloedorn 1-1; Lutgens 1-1; Percy 1-0.

Player participation:

Maryville HS: 1-Vaught, 2-Shinsky, 3-Bristol, P., 4-Russell, C., 5-Martin, 6-Brock, 16-Blevins, 17-Ensley, 20-Yoakum, 21-Tillery, 23-Zwolinski, 26-Henderson, 27-Blackmon, 28-Burgess, 41-Dudley, 43-Hopkins, 44-Clabough, 57-Watts, 76-Murrell, 78-Koons, 79-Jackson, 81-Miller, 88-Young, 90-Orren, L..

Ravenwood HS: 2-Jefferson, 3-Burt, 4-Jeronimus, 5-Nash, 6-Percy, 8-Axon, 10-Spence, 11-Stewart, 12-Brown, 13-Barton, 15-Frawley, 16-Rappe, 17-Lutgens, 19-Thompson, 23-Rowland, C., 24-Rowland, S., 29-Smith, J., 33-McKay, 43-Linde, 54-Moore, 89-Bloedorn, 93-Yoshihara, 97-Holt.

Play-by-Play Summary

Play-by-Play Summary 1st Quarter

			Captains for Ravenwood: 13,12,4 and for Maryville: 3,79,1,28
	1-	at	Ravenwood has won the toss and will defer. Maryville will receive.
Mhs	10	Mhs40	Change of possession, RHS ball on RHS40, 1st and 10.
			Holt kickoff 60 yards to the MHS0, touchback.
Mhs	1- 10	at Mhs20	MARYVILLE HS drive start at 12:00.
Mhs	1- 10	at Mhs20	Burgess rush for 4 yards to the MHS24 (Smith, J.).
Mhs	2-6	at Mhs24	Vaught rush for 10 yards to the MHS34, 1ST DOWN MHS (Yoshihara).
Mhs	1- 10	at Mhs34	Burgess rush for 3 yards to the MHS37 (Moore).
Mhs	2-7	at Mhs37	Vaught pass complete to Brock for loss of 3 yards to the MHS34, fumble forced by Moore, fumble by Brock recovered by RHS Jeronimus at MHS44, Jeronimus for 11 yards to the MHS33 (Watts).
			Drive: 4 plays, 24 yards, TOP 01:31
Rhs	1- 10	at Mhs33	RAVENWOOD HS drive start at 10:29, RHS ball on MHS33.
Rhs	1- 10	at Mhs33	Brown pass complete to Jefferson for 7 yards to the MHS26 (Zwolinski).
Rhs	2-3	at Mhs26	Jefferson rush for 11 yards to the MHS15, 1ST DOWN RHS , out-of-bounds (Blackmon).
Rhs	1- 10	at Mhs15	Rowland, S. rush for 6 yards to the MHS9 (Dudley).
Rhs	2-4	at Mhs09	Rowland, S. rush for 8 yards to the MHS1, 1ST DOWN RHS (Yoakum).
Rhs	1-G	at Mhs01	Rappe rush for 1 yard to the MHS0, TOUCHDOWN, clock 09:14.
			Holt kick attempt good.
			Ravenwood HS 7, Maryville HS 0
			Drive: 5 plays, 33 yards, TOP 01:15
	1	ot	Holt kickoff 60 yards to the MHS0, touchback.
Mhs	1- 10	at Mhs20	MARYVILLE HS drive start at 09:14.
Mhs	1- 10	at Mhs20	Shinsky rush for 2 yards to the MHS22 (Stewart; Moore).
Mhs	2-8	at Mhs22	Vaught pass complete to Tillery for 7 yards to the MHS29, out-of-bounds (Smith, J.).
Mhs	3-1	at Mhs29	PENALTY RHS encroachment (Jeronimus) 5 yards to the MHS34, 1ST DOWN MHS .
Mhs	1- 10	at Mhs34	Vaught sacked for loss of 14 yards to the MHS20 (Burt).
Mhs	2- 24	at Mhs20	Vaught pass incomplete to Tillery.
Mhs	3- 24	at Mhs20	Vaught pass incomplete to Brock.
Mhs	4- 24	at Mhs20	Orren, L. punt 34 yards to the RHS46, downed.
			Drive: 5 plays, 0 yards, TOP 01:34
Rhs	1- 10	at Rhs46	RAVENWOOD HS drive start at 07:40.
	1-	at	Rowland, S. rush for 3 yards to the RHS49 (Jackson).
Rhs	10	Rhs46	

Rhs	1-	at	Rappe rush for 4 yards to the MHS38, out-of-bounds (Bristol, P.).
RHS	10	Mhs42	
Rhs	2-6	at Mhs38	Brown rush for 4 yards to the MHS34, out-of-bounds (Zwolinski).
Rhs	3-2	at Mhs34	Rowland, S. rush for 34 yards to the MHS0, 1ST DOWN RHS , TOUCHDOWN, clock 06:38.
			Holt kick attempt good.
			Ravenwood HS 14, Maryville HS 0
			Drive: 5 plays, 54 yards, TOP 01:02
			Holt kickoff 60 yards to the MHS0, touchback.
Mhs	1- 10	at Mhs20	MARYVILLE HS drive start at 06:38.
Mhs	1- 10	at Mhs20	PENALTY MHS personal foul (Rose) 10 yards to the MHS10.
Mhs	1- 20	at Mhs10	1st and 10.
Mhs	1- 10	at Mhs10	Hopkins rush for 5 yards to the MHS15 (Spence; Stewart).
Mhs	2-5	at Mhs15	Hopkins rush for 22 yards to the MHS37, 1ST DOWN MHS , out-of-bounds (Barton).
Mhs	1- 10	at Mhs37	Hopkins rush for 3 yards to the MHS40 (Nash; Bloedorn).
Mhs	2-7	at Mhs40	Hopkins rush for no gain to the MHS40 (Bloedorn).
Mhs	3-7	at Mhs40	Ensley pass complete to Brock for 45 yards to the RHS15, 1ST DOWN MHS (Nash).
Mhs	1- 10	at Rhs15	Ensley pass incomplete to Miller.
Mhs	2- 10	at Rhs15	Shinsky rush for 14 yards to the RHS1, 1ST DOWN MHS (Nash;McKay).
Mhs	1-G	at Rhs01	PENALTY RHS encroachment (Moore) 0 yards to the RHS1.
Mhs	1-G	at Rhs01	Vaught rush for 1 yard to the RHS0, TOUCHDOWN, clock 03:54.
			Orren, L. kick attempt good.
			Ravenwood HS 14, Maryville HS 7
			Drive: 8 plays, 80 yards, TOP 02:44
			Orren, L. kickoff 35 yards to the RHS25, Rowland, C. return 13 yards to the RHS38 (Blevins).
Rhs	1- 10	at Rhs38	RAVENWOOD HS drive start at 03:54.
Rhs	1- 10	at Rhs38	Brown pass complete to Percy for 45 yards to the MHS17, 1ST DOWN RHS (Bristol, P.).
Rhs	1- 10	at Mhs17	Brown rush for no gain to the MHS17 (Young).
Rhs	2- 10	at Mhs17	Brown pass complete to Percy for 9 yards to the MHS8, out-of-bounds (Martin).
Rhs	3-1	at Mhs08	Jefferson pass complete to Brown for 8 yards to the MHS0, 1ST DOWN RHS , TOUCHDOWN, clock 02:07.
			Holt kick attempt good.
			Ravenwood HS 21, Maryville HS 7
			Drive: 4 plays, 62 yards, TOP 01:47
			Holt kickoff 60 yards to the MHS0, touchback.
Mhs	1- 10	at Mhs20	MARYVILLE HS drive start at 02:07.
Mhs	1- 10	at Mhs20	Vaught rush for 16 yards to the MHS36, 1ST DOWN MHS (Barton).
Mhs	1- 10	at Mhs36	Shinsky rush for 2 yards to the MHS38 (Nash; Thompson).
		at	Vaught rush for 2 yards to the MHS40 (Frawley).

	o (at				
Mhs	3-6	Mhs40	Ensley pass incomplete to Miller.			
Mhs	4-6	at Mhs40	Orren, L. punt 25 yards to the RHS35, downed.			
			Drive: 4 plays, 20 yards, TOP 01:15			
Rhs	1- 10	at Rhs35	RAVENWOOD HS drive start at 00:52.			
Rhs	1- 10	at Rhs35	Brown pass complete to Jefferson for 65 yards to the MHS0, 1ST DOWN RHS , TOUCHDOWN, clock 00:41.			
			Holt kick attempt good.			
			Ravenwood HS 28, Maryville HS 7			
			Drive: 1 plays, 65 yards, TOP 00:11			
			Holt kickoff 60 yards to the MHS0, touchback.			
Mhs	1- 10	at Mhs20	MARYVILLE HS drive start at 00:41.			
Mhs	1- 10	at Mhs20	Ensley pass incomplete to Vaught.			
Mhs	2- 10	at Mhs20	Shinsky rush for 11 yards to the MHS31, 1ST DOWN MHS (Burt).			
Mhs	1- 10	at Mhs31	Ensley pass incomplete to Vaught.			
Mhs	2- 10	at Mhs31	Shinsky rush for 6 yards to the MHS37 (Spence; Yoshihara).			
			Drive: 4 plays, 17 yards, TOP 05:46			
			Ravenwood HS 28, Maryville HS 7			

2nd Quarter

Mhs	3-4	at Mhs37	Start of 2nd quarter, clock 12:00.
Mhs	3-4	at Mhs37	Vaught rush for 5 yards to the MHS42, 1ST DOWN MHS (Stewart).
Mhs	1- 10	at Mhs42	Ensley pass incomplete to Miller.
Mhs	2- 10	at Mhs42	Ensley pass incomplete to Vaught.
Mhs	3- 10	at Mhs42	Ensley pass complete to Tillery for 11 yards to the RHS47, 1ST DOWN MHS (Percy).
Mhs	1- 10	at Rhs47	Burgess rush for 6 yards to the RHS41 (Burt; Spence).
Mhs	2-4	at Rhs41	Ensley rush for 17 yards to the RHS24, 1ST DOWN MHS (Barton).
Mhs	1- 10	at Rhs24	Burgess rush for 3 yards to the RHS21 (McKay).
Mhs	2-7	at Rhs21	Vaught rush for 3 yards to the RHS18 (Stewart).
Mhs	3-4	at Rhs18	Burgess rush for 1 yard to the RHS17 (Stewart).
Mhs	4-3	at Rhs17	Burgess rush for 3 yards to the RHS14, 1ST DOWN MHS (Spence).
Mhs	1- 10	at Rhs14	Burgess rush for 3 yards to the RHS11 (Stewart).
Mhs	2-7	at Rhs11	Hopkins rush for 1 yard to the RHS10 (Burt).
Mhs	3-6	at Rhs10	Timeout Maryville HS, clock 07:05.
Mhs	3-6	at Rhs10	Ensley pass incomplete to Tillery.
Mhs	4-6	at Rhs10	Ensley pass incomplete to Brock (Bloedorn).
			Drive: 18 plays, 70 yards, TOP 05:46
Rhs	1- 10	at Rhs10	RAVENWOOD HS drive start at 06:55.
Rhs	1- 10	at Rhs10	Jefferson rush for loss of 5 yards to the RHS5 (Jackson).
Rhs	2- 15	at Rhs05	Brown rush for no gain to the RHS5 (Dudley).
Rhs	3- 15	at Rhs05	Timeout Ravenwood HS, clock 05:38.
Rhs	3- 15	at Rhs05	Brown pass complete to Burt for no gain to the RHS5 (Shinsky).
Rhs	4- 15	at Rhs05	Linde punt 32 yards to the RHS37, out-of-bounds.
			Drive: 3 plays, minus 5 yards, TOP 02:10
Mhs	1- 10	at Rhs37	MARYVILLE HS drive start at 04:45.
Mhs	1- 10	at Rhs37	Shinsky rush for 5 yards to the RHS32 (Frawley; Thompson).
Mhs	2-5	at Rhs32	Hopkins rush for 9 yards to the RHS23, 1ST DOWN MHS (Smith, J.).
Mhs	1- 10	at Rhs23	Vaught rush for 8 yards to the RHS15 (McKay).
Mhs	2-2	at Rhs15	Vaught rush for 10 yards to the RHS5, 1ST DOWN MHS , out-of-bounds (Thompson).
Mhs	1-G	at Rhs05	Hopkins rush for 5 yards to the RHS0, TOUCHDOWN, clock 03:18.
			Orren, L. kick attempt failed.
			Ravenwood HS 28, Maryville HS 13
			Drive: 5 plays, 37 yards, TOP 01:27
			Orren, L. kickoff 54 yards to the RHS6, Jefferson return 19 yards to the RHS25 (Henderson).
Rhs	1- 10	at Rhs25	RAVENWOOD HS drive start at 03:18, RHS ball on RHS25.
Rhs	1- 10	at Rhs25	Rowland, S. rush for 2 yards to the RHS27 (Murrell).
Rhs	2-8	at Rhs27	Rowland, S. rush for no gain to the RHS27 (Murrell; Jackson).
Rhs	3-8	at Rhs27	Brown pass incomplete to Jefferson (Henderson).
Rhs	4-8	at Rhs27	Linde punt 40 yards to the MHS33, out-of-bounds.

			Drive: 3 plays, 2 yards, TOP 01:45
Mhs	1- 10	at Mhs33	MARYVILLE HS drive start at 01:33.
Mhs	1- 10	at Mhs33	Vaught pass complete to Brock for 2 yards to the MHS35 (Lutgens), QB hurry by Jeronimus.
Mhs	2-8	at Mhs35	Vaught pass complete to Brock for 65 yards to the RHS0, 1ST DOWN MHS , TOUCHDOWN, clock 00:49.
			Orren, L. kick attempt good.
			Ravenwood HS 28, Maryville HS 20
			Drive: 2 plays, 67 yards, TOP 00:44
			Orren, L. kickoff 60 yards to the RHS0, touchback.
Rhs	1- 10	at Rhs20	RAVENWOOD HS drive start at 00:49.
Rhs	1- 10	at Rhs20	Rowland, S. rush for 1 yard to the RHS21 (Koons).
Rhs	2-9	at Rhs21	Brown pass complete to Percy for 38 yards to the MHS41, 1ST DOWN RHS (Bristol, P.).
Rhs	1- 10	at Mhs41	End of half, clock 00:00.
			Drive: 2 plays, 39 yards, TOP 00:49
			Ravenwood HS 28, Maryville HS 20

3rd Quarter

Rhs	1- 10	at Mhs41	Start of 3rd quarter, clock 12:00.
Rhs	1- 10	at Mhs41	Change of possession, MHS ball on MHS40, 1st and 10.
			Drive: 2 plays, 39 yards, TOP 00:49
Mhs	1- 10	at Mhs40	MARYVILLE HS drive start at 12:00.
			Orren, L. kickoff 31 yards to the RHS29, Rowland, C. return 21 yards to the 50 yardline (Orren, L.).
Rhs	1- 10	at Rhs50	RAVENWOOD HS drive start at 12:00.
Rhs	1- 10	at Rhs50	Brown pass complete to Jefferson for 7 yards to the MHS43 (Blackmon).
Rhs	2-3	at Mhs43	Rowland, C. rush for 13 yards to the MHS30, 1ST DOWN RHS (Henderson).
Rhs	1- 10	at Mhs30	Brown pass incomplete to Percy.
Rhs	2- 10	at Mhs30	Brown sacked for loss of 10 yards to the MHS40 (Murrell; Jackson).
Rhs	3- 20	at Mhs40	Brown rush for 6 yards to the MHS34 (Young).
Rhs	4- 14	at Mhs34	Holt field goal attempt from 51 MISSED – wide right, spot at MHS20, clock 09:12.
			Drive: 6 plays, 16 yards, TOP 02:48
Mhs	1- 10	at Mhs20	MARYVILLE HS drive start at 09:12.
Mhs	1- 10	at Mhs20	Shinsky rush for 6 yards to the MHS26 (Spence; Moore).
Mhs	2-4	at Mhs26	Burgess rush for 8 yards to the MHS34, 1ST DOWN MHS (Spence).
Mhs	1- 10	at Mhs34	Vaught pass complete to Miller for 8 yards to the MHS42 (Smith, J.).
Mhs	2-2	at Mhs42	Vaught pass incomplete to Tillery.
Mhs	3-2	at Mhs42	Shinsky rush for 3 yards to the MHS45, 1ST DOWN MHS (Moore).
Mhs	1- 10	at Mhs45	Vaught pass incomplete to Tillery.
Mhs	2- 10	at Mhs45	Hopkins rush for 26 yards to the RHS29, 1ST DOWN MHS (Axon).
Mhs	1- 10	at Rhs29	Hopkins rush for 16 yards to the RHS13, 1ST DOWN MHS , out-of-bounds (Barton).
Mhs	1- 10	at Rhs13	Hopkins rush for 1 yard to the RHS12 (Burt).
Mhs	2-9	at Rhs12	Vaught rush for loss of 1 yard to the RHS13, out-of-bounds (Smith, J.).
Mhs	3- 10	at Rhs13	Vaught pass incomplete to Shinsky (Burt).
Mhs	4- 10	at Rhs13	Vaught pass incomplete to Shinsky.
			Drive: 12 plays, 67 yards, TOP 02:36
Rhs	1- 10	at Rhs13	RAVENWOOD HS drive start at 06:36.
Rhs	1- 10	at Rhs13	Brown pass complete to Percy for 2 yards to the RHS15 (Zwolinski), PENALTY RHS illegal block 7 yards to the RHS8.
Rhs	1- 15	at Rhs08	1st and 15.
Rhs	1- 15	at Rhs08	Rowland, S. rush for 3 yards to the RHS11 (Blackmon).
Rhs	2- 12	at Rhs11	Brown pass incomplete to Jefferson, QB hurry by Young.
Rhs	3- 12	at Rhs11	Brown pass incomplete to Jefferson.
Rhs	4- 12	at Rhs11	Linde punt 32 yards to the RHS43, downed.

			Drive: 4 plays, minus 2 yards, TOP 01:15
Mhs	1- 10	at Rhs43	MARYVILLE HS drive start at 05:21.
Mhs	1- 10	at Rhs43	Burgess rush for 2 yards to the RHS41 (Frawley).
Mhs	2-8	at Rhs41	Burgess rush for 3 yards to the RHS38 (Spence).
Mhs	3-5	at Rhs38	Ensley sacked for loss of 5 yards to the RHS43 (Spence).
Mhs	4- 10	at Rhs43	Orren, L. punt 26 yards to the RHS17, fair catch by Rowland, C
			Drive: 3 plays, 0 yards, TOP 01:56
Rhs	1- 10	at Rhs17	RAVENWOOD HS drive start at 03:25.
Rhs	1- 10	at Rhs17	Rowland, C. rush for 1 yard to the RHS18 (Jackson).
Rhs	2-9	at Rhs18	Brown pass complete to Jefferson for 4 yards to the RHS22 (Blackmon).
Rhs	3-5	at Rhs22	Brown pass incomplete to Percy.
Rhs	4-5	at Rhs22	Linde punt 33 yards to the MHS45, fair catch by Brock.
			Drive: 3 plays, 5 yards, TOP 01:22
Mhs	1- 10	at Mhs45	MARYVILLE HS drive start at 02:03.
Mhs	1- 10	at Mhs45	Hopkins rush for 14 yards to the RHS41, 1ST DOWN MHS (Barton).
Mhs	1- 10	at Rhs41	Vaught pass complete to Brock for 22 yards to the RHS19, 1ST DOWN MHS (Barton).
Mhs	1- 10	at Rhs19	Vaught rush for no gain to the RHS19 (Jeronimus).
Mhs	2- 10	at Rhs19	Vaught pass incomplete to Tillery.
Mhs	3- 10	at Rhs19	Ensley pass complete to Miller for 19 yards to the RHS0, 1ST DOWN MHS , TOUCHDOWN, clock 00:47.
			Ensley pass attempt to Miller good.
			Maryville HS 28, Ravenwood HS 28
			Drive: 5 plays, 55 yards, TOP 01:16
			Orren, W. kickoff 10 yards to the 50 yardline, on-side kick, recovered by RHS Percy on 50 yardline.
Rhs	1- 10	at Rhs50	RAVENWOOD HS drive start at 00:47.
Rhs	1- 10	at Rhs50	Brown rush for no gain to the 50 yardline (Zwolinski).
Rhs	2- 10	at Rhs50	Rappe rush for 3 yards to the MHS47 (Clabough).
			Drive: 2 plays, 3 yards, TOP 02:38
			Maryville HS 28, Ravenwood HS 28

4th Quarter

Rhs	3-7	at Mhs47	Start of 4th quarter, clock 12:00.
Rhs	3-7	at Mhs47	Rowland, S. rush for 4 yards to the MHS43 (Jackson).
Rhs	4-3	at Mhs43	Brown pass complete to Percy for 5 yards to the MHS38, 1ST DOWN RHS (Clabough).
Rhs	1- 10	at Mhs38	Jefferson pass incomplete to Percy (Henderson).
Rhs	2-	at	Rowland, S. rush for 1 yard to the MHS37 (Blackmon).
Rhs	10 3-9	Mhs38 at	Jefferson pass incomplete to Jefferson.
Rhs	4-9	Mhs37 at	Linde punt 18 yards to the MHS19, out-of-bounds.
		Mhs37	Drive: 7 plays, 13 yards, TOP 02:38
Mhs	1-	at Mhs19	MARYVILLE HS drive start at 10:09.
Mhs	10 1- 10	at Mhs19	Burgess rush for 12 yards to the MHS31, 1ST DOWN MHS (Burt).
Mhs	10 1- 10	at Mhs31	Burgess rush for 1 yard to the MHS32 (Moore).
Mhs	2-9	at Mhs32	Hopkins rush for 5 yards to the MHS37 (McKay).
Mhs	3-4	at Mhs37	Vaught pass complete to Miller for 6 yards to the MHS43, 1ST DOWN MHS (Axon).
Mhs	1- 10	at Mhs43	Vaught pass complete to Brock for 6 yards to the MHS49 (Axon).
Mhs	2-4	at Mhs49	Burgess rush for 1 yard to the 50 yardline (McKay; Moore).
Mhs	3-3	at Mhs50	Vaught pass incomplete to Brock, PENALTY RHS pass interference (Barton) 15 yards to the RHS35, 1ST DOWN MHS, NO PLAY.
Mhs	1- 10	at Rhs35	Hopkins rush for 14 yards to the RHS21, 1ST DOWN MHS (Burt; Lutgens).
Mhs	1- 10	at Rhs21	Hopkins rush for 6 yards to the RHS15, fumble forced by Barton, fumble by Hopkins recovered by RHS Barton at RHS13.
			Drive: 8 plays, 68 yards, TOP 03:00
Rhs	1- 10	at Rhs13	RAVENWOOD HS drive start at 07:09.
Rhs	1- 10	at Rhs13	Brown pass complete to Jefferson for 4 yards to the RHS17 (Russell, C.).
Rhs	2-6	at Rhs17	Rowland, C. rush for 13 yards to the RHS30, 1ST DOWN RHS (Russell, C.).
Rhs	1- 10	at Rhs30	Brown rush for 3 yards to the RHS33 (Murrell).
Rhs	2-7	at Rhs33	Brown pass complete to Jefferson for 21 yards to the MHS46, 1ST DOWN RHS (Yoakum).
Rhs	1- 10	at Mhs46	Brown pass complete to Percy for 9 yards to the MHS37 (Henderson), <i>PENALTY RHS unsportsmanlike conduct 14 yards to the RHS49</i> .
Rhs	1- 15	at Rhs49	2nd and 15.
Rhs	2- 15	at Rhs49	Brown pass complete to Percy for 9 yards to the MHS42, out-of-bounds.
Rhs	3-6	at Mhs42	Brown rush for loss of 1 yard to the MHS43, out-of-bounds, PENALTY RHS holding 10 yards to the RHS47.
Rhs	3- 17	at Rhs47	3rd and 17.
Rhs	3- 17	at Rhs47	Brown pass complete to Burt for 19 yards to the MHS34, 1ST DOWN RHS (Russell, C.).
Rhs	1- 10	at Mhs34	Rowland, S. rush for 6 yards to the MHS28 (Blackmon).

Rhs	2-4	at	Rowland, S. rush for 1 yard to the MHS27 (Koons; Jackson).
		Mhs28	
Rhs	3-3	at Mhs27	Timeout Ravenwood HS, clock 02:00.
Rhs	3-3	at Mhs27	Rowland, S. rush for 4 yards to the MHS23, 1ST DOWN RHS (Shinsky).
Rhs	1- 10	at Mhs23	Brown rush for 1 yard to the MHS22 (Shinsky).
Rhs	2-9	at Mhs22	Brown rush for 7 yards to the MHS15 (Murrell).
Rhs	3-2	at Mhs15	Rowland, S. rush for no gain to the MHS15.
Rhs	4-2	at Mhs15	Timeout Ravenwood HS, clock 00:04.
Rhs	4-2	at Mhs15	Timeout Maryville HS, clock 00:04.
Rhs	4-2	at Mhs15	Holt field goal attempt from 32 BLOCKED, recovered by MHS Cobb at MHS5 spot at MHS5, clock 00:00 (blocked by Blackmon), Cobb for no gain to the MHS5.
			Drive: 15 plays, 72 yards, TOP 07:09
			Maryville HS 28, Ravenwood HS 28
			Drive: 3 plays, 0 yards, TOP 00:00
			Maryville HS 35, Ravenwood HS 34

OT Quarter

Mhs	1- 10	at Mhs05	Start of OT quarter, clock 12:00.
			Ravenwood won the toss and elected to defend. Maryville take poss.
Mhs	1- 10	at Mhs05	MHS ball on RHS10.
Mhs	1-G	at Rhs10	Vaught rush for 7 yards to the RHS3 (Jeronimus).
Mhs	2-G	at Rhs03	Vaught rush for 3 yards to the RHS0, TOUCHDOWN, clock 12:00.
			Orren, L. kick attempt good.
			Maryville HS 35, Ravenwood HS 28
Mhs	1-G	at Mhs40	MARYVILLE HS drive start at 12:00, RHS ball on MHS10.
Rhs	1-G	at Mhs10	Brown pass complete to Percy for 10 yards to the MHS0, TOUCHDOWN, clock 12:00.
Rhs	1-G	at Mhs03	Timeout Ravenwood HS, clock 12:00.
Rhs	1-G	at Mhs03	Timeout Maryville HS, clock 12:00.
			Brown pass attempt failed (intercepted).
			Maryville HS 35, Ravenwood HS 34
			Drive: 3 plays, 0 yards, TOP 00:00
			Maryville HS 35, Ravenwood HS 34

Play Breakdown Summary

Play Breakdown Summary (Final)

Maryville HS				Ravenwood HS							
Down	RUN	PASS	Total	Down	RUN	PASS	Total				
OVERALL1STDOWN2NDDOWN-SHORT2NDDOWN-MIDDLE2NDDOWN-LONG3RDDOWN-SHORT3RDDOWN-LONG3RDDOWN-LONG4THDOWN	25 2 6 11 2 0	10 1 0 6 0 1 8	3	OVERALL 1ST DOWN.SHORT. 2ND DOWN-SHORT. 2ND DOWN-MIDDLE 2ND DOWN-LONG. 3RD DOWN-SHORT. 3RD DOWN-MIDDLE 3RD DOWN-LONG. 4TH DOWN	14 2 4 5 2 1 3	1 0 6	57 24 2 4 13 3 1 9 1				
Maryville HS				Ravenwood HS							
Formation RI	48	28	76	Formation		ASS I 26	otal 57				
Maryville HS (Sorte 1ST DOWN RUN (25 F 1-10 R10 #1 7 [1-10 R20 #1 16 [1-1 R01 #1 1 [1-10 R19 #1 0 [1-10 R23 #1 8 [1-10 R37 #2 5 [1-10 M20 #2 6 [1-10 M20 #2 2 [1-10 R24 #28 3 [1-10 R14 #28 3 [1-10 R43 #28 2 [1-10 R47 #28 6 [1-10 R47 #28 6 [1-10 R47 #28 1 [1-10 R47 #28 1 [1-10 R35 #43 14 [1-10 M37 #43 5 [1-10 M37 #43 1 1-10 R13 #43 1 1-10 R29 #43 16 [1-5 R05 #43 5 [RUN,					1- 1- 1- 1- 1- 1- 1-	T DOWN 10 M31 10 M20 10 M45 10 M43 10 R41 10 M33 10 M34 10 M42 10 R15 10 M34	#17 to #17 to #1 to #1 to #1 to #1 to #1 to #1 to #17 to #17 to	#1 #21 #6 #6 #81 #81 #81	- [- [6 [22 [8 [- [- [SACK []]]]]]]
2ND-SHORT RUN (2 F 2-3 R03 #1 3 [2-2 R15 #1 10 []	S)				D-SHORT 2 M42		#21	- []
2ND-MIDDLE RUN (6 2-6 M24 #1 10 [2-4 R41 #17 17 [2-4 M26 #28 8 [2-4 M49 #28 1 [2-5 M15 #43 22 [2-5 R32 #43 9 [_	SS)			21	D-MIDDL	E PASS			
2ND-LONG RUN (11 F 2-8 M38 #1 2 [2-7 R21 #1 3 [2-9 R12 #1 -1 [2-10 M20 #2 11 [2-10 R15 #2 14 [6 PAS]]]]	S)			2- 2- 2- 2-	D-LONG 10 M42 8 M22 24 M20 10 R19 7 M37	#17 to #1 to #1 to #1 to	#21 #21 #21	- [7 [- [-3 []]]]


2-10 M31 #2 6 [] 2-8 R41 #28 3 [] 2-9 M32 #43 5 [] 2-7 M40 #43 0 [] 2-10 M45 #43 26 [] 2-7 R11 #43 1 []	2-8 M35 #1 to #6 65 []
3RD-SHORT RUN (1 RUN, 0 PASS) 3-2 M42 #2 3 []	3RD-SHORT PASS
3RD-MIDDLE RUN (2 RUN, 1 PASS) 3-4 M37 #1 5 [3-4 R18 #28 1 [3RD-MIDDLE PASS 3-4 M37 #1 to #81 6 []
3RD-LONG RUN (0 RUN, 8 PASS)	3RD-LONG PASS 3-10 R13 #1 to #2 - [] 3-10 M42 #17 to #21 11 [] 3-6 R10 #17 to #21 1 [] 3-6 R10 #17 to #21 - [] 3-7 M40 #17 to #6 - [] 3-7 M40 #17 to #81 - [] 3-6 M40 #17 to #81 19 [] 3-10 R19 #17 to #81 19 [] 3-5 R38 #17 to # SACK []
4TH DOWN RUN (1 RUN, 2 PASS) 4-3 R17 #28 3 []	4TH DOWN PASS 4-10 R13 #1 to #2 - [] 4-6 R10 #17 to #6 - []
Ravenwood HS (Sorted by Play type)	
1ST DOWN RUN (14 RUN, 10 PASS) 1-10 M17 #12 0 [1-10 M23 #12 1 [1-10 R50 #12 0 [1-10 R30 #12 3 [1-10 R30 #12 3 [1-10 M01 #16 1 [1-10 M42 #16 4 [1-10 R17 #23 1 [1-10 R17 #23 1 [1-10 R25 #24 2 [1-15 R08 #24 3 [1-10 M34 #24 6 [1-10 M15 #24 6 [1-10 R20 #24 1 [1ST DOWN PASS 1-10 R13 #12 to #2 4 [] 1-10 R35 #12 to #2 65 [] 1-10 R50 #12 to #2 7 [] 1-10 M33 #12 to #2 7 [] 1-10 M46 #12 to #6 9 [] 1-10 M38 #2 to #6 - [] 1-10 M10 #12 to #6 10 [] 1-10 R38 #12 to #6 45 [] 1-10 R13 #12 to #6 2 [] 1-10 M30 #12 to #6 - []
2ND-SHORT RUN (2 RUN, 0 PASS) 2-3 M26 #2 11 [] 2-3 M43 #23 13 []	2ND-SHORT PASS
2ND-MIDDLE RUN (4 RUN, 0 PASS) 2-6 M38 #12 4 [] 2-6 R17 #23 13 [] 2-4 M09 #24 8 [] 2-4 M28 #24 1 []	2ND-MIDDLE PASS
2ND-LONG RUN (5 RUN, 8 PASS) 2-9 M22 #12 7 [2-15 R05 #12 0 [2-10 R50 #16 3 [2-8 R27 #24 0 [2-10 M38 #24 1 [2ND-LONG PASS 2-7 R49 #12 to #2 9 [] 2-9 R18 #12 to #2 4 [] 2-7 R33 #12 to #2 21 [] 2-7 R33 #12 to #2 - [] 2-12 R11 #12 to #6 9 [] 2-15 R49 #12 to #6 9 [] 2-10 M17 #12 to #6 38 [] 2-9 R21 #12 to # SACK []
3RD-SHORT RUN (2 RUN, 1 PASS) 3-2 M15 #24 0 [] 3-2 M34 #24 34 []	3RD-SHORT PASS 3-1 M08 #2 to #12 8 []

3RD-MIDDLE RUN (1 RUN, 0 PASS) 3-3 M27 #24 4 []	3RD-MIDDLE PASS
3RD-LONG RUN (3 RUN, 6 PASS) 3-20 M40 #12 6 [] 3-6 M42 #12 -1 [] 3-7 M47 #24 4 []	3RD-LONG PASS 3-12 R11 #12 to #2 - [] 3-8 R27 #12 to #2 - [] 3-9 M37 #2 to #2 - [] 3-9 M37 #12 to #2 - [] 3-17 R47 #12 to #3 19 [] 3-15 R05 #12 to #3 0 [] 3-5 R22 #12 to #6 - []
4TH DOWN RUN (0 RUN, 1 PASS)	4TH DOWN PASS 4-3 M43 #12 to #6 5 []

2013 Class 6A Football Playoffs

November 8 - December 7, 2013






2008 Class 5A Football Playoffs

November 7 - December 6, 2008





2006 Class 5A Football Playoffs

November 3 - December 2, 2006





Scoring Summary (Final) 2006 Blue Cross Bowl Smyrna vs Ravenwood (Dec 02, 2006 at Murfreesboro, Tenn.) Smyrna (13-2) vs. Ravenwood (10-5) Date: Dec 02, 2006 Site: Murfreesboro, Tenn. Stadium: Floyd Stadium Attendance: 10173 1234 Score by Quarters Score _____ ___ __ __ __ ____ Smyrna..... 6 15 0 14 - 35 Ravenwood..... 7 7 0 0 - 14 Scoring Summary: 1st 08:10 RHS - Laidlaw, C. 2 yd run (Lopez, John kick) 3 plays, 17 yards, TOP 0:46, SHS 0 - RHS 7 04:52 SHS - Wilks, Rod 31 yd pass from Gray, Sonny (Hosford, M. kick failed) 7 plays, 83 yards, TOP 3:18, SHS 6 - RHS 7 2nd 08:23 RHS - Laidlaw, C. 2 yd run (Lopez, John kick) 9 plays, 37 yards, TOP 3:09, SHS 6 - RHS 14 08:12 SHS - Wilks, Rod 91 yd kickoff return (Gray, Sonny rush) SHS 14 - RHS 14 00:22 SHS - Wilks, Rod 9 yd pass from Gray, Sonny (Hosford, M. kick) 8 plays, 73 yards, TOP 2:48, SHS 21 - RHS 14 4th 09:36 SHS - Hendricks, A. 3 yd run (Hosford, M. kick) 13 plays, 83 yards, TOP 5:55, SHS 28 - RHS 14 05:10 SHS - Hendricks, A. 10 yd run (Hosford, M. kick) 8 plays, 63 yards, TOP 4:13, SHS 35 - RHS 14

Kickoff time: 7:07 PM End of Game: 9:33 Total elapsed time: 2:26 Officials: Referee: Jerry Carpenter; Umpire: Shawn Wortman; Linesman: George Hazelwd; Line judge: Tom Moore; Back judge: Steve Horn; Field judge: ECO Geo. Atkins; Scorer: Layman/Morris; Temperature: 40 F Wind: N 8 mph Weather: Fair

Offensive MVP: Rod Wilks (SHS) Defensive MVP: Josh Day (SHS) Team Statistics (Final) 2006 Blue Cross Bowl Smyrna vs Ravenwood (Dec 02, 2006 at Murfreesboro, Tenn.)

	SHS	RHS
FIRST DOWNS	22	13
Rushing	15	9
Passing		3
Penalty	0	1
NET YARDS RUSHING	288	133
Rushing Attempts	46	41
Average Per Rush	6.3	3.2
Yards Gained Rushing	324	153
Yards Lost Rushing	36	20
NET YARDS PASSING	109	86
Completions-Attempts-Int	8-11-0	4-14-2
Average Per Attempt	9.9	6.1
Average Per Completion	13.6	21.5
TOTAL OFFENSE YARDS	397	219
Total offense plays	57	55
Average Gain Per Play	7.0	4.0
Fumbles: Number-Lost	4-3	3-1
Penalties: Number-Yards	5-40	6-40
PUNTS-YARDS	1-50	3-110
Average Yards Per Punt	50.0	36.7
Net Yards Per Punt	50.0	37.0
Inside 20	1	2
50+ Yards	1	0
Touchbacks	0	0
Fair catch	0	0
KICKOFFS-YARDS Average Yards Per Kickoff	6-227 37.8	3-144 48.0
Net Yards Per Kickoff	26.8	40.0 9.7
Touchbacks	20.0	9.7
Punt returns: Number-Yards-TD.	11-0	0-0-0
Average Per Return	-1.0	0.0
Kickoff returns: Number-Yds-TD	3-115-1	4-46-0
Average Per Return	38.3	11.5
Interceptions: Number-Yds-TD	2-0-0	0-0-0
Fumble Returns: Number-Yds-TD.	0 - 0 - 0	0 - 0 - 0
Miscellaneous Yards	0	0
Possession Time	26:10	21:50
1st Quarter	4:58	7:02
2nd Quarter	3:27	8:33
3rd Quarter	7:32	4:28
4th Quarter	10:13	1:47
Third-Down Conversions	7 of 9	5 of 11
Fourth-Down Conversions	0 of 1	0 of 2
Red-Zone Scores-Chances	3-4	2-2
Sacks By: Number-Yards	3-25	2-11
PAT Kicks	3-4	2-2
Field Goals	0-0	0-0

Individual Statistics

Individual Statistics (Final) 2006 Blue Cross Bowl Smyrna vs Ravenwood (Dec 02, 2006 at Murfreesboro, Tenn.)

Ravenwood

Smyrna

RushingNo Gain LossNet TD LgAvgHendricks, A.23227142132429.3Gray, Sonny116315480174.4Harris, Maceo8273240113.0Sanders, David3725041.7TEAM102-200-2.0Totals...46324362882426.3

Passing	Att-Cmp-Int	Yds	TD	Long	Sack
Gray, Sonny	11-8-0	109	2	31	2
Totals	11-8-0	109	2	31	2

Receiving	No.	Yds	TD I	ong
Wilks, Rod Crouch, Josh Totals	 5 3 8	72 37 109	2 0 2	31 15 31

Punting	No.	Yds	Avg	Long	In20	TB
Gray, Sonny	1	50	50.0	50	1	0
Totals	1	50	50.0	50	1	0

All Returns		unts Yds.			ckofi Yds				-
Wilks, Rod Crouch, Josh Hendricks, J. Day, Josh Totals	1 0 0 0 1	-1 0 0 0 -1	0 0 0 0	0 1 0	107 0 8 0 115	0 8 0	0 1 0 1 2	0 0 0 0	0 0 0 0

Field goal attempts

Kickoffs	No.	Yds	тв	ОВ	Avg
Hosford, M.	6	227	1	0	37.8

Rushing	No Ga	in Lo	oss N	et TD	Lg	Avg
Laidlaw, C.	28 1	.16	2 1	14 2	17	4.1
Becker, M.	11	37	13	24 0	12	2.2
	1					
	1					
Totals	41 1	.53	20 1	33 2	17	3.2
Passing			nt Yds			
Becker, M.						
	0 -					
Totals	14-	4-2	86	0	44	3
Receiving			TD	-		
Ayers, M.			0			
Wilson, John	1	12	0	12		
Laidlaw, C.	0	12	0	0		
Totals	4	86	0	44		
Punting	No.	Yds	Avg	Long	In2	20 ТВ
Carter, Chris						
Totals	3	110	36.7	38		2 0

All Returns		nts ds.						erce Yds.	
Ayers, M. Nash, Michael Gilroy, Bo Tanifum, G. Totals	0 0 0 0 0	0 0 0 0 0	0 0 0 0 0	1 1 1 1 4	3 5 18	20 3 5 18 20	0 0 0 0 0	0 0 0 0 0	0 0 0 0 0

Field goal attempts

Kickoffs	No.	Yds	TB	ОВ	Avg
Long John	 2	111			48.0
Lopez, John	2	144	0	0	40.0

FUMBLES: Smyrna-Sanders, David 1-1; Harris, Maceo 1-1; Hendricks, A. 1-0; Gray, Sonny 1-1. Ravenwood-Becker, M. 2-0; Tanifum, G. 1-1.

			Smyrn	a vs Ra	avenwoo			ross Bo 006 at 1		esboro, Te	enn.)	
		1	Drive S	tarted			Drive I	Ended		Consu	med	
Team	Qtr								ost	Pl-Yds		
SHS			 09:08					Fumble		2-0	0:12	
SHS	1st	S17	08:10	Kickof	f	R00	04:52	*TOUCH	DOWN	7-83 5-29	3:18	
SHS	1st	S08	01:28	Punt		S37	11:32	Fumble	e	5-29	1:56	
SHS	2nd	R00	08:12	Kickof	f	R00	08:12	*TOUCH	DOWN	0-0	0:00	
SHS	2nd	S27	03:10	Downs		R00	00:22	*TOUCH		8-73		
SHS	3rd	S30	12:00	Kickof	f	S43	07:59	Punt		6-13	4:01	
SHS	3rd	S17	03:31	Interd	ceptior	n R00	09:36	*TOUCH	DOWN	13-83 8-63	5:55#	
SHS			09:23	Interd	ceptior	n R00	05:10	*TOUCH	DOWN	8-63	4:13#	
SHS	4th	R38	05:10	Fumble	2	R01	04:23	Fumble	e	2-37	0:47#	
SHS	4th	R40	03:11	Punt		R27	00:25	Downs		2-37 5-13 12	2:46	
SHS		R32	00:03	Downs		R34	00:00	End of	f half	12	0:03	
RHS	1st	R33	12:00	Kickof	f	R45	09:08	Punt		5-12	2:52	
RHS	1st	S17	08:56	Fumble	9	S00	08:10	*TOUCH	DOWN	3-17	0:46#	
RHS	1st	R41	04:52	Kickof	f	S46	01:28	Punt		6-13		
RHS			11:32	Fumble	9	S00	08:23	Punt *TOUCH	DOWN	9-37	3:09#	
RHS	2nd	R20	08:12	Kickof	f	S26	03:10			11-54		
RHS	2nd	R39	00:22	Kickof	f	R44	00:00	End of	f half	2-5	0:22	
RHS	3rd	R07	07:59	Punt		S21	03:31	Inter	ception	2-5 n 11-72	4:28	
RHS	4th	R28	09:36	Kickof	f	R23	09:23	Inter	ception	n 15	0:13	
RHS	4th	R38	05:10	Kickof	f	R38	05:10	Inter Fumble	е	0-0		
RHS	4th	R01	04:23	Fumble	9	R05	03:11	Punt		3-4	1:12	
							00:03	Downs				
SHS				1st	2nd	3rd	4th	1st	2nd			
				Qtr	Qtr	Qtr	Qtr	Half	Half			
Time of 1												
Time of j 3rd Down	Con	versi	ons	1/1	1/1	2/3	3/4	2/2	5/7	7/9		
Avg Field	d Po	sitio	n	s14	R37	S23	R44	s33	S45	S40		
4th Down							0/1		0/1			
RHS				1st	2nd	3rd	4th	1st	2nd			
				Qtr	Qtr	Qtr	Qtr		Half			
Time of j 3rd Down	Con	versi	ons	1/3	2/3	2/3	0/2	3/6	2/5	5/11		
Avg Field	d Po	sitio	n	S48	R40	R07	R18	R46	R15	R34		
4th Down							0/1		0/1			

Drive Chart (Final) 2006 Blue Cross Bowl Smyrna vs Ravenwood (Dec 02, 2006 at Murfreesboro, Tenn.

Drive Chart (By Quarter)

		Ε	Drive St	carted	I	Drive H	Inded	Consu	med
Team	Qtr S	pot	Time	Obtained	Spot	Time	How Lost	Pl-Yds	TOP
RHS	1st R	.33	12:00	Kickoff	R45	09:08	Punt	5-12	2:52
SHS	lst S	17		Punt			Fumble		0:12
RHS	lst S	17	08:56	Fumble	S00	08:10	*TOUCHDOWN	3-17	0:46#
SHS	lst S	17	08:10	Kickoff	R00		*TOUCHDOWN		
RHS	lst R	41	04:52	Kickoff	S46	01:28	Punt	6-13	3:24
SHS	lst S	808	01:28	Punt	S37	11:32	Fumble	5-29	1:56
RHS	224 5	רכי	11:32	Fumble	500	00.00	*TOUCHDOWN	0 27	3:09#
SHS	2nd R		08:12	Kickoff	500 D00	00.23	*TOUCHDOWN		0:00
RHS	2nd R 2nd R			Kickoff			Downs		5:02
SHS	2nd R 2nd S			Downs			*TOUCHDOWN		
RHS	2nd S 2nd R			Kickoff			End of half		
КПБ	ZIIQ R	.59	00.22	KICKOII	K44	00.00	ENG OF HAIT	2-5	0.22
SHS	3rd S	30	12:00	Kickoff	S43	07:59	Punt	6-13	4:01
RHS	3rd R	207	07:59	Punt	S21	03:31	Interception	11-72	4:28
SHS	3rd S	317	03:31	Interception	R00	09:36	*TOUCHDOWN	13-83	5:55#
DUG	4+1- 5		00.00	W	D 0 0	00.00	T to a to do	1 5	0.10
	4th R			Kickoff			Interception		
SHS	4th S			Interception					
RHS	4th R		05:10	Kickoff		05:10	Fumble		0:00
SHS	4th R		05:10	Fumble		04:23	Fumble		0:47#
	4th R		04:23		R05	03:11	Punt		1:12
	4th R		03:11		R27	00:25	Downs		
	4th R		00:25	Downs		00:03	Downs		
SHS	4th R	132	00:03	Downs	R34	00:00	End of half	12	0:03

Defensive Statistics

Defensive Statistics (Final) 2006 Blue Cross Bowl

Smyrna vs Ravenwood (Dec 02, 2006 at Murfreesboro, Tenn.)

Smyrna ## Player	Solo	Ast	Tot	TFL/Yds	FF	FR-Yd	Intc	BrUp	Blkd	Sack/Yds	QH
45 Day, Josh	 7		13	2.5/17			1-0	••••••	••••••	2/16	
17 Crouch, Josh	6	3	9	1.0/3			1-0			1/3	
31 Shadrake, R.	3	5	8					1			
62 Martin, Keith	2	5	7		1						
55 Rofrano, Matt	3	2	5								
50 Sutherland, C.	1	4	5	1.5/7	1					1/6	
21 Hendricks, J.	1	4	5							•	
4 Hendricks, A.	2	2	4							•	
83 King, Jeremy		2	2	•						•	
9 Martin, Will	1		1		1						
7 Martin, Orlando	1		1					1			
5 Wilks, Rod		1	1					1			
36 Bolton, M.		1	1								
53 Wilcox, J.		1	1								
10 Slater, Tyler						1-0					
io stater, tyter	•	•	•	•	•	ŦŬ	•	•	•		
	·	•	•	·	•	1 0	•	·	•		
Ravenwood	Solo		Tot	TFL/Yds	FF		Intc	BrUp	Blkd	Sack/Yds	QН
Ravenwood ## Player	Solo 8		Tot 	TFL/Yds 	FF 		Intc	BrUp	Blkd	Sack/Yds	Qн
Ravenwood ## Player 10 Presley, Adam		Ast 		·	• FF • •	FR-Yd	Intc	BrUp	Blkd	Sack/Yds 1/7	QН
Ravenwood ## Player 10 Presley, Adam 11 Cleckner, Paul	8	Ast 3	 11	TFL/Yds 	•	FR-Yd	Intc	BrUp 	Blkd 	· ·	QH
Ravenwood ## Player 10 Presley, Adam 11 Cleckner, Paul 4 Ford, Scott 40 Tanifum, G.	 8 5	Ast 3 3	11 8	·	•	FR-Yd	Intc	BrUp 	Blkd	· ·	QН
Ravenwood ## Player 10 Presley, Adam 11 Cleckner, Paul 4 Ford, Scott 40 Tanifum, G.	 8 5 7 4	Ast 3 3	11 8 7	·	•	FR-Yd	Intc 	BrUp 	Blkd 	· ·	QH
Ravenwood ## Player 10 Presley, Adam 11 Cleckner, Paul 4 Ford, Scott 40 Tanifum, G. 87 Williams, Isiah	 8 5 7 4	Ast 3 3 1	11 8 7 5	3.0/12	•	FR-Yd	Intc	BrUp	Blkd 	· ·	QН
Ravenwood ## Player 10 Presley, Adam 11 Cleckner, Paul 4 Ford, Scott 40 Tanifum, G. 87 Williams, Isiah	8 5 7 4 3	Ast 3 3 1 2	 11 8 7 5 5 5	3.0/12 2.5/5	1	FR-Yd	Intc	BrUp	Blkd	· ·	QН
Ravenwood ## Player 10 Presley, Adam 11 Cleckner, Paul 4 Ford, Scott 40 Tanifum, G. 87 Williams, Isiah 7 Gilroy, Bo 25 Carter, Kes	8 5 7 4 3 2	Ast 3 3 1 2 3	 11 8 7 5 5 5 4	3.0/12 2.5/5	1	FR-Yd	Intc	BrUp 	Blkd	1/7	QН
Ravenwood ## Player 10 Presley, Adam 11 Cleckner, Paul 4 Ford, Scott 40 Tanifum, G. 87 Williams, Isiah 7 Gilroy, Bo 25 Carter, Kes	8 5 7 4 3 2 2	Ast 3 3 1 2 3	 11 8 7 5 5 5 4 3	3.0/12 2.5/5 2.0/8	1	FR-Yd	Intc 	BrUp	Blkd	1/7	QН
Ravenwood ## Player 10 Presley, Adam 11 Cleckner, Paul 4 Ford, Scott 40 Tanifum, G. 87 Williams, Isiah 7 Gilroy, Bo 25 Carter, Kes 2 Nash, Michael 54 Kilcrease, T.	8 5 7 4 3 2 2 3	Ast 3 3 1 2 3	 11 8 7 5 5 5 4	3.0/12 2.5/5 2.0/8	1	FR-Yd	Intc 	BrUp	B1kd	1/7	QH
Ravenwood ## Player 10 Presley, Adam 11 Cleckner, Paul 4 Ford, Scott 40 Tanifum, G. 87 Williams, Isiah 7 Gilroy, Bo 25 Carter, Kes 2 Nash, Michael 54 Kilcrease, T. 30 Barnes, Alex	8 5 7 4 3 2 2 3 2 3	Ast 3 3 1 2 3	11 8 7 5 5 4 3 2	3.0/12 2.5/5 2.0/8 2.0/3	1	FR-Yd	Intc - - - - - - - - - - - - - - -	BrUp	B1kd	1/7	QH - - - - - - - - - - - - - - - - - - -
Ravenwood ## Player 10 Presley, Adam 11 Cleckner, Paul 4 Ford, Scott 40 Tanifum, G. 87 Williams, Isiah 7 Gilroy, Bo 25 Carter, Kes 2 Nash, Michael 54 Kilcrease, T. 30 Barnes, Alex 16 Ayers, M.	8 5 7 4 3 2 2 3 2 3 2 2	Ast 3 3 1 2 3 2	11 8 7 5 5 5 4 3 2 2	3.0/12 2.5/5 2.0/8 2.0/3	1	FR-Yd	Intc 	BrUp	B1kd	1/7	QH - - - - - - - - - - - - - - - - - - -
Ravenwood ## Player 10 Presley, Adam 11 Cleckner, Paul 4 Ford, Scott 40 Tanifum, G. 87 Williams, Isiah 7 Gilroy, Bo 25 Carter, Kes 2 Nash, Michael 54 Kilcrease, T. 30 Barnes, Alex 16 Ayers, M. 33 Rowland, Tony	8 5 7 4 3 2 2 3 2 2 2 1	Ast 3 3 1 2 3 2	11 8 7 5 5 4 3 2 2 2 2 1	3.0/12 2.5/5 2.0/8 2.0/3	1	FR-Yd	Intc 	BrUp	Blkd	1/7	QH - - - - - - - - - - - - - - - - - - -
Ravenwood ## Player 10 Presley, Adam 11 Cleckner, Paul 4 Ford, Scott 40 Tanifum, G. 87 Williams, Isiah 7 Gilroy, Bo 25 Carter, Kes 2 Nash, Michael 54 Kilcrease, T. 30 Barnes, Alex 16 Ayers, M.	8 5 7 4 3 2 2 3 2 2 2 1 1	Ast 3 3 1 2 3 2	11 8 7 5 5 5 4 3 2 2 2 2	3.0/12 2.5/5 2.0/8 2.0/3	1	FR-Yd 1-0	Intc 	BrUp	Blkd	1/7	QH - - - - - - - - - - - - - - - - - - -

Play-by-Play Summary (1st Quarter)

Hosford, M. kickoff 32 yards to the RHS28, Gilroy, Bo return 5 yards to the RHS33 (Day, Josh). Becker, M. rush for 3 yards to the RHS36 (Day, Josh). R 1-10 R33 R 2-7 R36 Laidlaw, C. rush for 17 yards to the SHS47, 1ST DOWN RHS (Martin, Keith;Wilks, Rod). Becker, M. rush for 1 yard to the SHS46 (King, Jeremy; Wilcox, J.). R 1-10 S47 R 2-9 S46 Laidlaw, C. rush for 2 yards to the SHS44 (Day, Josh; Sutherland, C.). R 3-7 S44 Becker, M. sacked for loss of 11 yards to the RHS45 (Day, Josh). R 4-18 R45 Carter, Chris punt 38 yards to the SHS17, downed. ----- 5 plays, 12 yards, TOP 02:52 ------S 1-10 S17 SMYRNA drive start at 09:08 (1st). S 1-10 S17 Gray, Sonny pass incomplete to Crouch, Josh. S 2-10 S17 Harris, Maceo rush to the SHS15, fumble by Harris, Maceo recovered by RHS Presley, Adam at SHS17. ------ 2 plays, 0 yards, TOP 00:12 ------R 1-10 S17 RAVENWOOD drive start at 08:56 (1st). R 1-10 S17 Laidlaw, C. rush for 5 yards to the SHS12 (Crouch, Josh; Hendricks, J.). Laidlaw, C. rush for 10 yards to the SHS2, **1ST DOWN RHS** (Hendricks, A.). R 2-5 S12 R 1-G S02 Laidlaw, C. rush for 2 yards to the SHS0, TOUCHDOWN, clock 08:10. Lopez, John kick attempt good. ------SMYRNA 0, RAVENWOOD 7 _____ ----- 3 plays, 17 yards, TOP 00:46 ------Lopez, John kickoff 59 yards to the SHS1, Wilks, Rod return 16 yards to the SHS17 (Nash, Michael). S 1-10 S17 SMYRNA drive start at 08:10 (1st). Hendricks, A. rush for 11 yards to the SHS28, 1ST DOWN SHS (Gilroy, Bo; Presley, Adam). S 1-10 S17 S 1-10 S28 Hendricks, A. rush for loss of 3 yards to the SHS25 (Barnes, Alex). S 2-13 S25 PENALTY RHS offside 5 yards to the SHS30. Gray, Sonny rush for 3 yards to the SHS33 (Gilroy, Bo). S 2-8 S30 S 3-5 S33 Gray, Sonny pass complete to Wilks, Rod for 9 yards to the SHS42, 1ST DOWN SHS (Tanifum, G.). S 1-10 S42 Hendricks, A. rush for 22 yards to the RHS36, 1ST DOWN SHS (Presley, Adam). Gray, Sonny rush for 5 yards to the RHS31 (Carter, Kes). S 1-10 R36 S 2-5 R31 Gray, Sonny pass complete to Wilks, Rod for 31 yards to the RHS0, 1ST DOWN SHS, TOUCHDOWN, clock 04:52. Hosford, M. kick attempt failed. _____ SMYRNA 6, RAVENWOOD 7 _____ ----- 7 plays, 83 yards, TOP 03:18 ------Hosford, M. kickoff 39 yards to the RHS21, Ayers, M. return 20 yards to the RHS41 (Hendricks, J.; Bolton, M.). R 1-10 R41 RAVENWOOD drive start at 04:52 (1st). Ayers, M. sacked for loss of 3 yards to the RHS38 (Crouch, Josh). R 1-10 R41 R 2-13 R38 Becker, M. pass complete to Wilson, John for 12 yards to the 50 yardline (Hendricks, A.). R 3-1 R50 Laidlaw, C. rush for 1 yard to the SHS49, 1ST DOWN RHS (Day, Josh; Crouch, Josh). R 1-10 S49 Becker, M. rush for 4 yards to the SHS45 (Sutherland, C.; Shadrake, R.). R 2-6 S45 Laidlaw, C. rush for 1 yard to the SHS44 (Rofrano, Matt). R 3-5 S44 Becker, M. sacked for loss of 11 yards to the RHS45 (Sutherland, C.; Day, Josh), fumble by Becker, M. recovered by RHS Bolstad, Zach at SHS46. R 4-7 S46 Carter, Chris punt 38 yards to the SHS8, out-of-bounds. ----- 6 plays, 13 yards, TOP 03:24 ------S 1-10 S08 SMYRNA drive start at 01:28 (1st). Harris, Maceo rush for no gain to the SHS8 (Cleckner, Paul). S 1-10 S08 Harris, Maceo rush for 11 yards to the SHS19, **1ST DOWN SHS** (Presley, Adam). S 2-10 S08 Harris, Maceo rush for 4 yards to the SHS23 (Cleckner, Paul). S 1-10 S19 ==END OF 1st QUARTER== SMYRNA 6, RAVENWOOD 7 _____

Play-by-Play Summary (2nd quarter)

S 2-6 S23 Start of 2nd guarter, clock 12:00. S 2-6 S23 Gray, Sonny pass complete to Crouch, Josh for 15 yards to the SHS38, 1ST DOWN SHS (Ford, Scott). Gray, Sonny rush to the SHS37, fumble by Gray, Sonny recovered by RHS S 1-10 S38 Wheeler, Zach at SHS37. ----- 5 plays, 29 yards, TOP 01:56 ------RAVENWOOD drive start at 11:32 (2nd). R 1-10 S37 R 1-10 S37 Becker, M. pass incomplete to Ayers, M.. Laidlaw, C. rush for 11 yards to the SHS26, 1ST DOWN RHS (Day, R 2-10 S37 Josh). R 1-10 S26 Laidlaw, C. rush for 5 yards to the SHS21 (Martin, Keith). R 2-5 S21 Becker, M. rush for 1 yard to the SHS20 (Shadrake, R.). R 3-4 S20 Laidlaw, C. rush for 5 yards to the SHS15, 1ST DOWN RHS (Hendricks, A.; Shadrake, R.). R 1-10 S15 Laidlaw, C. rush for 6 yards to the SHS9 (Martin, Keith; Hendricks, J.). R 2-4 S09 Laidlaw, C. rush for 4 yards to the SHS5, 1ST DOWN RHS (Crouch, Josh). R 1-G S05 Timeout Smyrna, clock 08:57. R 1-G S05 Becker, M. rush to the SHS2, fumble forced by Martin, Keith, fumble by Becker, M. recovered by RHS Thompson, Joe at SHS2. R 2-G S02 Laidlaw, C. rush for 2 yards to the SHSO, TOUCHDOWN, clock 08:23. Lopez, John kick attempt good. _____ SMYRNA 6, RAVENWOOD 14 ----------- 9 plays, 37 yards, TOP 03:20 ------Lopez, John kickoff 51 yards to the SHS9, Wilks, Rod return 91 yards to the RHS0, TOUCHDOWN, clock 08:12. Gray, Sonny rush attempt good. SMYRNA 14, RAVENWOOD 14 _____ Hosford, M. kickoff 60 yards to the RHSO, touchback. R 1-10 R20 RAVENWOOD drive start at 08:12 (2nd). R 1-10 R20 Laidlaw, C. rush for 1 yard to the RHS21 (Martin, Keith; Shadrake, R.). Laidlaw, C. rush for 2 yards to the RHS23 (Rofrano, Matt; Martin, Keith). R 2-9 R21 Becker, M. pass complete to Ayers, M. for 5 yards to the RHS28, Laidlaw, R 3-7 R23 C. for 12 yards to the RHS40, 1ST DOWN RHS (Sutherland, C.; Day, Josh). R 1-10 R40 Laidlaw, C. rush for 2 yards to the RHS42 (Rofrano, Matt). R 2-8 R42 Laidlaw, C. rush for 12 yards to the SHS46, 1ST DOWN RHS (Rofrano, Matt; Hendricks, J.). R 1-10 S46 Laidlaw, C. rush for loss of 1 yard to the SHS47 (Sutherland, C.). R 2-11 S47 Becker, M. pass complete to Ayers, M. for 13 yards to the SHS34, 1ST DOWN RHS (Crouch, Josh). R 1-10 S34 Laidlaw, C. rush for 8 yards to the SHS26 (Crouch, Josh). R 2-2 S26 Laidlaw, C. rush for loss of 1 yard to the SHS27 (Day, Josh). R 3-3 S27 Becker, M. rush for 1 yard to the SHS26 (Crouch, Josh). R 4-2 S26 Timeout Ravenwood, clock 03:14. R 4-2 S26 Becker, M. pass incomplete to Cleckner, Paul (Shadrake, R.). ----- 11 plays, 54 yards, TOP 05:02 ------S 1-10 S26 SMYRNA drive start at 03:10 (2nd). S 1-10 S26 SHS ball on SHS27. S 1-10 S27 Hendricks, A. rush for 12 yards to the SHS39, 1ST DOWN SHS (Presley, Adam). S 1-10 S39 PENALTY SHS false start 5 yards to the SHS34. S 1-15 S34 Gray, Sonny rush for 8 yards to the SHS42 (Presley, Adam;Cleckner, Paul). S 2-7 S42 Hendricks, A. rush for loss of 3 yards to the SHS39 (Carter, Kes;Cleckner, Paul).

- S 3-10 S39 Gray, Sonny rush for 13 yards to the RHS48, 1ST DOWN SHS (Ford, Scott). S 1-10 R48 Gray, Sonny pass complete to Crouch, Josh for 14 yards to the RHS34, 1ST DOWN SHS (Ford, Scott). S 1-10 R34 Gray, Sonny rush for 17 yards to the RHS17, 1ST DOWN SHS. Hendricks, A. rush for 8 yards to the RHS9 (Tanifum, G.). S 1-10 R17 S 2-2 R09 Timeout Ravenwood, clock 00:26. S 2-2 R09 Gray, Sonny pass complete to Wilks, Rod for 9 yards to the RHS0, 1ST DOWN SHS, TOUCHDOWN, clock 00:22. Hosford, M. kick attempt good. ------SMYRNA 21, RAVENWOOD 14 ----------- 8 plays, 73 yards, TOP 02:48 ------Hosford, M. kickoff 24 yards to the RHS36, Nash, Michael return 3 yards to the RHS39. R 1-10 R39 RAVENWOOD drive start at 00:22 (2nd). R 1-10 R39 Timeout Smyrna, clock 00:19. R 1-10 R39 Becker, M. rush for 7 yards to the RHS46 (Rofrano, Matt), PENALTY SHS personal foul 15 yards to the SHS39, **1ST DOWN RHS**.
 - R 1-10 S39 1st and 10.
 - R 1-10 S39 Becker, M. pass incomplete to Presley, Adam (Wilks, Rod), *PENALTY RHS* pass interference 15 yards to the RHS46, NO PLAY.
 - R 1-25 R46 TEAM rush for loss of 2 yards to the RHS44.
 - R 2-27 R44 End of half, clock 00:00.

==END OF 2nd QUARTER=== SMYRNA 21, RAVENWOOD 14

Play-by-Play Summary (3rd quarter)

R 2-27 R44 Start of 3rd quarter, clock 12:00.
2 plays, 5 yards, TOP 00:22
Lopez, John kickoff 34 yards to the SHS22, Hendricks, J. return 8 yards to the SHS30 (Rowland, Tony).
S 1-10 S30 SMYRNA drive start at 12:00 (3rd).
S 1-10 S30 Gray, Sonny pass incomplete to Wilks, Rod.
S 2-10 S30 PENALTY RHS offside 5 yards to the SHS35.
S 2-5 S35 Harris, Maceo rush for loss of 1 yard to the SHS34 (Williams, Isiah).
S 3-6 S34 Gray, Sonny pass complete to Crouch, Josh for 8 yards to the SHS42, 1ST DOWN SHS .
S 1-10 S42 Harris, Maceo rush for loss of 2 yards to the SHS40 (Williams, Isiah). S 2-12 S40 Gray, Sonny pass complete to Wilks, Rod for 10 yards to the 50 yardline
(Tanifum, G.).
S 3-2 S50 Gray, Sonny sacked for loss of 7 yards to the SHS43 (Cleckner, Paul). S 4-9 S43 Timeout Smyrna, clock 08:12.
S 4-9 S43 Gray, Sonny punt 50 yards to the RHS7, downed.
6 plays, 13 yards, TOP 04:01
R 1-10 R07 RAVENWOOD drive start at 07:59 (3rd).
R 1-10 R07 Laidlaw, C. rush for 3 yards to the RHS10 (Shadrake, R.).
R 2-7 R10 Becker, M. pass incomplete to Presley, Adam. R 3-7 R10 PENALTY RHS delay of game 5 yards to the RHS5.
R 3-12 R05 Becker, M. pass complete to Ayers, M. for 44 yards to the RHS49, 1ST
DOWN RHS (Martin, Orlando).
R 1-10 R49 Laidlaw, C. rush for 2 yards to the SHS49 (King, Jeremy; Crouch, Josh).
R 2-8 S49 Becker, M. rush for 12 yards to the SHS37, 1ST DOWN RHS
(Hendricks, J.).
R 1-10 S37 Laidlaw, C. rush for 5 yards to the SHS32 (Day, Josh).
R 2-5 S32 Laidlaw, C. rush for 4 yards to the SHS28 (Day, Josh; Shadrake, R.).
R 3-1 S28 Laidlaw, C. rush for 2 yards to the SHS26, 1ST DOWN RHS (Martin,
Keith;Shadrake, R.). R 1-10 S26 Laidlaw, C. rush for no gain to the SHS26 (Crouch, Josh).
R 2-10 S26 Becker, M. rush for 5 yards to the SHS21 (Shadrake, R.).
R 3-5 S21 Becker, M. pass intercepted by Day, Josh at the SHS17, Day, Josh return
0 yards to the SHS17 (Ayers, M.).
11 plays, 72 yards, TOP 04:28
S 1-10 S17 SMYRNA drive start at 03:31 (3rd).
S 1-10 S17 Hendricks, A. rush for 2 yards to the SHS19 (Presley, Adam), PENALTY SHS
personal foul 10 yards to the SHS9.
S 1-18 S09 lst and 18. S 1-18 S09 Gray, Sonny sacked for loss of 4 yards to the SHS5 (Carter, Kes).
S 2-22 S05 Hendricks, A. rush for 12 yards to the SHS17 (Ford, Scott).
S 3-10 S17 Gray, Sonny pass complete to Wilks, Rod for 13 yards to the SHS30, 1ST
DOWN SHS (Tanifum, G.).
S 1-10 S30 Hendricks, A. rush for 11 yards to the SHS41, 1ST DOWN SHS (Presley,
Adam).
S 1-10 S41 PENALTY RHS offside 5 yards to the SHS46.
S 1-5 S46 Harris, Maceo rush for 10 yards to the RHS44, 1ST DOWN SHS (Presley, Adam).
S 1-10 R44 Harris, Maceo rush for 2 yards to the RHS42 (Barnes, Alex).
S 2-8 R42 Hendricks, A. rush for 13 yards to the RHS29, 1ST DOWN SHS (Presley,
Adam).
==END OF 3rd QUARTER===
SMYRNA 21, RAVENWOOD 14

Play-by-Play Summary (4th quarter)

S 1-10 R29	Start of 4th quarter, clock 12:00.
S 1-10 R29	Hendricks, A. rush to the RHS18, fumble forced by Cleckner, Paul, fumble by Hendricks, A. recovered by SHS Hendricks, A. at RHS16, 1ST DOWN SHS .
S 1-10 R16 S 2-9 R15	Gray, Sonny rush for 1 yard to the RHS15 (Wheeler, Zach). Hendricks, A. rush for loss of 4 yards to the RHS19 (Williams, Isiah;Carter, Kes).
S 3-13 R19	Gray, Sonny rush for 16 yards to the RHS3, 1ST DOWN SHS (Ford,
S 1-G R03	Scott). Hendricks, A. rush for 3 yards to the RHSO, TOUCHDOWN, clock 09:36. Hosford, M. kick attempt good.
	SMYRNA 28, RAVENWOOD 14
	- 13 plays, 83 yards, TOP 05:55
R 1-10 R R 1-10 R R 1-15 R	28 PENALTY RHS false start 5 yards to the RHS23.
S 1-10 S37	SMYRNA drive start at 09:23 (4th).
S 1-10 S37	Gray, Sonny rush for loss of 3 yards to the SHS34 (Cleckner, Paul).
S 2-13 S34 S 3-12 S35	Hendricks, A. rush for 1 yard to the SHS35 (Kilcrease, T.). Hendricks, A. rush for 13 yards to the SHS48, 1ST DOWN SHS (Presley, Adam;Gilroy, Bo).
S 1-10 S48 S 2-8 S50	Hendricks, A. rush for 2 yards to the 50 yardline (Kilcrease, T.). Hendricks, A. rush for 42 yards to the RHS8, 1ST DOWN SHS (Ford, Scott).
S 1-G R08	PENALTY SHS delay of game 5 yards to the RHS13.
S 1-G R13 S 2-G R10	Hendricks, A. rush for 3 yards to the RHS10 (Williams, Isiah). Gray, Sonny pass incomplete to Wilks, Rod.
S 3-G R10	Hendricks, A. rush for 10 yards to the RHSO, TOUCHDOWN, clock 05:10. Hosford, M. kick attempt good.
	======================================
	- 8 plays, 63 yards, TOP 04:13
S 1-10 R38 S 1-10 R38	Hosford, M. kickoff 40 yards to the RHS20, Tanifum, G. return 18 yards to the RHS38, fumble forced by Martin, Will, fumble by Tanifum, G. recovered by SHS Slater, Tyler at RHS38. SMYRNA drive start at 05:10 (4th). Hendricks, A. rush for 34 yards to the RHS4, 1ST DOWN SHS (Presley,
	Adam).
S 1-G R04	Sanders, David rush to the RHS2, fumble forced by Gilroy, Bo, fumble by Sanders, David recovered by RHS Karl, Corbin at RHS1. - 2 plays, 37 yards, TOP 00:47
R 1-10 R R 1-10 R R 2-10 R R 3-6 R R 4-6 R	Laidlaw, C. rush for no gain to the RHS1 (Day, Josh). Laidlaw, C. rush for 4 yards to the RHS5 (Hendricks, A.;Day, Josh). Becker, M. pass incomplete to Ayers, M. (Wilks, Rod).
S 1-10 R40 S 1-10 R40	SMYRNA drive start at 03:11 (4th). Hendricks, A. rush for 15 yards to the RHS25, 1ST DOWN SHS (Ford,
S 1-10 R25 S 2-11 R26	Scott). Hendricks, A. rush for loss of 1 yard to the RHS26 (Nash, Michael). Hendricks, A. rush for loss of 3 yards to the RHS29 (Baird, Austin;Cleckner, Paul).

S 1-10 R32 SMYRNA drive start at 00:03 (4th). S 1-10 R32 TEAM rush for loss of 2 yards to the RHS34. S 2-12 R34 End of game, clock 00:00. ------ 1 plays, minus 2 yards, TOP 00:03 -----

> =====FINAL SCORE===== SMYRNA 35, RAVENWOOD 14

Play Breakdown Summary

				Play Breakdown Summary (Final) 2006 Blue Cross Bowl
		Smyrn	a vs Rav	venwood (Dec 02, 2006 at Murfreesboro, Tenn.)
Smyrna				Ravenwood
Down	RUN	PASS	Total	Down RUN PASS Total
OVERALL	44	13	57	OVERALL
1ST DOWN	27	4	31	1ST DOWN 19 4 23
2ND DOWN-SHORT	0	1	1	2ND DOWN-SHORT 2 0 2
2ND DOWN-MIDDLE	1	2	3	2ND DOWN-MIDDLE 5 0 5
2ND DOWN-LONG	10	2	12	2ND DOWN-LONG 8 4 12
3RD DOWN-SHORT	0	1	1	3RD DOWN-SHORT 2 0 2
3RD DOWN-MIDDLE	0	0	0	3RD DOWN-MIDDLE 2 0 2
3RD DOWN-LONG	5	3	8	3RD DOWN-LONG 0 7 7
4TH DOWN	1	0	1	4TH DOWN 0 2 2
Smyrna				Ravenwood
-	UN PA	ASS T	otal	Formation RUN PASS Total
	44	13	57	

Play Breakdown

Play Breakdown (Final) 2006 Blue Cross Bowl Smyrna vs Ravenwood (Dec 02, 2006 at Murfreesboro, Tenn.)

Smyrna (Sorted by Play type)

1-10 R16 #2 1 1-10 R36 #2 5 1-15 S34 #2 8 1-10 R34 #2 17 1-10 S37 #2 -3 1-4 R04 #20 2 1-10 S19 #22 4 1-10 S19 #22 4 1-10 S42 #22 -2 1-5 S46 #22 10 1-10 R44 #22 2 1-13 R13 #4 3 1-10 S48 #4 2 1-3 R13 #4 3 1-10 S42 #4 22 1-3 R03 #4 3 1-10 S42 #4 22 1-3 R03 #4 3 1-10 S28 #4 3 1-10 R29 #4 11 1-10 R38 #4 34 1-10 R40 #4 </th <th>L [] J [] S []</th> <th>1ST DOWN PASS 1-10 S17 #2 to #1 1-10 R48 #2 to #1 1-10 S30 #2 to #5 1-18 S09 #2 to #</th> <th>7 14 [] - []</th>	L [] J [] S []	1ST DOWN PASS 1-10 S17 #2 to #1 1-10 R48 #2 to #1 1-10 S30 #2 to #5 1-18 S09 #2 to #	7 14 [] - []
1-10 S17 #4 2 1-10 R32 #TM -2	2 []		
2ND-SHORT RUN (2ND-SHORT PASS 2-2 R09 #2 to #5	9 []
2ND-MIDDLE RUN 2-5 S35 #22 -1		2ND-MIDDLE PASS 2-6 S23 #2 to #1 2-5 R31 #2 to #5	
2ND-LONG RUN (1 2-8 S30 #2 3 2-10 S08 #22 11 2-10 S17 #22 -2	3 [] L []	2ND-LONG PASS 2-12 S40 #2 to #5 2-10 R10 #2 to #5	10 [] - []

2-8 S50 #4 42 [] 2-13 S34 #4 1 [] 2-9 R15 #4 -4 [] 2-8 R42 #4 13 [] 2-8 R42 #4 13 [] 2-22 S05 #4 12 [] 2-11 R26 #4 -3 [] 2-7 S42 #4 -3 []	
3RD-SHORT RUN (0 RUN, 1 PASS)	3RD-SHORT PASS 3-2 S50 #2 to # SACK []
3RD-MIDDLE RUN (0 RUN, 0 PASS)	3RD-MIDDLE PASS
3RD-LONG RUN (5 RUN, 3 PASS) 3-10 S39 #2 13 [3-13 R19 #2 16 [3-14 R29 #20 4 [3-10 R10 #4 10 [3-12 S35 #4 13 [3RD-LONG PASS 3-6 S34 #2 to #17 8 [] 3-5 S33 #2 to #5 9 [] 3-10 S17 #2 to #5 13 []
4TH DOWN RUN (1 RUN, 0 PASS) 4-10 R25 #20 -2 []	4TH DOWN PASS

Play Breakdown

Play Breakdown (Final) 2006 Blue Cross Bowl Smyrna vs Ravenwood (Dec 02, 2006 at Murfreesboro, Tenn.)

Ravenwood (Sorted by Play type)

1ST DOWN RUN (19 RUN, 4 PASS) 1-10 S26 #23 5 [1-10 S15 #23 6 [1-10 S34 #23 8 [1-10 R07 #23 3 [1-10 R07 #23 1 [1-10 R49 #23 2 [1-10 S37 #23 5 [1-10 S47 #23 5 [1-10 R01 #23 0 [1-10 R40 #23 2 [1-10 R01 #23 0 [1-10 R40 #23 2 [1-10 R37 #23 5 [1-2 S02 #23 2 [1-10 R33 #5 3 [1-5 S05 #5 3 [1-10 R39 #5 7 [1-10 R39 #5 7 [1-10 R39 #5 1 [1-10 S47 #5 1 [1-25 R46 #TM -2 [1ST DOWN PASS 1-10 S37 #5 to #16 - [] 1-10 R27 #5 to #16 - [] 1-15 R23 #5 to #17 INT [] 1-10 R41 #16 to # SACK []
1-25 R46 #TM -2 [] 2ND-SHORT RUN (2 RUN, 0 PASS) 2-2 S26 #23 -1 [] 2-2 S02 #23 2 []	2ND-SHORT PASS
2ND-MIDDLE RUN (5 RUN, 0 PASS) 2-5 S12 #23 10 [2-6 S45 #23 1 2-5 S32 #23 4] 2-4 S09 #23 4 [2-5 S21 #5 1 [2ND-MIDDLE PASS
2ND-LONG RUN (8 RUN, 4 PASS) 2-10 S37 #23 11 [2-9 S46 #23 2 [2-8 R42 #23 12 [2-10 R01 #23 4 [2-7 R36 #23 17 [2-9 R21 #23 2 [2-10 S26 #5 5 [2ND-LONG PASS 2-7 R10 #5 to #10 - [] 2-11 S47 #5 to #16 13 [] 2-13 R38 #5 to #3 12 [] 2-10 R27 #5 to # - []

2-8 S49 #5 12 []	
3RD-SHORT RUN (2 RUN, 0 PASS) 3-1 R50 #23 1 [] 3-1 S28 #23 2 []	3rd-short pass
3RD-MIDDLE RUN (2 RUN, 0 PASS) 3-4 S20 #23 5 [] 3-3 S27 #5 1 []	3RD-MIDDLE PASS
3RD-LONG RUN (0 RUN, 7 PASS)	3RD-LONG PASS 3-12 R05 #5 to #16 44 [] 3-6 R05 #5 to #16 - [] 3-7 R23 #5 to #16 5 [] 3-7 R32 #5 to #16 - [] 3-5 S21 #5 to #16 - [] 3-5 S21 #5 to #45 INT [] 3-7 S44 #5 to # SACK []
4TH DOWN RUN (0 RUN, 2 PASS)	4TH DOWN PASS 4-2 S26 #5 to #11 - [] 4-5 R32 #5 to #3 - []

2005 Class 5A Football Playoffs

November 4 - December 2, 2005





Notes:

Scoring Summary

Scoring Summary (Final) 2005 Blue Cross Bowl Ravenwood vs Oak Ridge (12/3/05 at Murfreesboro, TN) Ravenwood (14-1) vs. Oak Ridge (13-2) Date: 12/3/05 Site: Murfreesboro, TN Stadium: Floyd Stadium Attendance: 5840 1234 Score by Quarters Score _____ __ __ __ __ ____ Ravenwood..... 14 0 0 0 - 14 Oak Ridge..... 7 0 0 0 - 7 Scoring Summary: 1st 09:44 RHS - Williams, Dylan 9 yd run (Lopez, John kick) 7 plays, 51 yards, TOP 2:16, RHS 7 - ORHS 0 08:57 ORHS - Gulmire, S. 12 yd run (Kennedy, Ryan kick) 3 plays, 56 yards, TOP 0:47, RHS 7 - ORHS 7 03:06 RHS - Jennings, T.C. 7 yd run (Lopez, John kick) 5 plays, 50 yards, TOP 2:07, RHS 14 - ORHS 7

Kickoff time: 7:11 PM End of Game: 9:28 Total elapsed time: 2:17
Officials: Referee: Harold Denton; Umpire: W. Anderson; Linesman: John Cook;
Line judge: Brian Harless; Back judge: Jeremy Parker; Field judge: J. Davis ECO;
Scorer: Morris/Layman;
Temperature: 52 Wind: S 14 mph Weather: Overcast

Offensive MVP: #22 Dylan Williams (RHS) Defensive MVP: #32 Daniel Becker (RHS)

Team Statistics

Team Statistics (Final) 2005 Blue Cross Bowl Ravenwood vs Oak Ridge (12/3/05 at Murfreesboro, TN)

	RHS	ORHS
FIRST DOWNS	19	11
Rushing	15	9
Passing	2	2
Penalty	2	0
NET YARDS RUSHING	248	93
Rushing Attempts	51	29
Average Per Rush	4.9	3.2
Yards Gained Rushing	270	118
Yards Lost Rushing	22	25
NET YARDS PASSING	33	90
Completions-Attempts-Int	6-11-1	7-12-0
Average Per Attempt	3.0	7.5
Average Per Completion	5.5	12.9
TOTAL OFFENSE YARDS	281	183
Total offense plays	62	41
Average Gain Per Play	4.5	4.5
Fumbles: Number-Lost	0-0	0-0
Penalties: Number-Yards	8-55	6-47
PUNTS-YARDS.	5-194 38.8	6-244 40.7
Average Yards Per Punt Net Yards Per Punt	30.0 36.0	40.7 38.0
Inside 20	30.0	38.0
50+ Yards	5 1	2 1
Touchbacks	0	0
Fair catch	0	1
KICKOFFS-YARDS	3-94	2-119
Average Yards Per Kickoff	31.3	59.5
Net Yards Per Kickoff	20.0	30.5
Touchbacks	0	0
Punt returns: Number-Yards-TD.	4-16-0	2-14-0
Average Per Return	4.0	7.0
Kickoff returns: Number-Yds-TD	2-58-0	3-34-0
Average Per Return	29.0	11.3
Interceptions: Number-Yds-TD	0-0-0	1-0-0
Fumble Returns: Number-Yds-TD.	0 - 0 - 0	0 - 0 - 0
Miscellaneous Yards	0	0
Possession Time	27:06	20:54
lst Quarter	8:00	4:00
2nd Quarter	6:13	5:47
3rd Quarter	5:13	6:47
4th Quarter	7:40	4:20
Third-Down Conversions	4 of 11	0 of 8
Fourth-Down Conversions	1 of 1	1 of 2
Red-Zone Scores-Chances	2-2	1-1
Sacks By: Number-Yards	2-21	2-5
PAT Kicks	2-2	1-1
Field Goals	0-0	0-0

Individual Statistics

Individual Statistics (Final) 2005 Blue Cross Bowl Ravenwood vs Oak Ridge (12/3/05 at Murfreesboro, TN)

Ravenwood

Rushing	No	Gain	Lc	ss	Ne	t T	DL	g Avg	
Williams, Dylan Jennings, T.C. TEAM Totals		100 0		9 5 8 22	9	5 8	1 1 0	6 5.6 5 5.0 0 -2.7 6 4.9	
								g Sack	
Jennings, T.C. Williams, Dylan Totals			0		33 0 33	0	_	0 1 0 1 0 2	
Receiving	No	5. Yo	ds	Т	DL	ong			
Williams, Dylan Collier, Scott Totals		1 1	23 10 33		0 0 0				
Punting	No	5. Yo	ds	А	vg	Lon	g I	n20	
Jennings, T.C. Totals		5 19 5 19					2 2 2	3	
All Returns		Punts .Yds.1						tercept	
Williams, Dylan Ayers, Michael Wilkerson, J. Totals	0 1	11 0 5 16	0	2 0	58	-	0	0 (0 0 0 0

Field goal attempts

Oak Ridge

Rushing	No	Gain	Lo	ss	Net	: TD	Ъg	Avg
Gulmire, S.								4.7
Johnson, Daniel				0				3.0
Blair, Leonard Gulmire, Connor								2.0 -5.0
Totals								3.2
Passing	At	t-Cmp	-In	t Y	ds I	'D L	ong	Sack
Gulmire, Connor		11-6-0	 0		 56	0	28	2
Coffey, Revel					34		34	
Totals	-	12-7-0	0		90	0	34	2
Receiving	No	5. Yo	ls	T	D Lo	ng		
Coffey, Revel		3 3			-	28		
Wells, J.J.		2 2						
Gulmire, Connor								
Douglas, A. Totals		1 7 9	5 90		0	5 34		
					_			
Punting	N0	э. Yo	1s 	A 	vg I	ong	In:	20
Kennedy, Ryan		6 24	44	40	.7	56		2
Totals		6 24	44	40	.7	56		2
	1	Punts		Kic	koff	s	Inte	ercept
All Returns	No	.Yds.1	Lg	No.	Yds.	Lg	No.	rds.Lg
Coffey, Revel	2	14	 11	0	0	0	1	0 0
Vane, Jake	-	0			27			
Baldwin, John	0	0	0	1	7		0	0 0
Totals	2	14 1	LΤ	3	34	Τ/	1	0 0

Field goal attempts

FUMBLES: Ravenwood-None. Oak Ridge-None.

Drive Chart

			Ra	venwood	d vs Oa	k Ridg	je (12/3	3/05 at	Murfr	eesboro, '	TN)
		Γ	Drive S	tarted			Drive H	Inded		Cons	umed
Team	Qtr Sp	pot	Time	Obtair	ned	Spot	: Time	How L	ost	Cons Pl-Yds	TOP
RHS	1st R4	 49	12:00	Kickof	 Ef	000	09:44	*TOUCH	DOWN	7-51 n 5-44 5-50	02:16#
RHS	lst Ri	10	08:57	Kickof	E£	046	06:51	Inter	ceptio	n 5-44	02:06
RHS	lst R	50	05:13	Punt		000	03:06	*TOUCH	DOWN	5-50	02:07#
RHS	lst R2	22	01:31	Punt		R47	09:49	Punt		7-25 8-31 0-0 11-31	03:42
RHS	2nd Ri		04:48	Punt		R45	00:46	Punt		8-31	04:02
RHS	3rd R4		12:00	Posses	ssion	R40	12:00	Kicko	ff	0-0	00:00
RHS	3rd Ri	14	10:01	Punt		R45	04:48	Punt		11-31	05:13
	4th R2		12:00	Punt		R47	08:09	Punt		9-18	03:51
RHS	4th R2	28	06:03	Punt		R23	04:31	Punt		35	01:32
RHS	4th R4	45	02:17	Downs		R46	00:00	End o	f half	35 7-1	02:17
ORHS	1st 04	40	12:00	Posses	ssion	040	12:00	Kicko	ff	0-0	00:00
ORHS	1st 04	44	09:44	Kickof	Ef	R00	08:57	*TOUCH	DOWN	3-56	00:47#
ORHS	1st 01	10	06:51	Inter	ception	015	05:13	Punt		3-56 3-5	01:38
ORHS	1st 03	39	03:06	Kickof	Ef	027	01:31	Punt		312 10-55 2-12 4-11 9-26	01:35
ORHS	2nd 00	01	09:49	Punt		R44	04:48	Punt		10-55	05:01
ORHS	2nd 01	18	00:46	Punt		030	00:00	End o	f half	2-12	00:46
ORHS	3rd 03	37	12:00	Kickof	Ef	048	10:01	Punt		4-11	01:59
ORHS	3rd 01	11	04:48	Punt		037	00:00	Punt		9-26	04:48
ORHS	4th 02	26	08:09	Punt		032	06:03	Punt		3-6	02:06
ORHS	4th 04	47	04:31	Punt		R44	02:17			4-9	
RHS				1st	2nd	3rd	4th	1st	2nd		
				Qtr				Half		Total	
Time of	possess	sior	1	08:00	06:13	05:13	07:40	14:13	12:53	27:06	
3rd Dow	n Convei	rsic	ons	2/2	0/2	1/2	1/5	2/4	2/7	4/11	
	ld Posit										
4th Dow	n Convei	rsic	ons	0/0	0/0	0/0	1/1	0/0	1/1	1/1	
ORHS				1st			4th				
				Qtr				Half		Total	
Time of	possess	sior	ı	04:00	05:47	06:47	04:20	09:47	11:07	20:54	
3rd Dow	n Convei	rsic	ons	0/2	0/1	0/3	0/2	0/3	0/5	0/8	
Avg Fie	ld Posit	tion	ı	031	009	024	036	022	030	025	
4th Dow	n Convei	rsic	ons	0/0	0/0	1/1	0/1	0/0	1/2	1/2	

Drive Chart (Final) 2005 Blue Cross Bowl Ravenwood vs Oak Ridge (12/3/05 at Murfreesboro, TN

Drive Chart (By Quarter)

Drive Started					Drive H	Inded	Consumed		
	Qtr Spot					How Lost			
						Kickoff			
RHS	lst R49	12:00	Kickoff	000	09:44	*TOUCHDOWN	7-51	02:16#	
ORHS	1st 044	09:44	Kickoff	R00	08:57	*TOUCHDOWN	3-56	00:47#	
RHS	lst R10	08:57	Kickoff	046	06:51	Interception	5-44	02:06	
ORHS	1st 010	06:51	Interception	015	05:13	Punt	3-5	01:38	
RHS	1st R50	05:13	Punt			*TOUCHDOWN	5-50	02:07#	
ORHS	1st 039	03:06	Kickoff	027					
RHS	1st R22	01:31	Punt	R47	09:49	Punt	7-25	03:42	
ORHS	2nd 001	09:49	Punt	R44	04:48	Punt	10-55	05:01	
RHS	2nd R14	04:48	Punt	R45	00:46	Punt	8-31	04:02	
ORHS	2nd 018	00:46	Punt	030	00:00	End of half	2-12	00:46	
RHS	3rd R40	12:00	Possession	R40	12:00	Kickoff	0-0	00:00	
ORHS	3rd 037	12:00	Kickoff	048	10:01	Punt	4-11	01:59	
RHS	3rd R14	10:01	Punt	R45	04:48	Punt	11-31	05:13	
ORHS	3rd 011	04:48	Punt	037	00:00	Punt	9-26	04:48	
RHS	4th R29	12:00	Punt	R47	08:09	Punt	9-18	03:51	
ORHS	4th 026	08:09	Punt	032	06:03	Punt	3-6	02:06	
RHS	4th R28	06:03	Punt	R23	04:31	Punt	35	01:32	
ORHS	4th 047	04:31	Punt	R44	02:17	Downs	4-9	02:14	
RHS	4th R45	02:17	Downs	R46	00:00	End of half	7-1	02:17	

Defensive Statistics

Defensive Statistics (Final) 2005 Blue Cross Bowl Ravenwood vs Oak Ridge (12/3/05 at Murfreesboro, TN)

Ravenwood ## Player 	Solo	Ast	Tot	TFL/Yds	FF	FR-Yd	Intc	BrUp	Blkd	Sack/Yds	Он
32 Becker, Daniel	6	3	9	1.0/1	•					/	
11 Cleckner, Paul	2	5	7	0.5/6	•	•	•	•	•	1/6	•
5 Becker, Michael		•	5	•	•	•	•	•	•	/	•
62 Hansel, Travis	3	2	5	0.5/4	•	•	•	•	•	1/4	•
12 Nash, Andrew	4	•	4	•	•	•	•	•	•	/	•
33 Wilkerson, J.	2	2	4	0.5/6	•	•	•	•	•	1/6	•
10 Presley, Adam	1	2	3	0.5/5	•	•	•	•	•	1/5	•
87 Williams, Isiah		•	2	1.0/3	•	•	•	•	•	/	•
1 Marshall, Adam	2	•	2	•	•	•	•	•	•	/	•
4 Ford, Scott	2	•	2	•	•	•	•	•	•	/	•
3 Wilson, John	2	•	2	•	•	•				/	•
44 Brittain, Ian	1	•	1	•	•	•				/	•
35 Kho, John		1	1	•	•	•				/	•
28 Collier, Scott	•	1	1	•	•	•	•	•	•	/	•
Oak Ridge											
## Player	Solo	Ast	Tot	TFL/Yds	FF	FR-Yd	Intc	BrUp	Blkd	Sack/Yds	QН
78 Trent, Tyler	4	4	8	1.0/1						/	
78 Trent, Tyler 42 Vane, Jake	4 3	4 5	8 8	1.0/1	•	•	•	•	•	/	•
								•	•	 	
42 Vane, Jake	3	5	8	•						/ / 1/2	
42 Vane, Jake 20 Bingham, Paul	3 5	5 2	8 7	. 1.0/2						/	
42 Vane, Jake 20 Bingham, Paul 1 Gulmire, S.	3 5 4	5 2 3	8 7 7	1.0/2 1.0/2						/ 1/2	
42 Vane, Jake 20 Bingham, Paul 1 Gulmire, S. 52 Venable, Troy	3 5 4 4	5 2 3 2	8 7 7 6	1.0/2 1.0/2			1-0			/ 1/2	
42 Vane, Jake 20 Bingham, Paul 1 Gulmire, S. 52 Venable, Troy 88 Murray, Jordan	3 5 4 4 2	5 2 3 2 3	8 7 7 6 5	1.0/2 1.0/2			1-0			/ 1/2 1/2 /	
42 Vane, Jake 20 Bingham, Paul 1 Gulmire, S. 52 Venable, Troy 88 Murray, Jordan 2 Coffey, Revel	3 5 4 2 3	5 2 3 2 3 1	8 7 7 6 5 4	1.0/2 1.0/2			1-0			/ 1/2 1/2 /	
42 Vane, Jake 20 Bingham, Paul 1 Gulmire, S. 52 Venable, Troy 88 Murray, Jordan 2 Coffey, Revel 13 Paris, Danny	3 5 4 2 3 2	5 2 3 2 3 1 2	8 7 6 5 4 4	1.0/2 1.0/2			1-0	· · · · ·	· · · · ·	/ 1/2 1/2 /	
42 Vane, Jake 20 Bingham, Paul 1 Gulmire, S. 52 Venable, Troy 88 Murray, Jordan 2 Coffey, Revel 13 Paris, Danny 21 Wells, J.J.	3 5 4 2 3 2 2 2	5 2 3 2 3 1 2 2	8 7 6 5 4 4 4	1.0/2 1.0/2 0.5/2	· · · ·		1-0			/ 1/2 1/2 /	
42 Vane, Jake 20 Bingham, Paul 1 Gulmire, S. 52 Venable, Troy 88 Murray, Jordan 2 Coffey, Revel 13 Paris, Danny 21 Wells, J.J. 45 Blair, Leonard	3 5 4 2 3 2 2 2	5 2 3 2 3 1 2 2 1	8 7 6 5 4 4 4 3	1.0/2 1.0/2 0.5/2	· · · ·		1-0	· · · · · · · · · · · · · · · · · · ·	· · · · · ·	/ 1/2 1/2 / / /	
42 Vane, Jake 20 Bingham, Paul 1 Gulmire, S. 52 Venable, Troy 88 Murray, Jordan 2 Coffey, Revel 13 Paris, Danny 21 Wells, J.J. 45 Blair, Leonard 10 Gulmire, Connor	3 5 4 2 3 2 2 2	5 2 3 2 3 1 2 2 1 2	8 7 6 5 4 4 4 3 3	1.0/2 1.0/2 0.5/2	· · · · ·		· · · · · · · · · · · · · · · · · · ·	· · · · · · · · · · · · · · · · · · ·	· · · · · · · · ·	/ 1/2 1/2 / / /	
42 Vane, Jake 20 Bingham, Paul 1 Gulmire, S. 52 Venable, Troy 88 Murray, Jordan 2 Coffey, Revel 13 Paris, Danny 21 Wells, J.J. 45 Blair, Leonard 10 Gulmire, Connor 69 Whaley, Josh	3 5 4 2 3 2 2 2 1	5 2 3 2 3 1 2 2 1 2	8 7 6 5 4 4 4 3 3 3	1.0/2 1.0/2 0.5/2	· · · · · · · · · · · · · · · · · · ·		· · · · · · · · · · · · · · · · · · ·	· · · · · · · · · · · · · · · · · · ·	· · · · · · · · · · · · · · · · · · ·	/ 1/2 1/2 / / /	
42 Vane, Jake 20 Bingham, Paul 1 Gulmire, S. 52 Venable, Troy 88 Murray, Jordan 2 Coffey, Revel 13 Paris, Danny 21 Wells, J.J. 45 Blair, Leonard 10 Gulmire, Connor 69 Whaley, Josh 46 Baldwin, John	3 5 4 2 3 2 2 2 1 2	5 2 3 2 3 1 2 2 1 2 3	8 7 6 5 4 4 3 3 3 2	1.0/2 1.0/2 0.5/2	· · · · · · · · · · · · · · · · · · ·			· · · · · · · · · · · · · · · · · · ·	· · · · · · · · · · · · · · · · · · ·	/ 1/2 1/2 / / /	
42 Vane, Jake 20 Bingham, Paul 1 Gulmire, S. 52 Venable, Troy 88 Murray, Jordan 2 Coffey, Revel 13 Paris, Danny 21 Wells, J.J. 45 Blair, Leonard 10 Gulmire, Connor 69 Whaley, Josh 46 Baldwin, John 25 Kirkpatrick, A.	3 5 4 2 3 2 2 2 1 2 1	5 2 3 2 3 1 2 2 1 2 3	8 7 6 5 4 4 3 3 2 2	1.0/2 1.0/2 0.5/2	· · · · · · · · · · · · · · · · · · ·			· · · · · · · · · · · · · · · · · · ·	· · · · · · · · · · · · · · · · · · ·	/ 1/2 1/2 / / /	
42 Vane, Jake 20 Bingham, Paul 1 Gulmire, S. 52 Venable, Troy 88 Murray, Jordan 2 Coffey, Revel 13 Paris, Danny 21 Wells, J.J. 45 Blair, Leonard 10 Gulmire, Connor 69 Whaley, Josh 46 Baldwin, John 25 Kirkpatrick, A. 44 Summers, Kevin	3 5 4 2 2 2 2 1 2 1 1	5 2 3 2 3 1 2 2 1 2 3	8 7 6 5 4 4 3 3 2 2 1	1.0/2 1.0/2 0.5/2	•••••••••••••••••••••••••••••••••••••••			· · · · · · · · · · · · · · · · · · ·		/ 1/2 1/2 / / /	
42 Vane, Jake 20 Bingham, Paul 1 Gulmire, S. 52 Venable, Troy 88 Murray, Jordan 2 Coffey, Revel 13 Paris, Danny 21 Wells, J.J. 45 Blair, Leonard 10 Gulmire, Connor 69 Whaley, Josh 46 Baldwin, John 25 Kirkpatrick, A. 44 Summers, Kevin 23 Mitchell, G.	3 5 4 2 2 2 2 1 2 1 1 1 1	5 2 3 2 3 1 2 2 1 2 3	8 7 6 5 4 4 3 3 2 2 1 1	1.0/2 1.0/2 0.5/2	· · · · · · · · · · · · · · · · · · ·		· · · · · · · · · · · · · ·			/ 1/2 1/2 / / /	
42 Vane, Jake 20 Bingham, Paul 1 Gulmire, S. 52 Venable, Troy 88 Murray, Jordan 2 Coffey, Revel 13 Paris, Danny 21 Wells, J.J. 45 Blair, Leonard 10 Gulmire, Connor 69 Whaley, Josh 46 Baldwin, John 25 Kirkpatrick, A. 44 Summers, Kevin 23 Mitchell, G. 41 Fischer, Tim	3 5 4 2 2 2 2 1 2 1 1 1 1	5 2 3 2 3 1 2 2 1 2 3	8 7 6 5 4 4 3 3 2 2 1 1 1	1.0/2 1.0/2 0.5/2	· · · · · · · · · · · · · · · · · · ·		· · · · · · · · · · · · · · · · · · ·			/ 1/2 1/2 / / /	

Quickie Statistics

Quickie Statistics (Final) Ravenwood vs Oak Ridge (12/3/05 at Murfreesboro, TN)

	RHS	ORHS
Score	14	7
FIRST DOWNS	19	11
RUSHES-YARDS (NET)	51-248	29-93
PASSING YDS (NET)	33	90
Passes Att-Comp-Int	11-6-1	12-7-0
TOTAL OFFENSE PLAYS-YARDS	62-281	41-183
Fumble Returns-Yards	0-0	0-0
Punt Returns-Yards	4-16	2-14
Kickoff Returns-Yards	2-58	3-34
Interception Returns-Yards	0-0	1-0
Punts (Number-Avg)	5-38.8	6-40.7
Fumbles-Lost	0-0	0-0
Penalties-Yards	8-55	6-47
Possession Time	27:06	20:54
Third-Down Conversions	4 of 11	0 of 8
Fourth-Down Conversions	1 of 1	1 of 2
Red-Zone Scores-Chances	2-2	1-1

Ra	Oak Ridge							
Rushing Williams, Dylan Jennings, T.C. TEAM	29 1 19	61 1 95 1	Lg Avg 26 5.6 15 5.0 0 -2.7	Rushing Gulmire, S. Johnson, Daniel Blair, Leonard Gulmire, Connor	23 : 1 1	Yds TD 108 1 3 0 2 0 -20 0	16 3 2	4.7 3.0 2.0
Passing Jennings, T.C.		-	/ds TD Lng 33 0 20		11-0		56	D Lng 0 28 0 34
Receiving Williams, Dylan Collier, Scott	5	Yds 23 10	TD Long 0 20 0 10	Receiving Coffey, Revel Wells, J.J. Gulmire, Connor Douglas, A.	3 2	14 34	0 0	Long 28 8 34 5
Punting Jennings, T.C.		Avg 38.8	Long I20 52 3	Punting Kennedy, Ryan		-		
Punt returns Williams, Dylan Wilkerson, J.	No. 3 1	Yds 11 5	TD Long 0 8 0 5	Punt returns Coffey, Revel			TD 0	Long 11
Kick returns Ayers, Michael	No. 2	Yds 58	TD Long 0 48	Kick returns Vane, Jake Baldwin, John	No. 2 1	27	TD 0 0	Long 17 7

Team ORHS	Qtr Time	Scoring play	Conversion	Plays-Yards	TOP	RHS -
RHS ORHS RHS	1st 08:57	Williams, Dylan 9 yd run Gulmire, S. 12 yd run Jennings, T.C. 7 yd run	Lopez, John kick Kennedy, Ryan kick Lopez, John kick	7-51 3-56 5-50	2:16 0:47 2:07	7 - 0 7 - 7 14 - 7

Play-by-Play Summary (1st Quarter)

R 1-10 R40 Change of possession, ORHS ball on ORHS40, 1st and 10.
 Kennedy, Ryan kickoff 59 yards to the RHS1, Ayers, Michael return 48 yards to the RHS49 (Coffey, Revel). R 1-10 R49 RAVENWOOD drive start at 12:00 (1st). R 1-10 R49 Jennings, T.C. pass incomplete to Marshall, Adam. R 2-10 R49 PENALTY RHS false start 5 yards to the RHS44. R 2-15 R44 Jennings, T.C. rush for 1 yard to the RHS45 (Vane, Jake). R 3-14 R45 Jennings, T.C. pass complete to Williams, Dylan for 20 yards to the ORHS35, 1ST DOWN RHS (Wells, J.J.). R 1-10 035 Williams, Dylan rush for 8 yards to the ORHS27 (Vane, Jake;Bingham, Paul). R 2-2 027 Jennings, T.C. rush for 11 yards to the ORHS16, 1ST DOWN RHS (Blair, Leonard). R 1-10 016 Williams, Dylan rush for 7 yards to the ORHS9 (Blair, Leonard). R 2-3 009 Williams, Dylan rush for 9 yards to the ORHS0, 1ST DOWN RHS, TOUCHDOWN, clock 09:44.
Lopez, John kick attempt good.
RAVENWOOD 7, OAK RIDGE 0
7 plays, 51 yards, TOP 02:16
 Lopez, John kickoff 33 yards to the ORHS27, Vane, Jake return 17 yards to the ORHS44 (Wilson, John). 0 1-10 044 OAK RIDGE drive start at 09:44 (1st). 0 1-10 044 Coffey, Revel pass complete to Gulmire, Connor for 34 yards to the RHS22, 1ST DOWN ORHS (Marshall, Adam). 0 1-10 R22 Gulmire, S. rush for 10 yards to the RHS12, 1ST DOWN ORHS (Becker, Michael). 0 1-10 R12 Gulmire, S. rush for 12 yards to the RHS0, 1ST DOWN ORHS, TOUCHDOWN, clock 08:57. Kennedy, Ryan kick attempt good.
RAVENWOOD 7, OAK RIDGE 7
3 plays, 56 yards, TOP 00:47
<pre>Kennedy, Ryan kickoff 60 yards to the RHS0, Ayers, Michael return 10 yards to the RHS10 (Kirkpatrick, A.;Brown, D.).</pre> R 1-10 R10 RAVENWOOD drive start at 08:57 (1st). R 1-10 R10 Williams, Dylan rush for 4 yards to the RHS14 (Johnson, Daniel). R 2-6 R14 Jennings, T.C. rush for 8 yards to the RHS22, 1ST DOWN RHS (Vane, Jake;Wells, J.J.). R 1-10 R22 Williams, Dylan rush for 26 yards to the RHS48, 1ST DOWN RHS (Coffey, Revel). R 1-10 R48 Jennings, T.C. rush for 6 yards to the ORHS46 (Venable, Troy). R 2-4 O46 Jennings, T.C. pass intercepted by Coffey, Revel at the ORHS10, Coffey, Revel return 0 yards to the ORHS10.
 0 1-10 010 OAK RIDGE drive start at 06:51 (1st). 0 1-10 010 Gulmire, S. rush for loss of 1 yard to the ORHS9 (Becker, Daniel). 0 2-11 009 Gulmire, S. rush for 6 yards to the ORHS15 (Nash, Andrew). 0 3-5 015 Gulmire, Connor pass incomplete to Coffey, Revel. 0 4-5 015 Kennedy, Ryan punt 43 yards to the RHS42, Williams, Dylan return 8 yards to the 50 yardline (Kirkpatrick, A.). 3 plays, 5 yards, TOP 01:38 R 1-10 R50 RAVENWOOD drive start at 05:13 (1st). R 1-10 R50 Jennings, T.C. pass complete to Williams, Dylan for 5 yards to the ORHS45 (Vane, Jake). R 2-5 045 Williams, Dylan rush for 1 yard to the ORHS44 (Trent, Tyler;Murray, Jordan).

R 3-4 044 Jennings, T.C. rush for 15 yards to the ORHS29, 1ST DOWN RHS (Venable, Troy). R 1-10 029 Williams, Dylan rush for 22 yards to the ORHS7, 1ST DOWN RHS (Coffey, Revel). R 1-G 007 Jennings, T.C. rush for 7 yards to the ORHS0, TOUCHDOWN, clock 03:06. Lopez, John kick attempt failed, PENALTY ORHS IP 2 yards to the ORHS1, NO PLAY. Lopez, John kick attempt good. RAVENWOOD 14, OAK RIDGE 7 ----------- 5 plays, 50 yards, TOP 02:07 ------Lopez, John kickoff 28 yards to the ORHS32, Baldwin, John return 7 yards to the ORHS39 (Wilson, John). 0 1-10 039 OAK RIDGE drive start at 03:06 (1st). 0 1-10 039 Gulmire, Connor sacked for loss of 12 yards to the ORHS27 (Wilkerson, J.;Cleckner, Paul). 0 2-22 027 Gulmire, Connor pass incomplete to Gulmire, S.. 0 3-22 027 Gulmire, Connor pass complete to Coffey, Revel for no gain to the ORHS27 (Marshall, Adam). Kennedy, Ryan punt 56 yards to the RHS17, Wilkerson, J. return 5 yards 0 4-22 027 to the RHS22 (Paris, Danny). ------ 3 plays, minus 12 yards, TOP 01:35 ------R 1-10 R22 RAVENWOOD drive start at 01:31 (1st). R 1-10 R22 Williams, Dylan rush for 5 yards to the RHS27 (Trent, Tyler). R 2-5 R27 Williams, Dylan rush for 1 yard to the RHS28 (Murray, Jordan). R 3-4 R28 PENALTY ORHS offside 5 yards to the RHS33, 1ST DOWN RHS. R 1-10 R33 Jennings, T.C. rush for 4 yards to the RHS37 (Venable, Troy). Williams, Dylan rush for 9 yards to the RHS46, 1ST DOWN RHS (Bingham, R 2-6 R37 Paul). ===END OF 1st QUARTER====

RAVENWOOD 14, OAK RIDGE 7

Play-by-Play Summary (2nd quarter)

R 1-10 R46 Start of 2nd quarter, clock 12:00. R 1-10 R46 Jennings, T.C. pass complete to Williams, Dylan for no gain to the RHS46 (Murray, Jordan).
R 2-10 R46 Williams, Dylan rush for 3 yards to the RHS49 (Gulmire, S.). R 3-7 R49 Jennings, T.C. pass complete to Williams, Dylan for loss of 2 yards to the RHS47 (Bingham, Paul).
R 4-9 R47 Jennings, T.C. punt 52 yards to the ORHS1, downed.
0 1-10 001 OAK RIDGE drive start at 09:49 (2nd).
O 1-10 OO1 Gulmire, Connor rush for 1 yard to the ORHS2 (Hansel, Travis). O 2-9 OO2 Gulmire, S. rush for 9 yards to the ORHS11, 1ST DOWN ORHS (Becker, Daniel).
O 1-10 O11 Gulmire, Connor pass complete to Coffey, Revel for 9 yards to the ORHS20 (Nash, Andrew).
O 2-1 O20 Gulmire, S. rush for 3 yards to the ORHS23, 1ST DOWN ORHS (Presley, Adam).
O 1-10 O23 Gulmire, S. rush for 8 yards to the ORHS31 (Nash, Andrew). O 2-2 O31 Timeout Ravenwood, clock 07:18.
0 2-2 031 Blair, Leonard rush for 2 yards to the ORHS33, 1ST DOWN ORHS (Becker, Daniel).
0 1-10 033 Gulmire, Connor pass complete to Coffey, Revel for 28 yards to the RHS39, 1ST DOWN ORHS (Becker, Michael).
0 1-10 R39 Gulmire, S. rush for 4 yards to the RHS35 (Cleckner, Paul; Becker, Daniel).
0 2-6 R35 Gulmire, Connor sacked for loss of 9 yards to the RHS44 (Presley, Adam;Hansel, Travis).
0 3-15 R44 Timeout Oak Ridge, clock 05:01.
0 3-15 R44 Gulmire, Connor pass incomplete to Douglas, A.
O 4-15 R44 Kennedy, Ryan punt 30 yards to the RHS14, fair catch by Williams, Dylan.
io piays, 55 yards, for 05.01
R 1-10 R14 RAVENWOOD drive start at 04:48 (2nd).
R 1-10 R14 Jennings, T.C. rush for 12 yards to the RHS26, 1ST DOWN RHS (Wells, J.J.).
R 1-10 R26 Williams, Dylan rush for 15 yards to the RHS41, 1ST DOWN RHS (Gulmire, Connor).
R 1-10 R41 Jennings, T.C. rush for 10 yards to the ORHS49, 1ST DOWN RHS (Bingham, Paul).
R 1-10 O49 Williams, Dylan rush for 15 yards to the ORHS34, 1ST DOWN RHS (Trent, Tyler;Wells, J.J.).
R 1-10 O34 Williams, Dylan rush for no gain to the ORHS34 (Gulmire, S.), PENALTY RHS holding 10 yards to the ORHS44.
R = 1-20 044 1st and 20.
R 1-20 O44 Williams, Dylan sacked for loss of 3 yards to the ORHS47 (Venable, Troy;Gulmire, Connor), <i>PENALTY RHS intentional grounding 5 yards to the</i> RHS48.
R = 2-28 R48 2nd and 28.
R 2-28 R48 Jennings, T.C. rush for 3 yards to the ORHS49 (Gulmire, S.).
R 3-25 049 Williams, Dylan rush for loss of 1 yard to the 50 yardline (Trent, Tyler).
R 4-26 R50 PENALTY RHS delay of game 5 yards to the RHS45. R 4-31 R45 Jennings, T.C. punt 37 yards to the ORHS18, out-of-bounds.
8 plays, 31 yards, TOP 04:02
0 1-10 018 OAK RIDGE drive start at 00:46 (2nd).
0 1-10 018 Gulmire, S. rush for 11 yards to the ORHS29, 1ST DOWN ORHS
(Becker, Michael). O 1-10 O29 Gulmire, S. rush for 1 yard to the ORHS30 (Hansel, Travis;Cleckner, Paul).
0 2-9 030 End of 1st half, clock 00:00.
===END OF 2nd QUARTER==== RAVENWOOD 14, OAK RIDGE 7 ====================================

Play-by-Play Summary (3rd quarter)

0 2-9 030 Start of 3rd quarter, clock 12:00. 0 2-9 030 Change of possession, RHS ball on RHS40, 1st and 10. 2 plays, 12 yards, TOP 00:46
R 1-10 R40 RAVENWOOD drive start at 12:00 (3rd).
Lopez, John kickoff 33 yards to the ORHS27, Vane, Jake return 10 yards to the ORHS37 (Collier, Scott;Kho, John).
O 1-10 O37 OAK RIDGE drive start at 12:00 (3rd). O 1-10 O37 Gulmire, S. rush for 16 yards to the RHS47, 1ST DOWN ORHS (Becker, Michael).
0 1-10 R47 Gulmire, S. rush for 1 yard to the RHS46 (Williams, Isiah).
0 2-9 R46 Gulmire, S. rush for 4 yards to the RHS42 (Hansel, Travis).
O 3-5 R42 Gulmire, Connor pass incomplete to Johnson, Daniel. O 4-5 R42 PENALTY ORHS false start 10 yards to the ORHS48.
0 4-15 048 Kennedy, Ryan punt 38 yards to the RHS14, downed.
4 plays, 11 yards, TOP 01:59
R 1-10 R14 RAVENWOOD drive start at 10:01 (3rd).
R 1-10 R14 Williams, Dylan rush for 3 yards to the RHS17 (Paris, Danny; Whaley, Josh).
R 2-7 R17 Jennings, T.C. rush for 3 yards to the RHS20 (Trent, Tyler), <i>PENALTY ORHS face mask 15 yards to the RHS35, 1ST DOWN RHS.</i>
R 1-10 R35 1st and 10.
R 1-10 R35 Williams, Dylan rush for 3 yards to the RHS38 (Trent, Tyler).
R 2-7 R38 Williams, Dylan rush for 12 yards to the 50 yardline, 1ST DOWN RHS (Vane, Jake).
R 1-10 R50 Williams, Dylan rush for 1 yard to the ORHS49 (Trent, Tyler;Murray, Jordan).
R 2-9 049 Jennings, T.C. rush for 8 yards to the ORHS41 (Paris, Danny). R 3-1 041 Jennings, T.C. rush for 2 yards to the ORHS39, 1ST DOWN RHS (Venable,
Troy).
R 1-10 O39 Jennings, T.C. rush for no gain to the ORHS39 (Manning, Eli), PENALTY RHS holding 10 yards to the ORHS49.
R 1-20 049 1st and 20.
R 1-20 O49 PENALTY RHS false start 5 yards to the RHS46. R 1-25 R46 Jennings, T.C. rush for no gain to the RHS46 (Summers, Kevin).
R 2-25 R46 Jennings, T.C. sacked for loss of 2 yards to the RHS44 (Gulmire, S.).
R 3-27 R44 Williams, Dylan rush for 1 yard to the RHS45 (Venable, Troy;Blair, Leonard). R 4-26 R45 Jennings, T.C. punt 37 yards to the ORHS18, Coffey, Revel return 3 yards to
the ORHS21 (Cleckner, Paul), <i>PENALTY ORHS illegal block 10 yards to the ORHS11</i> , 1st and 10, ORHS ball on ORHS11.
11 plays, 31 yards, TOP 05:13
0 1-10 011 OAK RIDGE drive start at 04:48 (3rd).
0 1-10 011 Johnson, Daniel rush for 3 yards to the ORHS14 (Wilkerson, J.).
O 2-7 O14 Gulmire, Connor pass complete to Wells, J.J. for 6 yards to the ORHS20 (Becker, Michael).
0 3-1 020 Gulmire, S. rush for no gain to the ORHS20 (Nash, Andrew).
0 4-1 020 Gulmire, S. rush for 3 yards to the ORHS23, 1ST DOWN ORHS
(Presley, Adam;Cleckner, Paul). O 1-10 O23 Gulmire, S. rush for 4 yards to the ORHS27 (Becker, Daniel).
O 2-6 O27 Gulmire, S. rush for 9 yards to the ORHS36, 1ST DOWN ORHS (Ford, Scott).
0 1-10 036 Gulmire, Connor pass incomplete to Coffey, Revel.
0 2-10 036 Gulmire, S. rush for loss of 3 yards to the ORHS33 (Williams, Isiah). 0 3-13 033 PENALTY ORHS delay of game 5 yards to the ORHS28.
0 3-18 028 Gulmire, S. rush for 9 yards to the ORHS37 (Wilkerson, J.).
0 4-9 037 Kennedy, Ryan punt 41 yards to the RHS22, Williams, Dylan return 7 yards
to the RHS29 (Fischer, Tim). 9 plays, 26 yards, TOP 04:48
R 1-10 R29 RAVENWOOD drive start at 00:00 (3rd).

===END OF 3rd QUARTER==== RAVENWOOD 14, OAK RIDGE 7

Play-by-Play Summary (4th quarter)

R 1-10 R29 Start of 4th quarter, clock 12:00. R 1-10 R29 Jennings, T.C. pass incomplete to Marshall, Adam. R 2-10 R29 Williams, Dylan rush for 6 yards to the RHS35 (Gulmire, Connor; Vane, Jake). R 3-4 R35 Jennings, T.C. pass complete to Collier, Scott for 10 yards to the RHS45, 1ST DOWN RHS. R 1-10 R45 Williams, Dylan rush for 8 yards to the ORHS47 (Murray, Jordan;Coffey, Revel). R 2-2 047 Jennings, T.C. rush for 5 yards to the ORHS42, 1ST DOWN RHS (Whaley, Josh;Gulmire, S.). R 1-10 042 Williams, Dylan rush for 1 yard to the ORHS41 (Whaley, Josh; Bingham, Paul). R 2-9 041 Williams, Dylan rush for 1 yard to the ORHS40 (Gulmire, S.; Vane, Jake), PENALTY RHS holding 10 yards to the 50 yardline. R 2-18 R50 2nd and 18. R 2-18 R50 Jennings, T.C. rush for loss of 3 yards to the RHS47 (Baldwin, John). R 3-21 R47 Jennings, T.C. pass incomplete to Marshall, Adam. R 4-21 R47 Jennings, T.C. punt 27 yards to the ORHS26, downed. ----- 9 plays, 18 yards, TOP 03:51 ------0 1-10 026 OAK RIDGE drive start at 08:09 (4th). 0 1-10 026 Gulmire, S. rush for no gain to the ORHS26 (Becker, Daniel). 0 2-10 026 Gulmire, S. rush for 1 yard to the ORHS27 (Hansel, Travis). 0 3-9 027 Gulmire, Connor pass complete to Douglas, A. for 5 yards to the ORHS32 (Becker, Daniel). 0 4-4 032 Kennedy, Ryan punt 36 yards to the RHS32, Williams, Dylan return -4 yards to the RHS28 (Mitchell, G.). ----- 3 plays, 6 yards, TOP 02:06 ------R 1-10 R28 RAVENWOOD drive start at 06:03 (4th). R 1-10 R28 Jennings, T.C. pass incomplete to Nash, Andrew. Williams, Dylan rush for loss of 5 yards to the RHS23 (Baldwin, John). R 2-10 R28 R 3-15 R23 Jennings, T.C. pass complete to Williams, Dylan for no gain to the RHS23 (Bingham, Paul). Jennings, T.C. punt 41 yards to the ORHS36, Coffey, Revel return 11 yards to R 4-15 R23 the ORHS47 (Brittain, Ian). ------ 3 plays, minus 5 yards, TOP 01:32 ------0 1-10 047 OAK RIDGE drive start at 04:31 (4th). Gulmire, Connor rush for no gain to the ORHS47 (Cleckner, Paul). 0 1-10 047 0 2-10 047 Gulmire, Connor pass complete to Wells, J.J. for 8 yards to the RHS45 (Ford, Scott). O 3-2 R45 Gulmire, S. rush for 1 yard to the RHS44 (Wilkerson, J.; Becker, Daniel). 0 4-1 R44 Gulmire, S. rush for no gain to the RHS44 (Cleckner, Paul; Becker, Daniel). ----- 4 plays, 9 yards, TOP 02:14 ------R 1-10 R44 RAVENWOOD drive start at 02:17 (4th). R 1-10 R44 RHS ball on RHS45. R 1-10 R45 Williams, Dylan rush for 4 yards to the RHS49 (Bingham, Paul). R 2-6 R49 Timeout Oak Ridge, clock 02:01. R 2-6 R49 Williams, Dylan rush for no gain to the RHS49 (Vane, Jake; Trent, Tyler), PENALTY RHS holding declined. R 3-6 R49 Timeout Oak Ridge, clock 01:52. R 3-6 R49 Williams, Dylan rush for 5 yards to the ORHS46 (Gulmire, S.; Paris, Danny). R 4-1 046 Timeout Oak Ridge, clock 01:40. R 4-1 046 Timeout Ravenwood, clock 01:40. R 4-1 046 Jennings, T.C. rush for 5 yards to the ORHS41, 1ST DOWN RHS. PENALTY RHS false start 5 yards to the ORHS46. R 1-10 041 R 1-15 046 TEAM rush for loss of 1 yard to the ORHS47. R 2-16 047 TEAM rush for loss of 2 yards to the ORHS49. R 3-18 049 TEAM rush for loss of 5 yards to the RHS46. R 4-23 R46 End of 2nd half, clock 00:00. ----- 7 plays, 1 yards, TOP 02:17 ------======FINAL SCORE======

RAVENWOOD 14, OAK RIDGE 7

Play Breakdown Summary

Play Breakdown Summary (Final)							
	2005 Blue Cross Bowl						
		Rav	venwood	vs Oak Ridge (12/3/05 at	Murfree	esboro, TN)	
Ravenwood				Oak Ridge			
	DINI		m - + - 1	5		m - + - 1	
Down	-	PASS	Total		I PASS	Total	
OVERALL	49	13	62	OVERALL 2	7 14	41	
1ST DOWN	23	6	29	1ST DOWN 1	£ 5	19	
2ND DOWN-SHORT	3	0	3	2ND DOWN-SHORT	2 0	2	
2ND DOWN-MIDDLE	5	1	6	2ND DOWN-MIDDLE	L 1	2	
2ND DOWN-LONG	11	1	12	2ND DOWN-LONG	5 3	8	
3RD DOWN-SHORT	1	0	1	3RD DOWN-SHORT	2 0	2	
3RD DOWN-MIDDLE	1	1	2	3RD DOWN-MIDDLE	0 0	0	
3RD DOWN-LONG	4	4	8	3RD DOWN-LONG	L 5	6	
4TH DOWN	1	0	1	4TH DOWN	2 0	2	
Ravenwood				Oak Ridge			
Formation R	UN PA	ASS 1	otal	Formation RUN 3	PASS 1	otal	
•••••	49	13	62		14	41	

Play Breakdown

			Play	Breakdown	(Final)					
		Ravenwood		dge (12/3/0			, TN)			
			Ravenwood	(Sorted by	[,] Play typ	pe)				
1ST DOWN RUN (23 RUN, 6	PASS)				1ST DOWN	PASS			
	8 []	1100 /					#7 to #1	- []	
	.5 []					1-10 R29		- [
1-10 042 #22	1[]					1-10 R28				
1-10 R10 #22	4 []					1-10 R50				
1-10 034 #22	0 [] 0						#7 to #22	-		
	26 []						#22 to #	SACK [
	.5 []									
1-10 029 #22 2	22[]									
1-10 016 #22	7[]									
1-10 R45 #22	4 []									
1-10 R50 #22	1[]									
1-10 R35 #22	3[]									
1-10 035 #22	8 []									
1-10 R14 #22	3[]									
1-10 R22 #22	5[]									
1-10 R14 #7 1	.2 []									
1-25 R46 #7	0 []									
1-10 039 #7	0[]									
1-7 007 #7	7[]									
1-10 R33 #7	4 []									
1-10 R48 #7	6 []									
	.0 []									
1-15 O46 #TM -	-1[]									
2ND-SHORT RUN	(3 RUN, 0	PASS)				2ND-SHOR	T PASS			
2-3 009 #22	9[]	,								
2-2 047 #7	5[]									
2-2 027 #7 1	.1 []									
<u></u>	(= ==== = = = = = = = = = = = = = = =									
2ND-MIDDLE RUN		PASS)				2ND-MIDD				
2-5 045 #22	1[]					2-4 046	#7 to #2	INT []	
2-6 R37 #22	9[]									
2-6 R49 #22 2-5 R27 #22	0 [] 1 []									
2-5 R27 #22 2-6 R14 #7	8[]									
2-0 R14 #/	0[]									
2ND-LONG RUN (11 RUN, 1	PASS)				2ND-LONG	PASS			
2-10 R46 #22	3[]					2-25 R46	#7 to #	SACK []	
2-10 R28 #22 -	-5 []									
2-10 R29 #22	6[]									
2-9 041 #22	1[]									
2-7 R38 #22 1	.2 []									

2-28 R48 #7 3 []	
2-9 049 #7 8 []	
2-7 R17 #7 3 []	
2-15 R44 #7 1 []	
2-18 R50 #7 -3 []	
2-16 O47 #TM -2 []	
3RD-SHORT RUN (1 RUN, 0 PASS)	3rd-short pass
3-1 041 #7 2 []	
3RD-MIDDLE RUN (1 RUN, 1 PASS)	3RD-MIDDLE PASS
3-4 044 #7 15 []	3-4 R35 #7 to #28 10 []
3RD-LONG RUN (4 RUN, 4 PASS)	3RD-LONG PASS
3-27 R44 #22 1 []	3-21 R47 #7 to #1 - []
3-25 049 #22 -1 []	3-7 R49 #7 to #22 -2 []
3-6 R49 #22 5 []	3-15 R23 #7 to #22 0 []
3-18 049 #TM -5 []	3-14 R45 #7 to #22 20 []
4TH DOWN RUN (1 RUN, 0 PASS)	4TH DOWN PASS
4-1 046 #7 5 []	

Play Breakdown

Play Breakdown (Final) Ravenwood vs Oak Ridge (12/3/05 at Murfreesboro, TN) Oak Ridge (Sorted by Play type)

1ST DOWN RUN (14 RUN, 5 PASS) 1-10 Q29 #1 1 1-10 R39 #1 4 1-10 R22 #1 10 1-10 R12 #1 12 1-10 Q26 #1 0 1-10 Q23 #1 8 1-10 Q33 #1 8 1-10 Q33 #1 8 1-10 Q37 #1 1 1-10 Q37 #1 1 1-10 Q37 #1 16 1-10 Q37 #1 1 1-10 Q11 #33 3	1ST DOWN PASS 1-10 044 #2 to #10 34 [] 1-10 036 #10 to #2 - [] 1-10 011 #10 to #2 9 [] 1-10 033 #10 to #2 28 [] 1-10 039 #10 to # SACK []
2ND-SHORT RUN (2 RUN, 0 PASS) 2-1 O20 #1 3 [] 2-2 O31 #45 2 []	2ND-SHORT PASS
2ND-MIDDLE RUN (1 RUN, 1 PASS) 2-6 027 #1 9 []	2ND-MIDDLE PASS 2-6 R35 #10 to # SACK []
2ND-LONG RUN (5 RUN, 3 PASS) 2-10 026 #1 1 [2-11 009 #1 6 [2-9 002 #1 9 [2-10 036 #1 -3 [2-9 R46 #1 4 [2ND-LONG PASS 2-22 027 #10 to #1 - [] 2-7 014 #10 to #21 6 [] 2-10 047 #10 to #21 8 []
3RD-SHORT RUN (2 RUN, 0 PASS) 3-2 R45 #1 1 [] 3-1 O20 #1 0 []	3rd-short pass
3RD-MIDDLE RUN (0 RUN, 0 PASS)	3RD-MIDDLE PASS
3RD-LONG RUN (1 RUN, 5 PASS) 3-18 O28 #1 9 []	3RD-LONG PASS 3-9 027 #10 to #16 5 [] 3-15 R44 #10 to #16 - [] 3-22 027 #10 to #2 0 [] 3-5 015 #10 to #2 - [] 3-5 R42 #10 to #33 - []
4TH DOWN RUN (2 RUN, 0 PASS) 4-1 R44 #1 0 [] 4-1 O20 #1 3 []	4TH DOWN PASS

2004 Class 5A Football Playoffs

November 5 - December 4, 2004





Notes: