

Oakland High School Football Murfreesboro, TN



POSTSEASON HISTORY REPORTGENERATED JULY 17, 2025

Summary

Championship Record: 77-23

 $\textbf{Appearances (31):}\ 2024,\ 2023,\ 2022,\ 2021,\ 2020,\ 2019,\ 2018,\ 2017,\ 2016,\ 2015,\ 2014,\ 2013,\ 2012,\ 2011,\ 2010,\ 2009,\ 2011,\$

2008, 2003, 2002, 2001, 2000, 1999, 1998, 1990, 1989, 1988, 1987, 1986, 1985, 1984, 1977

Finals Appearances/Runners-up (12): 1984, 1988, 1989, 1998, 2008, 2016, 2018, 2020, 2021, 2022, 2023, 2024

Championships (8): 2024, 2022, 2021, 2020, 2018, 2008, 1998, 1984

Finals Appearances

Year	Class	Award	Detail
1984	Class AAA	Team Champions	
1988	Class AAA	Team Runner-Up	
1989	Class AAA	Team Runner-Up	
1998	Class 5A	Team Champions	
2008	Class 5A	Team Champions	(14-1)
2016	Class 6A	Team Runner-Up	(14-1)
2018	Class 6A	Team Champions	(14-1)
2020	Class 6A	Team Champions	(15-0)
2021	Class 6A	Team Champions	(15-0)
2022	Class 6A	Team Champions	(14-1)
2023	Class 6A	Team Runner-Up	(12-3)
2024	Class 6A	Team Champions	(14-1)

Awards

Year		Name	Class
2013	Tennessee Titans Mr. Football Lineman of the Year	Jack Jones	Class AAA
2014	Tennessee Titans Mr. Football Lineman of the Year	Jack Jones	Class AAA
2016	Tennessee Titans Mr. Football Back of the Year	JaCoby Stevens	Class 6A
2018	Tennessee Titans Mr. Football Kicker of the Year	Garrett Taylor	

2024 Class 6A State Football Playoffs

December 7 - December 7, 2024





Notes:

All times are local time. In the first and second rounds the higher seeded team hosts. In the third round and semifinals in even-numbered years the bottom team hosts. If two teams from the same region meet in the third round, the team seeded higher in the region standings shall host.



Scoring Summary (Final) The Automated ScoreBook Oakland vs Houston (Dec 7, 2024 at Chattanooga, TN)



Oakland (14-1) vs. Houston (12-3)

Date: Dec 7, 2024 • Site: Chattanooga, TN • Stadium: Finley Stadium

Attendance:

Score by Quarters	1	2	3	4	Total
Oakland	0	14	21	7	42
Houston	7	7	0	6	20

Otr Time	Scoring Play	V-H
1st 05:01	HOUSTON - Miller, Derrick 5 yd pass from Day, Chandler (Thomas, Demetri kick), 2-14 0:29	0 - 7
2nd 11:55	OAKLAND - Morris, Daune 1 yd run (Hernandez, Jose kick failed), 11-74 5:00	6 - 7
04:02	OAKLAND - Morris, Daune 67 yd run (Bandy, Chase pass from Creasy, Kyler), 7-99 4:36	14 - 7
01:03	HOUSTON - Allen, Andre 27 yd pass from Day, Chandler (Thomas, Demetri kick), 8-67 2:53	14 - 14
3rd 08:12	OAKLAND - Hill, Tamari 2 yd run (Hernandez, Jose kick), 6-80 3:48	21 - 14
05:44	OAKLAND - Morris, Daune 3 yd run (Hernandez, Jose kick), 5-33 1:18	28 - 14
00:34	OAKLAND - Hill, Tamari 22 yd run (Hernandez, Jose kick), 6-60 3:08	35 - 14
4th 09:10	HOUSTON - Miller, Derrick 19 yd pass from Day, Chandler (Thomas, Demetri kick failed), 8-63 3:16	35 - 20
08:07	OAKLAND - Tutt, Craig 21 yd run (Hernandez, Jose kick), 2-21 0:57	42 - 20

Kickoff time: 7:07pm • End of Game: 9:57pm • Total elapsed time: 2:50 Officials: Referee: Don Talbolt; Umpire: Chris Borum; Linesman: Aaron Davis;

Line judge: Lance Hamilton; Back judge: Zachery Lawson; Field judge: Joshua Briscoe;

Side judge: Dwayne Gross;

Temperature: 42 • Wind: SW4 • Weather: Clear Most Outstanding Player: Craig Tutt, Oakland



Team Statistics (Final) The Automated ScoreBook Oakland vs Houston (Dec 7, 2024 at Chattanooga, TN)



FIRST DOWNS 17 13 Rushing 12 2 Passing 2 9 Penalty 3 2 NET YARDS RUSHING 274 23 Rushing Attempts 46 19 Average Per Rush 6.0 1.2 Rushing Touchdowns 6 0 Yards Lost Rushing 295 56 Yards Lost Rushing 21 33 NET YARDS PASSING 111 256 Completions-Attempts-Int 5-9-0 16-31-1 Average Per Attempt 12.3 8.3 Average Per Completion 22.2 16.0 Passing Touchdowns 0 3 TOTAL OFFENSE YARDS 385 279 Total offense plays 55 50 Average Per Completion 22.2 16.0 Passing Touchdowns 0 3 TOTAL OFFENSE YARDS 385 279 Total offense plays 55 50 Average Gain Per Play <t< th=""><th></th><th>OAKLAND</th><th>HOUSTON</th></t<>		OAKLAND	HOUSTON
Passing 2 9 Penalty 3 2 NET YARDS RUSHING 274 23 Rushing Attempts 46 19 Average Per Rush 6.0 1.2 Rushing Touchdowns 6 0 Yards Gained Rushing 295 56 Yards Lost Rushing 21 33 NET YARDS PASSING 111 256 Completions-Attempts-Int 5-9-0 16-31-1 Average Per Completion 22.2 16.0 Passing Touchdowns 0 3 Average Per Completion 22.2 16.0 Passing Touchdowns 0 3 TOTAL OFFENSE YARDS 385 279 Total offense plays 55 50 Average Gain Per Play 7.0 5.6 Fumbles: Number-Lost 1-0 1-0 Penalties: Number-Yards 10-110 16-126 Punt Yards Per Punt 35.5 41.0 Net Yards Per Punt 24.0 41.0	FIRST DOWNS	17	13
Penalty 3 2 NET YARDS RUSHING 274 23 Rushing Attempts 46 19 Average Per Rush 6.0 1.2 Rushing Touchdowns 6 0 Yards Gained Rushing 295 56 Yards Lost Rushing 21 33 NET YARDS PASSING 111 256 Completions-Attempts-Int 5-9-0 16-31-1 Average Per Attempt 12.3 8.3 Average Per Completion 22.2 16.0 Passing Touchdowns 0 3 TOTAL OFFENSE YARDS 385 279 Total offense plays 55 50 Average Gain Per Play 7.0 5.6 Fumbles: Number-Lost 1-0 1-0 Penalties: Number-Yards 10-110 16-126 PUNTS-YARDS 2-1 3-123 Average Yards Per Punt 35.5 41.0 Inside 20 0 1 Net Yards Per Punt 24.0 41.0	Rushing	12	2
NET YARDS RUSHING 274 23 Rushing Attempts 46 19 Average Per Rush 6.0 1.2 Rushing Touchdowns 6 0 Yards Gained Rushing 295 56 Yards Lost Rushing 21 33 NET YARDS PASSING 111 256 Completions-Attempts-Int 5-9-0 16-31-1 Average Per Attempt 12.3 8.3 Average Per Completion 22.2 16.0 Passing Touchdowns 0 3 TOTAL OFFENSE YARDS 385 279 Total offense plays 55 50 Average Gain Per Play 7.0 5.6 Fumbles: Number-Lost 10-10 16-126 PuNTS-YARDS 2-71 3-123 Average Gain Per Play 7.0 5.6 Fumbles: Number-Yards 10-110 16-126 PUNTS-YARDS 3-5 41.0 Net Yards Per Punt 35.5 41.0 Net Yards Per Punt 35.5 41.0			
Rushing Attempts 46 19 Average Per Rush 6.0 1.2 Rushing Touchdowns 6 0 Yards Gained Rushing 295 56 Yards Lost Rushing 21 33 NET YARDS PASSING 111 256 Completions-Attempts-Int 5-9-0 16-31-1 Average Per Completion 22.2 16-0 Passing Touchdowns 0 3 TOTAL OFFENSE YARDS 385 279 Total offense plays 55 50 Average Gain Per Play 7.0 5.6 Fumbles: Number-Lost 1-0 1-0 Penalties: Number-Yards 10-110 16-126 PUNTS-YARDS 2-71 3-123 Average Yards Per Punt 35.5 41.0 Inside 20 0 1 50+ Yards 0 0 Touchbacks 0 0 Fair catch 0 0 KICKOFFS-YARDS 7-345 3-173 Average Yards Pe	Penalty	3	2
Average Per Rush Rushing Touchdowns A cained Rushing Avards Gained Rushing Avards Cost Rushing Avards Lost Rushing Avarage Past Completion Avarage Per Attempts Int Average Per Attempt Avarage Per Completion Avarage Per Rush Avarage Gain Per Play Avarage Gain Per Play Avarage Gain Per Play Avarage Gain Per Play Avarage Sain Per Play Avarage Yards Per Punt Avards Per Punt Avarage Yards Per Rickoff Avards Avarage Yards Per Kickoff Avards Per Kickoff Avarage Yards Per Kickoff Avarage Yards Per Kickoff Avarage Yards Per Kickoff Avarage Per Return Av	NET YARDS RUSHING		
Rushing Touchdowns 6 0 Yards Gained Rushing 295 56 Yards Lost Rushing 21 33 NET YARDS PASSI NG 111 256 Completions-Attempts-Int 5-9-0 16-31-1 Average Per Attempt 12.3 8.3 Average Per Completion 22.2 16.0 Passing Touchdowns 0 3 TOTAL OFFENSE YARDS 385 279 Total offense plays 55 50 Average Gain Per Play 7.0 5.6 Fumbles: Number-Lost 1-0 1-0 Penalties: Number-Yards 10-110 16-126 PUNTS-YARDS 2-71 3-123 Average Yards Per Punt 35.5 41.0 Inside 20 0 1 S0+ Yards 0 0 Touchbacks 0 0 Fair catch 0 0 KICKOFFS-YARDS 7-345 3-173 Average Yards Per Kickoff 49.3 57.7 <t< td=""><td>Rushing Attempts</td><td></td><td>19</td></t<>	Rushing Attempts		19
Yards Gained Rushing 295 56 Yards Lost Rushing 21 33 NET YARDS PASSI NG 111 256 Completions-Attempts-Int 5-9-0 16-31-1 Average Per Attempt 12.3 8.3 Average Per Completion 22.2 16.0 Passing Touchdowns 0 3 TOTAL OFFENSE YARDS 385 279 Total offense plays 55 50 Average Gain Per Play 7.0 5.6 Fumbles: Number-Lost 1-0 1-0 Penalties: Number-Yards 10-110 16-126 PUNTS-YARDS 2-71 3-123 Average Yards Per Punt 35.5 41.0 Inside 20 0 1 Net Yards Per Punt 24.0 41.0 Inside 20 0 1 Touchbacks 0 0 Fair catch 0 0 KICKOFFS-YARDS 7-345 3-173 Average Yards Per Kickoff 31.3 31.7	Average Per Rush	6.0	1.2
Yards Lost Rushing 21 33 NET YARDS PASSI NG 111 256 Completions-Attempts-Int 5-9-0 16-31-1 Average Per Attempt 12.3 8.3 Average Per Completion 22.2 16.0 Passing Touchdowns 0 3 TOTAL OFFENSE YARDS 385 279 Total offense plays 55 50 Average Gain Per Play 7.0 5.6 Fumbles: Number-Lost 1-0 1-0 Penalties: Number-Lost 1-0 1-0 Penalties: Number-Yards 10-110 16-126 PUNTS-YARDS 2-71 3-123 Average Yards Per Punt 35.5 41.0 Inside 20 0 1 Net Yards Per Punt 24.0 41.0 Inside 20 0 0 50+ Yards 0 0 Touchbacks 0 0 Fair catch 0 0 KICKOFFS-YARDS 7-345 3-17 Average Yard	Rushing Touchdowns	6	0
NET YARDS PASSING 111 256 Completions-Attempts-Int 5-9-0 16-31-1 Average Per Attempt 12.3 8.3 Average Per Completion 22.2 16.0 Passing Touchdowns 0 3 TOTAL OFFENSE YARDS 385 279 Total offense plays 55 50 Average Gain Per Play 7.0 5.6 Fumbles: Number-Lost 1-0 1-0 Penalties: Number-Lost 10-110 16-126 PUNTS-YARDS 2-71 3-123 Average Yards Per Punt 35.5 41.0 Net Yards Per Punt 24.0 41.0 Inside 20 0 1 50+ Yards 0 0 Touchbacks 0 0 Fair catch 0 0 KICKOFFS-YARDS 7-345 3-173 Average Yards Per Kickoff 49.3 57.7 Net Yards Per Kickoff 31.3 31.7 Touchbacks 0 0 1	Yards Gained Rushing	295	56
Completions-Attempts-Int 5-9-0 16-31-1 Average Per Attempt 12.3 8.3 Average Per Completion 22.2 16.0 Passing Touchdowns 0 3 TOTAL OFFENSE YARDS 385 279 Total offense plays 55 50 Average Gain Per Play 7.0 5.6 Fumbles: Number-Lost 1-0 1-0 Penalties: Number-Yards 10-110 16-126 PUNTS-YARDS 2-71 3-123 Average Yards Per Punt 35.5 41.0 Inside 20 0 1 SO+ Yards 0 0 Touchbacks 0 0 Fair catch 0 0 KICKOFFS-YARDS 7-345 3-173 Average Yards Per Kickoff 49.3 57.7 Net Yards Per Kickoff 31.3 31.7 Touchbacks 0 0 Fair Catch Yards 0 0 Punt returns: Number-Yards-TD 0-0-0 1-23-0		21	33
Average Per Attempt 12.3 8.3 Average Per Completion 22.2 16.0 Passing Touchdowns 0 3 TOTAL OFFENSE YARDS 385 279 Total offense plays 55 50 Average Gain Per Play 7.0 5.6 Fumbles: Number-Lost 1-0 1-0 Penalties: Number-Yards 10-110 16-126 PUNTS-YARDS 2-71 3-123 Average Yards Per Punt 35.5 41.0 Net Yards Per Punt 24.0 41.0 Inside 20 0 1 50+ Yards 0 0 Touchbacks 0 0 Fair catch 0 0 KICKOFFS-YARDS 7-345 3-173 Average Yards Per Kickoff 49.3 57.7 Net Yards Per Kickoff 49.3 57.7 Net Yards Per Kickoff 31.3 31.7 Touchbacks 0 0 0 Pair Catch Yards 0 0 0	NET YARDS PASSING		
Average Per Completion 22.2 16.0 Passing Touchdowns 0 3 TOTAL OFFENSE YARDS 385 279 Total offense plays 55 50 Average Gain Per Play 7.0 56 Fumbles: Number-Lost 1-0 1-0 Penalties: Number-Yards 10-110 16-126 PUNTS-YARDS 2-71 3-123 Average Yards Per Punt 35.5 41.0 Inside 20 0 1 50+ Yards 0 0 1 Touchbacks 0 0 1 Touchbacks 0 0 0 Fair catch 0 0 0 KICKOFFS-YARDS 7-345 3-173 Average Yards Per Kickoff 49.3 57.7 Net Yards Per Kickoff 31.3 31.7 Touchbacks 0 0 Fair Catch Yards 0 0 Punt returns: Number-Yards-TD 0-0-0 1-23-0 Average Per Return 0.	Completions-Attempts-Int		
Passing Touchdowns 0 3 TOTAL OFFENSE YARDS 385 279 Total offense plays 55 50 Average Gain Per Play 7.0 5.6 Fumbles: Number-Lost 1-0 1-0 Penalties: Number-Yards 10-110 16-126 PUNTS-YARDS 2-71 3-123 Average Yards Per Punt 35.5 41.0 Net Yards Per Punt 24.0 41.0 Inside 20 0 1 50+ Yards 0 0 Fair catch 0 0 Fair catch 0 0 KICKOFFS-YARDS 7-345 3-173 Average Yards Per Kickoff 49.3 57.7 Net Yards Per Kickoff 31.3 31.7 Touchbacks 0 0 Fair Catch Yards 0 0 Punt returns: Number-Yards-TD 0-0-0 1-23-0 Average Per Return 0.0 23.0 Kickoff returns: Number-Yds-TD 1-0-0 0-0-0	•	12.3	
TOTAL OFFENSE YARDS 385 279 Total offense plays 55 50 Average Gain Per Play 7.0 5.6 Fumbles: Number-Lost 1-0 1-0 Penalties: Number-Yards 10-110 16-126 PUNTS-YARDS 2-71 3-123 Average Yards Per Punt 35.5 41.0 Net Yards Per Punt 24.0 41.0 Inside 20 0 1 50+ Yards 0 0 Touchbacks 0 0 Fair catch 0 0 KICKOFFS-YARDS 7-345 3-173 Average Yards Per Kickoff 49.3 57.7 Net Yards Per Kickoff 49.3 57.7 Net Yards Per Kickoff 31.3 31.7 Touchbacks 0 0 0 Fair Catch Yards 0 0 0 Punt returns: Number-Yards-TD 0-0-0 1-23-0 Average Per Return 0.0 23.0 Kickoff returns: Number-Yds-TD 1-0-0 <td></td> <td>22.2</td> <td></td>		22.2	
Total offense plays 55 50 Average Gain Per Play 7.0 5.6 Fumbles: Number-Lost 1-0 1-0 Penalties: Number-Yards 10-110 16-126 PUNTS-YARDS 2-71 3-123 Average Yards Per Punt 35.5 41.0 Net Yards Per Punt 24.0 41.0 Inside 20 0 1 50+ Yards 0 0 Touchbacks 0 0 Fair catch 0 0 KICKOFFS-YARDS 7-345 3-173 Average Yards Per Kickoff 49.3 57.7 Net Yards Per Kickoff 31.3 31.7 Touchbacks 0 0 Fair Catch Yards 0 0 Punt returns: Number-Yards-TD 0-0-0 1-23-0 Average Per Return 0.0 23.0 Kickoff returns: Number-Yds-TD 3-58-0 7-126-0 Average Per Return 19.3 18.0 Interceptions: Number-Yds-TD 0-0-0 0-0-0			
Average Gain Per Play 7.0 5.6 Fumbles: Number-Lost 1-0 1-0 Penalties: Number-Yards 10-110 16-126 PUNTS-YARDS 2-71 3-123 Average Yards Per Punt 35.5 41.0 Net Yards Per Punt 24.0 41.0 Inside 20 0 1 50+ Yards 0 0 Touchbacks 0 0 Fair catch 0 0 KICKOFFS-YARDS 7-345 3-173 Average Yards Per Kickoff 49.3 57.7 Net Yards Per Kickoff 31.3 31.7 Touchbacks 0 1 Fair Catch Yards 0 0 Punt returns: Number-Yards-TD 0-0-0 1-23-0 Average Per Return 0.0 23.0 Kickoff returns: Number-Yds-TD 3-58-0 7-126-0 Average Per Return 19.3 18.0 Interceptions: Number-Yds-TD 0-0-0 0-0-0 Fumble Returns: Number-Yds-TD 0-0-0			
Fumbles: Number-Lost 1-0 1-0 Penalties: Number-Yards 10-110 16-126 PUNTS-YARDS 2-71 3-123 Average Yards Per Punt 35.5 41.0 Net Yards Per Punt 24.0 41.0 Inside 20 0 1 50+ Yards 0 0 Touchbacks 0 0 Fair catch 0 0 KICKOFFS-YARDS 7-345 3-173 Average Yards Per Kickoff 49.3 57.7 Net Yards Per Kickoff 31.3 31.7 Touchbacks 0 1 Fair Catch Yards 0 0 Punt returns: Number-Yards-TD 0-0-0 1-23-0 Average Per Return 0.0 23.0 Kickoff returns: Number-Yds-TD 3-58-0 7-126-0 Average Per Return 19.3 18.0 Interceptions: Number-Yds-TD 1-0-0 0-0-0 Fumble Returns: Number-Yds-TD 0-0-0 0-0-0 Miscellaneous Yards 0 <	Total offense plays	55	50
Penalties: Number-Yards 10-110 16-126 PUNTS-YARDS 2-71 3-123 Average Yards Per Punt 35.5 41.0 Net Yards Per Punt 24.0 41.0 Inside 20 0 1 50+ Yards 0 0 Touchbacks 0 0 Fair catch 0 0 KICKOFFS-YARDS 7-345 3-173 Average Yards Per Kickoff 49.3 57.7 Net Yards Per Kickoff 31.3 31.7 Touchbacks 0 1 Fair Catch Yards 0 0 Punt returns: Number-Yards-TD 0-0-0 1-23-0 Average Per Return 0.0 23.0 Kickoff returns: Number-Yds-TD 3-58-0 7-126-0 Average Per Return 19.3 18.0 Interceptions: Number-Yds-TD 1-0-0 0-0-0 Fumble Returns: Number-Yds-TD 0-0-0 0-0-0 Miscellaneous Yards 0 0 0 Possession Time 28:02<			
PUNTS-YARDS 2-71 3-123 Average Yards Per Punt 35.5 41.0 Net Yards Per Punt 24.0 41.0 Inside 20 0 1 50 + Yards 0 0 Touchbacks 0 0 Fair catch 0 0 KICKOFFS-YARDS 7-345 3-173 Average Yards Per Kickoff 49.3 57.7 Net Yards Per Kickoff 31.3 31.7 Touchbacks 0 1 Fair Catch Yards 0 0 Punt returns: Number-Yards-TD 0-0-0 1-23-0 Average Per Return 0.0 23.0 Kickoff returns: Number-Yds-TD 3-58-0 7-126-0 Average Per Return 19.3 18.0 Interceptions: Number-Yds-TD 1-0-0 0-0-0 Fumble Returns: Number-Yds-TD 0-0-0 0 Miscellaneous Yards 0 0 1st Quarter 9:03 2:57 2nd Quarter 5:44 6:16 <t< td=""><td></td><td></td><td></td></t<>			
Average Yards Per Punt 35.5 41.0 Net Yards Per Punt 24.0 41.0 Inside 20 0 1 50+ Yards 0 0 Touchbacks 0 0 Fair catch 0 0 KICKOFFS-YARDS 7-345 3-173 Average Yards Per Kickoff 49.3 57.7 Net Yards Per Kickoff 31.3 31.7 Touchbacks 0 1 Fair Catch Yards 0 0 Punt returns: Number-Yards-TD 0-0-0 1-23-0 Average Per Return 0.0 23.0 Kickoff returns: Number-Yds-TD 3-58-0 7-126-0 Average Per Return 19.3 18.0 Interceptions: Number-Yds-TD 1-0-0 0-0-0 Fumble Returns: Number-Yds-TD 1-0-0 0-0-0 Miscellaneous Yards 0 0 Possession Time 28:02 19:58 1st Quarter 9:03 2:57 2nd Quarter 5:44 6:16 3rd Quarter 5:44 6:16 3rd Quart			
Net Yards Per Punt 24.0 41.0 Inside 20 0 1 50+ Yards 0 0 Touchbacks 0 0 Fair catch 0 0 KICKOFFS-YARDS 7-345 3-173 Average Yards Per Kickoff 49.3 57.7 Net Yards Per Kickoff 31.3 31.7 Touchbacks 0 1 Fair Catch Yards 0 0 Punt returns: Number-Yards-TD 0-0-0 1-23-0 Average Per Return 0.0 23.0 Kickoff returns: Number-Yds-TD 3-58-0 7-126-0 Average Per Return 19.3 18.0 Interceptions: Number-Yds-TD 1-0-0 0-0-0 Fumble Returns: Number-Yds-TD 1-0-0 0-0-0 Fumble Returns: Number-Yds-TD 0 0-0-0 Miscellaneous Yards 0 0 Possession Time 28:02 19:58 1st Quarter 5:44 6:16 3rd Quarter 5:01 6:59			
Inside 20 0 1 50+ Yards 0 1 Touchbacks 0 0 Fair catch 0 0 KICKOFFS-YARDS 7-345 3-173 Average Yards Per Kickoff 49.3 57.7 Net Yards Per Kickoff 31.3 31.7 Touchbacks 0 1 Fair Catch Yards 0 0 Punt returns: Number-Yards-TD 0-0-0 1-23-0 Average Per Return 0.0 23.0 Kickoff returns: Number-Yds-TD 3-58-0 7-126-0 Average Per Return 19.3 18.0 Interceptions: Number-Yds-TD 1-0-0 0-0-0 Fumble Returns: Number-Yds-TD 1-0-0 0-0-0 Fumble Returns: Number-Yds-TD 0 0 0 Possession Time 28:02 19:58 1st Quarter 9:03 2:57 2nd Quarter 5:44 6:16 3rd Quarter 5:01 6:59 Third-Down Conversions 4 of 9	<u> </u>		
50+ Yards 0 1 Touchbacks 0 0 Fair catch 0 0 KICKOFFS-YARDS 7-345 3-173 Average Yards Per Kickoff 49.3 57.7 Net Yards Per Kickoff 31.3 31.7 Touchbacks 0 1 Fair Catch Yards 0 0 Punt returns: Number-Yards-TD 0-0-0 1-23-0 Average Per Return 0.0 23.0 Kickoff returns: Number-Yds-TD 3-58-0 7-126-0 Average Per Return 19.3 18.0 Interceptions: Number-Yds-TD 1-0-0 0-0-0 Fumble Returns: Number-Yds-TD 1-0-0 0-0-0 Fumble Returns: Number-Yds-TD 0 0 0 Possession Time 28:02 19:58 1st Quarter 9:03 2:57 2nd Quarter 5:44 6:16 3rd Quarter 8:14 3:46 4th Quarter 5:01 6:59 Third-Down Conversions 1 of 2 <td></td> <td></td> <td></td>			
Touchbacks 0 0 Fair catch 0 0 KICKOFFS-YARDS 7-345 3-173 Average Yards Per Kickoff 49.3 57.7 Net Yards Per Kickoff 31.3 31.7 Touchbacks 0 1 Fair Catch Yards 0 0 Punt returns: Number-Yards-TD 0-0-0 1-23-0 Average Per Return 0.0 23.0 Kickoff returns: Number-Yds-TD 3-58-0 7-126-0 Average Per Return 19.3 18.0 Interceptions: Number-Yds-TD 1-0-0 0-0-0 Fumble Returns: Number-Yds-TD 0-0-0 0-0-0 Miscellaneous Yards 0 0 Possession Time 28:02 19:58 1st Quarter 9:03 2:57 2nd Quarter 5:44 6:16 3rd Quarter 8:14 3:46 4th Quarter 5:01 6:59 Third-Down Conversions 1 of 2 3 of 6 Red-Zone Scores-Chances 3-4		~	
Fair catch 0 0 KICKOFFS-YARDS 7-345 3-173 Average Yards Per Kickoff 49.3 57.7 Net Yards Per Kickoff 31.3 31.7 Touchbacks 0 1 Fair Catch Yards 0 0 Punt returns: Number-Yards-TD 0-0-0 1-23-0 Average Per Return 0.0 23.0 Kickoff returns: Number-Yds-TD 3-58-0 7-126-0 Average Per Return 19.3 18.0 Interceptions: Number-Yds-TD 1-0-0 0-0-0 Fumble Returns: Number-Yds-TD 0-0-0 0-0-0 Miscellaneous Yards 0 0 Possession Time 28:02 19:58 1st Quarter 9:03 2:57 2nd Quarter 5:44 6:16 3rd Quarter 8:14 3:46 4th Quarter 5:01 6:59 Third-Down Conversions 1 of 2 3 of 6 Red-Zone Scores-Chances 3-4 2-3 Touchdowns 3-4			
KICKOFFS-YARDS 7-345 3-173 Average Yards Per Kickoff 49.3 57.7 Net Yards Per Kickoff 31.3 31.7 Touchbacks 0 1 Fair Catch Yards 0 0 Punt returns: Number-Yards-TD 0-0-0 1-23-0 Average Per Return 0.0 23.0 Kickoff returns: Number-Yds-TD 3-58-0 7-126-0 Average Per Return 19.3 18.0 Interceptions: Number-Yds-TD 1-0-0 0-0-0 Fumble Returns: Number-Yds-TD 0-0-0 0-0-0 Miscellaneous Yards 0 0 Possession Time 28:02 19:58 1st Quarter 9:03 2:57 2nd Quarter 5:44 6:16 3rd Quarter 8:14 3:46 4th Quarter 5:01 6:59 Third-Down Conversions 1 of 2 3 of 6 Red-Zone Scores-Chances 3-4 2-3 Touchdowns 3-4 2-3 Field goals 0-4 0-3 Sacks By: Number-Yards 3-23 2-14<		_	
Average Yards Per Kickoff 49.3 57.7 Net Yards Per Kickoff 31.3 31.7 Touchbacks 0 1 Fair Catch Yards 0 0 Punt returns: Number-Yards-TD 0-0-0 1-23-0 Average Per Return 0.0 23.0 Kickoff returns: Number-Yds-TD 3-58-0 7-126-0 Average Per Return 19.3 18.0 Interceptions: Number-Yds-TD 1-0-0 0-0-0 Fumble Returns: Number-Yds-TD 0-0-0 0-0-0 Miscellaneous Yards 0 0 Possession Time 28:02 19:58 1st Quarter 9:03 2:57 2nd Quarter 5:44 6:16 3rd Quarter 8:14 3:46 4th Quarter 5:01 6:59 Third-Down Conversions 4 of 9 2 of 11 Fourth-Down Conversions 1 of 2 3 of 6 Red-Zone Scores-Chances 3-4 2-3 Touchdowns 3-4 2-3 Field goals 0-4 0-3 Sacks By: Number-Yards 3-23		_	_
Net Yards Per Kickoff 31.3 31.7 Touchbacks 0 1 Fair Catch Yards 0 0 Punt returns: Number-Yards-TD 0-0-0 1-23-0 Average Per Return 0.0 23.0 Kickoff returns: Number-Yds-TD 3-58-0 7-126-0 Average Per Return 19.3 18.0 Interceptions: Number-Yds-TD 1-0-0 0-0-0 Fumble Returns: Number-Yds-TD 0-0-0 0-0-0 Miscellaneous Yards 0 0 Possession Time 28:02 19:58 1st Quarter 9:03 2:57 2nd Quarter 5:44 6:16 3rd Quarter 8:14 3:46 4th Quarter 5:01 6:59 Third-Down Conversions 4 of 9 2 of 11 Fourth-Down Conversions 1 of 2 3 of 6 Red-Zone Scores-Chances 3-4 2-3 Touchdowns 3-4 2-3 Field goals 0-4 0-3 Sacks By: Number-Yards <td< td=""><td></td><td></td><td></td></td<>			
Touchbacks 0 1 Fair Catch Yards 0 0 Punt returns: Number-Yards-TD 0-0-0 1-23-0 Average Per Return 0.0 23.0 Kickoff returns: Number-Yds-TD 3-58-0 7-126-0 Average Per Return 19.3 18.0 Interceptions: Number-Yds-TD 1-0-0 0-0-0 Fumble Returns: Number-Yds-TD 0-0-0 0-0-0 Miscellaneous Yards 0 0 Possession Time 28:02 19:58 1st Quarter 9:03 2:57 2nd Quarter 5:44 6:16 3rd Quarter 8:14 3:46 4th Quarter 5:01 6:59 Third-Down Conversions 4 of 9 2 of 11 Fourth-Down Conversions 1 of 2 3 of 6 Red-Zone Scores-Chances 3-4 2-3 Touchdowns 3-4 2-3 Field goals 0-4 0-3 Sacks By: Number-Yards 3-23 2-14 PAT Kicks 4-5 2-3 Field Goals 0-0 0-0 <	-		
Fair Catch Yards 0 0 Punt returns: Number-Yards-TD 0-0-0 1-23-0 Average Per Return 0.0 23.0 Kickoff returns: Number-Yds-TD 3-58-0 7-126-0 Average Per Return 19.3 18.0 Interceptions: Number-Yds-TD 1-0-0 0-0-0 Fumble Returns: Number-Yds-TD 0-0-0 0-0-0 Miscellaneous Yards 0 0 Possession Time 28:02 19:58 1st Quarter 9:03 2:57 2nd Quarter 5:44 6:16 3rd Quarter 8:14 3:46 4th Quarter 5:01 6:59 Third-Down Conversions 4 of 9 2 of 11 Fourth-Down Conversions 1 of 2 3 of 6 Red-Zone Scores-Chances 3-4 2-3 Touchdowns 3-4 2-3 Field goals 0-4 0-3 Sacks By: Number-Yards 3-23 2-14 PAT Kicks 4-5 2-3 Field Goals 0-0 0-0			
Punt returns: Number-Yards-TD 0-0-0 1-23-0 Average Per Return 0.0 23.0 Kickoff returns: Number-Yds-TD 3-58-0 7-126-0 Average Per Return 19.3 18.0 Interceptions: Number-Yds-TD 1-0-0 0-0-0 Fumble Returns: Number-Yds-TD 0-0-0 0-0-0 Miscellaneous Yards 0 0 Possession Time 28:02 19:58 1st Quarter 9:03 2:57 2nd Quarter 5:44 6:16 3rd Quarter 8:14 3:46 4th Quarter 5:01 6:59 Third-Down Conversions 4 of 9 2 of 11 Fourth-Down Conversions 1 of 2 3 of 6 Red-Zone Scores-Chances 3-4 2-3 Touchdowns 3-4 2-3 Field goals 0-4 0-3 Sacks By: Number-Yards 3-23 2-14 PAT Kicks 4-5 2-3 Field Goals 0-0 0-0			-
Average Per Return 0.0 23.0 Kickoff returns: Number-Yds-TD 3-58-0 7-126-0 Average Per Return 19.3 18.0 Interceptions: Number-Yds-TD 1-0-0 0-0-0 Fumble Returns: Number-Yds-TD 0-0-0 0-0-0 Miscellaneous Yards 0 0 Possession Time 28:02 19:58 1st Quarter 9:03 2:57 2nd Quarter 5:44 6:16 3rd Quarter 8:14 3:46 4th Quarter 5:01 6:59 Third-Down Conversions 4 of 9 2 of 11 Fourth-Down Conversions 1 of 2 3 of 6 Red-Zone Scores-Chances 3-4 2-3 Touchdowns 3-4 2-3 Field goals 0-4 0-3 Sacks By: Number-Yards 3-23 2-14 PAT Kicks 4-5 2-3 Field Goals 0-0 0-0		~	
Kickoff returns: Number-Yds-TD 3-58-0 7-126-0 Average Per Return 19.3 18.0 Interceptions: Number-Yds-TD 1-0-0 0-0-0 Fumble Returns: Number-Yds-TD 0-0-0 0-0-0 Miscellaneous Yards 0 0 Possession Time 28:02 19:58 1st Quarter 9:03 2:57 2nd Quarter 5:44 6:16 3rd Quarter 8:14 3:46 4th Quarter 5:01 6:59 Third-Down Conversions 4 of 9 2 of 11 Fourth-Down Conversions 1 of 2 3 of 6 Red-Zone Scores-Chances 3-4 2-3 Touchdowns 3-4 2-3 Field goals 0-4 0-3 Sacks By: Number-Yards 3-23 2-14 PAT Kicks 4-5 2-3 Field Goals 0-0 0-0			
Average Per Return 19.3 18.0 Interceptions: Number-Yds-TD 1-0-0 0-0-0 Fumble Returns: Number-Yds-TD 0-0-0 0-0-0 Miscellaneous Yards 0 0 Possession Time 28:02 19:58 1st Quarter 9:03 2:57 2nd Quarter 5:44 6:16 3rd Quarter 8:14 3:46 4th Quarter 5:01 6:59 Third-Down Conversions 4 of 9 2 of 11 Fourth-Down Conversions 1 of 2 3 of 6 Red-Zone Scores-Chances 3-4 2-3 Touchdowns 3-4 2-3 Field goals 0-4 0-3 Sacks By: Number-Yards 3-23 2-14 PAT Kicks 4-5 2-3 Field Goals 0-0 0-0			
Interceptions: Number-Yds-TD 1-0-0 0-0-0 Fumble Returns: Number-Yds-TD 0-0-0 0-0-0 Miscellaneous Yards 0 0 Possession Time 28:02 19:58 1st Quarter 9:03 2:57 2nd Quarter 5:44 6:16 3rd Quarter 8:14 3:46 4th Quarter 5:01 6:59 Third-Down Conversions 4 of 9 2 of 11 Fourth-Down Conversions 1 of 2 3 of 6 Red-Zone Scores-Chances 3-4 2-3 Touchdowns 3-4 2-3 Field goals 0-4 0-3 Sacks By: Number-Yards 3-23 2-14 PAT Kicks 4-5 2-3 Field Goals 0-0 0-0			
Fumble Returns: Number-Yds-TD 0-0-0 0-0-0 Miscellaneous Yards 0 0 Possession Time 28:02 19:58 1st Quarter 9:03 2:57 2nd Quarter 5:44 6:16 3rd Quarter 8:14 3:46 4th Quarter 5:01 6:59 Third-Down Conversions 4 of 9 2 of 11 Fourth-Down Conversions 1 of 2 3 of 6 Red-Zone Scores-Chances 3-4 2-3 Touchdowns 3-4 2-3 Field goals 0-4 0-3 Sacks By: Number-Yards 3-23 2-14 PAT Kicks 4-5 2-3 Field Goals 0-0 0-0	· ·		
Miscellaneous Yards 0 0 Possession Time 28:02 19:58 1st Quarter 9:03 2:57 2nd Quarter 5:44 6:16 3rd Quarter 8:14 3:46 4th Quarter 5:01 6:59 Third-Down Conversions 4 of 9 2 of 11 Fourth-Down Conversions 1 of 2 3 of 6 Red-Zone Scores-Chances 3-4 2-3 Touchdowns 3-4 2-3 Field goals 0-4 0-3 Sacks By: Number-Yards 3-23 2-14 PAT Kicks 4-5 2-3 Field Goals 0-0 0-0	•		
Possession Time 28:02 19:58 1st Quarter 9:03 2:57 2nd Quarter 5:44 6:16 3rd Quarter 8:14 3:46 4th Quarter 5:01 6:59 Third-Down Conversions 4 of 9 2 of 11 Fourth-Down Conversions 1 of 2 3 of 6 Red-Zone Scores-Chances 3-4 2-3 Touchdowns 3-4 2-3 Field goals 0-4 0-3 Sacks By: Number-Yards 3-23 2-14 PAT Kicks 4-5 2-3 Field Goals 0-0 0-0		_	_
1st Quarter 9:03 2:57 2nd Quarter 5:44 6:16 3rd Quarter 8:14 3:46 4th Quarter 5:01 6:59 Third-Down Conversions 4 of 9 2 of 11 Fourth-Down Conversions 1 of 2 3 of 6 Red-Zone Scores-Chances 3-4 2-3 Touchdowns 3-4 2-3 Field goals 0-4 0-3 Sacks By: Number-Yards 3-23 2-14 PAT Kicks 4-5 2-3 Field Goals 0-0 0-0			
2nd Quarter 5:44 6:16 3rd Quarter 8:14 3:46 4th Quarter 5:01 6:59 Third-Down Conversions 4 of 9 2 of 11 Fourth-Down Conversions 1 of 2 3 of 6 Red-Zone Scores-Chances 3-4 2-3 Touchdowns 3-4 2-3 Field goals 0-4 0-3 Sacks By: Number-Yards 3-23 2-14 PAT Kicks 4-5 2-3 Field Goals 0-0 0-0			
3rd Quarter 8:14 3:46 4th Quarter 5:01 6:59 Third-Down Conversions 4 of 9 2 of 11 Fourth-Down Conversions 1 of 2 3 of 6 Red-Zone Scores-Chances 3-4 2-3 Touchdowns 3-4 2-3 Field goals 0-4 0-3 Sacks By: Number-Yards 3-23 2-14 PAT Kicks 4-5 2-3 Field Goals 0-0 0-0			
4th Quarter 5:01 6:59 Third-Down Conversions 4 of 9 2 of 11 Fourth-Down Conversions 1 of 2 3 of 6 Red-Zone Scores-Chances 3-4 2-3 Touchdowns 3-4 2-3 Field goals 0-4 0-3 Sacks By: Number-Yards 3-23 2-14 PAT Kicks 4-5 2-3 Field Goals 0-0 0-0			
Third-Down Conversions 4 of 9 2 of 11 Fourth-Down Conversions 1 of 2 3 of 6 Red-Zone Scores-Chances 3-4 2-3 Touchdowns 3-4 2-3 Field goals 0-4 0-3 Sacks By: Number-Yards 3-23 2-14 PAT Kicks 4-5 2-3 Field Goals 0-0 0-0			
Fourth-Down Conversions 1 of 2 3 of 6 Red-Zone Scores-Chances 3-4 2-3 Touchdowns 3-4 2-3 Field goals 0-4 0-3 Sacks By: Number-Yards 3-23 2-14 PAT Kicks 4-5 2-3 Field Goals 0-0 0-0			
Red-Zone Scores-Chances 3-4 2-3 Touchdowns 3-4 2-3 Field goals 0-4 0-3 Sacks By: Number-Yards 3-23 2-14 PAT Kicks 4-5 2-3 Field Goals 0-0 0-0			
Touchdowns 3-4 2-3 Field goals 0-4 0-3 Sacks By: Number-Yards 3-23 2-14 PAT Kicks 4-5 2-3 Field Goals 0-0 0-0			
Field goals 0-4 0-3 Sacks By: Number-Yards 3-23 2-14 PAT Kicks 4-5 2-3 Field Goals 0-0 0-0			
Sacks By: Number-Yards 3-23 2-14 PAT Kicks 4-5 2-3 Field Goals 0-0 0-0			
PAT Kicks 4-5 2-3 Field Goals 0-0 0-0			
Field Goals 0-0 0-0			



Individual Statistics (Final) The Automated ScoreBook Oakland vs Houston (Dec 7, 2024 at Chattanooga, TN)



Oakland

Houston

Rushing	No. Gain Loss Net TD Lg Avg	Rushing	No. Gain Loss Net TD Lg Avg
Morris, Daune	16 147 2 145 3 67 9.1	James, L.	8 21 3 18 0 7 2.2
Tutt, Craig	16 84 0 84 1 21 5.2	Day, Chandler	10 33 30 3 0 11 0.3
Hill, Tamari	6 44 0 44 2 22 7.3	Davis, M.	1 2 0 2 0 2 2.0
Haynesworth, A.	1 8 0 8 0 8 8.0	Totals	19 56 33 23 0 11 1.2
Smotherman, B.	1 6 0 6 0 6 6.0		
Millsap, Will	1 1 0 1 0 1 1.0		
TEAM	1 0 5 -5 0 0 -5.0		
Creasy, Kyler	4 5 14 -9 0 3 -2.2		
Totals	46 295 21 274 6 67 6.0		
Passing	C-A-I Yds TD Long Sack	Passing	C-A-I Yds TD Long Sack
Creasy, Kyler		Day, Chandler	
Totals	5-9-0 111 0 62 2 5-9-0 111 0 62 2	Totals	<u>16-31-1</u> <u>256</u> <u>3</u> <u>78</u> <u>3</u> 16-31-1 <u>256</u> <u>3</u> <u>78</u> <u>3</u>
Totals	5-9-0 111 0 62 2	Totals	10-31-1 250 3 /8 3
Receiving	No. Yards TD Long	Receiving	No. Yards TD Long
Morris, Daune	2 -7 0 0	Miller, Derrick	5 119 2 78
Bandy, Chase	1 62 0 62	Allen, Andre	5 78 1 27
Hill, Ťamari	1 42 0 42	Day, Canon	3 27 0 15
Tutt, Craig	1 14 0 14	James, L.	1 17 0 17
Totals	5 111 0 62	Davis, M.	1 8 0 8
		Brown, Connor	1 7 0 7
		Totals	16 256 3 78
Dunting	No. Vds. Ava Long In20 TD	Dunting	No Vds Ava Long In20 TD
Punting Matthew	No. Yds Avg Long In20 TB	Punting	No. Yds Avg Long In20 TB
Moore, Matthew	2 71 35.5 36 0 0	Burkett, Hayes	3 123 41.0 53 1 0
Moore, Matthew	2 71 35.5 36 0 0 2 71 35.5 36 0 0	Burkett, Hayes	3 123 41.0 53 1 0 3 123 41.0 53 1 0
Moore, Matthew	2 71 35.5 36 0 0 2 71 35.5 36 0 0 Punt Kickoff Intercept	Burkett, Hayes	3 123 41.0 53 1 0 3 123 41.0 53 1 0 Punt Kickoff Intercept
Moore, Matthew Totals	2 71 35.5 36 0 0 2 71 35.5 36 0 0 Punt Kickoff Intercept	Burkett, Hayes Totals Returns	3 123 41.0 53 1 0 3 123 41.0 53 1 0 Punt Kickoff Intercept
Moore, Matthew Totals	2 71 35.5 36 0 0 2 71 35.5 36 0 0 Punt Kickoff Intercept No Yds Lg No Yds Lg No Yds Lg 0 0 0 1 24 24 0 0 0	Burkett, Hayes Totals Returns Allen, Andre	3 123 41.0 53 1 0 3 123 41.0 53 1 0 Punt Kickoff Intercept No Yds Lg No Yds Lg 1 23 23 3 42 20 0 0 0
Moore, Matthew Totals Returns Bandy, Chase Tutt, Craig	2 71 35.5 36 0 0 2 71 35.5 36 0 0 Punt Kickoff Intercept No Yds Lg No Yds Lg No Yds Lg 0 0 0 1 24 24 0 0 0 0 0 0 1 12 12 0 0 0	Burkett, Hayes Totals Returns Allen, Andre Miller, Derrick	3 123 41.0 53 1 0 3 123 41.0 53 1 0 Punt Kickoff Intercept No Yds Lg No Yds Lg No Yds Lg 1 23 23 3 42 20 0 0 0 0 0 0 4 84 30 0 0 0
Moore, Matthew Totals Returns Bandy, Chase Tutt, Craig Barbee, Nathan	2 71 35.5 36 0 0 2 71 35.5 36 0 0 Punt Kickoff Intercept No Yds Lg No Yds Lg No Yds Lg No Yds Lg 0 0 0 1 24 24 0 0 0 0 0 0 1 12 12 0 0 0 0 0 0 0 0 1 0 0	Burkett, Hayes Totals Returns Allen, Andre	3 123 41.0 53 1 0 3 123 41.0 53 1 0 Punt Kickoff Intercept No Yds Lg No Yds Lg No Yds Lg No Yds Lg O O O O O O 4 84 30 O O O O O O O O O O O O O
Moore, Matthew Totals Returns Bandy, Chase Tutt, Craig Barbee, Nathan Morris, Daune	2 71 35.5 36 0 0 2 71 35.5 36 0 0 Punt Kickoff Intercept No Yds Lg No Yds Lg 0 0 0 1 24 24 0 0 0 0 0 0 1 12 12 0 0 0 0 0 0 0 0 1 0 0 0 0 0 0 0 1 0 0 0 0 0 0 0 0 0 0	Burkett, Hayes Totals Returns Allen, Andre Miller, Derrick	3 123 41.0 53 1 0 3 123 41.0 53 1 0 Punt Kickoff Intercept No Yds Lg No Yds Lg No Yds Lg 1 23 23 3 42 20 0 0 0 0 0 0 4 84 30 0 0 0
Moore, Matthew Totals Returns Bandy, Chase Tutt, Craig Barbee, Nathan	2 71 35.5 36 0 0 2 71 35.5 36 0 0 Punt Kickoff Intercept No Yds Lg No Yds Lg No Yds Lg No Yds Lg O O O O O O O O O O O O O	Burkett, Hayes Totals Returns Allen, Andre Miller, Derrick	3 123 41.0 53 1 0 3 123 41.0 53 1 0 Punt Kickoff Intercept No Yds Lg No Yds Lg No Yds Lg No Yds Lg 0 0 0 0 1 23 23 3 42 20 0 0 0 0 0 0 4 84 30 0 0 0
Moore, Matthew Totals Returns Bandy, Chase Tutt, Craig Barbee, Nathan Morris, Daune	2 71 35.5 36 0 0 2 71 35.5 36 0 0 Punt Kickoff Intercept No Yds Lg No Yds Lg 0 0 0 1 24 24 0 0 0 0 0 0 1 12 12 0 0 0 0 0 0 0 0 1 0 0 0 0 0 0 0 1 0 0 0 0 0 0 0 0 0 0	Burkett, Hayes Totals Returns Allen, Andre Miller, Derrick	3 123 41.0 53 1 0 3 123 41.0 53 1 0 Punt Kickoff Intercept No Yds Lg No Yds Lg No Yds Lg No Yds Lg 0 0 0 0 1 23 23 3 42 20 0 0 0 0 0 0 4 84 30 0 0 0
Moore, Matthew Totals Returns Bandy, Chase Tutt, Craig Barbee, Nathan Morris, Daune Totals Field goals	2 71 35.5 36 0 0 2 71 35.5 36 0 0 Punt Kickoff Intercept No Yds Lg No Yds Lg 0 0 0 1 24 24 0 0 0 0 0 0 1 12 12 0 0 0 0 0 0 0 0 1 0 0 0 0 0 1 22 22 0 0 0 0 0 0 3 58 24 1 0 0	Burkett, Hayes Totals Returns Allen, Andre Miller, Derrick Totals Field goals	3 123 41.0 53 1 0 3 123 41.0 53 1 0 Punt Kickoff Intercept No Yds Lg No Yds Lg 1 23 23 3 42 20 0 0 0 0 0 0 4 84 30 0 0 0 1 23 23 7 126 30 0 0 0 Other Time Dist Result
Moore, Matthew Totals Returns Bandy, Chase Tutt, Craig Barbee, Nathan Morris, Daune Totals Field goals Kickoffs	2 71 35.5 36 0 0 2 71 35.5 36 0 0 Punt Kickoff Intercept No Yds Lg No Yds Lg No Yds Lg No Yds Lg 0 0 0 1 24 24 0 0 0 0 0 0 1 12 12 0 0 0 0 0 0 0 0 1 0 0 0 0 0 0 1 0 0 0 0 0 1 22 22 0 0 0 0 0 3 58 24 1 0 0 0 0 0 0 58 24 1 0 0 0 0 0 0 0 0 0 0 0 0 0 0 0 0 0 0 0 0 0 0 0 0 0 0 0 0 0 0	Burkett, Hayes Totals Returns Allen, Andre Miller, Derrick Totals Field goals Kickoffs	3 123 41.0 53 1 0 Punt Kickoff Intercept No Yds Lg No Yds Lg No Yds Lg No Yds Lg 1 23 23 3 42 20 0
Moore, Matthew Totals Returns Bandy, Chase Tutt, Craig Barbee, Nathan Morris, Daune Totals Field goals	2 71 35.5 36 0 0 2 71 35.5 36 0 0 Punt Kickoff Intercept No Yds Lg No Yds Lg 0 0 0 1 24 24 0 0 0 0 0 0 1 12 12 0 0 0 0 0 0 0 0 1 0 0 0 0 0 1 22 22 0 0 0 0 0 0 3 58 24 1 0 0	Burkett, Hayes Totals Returns Allen, Andre Miller, Derrick Totals Field goals	3 123 41.0 53 1 0 3 123 41.0 53 1 0 Punt Kickoff Intercept No Yds Lg No Yds Lg 1 23 23 3 42 20 0 0 0 0 0 0 4 84 30 0 0 0 1 23 23 7 126 30 0 0 0 Other Time Dist Result
Moore, Matthew Totals Returns Bandy, Chase Tutt, Craig Barbee, Nathan Morris, Daune Totals Field goals Kickoffs	2 71 35.5 36 0 0 2 71 35.5 36 0 0 Punt Kickoff Intercept No Yds Lg No Yds Lg 0 0 0 1 24 24 0 0 0 0 0 0 1 12 12 0 0 0 0 0 0 0 0 1 0 0 0 0 0 1 22 22 0 0 0 0 0 0 3 58 24 1 0 0 0 0 0 0 5 8 24 1 0 0 0 0 0 0 5 8 0 0 0 0 0 0 0 0 0 0 0 0 0 0 0 0 0 0 0 0 0	Burkett, Hayes Totals Returns Allen, Andre Miller, Derrick Totals Field goals Kickoffs Gruszczynski All-purpose	3 123 41.0 53 1 0 Punt Kickoff Intercept No Yds Lg No Yds Lg No Yds Lg No Yds Lg 1 23 23 3 42 20 0
Moore, Matthew Totals Returns Bandy, Chase Tutt, Craig Barbee, Nathan Morris, Daune Totals Field goals Kickoffs Hernandez, Jose	2 71 35.5 36 0 0 2 71 35.5 36 0 0 Punt Kickoff Intercept No Yds Lg No Yds Lg 0 0 0 1 24 24 0 0 0 0 0 0 1 12 12 0 0 0 0 0 0 0 0 1 0 0 0 0 0 1 22 22 0 0 0 0 0 0 3 58 24 1 0 0 0 0 0 0 5 8 24 1 0 0 0 0 0 0 5 8 24 1 0 0 0 0 0 0 0 0 0 0 0 0 0 0 0 0 0 0 0 0<	Burkett, Hayes Totals Returns Allen, Andre Miller, Derrick Totals Field goals Kickoffs Gruszczynski	3 123 41.0 53 1 0 Punt Kickoff Intercept No Yds Lg No Yds Lg No Yds Lg No Yds Lg 1 23 23 3 42 20 0
Moore, Matthew Totals Returns Bandy, Chase Tutt, Craig Barbee, Nathan Morris, Daune Totals Field goals Kickoffs Hernandez, Jose All-purpose Morris, Daune Tutt, Craig	2 71 35.5 36 0 0 2 71 35.5 36 0 0 Punt Kickoff Intercept No Yds Lg No Yds Lg 0 0 0 1 24 24 0 0 0 0 0 0 1 12 12 0 0 0 0 0 0 0 0 1 0 0 0 0 0 0 1 22 22 0 0 0 0 0 0 3 58 24 1 0 0 0 0 0 0 5 8 24 1 0 0 0 0 0 0 3 58 24 1 0 0 0 0 0 0 0 0 0 0 0 0 0 0 0 0 0 0 0 0 </td <td>Burkett, Hayes Totals Returns Allen, Andre Miller, Derrick Totals Field goals Kickoffs Gruszczynski All-purpose</td> <td>3 123 41.0 53 1 0 Punt Kickoff Intercept No Yds Lg No Yds Lg No Yds Lg No Yds Lg 1 23 23 3 42 20 0</td>	Burkett, Hayes Totals Returns Allen, Andre Miller, Derrick Totals Field goals Kickoffs Gruszczynski All-purpose	3 123 41.0 53 1 0 Punt Kickoff Intercept No Yds Lg No Yds Lg No Yds Lg No Yds Lg 1 23 23 3 42 20 0
Moore, Matthew Totals Returns Bandy, Chase Tutt, Craig Barbee, Nathan Morris, Daune Totals Field goals Kickoffs Hernandez, Jose All-purpose Morris, Daune	2 71 35.5 36 0 0 2 71 35.5 36 0 0 Punt Kickoff Intercept No Yds Lg No Yds Lg No Yds Lg 0 0 0 1 24 24 0 0 0 0 0 0 1 12 12 0 0 0 0 0 0 0 0 1 0 0 0 0 0 0 1 22 22 0 0 0 0 0 0 3 58 24 1 0 0 0 0 0 0 5 24 1 0 0 0 0 0 0 0 0 0 0 0 0 0 0 0 0 0 0 0 0 0 0 0 0 0 0 0 0 0	Burkett, Hayes Totals Returns Allen, Andre Miller, Derrick Totals Field goals Kickoffs Gruszczynski All-purpose Miller, Derrick	3 123 41.0 53 1 0 Punt Kickoff Intercept No Yds Lg No Yds Lg No Yds Lg No Yds Lg 1 23 23 3 42 20 0
Moore, Matthew Totals Returns Bandy, Chase Tutt, Craig Barbee, Nathan Morris, Daune Totals Field goals Kickoffs Hernandez, Jose All-purpose Morris, Daune Tutt, Craig	2 71 35.5 36 0 0 2 71 35.5 36 0 0 Punt Kickoff Intercept No Yds Lg No Yds Lg 0 0 0 1 24 24 0 0 0 0 0 0 1 12 12 0 0 0 0 0 0 0 0 1 0 0 0 0 0 0 1 22 22 0 0 0 0 0 0 3 58 24 1 0 0 0 0 0 0 58 24 1 0 0 0 0 0 0 0 0 0 0 0 0 0 0 0 0 0 0 0 0 0 0 0 0 0 0 0 0 0	Returns Allen, Andre Miller, Derrick Totals Field goals Kickoffs Gruszczynski All-purpose Miller, Derrick Allen, Andre	3 123 41.0 53 1 0 Punt Kickoff Intercept No Yds Lg No Yds Lg No Yds Lg No Yds Lg 1 23 23 3 42 20 0 0 0 0 0 0 4 84 30 0 0 0 1 23 23 7 126 30 0 0 0 0 0 0 4 84 30 0 0 0 0 1 23 23 7 126 30 0 0 0 0 1 23 23 7 126 30 0 0 0 0 1 23 23 7 126 30 0 0 0 0 1 3 173 57.7 1 0 0 0 1 1 1 0 1 0 1 0 1 0 1 0 1 0 1 0 1 0 1 0 <t< td=""></t<>

FUMBLES: Oakland-TEAM 1-0. Houston-Day, Chandler 1-0.



Defensive Statistics (Final) The Automated ScoreBook Oakland vs Houston (Dec 7, 2024 at Chattanooga, TN)



# Oakland	Solo		Total:	Sacks-Yds	TFL-Yds	FF I	FR-Yds	Int-Yds	BrUp	Blks	QBH
15 Barber, Justin	4	2	5.0	-	-	-	-	-	-	-	-
32 Williams, K.	3	4	5.0	-	-	-	-	-	-	-	-
8 Ellison, Caleb	2	4	4.0	=	-	-	-	-	-	-	-
20 Burrell, Ethan	3	1	3.5	-	-	-	-	-	-	-	-
1 Tutt, Craig	2	2	3.0	-	1.0-3	-	-	-	2	-	-
79 Sanders, K.	2	1	2.5	1.0-12	1.5-14	-	-	-	-	-	-
2 Bandy, Chase	2	Ο	2.0	-	-	-	-	-	2	-	-
97 Allen, Taurus	2	0	2.0	-	-	-	-	-	-	-	-
21 Oldham, Dre	1	2	2.0	1.0-7	1.5-9	-	-	-	-	-	-
11 Gainor, Kyrie	1	1	1.5	-	-	-	-	-	-	-	-
31 Daley, Sym	1	1	1.5	1.0-4	1.0-4	-	-	-	-	-	-
O Brown, Mykeal	0	3	1.5	-	-	-	-	-	-	-	-
93 Jackson, T.	1	Ο	1.0	-	-	-	-	-	-	-	-
29 Haynesworth, A.	1	0	1.0	-	-	-	-	-	-	-	-
12 Ligon Jr, Terry	1	0	1.0	-	-	-	-	-	-	-	-
10 Hill, Tamari	0	2	1.0	-	-	-	-	-	-	-	-
3 Ramsey, Gus	0	1	0.5	-	-	-	-	-	1	-	-
23 Barbee, Nathan	0	0	0.0	-	-	-	-	1-0	-	-	-
Totals	26	24	38.0	3.0-23	5.0-30	0	0-0	1-0	5	0	0
											J
# Houston	Solo	Ast	Total:	Sacks-Yds	TFL-Yds		0-0 FR-Yds	1-0 Int-Yds		0 Blks	0 QBH
# Houston 9 Waggener, Owen	Solo 7	Ast 3	Total :		TFL-Yds 2.0-11						J
# Houston9 Waggener, Owen1 Allen, Andre	Solo 7 4	Ast 3	Total : 8.5 5.5	Sacks-Yds	TFL-Yds 2.0-11 0.5-1						J
# Houston 9 Waggener, Owen 1 Allen, Andre 17 Faulkner, Khori	Solo 7 4 3	Ast 3 3 3	Total : 8.5 5.5 4.5	Sacks-Yds	TFL-Yds 2.0-11						J
# Houston 9 Waggener, Owen 1 Allen, Andre 17 Faulkner, Khori 7 Miller, Derrick	Solo 7 4 3 3	Ast 3 3 3 1	Total : 8.5 5.5 4.5 3.5	Sacks-Yds	TFL-Yds 2.0-11 0.5-1						J
 # Houston 9 Waggener, Owen 1 Allen, Andre 17 Faulkner, Khori 7 Miller, Derrick 49 Hagan, Garrett 	Solo 7 4 3 3 2	Ast 3 3 3 1 3	Total : 8.5	Sacks-Yds	TFL-Yds 2.0-11 0.5-1						J
 # Houston 9 Waggener, Owen 1 Allen, Andre 17 Faulkner, Khori 7 Miller, Derrick 49 Hagan, Garrett 0 Shaw, Trayshon 	Solo 7 4 3 3 2 2	Ast 3 3 3 1 3 3	Total : 8.5	Sacks-Yds 1.0-5 - - - -	TFL-Yds 2.0-11 0.5-1 - - -						J
# Houston 9 Waggener, Owen 1 Allen, Andre 17 Faulkner, Khori 7 Miller, Derrick 49 Hagan, Garrett 0 Shaw, Trayshon 6 Donald, Kedrick	Solo 7 4 3 3 2 2 2	Ast 3 3 1 3 3 2	Total : 8.5	Sacks-Yds	TFL-Yds 2.0-11 0.5-1 0.5-5						J
# Houston 9 Waggener, Owen 1 Allen, Andre 17 Faulkner, Khori 7 Miller, Derrick 49 Hagan, Garrett 0 Shaw, Trayshon 6 Donald, Kedrick 2 Yarbrough, D.	Solo 7 4 3 3 2 2 2 1	Ast 3 3 3 1 3 2 4	Total : 8.5	Sacks-Yds 1.0-5 - - - -	TFL-Yds 2.0-11 0.5-1 - - -						J
# Houston 9 Waggener, Owen 1 Allen, Andre 17 Faulkner, Khori 7 Miller, Derrick 49 Hagan, Garrett 0 Shaw, Trayshon 6 Donald, Kedrick 2 Yarbrough, D. 22 Manning, Chase	Solo 7 4 3 3 2 2 2 2 1 2	Ast 3 3 3 1 3 2 4 1	Total: 8.5 5.5 4.5 3.5 3.5 3.0 3.0 2.5	Sacks-Yds 1.0-5 0.5-5	TFL-Yds 2.0-11 0.5-1 - - 0.5-5 1.5-5						J
# Houston 9 Waggener, Owen 1 Allen, Andre 17 Faulkner, Khori 7 Miller, Derrick 49 Hagan, Garrett 0 Shaw, Trayshon 6 Donald, Kedrick 2 Yarbrough, D. 22 Manning, Chase 53 Williams, Tony	Solo 7 4 3 3 2 2 2 1 2	Ast 3 3 3 1 3 2 4 1 3	Total: 8.5 5.5 4.5 3.5 3.5 3.0 3.0 2.5 2.5	Sacks-Yds 1.0-5 0.5-5 - 0.5-4	TFL-Yds 2.0-11 0.5-1 0.5-5						J
# Houston 9 Waggener, Owen 1 Allen, Andre 17 Faulkner, Khori 7 Miller, Derrick 49 Hagan, Garrett 0 Shaw, Trayshon 6 Donald, Kedrick 2 Yarbrough, D. 22 Manning, Chase 53 Williams, Tony 3 James, L.	Solo 7 4 3 3 2 2 2 1 2 1 2	Ast 3 3 3 1 3 2 4 1 3 0	Total: 8.5 5.5 4.5 3.5 3.5 3.0 3.0 2.5 2.5 2.0	Sacks-Yds 1.0-5 0.5-5	TFL-Yds 2.0-11 0.5-1 - - 0.5-5 1.5-5						J
# Houston 9 Waggener, Owen 1 Allen, Andre 17 Faulkner, Khori 7 Miller, Derrick 49 Hagan, Garrett 0 Shaw, Trayshon 6 Donald, Kedrick 2 Yarbrough, D. 22 Manning, Chase 53 Williams, Tony 3 James, L. 14 Jimerson, Jonas	Solo 7 4 3 3 2 2 2 1 2 1 2	Ast 3 3 3 1 3 2 4 1 3 0 1	Total: 8.5 5.5 4.5 3.5 3.5 3.0 2.5 2.5 2.0 1.5	Sacks-Yds 1.0-5 0.5-5 - 0.5-4	TFL-Yds 2.0-11 0.5-1 0.5-5 1.5-5 - 0.5-4 -	FF					J
# Houston 9 Waggener, Owen 1 Allen, Andre 17 Faulkner, Khori 7 Miller, Derrick 49 Hagan, Garrett 0 Shaw, Trayshon 6 Donald, Kedrick 2 Yarbrough, D. 22 Manning, Chase 53 Williams, Tony 3 James, L. 14 Jimerson, Jonas 4 Odle, Brennen	Solo 7 4 3 3 2 2 2 1 2 1 2 1 2	Ast 3 3 3 1 3 2 4 1 3 0 1 0	Total: 8.5 5.5 4.5 3.5 3.5 3.0 2.5 2.5 2.0 1.5 1.0	Sacks-Yds 1.0-5 0.5-5 - 0.5-4	TFL-Yds 2.0-11 0.5-1 - - 0.5-5 1.5-5	FF					J
# Houston 9 Waggener, Owen 1 Allen, Andre 17 Faulkner, Khori 7 Miller, Derrick 49 Hagan, Garrett 0 Shaw, Trayshon 6 Donald, Kedrick 2 Yarbrough, D. 22 Manning, Chase 53 Williams, Tony 3 James, L. 14 Jimerson, Jonas 4 Odle, Brennen 18 Robertson, R.	Solo 7 4 3 3 2 2 2 1 2 1 2 1 1	Ast 3 3 3 1 3 2 4 1 3 0 1 0 0	Total: 8.5 5.5 4.5 3.5 3.5 3.0 2.5 2.5 2.0 1.5 1.0	Sacks-Yds 1.0-5 0.5-5 - 0.5-4	TFL-Yds 2.0-11 0.5-1 0.5-5 1.5-5 - 0.5-4 -	FF	FR-Yds	Int-Yds		Blks	J
# Houston 9 Waggener, Owen 1 Allen, Andre 17 Faulkner, Khori 7 Miller, Derrick 49 Hagan, Garrett 0 Shaw, Trayshon 6 Donald, Kedrick 2 Yarbrough, D. 22 Manning, Chase 53 Williams, Tony 3 James, L. 14 Jimerson, Jonas 4 Odle, Brennen	Solo 7 4 3 3 2 2 2 1 2 1 2 1 2	Ast 3 3 3 1 3 2 4 1 3 0 1 0	Total: 8.5 5.5 4.5 3.5 3.5 3.0 2.5 2.5 2.0 1.5 1.0	Sacks-Yds 1.0-5 0.5-5 - 0.5-4	TFL-Yds 2.0-11 0.5-1 0.5-5 1.5-5 - 0.5-4 -	FF	FR-Yds	Int-Yds		Blks	J



Drive Chart (By Team) (Final) The Automated ScoreBook Oakland vs Houston (Dec 7, 2024 at Chattanooga, TN)



		Drive Started				Drive	e Ended	Consumed	
Team	Qtr	Spot	Time	Obtained	Spot	Time	How lost	PI - Yds	TOP
OAKLAN	1st	O25	11:16	Punt	020	09:21	Punt	4 - (5)	1:55
OAKLAN		001	07:37	Punt	001	05:30	Punt	3 - 0	2:07
OAKLAN		026	04:55	Kickoff	H00	11:55	*TOUCHDOWN	11 - 74	5:00 .
OAKLAN	2nd	O01	08:38	Downs	H00	04:02	*TOUCHDOWN	7 - 99	4:36
OAKLAN		O15	00:57	Kickoff	O23	00:00	End of half	3 - 8	0:57
OAKLAN	3rd	020	12:00	Kickoff	H00	08:12	*TOUCHDOWN	6 - 80	3:48.
OAKLAN		H33	07:02	Downs	H00	05:44	*TOUCHDOWN	5 - 33	1:18.
OAKLAN		O40	03:42	Punt	H00	00:34	*TOUCHDOWN	6 - 60	3:08
OAKLAN	4th	H21	09:04	Kickoff	H00	08:07	*TOUCHDOWN	2 - 21	0:57
OAKLAN		H16	06:17	Downs	H20	04:44	Downs	4 - (4)	1:33.
OAKLAN		O05	02:25	Interception	026	00:00	End of half	4 - 21	2:25

	1st	2nd	3rd	4th	1st	2nd	
Oakland	Qtr	Qtr	Qtr	Qtr	Half	Half	Total
Time of possession	09:03	05:44	08:14	05:01	14:47	13:15	28:02
3rd down conversions	1-4	1-2	2-2	0-1	2-6	2-3	4-9
Average field position	O17	800	O42	H44	O13	049	O33
4th down conversions	0-0	1-1	0-0	0-1	1-1	0-1	1-2

	Drive Started					Drive	Consumed		
Team	Qtr	Spot	Time	Obtained	Spot	Time	How lost	PI - Yds	TOP
HOUSTO	1st	H43	12:00	Kickoff	H47	11:16	Punt	3 - 4	0:44
HOUSTO		H45	09:21	Punt	H46	07:37	Punt	3 - 1	1:44
HOUSTO		O14	05:30	Punt	000	05:01	*TOUCHDOWN	2 - 14	0:29.
HOUSTO	2nd	H10	11:48	Kickoff	001	08:38	Downs	7 - 89	3:10.
HOUSTO		H33	03:56	Kickoff	000	01:03	*TOUCHDOWN	8 - 67	2:53
HOUSTO	3rd	H28	08:03	Kickoff	H33	07:02	Downs	4 - 5	1:01
HOUSTO		H32	05:38	Kickoff	H18	03:42	Punt	3 - (14)	1:56
HOUSTO		H37	00:26	Kickoff	000	09:10	*TOUCHDOWN	8 - 63	3:16.
HOUSTO	4th	H24	07:58	Kickoff	H16	06:17	Downs	4 - (8)	1:41
HOUSTO		H20	04:44	Downs	O37	02:25	Interception	8 - 43	2:19

	1st	2nd	3rd	4th	1st	2nd	
Houston	Qtr	Qtr	Qtr	Qtr	Half	Half	Total
Time of possession	02:57	06:16	03:46	06:59	09:13	10:45	19:58
3rd down conversions	0-2	0-2	0-2	2-5	0-4	2-7	2-11
Average field position	O42	H21	H32	H22	H43	H28	H35
4th down conversions	0-0	1-2	0-1	2-3	1-2	2-4	3-6



Drive Chart (By Quarter) (Final) The Automated ScoreBook Oakland vs Houston (Dec 7, 2024 at Chattanooga, TN)



	Drive Started Drive Ended			e Ended	Consum	ned			
Team	Qtr	Spot	Time	Obtained	Spot	Time	How lost	PI - Yds	TOP
HOUSTO	1st	H43	12:00	Kickoff	H47	11:16	Punt	3 - 4	0:44
OAKLAN		O25	11:16	Punt	O20	09:21	Punt	4 - (5)	1:55
HOUSTO		H45	09:21	Punt	H46	07:37	Punt	3 - 1	1:44
OAKLAN		O01	07:37	Punt	O01	05:30	Punt	3 - 0	2:07
HOUSTO		O14	05:30	Punt	000	05:01	*TOUCHDOWN	2 - 14	0:29 .
OAKLAN		026	04:55	Kickoff	H00	11:55	*TOUCHDOWN	11 - 74	5:00 .
HOUSTO	2nd	H10	11:48	Kickoff	O01	08:38	Downs	7 - 89	3:10 .
OAKLAN		O01	08:38	Downs	H00	04:02	*TOUCHDOWN	7 - 99	4:36
HOUSTO		H33	03:56	Kickoff	000	01:03	*TOUCHDOWN	8 - 67	2:53
OAKLAN		O15	00:57	Kickoff	O23	00:00	End of half	3 - 8	0:57
OAKLAN	3rd	O20	12:00	Kickoff	H00	08:12	*TOUCHDOWN	6 - 80	3:48 .
HOUSTO		H28	08:03	Kickoff	H33	07:02	Downs	4 - 5	1:01
OAKLAN		H33	07:02	Downs	H00	05:44	*TOUCHDOWN	5 - 33	1:18 .
HOUSTO		H32	05:38	Kickoff	H18	03:42	Punt	3 - (14)	1:56
OAKLAN		O40	03:42	Punt	H00	00:34	*TOUCHDOWN	6 - 60	3:08
HOUSTO		H37	00:26	Kickoff	000	09:10	*TOUCHDOWN	8 - 63	3:16.
OAKLAN	4th	H21	09:04	Kickoff	H00	08:07	*TOUCHDOWN	2 - 21	0:57
HOUSTO		H24	07:58	Kickoff	H16	06:17	Downs	4 - (8)	1:41
OAKLAN		H16	06:17	Downs	H20	04:44	Downs	4 - (4)	1:33 .
HOUSTO		H20	04:44	Downs	O37	02:25	Interception	8 - 43	2:19
OAKLAN		O05	02:25	Interception	026	00:00	End of half	4 - 21	2:25



Play-by-Play Summary (1st quarter) Oakland vs Houston (Dec 7, 2024 at Chattanooga, TN)



P1

Χ1

Houston wins toss & will receive; Oakland defends east end zone

Hernandez, Jose kickoff 37 yards to the HOUSTON23, Allen, Andre return 20 yards to the HOUSTON43 (Williams, K.; Hill, Tamari).

- 1-10 Houston 43 Day, Chandler pass incomplete to Allen, Andre.
- 2-10 Houston 43 James, L. rush for 4 yards to the HOUSTON47 (Williams, K., Tutt, Craig).
- 3-6 Houston 47 Day, Chandler pass incomplete to Jimerson, Jonas.
- 4-6 Houston 47 Burkett, Hayes punt 28 yards to the OAKLAND25, out-of-bounds.

3 plays, 4 yards, 0:44

OAKLAND drive start at 11:16.

- 1-10 Oakland 25 Tutt, Craig rush for 2 yards to the OAKLAND27 (Waggener, Owen), PENALTY OAKLAND holding 10 yards to the OAKLAND17.
- 1-18 Oakland 17 1st and 18.
- 1-18 Oakland 17 Creasy, Kyler pass complete to Morris, Daune for loss of 6 yards to the OAKLAND11 (Waggener, Owen).
- 2-24 Oakland 11 Creasy, Kyler pass complete to Tutt, Craig for 14 yards to the OAKLAND25 (Allen, Andre).
- 3-10 Oakland 25 PENALTY OAKLAND false start 5 yards to the OAKLAND20.
- 3-15 Oakland 20 Creasy, Kyler pass incomplete to Hill, Tamari.
- 4-15 Oakland 20 Moore, Matthew punt 35 yards to the HOUSTON45, downed.

4 plays, minus 5 yards, 1:55

HOUSTON drive start at 09:21.

- 1-10 Houston 45 Davis, M. rush for 2 yards to the HOUSTON47 (Ellison, Caleb).
- Houston 47 Day, Chandler pass complete to Day, Canon for 4 yards to the OAKLAND49 (Williams, K.). 2-8
- Oakland 49 PENALTY HOUSTON false start 5 yards to the HOUSTON46.
- 3-9 Houston 46 Timeout Houston, clock 07:58.
- 3-9 Houston 46 Day, Chandler pass incomplete to Allen, Andre.
- 4-9 Houston 46 Burkett, Hayes punt 53 yards to the OAKLAND1, downed.

3 plays, 1 yard, 1:44

OAKLAND drive start at 07:37.

- 1-10 Oakland 01 Morris, Daune rush for 1 yard to the OAKLAND2 (Hagan, Garrett).
- Oakland 02 Morris, Daune rush for 4 yards to the OAKLAND6 (Allen, Andre).
- Oakland 06 TEAM rush for loss of 3 yards to the OAKLAND3, fumble by TEAM recovered by OAKLAND Tutt, Craig at OAKLAND1, Tutt, Craig for no gain to the OAKLAND1 (Yarbrough, D.)
- 4-10 Oakland 01 Moore, Matthew punt 36 yards to the OAKLAND37, Allen, Andre return 23 yards to the OAKLAND14 (Burrell, Ethan).

3 plays, 0 yards, 2:07

HOUSTON drive start at 05:30.

- 1-10 Oakland 14 Day, Chandler rush for 9 yards to the OAKLAND5 (Oldham, Dre; Barber, Justin).
- Oakland 05 Day, Chandler pass complete to Miller, Derrick for 5 yards to the OAKLANDO, 1ST DOWN HOUSTON, TOUCHDOWN, clock 05:01.

Oakland 03 Thomas, Demetri kick attempt good

Houston 7, Oakland 0

2 plays, 14 yards, 0:35

Gruszczynski kickoff 56 yards to the OAKLAND4, Morris, Daune return 22 yards to the OAKLAND26 (Page, Derrick; Faulkner, Khori).

OAKLAND drive start at 04:55.

- 1-10 Oakland 26 Morris, Daune rush for 2 yards to the OAKLAND28 (Allen, Andre; Yarbrough, D.).
- 2-8 Oakland 28 Hill, Tamari rush for 5 yards to the OAKLAND33, out-of-bounds (Waggener, Owen).
- 3-3 Oakland 33 Morris, Daune rush for 1 yard to the OAKLAND34 (Shaw, Trayshon).
- Oakland 34 PENALTY HOUSTON encroachment 5 yards to the OAKLAND39, 1ST DOWN OAKLAND.

1-10 Oakland 39 Hill, Tamari rush for 6 yards to the OAKLAND45 (Williams, Tony).

- Oakland 45 Creasy, Kyler pass incomplete to Morris, Daune, PENALTY OAKLAND ineligible downfield on 2-4 pass 5 yards to the OAKLAND40, NO PLAY.
- 2-9 Oakland 40 Creasy, Kyler pass incomplete to Morris, Daune.
- Creasy, Kyler pass complete to Hill, Tamari for 42 yards to the HOUSTON18, 1ST DOWN 3-9 Oakland 40 P2 OAKLAND.
- 1-10 Houston 18 Tutt, Craig rush for 6 yards to the HOUSTON12 (Waggener, Owen).
- Houston 12 Morris, Daune rush for 4 yards to the HOUSTON8, 1ST DOWN OAKLAND, out-of-bounds (Miller, R3 2-4 Derrick), PENALTY HOUSTON personal foul 4 yards to the HOUSTON4.
- 1-G Houston 04 1st and 4.
- 1-G Houston 04 Tutt, Craig rush for 2 yards to the HOUSTON2 (Yarbrough, D.; Faulkner, Khori).
- 2-G Tutt, Craig rush for 1 yard to the HOUSTON1 (Donald, Kedrick; Waggener, Owen).

END OF 1st QUARTER: Houston 7, Oakland 0

		Time		1st D	owns	5	Conver	sions			
Quarter Summary	Score	Poss	R	Р	Χ	Т	3rd	4th	Rushing	Passing	Penalties
Oakland	0	08:57	1	1	1	3	0-2	0-0	12-29	3-5-0-50	3-20
Houston	7	03:03	0	1	0	1	0-2	0-0	3-15	2-5-0-9	3-14



Quickie Statistics (1st quarter) Oakland vs Houston (Dec 7, 2024 at Chattanooga, TN)



	OAKLAND	HOUSTON
Score	0	7
FIRST DOWNS	3	1
RUSHES-YARDS (NET)	12-29	3-15
PASSING YDS (NET)	50	9
Passes Att-Comp-Int	5-3-0	5-2-0
TOTAL OFFENSE PLAYS-YARDS	17-79	8-24
Fumble Returns-Yards	0-0	0-0
Punt Returns-Yards	0-0	1-23
Kickoff Returns-Yards	1-22	1-20
Interception Returns-Yards	0-0	0-0
Punts (Number-Avg)	2-35.5	2-40.5
Fumbles-Lost	1-0	0-0
Penalties-Yards	3-20	3-14
Possession Time	08:57	03:03
Third-Down Conversions	1 of 4	0 of 2
Fourth-Down Conversions	0 of 0	0 of 0

Oakland		Houston		
Rushing	No. Gain Loss Net TD Lg Avg	Rushing	No. Gain Loss Net TD	<u>Lg Avg</u>
Morris, Daune	5 12 0 12 0 4 2.4	Day, Chandler	1 9 0 9 0	9 9.0
Tutt, Craig	4 11 0 11 0 6 2.8	James, L.	1 4 0 4 0	4 4.0
Hill, Tamari	2 11 0 11 0 6 5.5 1 0 5 -5 0 0 -5.0	Davis, M.	1 2 0 2 0	2 2.0
TEAM	1 0 5 -5 0 0 -5.0			
Passing	C-A-I Yds TD Long Sack	Passing		ng Sack
Creasy, Kyler	3-5-0 50 0 42 0	Day, Chandler	2-5-0 9 1	5 0
Receiving	No. Yards TD Long	Receiving	No. Yards TD Lond	1
Hill, Tamari	1 42 0 42	Miller, Derrick	1 5 1	_
Tutt, Craig	1 14 0 14	Day, Canon	1 4 0	
Morris, Daune	1 -6 0 0	y ,		
Punting	No. Yds Avg Long In20 TB	Punting		In20 TB
Moore, Matthew	2 71 35.5 36 0 0	Burkett, Hayes	2 81 40.5 53	1 0
Dunt Deturne	No. Yards TD Long	Dunt Daturna	No Vordo ID Long	
Punt Returns	No. Yards TD Long	Punt Returns Allen, Andre	No. Yards TD Long	
		Allell, Allule	1 23 0 23	
Kick Returns	No. Yards TD Long	Kick Returns	No. Yards TD Long	
Morris, Daune	1 22 0 22	Allen, Andre	1 20 0 20	
Tackles	UA-A Total Sacks TFL	Tackles	UA-A Total Sacks	TFL_
Williams, K.	1-2 2.0 0.0 0.0	Waggener, Owen	4-1 4.5 0.0	1.0
Ellison, Caleb	1-0 1.0 0.0 0.0	Allen, Andre	2-1 2.5 0.0	0.0
Burrell, Ethan	1-0 1.0 0.0 0.0	Yarbrough, D.	1-2 2.0 0.0	1.0
Barber, Justin	0-1 0.5 0.0 0.0	Hagan, Garrett	1-0 1.0 0.0	0.0
Qtr Time				
Qti iiiie	Scoring Play			V-H



Play-by-Play Summary (2nd quarter) Oakland vs Houston (Dec 7, 2024 at Chattanooga, TN)



3-G Houston 01 Start of 2nd quarter, clock 12:00.						
3-G Houston 01 Morris, Daune rush for 1 yard to the HOUSTONO, TOUCHDOWN, clock 11:55.						
1-G Houston 03 Hernandez, Jose kick attempt failed.						
Houston 7, Oakland 6						
11 plays, 74 yards, 5:07						
Hernandez, Jose kickoff 44 yards to the HOUSTON16, Allen, Andre return 3 yards to the						
HOUSTON19 (Hill, Tamari; Tutt, Craig), PENALTY HOUSTON illegal block 9 yards to the						
HOUSTON 10, 1st and 10, HOUSTON ball on HOUSTON10.						
HOUSTON drive start at 11:48.						
1-10 Houston 10 James, L. rush for 7 yards to the HOUSTON17 (Tutt, Craig).	Б0					
2-3 Houston 17 James, L. rush for 4 yards to the HOUSTON21, 1ST DOWN HOUSTON (Barber, Justin).	R2 P3					
1-10 Houston 21 Day, Chandler pass complete to Miller, Derrick for 78 yards to the OAKLAND1, 1ST DOWN HOUSTON (Gainor, Kyrie).	Р3					
1-G Oakland 01 Day, Chandler rush for no gain to the OAKLAND1 (Ellison, Caleb; Ramsey, Gus).						
2-G Oakland 01 PENALTY HOUSTON false start 5 yards to the OAKLAND6.						
2-G Oakland 06 Day, Chandler pass incomplete to Allen, Andre.						
3-G Oakland 06 James, L. rush for 5 yards to the OAKLAND1 (Ellison, Caleb).						
4-G Oakland 01 James, L. rush for no gain to the OAKLAND1 (Allen, Taurus).						
7 plays, 89 yards, 3:10						
OAKLAND drive start at 08:38.						
1-10 Oakland 01 Morris, Daune rush for 7 yards to the OAKLAND8 (Miller, Derrick).						
2-3 Oakland 08 Morris, Daune rush for 14 yards to the OAKLAND22, 1ST DOWN OAKLAND (Allen, Andre).	R4					
1-10 Oakland 22 Morris, Daune rush for 4 yards to the OAKLAND26 (Donald, Kedrick; Faulkner, Khori),						
PENALTY OAKLAND holding 10 yards to the OAKLAND12, NO PLAY, PENALTY HOUSTON personal foul						
15 yards to the OAKLAND27, NO PLAY.						
1-5 Oakland 27 Tutt, Craig rush for 3 yards to the OAKLAND30 (Yarbrough, D.; Faulkner, Khori).						
2-2 Oakland 30 Tutt, Craig rush for 1 yard to the OAKLAND31 (Donald, Kedrick).						
3-1 Oakland 31 Creasy, Kyler pass complete to Morris, Daune for loss of 1 yard to the OAKLAND30 (Allen,						
Andre; Yarbrough, D.).						
4-2 Oakland 30 Timeout Houston, clock 04: 47.						
4-2 Oakland 30 Timeout Oakland, clock 04:47.						
4-2 Oakland 30 Timeout Oakland, clock 04:47. 4-2 Oakland 30 Morris, Daune rush for 3 yards to the OAKLAND33, 1ST DOWN OAKLAND (Manning, Chase).	R5					
 4-2 Oakland 30 Morris, Daune rush for 3 yards to the OAKLAND33, 1ST DOWN OAKLAND (Manning, Chase). 1-10 Oakland 33 Morris, Daune rush for 67 yards to the HOUSTONO, 1ST DOWN OAKLAND, TOUCHDOWN, clock 04:02. 	R6					
1-10 Oakland 33 Morris, Dadrie rusi 110 07 yards to the 1100310Nd, 131 DOWN OAKLAND, 100cHDOWN, clock 04.02. 1-G Houston 03 Creasy, Kyler pass attempt to Bandy, Chase good.	KO					
Oakland 14, Houston 7						
7 plays, 99 yards, 4:42						
Hernandez, Jose kickoff 46 yards to the HOUSTON14, Allen, Andre return 19 yards to the						
HOUSTON33 (Daley, Sym; Brown, Mykeal).						
HOUSTON drive start at 03:56.						
1-10 Houston 33 Day, Chandler pass complete to Miller, Derrick for 4 yards to the HOUSTON37 (Bandy,						

- 1-10 Houston 33 Day, Chandler pass complete to Miller, Derrick for 4 yards to the HOUSTON37 (Bandy, Chase), PENALTY HOUSTON illegal block 10 yards to the HOUSTON23, NO PLAY.
- Day, Chandler rush for 6 yards to the HOUSTON29 (Burrell, Ethan). 1-20 Houston 23
- Day, Chandler pass complete to Day, Canon for 15 yards to the HOUSTON44, 1ST DOWN HOUSTONX5 2-14 Houston 29 (Bandy, Chase), PENALTY OAKLAND face mask 15 yards to the OAKLAND41, 1ST DOWN HOUSTON.
- 1-10 Oakland 41
- 1-10 Oakland 41 James, L. rush for 1 yard to the OAKLAND40 (Ellison, Caleb; Burrell, Ethan).
- Day, Chandler pass complete to Allen, Andre for 11 yards to the OAKLAND29, 1ST DOWN Р6 2-9 Oakland 40 HOUSTON, out-of-bounds.
- 1-10 Oakland 29 Day, Chandler pass complete to Miller, Derrick for loss of 5 yards to the OAKLAND34, Allen, Andre for 7 yards to the OAKLAND27 (Williams, K.).
- 2-8 Oakland 27 Day, Chandler pass incomplete to Miller, Derrick (Bandy, Chase).
- Oakland 27 3-8 Timeout Oakland, clock 01:18.
- 3-8 Oakland 27 Day, Chandler pass incomplete to Miller, Derrick (Bandy, Chase).
- 4-8 Oakland 27 Day, Chandler pass complete to Allen, Andre for 27 yards to the OAKLANDO, 1ST DOWN P7 HOUSTON, TOUCHDOWN, clock 01:03.
- Oakland 03 Thomas, Demetri kick attempt good.

Houston 14, Oakland 14

8 plays, 67 yards, 3:56

Gruszczynski kickoff 57 yards to the OAKLAND3, Tutt, Craig return 12 yards to the OAKLAND15 (Robertson, R.).

- 1-10 Oakland 15 Clock 00:57.
- 1-10 Oakland 15 Tutt, Craig rush for 2 yards to the OAKLAND17 (Faulkner, Khori).
- Oakland 17 Creasy, Kyler pass incomplete to Morris, Daune.
- Oakland 17 Creasy, Kyler pass incomplete to Tutt, Craig, PENALTY HOUSTON pass interference 15 yards X7 to the OAKLAND32, 1ST DOWN OAKLAND, NO PLAY.
- 1-10 Oakland 32 Creasy, Kyler sacked for loss of 9 yards to the OAKLAND23 (Donald, Kedrick; Williams, Tony).

End of half, clock 00:00.



Play-by-Play Summary (2nd quarter) Oakland vs Houston (Dec 7, 2024 at Chattanooga, TN)



3 plays, 8 yards, 1:03

		Time		1st D	owns	S	Conver	rsions			
Quarter Summary	Score	Poss	R	Р	Χ	Т	3rd	4th	Rushing	Passing	Penalties
Oakland	14	04:54	3	0	1	4	1-2	1-1	9-89	1-2-0-(-1)	2-25
Houston	7	03:10	1	4	1	6	0-2	1-2	7-23	5-8-0-133	5-54



Quickie Statistics (Halftime) Oakland vs Houston (Dec 7, 2024 at Chattanooga, TN)



	OAKLAND	HOUSTON
Score	14	14
FIRST DOWNS	7	7
RUSHES-YARDS (NET)	21-118	10-38
PASSING YDS (NET)	49	142
Passes Att-Comp-Int	7-4-0	13-7-0
TOTAL OFFENSE PLAYS-YARDS	28-167	23-180
Fumble Returns-Yards	0-0	0-0
Punt Returns-Yards	0-0	1-23
Kickoff Returns-Yards	2-34	3-42
Interception Returns-Yards	0-0	0-0
Punts (Number-Avg)	2-35.5	2-40.5
Fumbles-Lost	1-0	0-0
Penalties-Yards	5-45	8-68
Possession Time	13:51	06:13
Third-Down Conversions	2 of 6	0 of 4
Fourth-Down Conversions	1 of 1	1 of 2

Oakland		Houston		
Rushing Morris, Daune	No. Gain Loss Net TD Lg Avg 10 104 0 104 2 67 10.4	Rushing James, L.	No. Gain Loss Net TD 6 21 0 21 0	<u>Lg Avg</u> 7 3.5
Tutt, Craig	7 17 0 17 0 6 2.4	Day, Chandler	3 15 0 15 0	7 3.5 9 5.0
Hill, Tamari	2 11 0 11 0 6 5.5	Davis, M.	1 2 0 2 0	2 2.0
TEAM	1 0 5 -5 0 0 -5.0			
Passing	C-A-I Yds TD Long Sack	Passing	C-A-I Yds TD Lo	na Sack
Creasy, Kyler	4-7-0 49 0 42 1	Day, Chandler	7-13-0 142 2	78 0
Receiving	No. Yards TD Long	Receiving	No. Yards TD Long	7
Morris, Daune	2 -7 0 0	Miller, Derrick	3 78 1 78	_
Hill, Tamari	1 42 0 42	Allen, Andre	2 45 1 27	
Tutt, Craig	1 14 0 14	Day, Canon	2 19 0 15	
Dunting	No Vdo Ava Long In20 TD	Dunting	No Vdo Ava Long	Ingo TD
Punting Moore, Matthew	No. Yds Avg Long In20 TB 2 71 35.5 36 0 0	<u>Punting</u> Burkett, Hayes	No. Yds Avg Long 2 81 40.5 53	1 0
woore, wattriew	2 71 33.5 30 0 0	burkett, Hayes	2 81 40.5 55	1 0
Punt Returns	No. Yards TD Long	Punt Returns	No. Yards TD Long	L
		Allen, Andre	1 23 0 23	}
Kick Returns	No. Yards TD Long	Kick Returns	No. Yards TD Long	İ
Tutt, Craig	1 12 0 12	Allen, Andre	3 42 0 20)
Morris, Daune	1 22 0 22			
Tackles	UA-A Total Sacks TFL	Tackles	UA-A Total Sacks	TFL
Williams, K.	2-2 3.0 0.0 0.0	Waggener, Owen	4-1 4.5 0.0	1.0
Ellison, Caleb	2-2 3.0 0.0 0.0	Allen, Andre	3-2 4.0 0.0	0.5
Burrell, Ethan	2-1 2.5 0.0 0.0	Yarbrough, D.	1-4 3.0 0.0	1.5
Tutt, Craig	1-2 2.0 0.0 0.0	Faulkner, Khori	1-3 2.5 0.0	0.0
Otr Time	Scoring Play			V-H
1st 05:01	HOUSTON - Miller, Derrick 5 yd pass from Day, Chand			0 - 7
2nd 11:55	OAKLAND - Morris, Daune 1 yd run (He			6 - 7
$04 \cdot 02$	OAKLAND - Morris Daune 67 vd run (Bandy Chase no	ass from Creasy Kyler) 7-00	4.42	14 - 7

Qtr	Time	Scoring Play	V-H
1st	05:01	HOUSTON - Miller, Derrick 5 yd pass from Day, Chandler (Thomas, Demetri kick), 2-14 0:35	0 - 7
2nd	11:55	OAKLAND - Morris, Daune 1 yd run (Hernandez, Jose kick failed), 11-74 5:07	6 - 7
	04:02	OAKLAND - Morris, Daune 67 yd run (Bandy, Chase pass from Creasy, Kyler), 7-99 4:42	14 - 7
	01:03	HOUSTON - Allen, Andre 27 yd pass from Day, Chandler (Thomas, Demetri kick), 8-67 0:00	14 - 14



Play-by-Play Summary (3rd quarter) Oakland vs Houston (Dec 7, 2024 at Chattanooga, TN)



R8

Р9

R10

R12

Start of 3rd quarter, clock 12:00, HOUSTON ball on HOUSTON40.

Gruszczynski kickoff 60 yards to the OAKLANDO, touchback.

OAKLAND drive start at 12:00.

- 1-10 Oakland 20 Tutt, Craig rush for 6 yards to the OAKLAND26 (Waggener, Owen; Hagan, Garrett).
- 2-4 Oakland 26 Tutt, Craig rush for 3 yards to the OAKLAND29 (Williams, Tony; Allen, Andre).
- 3-1 Oakland 29 Creasy, Kyler rush for 3 yards to the OAKLAND32, 1ST DOWN OAKLAND (Donald, Kedrick).
- 1-10 Oakland 32 Morris, Daune rush for 14 yards to the OAKLAND46 (Shaw, Trayshon; Manning, Chase), PENALTY OAKLAND illegal block 10 yards to the OAKLAND36.
- 1-6 Oakland 36 1st and 6.
- 1-6 Oakland 36 Creasy, Kyler pass complete to Bandy, Chase for 62 yards to the HOUSTON2, 1ST DOWN OAKLAND (Manning, Chase).
- 1-G Houston 02 Hill, Tamari rush for 2 yards to the HOUSTONO, TOUCHDOWN, clock 08:12.
- 1-G Houston 03 Hernandez, Jose kick attempt good.

Oakland 21, Houston 14

6 plays, 80 yards, 3:57

Hernandez, Jose kickoff 55 yards to the HOUSTON5, Miller, Derrick return 23 yards to the HOUSTON28 (Haynesworth, A.).

HOUSTON drive start at 08:03.

- 1-10 Houston 28 Day, Chandler pass incomplete to Allen, Andre.
- 2-10 Houston 28 Day, Chandler pass incomplete to Miller, Derrick (Tutt, Craig).
- 3-10 Houston 28 Day, Chandler pass complete to Davis, M. for 8 yards to the HOUSTON36 (Williams, K.; Ellison, Caleb).
- 4-2 Houston 36 Timeout Houston, clock 07:07.
- 4-2 Houston 36 James, L. rush for loss of 3 yards to the HOUSTON33 (Tutt, Craig).

4 plays, 5 yards, 1:01

OAKLAND drive start at 07:02.

- 1-10 Houston 33 Tutt, Craig rush for 10 yards to the HOUSTON23, 1ST DOWN OAKLAND (Hagan, Garrett).
- 1-10 Houston 23 Tutt, Craig rush for 1 yard to the HOUSTON22 (Shaw, Trayshon; Hagan, Garrett).
- 2-9 Houston 22 Morris, Daune rush for 12 yards to the HOUSTON10, clock 05:58, PENALTY OAKLAND holding 10 yards to the HOUSTON20.
- 2-7 Houston 20 Morris, Daune rush for 14 yards to the HOUSTON6, 1ST DOWN OAKLAND, out-of-bounds (James, R11 L.), PENALTY HOUSTON unsportsmanlike conduct 3 yards to the HOUSTON3.
- 1-G Houston 03 1st and 3.
- 1-G Houston 03 Morris, Daune rush for 3 yards to the HOUSTONO, TOUCHDOWN, clock 05:44.

Unsportmanlike Conduct against Oakland enforced on kickoff.

1-G Houston 03 Hernandez, Jose kick attempt good.

Oakland 28, Houston 14

1-G Oakland 40 PENALTY OAKLAND unsportsmanlike conduct (Morris, Daune) 15 yards to the OAKLAND25.

5 plays, 33 yards, 1:24

Hernandez, Jose kickoff 55 yards to the HOUSTON20, Miller, Derrick return 12 yards to the HOUSTON32 (Gainor, Kyrie; Brown, Mykeal).

HOUSTON drive start at 05:38.

- 1-10 Houston 32 PENALTY HOUSTON false start 5 yards to the HOUSTON27.
- 1-15 Houston 27 Day, Chandler rush for 3 yards to the HOUSTON30 (Sanders, K.).
- 2-12 Houston 30 James, L. rush for no gain to the HOUSTON30 (Barber, Justin; Ellison, Caleb).
- 3-12 Houston 30 Day, Chandler sacked for loss of 12 yards to the HOUSTON18 (Sanders, K.).
- 4-24 Houston 18 Burkett, Hayes punt 42 yards to the OAKLAND40, downed.

3 plays, minus 14 yards, 1:56

OAKLAND drive start at 03:42.

- 1-10 Oakland 40 Tutt, Craig rush for 6 yards to the OAKLAND46 (Shaw, Trayshon; Miller, Derrick).
- 2-4 Oakland 46 Tutt, Craig rush for 3 yards to the OAKLAND49 (Faulkner, Khori).
- 3-1 Oakland 49 Creasy, Kyler rush for 2 yards to the HOUSTON49, 1ST DOWN OAKLAND (Waggener, Owen).
- 1-10 Houston 49 Tutt, Craig rush for 4 yards to the HOUSTON45 (Williams, Tony; Waggener, Owen).
- 2-6 Houston 45 Creasy, Kyler pass incomplete to Morris, Daune, PENALTY HOUSTON holding 10 yards to the X13 HOUSTON35, 1ST DOWN OAKLAND, NO PLAY.
- 1-10 Houston 35 Tutt, Craig rush for 13 yards to the HOUSTON22, 1ST DOWN OAKLAND, out-of-bounds (Miller, Derrick).
- 1-10 Houston 22 Hill, Tamari rush for 22 yards to the HOUSTONO, 1ST DOWN OAKLAND, TOUCHDOWN, clock 00:34. R15
- 1-G Houston 03 Hernandez, Jose kick attempt good.

Oakland 35, Houston 14

6 plays, 60 yards, 3:16

Hernandez, Jose kickoff 53 yards to the HOUSTON7, Miller, Derrick return 30 yards to the HOUSTON37 (Ligon Jr, Terry).

HOUSTON drive start at 00:26.

- 1-10 Houston 37 Day, Chandler pass complete to Miller, Derrick for 4 yards to the HOUSTON41, PENALTY HOUSTON holding 10 yards to the HOUSTON27, NO PLAY.
- 1-20 Houston 27 Day, Chandler pass complete to Allen, Andre for 13 yards to the HOUSTON40 (Barber, Justin).

END OF 3rd QUARTER: Oakland 35, Houston 14



Play-by-Play Summary (3rd quarter) Oakland vs Houston (Dec 7, 2024 at Chattanooga, TN)



		Time		1st D	owns	3	Conversi	ons			
Quarter Summary	Score	Poss	R	Ρ	Χ	Т	3rd 4	4th	Rushing	Passing	Penalties
Oakland	21	08:37	6	1	1	8	2-2 (0-0	16-118	1-1-0-62	3-35
Houston	0	03:23	0	0	0	0	0-2	D-1	4-(-12)	2-4-0-21	4-28



Quickie Statistics (3rd quarter) Oakland vs Houston (Dec 7, 2024 at Chattanooga, TN)



OAKLAND	HOUSTON
35	14
15	7
37-236	14-26
111	163
8-5-0	17-9-0
45-347	31-189
0-0	0-0
0-0	1-23
2-34	6-107
0-0	0-0
2-35.5	3-41.0
1-0	0-0
8-80	12-96
22:28	13:32
4 of 8	0 of 6
1 of 1	1 of 3
	35 15 37-236 111 8-5-0 45-347 0-0 2-34 0-0 2-35.5 1-0 8-80 22:28 4 of 8

Morris, Daune 14 Tutt, Craig 15 Hill, Tamari 4		Houston Rushing James, L. Day, Chandler Davis, M.	No. Gain Loss Net 8 21 3 18 5 18 12 6 1 2 0 2	0 7 2.2 0 9 1.2
Passing (Creasy, Kyler !	C-A-I Yds TD Long Sack 5-8-0 111 0 62 1	Passing Day, Chandler		D Long Sack 2 78 1
Receiving No Morris, Daune Bandy, Chase Hill, Tamari Tutt, Craig	O. Yards TD Long 2 -7 0 0 1 62 0 62 1 42 0 42 1 14 0 14	Receiving Miller, Derrick Allen, Andre Day, Canon Davis, M.	No. Yards TD 3 78 1 3 58 1 2 19 0 1 8 0	<u>Long</u> 78 27 15 8
Punting No Moore, Matthew 2	. Yds Avg Long In20 TB 2 71 35.5 36 0 0	Punting Burkett, Hayes	No. Yds Avg Lo 3 123 41.0	ong In20 TB 53 1 0
Punt Returns No	o. Yards TD Long	Punt Returns Allen, Andre	No. Yards TD 1 23 0	Long 23
Kick Returns No Tutt, Craig Morris, Daune	o. Yards TD Long 1 12 0 12 1 22 0 22	Kick Returns Allen, Andre Miller, Derrick	No. Yards TD 3 42 0 3 65 0	Long 20 30
Ellison, Caleb 2- Williams, K. 2- Tutt, Craig 2-	A-A Total Sacks TFL -4 4.0 0.0 0.0 -3 3.5 0.0 0.0 -2 3.0 0.0 1.0 -2 3.0 0.0 0.0	Tackles Waggener, Owen Allen, Andre Miller, Derrick Faulkner, Khori	3-3 4.5 0 3-1 3.5 0	S TFL .0 1.0 .0 0.5 .0 0.0 .0 0.0
1st 05:01 H0US 2nd 11:55 OAK 04:02 OAKL 01:03 H0US 3rd 08:12 OAK 05:44 OAK	ring Play STON - Miller, Derrick 5 yd pass from Day, Chand LAND - Morris, Daune 1 yd run (Her AND - Morris, Daune 67 yd run (Bandy, Chase pa STON - Allen, Andre 27 yd pass from Day, Chandl LAND - Hill, Tamari 2 yd run (Herna LAND - Morris, Daune 3 yd run (Her LAND - Hill, Tamari 22 yd run (Herr	rnandez, Jose kick fa ass from Creasy, Kyler), 7-99 ler (Thomas, Demetri kick), 8 andez, Jose kick), 6-8 rnandez, Jose kick), !	iled), 11-74 5:07 4:42 -67 3:56 30 3:57 5-33 1:24	V-H 0 - 7 6 - 7 14 - 7 14 - 14 21 - 14 28 - 14 35 - 14



Play-by-Play Summary (4th quarter) Oakland vs Houston (Dec 7, 2024 at Chattanooga, TN)



2-7	Houston 40	Start of 4th quarter, clock 12:00.
-----	------------	------------------------------------

- 2-7 Houston 40 Day, Chandler pass incomplete to Miller, Derrick.
- 3-7 Houston 40 Day, Chandler pass complete to Allen, Andre for 4 yards to the HOUSTON44 (Williams, K.).
- 4-3 Houston 44 PENALTY HOUSTON false start 5 yards to the HOUSTON39.
- 4-8 Houston 39 Timeout Houston, clock 10:55.
- 4-8 Houston 39 Day, Chandler pass complete to Miller, Derrick for 22 yards to the OAKLAND39, 1ST DOWN P8 HOUSTON (Barber, Justin).
- 1-10 Oakland 39 Day, Chandler rush for 11 yards to the OAKLAND28, 1ST DOWN HOUSTON (Allen, Taurus). R9
- 1-10 Oakland 28 Day, Chandler sacked for loss of 7 yards to the OAKLAND35 (Oldham, Dre).
- 2-17 Oakland 35 Day, Chandler pass complete to Allen, Andre for 16 yards to the OAKLAND19 (Barber, Justin).
- 3-1 Oakland 19 Day, Chandler pass complete to Miller, Derrick for 19 yards to the OAKLANDO, 1ST DOWN P10 HOUSTON, TOUCHDOWN, clock 09:10.
- 1-G Oakland 03 Thomas, Demetri kick attempt failed.

Oakland 35, Houston 20

1-G Houston 40 PENALTY HOUSTON encroachment 5 yards to the HOUSTON35

8 plays, 63 yards, 3:22

Gruszczynski kickoff 10 yards to the HOUSTON45, on-side kick, recovered by OAKLAND Bandy, Chase on HOUSTON45, Bandy, Chase return 24 yards to the HOUSTON21.

OAKLAND drive start at 09:04.

- 1-10 Houston 21 Morris, Daune rush for no gain to the HOUSTON21 (Shaw, Trayshon).
- 2-10 Houston 21 Timeout Oakland, clock 08:14.
- 2-10 Houston 21 Tutt, Craig rush for 21 yards to the HOUSTONO, 1ST DOWN OAKLAND, TOUCHDOWN, clock 08:07. R16 Unsportmanlike conduct against Oakland enforced on kickoff.
 - 1-G Houston 03 Hernandez, Jose kick attempt good.

Oakland 42, Houston 20

1-G Oakland 40 PENALTY OAKLAND unsportsmanlike conduct (Tutt, Craig) 15 yards to the OAKLAND25.

2 plays, 21 yards, 1:06

Hernandez, Jose kickoff 55 yards to the HOUSTON20, Miller, Derrick return 19 yards to the HOUSTON39 (Brown, Mykeal; Williams, K.), PENALTY HOUSTON illegal block 15 yards to the HOUSTON24, 1st and 10, HOUSTON ball on HOUSTON24.

HOUSTON drive start at 07:58.

- 1-10 Houston 24 Day, Chandler pass incomplete to Allen, Andre.
- 2-10 Houston 24 Day, Chandler rush for 1 yard to the HOUSTON25 (Jackson, T.).
- 3-9 Houston 25 Day, Chandler rush for loss of 8 yards to the HOUSTON17, fumble by Day, Chandler recovered by HOUSTON Day, Chandler at HOUSTON18, Day, Chandler for 3 yards to the HOUSTON21 (Sanders, K.; Oldham, Dre).
- 4-13 Houston 21 PENALTY HOUSTON false start 5 yards to the HOUSTON16.
- 4-18 Houston 16 Day, Chandler pass incomplete to James, L. (Tutt, Craig).

4 plays, minus 8 yards, 1:41

OAKLAND drive start at 06:17.

- 1-10 Houston 16 Morris, Daune rush for loss of 2 yards to the HOUSTON18 (Odle, Brennen).
- 2-12 Houston 18 Morris, Daune rush for 18 yards to the HOUSTONO, clock 05:30, PENALTY OAKLAND holding off-setting, PENALTY HOUSTON personal foul off-setting, NO PLAY.
- 2-12 Houston 18 Hill, Tamari rush for 3 yards to the HOUSTON15 (Waggener, Owen), PENALTY OAKLAND personal foul off-setting, PENALTY HOUSTON personal foul off-setting.
- 3-9 Houston 15 Creasy, Kyler pass incomplete to Brown, Mykeal.
- 4-9 Houston 15 Creasy, Kyler sacked for loss of 5 yards to the HOUSTON20 (Waggener, Owen).

4 plays, minus 4 yards, 1:33

1-10 Houston 20 PENALTY HOUSTON unsportsmanlike conduct off-setting, PENALTY OAKLAND unsportsmanlike conduct off-setting, NO PLAY.

HOUSTON drive start at 04:44.

- 1-10 Houston 20 Day, Chandler pass incomplete to James, L..
- 2-10 Houston 20 Day, Chandler pass incomplete to Miller, Derrick (Ramsey, Gus).

Penalties on 17 on both teams; Oakland's Morris disqualified.

- 3-10 Houston 20 Day, Chandler sacked for loss of 4 yards to the HOUSTON16 (Daley, Sym).
- 4-14 Houston 16 Day, Chandler pass complete to James, L. for 17 yards to the HOUSTON33, 1ST DOWN HOUSTON P11 (Bandy, Chase).
- 1-10 Houston 33 Day, Chandler pass incomplete to Day, Canon.
- 2-10 Houston 33 Day, Chandler pass complete to Day, Canon for 8 yards to the HOUSTON41 (Burrell, Ethan).
- 3-2 Houston 41 Day, Chandler pass complete to Brown, Connor for 7 yards to the HOUSTON48, 1ST DOWN X13 HOUSTON, PENALTY OAKLAND unsportsmanlike conduct 15 yards to the OAKLAND37, 1ST DOWN HOUSTON.
- 1-10 Oakland 37 1st and 10.
- 1-10 Oakland 37 Day, Chandler pass intercepted by Barbee, Nathan at the OAKLAND5, Barbee, Nathan return 0 yards to the OAKLAND5 (Allen, Andre).

8 plays, 43 yards, 2:19

OAKLAND drive start at 02:25.

1-10 Oakland 05 Haynesworth, A. rush for 8 yards to the OAKLAND13 (James, L.).



Houston

Play-by-Play Summary (4th quarter) Oakland vs Houston (Dec 7, 2024 at Chattanooga, TN)



2-2 Oakland 13 Smotherman, B. rush for 6 yards to the OAKLAND19, 1ST DOWN OAKLAND (Jimerson, Jonas; Hagan, Garrett).

R17

1-10 Oakland 19 Hill, Tamari rush for 6 yards to the OAKLAND25 (Jimerson, Jonas).

2-4 Oakland 25 Millsap, Will rush for 1 yard to the OAKLAND26 (Faulkner, Khori). End of game, clock 00:00.

6 06:56

4 plays, 21 yards, 2:25 FINAL SCORE: Oakland 42, Houston 20

		Time		1st D	owns	;	Convers	ions			
Quarter Summary	Score	Poss	R	Р	Χ	Т	3rd	4th	Rushing	Passing	Penalties
Oakland	7	05:04	2	0	0	2	0-1	0-1	9-38	0-1-0-0	2-30

2-5

2-3

5-(-3)

7-14-1-93

4-30

1 6



Quickie Statistics (4th quarter) Oakland vs Houston (Dec 7, 2024 at Chattanooga, TN)



	OAKLAND	HOUSTON
Score	42	20
FIRST DOWNS	17	13
RUSHES-YARDS (NET)	46-274	19-23
PASSING YDS (NET)	111	256
Passes Att-Comp-Int	9-5-0	31-16-1
TOTAL OFFENSE PLAYS-YARDS	55-385	50-279
Fumble Returns-Yards	0-0	0-0
Punt Returns-Yards	0-0	1-23
Kickoff Returns-Yards	3-58	7-126
Interception Returns-Yards	1-0	0-0
Punts (Number-Avg)	2-35.5	3-41.0
Fumbles-Lost	1-0	1-0
Penalties-Yards	10-110	16-126
Possession Time	27:32	20:28
Third-Down Conversions	4 of 9	2 of 11
Fourth-Down Conversions	1 of 2	3 of 6

Oakland		Houston		
Rushing	No. Gain Loss Net TD Lg Avg	Rushing	No. Gain Loss Ne	et TD Lg Avg
Morris, Daune	16 147 2 145 3 67 9.1	James, L.	8 21 3 1	8 0 7 2.2
Tutt, Craig	16 84 0 84 1 21 5.2	Day, Chandler	10 33 30	3 0 11 0.3
Hill, Tamari	6 44 0 44 2 22 7.3	Davis, M.		2 0 2 2.0
Haynesworth, A.	1 8 0 8 0 8 8.0			
		.	O A I VI -	FD 1 C 1
Passing	<u>C-A-I Yds TD Long Sack</u> 5-9-0 111 0 62 2	Passing		TD Long Sack 3 78 3
Creasy, Kyler	5-9-0 111 0 62 2	Day, Chandler	16-31-1 256	3 78 3
Receiving	No. Yards TD Long	Receiving	No. Yards TD	Long
Morris, Daune	2 -7 0 0	Miller, Derrick	5 119 2	78
Bandy, Chase	1 62 0 62	Allen, Andre	5 78 1	27
Hill, Tamari	1 42 0 42	Day, Canon	3 27 0	15
Tutt, Craig	1 14 0 14	James, L.	1 17 0	17
Punting	No. Yds Avg Long In20 TB	Punting	No. Yds Avg L	ong In20 TB
Moore, Matthew	2 71 35.5 36 0 0	Burkett, Hayes	3 123 41.0	53 1 0
Punt Returns	No. Yards TD Long	Punt Returns	No. Yards TD	<u>Long</u>
		Allen, Andre	1 23 0	23
Kick Returns	No. Yards TD Long	Kick Returns	No. Yards TD	Long
Morris, Daune	1 22 0 22	Miller, Derrick	4 84 0	30
Tutt, Craig	1 12 0 12	Allen, Andre	3 42 0	20
Tackles	UA-A Total Sacks TFL	Tackles	UA-A Total Sad	cks TFL
Barber, Justin	4-2 5.0 0.0 0.0	Waggener, Owen		1.0 2.0
Williams, K.	3-4 5.0 0.0 0.0	Allen, Andre	4-3 5.5	0.0 0.5
Ellison, Caleb	2-4 4.0 0.0 0.0	Faulkner, Khori		0.0 0.0
Burrell, Ethan	3-1 3.5 0.0 0.0	Miller, Derrick	3-1 3.5	0.0 0.0
Qtr Time	Scoring Play			V-H
1st 05:01	HOUSTON - Miller, Derrick 5 yd pass from Day, Chand	ller (Thomas Demetri kick)	P-14 0:35	0 - 7
2nd 11:55	OAKLAND - Morris, Daune 1 yd run (Hei			6 - 7
04:02	OAKLAND - Morris, Daune 67 yd run (Bandy, Chase pa			14 - 7
01:03	HOUSTON - Allen, Andre 27 yd pass from Day, Chand			14 - 14
3rd 08:12	OAKLAND - Hill, Tamari 2 yd run (Herna			21 - 14
05:44	OAKLAND - Morris, Daune 3 yd run (He			28 - 14
00:34	OAKLAND - Hill, Tamari 22 yd run (Herr			35 - 14
4th 09:10	HOUSTON - Miller, Derrick 19 yd pass from Day, Chan			35 - 20
08:07	OAKLAND - Tutt, Craig 21 yd run (Hern			42 - 20



Quickie Statistics (Final) Oakland vs Houston (Dec 7, 2024 at Chattanooga, TN)



	OAKLAND	HOUSTON
Score	42	20
FIRST DOWNS	17	13
RUSHES-YARDS (NET)	46-274	19-23
PASSING YDS (NET)	111	256
Passes Att-Comp-Int	9-5-0	31-16-1
TOTAL OFFENSE PLAYS-YARDS	55-385	50-279
Fumble Returns-Yards	0-0	0-0
Punt Returns-Yards	0-0	1-23
Kickoff Returns-Yards	3-58	7-126
Interception Returns-Yards	1-0	0-0
Punts (Number-Avg)	2-35.5	3-41.0
Fumbles-Lost	1-0	1-0
Penalties-Yards	10-110	16-126
Possession Time	28:02	19:58
Third-Down Conversions	4 of 9	2 of 11
Fourth-Down Conversions	1 of 2	3 of 6
Red-Zone Scores-Chances	3-4	2-3

Oakland		Houston		
Rushing	No. Gain Loss Net TD Lg Avg	Rushing	No. Gain Loss Net T	
Morris, Daune	16 147 2 145 3 67 9.1	James, L.	8 21 3 18	0 7 2.2
Tutt, Craig	16 84 0 84 1 21 5.2 6 44 0 44 2 22 7.3	Day, Chandler		0 11 0.3 0 2 2.0
Hill, Tamari	6 44 0 44 2 22 7.3 1 8 0 8 0 8 8.0	Davis, M.	1 2 0 2	0 2 2.0
Haynesworth, A.	1 8 0 8 0 8 8.0			
Passing	C-A-I Yds TD Long Sack	Passing	C-A-I Yds TD	ong Sack
Creasy, Kyler	C-A-I Yds TD Long Sack 5-9-0 111 0 62 2	Day, Chandler	16-31-1 256 3	78 3
<i>3. 3</i>		3 .		
Receiving	No. Yards TD Long	Receiving	No. Yards TD Lo	ng
Morris, Daune	2 -7 0 0	Miller, Derrick	5 119 2	78
Bandy, Chase	1 62 0 62	Allen, Andre	5 78 1	27
Hill, Ťamari	1 42 0 42	Day, Canon	3 27 0	15
Tutt, Craig	1 14 0 14	James, L.	1 17 0	17
Punting	No. Yds Avg Long In20 TB	Punting	No. Yds Avg Long	In20 TB
Moore, Matthew	2 71 35.5 36 0 0	Burkett, Hayes	3 123 41.0 53	
		•		
Punt Returns	No. Yards TD Long	Punt Returns	No. Yards TD Lo	
		Allen, Andre	1 23 0	23
Kick Returns	No. Yards TD Long	Kick Returns	No. Yards TD Lo	าต
Morris, Daune	1 22 0 22	Miller, Derrick		30
Tutt, Craig	1 12 0 12	Allen, Andre		20
· acceptains	2 5 .2	7 1110117 7 1110110	0 .2 0	
Tackles	UA-A Total Sacks TFL	Tackles	UA-A Total Sacks	TFL
Barber, Justin	4-2 5.0 0.0 0.0	Waggener, Owen	7-3 8.5 1.0	2.0
Williams, K.	3-4 5.0 0.0 0.0	Allen, Andre	4-3 5.5 0.0	0.5
Ellison, Caleb	2-4 4.0 0.0 0.0	Faulkner, Khori	3-3 4.5 0.0	0.0
Burrell, Ethan	3-1 3.5 0.0 0.0	Miller, Derrick	3-1 3.5 0.0	0.0
Qtr Time	Scoring Play			V-H
1st 05:01	HOUSTON - Miller, Derrick 5 yd pass from Day, Chand	ler (Thomas, Demetri kick), 2	2-14 0:29	0 - 7
2nd 11:55	OAKLAND - Morris, Daune 1 yd run (Hei			6 - 7
04:02	OAKLAND - Morris, Daune 67 yd run (Bandy, Chase pa			14 - 7
01:03	HOUSTON - Allen, Andre 27 yd pass from Day, Chand			14 - 14
3rd 08:12	OAKLAND - Hill, Tamari 2 yd run (Herna			21 - 14
05:44	OAKLAND - Morris, Daune 3 yd run (Hei			28 - 14
00:34	OAKLAND - Hill, Tamari 22 yd run (Herr			35 - 14
4th 09:10	HOUSTON - Miller, Derrick 19 yd pass from Day, Chan			35 - 20
08:07	OAKLAND - Tutt, Craig 21 yd run (Herna			42 - 20

2023 Class 6A State Football Playoffs

November 3 - December 2, 2023





Notes:

All times are local time. In the first and second rounds the higher seeded team shall be the host school. In the third round and semifinals in odd-numbered years the top team in each bracket shall be the host team. If two teams from the same region meet in the third round, the team seeded higher in the region standings shall host.



Scoring Summary (Final) TSSAA Blue Cross Bowl Houston vs Oakland (Dec 2, 2023 at Chattanooga, TN)



Houston (13-2) vs. Oakland (12-3)

Date: Dec 2, 2023 • Site: Chattanooga, TN • Stadium: Finley Stadium

Attendance:

Score by Quarters	1	2	3	4	Total
Houston	7	3	0	14	24
Oakland	6	0	3	0	9

Qtr Time	Scoring Play	V-H
1st 02:57	OAKLAND - Morris, Daune 8 yd run (Taylor, Jacob kick failed), 14-57 8:05	0 - 6
00:07	HOUSTON - Jones, Shawne 3 yd pass from Day, Chandler (Jones, Trotter kick), 11-80 2:50	7 - 6
2nd 08:03	HOUSTON - Jones, Trotter 25 yd field goal, 11-42 2:47	10 - 6
3rd 06:45	OAKLAND - Taylor, Jacob 32 yd field goal, 11-59 5:09	10 - 9
4th 11:43	HOUSTON - Sisa, Damon 2 yd run (Jones, Trotter kick), 17-80 7:02	17 - 9
01:16	HOUSTON - Williams, Tony 27 yd interception return (Jones, Trotter kick)	24 - 9

Kickoff time: 7:08 pm • End of Game: 9:32 pm • Total elapsed time: 2:24

Officials: Referee: Dennis Brooks; Umpire: M. Stansberry; Linesman: Garrett Dykes;

Line judge: Jeff Dykes; Back judge: Zachery Lawson; Field judge: Ken Clifton;

Side judge: Judd Shoun; Center judge: Joel Bowman ECO; Temperature: 61 • Wind: SE 3 MPH • Weather: Light rain

Most Valuable Player: Damon Sisa, Houston



Team Statistics (Final) TSSAA Blue Cross Bowl Houston vs Oakland (Dec 2, 2023 at Chattanooga, TN)



	HOUSTON	OAKLAND
FIRST DOWNS	15	10
Rushing	12	9
Passing	2	1
Penalty	1	0
NET YARDS RUSHING	236	188
Rushing Attempts	44	42
Average Per Rush	5.4	4.5
Rushing Touchdowns	1	1
Yards Gained Rushing	243	211
Yards Lost Rushing	7	23
NET YARDS PASSING	26	14
Completions-Attempts-Int	4-16-1	3-11-3
Average Per Attempt	1.6	1.3
Average Per Completion	6.5	4.7
Passing Touchdowns	1	0
TOTAL OFFENSE YARDS	262	202
Total offense plays	60	53
Average Gain Per Play	4.4	3.8
Fumbles: Number-Lost	1-0	3-1
Penalties: Number-Yards	5-40	7-52
PUNTS-YARDS	2-31	1-46
Average Yards Per Punt	15.5	46.0
Net Yards Per Punt	7.5	39.0
Inside 20	0	0
50+ Yards	0	0
Touchbacks	0	0
Fair catch	0	0
KICKOFFS-YARDS	5-298	3-180
Average Yards Per Kickoff	59.6	60.0
Net Yards Per Kickoff	38.6	40.0
Touchbacks	3	3
Fair Catch Yards	0	0
Punt returns: Number-Yards-TD	1-7-0	1-16-0
Average Per Return	7.0	16.0
Kickoff returns: Number-Yds-TD	0-0-0	2-45-0
Average Per Return	0.0	22.5
Interceptions: Number-Yds-TD	3-79-1	1-0-0
Fumble Returns: Number-Yds-TD	0-0-0	0-0-0
Miscellaneous Yards	0	0
Possession Time	22:56	25:04
1st Quarter	3:48	8:12
2nd Quarter	5:40	6:20
3rd Quarter	6:45	5:15
4th Quarter	6:43	5:17
Third-Down Conversions	3 of 11	3 of 12
Fourth-Down Conversions	2 of 3	2 of 4
Red-Zone Scores-Chances	3-4	2-2
Touchdowns	2-4	1-2
Field goals	1-4	1-2
Sacks By: Number-Yards	3-21	0-0
PAT Kicks	3-3	0-1
Field Goals	1-2	1-1
Points off turnovers	7	0



Individual Statistics (Final) TSSAA Blue Cross Bowl

Oakland



Houston vs Oakland (Dec 2, 2023 at Chattanooga, TN)

ш		15	to	n

Rushing Sisa, Damon Day, Chandler James, L. Davis, M. Allen, Andre TEAM Totals	No. Gain Loss Net TD Lg Avg 30 183 4 179 1 28 6.0 7 29 0 29 0 9 4.1 1 12 0 12 0 12 12.0 3 12 0 12 0 6 4.0 1 7 0 7 7 7.0 2 0 3 -3 0 0 -1.5 44 243 7 236 1 28 5.4	Rushing Morris, Daune Jones, Ashton Creasy, Kyler TEAM Freeman, P. Totals	No. Gain Loss Net TD Lg Avg 24 99 5 94 1 14 3.9 12 70 1 69 0 18 5.8 4 42 8 34 0 40 8.5 1 0 2 -2 0 0 -2.0 1 0 7 -7 0 0 -7.0 42 211 23 188 1 40 4.5
Passing Day, Chandler Waggener, Owen Totals	C-A-I Yds TD Long Sack 3-15-1 25 1 16 0 1-1-0 1 0 1 0 4-16-1 26 1 16 0	Passing Freeman, P. Creasy, Kyler Morris, Daune Totals	C-A-I Yds TD Long Sack 2-7-2 9 0 6 1 1-3-1 5 0 5 2 0-1-0 0 0 0 0 3-11-3 14 0 6 3
Receiving Allen, Andre Waggener, Owen Jones, Shawne James, L. Totals	No. Yards TD Long 1 16 0 16 1 6 0 6 1 3 1 3 1 1 0 1 4 26 1 16	Receiving Bullard, Marcus Tutt, Craig Morris, Daune Totals	No. Yards TD Long 1 6 0 6 1 5 0 5 1 3 0 3 3 14 0 6
Punting TEAM Waggener, Owen Totals	No. Yds Avg Long In20 TB 1 0 0.0 0 0 0 1 31 31.0 31 0 0 2 31 15.5 31 0 0	Punting Taylor, Jacob Totals	No. Yds Avg Long In20 TB 1 46 46.0 46 0 0 1 46 46.0 46 0 0
Returns Allen, Andre Williams, Tony Sisa, Damon Totals	Punt Kickoff Intercept No Yds Lg No Yds Lg No Yds Lg 1 7 7 0 0 1 11 11 0 0 0 0 0 1 27 27 0 0 0 0 0 1 41 41 1 7 7 0 0 0 3 79 41	Returns Smith, Korey Tutt, Craig King, Kalijah Ellison, S. Totals	Punt Kickoff Intercept No Yds Lg No Yds Lg No Yds Lg 1 16 0 0 0 0 0 0 0 0 0 1 19 19 0 0 0 0 0 0 1 26 26 0 0 0 0 0 0 0 0 1 0 0 1 16 0 2 45 26 1 0 0
Field goals Jones, Trotter Jones, Trotter	QtrTimeDistResult2nd08:0325 yardsGood4th07:2736 yardsMissed	Field goals Taylor, Jacob	OtrTimeDistResult3rd06:4532 yardsGood
Kickoffs Jones, Trotter	No. Yards Avg TB OB 5 298 59.6 3 0	Kickoffs Taylor, Jacob	No. Yards Avg TB OB 3 180 60.0 3 0
All-purpose Sisa, Damon Allen, Andre Day, Chandler Williams, Tony	Run Rcv KR PR IR Total 179 0 0 0 41 220 7 16 0 7 11 41 29 0 0 0 29 0 0 0 27 27	All-purpose Morris, Daune Jones, Ashton Creasy, Kyler King, Kalijah	Run Rcv KR PR IR Total 94 3 0 0 0 97 69 0 0 0 0 69 34 0 0 0 0 34 0 0 26 0 0 26

FUMBLES: Houston-Sisa, Damon 1-0. Oakland-Jones, Ashton 2-1; Creasy, Kyler 1-0.



Defensive Statistics (Final) TSSAA Blue Cross Bowl Houston vs Oakland (Dec 2, 2023 at Chattanooga, TN)



# Houston	Solo	Ast		Sacks-Yds	TFL-Yds	FF	FR-Yds	Int-Yds	BrUp	Blks	QBH
7 Allen, Andre	3	7	6.5	-	-	-	-	1-11	-	-	-
4 Joiner, Jose	3	6	6.0	1.0-7	2.0-10	-	-	-	-	-	-
9 Waggener, Owen	2	6	5.0	-	-	-	-	-	-	-	-
76 Shaw, Travis	2	5	4.5	-	1.0-2	-	-	-	-	-	-
49 Hagan, Garrett	3	2	4.0	-	-	-	-	-	-	-	-
26 Edwards, Tj	1	5	3.5	1.0-8	1.0-8	1	-	-	-	-	1
3 James, L.	2	1	2.5	-	-	-	-	-	-	-	-
17 Humphreys, K.	2	1	2.5	-	-	-	-	-	1	-	-
2 Yarbrough, D.	2	0	2.0	-	-	1	-	-	-	-	-
35 Williams, Chyco	1	2	2.0	-	-	-	-	-	-	-	-
53 Williams, Tony	1	1	1.5	1.0-6	1.0-6	-	1-0	1-27	-	-	-
8 Killebrew, Ben	0	3	1.5	-	-	-	-	-	-	-	1
21 Powell, Tyson	1	0	1.0	-	-	-	-	-	-	-	-
1 Shaw, Trayshon	0	2	1.0	-	-	-	-	-	-	-	1
30 Mims, Gates	0	1	0.5	-	-	-	-	-	-	-	-
10 Sisa, Damon	0	0	0.0	-	-	-	-	1-41	-	-	-
Totals	23	42	44.0	3.0-21	5.0-26	2	1-0	3-79	1	0	3
# Oakland	Solo		Total	Sacks-Yds	TFL-Yds	FF	FR-Yds	Int-Yds	BrUp	Blks	QBH
41 Johnson, Tre	Solo 6	2	7.0	Sacks-Yds -	TFL-Yds 2.0-4	FF -	FR-Yds -	Int-Yds -	BrUp -	Blks -	QBH -
41 Johnson, Tre 3 Ramsey, Gus			7.0 7.0	Sacks-Yds - -		FF - -	FR-Yds - -	-	-	Blks - -	<u>QBH</u> - -
41 Johnson, Tre	6	2	7.0 7.0 5.5	-		FF - -	FR-Yds - - -	Int-Yds - - 1-0	BrUp - - 2	Blks - - -	<u>QBH</u> - -
41 Johnson, Tre 3 Ramsey, Gus 2 Ellison, S. 8 Ellison, Caleb	6 6 5 3	2	7.0 7.0 5.5 5.5	-		FF - - -	FR-Yds - - - -	-	-	Blks - - -	QBH - - -
41 Johnson, Tre 3 Ramsey, Gus 2 Ellison, S. 8 Ellison, Caleb 33 Swader, Carlos	6 6 5 3 3	2 2 1 5 2	7.0 7.0 5.5 5.5 4.0	-		FF - - - -	FR-Yds - - - - -	-	-	Blks	QBH - - - -
41 Johnson, Tre 3 Ramsey, Gus 2 Ellison, S. 8 Ellison, Caleb 33 Swader, Carlos 12 Crisp, Bronson	6 6 5 3 3	2 2 1 5 2	7.0 7.0 5.5 5.5 4.0 3.5	-		FF - - - - -	FR-Yds - - - - - -	-	-	- - - -	QBH - - - - -
41 Johnson, Tre 3 Ramsey, Gus 2 Ellison, S. 8 Ellison, Caleb 33 Swader, Carlos 12 Crisp, Bronson 26 Smith, Korey	6 6 5 3 3 2	2 2 1 5 2 1 3	7.0 7.0 5.5 5.5 4.0 3.5 3.5	-		FF	FR-Yds	-	-	Blks 1	QBH - - - - - -
41 Johnson, Tre 3 Ramsey, Gus 2 Ellison, S. 8 Ellison, Caleb 33 Swader, Carlos 12 Crisp, Bronson	6 6 5 3 3	2 2 1 5 2	7.0 7.0 5.5 5.5 4.0 3.5 3.5 2.0	-		FF	FR-Yds	-	-	- - - -	QBH - - - - - - -
41 Johnson, Tre 3 Ramsey, Gus 2 Ellison, S. 8 Ellison, Caleb 33 Swader, Carlos 12 Crisp, Bronson 26 Smith, Korey	6 6 5 3 3 2	2 2 1 5 2 1 3	7.0 7.0 5.5 5.5 4.0 3.5 3.5	-		FF	FR-Yds	-	-	- - - -	QBH
41 Johnson, Tre 3 Ramsey, Gus 2 Ellison, S. 8 Ellison, Caleb 33 Swader, Carlos 12 Crisp, Bronson 26 Smith, Korey 9 Norfolk, Q.	6 6 5 3 3 2 2	2 1 5 2 1 3	7.0 7.0 5.5 5.5 4.0 3.5 3.5 2.0 2.0	-		FF	FR-Yds	-	- 2 - - - -	- - - -	QBH
41 Johnson, Tre 3 Ramsey, Gus 2 Ellison, S. 8 Ellison, Caleb 33 Swader, Carlos 12 Crisp, Bronson 26 Smith, Korey 9 Norfolk, Q. 1 Tutt, Craig 55 Leflouria, B. 5 Jones, Ashton	6 6 5 3 3 2 2 2	2 1 5 2 1 3 0 0	7.0 7.0 5.5 5.5 4.0 3.5 3.5 2.0 2.0 1.0	-		FF	FR-Yds	-	- 2 - - - -	- - - -	QBH
41 Johnson, Tre 3 Ramsey, Gus 2 Ellison, S. 8 Ellison, Caleb 33 Swader, Carlos 12 Crisp, Bronson 26 Smith, Korey 9 Norfolk, Q. 1 Tutt, Craig 55 Leflouria, B. 5 Jones, Ashton 79 Sanders, K.	6 6 5 3 3 2 2 2 2	2 1 5 2 1 3 0 0	7.0 7.0 5.5 5.5 4.0 3.5 3.5 2.0 2.0 1.0	-		FF	FR-Yds	-	- 2 - - - -	- - - -	QBH
41 Johnson, Tre 3 Ramsey, Gus 2 Ellison, S. 8 Ellison, Caleb 33 Swader, Carlos 12 Crisp, Bronson 26 Smith, Korey 9 Norfolk, Q. 1 Tutt, Craig 55 Leflouria, B. 5 Jones, Ashton 79 Sanders, K. 25 Millsap, Will	6 6 5 3 3 2 2 2 1 1	2 1 5 2 1 3 0 0	7.0 7.0 5.5 5.5 4.0 3.5 3.5 2.0 2.0 1.0	-		FF	FR-Yds	-	- 2 - - - -	- - - -	QBH
41 Johnson, Tre 3 Ramsey, Gus 2 Ellison, S. 8 Ellison, Caleb 33 Swader, Carlos 12 Crisp, Bronson 26 Smith, Korey 9 Norfolk, Q. 1 Tutt, Craig 55 Leflouria, B. 5 Jones, Ashton 79 Sanders, K. 25 Millsap, Will 28 Gainor, Kyrie	6 6 5 3 3 2 2 2 1 1 1 0 0	2 2 1 5 2 1 3 0 0 0 0 0 1 1	7.0 7.0 5.5 5.5 4.0 3.5 2.0 2.0 1.0 1.0 0.5 0.5	- - - - - - - - - - - - -	2.0-4	-		- 1-0 - - - - - - -	- 2 - - - - 1 - -	- - - - 1 - - - -	
41 Johnson, Tre 3 Ramsey, Gus 2 Ellison, S. 8 Ellison, Caleb 33 Swader, Carlos 12 Crisp, Bronson 26 Smith, Korey 9 Norfolk, Q. 1 Tutt, Craig 55 Leflouria, B. 5 Jones, Ashton 79 Sanders, K. 25 Millsap, Will	6 6 5 3 3 2 2 2 1 1 1 0	2 2 1 5 2 1 3 0 0 0 0 0	7.0 7.0 5.5 5.5 4.0 3.5 3.5 2.0 2.0 1.0 1.0 0.5	-		-	FR-Yds	-	- 2 - - - -	- - - -	QBH



Drive Chart (By Team) (Final) TSSAA Blue Cross Bowl



Houston vs Oakland (Dec 2, 2023 at Chattanooga, TN)

	Drive Started					Drive	Consumed		
Team	Qtr	Spot	Time	Obtained	Spot	Time	How lost	PI - Yds	TOP
HOUSTO	1st	H20	12:00	Kickoff	H26	11:02	Punt	3 - 6	0:58
HOUSTO		H20	02:57	Kickoff	000	00:07	*TOUCHDOWN	11 - 80	2:50 .
HOUSTO	2nd	H50	10:50	Punt	800	08:03	*FIELD GOAL	11 - 42	2:47 .
HOUSTO		H28	04:21	Downs	O48	01:54	Punt	5 - 24	2:27
HOUSTO		O39	00:31	Interception	O30	00:05	Interception	3 - 9	0:26
HOUSTO	3rd	H20	06:45	Kickoff	000	11:43	*TOUCHDOWN	17 - 80	7:02.
HOUSTO	4th	026	09:41	Downs	019	07:27	Missed FG	4 - 7	2:14 .
HOUSTO		H49	05:08	Fumble	O37	01:50	Downs	6 - 14	3:18
HOUSTO		000	01:16	Interception	000	01:16	*TOUCHDOWN	0 - 0	0:00
HOUSTO		O43	00:54	Interception	046	00:00	End of half	2 - (3)	0:54

	1st	2nd	3rd	4th	1st	2nd	
Houston	Qtr	Qtr	Qtr	Qtr	Half	Half	Total
Time of possession	03:48	05:40	06:45	06:43	09:28	13:28	22:56
3rd down conversions	2-3	0-3	1-3	0-2	2-6	1-5	3-11
Average field position	H20	H46	H20	O40	H35	H50	H42
4th down conversions	0-0	0-0	2-2	0-1	0-0	2-3	2-3

	Drive Started						Drive Ended			
Team	Qtr	Spot	Time	Obtained	Spot	Time	How lost	PI - Yds	TOP	
OAKLAN	1st	O43	11:02	Punt	H00	02:57	*TOUCHDOWN	14 - 57	8:05 .	
OAKLAN		020	00:07	Kickoff	011	10:50	Punt	3 - (9)	1:17	
OAKLAN	2nd	020	08:03	Kickoff	H28	04:21	Downs	8 - 52	3:42	
OAKLAN		H36	01:54	Punt	H37	00:31	Interception	3 - (1)	1:23	
OAKLAN		O20	00:05	Interception	O18	00:00	End of half	1 - (2)	0:05	
OAKLAN	3rd	027	11:54	Kickoff	H14	06:45	*FIELD GOAL	11 - 59	5:09.	
OAKLAN	4th	020	11:37	Kickoff	026	09:41	Downs	4 - 6	1:56	
OAKLAN		020	07:27	Missed FG	H49	05:08	Fumble	5 - 31	2:19	
OAKLAN		O37	01:50	Downs	O31	01:16	Interception	3 - (6)	0:34	
OAKLAN		020	01:16	Kickoff	020	00:54	Interception	2 - 0	0:22	

	1st	2nd	3rd	4th	1st	2nd		
Oakland	Qtr	Qtr	Qtr	Qtr	Half	Half	Total	
Time of possession	08:12	06:20	05:15	05:17	14:32	10:32	25:04	
3rd down conversions	2-3	0-4	1-2	0-3	2-7	1-5	3-12	
Average field position	O31	O34	O27	O24	O33	024	029	
4th down conversions	1-1	1-2	0-0	0-1	2-3	0-1	2-4	



Drive Chart (By Quarter) (Final) TSSAA Blue Cross Bowl Houston vs Oakland (Dec 2, 2023 at Chattanooga, TN)



Drive Started						Driv	Consumed		
Team	Qtr	Spot	Time	Obtained	Spot	Time	How lost	PI - Yds	TOP
HOUSTO	1st	H20	12:00	Kickoff	H26	11:02	Punt	3 - 6	0:58
OAKLAN		O43	11:02	Punt	H00	02:57	*TOUCHDOWN	14 - 57	8:05.
HOUSTO)	H20	02:57	Kickoff	000	00:07	*TOUCHDOWN	11 - 80	2:50 .
OAKLAN		O20	00:07	Kickoff	011	10:50	Punt	3 - (9)	1:17
HOUSTO	2nd	H50	10:50	Punt	800	08:03	*FIELD GOAL	11 - 42	2:47 .
OAKLAN		O20	08:03	Kickoff	H28	04:21	Downs	8 - 52	3:42
HOUSTO)	H28	04:21	Downs	O48	01:54	Punt	5 - 24	2:27
OAKLAN		H36	01:54	Punt	H37	00:31	Interception	3 - (1)	1:23
HOUSTO)	O39	00:31	Interception	O30	00:05	Interception	3 - 9	0:26
OAKLAN		O20	00:05	Interception	O18	00:00	End of half	1 - (2)	0:05
OAKLAN	3rd	O27	11:54	Kickoff	H14	06:45	*FIELD GOAL	11 - 59	5:09 .
HOUSTO)	H20	06:45	Kickoff	000	11:43	*TOUCHDOWN	17 - 80	7:02 .
OAKLAN	4th	O20	11:37	Kickoff	026	09:41	Downs	4 - 6	1:56
HOUSTO)	026	09:41	Downs	019	07:27	Missed FG	4 - 7	2:14.
OAKLAN		O20	07:27	Missed FG	H49	05:08	Fumble	5 - 31	2:19
HOUSTO)	H49	05:08	Fumble	O37	01:50	Downs	6 - 14	3:18
OAKLAN		O37	01:50	Downs	O31	01:16	Interception	3 - (6)	0:34
HOUSTO)	000	01:16	Interception	000	01:16	*TOUCHDOWN	0 - 0	0:00
OAKLAN		020	01:16	Kickoff	O20	00:54	Interception	2 - 0	0:22
HOUSTC)	O43	00:54	Interception	O46	00:00	End of half	2 - (3)	0:54



Play-by-Play Summary (1st quarter) Houston vs Oakland (Dec 2, 2023 at Chattanooga, TN)



R2

R4

Captains: Oakland, Ellison, Hewitt, Bullard, Smith Captains: Houston, Edwards, Robinson, Grant, Shaw

Oakland wins toss & defers; Houston receives & defends west end zone

1-10 Houston 40 OAKLAND ball on OAKLAND40.

Taylor, Jacob kickoff 60 yards to the HOUSTONO, touchback.

- 1-10 Houston 20 Day, Chandler pass incomplete to James, L..
- 2-10 Houston 20 Sisa, Damon rush for 6 yards to the HOUSTON26 (Millsap, Will; Ellison, Caleb).
- 3-4 Houston 26 Day, Chandler pass incomplete to Jones, Shawne (Ellison, S.).
- 4-4 Houston 26 Waggener, Owen punt 31 yards to the OAKLAND43, out-of-bounds.

3 plays, 6 yards, 0:58

OAKLAND drive start at 11:02.

- 1-10 Oakland 43 Morris, Daune rush for 6 yards to the OAKLAND49 (Waggener, Owen; Allen, Andre).
- 2-4 Oakland 49 Morris, Daune rush for 9 yards to the HOUSTON42, 1ST DOWN OAKLAND (Joiner, Jose; Allen, R1 Andre).
- 1-10 Houston 42 Morris, Daune rush for 4 yards to the HOUSTON38 (Williams, Chyco; Edwards, Tj).
- 2-6 Houston 38 Jones, Ashton rush for 3 yards to the HOUSTON35 (Williams, Chyco; Killebrew, Ben).
- 3-3 Houston 35 Morris, Daune rush for 2 yards to the HOUSTON33 (Joiner, Jose; Hagan, Garrett).
- 4-1 Houston 33 Creasy, Kyler rush for 2 yards to the HOUSTON31, 1ST DOWN OAKLAND (Hagan, Garrett). R2
- 1-10 Houston 31 Freeman, P. pass complete to Morris, Daune for 3 yards to the HOUSTON28 (Killebrew, Ben; Waggener, Owen).
- 2-7 Houston 28 Jones, Ashton rush for 7 yards to the HOUSTON21, 1ST DOWN OAKLAND, out-of-bounds (Allen, R3 Andre).
- 1-10 Houston 21 Jones, Ashton rush for loss of 2 yards to the HOUSTON23, fumble by Jones, Ashton recovered by OAKLAND Jones, Ashton at HOUSTON22.
- 2-11 Houston 22 PENALTY OAKLAND false start 5 yards to the HOUSTON27.
- 2-16 Houston 27 Freeman, P. pass complete to Bullard, Marcus for 6 yards to the HOUSTON21 (Allen, Andre).
- 3-10 Houston 21 PENALTY HOUSTON encroachment (Humphreys, K.) 5 yards to the HOUSTON16.
- 3-5 Houston 16 Creasy, Kyler pass complete to Tutt, Craig for 5 yards to the HOUSTON11, 1ST DOWN OAKLAND P4 (Shaw, Travis).
- 1-10 Houston 11 Morris, Daune rush for 2 yards to the HOUSTON9 (Allen, Andre; Shaw, Trayshon).
- 2-8 Houston 09 Morris, Daune rush for 1 yard to the HOUSTON8 (Humphreys, K.).
- 3-7 Houston 08 Morris, Daune rush for 8 yards to the HOUSTONO, 1ST DOWN OAKLAND, TOUCHDOWN, clock 02:57R5
- 1-G Houston 03 Taylor, Jacob kick attempt failed.

Oakland 6, Houston 0

14 plays, 57 yards, 8:05
Taylor, Jacob kickoff 60 yards to the HOUSTONO, touchback.

HOUSTON drive start at 02:57.

- 1-10 Houston 20 Sisa, Damon rush for 28 yards to the HOUSTON48, 1ST DOWN HOUSTON, out-of-bounds (Ellison, R1 S.).
- 1-10 Houston 48 Davis, M. rush for 3 yards to the OAKLAND49 (Ellison, Caleb).
- 2-7 Oakland 49 Sisa, Damon rush for 4 yards to the OAKLAND45, out-of-bounds (Ramsey, Gus).
- 3-3 Oakland 45 Sisa, Damon rush for 15 yards to the OAKLAND30, 1ST DOWN HOUSTON.
- 1-10 Oakland 30 Day, Chandler pass incomplete to Allen, Andre.
- 2-10 Oakland 30 James, L. rush for 12 yards to the OAKLAND18, 1ST DOWN HOUSTON, out-of-bounds (Ellison, R3 Caleb).
- 1-10 Oakland 18 Sisa, Damon rush for 2 yards to the OAKLAND16 (Ramsey, Gus).
- 2-8 Oakland 16 Sisa, Damon rush for 7 yards to the OAKLAND9 (Tutt, Craig).
- 3-1 Oakland 09 Sisa, Damon rush for 5 yards to the OAKLAND4, 1ST DOWN HOUSTON (Johnson, Tre).
- 1-G Oakland 04 Sisa, Damon rush for 1 yard to the OAKLAND3 (Ellison, Caleb; Gainor, Kyrie)
- 2-G Oakland 03 Day, Chandler pass complete to Jones, Shawne for 3 yards to the OAKLANDO, TOUCHDOWN, clock 00:07.
- 1-G Oakland 03 Jones, Trotter kick attempt good.

Houston 7, Oakland 6

11 plays, 80 yards, 2:50

Jones, Trotter kickoff 60 yards to the OAKLANDO, touchback.

OAKLAND drive start at 00:07.

1-10 Oakland 20 Jones, Ashton rush for 6 yards to the OAKLAND26 (Allen, Andre)

END OF 1st QUARTER: Houston 7, Oakland 6

		Time		1st D	owns	;	Conver	sions			
Quarter Summary	Score	Poss	R	Р	Χ	Т	3rd	4th	Rushing	Passing	Penalties
Houston	7	03:48	4	0	0	4	2-3	0-0	10-83	1-4-0-3	1-5
Oakland	6	08:12	4	1	0	5	2-3	1-1	12-49	3-3-0-14	1-5



Quickie Statistics (1st quarter) Houston vs Oakland (Dec 2, 2023 at Chattanooga, TN)



	HOUSTON	OAKLAND
Score	7	6
FIRST DOWNS	4	5
RUSHES-YARDS (NET)	10-83	12-49
PASSING YDS (NET)	3	14
Passes Att-Comp-Int	4-1-0	3-3-0
TOTAL OFFENSE PLAYS-YARDS	14-86	15-63
Fumble Returns-Yards	0-0	0-0
Punt Returns-Yards	0-0	0-0
Kickoff Returns-Yards	0-0	0-0
Interception Returns-Yards	0-0	0-0
Punts (Number-Avg)	1-31.0	0-0.0
Fumbles-Lost	0-0	1-0
Penalties-Yards	1-5	1-5
Possession Time	03:48	08:12
Third-Down Conversions	2 of 3	2 of 3
Fourth-Down Conversions	0 of 0	1 of 1

Houston		Oakland		
Rushing	No. Gain Loss Net TD Lg Avg	Rushing	No. Gain Loss Net TD	Lg Avg
Sisa, Damon	8 68 0 68 0 28 8.5	Morris, Daune	7 32 0 32 1	9 4.6
James, L.	1 12 0 12 0 12 12.0	Jones, Ashton	4 16 1 15 0	7 3.8
Davis, M.	1 3 0 3 0 3 3.0	Creasy, Kyler	1 2 0 2 0	2 2.0
Passing	C-A-I Yds TD Long Sack	Passing	C-A-I Yds TD Loi	ng Sack
Day, Chandler	1-4-0 3 1 3 0	Freeman, P.	2-2-0 9 0	6 0
J		Creasy, Kyler	1-1-0 5 0	5 0
Receiving	No. Yards TD Long	Receiving	No. Yards TD Long	1
Jones, Shawne	1 3 1 3	Bullard, Marcus	1 6 0 6	-
Julies, Shawne	1 3 1 3	Tutt, Craig	1 5 0 5	
		Morris, Daune	1 3 0 3	
		Morris, Badrio	. 0 0	
Punting	No. Yds Avg Long In20 TB	Punting	No. Yds Avg Long I	n20 TB
Waggener, Owen	1 31 31.0 31 0 0			
Punt Returns	No. Yards TD Long	Punt Returns	No. Yards TD Long	
Funt Neturns	No. Tarus TD Long	Funt Returns	NO. Tarus TD Long	-
Kick Returns	No. Yards TD Long	Kick Returns	No. Yards TD Long	
				-
Tackles	UA-A Total Sacks TFL	Tackles	UA-A Total Sacks	<u>TFL</u>
Allen, Andre	3-3 4.5 0.0 0.0	Ellison, Caleb	2-2 3.0 0.0	0.0
Hagan, Garrett	1-1 1.5 0.0 0.0	Ramsey, Gus	2-0 2.0 0.0	0.0
Humphreys, K.	1-0 1.0 0.0 0.0	Johnson, Tre	1-0 1.0 0.0	0.0
Shaw, Travis	1-0 1.0 0.0 0.0	Ellison, S.	1-0 1.0 0.0	0.0
Qtr Time	Scoring Play			V-H
1st 02:57	OAKLAND - Morris, Daune 8 yd run (Tav	lor, Jacob kick failed	d), 14-57 8:05	0 - 6
00:07	HOUSTON - Jones, Shawne 3 yd pass from Day, Chan			7 - 6
	• •	•		



Play-by-Play Summary (2nd quarter) Houston vs Oakland (Dec 2, 2023 at Chattanooga, TN)



R₆

R₆

Р8

- 2-4 Oakland 26 Start of 2nd quarter, clock 12:00.
- 2-4 Oakland 26 Morris, Daune rush for 1 yard to the OAKLAND27 (Allen, Andre; Joiner, Jose), PENALTY OAKLAND holding 10 yards to the OAKLAND16, NO PLAY.
- 2-14 Oakland 16 Jones, Ashton rush for 2 yards to the OAKLAND18 (Edwards, Tj; Shaw, Trayshon).
- 3-12 Oakland 18 Freeman, P. sacked for loss of 7 yards to the OAKLAND11 (Joiner, Jose).
- 4-19 Oakland 11 Taylor, Jacob punt 46 yards to the HOUSTON43, Allen, Andre return 7 yards to the 50 yardline, out-of-bounds (Leflouria, B.).

3 plays, minus 9 yards, 1:17

HOUSTON drive start at 10:50.

- 1-10 Houston 50 Sisa, Damon rush for 4 yards to the OAKLAND46 (Johnson, Tre; Smith, Korey).
- 2-6 Oakland 46 Timeout Houston, clock 10:18.
- 2-6 Oakland 46 Day, Chandler pass complete to Waggener, Owen for 6 yards to the OAKLAND40, 1ST DOWN P5 HOUSTON (Ellison, S.).
- 1-10 Oakland 40 Sisa, Damon rush for 19 yards to the OAKLAND21 (Crisp, Bronson), PENALTY HOUSTON holding 10 yards to the OAKLAND31.
- 1-1 Oakland 31 1st and 1.
- 1-1 Oakland 31 Day, Chandler pass incomplete to Jones, Shawne.
- 2-1 Oakland 31 Sisa, Damon rush for 15 yards to the OAKLAND16, 1ST DOWN HOUSTON (Crisp, Bronson; Ellison, Caleb).
- 1-10 Oakland 16 Day, Chandler rush for 2 yards to the OAKLAND14, out-of-bounds (Smith, Korey), PENALTY OAKLAND personal foul 7 yards to the OAKLAND7.
- 1-1 Oakland 07 1st and 1.
- 1-1 Oakland 07 Day, Chandler rush for 1 yard to the OAKLAND6, 1ST DOWN HOUSTON (Swader, Carlos; Ellison, R7 Caleb).
- 1-G Oakland 06 Sisa, Damon rush for 3 yards to the OAKLAND3 (Swader, Carlos), PENALTY HOUSTON holding (Conklin, R.) 10 yards to the OAKLAND16, NO PLAY.
- 1-G Oakland 16 Day, Chandler pass incomplete to Allen, Andre.
- 2-G Oakland 16 Day, Chandler pass incomplete to Allen, Andre.
- 3-G Oakland 16 Day, Chandler pass incomplete to Jones, Shawne (Ellison, S.), PENALTY OAKLAND pass interference 8 yards to the OAKLAND8, NO PLAY.
- 3-G Oakland 08 Day, Chandler pass incomplete to Allen, Andre.
- 4-G Oakland 08 Jones, Trotter field goal attempt from 25 GOOD, clock 08:03.

Houston 10, Oakland 6

11 plays, 42 yards, 2:47 Jones, Trotter kickoff 60 yards to the OAKLANDO, touchback.

OAKLAND drive start at 08:03.

- 1-10 Oakland 20 Morris, Daune rush for 5 yards to the OAKLAND25 (Hagan, Garrett).
- 2-5 Oakland 25 Morris, Daune rush for 3 yards to the OAKLAND28 (Waggener, Owen).
- 3-2 Oakland 28 Morris, Daune rush for 1 yard to the OAKLAND29 (Edwards, Tj; Shaw, Travis).
- 4-1 Oakland 29 Creasy, Kyler rush for 40 yards to the HOUSTON31, 1ST DOWN OAKLAND (James, L.).
- 1-10 Houston 31 Timeout Houston, clock 05:50.
- 1-10 Houston 31 Morris, Daune rush for 5 yards to the HOUSTON26 (Allen, Andre; Joiner, Jose).
- 2-5 Houston 26 Morris, Daune rush for loss of 2 yards to the HOUSTON28 (Shaw, Travis).
- 3-7 Houston 28 Creasy, Kyler pass incomplete to Bullard, Marcus.
- 4-7 Houston 28 Freeman, P. pass incomplete to Hewitt, Connie, QB hurry by Killebrew, Ben.

8 plays, 52 yards, 3:42

HOUSTON drive start at 04:21.

- 1-10 Houston 28 Sisa, Damon rush for 3 yards to the HOUSTON31 (Tutt, Craig).
- 2-7 Houston 31 Day, Chandler pass complete to Allen, Andre for 16 yards to the HOUSTON47, 1ST DOWN HOUSTON (Ellison, S.).
- 1-10 Houston 47 Sisa, Damon rush for 1 yard to the HOUSTON48, fumble by Sisa, Damon recovered by HOUSTON Sisa, Damon at HOUSTON47.
- 2-10 Houston 47 Sisa, Damon rush for 5 yards to the OAKLAND48 (Crisp, Bronson).
- 3-5 Oakland 48 Day, Chandler pass incomplete to Waggener, Owen.
- 4-5 Oakland 48 TEAM punt BLOCKED, recovered by OAKLAND Ramsey, Gus at HOUSTON36 (blocked by Smith, Korey).

5 plays, 24 yards, 2:27

OAKLAND drive start at 01:54.

- 1-10 Houston 36 Jones, Ashton rush for 1 yard to the HOUSTON35 (Hagan, Garrett).
- 2-9 Houston 35 Creasy, Kyler sacked for loss of 8 yards to the HOUSTON43 (Edwards, Tj), fumble by Creasy, Kyler recovered by OAKLAND Creasy, Kyler at HOUSTON37.
- 3-11 Houston 37 Freeman, P. pass intercepted by Sisa, Damon at the HOUSTON20, Sisa, Damon return 41 yards to the OAKLAND39 (Jones, Ashton), QB hurry by Shaw, Trayshon.

3 plays, minus 1 yard, 1:23

HOUSTON drive start at 00:31.

- 1-10 Oakland 39 Day, Chandler rush for 9 yards to the OAKLAND30 (Norfolk, Q.).
- 2-1 Oakland 30 Timeout Houston, clock 00:15.
- 2-1 Oakland 30 Day, Chandler pass incomplete to Sisa, Damon (Ellison, S.).
- 3-1 Oakland 30 Day, Chandler pass intercepted by Ellison, S. at the OAKLANDO, Ellison, S. return 0 yards



Play-by-Play Summary (2nd quarter) Houston vs Oakland (Dec 2, 2023 at Chattanooga, TN)



to the OAKLANDO, touchback.

3 plays, 9 yards, 0:26

OAKLAND drive start at 00:05.

1-10 Oakland 20 TEAM rush for loss of 2 yards to the OAKLAND18.

End of half, clock 00:00.

1 play, minus 2 yards, 0:05

FND OF 2nd OLIARTER: Houston 10, Oakland 6

END OF 21	IU QUARTER. F	Houston 10, Oakiand 6
Timo	1ct Downs	Conversions

		Time		1st D	owns	;	Convers	ions			
Quarter Summary	Score	Poss	R	Р	Χ	Т	3rd	4th	Rushing	Passing	Penalties
Houston	3	05:40	2	2	0	4	0-3	0-0	9-58	2-9-1-22	2-20
Oakland	0	06:20	1	0	0	1	0-4	1-2	11-44	0-3-1-0	3-25



Quickie Statistics (Halftime) Houston vs Oakland (Dec 2, 2023 at Chattanooga, TN)



	HOUSTON	OAKLAND
Score	10	6
FIRST DOWNS	8	6
RUSHES-YARDS (NET)	19-141	23-93
PASSING YDS (NET)	25	14
Passes Att-Comp-Int	13-3-1	6-3-1
TOTAL OFFENSE PLAYS-YARDS	32-166	29-107
Fumble Returns-Yards	0-0	0-0
Punt Returns-Yards	1-7	1-16
Kickoff Returns-Yards	0-0	0-0
Interception Returns-Yards	1-41	1-0
Punts (Number-Avg)	2-15.5	1-46.0
Fumbles-Lost	1-0	2-0
Penalties-Yards	3-25	4-30
Possession Time	09:28	14:32
Third-Down Conversions	2 of 6	2 of 7
Fourth-Down Conversions	0 of 0	2 of 3

Houston		Oakland		
Rushing	No. Gain Loss Net TD Lg Avg	Rushing	No. Gain Loss Net TD	La Ava
Sisa, Damon	14 114 0 114 0 28 8.1	Morris, Daune	12 46 2 44 1	9 3.7
Day, Chandler	3 12 0 12 0 9 4.0	Creasy, Kyler	3 42 2 40 0	40 13.3
James, L.	1 12 0 12 0 12 12.0	Jones, Ashton	6 19 1 18 0	7 3.0
Davis, M.	1 3 0 3 0 3 3.0	TEAM	1 0 2 -2 0	0 -2.0
Passing	C-A-I Yds TD Long Sack	Passing	C-A-I Yds TD Lo	ng Sack
Day, Chandler	3-13-1 25 1 16 0	Freeman, P.	2-4-1 9 0	6 1
3 .		Creasy, Kyler	1-2-0 5 0	5 1
Receiving	No. Yards TD Long	Receiving	No. Yards TD Long	7
Allen, Andre	1 16 0 16	Bullard, Marcus	1 6 0	_
Waggener, Owen	1 6 0 6	Tutt, Craig	1 5 0 5	
Jones, Shawne	1 3 1 3	Morris, Daune		3
Punting	No. Yds Avg Long In20 TB	Punting		1n20 TB 0 0
TEAM	1 0 0.0 0 0 0	Taylor, Jacob	1 46 46.0 46	0 0
Waggener, Owen	1 31 31.0 31 0 0			
Punt Returns	No. Yards TD Long	Punt Returns	No. Yards TD Long	L
Allen, Andre	1 7 0 7	Smith, Korey	1 16 0 0)
Kick Returns	No. Yards TD Long	Kick Returns	No. Yards TD Long	L
Tackles	UA-A Total Sacks TFL	Tackles	UA-A Total Sacks	TFL
Allen, Andre	3-4 5.0 0.0 0.0	Ellison, Caleb	2-4 4.0 0.0	0.0
Hagan, Garrett	3-1 3.5 0.0 0.0	Ellison, S.	3-0 3.0 0.0	0.0
Shaw, Travis	2-1 2.5 0.0 1.0	Crisp, Bronson	2-1 2.5 0.0	0.0
Joiner, Jose	1-3 2.5 1.0 1.0	Ramsey, Gus	2-0 2.0 0.0	0.0
Otr Time	Scoring Play			V-H
1st 02:57	OAKLAND - Morris, Daune 8 yd run (Tay	lor, Jacob kick failed	1), 14-57 8:05	0 - 6

Qtr	Time	Scoring Play	V-H
1st	02:57	OAKLAND - Morris, Daune 8 yd run (Taylor, Jacob kick failed), 14-57 8:05	0 - 6
	00:07	HOUSTON - Jones, Shawne 3 yd pass from Day, Chandler (Jones, Trotter kick), 11-80 2:50	7 - 6
2nd	08:03	HOUSTON - Jones, Trotter 25 yd field goal, 11-42 2:47	10 - 6



Play-by-Play Summary (3rd quarter) Houston vs Oakland (Dec 2, 2023 at Chattanooga, TN)



R7

R12

R14

Start of 3rd quarter, clock 12:00.

2-12 Oakland 18 HOUSTON ball on HOUSTON40.

Jones, Trotter kickoff 59 yards to the OAKLAND1, King, Kalijah return 26 yards to the OAKLAND27 (Yarbrough, D.).

OAKLAND drive start at 11:54.

- 1-10 Oakland 27 Morris, Daune rush for 7 yards to the OAKLAND34 (Joiner, Jose; Waggener, Owen).
- 2-3 Oakland 34 Morris, Daune rush for 10 yards to the OAKLAND44, 1ST DOWN OAKLAND (Allen, Andre; Waggener, Owen).
- 1-10 Oakland 44 Jones, Ashton rush for 9 yards to the HOUSTON47 (Allen, Andre; Joiner, Jose).
- 2-1 Houston 47 Morris, Daune rush for 14 yards to the HOUSTON33, 1ST DOWN OAKLAND, out-of-bounds (James, R8 I)
- 1-10 Houston 33 Morris, Daune rush for 1 yard to the HOUSTON32 (Edwards, Tj; Shaw, Travis).
- 2-9 Houston 32 Morris, Daune rush for 8 yards to the HOUSTON24, out-of-bounds (Waggener, Owen).
- 3-1 Houston 24 Jones, Ashton rush for 9 yards to the HOUSTON15, 1ST DOWN OAKLAND (Joiner, Jose). R9
- 1-10 Houston 15 PENALTY OAKLAND false start 5 yards to the HOUSTON20.
- 1-15 Houston 20 Morris, Daune rush for 2 yards to the HOUSTON18 (Waggener, Owen; Allen, Andre).
- 2-13 Houston 18 Jones, Ashton rush for 7 yards to the HOUSTON11 (Joiner, Jose; Killebrew, Ben).
- 3-6 Houston 11 Morris, Daune rush for loss of 3 yards to the HOUSTON14 (Joiner, Jose).
- 4-9 Houston 14 Taylor, Jacob field goal attempt from 32 GOOD, clock 06:45.

Houston 10, Oakland 9

11 plays, 59 yards, 5:09

Taylor, Jacob kickoff 60 yards to the HOUSTONO, touchback.

HOUSTON drive start at 06:45.

- 1-10 Houston 20 Sisa, Damon rush for 14 yards to the HOUSTON34, 1ST DOWN HOUSTON, out-of-bounds (Ramsey, R9 Gus).
- 1-10 Houston 34 Sisa, Damon rush for 6 yards to the HOUSTON40 (Sanders, K.).
- 2-4 Houston 40 Davis, M. rush for 3 yards to the HOUSTON43 (Smith, Korey).
- 3-1 Houston 43 Sisa, Damon rush for 4 yards to the HOUSTON47, 1ST DOWN HOUSTON (Ellison, Caleb). R10
- 1-10 Houston 47 Sisa, Damon rush for 12 yards to the OAKLAND41 (Crisp, Bronson), PENALTY HOUSTON holding 10 yards to the HOUSTON49.
- 1-8 Houston 49 1st and 8.
- 1-8 Houston 49 Day, Chandler pass incomplete to Jones, Shawne.
- 2-8 Houston 49 Day, Chandler rush for 7 yards to the OAKLAND44 (Johnson, Tre).
- 3-1 Oakland 44 Sisa, Damon rush for no gain to the OAKLAND44 (Norfolk, Q.).
- 4-1 Oakland 44 Day, Chandler rush for 1 yard to the OAKLAND43, 1ST DOWN HOUSTON (Swader, Carlos). R11
- 1-10 Oakland 43 Day, Chandler pass incomplete to Allen, Andre (Tutt, Craig).
- 2-10 Oakland 43 Sisa, Damon rush for 5 yards to the OAKLAND38 (Johnson, Tre).
- 3-5 Oakland 38 Sisa, Damon rush for 2 yards to the OAKLAND36 (Swader, Carlos)
- 4-3 Oakland 36 Day, Chandler rush for 8 yards to the OAKLAND28, 1ST DOWN HOUSTON (Swader, Carlos).
- 1-10 Oakland 28 Sisa, Damon rush for 6 yards to the OAKLAND22 (Ramsey, Gus).
- 2-4 Oakland 22 Day, Chandler pass incomplete to Allen, Andre, PENALTY OAKLAND pass interference 11 yards X13 to the OAKLAND11, 1ST DOWN HOUSTON, NO PLAY.
- 1-10 Oakland 11 Day, Chandler pass incomplete to Allen, Andre, PENALTY OAKLAND pass interference 6 yards to the OAKLAND5, NO PLAY.
- 1-4 Oakland 05 Sisa, Damon rush for 4 yards to the OAKLAND1, 1ST DOWN HOUSTON (Ramsey, Gus).

END OF 3rd QUARTER: Houston 10, Oakland 9

		Time		1st Downs		5	Conversions				
Quarter Summary	Score	Poss	R	Р	Χ	Т	3rd	4th	Rushing	Passing	Penalties
Houston	0	06:45	5	0	1	6	0-0	0-0	13-72	0-2-0-0	1-10
Oakland	3	05:09	3	0	0	3	1-2	0-0	10-64	0-0-0-0	3-22



Quickie Statistics (3rd quarter) Houston vs Oakland (Dec 2, 2023 at Chattanooga, TN)



	HOUSTON	OAKLAND
Score	10	9
FIRST DOWNS	14	9
RUSHES-YARDS (NET)	32-213	33-157
PASSING YDS (NET)	25	14
Passes Att-Comp-Int	15-3-1	6-3-1
TOTAL OFFENSE PLAYS-YARDS	47-238	39-171
Fumble Returns-Yards	0-0	0-0
Punt Returns-Yards	1-7	1-16
Kickoff Returns-Yards	0-0	1-26
Interception Returns-Yards	1-41	1-0
Punts (Number-Avg)	2-15.5	1-46.0
Fumbles-Lost	1-0	2-0
Penalties-Yards	4-35	7-52
Possession Time	16:13	19:41
Third-Down Conversions	3 of 9	3 of 9
Fourth-Down Conversions	2 of 2	2 of 3

Houston	Oakland
Rushing No. Gain Loss Net TD Lg Avg	Rushing No. Gain Loss Net TD Lg Avg
Sisa, Damon 23 167 0 167 0 28 7.3	Morris, Daune 19 88 5 83 1 14 4.4
Day, Chandler 6 28 0 28 0 9 4.7	Jones, Ashton 9 44 1 43 0 9 4.8
James, L. 1 12 0 12 0 12 12.0	Creasy, Kyler 3 42 2 40 0 40 13.3
Davis, M. 2 6 0 6 0 3 3.0	TEAM 1 0 2 -2 0 0 -2.0
Passing C-A-I Yds TD Long Sack	Passing C-A-I Yds TD Long Sack
Day, Chandler 3-15-1 25 1 16 0	Freeman, P. 2-4-1 9 0 6 1
	Creasy, Kyler 1-2-0 5 0 5 1
Receiving No. Yards TD Long	Receiving No. Yards TD Long
Allen, Andre 1 16 0 16	Bullard, Marcus 1 6 0 6
Waggener, Owen 1 6 0 6	Tutt, Craig 1 5 0 5
Jones, Shawne 1 3 1 3	Morris, Daune 1 3 0 3
Punting No. Yds Avg Long In20 TB	Punting No. Yds Avg Long In20 TB
TEAM 1 0 0.0 0 0 0	Taylor, Jacob 1 46 46.0 46 0 0
Waggener, Owen 1 31 31.0 31 0 0	
Punt Returns No. Yards TD Long	Punt Returns No. Yards TD Long
Allen, Andre 1 7 0 7	Smith, Korey 1 16 0 0
Kick Returns No. Yards TD Long	Kick Returns No. Yards TD Long
Mon Notario No. Taras 15 Long	King, Kalijah 1 26 0 26
Tackles UA-A Total Sacks TFL	Tackles UA-A Total Sacks TFL
Allen, Andre 3-7 6.5 0.0 0.0	Ramsey, Gus 5-0 5.0 0.0 0.0
Joiner, Jose 3-6 6.0 1.0 2.0	Ellison, Caleb 3-4 5.0 0.0 0.0
Waggener, Owen 2-5 4.5 0.0 0.0	Johnson, Tre 3-1 3.5 0.0 0.0
Hagan, Garrett 3-1 3.5 0.0 0.0	Crisp, Bronson 3-1 3.5 0.0 0.0
Qtr Time Scoring Play	V-H
1st 02:57 OAKLAND - Morris, Daune 8 yd run (Tav	
OO: O7 HOUSTON - Jones, Shawne 3 yd pass from Day, Chan	
2nd 08:03 HOUSTON - Jones, Trotter 25 yd field g	pal, 11-42 2:47 10 - 6
3rd 06:45 OAKLAND - Taylor, Jacob 32 yd field go	al, 11-59 5:09 10 - 9



Play-by-Play Summary (4th quarter) Houston vs Oakland (Dec 2, 2023 at Chattanooga, TN)



- 1-G Oakland 01 Start of 4th quarter, clock 12:00.
- 1-G Oakland 01 PENALTY HOUSTON false start 5 yards to the OAKLAND6.
- 1-G Oakland 06 Sisa, Damon rush for 4 yards to the OAKLAND2 (Johnson, Tre; Ramsey, Gus).
- 2-G Oakland 02 Sisa, Damon rush for 2 yards to the OAKLANDO, TOUCHDOWN, clock 11:43.
- 1-G Oakland 03 Jones, Trotter kick attempt good.

Houston 17, Oakland 9

17 plays, 80 yards, 7:08

Jones, Trotter kickoff 59 yards to the OAKLAND1, Tutt, Craig return 19 yards to the OAKLAND20 (Powell, Tyson).

OAKLAND drive start at 11:37.

- 1-10 Oakland 20 Morris, Daune rush for 2 yards to the OAKLAND22 (Humphreys, K.).
- 2-8 Oakland 22 Morris, Daune rush for 3 yards to the OAKLAND25 (Humphreys, K.; Shaw, Travis).
- 3-5 Oakland 25 Morris, Daune rush for 1 yard to the OAKLAND26 (Williams, Tony; Shaw, Travis).
- 4-4 Oakland 26 Morris, Daune pass incomplete to Bullard, Marcus.

4 plays, 6 yards, 1:56

HOUSTON drive start at 09:41.

- 1-10 Oakland 26 Sisa, Damon rush for 3 yards to the OAKLAND23 (Swader, Carlos; Ellison, Caleb).
- 2-7 Oakland 23 Davis, M. rush for 6 yards to the OAKLAND17 (Johnson, Tre).
- 3-1 Oakland 17 Sisa, Damon rush for loss of 2 yards to the OAKLAND19 (Johnson, Tre).
- 4-3 Oakland 19 Jones, Trotter field goal attempt from 36 MISSED wide left, spot at OAKLAND20, clock 07:27.

4 plays, 7 yards, 2:14

OAKLAND drive start at 07:27.

- 1-10 Oakland 20 Jones, Ashton rush for 9 yards to the OAKLAND29 (Mims, Gates; Hagan, Garrett).
- 2-1 Oakland 29 Morris, Daune rush for 1 yard to the OAKLAND30, 1ST DOWN OAKLAND (Shaw, Travis; Edwards, R10 Ti).
- 1-10 Oakland 30 Jones, Ashton rush for 4 yards to the OAKLAND34 (Waggener, Owen; James, L.).
- 2-6 Oakland 34 Morris, Daune rush for 4 yards to the OAKLAND38 (Williams, Chyco).
- 3-2 Oakland 38 Jones, Ashton rush for 18 yards to the HOUSTON44, fumble forced by Yarbrough, D., fumble by Jones, Ashton recovered by HOUSTON Williams, Tony at HOUSTON49.

5 plays, 31 yards, 2:19

HOUSTON drive start at 05:08.

- 1-10 Houston 49 Sisa, Damon rush for 4 yards to the OAKLAND47 (Ramsey, Gus; Smith, Korey).
- 2-6 Oakland 47 Allen, Andre rush for 7 yards to the OAKLAND40, 1ST DOWN HOUSTON (Ellison, S.).

R15

- 1-10 Oakland 40 Sisa, Damon rush for 3 yards to the OAKLAND37 (Ramsey, Gus).
- 2-7 Oakland 37 Timeout Oakland, clock 03:38.
- 2-7 Oakland 37 Sisa, Damon rush for loss of 2 yards to the OAKLAND39 (Johnson, Tre).
- 3-9 Oakland 39 Day, Chandler rush for 1 yard to the OAKLAND38 (Ellison, S.; Smith, Korey).
- 4-8 Oakland 38 Timeout Houston, clock 01:59.
- 4-8 Oakland 38 Waggener, Owen pass complete to James, L. for 1 yard to the OAKLAND37 (Ellison, S.).

6 plays, 14 yards, 3:18

OAKLAND drive start at 01:50.

- 1-10 Oakland 37 Creasy, Kyler sacked for loss of 6 yards to the OAKLAND31 (Williams, Tony).
- 2-16 Oakland 31 Timeout Oakland, clock 01:38.
- 2-16 Oakland 31 Freeman, P. pass incomplete to Morris, Daune.
- 3-16 Oakland 31 Creasy, Kyler pass intercepted by Williams, Tony at the OAKLAND27, Williams, Tony return 27 yards to the OAKLAND0, TOUCHDOWN, clock 01:16, QB hurry by Edwards, Tj.

3 plays, minus 6 yards, 0:34

1-G Oakland 03 Jones, Trotter kick attempt good.

Houston 24, Oakland 9

Jones, Trotter kickoff 60 yards to the OAKLANDO, touchback.

OAKLAND drive start at 01:16.

- 1-10 Oakland 20 Freeman, P. pass incomplete to Runyan, Tayron (Humphreys, K.).
- 2-10 Oakland 20 Freeman, P. pass intercepted by Allen, Andre at the HOUSTON46, Allen, Andre return 11 yards to the OAKLAND43.

2 plays, 0 yards, 0:22

HOUSTON drive start at 00:54.

- 1-10 Oakland 43 TEAM rush for loss of 1 yard to the OAKLAND44.
- 2-11 Oakland 44 TEAM rush for loss of 2 yards to the OAKLAND46. End of game, clock 00:00.

2 plays, minus 3 yards, 0:54

FINAL SCORE: Houston 24, Oakland 9

		Time	1st Downs		,	Conversions					
Quarter Summary	Score	Poss	R	Р	X	Т	3rd	4th	Rushing	Passing	Penalties
Houston	14	06:49	1	0	0	1	0-2	0-1	12-23	1-1-0-1	1-5
Oakland	0	05:11	1	0	0	1	0-3	0-1	9-31	0-5-2-0	0-0



Quickie Statistics (4th quarter) Houston vs Oakland (Dec 2, 2023 at Chattanooga, TN)



	HOUSTON	OAKLAND
Score	24	9
FIRST DOWNS	15	10
RUSHES-YARDS (NET)	44-236	42-188
PASSING YDS (NET)	26	14
Passes Att-Comp-Int	16-4-1	11-3-3
TOTAL OFFENSE PLAYS-YARDS	60-262	53-202
Fumble Returns-Yards	0-0	0-0
Punt Returns-Yards	1-7	1-16
Kickoff Returns-Yards	0-0	2-45
Interception Returns-Yards	3-79	1-0
Punts (Number-Avg)	2-15.5	1-46.0
Fumbles-Lost	1-0	3-1
Penalties-Yards	5-40	7-52
Possession Time	23:02	24:52
Third-Down Conversions	3 of 11	3 of 12
Fourth-Down Conversions	2 of 3	2 of 4

Houston		Oakland		
Rushing	No. Gain Loss Net TD Lg Avg	Rushing N	o. Gain Loss Net TD	Lg Avg
Sisa, Damon	30 183 4 179 1 28 6.0	Morris, Daune	24 99 5 94 1	14 3.9
Day, Chandler	7 29 0 29 0 9 4.1	Jones, Ashton	12 70 1 69 0	18 5.8
Davis, M.	3 12 0 12 0 6 4.0	Creasy, Kyler	4 42 8 34 0	40 8.5
James, L.	1 12 0 12 0 12 12.0	TEAM	1 0 2 -2 0	0 -2.0
Passing	C-A-I Yds TD Long Sack	Passing	C-A-I Yds TD Lo	ng Sack
Day, Chandler	3-15-1 25 1 16 0	Freeman, P.	2-7-2 9 0	6 1
Waggener, Owen	1-1-0 1 0 1 0	Creasy, Kyler	1-3-1 5 0	5 2
Receiving	No. Yards TD Long		No. Yards TD Long	-
Allen, Andre	1 16 0 16	Bullard, Marcus		5 -
Waggener, Owen	1 6 0 6 1 3 1 3	Tutt, Craig	1 5 0 ! 1 3 0 ;	5 3
Jones, Shawne James, L.	1 3 1 3 1 1 0 1	Morris, Daune	1 3 0 .	3
James, E.				
Punting	No. Yds Avg Long In20 TB	<u>Punting</u> N	o. Yds Avg Long	In20 TB
Waggener, Owen	1 31 31.0 31 0 0	Taylor, Jacob	1 46 46.0 46	0 0
TEAM	1 0 0.0 0 0 0			
Punt Returns	No. Yards TD Long	Punt Returns N	No. Yards TD Long	1
Allen, Andre	1 7 0 7	Smith, Korey	1 16 0 0)
·		, ,		
Kick Returns	No. Yards TD Long		No. Yards TD Long	-
		Tutt, Craig	1 19 0 19	
		King, Kalijah	1 26 0 26)
Tackles	UA-A Total Sacks TFL	Tackles U	JA-A Total Sacks	TFL
Allen, Andre	3-7 6.5 0.0 0.0	Ramsey, Gus	6-2 7.0 0.0	0.0
Joiner, Jose	3-6 6.0 1.0 2.0		6-2 7.0 0.0	2.0
Waggener, Owen	2-6 5.0 0.0 0.0		5-1 5.5 0.0	0.0
Shaw, Travis	2-5 4.5 0.0 1.0	Ellison, Caleb	3-5 5.5 0.0	0.0
Qtr Time	Scoring Play			V-H
1st 02:57	OAKLAND - Morris, Daune 8 yd run (Tav	ylor, Jacob kick failed).	14-57 8:05	0 - 6
00:07	HOUSTON - Jones, Shawne 3 yd pass from Day, Char			7 - 6
2nd 08:03	HOUSTON - Jones, Trotter 25 yd field g			10 - 6
3rd 06:45	OAKLAND - Taylor, Jacob 32 vd field go			10 - 9

Qti	HIHE	Scoring Play	V-П
1st	02:57	OAKLAND - Morris, Daune 8 yd run (Taylor, Jacob kick failed), 14-57 8:05	0 - 6
	00:07	HOUSTON - Jones, Shawne 3 yd pass from Day, Chandler (Jones, Trotter kick), 11-80 2:50	7 - 6
2nd	08:03	HOUSTON - Jones, Trotter 25 yd field goal, 11-42 2:47	10 - 6
3rd	06:45	OAKLAND - Taylor, Jacob 32 yd field goal, 11-59 5:09	10 - 9
4th	11:43	HOUSTON - Sisa, Damon 2 yd run (Jones, Trotter kick), 17-80 7:08	17 - 9
	01:16	HOUSTON - Williams, Tony 27 yd interception return (Jones, Trotter kick)	24 - 9
		, , , , , , , , , , , , , , , , , , ,	



Quickie Statistics (Final) Houston vs Oakland (Dec 2, 2023 at Chattanooga, TN)



	HOUSTON	OAKLAND
Score	24	9
FIRST DOWNS	15	10
RUSHES-YARDS (NET)	44-236	42-188
PASSING YDS (NET)	26	14
Passes Att-Comp-Int	16-4-1	11-3-3
TOTAL OFFENSE PLAYS-YARDS	60-262	53-202
Fumble Returns-Yards	0-0	0-0
Punt Returns-Yards	1-7	1-16
Kickoff Returns-Yards	0-0	2-45
Interception Returns-Yards	3-79	1-0
Punts (Number-Avg)	2-15.5	1-46.0
Fumbles-Lost	1-0	3-1
Penalties-Yards	5-40	7-52
Possession Time	22:56	25:04
Third-Down Conversions	3 of 11	3 of 12
Fourth-Down Conversions	2 of 3	2 of 4
Red-Zone Scores-Chances	3-4	2-2


Houston Rushing Sisa, Damon Day, Chandler Davis, M. James, L.	No. Gain Loss Net TD Lg Avg 30 183 4 179 1 28 6.0 7 29 0 29 0 9 4.1 3 12 0 12 0 6 4.0 1 12 0 12 0 12 12.0	Oakland Rushing Morris, Daune Jones, Ashton Creasy, Kyler TEAM	No. Gain Loss Net TD 24 99 5 94 1 12 70 1 69 0 4 42 8 34 0 1 0 2 -2 0	Lg Avg 14 3.9 18 5.8 40 8.5 0 -2.0
Passing Day, Chandler Waggener, Owen	C-A-I Yds TD Long Sack 3-15-1 25 1 16 0 1-1-0 1 0 1 0	<u>Passing</u> Freeman, P. Creasy, Kyler	C-A-I Yds TD Lor 2-7-2 9 0 1-3-1 5 0	ng Sack 6 1 5 2
Receiving Allen, Andre Waggener, Owen Jones, Shawne James, L.	No. Yards TD Long 1 16 0 16 1 6 0 6 1 3 1 3 1 1 0 1	Receiving Bullard, Marcus Tutt, Craig Morris, Daune	No. Yards TD Long 1 6 0 6 1 5 0 5 1 3 0 3	
Punting Waggener, Owen TEAM	No. Yds Avg Long In20 TB 1 31 31.0 31 0 0 1 0 0.0 0 0 0	Punting Taylor, Jacob	No. Yds Avg Long I 1 46 46.0 46	n20 TB 0 0
Punt Returns Allen, Andre	No. Yards TD Long 1 7 0 7	Punt Returns Smith, Korey	No. Yards TD Long 1 16 0 0	
Kick Returns	No. Yards TD Long	Kick Returns Tutt, Craig King, Kalijah	No. Yards TD Long 1 19 0 19 1 26 0 26	
Tackles Allen, Andre Joiner, Jose Waggener, Owen Shaw, Travis	UA-A Total Sacks TFL 3-7 6.5 0.0 0.0 3-6 6.0 1.0 2.0 2-6 5.0 0.0 0.0 2-5 4.5 0.0 1.0	Tackles Ramsey, Gus Johnson, Tre Ellison, S. Ellison, Caleb	UA-A Total Sacks 6-2 7.0 0.0 6-2 7.0 0.0 5-1 5.5 0.0 3-5 5.5 0.0	TFL 0.0 2.0 0.0 0.0
Otr Time 1st 02:57	Scoring Play OAKLAND - Morris, Daune 8 yd run (Tay	ylor, Jacob kick failed)	, 14-57 8:05	V-H 0 - 6
00:07	HOUSTON - Jones, Shawne 3 yd pass from Day, Chan	dler (Jones, Trotter kick), 11-8	30 2:50	7 - 6

Qtr	Time	Scoring Play	V-H
1st	02:57	OAKLAND - Morris, Daune 8 yd run (Taylor, Jacob kick failed), 14-57 8:05	0 - 6
	00:07	HOUSTON - Jones, Shawne 3 yd pass from Day, Chandler (Jones, Trotter kick), 11-80 2:50	7 - 6
2nd	08:03	HOUSTON - Jones, Trotter 25 yd field goal, 11-42 2:47	10 - 6
3rd	06:45	OAKLAND - Taylor, Jacob 32 yd field goal, 11-59 5:09	10 - 9
4th	11:43	HOUSTON - Sisa, Damon 2 yd run (Jones, Trotter kick), 17-80 7:02	17 - 9
	01:16	HOUSTON - Williams, Tony 27 yd interception return (Jones, Trotter kick)	24 - 9

2022 Class 6A State Football Playoffs

November 4 - December 3, 2022





Notes

All times are local time. In the first and second rounds the higher seeded team shall be the host school. In the third round and semifinals in even-numbered years the bottom team in each bracket shall be the host team. If two teams from the same region meet in the third round, the team seeded higher in the region standings shall host.



Scoring Summary (Final) TSSAA Blue Cross Bowl



Oakland vs Beech (Dec. 3, 2022 at Chattanooga, Tenn.)

Oakland (14-1) vs. Beech (13-2)

Date: Dec. 3, 2022 • Site: Chattanooga, Tenn. • Stadium: Finley Stadium

Attendance:

Score by Quarters	1	2	3	4	Total
Oakland	7	7	28	0	42
Beech	0	6	0	0	6

Qtr Time	Scoring Play	V-H
1st 07:53	OAKLAND - Bell, Mason 3 yd run (Taylor, Jacob kick), 8-40 4:07	7 - 0
2nd 04:51	OAKLAND - Taylor, Eric 11 yd run (Taylor, Jacob kick), 16-91 8:02	14 - 0
00:28	BEECH - Sheely, Trent 9 yd pass from Courtney, Jp (Krall, Nicholas kick failed), 11-77 4:11	14 - 6
3rd 07:27	OAKLAND - Taylor, Eric 1 yd run (Taylor, Jacob kick), 4-96 1:33	21 - 6
04:30	OAKLAND - Taylor, Eric 4 yd run (Taylor, Jacob kick), 3-17 1:16	28 - 6
03:00	OAKLAND - Taylor, Eric 4 yd run (Taylor, Jacob kick), 2-5 0:45	35 - 6
00:21	OAKLAND - Jackson, Quincy 57 yd pass from Hewitt, Kade (Taylor, Jacob kick), 1-57 0:12	42 - 6

Kickoff time: 7:28 pm • End of Game: 9:39 pm • Total elapsed time: 2:11

Officials: Referee: William Plantz; Umpire: Brian Grooms; Linesman: Kenny Brewer;

Line judge: Mike Perham; Back judge: Todd Jones; Field judge: Edward Arnell;

Side judge: Shawn Johnson; Center judge: R. Morgan - ECO; Temperature: 54 • Wind: NE 6 mph • Weather: Mostly Cloudy

Most outstanding player: Eric Taylor, Oakland



Team Statistics (Final) TSSAA Blue Cross Bowl Oakland vs Beech (Dec. 3, 2022 at Chattanooga, Tenn.)



	OAKLAND	BEECH
FIRST DOWNS	15	15
Rushing	13	9
Passing	1	3
Penalty	1	3
NET YARDS RUSHING	277	121
Rushing Attempts	39	44
Average Per Rush	7.1	2.8
Rushing Touchdowns	5	0
Yards Gained Rushing	279	176
Yards Lost Rushing	2	55
NET YARDS PASSING	65	78
Completions-Attempts-Int	3-5-0	4-11-0
Average Per Attempt	13.0	7.1
Average Per Completion	21.7	19.5
Passing Touchdowns	1	1
TOTAL OFFENSE YARDS	342	199
Total offense plays	44	55
Average Gain Per Play	7.8	3.6
Fumbles: Number-Lost	0-0	3-1
Penalties: Number-Yards	5-46	3-13
PUNTS-YARDS	0-0	3-97
Average Yards Per Punt	0.0	32.3
Net Yards Per Punt	0.0	32.3
Inside 20	0	1
50+ Yards	0	0
Touchbacks	0	0
Fair catch KICKOFFS-YARDS	7-414	2-82
Average Yards Per Kickoff	59.1	41.0
Net Yards Per Kickoff	40.1	19.0
Touchbacks	3	0
Fair Catch Yards	0	0
Punt returns: Number-Yards-TD	0-0-0	0-0-0
Average Per Return	0.0	0.0
Kickoff returns: Number-Yds-TD	2-44-0	4-73-0
Average Per Return	22.0	18.2
Interceptions: Number-Yds-TD	0-0-0	0-0-0
Fumble Returns: Number-Yds-TD	0-0-0	0-0-0
Miscellaneous Yards	0	0
Possession Time	18:40	29:20
1st Quarter	6:02	5:58
2nd Quarter	7:37	4:23
3rd Quarter	3:46	8:14
4th Quarter	1:15	10:45
Third-Down Conversions	2 of 6	5 of 13
Fourth-Down Conversions	1 of 2	2 of 5
Red-Zone Scores-Chances	5-5	1-3
Touchdowns	5-5	1-3
Field goals	0-5	0-3
Sacks By: Number-Yards	1-8	0-0
PAT Kicks	6-6	0-1
Field Goals	0-0	0-0
Points off turnovers	7	0



Individual Statistics (Final) TSSAA Blue Cross Bowl Oakland vs Beech (Dec. 3, 2022 at Chattanooga, Tenn.)



Oakland	Beech
Cakiano	BEECH

Rushing Taylor, Eric Hewitt, Kade Puckett, C.J. James, Khalil Bell, Mason TEAM Totals	No. Gain Loss Net TD Lg Avg 18 175 0 175 4 83 9.7 8 33 0 33 0 8 4.1 3 25 0 25 0 20 8.3 5 23 0 23 0 8 4.6 4 23 0 23 1 9 5.8 1 0 2 -2 0 0 -2.0 39 279 2 277 5 83 7.1	Rushing Johnson, Darius Courtney, Jp Law, Justyce Sheely, Trent TEAM Thieman, Caden Totals	No. Gain Loss Net TD Lg Avg 22 122 0 122 0 17 5.5 10 45 0 45 0 24 4.5 4 9 8 1 0 6 0.2 1 -1 0 -1 0 0 -1.0 3 0 23 -23 0 0 -7.7 4 1 24 -23 0 1 -5.8 44 176 55 121 0 24 2.8
Passing Hewitt, Kade Totals	C-A-I Yds TD Long Sack 3-5-0 65 1 57 0 3-5-0 65 1 57 0	Passing Law, Justyce Courtney, Jp Totals	C-A-I Yds TD Long Sack 3-9-0 69 0 43 1 1-2-0 9 1 9 0 4-11-0 78 1 43 1
Receiving Jackson, Quincy Bullard, Marcus Hill, Tamari Totals	No. Yards TD Long 1 57 1 57 1 7 0 7 1 1 0 1 3 65 1 57	Receiving Brown, Cooper Nix, Tyler Sheely, Trent Thieman, Caden Totals	No. Yards TD Long 1 43 0 43 1 20 0 20 1 9 1 9 1 6 0 6 4 78 1 43
Punting Totals	No. Yds Avg Long In20 TB 0 0 0.0 0 0 0	Punting Courtney, Jp Totals	No. Yds Avg Long In20 TB 3 97 32.3 45 1 0 3 97 32.3 45 1 0
Returns Hill, Tamari Taylor, Eric Totals	Punt Kickoff Intercept No Yds Lg No Yds Lg No Yds Lg 0 0 0 1 15 15 0 0 0 0 0 0 1 29 29 0 0 0 0 0 0 2 44 29 0 0 0	Returns N Stanberry, R. Johnson, Darius Totals	Punt Kickoff Intercept No Yds Lg No Yds Lg No Yds Lg 0 0 0 3 59 21 0 0 0 0 0 0 1 14 14 0 0 0 0 0 0 4 73 21 0 0 0
Field goals	Qtr Time Dist Result	Field goals C	Otr Time Dist Result
Kickoffs			
Taylor, Jacob	No. Yards Avg TB OB 7 414 59.1 3 0	Kickoffs Krall, Nicholas	No. Yards Avg TB OB 2 82 41.0 0 0

FUMBLES: Oakland-None. Beech-Thieman, Caden 1-0; TEAM 1-1; Sheely, Trent 1-0.



Defensive Statistics (Final) TSSAA Blue Cross Bowl Oakland vs Beech (Dec. 3, 2022 at Chattanooga, Tenn.)



# Oakland	Solo	Ast	Total	Sacks-Yds	TFL-Yds	FF	FR-Yds	Int-Yds	BrUp	Blks	QBH
23 Franklin, J.	7	3	8.5	-	-	-	-	-	-	-	_
33 Hepborn, Nathan	2	6	5.0	-	2.0-2	1	-	-	-	-	-
74 Hewitt, Duce	2	4	4.0	0.5-4	0.5-4	-	-	-	-	-	-
26 Smith, Korey	2	3	3.5	-	0.5-1	-	-	-	-	-	1
21 Oldham, Dreveon	2	3	3.5	-	-	-	-	-	-	-	-
96 Rodgers, M.	1	5	3.5	-	0.5-1	-	-	-	-	-	-
20 Burrell, Ethan	0	6	3.0	-	0.5-1	-	-	-	-	-	-
99 Owens, Ian	0	5	2.5	-	0.5-0	-	-	-	-	-	2
3 Bell, Mason	1	2	2.0	-	-	-	1-0	-	-	-	-
24 Lisenbee, Q.	1	2	2.0	-	-	-	-	-	-	-	-
9 Floyd, Cameron	1	1	1.5	-	-	-	-	-	-	-	-
7 Haynesworth, A.	1	1	1.5	-	-	-	-	-	-	-	-
5 Taylor, Eric	0	3	1.5	0.5-4	0.5-4	-	-	-	-	-	1
13 Johnson, Tre	1	0	1.0	-	1.0-3	-	-	-	-	-	-
44 Buntyn, J.	1	0	1.0	-	-	-	-	-	-	-	-
19 Ramsey, Gus	0	2	1.0	-	-	-	-	-	-	-	-
6 Lovinski, Max	0	1	0.5	-	-	-	-	-	-	-	-
16 Ellison, Caleb	0	1	0.5	-	-	-	-	-	-	-	-
50 Norfolk, Q.	0	1	0.5	-	-	-	-	-	-	-	-
14 Gaiter, Bryson	0	1	0.5	-	-	-	-	-	-	-	-
T-+-I-	0.0		47.0	1 0 0			1 0				
Totals	22	50	47.0	1.0-8	6.0-16	1	1-0	0-0	0	0	4
						-			_	· ·	•
# Beech	Solo	Ast	Total	1.0-8 Sacks-Yds	TFL-Yds	-	FR-Yds	0-0 Int-Yds	0 BrUp	0 Blks	4 QBH
# Beech 37 Watson, Noah	Solo 4	Ast 3	Total 5.5			-			_	· ·	•
# Beech 37 Watson, Noah 1 Thieman, Caden	Solo 4 4	Ast 3 2	Total 5.5 5.0	Sacks-Yds - -	TFL-Yds - -	FF - -			_	· ·	•
# Beech 37 Watson, Noah 1 Thieman, Caden 7 Courtney, Jp	Solo 4 4 2	Ast 3 2 4	Total 5.5 5.0 4.0		TFL-Yds	-			_	· ·	•
# Beech 37 Watson, Noah 1 Thieman, Caden 7 Courtney, Jp 0 Nix, Tyler	Solo 4 4 2 3	Ast 3 2 4 1	Total 5.5 5.0 4.0 3.5	Sacks-Yds - - - -	TFL-Yds - -	FF - -			_	· ·	•
# Beech 37 Watson, Noah 1 Thieman, Caden 7 Courtney, Jp 0 Nix, Tyler 13 Hanks, Bronco	Solo 4 4 2 3 2	Ast 3 2 4 1 3	Total 5.5 5.0 4.0 3.5 3.5	Sacks-Yds - - - - -	TFL-Yds - -	FF - -			_	· ·	•
# Beech 37 Watson, Noah 1 Thieman, Caden 7 Courtney, Jp 0 Nix, Tyler 13 Hanks, Bronco 64 Lunsford, Andre	Solo 4 4 2 3 2 2	Ast 3 2 4 1 3 0	Total 5.5 5.0 4.0 3.5 3.5 2.0	Sacks-Yds - - - - - -	TFL-Yds - -	FF - -			_	· ·	•
# Beech 37 Watson, Noah 1 Thieman, Caden 7 Courtney, Jp 0 Nix, Tyler 13 Hanks, Bronco 64 Lunsford, Andre 2 Lee, Jordan	Solo 4 4 2 3 2 2 1	Ast 3 2 4 1 3 0 2	Total 5.5 5.0 4.0 3.5 3.5 2.0 2.0	Sacks-Yds - - - - -	TFL-Yds - -	FF - -			_	· ·	•
# Beech 37 Watson, Noah 1 Thieman, Caden 7 Courtney, Jp 0 Nix, Tyler 13 Hanks, Bronco 64 Lunsford, Andre 2 Lee, Jordan 26 Johnson, Darius	Solo 4 4 2 3 2 2 1 1	Ast 3 2 4 1 3 0 2 2 2	Total 5.5 5.0 4.0 3.5 3.5 2.0 2.0 2.0	Sacks-Yds - - - - - - -	TFL-Yds - -	FF - -			_	· ·	•
# Beech 37 Watson, Noah 1 Thieman, Caden 7 Courtney, Jp 0 Nix, Tyler 13 Hanks, Bronco 64 Lunsford, Andre 2 Lee, Jordan 26 Johnson, Darius 70 Sorenson, M.	Solo 4 4 2 3 2 2 1 1 1	Ast 3 2 4 1 3 0 2 2 1	Total 5.5 5.0 4.0 3.5 3.5 2.0 2.0 2.0 1.5	Sacks-Yds	TFL-Yds - -	FF - -			_	· ·	•
# Beech 37 Watson, Noah 1 Thieman, Caden 7 Courtney, Jp 0 Nix, Tyler 13 Hanks, Bronco 64 Lunsford, Andre 2 Lee, Jordan 26 Johnson, Darius 70 Sorenson, M. 54 Nelson, Camron	Solo 4 4 2 3 2 2 1 1 1	Ast 3 2 4 1 3 0 2 2 1 1	Total 5.5 5.0 4.0 3.5 3.5 2.0 2.0 1.5 1.5	Sacks-Yds	TFL-Yds - -	FF - -			_	· ·	•
# Beech 37 Watson, Noah 1 Thieman, Caden 7 Courtney, Jp 0 Nix, Tyler 13 Hanks, Bronco 64 Lunsford, Andre 2 Lee, Jordan 26 Johnson, Darius 70 Sorenson, M. 54 Nelson, Camron 28 Chalfont, Rylan	Solo 4 4 2 3 2 2 1 1 1 1 0	Ast 3 2 4 1 3 0 2 2 1 1 3	Total 5.5 5.0 4.0 3.5 3.5 2.0 2.0 1.5 1.5	Sacks-Yds	TFL-Yds - -	FF - -			_	· ·	•
# Beech 37 Watson, Noah 1 Thieman, Caden 7 Courtney, Jp 0 Nix, Tyler 13 Hanks, Bronco 64 Lunsford, Andre 2 Lee, Jordan 26 Johnson, Darius 70 Sorenson, M. 54 Nelson, Camron 28 Chalfont, Rylan 14 Stanberry, R.	Solo 4 4 2 3 2 1 1 1 0 1	Ast 3 2 4 1 3 0 2 1 1 3 0 0 0	Total 5.5 5.0 4.0 3.5 3.5 2.0 2.0 1.5 1.5 1.0	Sacks-Yds	TFL-Yds	FF - -		Int-Yds	_	Blks	•
# Beech 37 Watson, Noah 1 Thieman, Caden 7 Courtney, Jp 0 Nix, Tyler 13 Hanks, Bronco 64 Lunsford, Andre 2 Lee, Jordan 26 Johnson, Darius 70 Sorenson, M. 54 Nelson, Camron 28 Chalfont, Rylan 14 Stanberry, R. 44 Layhew, Luke	Solo 4 4 2 3 2 1 1 1 1 1 1 1 1 1 1 1 1 1 1 1 1 1	Ast 3 2 4 1 3 0 2 1 1 3 0 0 0	Total 5.5 5.0 4.0 3.5 3.5 2.0 2.0 1.5 1.5 1.0 1.0	Sacks-Yds	TFL-Yds - -	FF - -			_	· ·	•
# Beech 37 Watson, Noah 1 Thieman, Caden 7 Courtney, Jp 0 Nix, Tyler 13 Hanks, Bronco 64 Lunsford, Andre 2 Lee, Jordan 26 Johnson, Darius 70 Sorenson, M. 54 Nelson, Camron 28 Chalfont, Rylan 14 Stanberry, R. 44 Layhew, Luke 5 Harris, Kajuan	Solo 4 4 2 3 2 1 1 1 1 0 1 0	Ast 3 2 4 1 3 0 2 2 1 1 3 0 0 2 2 2	Total 5.5 5.0 4.0 3.5 3.5 2.0 2.0 1.5 1.5 1.0 1.0	Sacks-Yds	TFL-Yds	FF - -		Int-Yds	_	Blks	•
# Beech 37 Watson, Noah 1 Thieman, Caden 7 Courtney, Jp 0 Nix, Tyler 13 Hanks, Bronco 64 Lunsford, Andre 2 Lee, Jordan 26 Johnson, Darius 70 Sorenson, M. 54 Nelson, Camron 28 Chalfont, Rylan 14 Stanberry, R. 44 Layhew, Luke 5 Harris, Kajuan 74 Overstreet, B.	Solo 4 4 2 3 2 1 1 1 0 1 0 0	Ast 3 2 4 1 3 0 2 2 1 1 3 0 0 2 1	Total 5.5 5.0 4.0 3.5 3.5 2.0 2.0 2.0 1.5 1.5 1.0 1.0 0.5	Sacks-Yds	TFL-Yds	FF - -	FR-Yds	Int-Yds	_	Blks	•
# Beech 37 Watson, Noah 1 Thieman, Caden 7 Courtney, Jp 0 Nix, Tyler 13 Hanks, Bronco 64 Lunsford, Andre 2 Lee, Jordan 26 Johnson, Darius 70 Sorenson, M. 54 Nelson, Camron 28 Chalfont, Rylan 14 Stanberry, R. 44 Layhew, Luke 5 Harris, Kajuan	Solo 4 4 2 3 2 1 1 1 1 0 1 0	Ast 3 2 4 1 3 0 2 2 1 1 3 0 0 2 2 2	Total 5.5 5.0 4.0 3.5 3.5 2.0 2.0 1.5 1.5 1.0 1.0	Sacks-Yds	TFL-Yds	FF - -		Int-Yds	_	Blks	•



Drive Chart (By Team) (Final) TSSAA Blue Cross Bowl



Oakland vs Beech (Dec. 3, 2022 at Chattanooga, Tenn.)

	Drive Started					Driv	Consumed		
Team	Qtr	Spot	Time	Obtained	Spot	Time	How lost	PI - Yds	TOP
OAKLAN	1st	B40	12:00	Kickoff	B00	07:53	*TOUCHDOWN	8 - 40	4:07 .
OAKLAN		B40	05:02	Punt	B31	04:00	Downs	4 - 9	1:02
OAKLAN		009	00:53	Punt	B00	04:51	*TOUCHDOWN	16 - 91	8:02 .
OAKLAN	2nd	022	00:20	Kickoff	O50	00:00	End of half	3 - 28	0:20
OAKLAN	3rd	O04	09:00	Downs	B00	07:27	*TOUCHDOWN	4 - 96	1:33 .
OAKLAN		B17	05:46	Downs	B00	04:30	*TOUCHDOWN	3 - 17	1:16.
OAKLAN		B05	03:45	Fumble	B00	03:00	*TOUCHDOWN	2 - 5	0:45 .
OAKLAN		O43	00:33	Punt	B00	00:21	*TOUCHDOWN	1 - 57	0:12
OAKLAN	4th	007	01:15	Downs	006	00:00	End of half	3 - (1)	1:15

	1st	2nd	3rd	4th	1st	2nd	
Oakland	Qtr	Qtr	Qtr	Qtr	Half	Half	Total
Time of possession	06:02	07:37	03:46	01:15	13:39	05:01	18:40
3rd down conversions	0-2	2-3	0-0	0-1	2-5	0-1	2-6
Average field position	O43	022	B44	007	O37	046	O42
4th down conversions	0-1	1-1	0-0	0-0	1-2	0-0	1-2

		Drive Started				Driv	Consumed		
Team	Qtr	Spot	Time	Obtained	Spot	Time	How lost	PI - Yds	TOP
BEECH	1st	B20	07:53	Kickoff	B12	05:02	Punt	4 - (8)	2:51
BEECH		B31	04:00	Downs	B46	00:53	Punt	6 - 15	3:07
BEECH	2nd	B23	04:39	Kickoff	000	00:28	*TOUCHDOWN	11 - 77	4:11 .
BEECH	3rd	B21	11:53	Kickoff	O04	09:00	Downs	8 - 75	2:53.
BEECH		B20	07:19	Kickoff	B17	05:46	Downs	4 - (3)	1:33
BEECH		B20	04:30	Kickoff	B05	03:45	Fumble	2 - (15)	0:45
BEECH		B15	02:52	Kickoff	B33	00:33	Punt	6 - 18	2:19
BEECH		B20	00:21	Kickoff	007	01:15	Downs	14 - 73	11:0.

	1st	2nd	3rd	4th	1st	2nd		
Beech	Qtr	Qtr	Qtr	Qtr	Half	Half	Total	
Time of possession	05:58	04:23	08:14	10:45	10:21	18:59	29:20	
3rd down conversions	1-3	1-2	2-5	1-3	2-5	3-8	5-13	
Average field position	B25	B23	B19	-	B24	B19	B21	
4th down conversions	0-0	1-1	0-2	1-2	1-1	1-4	2-5	



Drive Chart (By Quarter) (Final) TSSAA Blue Cross Bowl Oakland vs Beech (Dec. 3, 2022 at Chattanooga, Tenn.)



			Drive Started			Drive	Consumed		
Team	Qtr	Spot	Time	Obtained	Spot	Time	How lost	PI - Yds	TOP
OAKLAN	1st	B40	12:00	Kickoff	B00	07:53	*TOUCHDOWN	8 - 40	4:07 .
BEECH		B20	07:53	Kickoff	B12	05:02	Punt	4 - (8)	2:51
OAKLAN		B40	05:02	Punt	B31	04:00	Downs	4 - 9	1:02
BEECH		B31	04:00	Downs	B46	00:53	Punt	6 - 15	3:07
OAKLAN		009	00:53	Punt	B00	04:51	*TOUCHDOWN	16 - 91	8:02 .
BEECH	2nd	B23	04:39	Kickoff	000	00:28	*TOUCHDOWN	11 - 77	4:11.
OAKLAN		O22	00:20	Kickoff	O50	00:00	End of half	3 - 28	0:20
BEECH	3rd	B21	11:53	Kickoff	O04	09:00	Downs	8 - 75	2:53 .
OAKLAN		O04	09:00	Downs	B00	07:27	*TOUCHDOWN	4 - 96	1:33 .
BEECH		B20	07:19	Kickoff	B17	05:46	Downs	4 - (3)	1:33
OAKLAN		B17	05:46	Downs	B00	04:30	*TOUCHDOWN	3 - 17	1:16 .
BEECH		B20	04:30	Kickoff	B05	03:45	Fumble	2 - (15)	0:45
OAKLAN		B05	03:45	Fumble	B00	03:00	*TOUCHDOWN	2 - 5	0:45 .
BEECH		B15	02:52	Kickoff	B33	00:33	Punt	6 - 18	2:19
OAKLAN		O43	00:33	Punt	B00	00:21	*TOUCHDOWN	1 - 57	0:12
BEECH		B20	00:21	Kickoff	O07	01:15	Downs	14 - 73	11:0.
OAKLAN	4th	O07	01:15	Downs	006	00:00	End of half	3 - (1)	1:15



Play-by-Play Summary (1st quarter) Oakland vs Beech (Dec. 3, 2022 at Chattanooga, Tenn.)



R2

Captains: Beech, Nix, Courtney, Hanks, Overstreet Captains: Oakland, Taylor, Floyd, Hewitt, Bowman Oakland wins toss & will receive; Beech to defend west goal 1-10 Oakland 40 BEECH ball on BEECH40. Krall, Nicholas kickoff 29 yards to the OAKLAND31, Taylor, Eric return 29 yards to the BEECH40 (Thieman, Caden). Bell, Mason rush for 9 yards to the BEECH31 (Watson, Noah). 1-10 Beech 40 Taylor, Eric rush for 7 yards to the BEECH24, 1ST DOWN OAKLAND (Watson, Noah; Chalfont, Beech 31 R1 1-10 Beech 24 Taylor, Eric rush for 5 yards to the BEECH19 (Nix, Tyler). Taylor, Eric rush for 6 yards to the BEECH13, 1ST DOWN OAKLAND (Nix, Tyler; Nelson, 2-5 Beech 19 R2 Taylor, Eric rush for 2 yards to the BEECH11 (Overstreet, B.; Hanks, Bronco). 1-10 Beech 13 2-8 Beech 11 Hewitt, Kade pass complete to Hill, Tamari for 1 yard to the BEECH10, out-of-bounds 3-7 Beech 10 Hewitt, Kade rush for 4 yards to the BEECH6 (Courtney, Jp). 4-3 Beech 06 PENALTY BEECH encroachment 3 yards to the BEECH3, 1ST DOWN OAKLAND. Х3 1-G Beech 03 Bell, Mason rush for 3 yards to the BEECHO, TOUCHDOWN, clock 07:53. 1-G Beech 03 Taylor, Jacob kick attempt good. Oakland 7, Beech 0 8 plays, 40 yards, 4:07 Taylor, Jacob kickoff 60 yards to the BEECHO, touchback.

BEECH drive start at 07:53.

1-10	Beech 20	Johnson, Darius rush for 13 yards to the BEECH33, 1ST DOWN BEECH (Bell, Mason).	R1
	Beech 33	Thieman, Caden rush for no gain to the BEECH33 (Burrell, Ethan; Hepborn, Nathan).	
2-10	Beech 33	Thieman, Caden rush for loss of 1 yard to the BEECH32, fumble forced by Hepborn, Nathan,	
		fumble by Thieman, Caden recovered by BEECH Law, Justyce at BEECH10.	
3-33	Beech 10	PENALTY BEECH false start 5 yards to the BEECH5.	
3-38	Beech 05	Courtney, Jp rush for 7 yards to the BEECH12 (Franklin, J.).	
4-31	Beech 12	Courtney, Jp punt 28 yards to the BEECH40, out-of-bounds.	

4 plays, minus 8 yards, 2:51

OAKLAND drive start at 05:02.

- 1-10 Beech 40 Puckett, C.J. rush for 2 yards to the BEECH38 (Nelson, Camron).
 2-8 Beech 38 Hewitt, Kade pass incomplete to Hill, Tamari (Stanberry, R.).
 3-8 Beech 38 Hewitt, Kade rush for no gain to the BEECH38 (Hanks, Bronco).
- 4-8 Beech 38 Hewitt, Kade pass complete to Bullard, Marcus for 7 yards to the BEECH31 (Thieman, Caden; Lee, Jordan).

4 plays, 9 yards, 1:02

BEECH drive start at 04:00.

- 1-10 Beech 31 Johnson, Darius rush for 7 yards to the BEECH38 (Burrell, Ethan; Hepborn, Nathan).
- 2-3 Beech 38 Law, Justyce pass incomplete to Flowers, Rees.
- 3-3 Beech 38 Johnson, Darius rush for 5 yards to the BEECH43, 1ST DOWN BEECH (Franklin, J.).
- 1-10 Beech 43 Courtney, Jp rush for 1 yard to the BEECH44 (Taylor, Eric; Hepborn, Nathan).
- 2-9 Beech 44 Courtney, Jp rush for 2 yards to the BEECH46 (Franklin, J.)
- 3-7 Beech 46 Law, Justyce pass incomplete to Flowers, Rees, QB hurry by Smith, Korey.
- 4-7 Beech 46 Courtney, Jp punt 45 yards to the OAKLAND9, downed.

6 plays, 15 yards, 3:07

OAKLAND drive start at 00:53.

1-10 Oakland 09 Hewitt, Kade rush for 5 yards to the OAKLAND14 (Thieman, Caden).

2-5 Oakland 14 Hewitt, Kade rush for 7 yards to the OAKLAND21, 1ST DOWN OAKLAND (Watson, Noah).

END OF 1st QUARTER: Oakland 7, Beech 0

		Time		1st D	owns	5	Conver	sions			
Quarter Summary	Score	Poss	R	Р	Χ	Т	3rd	4th	Rushing	Passing	Penalties
Oakland	7	06:02	3	0	1	4	0-2	0-1	11-50	2-3-0-8	0-0
Beech	0	05:58	2	0	0	2	1-3	0-0	8-12	0-2-0-0	2-8



Quickie Statistics (1st quarter) Oakland vs Beech (Dec. 3, 2022 at Chattanooga, Tenn.)



	OAKLAND	BEECH
Score	7	0
FIRST DOWNS	4	2
RUSHES-YARDS (NET)	11-50	8-12
PASSING YDS (NET)	8	0
Passes Att-Comp-Int	3-2-0	2-0-0
TOTAL OFFENSE PLAYS-YARDS	14-58	10-12
Fumble Returns-Yards	0-0	0-0
Punt Returns-Yards	0-0	0-0
Kickoff Returns-Yards	1-29	0-0
Interception Returns-Yards	0-0	0-0
Punts (Number-Avg)	0-0.0	2-36.5
Fumbles-Lost	0-0	1-0
Penalties-Yards	0-0	2-8
Possession Time	06:02	05:58
Third-Down Conversions	0 of 2	1 of 3
Fourth-Down Conversions	0 of 1	0 of 0

Oakland		Beech
Rushing Taylor, Eric Hewitt, Kade Bell, Mason Puckett, C.J.	No. Gain Loss Net TD Lg Avg 4 20 0 20 0 7 5.0 4 16 0 16 0 7 4.0 2 12 0 12 1 9 6.0 1 2 0 2 0 2 2.0	Rushing No. Gain Loss Net TD Lg Avg Johnson, Darius 3 25 0 25 0 13 8.3 Courtney, Jp 3 10 0 10 0 7 3.3 Thieman, Caden 2 0 23 -23 0 0-11.5
Passing	C-A-I Yds TD Long Sack	Passing C-A-I Yds TD Long Sack
Hewitt, Kade	2-3-0 8 0 7 0	Law, Justyce 0-2-0 0 0 0
Receiving	No. Yards TD Long	Receiving No. Yards TD Long
Bullard, Marcus Hill, Tamari	1 7 0 7 1 1 0 1	
Punting	No. Yds Avg Long In20 TB	Punting No. Yds Avg Long In20 TB
		Courtney, Jp 2 73 36.5 45 1 0
Punt Returns	No. Yards TD Long	Punt Returns No. Yards TD Long
Kick Returns	No. Yards TD Long	Kick Returns No. Yards TD Long
Taylor, Eric	1 29 0 29	
Tackles	UA-A Total Sacks TFL	Tackles UA-A Total Sacks TFL
Franklin, J.	3-0 3.0 0.0 0.0	Thieman, Caden 2-1 2.5 0.0 0.0
Franklin, J. Hepborn, Nathan	3-0 3.0 0.0 0.0 1-3 2.5 0.0 1.0	Thieman, Caden 2-1 2.5 0.0 0.0 Watson, Noah 2-1 2.5 0.0 0.0
Franklin, J. Hepborn, Nathan Bell, Mason	3-0 3.0 0.0 0.0 1-3 2.5 0.0 1.0 1-0 1.0 0.0 0.0	Thieman, Caden 2-1 2.5 0.0 0.0 Watson, Noah 2-1 2.5 0.0 0.0 Courtney, Jp 2-0 2.0 0.0 0.0
Franklin, J. Hepborn, Nathan	3-0 3.0 0.0 0.0 1-3 2.5 0.0 1.0	Thieman, Caden 2-1 2.5 0.0 0.0 Watson, Noah 2-1 2.5 0.0 0.0
Franklin, J. Hepborn, Nathan Bell, Mason	3-0 3.0 0.0 0.0 1-3 2.5 0.0 1.0 1-0 1.0 0.0 0.0	Thieman, Caden 2-1 2.5 0.0 0.0 Watson, Noah 2-1 2.5 0.0 0.0 Courtney, Jp 2-0 2.0 0.0 0.0 Hanks, Bronco 1-1 1.5 0.0 0.0 V-H



Play-by-Play Summary (2nd quarter) Oakland vs Beech (Dec. 3, 2022 at Chattanooga, Tenn.)



R11

		art of 2nd quarter, clock 12:00.	
		ylor, Eric rush for 8 yards to the OAKLAND29 (Thieman, Caden). ylor, Eric rush for 8 yards to the OAKLAND37, 1ST DOWN OAKLAND (Thieman, Caden).	R5
1-10 Oak		II, Mason rush for 7 yards to the OAKLAND44 (Watson, Noah; Courtney, Jp).	NO
		witt, Kade rush for 2 yards to the OAKLAND46 (Lunsford, Andre).	
		ylor, Eric rush for 4 yards to the 50 yardline, 1ST DOWN OAKLAND (Watson, Noah).	R6
1-10 Oak 2-7 Bee		ewitt, Kade rush for 3 yards to the BEECH47 (Sorenson, M.). ylor, Eric rush for 6 yards to the BEECH41 (Watson, Noah).	
		ylor, Eric rush for no gain to the BEECH41.	
		meout Oakland, clock 07:37.	
		ylor, Eric rush for 6 yards to the BEECH35, 1ST DOWN OAKLAND (Lee, Jordan).	R7
1-10 Bee		ylor, Eric rush for 7 yards to the BEECH28 (Johnson, Darius).	5.0
2-3 Bee		ylor, Eric rush for 4 yards to the BEECH24, 1ST DOWN OAKLAND, out-of-bounds (Nix, ler).	R8
1-10 Bee		ylor, Eric rush for 9 yards to the BEECH15 (Nix, Tyler).	
		ewitt, Kade rush for 4 yards to the BEECH11, 1ST DOWN OAKLAND (Watson, Noah; Courtney,	R9
	Jp)		
1-10 Bee		ylor, Eric rush for 11 yards to the BEECHO, 1ST DOWN OAKLAND, TOUCHDOWN, clock 04:51.	R10
1-G Bee	ech 03 Ta	ylor, Jacob kick attempt good. Oakland 14, Beech 0	
		16 plays, 91 yards, 8:14	
	Ta	ylor, Jacob kickoff 58 yards to the BEECH2, Stanberry, R. return 21 yards to the	
		ECH23 (Buntyn, J.).	
	e start at 0		
1-10 2-2	Beech 23 Beech 31	Johnson, Darius rush for 8 yards to the BEECH31 (Smith, Korey). Johnson, Darius rush for 17 yards to the BEECH48, 1ST DOWN BEECH (Lisenbee, Q.).	R3
	Beech 48	Johnson, Darius rush for 8 yards to the OAKLAND44 (Franklin, J.; Bell, Mason).	KS
2-2	Oakland 44		
3-1	Oakland 43		R4
	0 11 1 10	Nathan).	
1-10	Oakland 40	Law, Justyce pass incomplete to Nix, Tyler, PENALTY OAKLAND holding 10 yards to the OAKLAND30, 1ST DOWN BEECH, NO PLAY.	X5
		Courtney, Jp rush for no gain to the OAKLAND30 (Owens, Ian; Floyd, Cameron).	
	Oakland 30		
3-9		TEAM rush for loss of 2 yards to the OAKLAND31 (Smith, Korey; Rodgers, M.).	
	Oakland 31 Oakland 31	·	P6
4-11	Oakiailu 3 i	out-of-bounds.	PO
Sideline war	rning, Beech		
	Oakland 11		
2-8	Oakland 09	,	
2-8	Oakland 09	Courtney, Jp pass complete to Sheely, Trent for 9 yards to the OAKLANDO, 1ST DOWN BEECH,	P7
1-G	Oakland 02	TOUCHDOWN, clock 00:28. Krall, Nicholas kick attempt failed.	
1-0	Jakiai iu US	Oakland 14, Beech 6	
		11 plays, 77 yards, 4:19	

11 plays, 77 yards, 4:19

Krall, Nicholas kickoff 53 yards to the OAKLAND7, Hill, Tamari return 15 yards to the OAKLAND22 (Layhew, Luke).

OAKLAND drive start at 00:20.

1-10 Oakland 22 Hewitt, Kade pass incomplete to Jackson, Quincy.

2-10 Oakland 22 James, Khalil rush for 8 yards to the OAKLAND30 (Johnson, Darius; Harris, Kajuan).

3-2 Oakland 30 Puckett, C.J. rush for 20 yards to the 50 yardline, 1ST DOWN OAKLAND (Harris, Kajuan; Johnson, Darius).

End of half, clock 00:00.

3 plays, 28 yards, 0:20 END OF 2nd QUARTER: Oakland 14, Beech 6

Time 1st Downs Conversions Quarter Summary Score R Χ 3rd 4th Rushing Passing Penalties Poss 07:41 7 7 0 0 2-3 1-1 16-107 0-1-0-0 1-10 Oakland Beech 6 04:19 2 2 1 5 1-2 1-1 9-38 2-2-0-29 0-0



Quickie Statistics (Halftime) Oakland vs Beech (Dec. 3, 2022 at Chattanooga, Tenn.)



	OAKLAND	BEECH
Score	14	6
FIRST DOWNS	11	7
RUSHES-YARDS (NET)	27-157	17-50
PASSING YDS (NET)	8	29
Passes Att-Comp-Int	4-2-0	4-2-0
TOTAL OFFENSE PLAYS-YARDS	31-165	21-79
Fumble Returns-Yards	0-0	0-0
Punt Returns-Yards	0-0	0-0
Kickoff Returns-Yards	2-44	1-21
Interception Returns-Yards	0-0	0-0
Punts (Number-Avg)	0-0.0	2-36.5
Fumbles-Lost	0-0	1-0
Penalties-Yards	1-10	2-8
Possession Time	13:43	10:17
Third-Down Conversions	2 of 5	2 of 5
Fourth-Down Conversions	1 of 2	1 of 1

Rushing No. Gain Loss Net TD Lg Avg Rushing No. Gain Loss Net TD Lg Avg Taylor, Eric 14 83 0 83 1 11 5.9 Johnson, Darius 8 60 0 60 0 17 7.5 Hewitt, Kade 7 25 0 25 0 7 3.6 Courtney, Jp 6 15 0 15 0 7 2.5 Puckett, C.J. 2 22 0 22 11.0 TEAM 1 0 2 -2 0 0 -11.5 Bell, Mason 3 19 0 19 1 9 6.3 Thieman, Caden 2 0 23 -23 0 0 -11.5
Hewitt, Kade 7 25 0 25 0 7 3.6 Courtney, Jp 6 15 0 15 0 7 2.5 Puckett, C.J. 2 22 0 22 0 20 11.0 TEAM 1 0 2 -2 0 0 -2.0
Puckett, C.J. 2 22 0 22 0 20 11.0 TEAM 1 0 2 -2 0 0 -2.0
Bell, Mason 3 19 0 19 1 9 6.3 Thieman, Caden 2 0 23 -23 0 0-11.5
Passing C-A-I Yds TD Long Sack Passing C-A-I Yds TD Long Sack
Hewitt, Kade 2-4-0 8 0 7 0 Law, Justyce 1-3-0 20 0 20 0
Courtney, Jp 1-1-0 9 1 9 0
Receiving No. Yards TD Long Receiving No. Yards TD Long
Bullard, Marcus 1 7 0 7 Nix, Tyler 1 20 0 20
Hill, Tamari 1 1 0 1 Sheely, Trent 1 9 1 9
Punting No. Yds Avg Long In20 TB Punting No. Yds Avg Long In20 TB
Courtney, Jp 2 73 36.5 45 1 (
Punt Returns No. Yards TD Long Punt Returns No. Yards TD Long
Kick Returns No. Yards TD Long Kick Returns No. Yards TD Long
Taylor, Eric 1 29 0 29 Stanberry, R. 1 21 0 21
Hill, Tamari 1 15 0 15
Tackles UA-A Total Sacks TFL Tackles UA-A Total Sacks TFL
Franklin, J. 3-2 4.0 0.0 0.0 Watson, Noah 4-3 5.5 0.0 0.0
Hepborn, Nathan 1-4 3.0 0.0 1.0 Thieman, Caden 4-1 4.5 0.0 0.0
Smith, Korey 1-1 1.5 0.0 0.5 Nix, Tyler 3-1 3.5 0.0 0.0
Bell, Mason 1-1 1.5 0.0 0.0 Courtney, Jp 2-2 3.0 0.0 0.0
Qtr Time Scoring Play V-H
1st 07:53 OAKLAND - Bell, Mason 3 yd run (Taylor, Jacob kick), 8-40 4:07 7 - 0
2nd 04:51 OAKLAND - Taylor, Eric 11 yd run (Taylor, Jacob kick), 16-91 8:14 14 - 0
OO: 28 BEECH - Sheely, Trent 9 yd pass from Courtney, Jp (Krall, Nicholas kick failed), 11-77 4:19



Play-by-Play Summary (3rd quarter) Oakland vs Beech (Dec. 3, 2022 at Chattanooga, Tenn.)



Start of 3rd quarter, clock 12:00.

1-10 Oakland 50 OAKLAND ball on OAKLAND40.

Taylor, Jacob kickoff 59 yards to the BEECH1, Stanberry, R. return 20 yards to the

BEECH21 (Ramsey, Gus; Ellison, Caleb).

BEECH drive start at 11:53.

1-10 Beech 21	Johnson, Darius rush for 12 yards to the BEECH33, 1ST DOWN BEECH (Smith, Korey), PENALTY	Χ9
	OAKLAND personal foul 15 yards to the BEECH48, 1ST DOWN BEECH.	

1-10 Beech 48 1st and 10.

1-10 Beech 48 Johnson, Darius rush for no gain to the BEECH48 (Hepborn, Nathan; Owens, Ian).

2-10 Beech 48 Johnson, Darius rush for 2 yards to the 50 yardline (Franklin, J.).

3-8 Beech 50 Courtney, Jp rush for 24 yards to the OAKLAND26, 1ST DOWN BEECH, out-of-bounds, PENALTY X11 OAKLAND personal foul 13 yards to the OAKLAND13, 1ST DOWN BEECH.

1-10 Oakland 13 1st and 10.

1-10 Oakland 13 Courtney, Jp pass incomplete to Hanks, Bronco.

2-10 Oakland 13 Johnson, Darius rush for 6 yards to the OAKLAND7, out-of-bounds (Franklin, J.; Smith, Korey).

3-4 Oakland 07 Johnson, Darius rush for 1 yard to the OAKLAND6 (Hewitt, Duce).

4-3 Oakland 06 Timeout Beech, clock 09:08.

4-3 Oakland 06 Courtney, Jp rush for 2 yards to the OAKLAND4 (Smith, Korey; Norfolk, Q.).

8 plays, 75 yards, 2:53

OAKLAND drive start at 09:00.

1-10 Oakland 04	Taylor	Fric rush for 83 v	vards to the REECH13	1ST DOWN OAKLAND	(Stanherry R)	. R12

1-10 Beech 13 Hewitt, Kade rush for 8 yards to the BEECH5 (Lunsford, Andre).

2-2 Beech 05 Bell, Mason rush for 4 yards to the BEECH1, 1ST DOWN OAKLAND (Courtney, Jp; Lee, Jordan). R13

1-G Beech 01 Taylor, Eric rush for 1 yard to the BEECH0, TOUCHDOWN, clock 07:27.

1-G Beech 03 Taylor, Jacob kick attempt good.

Oakland 21, Beech 6

4 plays, 96 yards, 1:41

Taylor, Jacob kickoff 58 yards to the BEECH2, Stanberry, R. return 18 yards to the BEECH20 (Haynesworth, A.).

BEECH drive start at 07:19.

1-10 Beech 20 Thieman, Caden rush for loss of 1 yard to the BEECH19 (Hepborn, Nathan).

2-11 Beech 19 Law, Justyce pass incomplete to Brown, Cooper, QB hurry by Owens, Ian.

3-11 Beech 19 Courtney, Jp rush for 1 yard to the BEECH20 (Floyd, Cameron).

4-10 Beech 20 TEAM rush for loss of 3 yards to the BEECH17 (Johnson, Tre).

4 plays, minus 3 yards, 1:33

OAKLAND drive start at 05:46.

1-10 Beech 17 James, Khalil rush for 6 yards to the BEECH11 (Sorenson, M.; Chalfont, Rylan).

2-4 Beech 11 James, Khalil rush for 7 yards to the BEECH4, 1ST DOWN OAKLAND (Thieman, Caden; Chalfont, Rylan).

1-G Beech 04 Taylor, Eric rush for 4 yards to the BEECHO, TOUCHDOWN, clock 04:30.

1-G Beech 03 Taylor, Jacob kick attempt good.

Oakland 28, Beech 6

3 plays, 17 yards, 1:16

Taylor, Jacob kickoff 60 yards to the BEECHO, touchback.

BEECH drive start at 04:30.

1-10 Beech 20 Johnson, Darius rush for 3 yards to the BEECH23 (Rodgers, M.; Oldham, Dreveon).

2-7 Beech 23 TEAM rush for loss of 6 yards to the BEECH17, fumble by TEAM recovered by OAKLAND Bell, Mason at BEECH5.

2 plays, minus 15 yards, 0:45

OAKLAND drive start at 03:45.

1-G Beech 05 James, Khalil rush for 1 yard to the BEECH4 (Hanks, Bronco; Courtney, Jp).

2-G Beech 04 Taylor, Eric rush for 4 yards to the BEECHO, TOUCHDOWN, clock 03:00.

1-G Beech 03 Taylor, Jacob kick attempt good.

Oakland 35, Beech 6

2 plays, 5 yards, 0:53

Taylor, Jacob kickoff 59 yards to the BEECH1, Johnson, Darius return 14 yards to the BEECH15 (Ramsey, Gus; Haynesworth, A.).

BEECH drive start at 02:52.

1-10 Beech 15 Johnson, Darius rush for 3 yards to the BEECH18 (Oldham, Dreveon; Owens, Ian).

2-7 Beech 18 Law, Justyce rush for 6 yards to the BEECH24.

3-1 Beech 24 Johnson, Darius rush for 6 yards to the BEECH30, 1ST DOWN BEECH (Burrell, Ethan; Owens, R12 Ian).

1-10 Beech 30 Law, Justyce pass incomplete to Hanks, Bronco.

2-10 Beech 30 Law, Justyce rush for 3 yards to the BEECH33 (Oldham, Dreveon).

3-7 Beech 33 Law, Justyce pass incomplete to Thieman, Caden, QB hurry by Taylor, Eric.

4-7 Beech 33 Courtney, Jp punt 24 yards to the OAKLAND43, out-of-bounds.

6 plays, 18 yards, 2:19



Play-by-Play Summary (3rd quarter) Oakland vs Beech (Dec. 3, 2022 at Chattanooga, Tenn.)



1-10 Oakland 43 Hewitt, Kade pass complete to Jackson, Quincy for 57 yards to the BEECH0, 1ST DOWN OAKLAND, TOUCHDOWN, clock 00:21.

P15

1-G Beech 03 Taylor, Jacob kick attempt good.

Oakland 42, Beech 6

1 play, 57 yards, 0:12

Taylor, Jacob kickoff 60 yards to the BEECHO, touchback.

BEECH drive start at 00:21.

END OF 3rd QUARTER: Oakland 42, Beech 6

		Time		1st D	owns	5	Conver	sions			
Quarter Summary	Score	Poss	R	Р	Χ	Т	3rd	4th	Rushing	Passing	Penalties
Oakland	28	04:02	3	1	0	4	0-0	0-0	9-118	1-1-0-57	2-28
Beech	0	07:51	3	Ο	2	5	2-5	0-2	16-47	0-4-0-0	0-0



Quickie Statistics (3rd quarter) Oakland vs Beech (Dec. 3, 2022 at Chattanooga, Tenn.)



	OAKLAND	BEECH
Score	42	6
FIRST DOWNS	15	12
RUSHES-YARDS (NET)	36-275	33-97
PASSING YDS (NET)	65	29
Passes Att-Comp-Int	5-3-0	8-2-0
TOTAL OFFENSE PLAYS-YARDS	41-340	41-126
Fumble Returns-Yards	0-0	0-0
Punt Returns-Yards	0-0	0-0
Kickoff Returns-Yards	2-44	4-73
Interception Returns-Yards	0-0	0-0
Punts (Number-Avg)	0-0.0	3-32.3
Fumbles-Lost	0-0	2-1
Penalties-Yards	3-38	2-8
Possession Time	17:45	18:08
Third-Down Conversions	2 of 5	4 of 10
Fourth-Down Conversions	1 of 2	1 of 3

Oakland		Beech		
Rushing	No. Gain Loss Net TD Lg Avg	Rushing		TD Lg Avg
Taylor, Eric	18 175 0 175 4 83 9.7	Johnson, Darius	16 93 0 93	0 17 5.8
Hewitt, Kade	8 33 0 33 0 8 4.1	Courtney, Jp	9 42 0 42	0 24 4.7
Bell, Mason	4 23 0 23 1 9 5.8	Law, Justyce	2 9 0 9	0 6 4.5
Puckett, C.J.	2 22 0 22 0 20 11.0	TEAM	3 0 23 -23	0 0 -7.7
Passing	C-A-I Yds TD Long Sack	Passing	C-A-I Yds TD	Long Sack
Hewitt, Kade	3-5-0 65 1 57 0	Law, Justyce	1-6-0 20 0	20 0
		Courtney, Jp	1-2-0 9 1	9 0
Receiving	No. Yards TD Long	Receiving	No. Yards TD L	ong
Jackson, Quincy	1 57 1 57	Nix, Tyler	1 20 0	20
Bullard, Marcus	1 7 0 7	Sheely, Trent	1 9 1	9
Hill, Tamari	1 1 0 1	Sheery, frent	, , ,	,
riii, ramari				
Punting	No. Yds Avg Long In20 TB	Punting	No. Yds Avg Lon	ng In20 TB
		Courtney, Jp	3 97 32.3 4	15 1 0
Punt Returns	No. Yards TD Long	Punt Returns	No. Yards TD Lo	ong
Kick Returns	No. Yards TD Long	Kick Returns	No. Yards TD Lo	ong
Hill, Tamari	1 15 0 15	Stanberry, R.	3 59 0	21
Taylor, Eric	1 29 0 29	Johnson, Darius	1 14 0	14
Tackles	UA-A Total Sacks TFL	Tackles	UA-A Total Sacks	s TFL
Franklin, J.	4-3 5.5 0.0 0.0	Watson, Noah	4-3 5.5 0.0	
Hepborn, Nathan	2-5 4.5 0.0 2.0	Thieman, Caden	4-2 5.0 0.0	
Smith, Korey	2-3 3.5 0.0 0.5	Courtney, Jp	2-4 4.0 0.0	
Hewitt, Duce	2-1 2.5 0.0 0.0	Nix, Tyler	3-1 3.5 0.0	
Howitt, Bass	2 1 2.0 0.0 0.0	Tink, Tylor	0.0 0.0	0.0
Otr Time	Scoring Play			V-H
1st 07:53	OAKLAND - Bell, Mason 3 yd run (Taylor			7 - 0
2nd 04:51	OAKLAND - Taylor, Eric 11 yd run (Taylo			14 - 0
00:28	BEECH - Sheely, Trent 9 yd pass from Courtney, Jp (Kr	all, Nicholas kick failed), 11-	77 4:19	14 - 6

Qtr	rime	Scoring Play	V-H
1st	07:53	OAKLAND - Bell, Mason 3 yd run (Taylor, Jacob kick), 8-40 4:07	7 - 0
2nd	04:51	OAKLAND - Taylor, Eric 11 yd run (Taylor, Jacob kick), 16-91 8:14	14 - 0
	00:28	BEECH - Sheely, Trent 9 yd pass from Courtney, Jp (Krall, Nicholas kick failed), 11-77 4:19	14 - 6
3rd	07:27	OAKLAND - Taylor, Eric 1 yd run (Taylor, Jacob kick), 4-96 1:41	21 - 6
	04:30	OAKLAND - Taylor, Eric 4 yd run (Taylor, Jacob kick), 3-17 1:16	28 - 6
	03:00	OAKLAND - Taylor, Eric 4 yd run (Taylor, Jacob kick), 2-5 0:53	35 - 6
	00:21	OAKLAND - Jackson, Quincy 57 yd pass from Hewitt, Kade (Taylor, Jacob kick), 1-57 0:12	42 - 6



Play-by-Play Summary (4th quarter) Oakland vs Beech (Dec. 3, 2022 at Chattanooga, Tenn.)



1-10	Beech 20	Start of 4th quarter, clock 12:00.	
1-10	Beech 20	Johnson, Darius rush for 6 yards to the BEECH26 (Rodgers, M.).	
2-4	Beech 26	Johnson, Darius rush for 7 yards to the BEECH33, 1ST DOWN BEECH (Burrell, Ethan; Lisenbee,	R13
		Q.).	
1-10	Beech 33	Johnson, Darius rush for 3 yards to the BEECH36 (Franklin, J.).	
2-7	Beech 36	Law, Justyce pass complete to Thieman, Caden for 6 yards to the BEECH42, out-of-bounds	
		(Franklin, J.).	
3-1	Beech 42	Johnson, Darius rush for 3 yards to the BEECH45, 1ST DOWN BEECH (Lisenbee, Q.; Rodgers,	R14
		M.).	
1-10	Beech 45	Thieman, Caden rush for 1 yard to the BEECH46 (Taylor, Eric; Hepborn, Nathan).	
2-9	Beech 46	Law, Justyce pass incomplete to Thieman, Caden, QB hurry by Owens, Ian.	
3-9	Beech 46	Johnson, Darius rush for 6 yards to the OAKLAND48 (Franklin, J.).	
4-3	Oakland 48	Timeout Beech, clock 06:19.	
4-3		Timeout Oakland, clock 06:19.	
4-3		PENALTY BEECH false start 5 yards to the BEECH47.	
4-8	Beech 47	Law, Justyce pass complete to Brown, Cooper for 43 yards to the OAKLAND10, 1ST DOWN BEECH	P15
		(Bell, Mason; Gaiter, Bryson), PENALTY OAKLAND holding declined.	
1-G	Oakland 10	Courtney, Jp rush for 3 yards to the OAKLAND7 (Lovinski, Max; Hewitt, Duce).	
2-G	Oakland 07	Johnson, Darius rush for 4 yards to the OAKLAND3 (Hewitt, Duce; Rodgers, M.).	
3-G	Oakland 03	Law, Justyce sacked for loss of 8 yards to the OAKLAND11 (Taylor, Eric; Hewitt, Duce),	
		PENALTY OAKLAND face mask 5 yards to the OAKLAND6.	
3-G	Oakland 06	3rd and 6.	
3-G	Oakland 06	J. J. J.	
		BEECH Sheely, Trent at OAKLAND6, Sheely, Trent for loss of 1 yard to the OAKLAND7	
		(Burrell, Ethan; Owens, Ian).	
4-G	Oakland 07	Law, Justyce rush for no gain to the OAKLAND7 (Oldham, Dreveon).	
		14 plays, 73 yards, 11:06	

OAKLAND drive start at 01:15.

- 1-10 Oakland 07 PENALTY OAKLAND sideline interference 3 yards to the OAKLAND4.
- 1-13 Oakland 04 James, Khalil rush for 1 yard to the OAKLAND5 (Hanks, Bronco).
- 2-12 Oakland 05 Puckett, C.J. rush for 3 yards to the OAKLAND8 (Hanks, Bronco; Rives, Mason).
- 3-9 Oakland 08 Timeout Oakland, clock 00:12.
- 3-9 Oakland 08 TEAM rush for loss of 2 yards to the OAKLAND6.

End of game, clock 00:00.

3 plays, minus 1 yard, 1:15 FINAL SCORE: Oakland 42, Beech 6

		Time		1st D	owns	5	Conve	rsions			
Quarter Summary	Score	Poss	R	Р	Χ	Т	3rd	4th	Rushing	Passing	Penalties
Oakland	0	01:15	0	0	0	0	0-1	0-0	3-2	0-0-0-0	2-8
Beech	0	10:45	2	1	0	3	1-3	1-2	11-24	2-3-0-49	1-5



00:21

Quickie Statistics (4th quarter) Oakland vs Beech (Dec. 3, 2022 at Chattanooga, Tenn.)



42 - 6

	OAKLAND	BEECH
Score	42	6
FIRST DOWNS	15	15
RUSHES-YARDS (NET)	39-277	44-121
PASSING YDS (NET)	65	78
Passes Att-Comp-Int	5-3-0	11-4-0
TOTAL OFFENSE PLAYS-YARDS	44-342	55-199
Fumble Returns-Yards	0-0	0-0
Punt Returns-Yards	0-0	0-0
Kickoff Returns-Yards	2-44	4-73
Interception Returns-Yards	0-0	0-0
Punts (Number-Avg)	0-0.0	3-32.3
Fumbles-Lost	0-0	3-1
Penalties-Yards	5-46	3-13
Possession Time	19:00	28:53
Third-Down Conversions	2 of 6	5 of 13
Fourth-Down Conversions	1 of 2	2 of 5


Oakland		Beech		
Rushing	No. Gain Loss Net TD Lg Avg	Rushing No.	Gain Loss Net TI	D Lg Avg
Taylor, Eric	18 175 O 175 4 83 9.7	Johnson, Darius 22	122 0 122 (0 17 5.5
Hewitt, Kade	8 33 0 33 0 8 4.1	Courtney, Jp 10		0 24 4.5
Puckett, C.J.	3 25 0 25 0 20 8.3	Law, Justyce 4		0 6 0.2
Bell, Mason	4 23 0 23 1 9 5.8	Sheely, Trent 1	-1 0 -1 (0 0 -1.0
Passing	C-A-I Yds TD Long Sack	Passing C	-A-I Yds TD L	ong Sack
Hewitt, Kade	3-5-0 65 1 57 0	Law, Justyce 3-	-9-0 69 0	43 1
		Courtney, Jp 1-	-2-0 9 1	9 0
Receiving	No. Yards TD Long	Receiving No	. Yards TD Lor	na
Jackson, Quincy	1 57 1 57	Brown, Cooper		43
Bullard, Marcus	1 7 0 7	Nix, Tyler ·	1 20 0 2	20
Hill, Tamari	1 1 0 1		1 9 1	9
		Thieman, Caden	1 6 0	6
Punting	No. Yds Avg Long In20 TB	Punting No.	Yds Avg Long	In20 TB
	_	Courtney, Jp 3	97 32.3 45	1 0
Punt Returns	No. Yards TD Long	Punt Returns No.	. Yards TD Lon	<u>ng</u>
Kick Returns	No. Yards TD Long	Kick Returns No.		ng
Hill, Tamari	1 15 0 15	Stanberry, R. 3		21
Taylor, Eric	1 29 0 29	Johnson, Darius 1	I 14 0 1	14
Tackles	UA-A Total Sacks TFL	Tackles UA-	-A Total Sacks	TFL
Franklin, J.	7-3 8.5 0.0 0.0	Watson, Noah 4-3		0.0
Hepborn, Nathan	2-6 5.0 0.0 2.0	Thieman, Caden 4-2		0.0
Hewitt, Duce	2-4 4.0 0.5 0.5	Courtney, Jp 2-4		0.0
Smith, Korey	2-3 3.5 0.0 0.5	Nix, Tyler 3-1	1 3.5 0.0	0.0
Qtr Time	Scoring Play			V-H
1st 07:53	OAKLAND - Bell, Mason 3 yd run (Taylo	or, Jacob kick), 8-40 4:07		7 - 0
2nd 04:51	OAKLAND - Taylor, Eric 11 yd run (Tay	lor, Jacob kick), 16-91 8:1		14 - 0
00:28	BEECH - Sheely, Trent 9 yd pass from Courtney, Jp (k			14 - 6
3rd 07:27	OAKLAND - Taylor, Eric 1 yd run (Taylo			21 - 6
04:30	OAKLAND - Taylor, Eric 4 yd run (Taylo			28 - 6
03:00	OAKLAND - Taylor, Eric 4 yd run (Taylo			35 - 6
00.21	OAKLAND Jackson Quincy 57 vd pass from Howitt	Kada (Taylor Jacob kick) 1 57 0.12		12 6

OAKLAND - Jackson, Quincy 57 yd pass from Hewitt, Kade (Taylor, Jacob kick), 1-57 0:12

2021 Class 6A State Football Playoffs

November 5 - December 4, 2021





Notes

All times are local time. In the first and second rounds the higher seeded team shall be the host school. In the third round and semifinals in odd-numbered years the top team in each bracket shall be the host team. If two teams from the same region meet in the third round, the team seeded higher in the region standings shall host.

Scoring Summary (Final) TSSAA Blue Cross Bowl SUMMIT vs OAKLAND (Dec 4, 2021 at Chattanooga, TN)

SUMMIT (14-1) vs. OAKLAND (15-0)

Date: Dec 4, 2021 • Site: Chattanooga, TN • Stadium: Finley Stadium

Attendance:

Score by Quarters	1	2	3	4	Total
SUMMIT	6	6	6	8	26
OAKLAND	14	14	0	15	43

Qtr Time	Scoring Play	V-H
1st 07:2	7 SUMMIT - Wade, Keaton 17 yd run (Crane, Ryan kick failed), 9-79 4:33	6 - 0
04:2	B OAKLAND - James, Jordan 29 yd run (Rogers, Avery kick), 6-62 2:56	6 - 7
00:59	OAKLAND - Patterson, A. 71 yd pass from Hewitt, Kade (Rogers, Avery kick), 1-71 0:10	6 - 14
2nd 06:4	SUMMIT - Wade, Destin 2 yd run (Wade, Destin rush failed), 14-80 6:13	12 - 14
03:2	B OAKLAND - James, Jordan 5 yd run (Rogers, Avery kick), 8-53 3:14	12 - 21
00:2	OAKLAND - James, Khalil 14 yd pass from Hewitt, Kade (Rogers, Avery kick), 6-66 1:08	12 - 28
3rd 03:58	3 SUMMIT - Wade, Destin 2 yd run (Hollis, D. pass failed), 11-55 5:30	18 - 28
4th 11:13	B OAKLAND - Patterson, A. 8 yd run (Rogers, Avery kick), 6-82 1:11	18 - 35
10:0	5 SUMMIT - Pierce, Brady 69 yd pass from Wade, Destin (Wade, Destin rush), 3-80 1:08	26 - 35
04:0	B OAKLAND - Patterson, A. 5 yd run (James, Jordan pass from Patterson, A.), 12-73 5:55	26 - 43

Kickoff time: 7:07 pm • End of Game: 9:37 pm • Total elapsed time: 2:30

Officials: Referee: David Viar; Umpire: Russell Martin; Linesman: Lance Hamilton; Line judge: N. Bullington; Back judge: Stacey Rymer; Field judge: Andrew Barr;

Side judge: Jim Thompson; Center judge: Olis Tucker ECO;

Temperature: 66 • Wind: WSW 2 • Weather: Cloudy

Most valuable player: Jordan James, Oakland

Team Statistics (Final) TSSAA Blue Cross Bowl SUMMIT vs OAKLAND (Dec 4, 2021 at Chattanooga, TN)

	SUMMIT	OAKLAND
FIRST DOWNS	20	25
Rushing	13	20
Passing	6	5
Penalty	1	0
NET YARDS RUSHING	247	348
Rushing Attempts	39	45
Average Per Rush	6.3	7.7
Rushing Touchdowns	3	4
Yards Gained Rushing	253	360
Yards Lost Rushing	6	12
NET YARDS PASSING	137	160
Completions-Attempts-Int	8-19-1	6-9-1
Average Per Attempt	7.2	17.8
Average Per Completion	17.1	26.7
Passing Touchdowns	1	2
TOTAL OFFENSE YARDS	384	508
Total offense plays	58	54
Average Gain Per Play	6.6	9.4
Fumbles: Number-Lost	1-0	1-0
Penalties: Number-Yards	4-36	4-55
PUNTS-YARDS	1-32	1-17
Average Yards Per Punt	32.0	17.0
Net Yards Per Punt	28.0	17.0
Inside 20	0	0
50+ Yards	0	0
Touchbacks	0	0
Fair catch	0	0
KICKOFFS-YARDS	5-242	7-391
Average Yards Per Kickoff	48.4	55.9
Net Yards Per Kickoff	29.6	35.1
Touchbacks	2	4
Fair Catch Yards	0	0
Punt returns: Number-Yards-TD	0-0-0	1-4-0
Average Per Return	0.0	4.0
Kickoff returns: Number-Yds-TD	3-65-0	3-54-0
Average Per Return	21.7	18.0
Interceptions: Number-Yds-TD	1-2-0	1-0-0
Fumble Returns: Number-Yds-TD	0-0-0	0-0-0
Miscellaneous Yards	0	0
Possession Time	24:45	23:15
1st Quarter	8:46	3:14
2nd Quarter	7:29	4:31
3rd Quarter	6:28	5:32
4th Quarter	2:02	9:58
Third-Down Conversions	6 of 10	4 of 7
Fourth-Down Conversions	1 of 3	1 of 1
Red-Zone Scores-Chances	3-4	4-4
Touchdowns	3-4	4-4
Field goals	0-4	0-4
Sacks By: Number-Yards	0-0	0-0
PAT Kicks	0-1	5-5
Field Goals	0-0	0-0
Points off turnovers	0	0

Individual Statistics (Final) TSSAA Blue Cross Bowl SUMMIT vs OAKLAND (Dec 4, 2021 at Chattanooga, TN)

SUMMIT

OAKLAND

Rushing Wade, Destin Wade, Keaton Pierce, Brady Totals	No. Gain Loss Net TD Lg Avg 27 168 3 165 2 32 6.1 9 72 1 71 1 17 7.9 3 13 2 11 0 13 3.7 39 253 6 247 3 32 6.3	Rushing James, Jordan Patterson, A. Hewitt, Kade James, Khalil TEAM Totals	No. Gain Loss Net TD Lg Avg 27 234 2 232 2 29 8.6 14 110 3 107 2 22 7.6 2 14 0 14 0 11 7.0 1 2 0 2 0 2 2.0 1 0 7 -7 0 0 -7.0 45 360 12 348 4 29 7.7
Passing Wade, Destin Totals	C-A-I Yds TD Long Sack 8-19-1 137 1 69 0 8-19-1 137 1 69 0	Passing Hewitt, Kade Totals	C-A-I Yds TD Long Sack 6-9-1 160 2 71 0 6-9-1 160 2 71 0
Receiving Pierce, Brady Harvey, Austin Shake, Tanner King, Brandon Totals	No. Yards TD Long 4 96 1 69 2 26 0 17 1 10 0 10 1 5 0 5 8 137 1 69	Receiving James, Jordan Horton, Isaiah Patterson, A. James, Khalil Totals	No. Yards TD Long 2 57 0 32 2 18 0 14 1 71 1 71 1 14 1 14 6 160 2 71
Punting Pierce, Brady Totals	No. Yds Avg Long In20 TB 1 32 32.0 32 0 0 1 32 32.0 32 0 0	Punting Rogers, Avery Totals	No. Yds Avg Long In20 TB 1 17 17.0 17 0 0 1 17 17.0 17 0 0
Returns King, Brandon McNeilly, Luke Turner, Jacob Totals	Punt Kickoff Intercept No Yds Lg No Yds Lg No Yds Lg 0 0 0 2 53 39 0 0 0 0 0 0 1 12 12 0 0 0 0 0 0 0 0 1 2 2 0 0 0 3 65 39 1 2 2	Returns James, Jordan Horton, Isaiah Bell, Mason King, Dylan Taylor, Eric Totals	Punt Kickoff Intercept No Yds Lg No Yds Lg No Yds Lg 1 4 4 0 0 0 0 0 0 0 0 1 19 19 0 0 0 0 0 0 1 15 15 0 0 0 0 0 0 0 0 1 0 0 0 0 0 1 20 20 0 0 0 1 4 4 3 54 20 1 0 0
Field goals	Qtr Time Dist Result	Field goals	Qtr Time Dist Result
Kickoffs Hall, James Arrington, T.	No. Yards Avg TB OB 3 172 57.3 2 0 2 70 35.0 0 0	Kickoffs Rogers, Avery	No. Yards Avg TB OB 7 391 55.9 4 0
All-purpose Wade, Destin Pierce, Brady Wade, Keaton King, Brandon	Run Rcv KR PR IR Total 165 0 0 0 0 165 11 96 0 0 0 107 71 0 0 0 0 71 0 5 53 0 0 58	All-purpose James, Jordan Patterson, A. Horton, Isaiah Taylor, Eric	Run Rcv KR PR IR Total 232 57 0 4 0 293 107 71 0 0 0 178 0 18 19 0 0 37 0 0 20 0 0 20

FUMBLES: SUMMIT-Pierce, Brady 1-0. OAKLAND-TEAM 1-0.

Defensive Statistics (Final) TSSAA Blue Cross Bowl SUMMIT vs OAKLAND (Dec 4, 2021 at Chattanooga, TN)

# SUMMIT	Solo	Ast	Total :	Sacks-Yds	TFL-Yds	FF	FR-Yds	Int-Yds	BrUp	Blks	QBH
13 Pierce, Brady	11	4	13.0	-	-	-	-	-	-	-	
17 Byrd, Aden	6	3	7.5	-	-	-	-	-	-	-	-
11 Jameson, Finley	4	6	7.0	-	1.0-1	-	-	-	-	-	-
7 Wade, Keaton	3	4	5.0	-	0.5-1	-	-	-	-	-	-
34 Turner, Jacob	2	4	4.0	-	-	-	-	1-2	-	-	-
23 Felts, Noah	3	0	3.0	-	-	-	-	-	-	-	-
3 Hendrix, Brady	1	2	2.0	-	-	-	-	-	-	-	-
21 Dippold, John	1	2	2.0	-	0.5-1	-	-	-	-	-	-
42 Reed, Maddox	1	1	1.5	-	1.0-2	-	-	-	-	-	-
5 Harvey, Austin	1	0	1.0	-	-	-	-	-	-	-	-
26 Hill, Jack	0	1	0.5	-	-	-	-	-	-	-	-
74 Hill, Thad	0	1	0.5	-	-	-	-	-	-	-	-
55 Sloan, John	0	1	0.5	-	-	-	-	-	-	-	-
54 Fuller, Colin	0	1	0.5	-	-	-	-	-	-	-	-
Totals	33	30	48.0	0.0-0	3.0-5	0	0-0	1-2	Ο	Ω	Ο
101413	00	50	40.0	0.0 0	3.0-3	O	0 0	1 2	O	O	U
# OAKLAND	Solo			Sacks-Yds	TFL-Yds		FR-Yds	Int-Yds	J	Blks	QBH
			Total :						J	Ü	J
# OAKLAND 5 Taylor, Eric 9 Gaines, Theron	Solo	Ast 1 5	Total : 8.5 8.5		TFL-Yds				BrUp	Ü	QBH
# OAKLAND 5 Taylor, Eric	Solo 8	Ast 1 5 2	Total :		TFL-Yds				BrUp	Ü	QBH
# OAKLAND 5 Taylor, Eric 9 Gaines, Theron 12 Ellison, S. 6 King, Dylan	Solo 8 6 4	Ast 1 5 2 2	Total 5 8.5 8.5 5.0 5.0		TFL-Yds 1.0-3			Int-Yds - -	BrUp	Ü	QBH
# OAKLAND 5 Taylor, Eric 9 Gaines, Theron 12 Ellison, S. 6 King, Dylan 13 Bullard, Adrien	Solo 8 6 4 4 2	Ast 1 5 2	Total : 8.5 8.5 5.0 5.0 3.5		TFL-Yds 1.0-3			Int-Yds - - -	BrUp	Ü	QBH
# OAKLAND 5 Taylor, Eric 9 Gaines, Theron 12 Ellison, S. 6 King, Dylan 13 Bullard, Adrien 21 McLaurin, Ethan	Solo 8 6 4 4 2 2	Ast 1 5 2 2	Total 9 8.5 8.5 5.0 5.0 3.5 2.5		TFL-Yds 1.0-3			Int-Yds - - -	BrUp	Ü	QBH
# OAKLAND 5 Taylor, Eric 9 Gaines, Theron 12 Ellison, S. 6 King, Dylan 13 Bullard, Adrien 21 McLaurin, Ethan 33 Hepborn, Nathan	Solo 8 6 4 4 2 2 2	Ast 1 5 2 2 3 1 1	Total 9 8.5 8.5 5.0 5.0 3.5 2.5 2.5		TFL-Yds 1.0-3 - 1.0-1 -			Int-Yds - - -	BrUp	Ü	QBH
# OAKLAND 5 Taylor, Eric 9 Gaines, Theron 12 Ellison, S. 6 King, Dylan 13 Bullard, Adrien 21 McLaurin, Ethan 33 Hepborn, Nathan 27 Lilly, Chandler	Solo 8 6 4 4 2 2	Ast 1	Total 9 8.5 8.5 5.0 5.0 3.5 2.5 2.5 2.5		TFL-Yds 1.0-3 - 1.0-1 - 1.0-1 1.0-1			Int-Yds - - -	BrUp	Ü	QBH
# OAKLAND 5 Taylor, Eric 9 Gaines, Theron 12 Ellison, S. 6 King, Dylan 13 Bullard, Adrien 21 McLaurin, Ethan 33 Hepborn, Nathan 27 Lilly, Chandler 26 Smith, Korey	Solo 8 6 4 4 2 2 2 2 2	Ast 1 5 2 2 3 1 1 1 3	Total : 8.5 8.5 5.0 5.0 3.5 2.5 2.5 2.5 2.5		TFL-Yds 1.0-3 - 1.0-1 -	FF		Int-Yds - - -	BrUp 1 - - - - -	Ü	QBH
# OAKLAND 5 Taylor, Eric 9 Gaines, Theron 12 Ellison, S. 6 King, Dylan 13 Bullard, Adrien 21 McLaurin, Ethan 33 Hepborn, Nathan 27 Lilly, Chandler 26 Smith, Korey 11 Cole, Caleb	Solo 8 6 4 4 2 2 2 2	Ast 1	Total : 8.5 8.5 5.0 5.0 3.5 2.5 2.5 2.5 2.5 2.0		TFL-Yds 1.0-3 - 1.0-1 - 1.0-1 1.0-1	FF		Int-Yds - - -	BrUp 1 - - - - -	Ü	QBH
# OAKLAND 5 Taylor, Eric 9 Gaines, Theron 12 Ellison, S. 6 King, Dylan 13 Bullard, Adrien 21 McLaurin, Ethan 33 Hepborn, Nathan 27 Lilly, Chandler 26 Smith, Korey 11 Cole, Caleb 7 Horton, Isaiah	Solo 8 6 4 4 2 2 2 2 1 1 1	Ast 1 5 2 2 3 1 1 1 3	Total : 8.5 8.5 5.0 5.0 3.5 2.5 2.5 2.5 2.5 2.5 1.5		TFL-Yds 1.0-3 - 1.0-1 - 1.0-1 1.0-1	FF		Int-Yds - - -	BrUp 1 - - - - -	Ü	QBH
# OAKLAND 5 Taylor, Eric 9 Gaines, Theron 12 Ellison, S. 6 King, Dylan 13 Bullard, Adrien 21 McLaurin, Ethan 33 Hepborn, Nathan 27 Lilly, Chandler 26 Smith, Korey 11 Cole, Caleb	Solo 8 6 4 4 2 2 2 2 1 1	Ast 1	Total 9 8.5 8.5 5.0 5.0 3.5 2.5 2.5 2.5 2.5 2.0 1.5		TFL-Yds 1.0-3 - 1.0-1 - 1.0-1 1.0-1	FF		Int-Yds - - -	BrUp 1 - - - - -	Ü	QBH
# OAKLAND 5 Taylor, Eric 9 Gaines, Theron 12 Ellison, S. 6 King, Dylan 13 Bullard, Adrien 21 McLaurin, Ethan 33 Hepborn, Nathan 27 Lilly, Chandler 26 Smith, Korey 11 Cole, Caleb 7 Horton, Isaiah	Solo 8 6 4 4 2 2 2 2 1 1 1	Ast 1	Total : 8.5 8.5 5.0 5.0 3.5 2.5 2.5 2.5 2.5 2.5 1.5		TFL-Yds 1.0-3 - 1.0-1 - 1.0-1 1.0-1	FF		Int-Yds - - -	BrUp 1 - - - - -	Ü	QBH

Drive Chart (By Team) (Final) TSSAA Blue Cross Bowl SUMMIT vs OAKLAND (Dec 4, 2021 at Chattanooga, TN)

			Drive St	tarted		Drive	e Ended	Consum	ned
Team	Qtr	Spot	Time	Obtained	Spot	Time	How lost	PI - Yds	TOP
SUMMIT	1st	S21	12:00	Kickoff	000	07:27	*TOUCHDOWN	9 - 79	4:33 .
SUMMIT		S45	04:14	Kickoff	029	01:09	Downs	7 - 26	3:05
SUMMIT		S20	00:59	Kickoff	000	06:46	*TOUCHDOWN	14 - 80	6:13 .
SUMMIT	2nd	S20	03:23	Kickoff	S38	01:32	Punt	4 - 18	1:51
SUMMIT		S20	00:24	Kickoff	S20	00:00	End of half	1 - 0	0:24
SUMMIT	3rd	S45	09:28	Punt	000	03:58	*TOUCHDOWN	11 - 55	5:30 .
SUMMIT		S50	01:22	Interception	O18	00:24	Downs	5 - 32	0:58 .
SUMMIT	4th	S20	11:13	Kickoff	000	10:05	*TOUCHDOWN	3 - 80	1:08
SUMMIT		S43	03:52	Kickoff	O44	03:09	Interception	4 - 13	0:43

	1st	2nd	3rd	4th	1st	2nd	
SUMMIT	Qtr	Qtr	Qtr	Qtr	Half	Half	Total
Time of possession	08:46	07:29	06:28	02:02	16:15	08:30	24:45
3rd down conversions	2-3	2-3	1-3	1-1	4-6	2-4	6-10
Average field position	S28	S20	S47	S31	S25	S39	S31
4th down conversions	0-1	0-0	1-2	0-0	0-1	1-2	1-3

			Drive St	tarted	Drive Ended			Consumed	
Team	Qtr	Spot	Time	Obtained	Spot	Time	How lost	PI - Yds	TOP
OAKLAN	1st	O38	07:19	Kickoff	S00	04:23	*TOUCHDOWN	6 - 62	2:56
OAKLAN		029	01:09	Downs	S00	00:59	*TOUCHDOWN	1 - 71	0:10
OAKLAN	2nd	O47	06:37	Kickoff	S00	03:23	*TOUCHDOWN	8 - 53	3:14.
OAKLAN		O34	01:32	Punt	S00	00:24	*TOUCHDOWN	6 - 66	1:08.
OAKLAN	3rd	020	12:00	Kickoff	O38	09:28	Punt	4 - 18	2:32
OAKLAN		020	03:58	Kickoff	O34	01:22	Interception	5 - 14	2:36
OAKLAN		O18	00:24	Downs	S00	11:13	*TOUCHDOWN	6 - 82	1:11 .
OAKLAN	4th	027	09:58	Kickoff	S00	04:03	*TOUCHDOWN	12 - 73	5:55.
OAKLAN		007	03:09	Interception	S34	00:00	End of half	6 - 59	3:09

	1st	2nd	3rd	4th	1st	2nd	
OAKLAND	Qtr	Qtr	Qtr	Qtr	Half	Half	Total
Time of possession	03:14	04:31	05:32	09:58	07:45	15:30	23:15
3rd down conversions	1-1	1-1	0-2	2-3	2-2	2-5	4-7
Average field position	O33	040	019	017	O37	018	026
4th down conversions	0-0	0-0	0-0	1-1	0-0	1-1	1-1

Drive Chart (By Quarter) (Final) TSSAA Blue Cross Bowl SUMMIT vs OAKLAND (Dec 4, 2021 at Chattanooga, TN)

		_	Drive St	arted	_	Drive	e Ended	Consum	ned
Team	Qtr	Spot	Time	Obtained	Spot	Time	How lost	PI - Yds	TOP
SUMMIT	1st	S21	12:00	Kickoff	000	07:27	*TOUCHDOWN	9 - 79	4:33 .
OAKLAN		O38	07:19	Kickoff	S00	04:23	*TOUCHDOWN	6 - 62	2:56
SUMMIT		S45	04:14	Kickoff	029	01:09	Downs	7 - 26	3:05
OAKLAN		029	01:09	Downs	S00	00:59	*TOUCHDOWN	1 - 71	0:10
SUMMIT		S20	00:59	Kickoff	000	06:46	*TOUCHDOWN	14 - 80	6:13 .
OAKLAN	2nd	O47	06:37	Kickoff	S00	03:23	*TOUCHDOWN	8 - 53	3:14.
SUMMIT		S20	03:23	Kickoff	S38	01:32	Punt	4 - 18	1:51
OAKLAN		O34	01:32	Punt	S00	00:24	*TOUCHDOWN	6 - 66	1:08.
SUMMIT		S20	00:24	Kickoff	S20	00:00	End of half	1 - 0	0:24
OAKLAN	3rd	020	12:00	Kickoff	O38	09:28	Punt	4 - 18	2:32
SUMMIT		S45	09:28	Punt	000	03:58	*TOUCHDOWN	11 - 55	5:30 .
OAKLAN		020	03:58	Kickoff	O34	01:22	Interception	5 - 14	2:36
SUMMIT		S50	01:22	Interception	018	00:24	Downs	5 - 32	0:58 .
OAKLAN		018	00:24	Downs	S00	11:13	*TOUCHDOWN	6 - 82	1:11.
SUMMIT	4th	S20	11:13	Kickoff	000	10:05	*TOUCHDOWN	3 - 80	1:08
OAKLAN		O27	09:58	Kickoff	S00	04:03	*TOUCHDOWN	12 - 73	5:55.
SUMMIT		S43	03:52	Kickoff	O44	03:09	Interception	4 - 13	0:43
OAKLAN		007	03:09	Interception	S34	00:00	End of half	6 - 59	3:09

Play-by-Play Summary (1st quarter) SUMMIT vs OAKLAND (Dec 4, 2021 at Chattanooga, TN)

Captains: Oakland 10, 2, 11, 9 Summit 13, 1, Summit wins toss and will receive; Oakland to		
1-10 Summit 40 OAKLAND ball on OAKLA	9	
SUMMIT21 (Hepbor	n, Nathan; Gaines, Theron).	
	yards to the SUMMIT26 (King, Dylan). nplete to Pierce, Brady (Taylor, Eric).	
3-5 Summit 26 Wade, Destin pass com	plete to Shake, Tanner for 10 yards to the SUMMIT36, 1ST DOWN SUMMIT	P1
(Taylor, Eric; Gaines, Th 1-10 Summit 36 Wade, Keaton rush for		
2-6 Summit 40 Wade, Destin pass com SUMMIT (Taylor, Eric).	plete to Pierce, Brady for 14 yards to the OAKLAND46, 1ST DOWN	P2
	3 yards to the OAKLAND33, 1ST DOWN SUMMIT (Horton, Isaiah; Bullard,	R3
1-10 Oakland 33 Wade, Destin rush for 6	yards to the OAKLAND27 (Gaines, Theron; Bullard, Adrien). yards to the OAKLAND22, 1ST DOWN SUMMIT (Gaines, Theron; McLaurin,	R4
Ethan).	0 yards to the OAKLAND12, out-of-bounds (Smith, Korey), PENALTY	
	ds to the OAKLAND32, NO PLAY, PENALTY OAKLAND personal foul 15 yards	
	17 yards to the OAKLANDO, 1ST DOWN SUMMIT, TOUCHDOWN, clock 07:27.	R5
- Carrana Co Grano, Nyan Nok attern	SUMMIT 6, OAKLAND 0	
Arrington T kickoff 37	9 plays, 79 yards, 4:41 yards to the OAKLAND23, Bell, Mason return 15 yards to the	
OAKLAND38 (Fuller, Col		
OAKLAND drive start at 07:19.	for O words to the OAKLANDA7 (Handriv, Drady, Durd, Adap)	
	or 9 yards to the OAKLAND47 (Hendrix, Brady; Byrd, Aden). for 4 yards to the SUMMIT49, 1ST DOWN OAKLAND (Jameson, Finley; Turner,	R1
Jacob).		
	or loss of 1 yard to the 50 yardline (Jameson, Finley). for 6 yards to the SUMMIT44 (Wade, Keaton).	
	for 15 yards to the SUMMIT44 (Wade, Realtin). for 15 yards to the SUMMIT29, 1ST DOWN OAKLAND (Pierce, Brady).	R2
	for 29 yards to the SUMMITO, 1ST DOWN OAKLAND, TOUCHDOWN, clock 04:23	3R3
Unsportsmanlike conduct penalty against Oak 1-G Summit 03 Rogers, Avery kick		
	OAKLAND 7, SUMMIT 6	
1-G Oakland 40 PENALTY OAKLAND	unsportsmanlike conduct (James, Jordan) 15 yards to the OAKLAND25.	
Rogers Avery kicks	6 plays, 62 yards, 3:05 off 42 yards to the SUMMIT33, McNeilly, Luke return 12 yards to the	
SUMMIT45 (King, D		
SUMMIT drive start at 04:14.	LA LA CHIMATAO (VIII D. L. D. H. L. A.L.)	
2-7 Summit 48 Wade, Destin rush for 3	yards to the SUMMIT48 (King, Dylan; Bullard, Adrien).	
	blete to Harvey, Austin for 17 yards to the OAKLAND35, 1ST DOWN	P6
SUMMIT (King, Dylan).		
1-10 Oakland 35 Wade, Destin pass inco		
	yards to the OAKLAND32 (McLaurin, Ethan). yards to the OAKLAND29 (Gaines, Theron).	
	start (Sloan, Sam) 5 yards to the OAKLAND34.	
	yards to the OAKLAND29 (Gaines, Theron).	
OAKLAND drive start at 01:09.	7 plays, 26 yards, 3:05	
	complete to Patterson, A. for 71 yards to the SUMMITO, 1ST DOWN	P4
OAKLAND, TOUCHE		
1-G Summit 03 Rogers, Avery kick	OAKLAND 14, SUMMIT 6	
	1 play, 71 yards, 0:10	
SUMMIT drive start at 00:59.	off 60 yards to the SUMMITO, touchback.	
1-10 Summit 20 Wade Keaton ruch for 0	off 60 yards to the SUMMITO, touchback.	
	off 60 yards to the SUMMITO, touchback. 9 yards to the SUMMIT29 (Ellison, S.).	P7
2-1 Summit 29 Wade, Destin pass com (Hepborn, Nathan).	off 60 yards to the SUMMITO, touchback.	P7

Play-by-Play Summary (1st quarter) SUMMIT vs OAKLAND (Dec 4, 2021 at Chattanooga, TN)

		Time		1st D	owns	S	Convers	sions			
Quarter Summary	Score	Poss	R	Р	Χ	Т	3rd	4th	Rushing	Passing	Penalties
SUMMIT	6	08:45	3	4	0	7	2-3	0-1	11-73	4-7-0-43	2-15
OAKLAND	14	03:15	3	1	0	4	1-1	0-0	6-62	1-1-0-71	2-30

Quickie Statistics (1st quarter) SUMMIT vs OAKLAND (Dec 4, 2021 at Chattanooga, TN)

Score

FIRST DOWNS

RUSHES-YARDS (NET)

TOTAL OFFENSE PLAYS-YARDS

PASSING YDS (NET)

Passes Att-Comp-Int

Fumble Returns-Yards

Kickoff Returns-Yards

Punts (Number-Avg)

Fumbles-Lost

Interception Returns-Yards

Punt Returns-Yards

SUMMIT OAKLAND

6 7

43

0-0

0-0

0-0

0-0

2-26

0-0.0

11-73

7-4-0

18-116

14

4

71

6-62

1-1-0

7-133

0-0

0-0

0-0

0-0

1-15

0-0.0

	Penalties-Yards	2-15	2-30	
	Possession Time	08:45	03:15	
	Third-Down Conversions	2 of 3	1 of 1	
	Fourth-Down Conversions	0 of 1	0 of 0	
	1 04. 11. 2011. 0011.01.01.0	3 3	0 0. 0	
SUMMIT		OAKLAND		
Rushing	No. Gain Loss Net TD Lg Avg	Rushing	No. Gain Loss Ne	t TD Lg Avg
Wade, Keaton	4 43 0 43 1 17 10.8	James, Jordan	3 39 0 39	
Wade, Destin	7 30 0 30 0 6 4.3	Patterson, A.	3 24 1 23	3 0 15 7.7
Passing	C-A-I Yds TD Long Sack	Passing	C-A-I Yds T	D Long Sack
Wade, Destin	C-A-I Yds TD Long Sack 4-7-0 43 0 17 0	Hewitt, Kade	C-A-I Yds T 1-1-0 71	D Long Sack 1 71 0
Receiving	No. Yards TD Long	Receiving	No Varde TD	Long
Pierce, Brady	2 16 0 14	Patterson, A.	No. Yards TD 1 71 1	71
Harvey, Austin	1 17 0 17	ratterson, rt.	, ,, ,	, ,
Shake, Tanner	1 10 0 10			
Punting	No. Yds Avg Long In20 TB	Punting	No. Yds Avg L	ong In20 TB
Punting Punt Returns	No. Yds Avg Long In20 TB No. Yards TD Long	Punting Punt Returns	No. Yds Avg L No. Yards TD	ong In20 TB Long
	No. Yards TD Long	Punt Returns	No. Yards TD	Long
Punt Returns Kick Returns McNeilly, Luke	No. Yards TD Long No. Yards TD Long 1 12 0 12		No. Yards TD	
Punt Returns Kick Returns	No. Yards TD Long No. Yards TD Long	Punt Returns Kick Returns	No. Yards TD	Long
Punt Returns Kick Returns McNeilly, Luke King, Brandon	No. Yards TD Long No. Yards TD Long 1 12 0 12 1 14 0 14	Punt Returns Kick Returns Bell, Mason	No. Yards TD No. Yards TD 1 15 0	Long Long 15
Punt Returns Kick Returns McNeilly, Luke King, Brandon Tackles	No. Yards TD Long No. Yards TD Long 1 12 0 12	Punt Returns Kick Returns	No. Yards TD No. Yards TD 1 15 0 UA-A Total Sac	Long Long 15
Punt Returns Kick Returns McNeilly, Luke King, Brandon Tackles Jameson, Finley Wade, Keaton	No. Yards TD Long No. Yards TD Long 1 12 0 12 1 14 0 14 UA-A Total Sacks TFL 1-1 1.5 0.0 1.0 1-0 1.0 0.0 0.0	Punt Returns Kick Returns Bell, Mason Tackles	No. Yards TD No. Yards TD 1 15 0 UA-A Total Sac 2-4 4.0 (3-1 3.5 (Long Long 15 Sks TFL 0.0 0.0 0.0 0.0
Punt Returns Kick Returns McNeilly, Luke King, Brandon Tackles Jameson, Finley	No. Yards TD Long 1 12 0 12 1 14 0 14 UA-A Total Sacks TFL 1-1 1.5 0.0 1.0 1-0 1.0 0.0 0.0 1-0 1.0 0.0 0.0 1-0 1.0 0.0 0.0	Punt Returns Kick Returns Bell, Mason Tackles Gaines, Theron	No. Yards TD No. Yards TD 1 15 0 UA-A Total Sac 2-4 4.0 0 3-1 3.5 0 2-1 2.5 0	Long Long 15 Sks TFL 0.0 0.0 0.0 0.0 0.0 0.0
Punt Returns Kick Returns McNeilly, Luke King, Brandon Tackles Jameson, Finley Wade, Keaton	No. Yards TD Long No. Yards TD Long 1 12 0 12 1 14 0 14 UA-A Total Sacks TFL 1-1 1.5 0.0 1.0 1-0 1.0 0.0 0.0	Punt Returns Kick Returns Bell, Mason Tackles Gaines, Theron King, Dylan	No. Yards TD No. Yards TD 1 15 0 UA-A Total Sac 2-4 4.0 (3-1 3.5 (2-1 2.5 (Long Long 15 Sks TFL 0.0 0.0 0.0 0.0
Punt Returns Kick Returns McNeilly, Luke King, Brandon Tackles Jameson, Finley Wade, Keaton Pierce, Brady Turner, Jacob	No. Yards TD Long 1 12 0 12 1 14 0 14 UA-A Total Sacks TFL 1-1 1.5 0.0 1.0 1-0 1.0 0.0 0.0 1-0 1.0 0.0 0.0 0-2 1.0 0.0 0.0	Punt Returns Kick Returns Bell, Mason Tackles Gaines, Theron King, Dylan Taylor, Eric	No. Yards TD No. Yards TD 1 15 0 UA-A Total Sac 2-4 4.0 0 3-1 3.5 0 2-1 2.5 0	Long Long 15 Sks TFL 0.0 0.0 0.0 0.0 0.0 0.0 0.0 0.0 0.0 0.0
Punt Returns Kick Returns McNeilly, Luke King, Brandon Tackles Jameson, Finley Wade, Keaton Pierce, Brady Turner, Jacob Otr Time	No. Yards TD Long 1 12 0 12 1 14 0 14 UA-A Total Sacks TFL 1-1 1.5 0.0 1.0 1-0 1.0 0.0 0.0 1-0 1.0 0.0 0.0 0-2 1.0 0.0 0.0 Scoring Play	Punt Returns Kick Returns Bell, Mason Tackles Gaines, Theron King, Dylan Taylor, Eric Hepborn, Nathan	No. Yards TD No. Yards TD 1 15 0 UA-A Total Sac 2-4 4.0 0 3-1 3.5 0 2-1 2.5 0 1-1 1.5 0	Long Long 15 Sks TFL 0.0 0.0 0.0 0.0 0.0 0.0
Punt Returns Kick Returns McNeilly, Luke King, Brandon Tackles Jameson, Finley Wade, Keaton Pierce, Brady Turner, Jacob Otr Time	No. Yards TD Long 1 12 0 12 1 14 0 14 UA-A Total Sacks TFL 1-1 1.5 0.0 1.0 1-0 1.0 0.0 0.0 1-0 1.0 0.0 0.0 0-2 1.0 0.0 0.0	Punt Returns Kick Returns Bell, Mason Tackles Gaines, Theron King, Dylan Taylor, Eric Hepborn, Nathan	No. Yards TD No. Yards TD 1 15 0 UA-A Total Sac 2-4 4.0 (3-1 3.5 (2-1 2.5 (1-1 1.5 (0), 9-79 4:41	Long Long 15 Sks TFL 0.0 0.0 0.0 0.0 0.0 0.0 0.0 0.0 V-H
Punt Returns Kick Returns McNeilly, Luke King, Brandon Tackles Jameson, Finley Wade, Keaton Pierce, Brady Turner, Jacob Otr Time 1st 07:27	No. Yards TD Long 1 12 0 12 1 14 0 14 UA-A Total Sacks TFL 1-1 1.5 0.0 1.0 1-0 1.0 0.0 0.0 1-0 1.0 0.0 0.0 0-2 1.0 0.0 0.0 Scoring Play SUMMIT - Wade, Keaton 17 yd run (Craene)	Punt Returns Kick Returns Bell, Mason Tackles Gaines, Theron King, Dylan Taylor, Eric Hepborn, Nathan ane, Ryan kick failed	No. Yards TD No. Yards TD 1 15 0 UA-A Total Sac 2-4 4.0 (3-1 3.5 (2-1 2.5 (1-1 1.5 (0, 9-79 4:41 6-62 3:05	Long Long 15 Sks TFL 0.0 0.0 0.0 0.0 0.0 0.0 0.0 0.0 V-H 6 - 0

Play-by-Play Summary (2nd quarter) SUMMIT vs OAKLAND (Dec 4, 2021 at Chattanooga, TN)

1-10 Summit 31 Start of 2nd quarter, clock 12:00.	
1-10 Summit 31 Wade, Keaton rush for loss of 1 yard to the SUMMIT30 (Ellison, S.).	DO
2-11 Summit 30 Wade, Destin rush for 16 yards to the SUMMIT46, 1ST DOWN SUMMIT (Horton, Isaiah). 1-10 Summit 46 Wade, Destin rush for no gain to the SUMMIT46 (Taylor, Eric).	R8
1-10 Summit 46 Wade, Destin rush for no gain to the SUMMIT46 (Taylor, Eric).2-10 Summit 46 Wade, Destin pass complete to Wade, Keaton for 18 yards to the OAKLAND36, out-of-bounds	
(Horton, Isaiah), PENALTY SUMMIT holding 16 yards to the SUMMIT30, NO PLAY.	
2-26 Summit 30 Wade, Destin rush for 4 yards to the SUMMIT34 (Gaines, Theron).	
3-22 Summit 34 Wade, Destin rush for 32 yards to the OAKLAND34, 1ST DOWN SUMMIT (Ellison, S.).	R9
1-10 Oakland 34 Wade, Keaton rush for 6 yards to the OAKLAND28 (Cole, Caleb).	
2-4 Oakland 28 Pierce, Brady rush for 13 yards to the OAKLAND15, 1ST DOWN SUMMIT (Taylor, Eric).	R10
1-10 Oakland 15 Pierce, Brady rush for loss of 1 yard to the OAKLAND16 (Smith, Korey).	
2-11 Oakland 16 Wade, Destin pass incomplete to Harvey, Austin.3-11 Oakland 16 Wade, Keaton rush for 13 yards to the OAKLAND3, 1ST DOWN SUMMIT, out-of-bounds (Smith,	R11
Korey; Lilly, Chandler).	KII
1-G Oakland 03 Wade, Destin rush for 1 yard to the OAKLAND2 (Hepborn, Nathan).	
2-G Oakland 02 Wade, Destin rush for 2 yards to the OAKLANDO, TOUCHDOWN, clock 06:46.	
1-G Oakland 03 Wade, Destin rush attempt failed.	
OAKLAND 14, SUMMIT 12	
14 plays, 80 yards, 6:22	
Arrington, T. kickoff 33 yards to the OAKLAND27, Taylor, Eric return 20 yards to the	
OAKLAND47 (Turner, Jacob; Hill, Jack). OAKLAND drive start at 06:37.	
1-10 Oakland 47 Patterson, A. rush for 4 yards to the SUMMIT49, out-of-bounds (Pierce, Brady).	
2-6 Summit 49 Patterson, A. rush for 22 yards to the SUMMIT27, 1ST DOWN OAKLAND, out-of-bounds.	R5
1-10 Summit 27 James, Jordan rush for loss of 2 yards to the SUMMIT29 (Reed, Maddox).	
2-12 Summit 29 James, Jordan rush for 6 yards to the SUMMIT23 (Pierce, Brady).	
3-6 Summit 23 Patterson, A. rush for 7 yards to the SUMMIT16, 1ST DOWN OAKLAND (Hendrix, Brady).	R6
1-10 Summit 16 James, Jordan rush for 6 yards to the SUMMIT10 (Byrd, Aden).	
2-4 Summit 10 James, Jordan rush for 5 yards to the SUMMIT5, 1ST DOWN OAKLAND (Hill, Thad; Pierce,	R7
Brady). 1-G Summit 05 James, Jordan rush for 5 yards to the SUMMITO, TOUCHDOWN, clock 03:23.	
1-G Summit 03 Sames, 30 daint distributed by yards to the Solviento, 100cmbown, clock 03:23.	
OAKLAND 21, SUMMIT 12	
8 plays, 53 yards, 3:14	
Rogers, Avery kickoff 60 yards to the SUMMITO, touchback.	
SUMMIT drive start at 03:23.	540
1-10 Summit 20 Wade, Destin rush for 19 yards to the SUMMIT39, 1ST DOWN SUMMIT (Gordan, Jesiah).	R12
1-10 Summit 39 Wade, Destin pass incomplete to Wade, Keaton, QB hurry by Taylor, Eric.2-10 Summit 39 Wade, Destin rush for no gain to the SUMMIT39 (Gaines, Theron; Cole, Caleb).	
3-10 Summit 30 Pierce Brady rush for loss of 1 yard to the SUMMIT 38 (McLaurin Ethan)	
3-10 Summit 39 Pierce, Brady rush for loss of 1 yard to the SUMMIT38 (McLaurin, Ethan).	
4-11 Summit 38 Timeout OAKLAND, clock 01:42.	
4-11 Summit 38 Timeout OAKLAND, clock 01:42.	
4-11 Summit 38 Timeout OAKLAND, clock 01:42. 4-11 Summit 38 Pierce, Brady punt 32 yards to the OAKLAND30, James, Jordan return 4 yards to the	
4-11 Summit 38 Timeout OAKLAND, clock 01:42. 4-11 Summit 38 Pierce, Brady punt 32 yards to the OAKLAND30, James, Jordan return 4 yards to the OAKLAND34 (Byrd, Aden). 4 plays, 18 yards, 1:51 OAKLAND drive start at 01:32.	
4-11 Summit 38 4-11 Summit 38 Pierce, Brady punt 32 yards to the OAKLAND30, James, Jordan return 4 yards to the OAKLAND34 (Byrd, Aden). 4 plays, 18 yards, 1:51 OAKLAND drive start at 01:32. 1-10 Oakland 34 James, Jordan rush for 5 yards to the OAKLAND39 (Jameson, Finley).	
4-11 Summit 38 Timeout OAKLAND, clock 01:42. 4-11 Summit 38 Pierce, Brady punt 32 yards to the OAKLAND30, James, Jordan return 4 yards to the OAKLAND34 (Byrd, Aden). 4 plays, 18 yards, 1:51 OAKLAND drive start at 01:32. 1-10 Oakland 34 James, Jordan rush for 5 yards to the OAKLAND39 (Jameson, Finley). 2-5 Oakland 39 Timeout OAKLAND, clock 01:24.	DQ
4-11 Summit 38 4-11 Summit 38 Fierce, Brady punt 32 yards to the OAKLAND30, James, Jordan return 4 yards to the OAKLAND34 (Byrd, Aden). 4 plays, 18 yards, 1:51 OAKLAND drive start at 01:32. 1-10 Oakland 34 James, Jordan rush for 5 yards to the OAKLAND39 (Jameson, Finley). 2-5 Oakland 39 Timeout OAKLAND, clock 01:24. 2-5 Oakland 39 James, Jordan rush for 8 yards to the OAKLAND47, 1ST DOWN OAKLAND (Turner, Jacob).	R8
4-11 Summit 38 Fierce, Brady punt 32 yards to the OAKLAND30, James, Jordan return 4 yards to the OAKLAND34 (Byrd, Aden). 4 plays, 18 yards, 1:51 OAKLAND drive start at 01:32. 1-10 Oakland 34 James, Jordan rush for 5 yards to the OAKLAND39 (Jameson, Finley). 2-5 Oakland 39 Timeout OAKLAND, clock 01:24. 2-5 Oakland 39 James, Jordan rush for 8 yards to the OAKLAND47, 1ST DOWN OAKLAND (Turner, Jacob). 1-10 Oakland 47 Hewitt, Kade pass incomplete to Horton, Isaiah.	R8 P9
4-11 Summit 38 4-11 Summit 38 Fierce, Brady punt 32 yards to the OAKLAND30, James, Jordan return 4 yards to the OAKLAND34 (Byrd, Aden). 4 plays, 18 yards, 1:51 OAKLAND drive start at 01:32. 1-10 Oakland 34 James, Jordan rush for 5 yards to the OAKLAND39 (Jameson, Finley). 2-5 Oakland 39 Timeout OAKLAND, clock 01:24. 2-5 Oakland 39 James, Jordan rush for 8 yards to the OAKLAND47, 1ST DOWN OAKLAND (Turner, Jacob).	
4-11 Summit 38 5-10 OakLaND drive start at 01:32 4-10 Oakland 34 5-10 Oakland 34 5-10 Oakland 39 5-10 Oakland 39 5-10 Oakland 47 6-10 Oaklan	
4-11 Summit 38 5-10 OakLaND34 (Byrd, Aden). 4 plays, 18 yards, 1:51 OAKLAND drive start at 01:32. 1-10 Oakland 34 4 James, Jordan rush for 5 yards to the OAKLAND39 (Jameson, Finley). 1-10 Oakland 39 4 James, Jordan rush for 8 yards to the OAKLAND47, 1ST DOWN OAKLAND (Turner, Jacob). 1-10 Oakland 47 4 Hewitt, Kade pass incomplete to Horton, Isaiah. 2-10 Oakland 47 4 Hewitt, Kade pass complete to James, Jordan for 25 yards to the SUMMIT28, 1ST DOWN OAKLAND, out-of-bounds (Dippold, John). 1-10 Summit 28 4 plays, 18 yards, 1:51 4 plays, 18 yards, 1:51 OAKLAND39 (Jameson, Finley).	P9 P10
4-11 Summit 38 4-11 Summit 39 4-12 S	Р9
4-11 Summit 38 4-11 Summit 39 4-12 Summit 39 4-12 Summit 39 4-13 Summit 39 4-13 Summit 39 4-14 Summit 39 4-15 S	P9 P10
4-11 Summit 38 4-12 Summit 38 4-12 Summit 38 4-13 S	P9 P10
4-11 Summit 38 Timeout OAKLAND, clock 01:42. 4-11 Summit 38 Pierce, Brady punt 32 yards to the OAKLAND30, James, Jordan return 4 yards to the OAKLAND34 (Byrd, Aden). 4 plays, 18 yards, 1:51 OAKLAND drive start at 01:32. 1-10 Oakland 34 James, Jordan rush for 5 yards to the OAKLAND39 (Jameson, Finley). 2-5 Oakland 39 James, Jordan rush for 8 yards to the OAKLAND47, 1ST DOWN OAKLAND (Turner, Jacob). 1-10 Oakland 47 Hewitt, Kade pass incomplete to Horton, Isaiah. 2-10 Oakland 47 Hewitt, Kade pass complete to James, Jordan for 25 yards to the SUMMIT28, 1ST DOWN OAKLAND, out-of-bounds (Dippold, John). 1-10 Summit 28 Hewitt, Kade pass complete to Horton, Isaiah for 14 yards to the SUMMIT14, 1ST DOWN OAKLAND (Pierce, Brady; Turner, Jacob). 1-10 Summit 14 Hewitt, Kade pass complete to James, Khalil for 14 yards to the SUMMIT10, 1ST DOWN OAKLAND, TOUCHDOWN, clock 00:24. 1-G Summit 03 Rogers, Avery kick attempt good. OAKLAND 28, SUMMIT 12	P9 P10
4-11 Summit 38 4-12 Summit 38 4-12 Summit 38 4-13 S	P9 P10
4-11 Summit 38 5 Summit 38 4-11 Summit 38 4-11 Summit 38 5 Summit 38 4-12 Summit 38 4-13 Summit 38 5 Summ	P9 P10
4-11 Summit 38 Timeout OAKLAND, clock 01: 42. 4-11 Summit 38 Pierce, Brady punt 32 yards to the OAKLAND30, James, Jordan return 4 yards to the OAKLAND34 (Byrd, Aden). 4 plays, 18 yards, 1:51 OAKLAND drive start at 01:32. 1-10 Oakland 34 James, Jordan rush for 5 yards to the OAKLAND39 (Jameson, Finley). 2-5 Oakland 39 Timeout OAKLAND, clock 01:24. 2-5 Oakland 39 James, Jordan rush for 8 yards to the OAKLAND47, 1ST DOWN OAKLAND (Turner, Jacob). 1-10 Oakland 47 Hewitt, Kade pass incomplete to Horton, Isaiah. 2-10 Oakland 47 Hewitt, Kade pass complete to James, Jordan for 25 yards to the SUMMIT28, 1ST DOWN OAKLAND, out-of-bounds (Dippold, John). 1-10 Summit 28 Hewitt, Kade pass complete to Horton, Isaiah for 14 yards to the SUMMIT14, 1ST DOWN OAKLAND (Pierce, Brady; Turner, Jacob). 1-10 Summit 14 Hewitt, Kade pass complete to James, Khalil for 14 yards to the SUMMIT0, 1ST DOWN OAKLAND, TOUCHDOWN, clock 00:24. 1-G Summit 03 Rogers, Avery kick attempt good. OAKLAND 28, SUMMIT 12 6 plays, 66 yards, 1:08 Rogers, Avery kickoff 60 yards to the SUMMIT0, touchback.	P9 P10

1 play, 0 yards, 0:24 END OF 2nd QUARTER: OAKLAND 28, SUMMIT 12

Play-by-Play Summary (2nd quarter) SUMMIT vs OAKLAND (Dec 4, 2021 at Chattanooga, TN)

		Time		1st D	owns	5	Convers	ions			
Quarter Summary	Score	Poss	R	Р	Χ	Т	3rd	4th	Rushing	Passing	Penalties
SUMMIT	6	07:38	5	0	0	5	2-3	0-0	15-103	0-2-0-0	1-16
OAKLAND	14	04:22	4	3	0	7	1-1	0-0	10-66	3-4-0-53	0-0

Quickie Statistics (Halftime) SUMMIT vs OAKLAND (Dec 4, 2021 at Chattanooga, TN)

Score

FIRST DOWNS

RUSHES-YARDS (NET)

TOTAL OFFENSE PLAYS-YARDS

PASSING YDS (NET)

Passes Att-Comp-Int

Fumble Returns-Yards

Punt Returns-Yards Kickoff Returns-Yards SUMMIT OAKLAND

28

11

124

0-0

1-4

2-35

5-4-0

21-252

16-128

12

12

43

0-0

0-0

2-26

26-176

9-4-0

35-219

	Interception Deturns Vards		
	Interception Returns-Yards	0-0	0-0
	Punts (Number-Avg)	1-32.0	0-0.0
	Fumbles-Lost	0-0	0-0
	Penalties-Yards	3-31	2-30
	Possession Time	16:23	07:37
	Third-Down Conversions	4 of 6	2 of 2
	Fourth-Down Conversions	0 of 1	0 of 0
SUMMIT		OAKLAND	
Rushing	No. Gain Loss Net TD Lg Avg	Rushing	No. Gain Loss Net TD Lg Avg
Wade, Destin	16 104 0 104 1 32 6.5	James, Jordan	10 74 2 72 2 29 7.2
Wade, Keaton	7 62 1 61 1 17 8.7	Patterson, A.	6 57 1 56 0 22 9.3
Pierce, Brady	3 13 2 11 0 13 3.7	,	
,			
Passing	C-A-I Yds TD Long Sack	Passing	C-A-I Yds TD Long Sack
Wade, Destin	4-9-0 43 0 17 0	Hewitt, Kade	4-5-0 124 2 71 0
Receiving	No. Yards TD Long	Receiving	No. Yards TD Long
Pierce, Brady	2 16 0 14	Patterson, A.	1 71 1 71
Harvey, Austin	1 17 0 17	James, Jordan	1 25 0 25
Shake, Tanner	1 10 0 10	James, Khalil	1 14 1 14
Shake, ranner	1 10 0 10	Horton, Isaiah	1 14 1 14 1
		HUITUH, ISAIAH	1 14 0 14
Punting	No. Yds Avg Long In20 TB	Punting	No. Yds Avg Long In20 TB
Pierce, Brady	1 32 32.0 32 0 0		
•			
Punt Returns			
	No. Yards TD Long	Punt Returns	No. Yards TD Long
	No. Yards TD Long	Punt Returns James, Jordan	No. Yards TD Long 1 4 0 4
	<u> </u>	James, Jordan	1 4 0 4
Kick Returns	No. Yards TD Long	James, Jordan Kick Returns	1 4 0 4 No. Yards TD Long
Kick Returns McNeilly, Luke	No. Yards TD Long 1 12 0 12	James, Jordan Kick Returns Bell, Mason	1 4 0 4 No. Yards TD Long 1 15 0 15
Kick Returns	No. Yards TD Long	James, Jordan Kick Returns	1 4 0 4 No. Yards TD Long
Kick Returns McNeilly, Luke King, Brandon Tackles	No. Yards TD Long 1 12 0 12	James, Jordan Kick Returns Bell, Mason Taylor, Eric Tackles	1 4 0 4 No. Yards TD Long 1 15 0 15
Kick Returns McNeilly, Luke King, Brandon	No. Yards TD Long 1 12 0 12 1 14 0 14	James, Jordan Kick Returns Bell, Mason Taylor, Eric	1 4 0 4 No. Yards TD Long 1 15 0 15 1 20 0 20
Kick Returns McNeilly, Luke King, Brandon Tackles Pierce, Brady	No. Yards TD Long 1 12 0 12 1 14 0 14 UA-A Total Sacks TFL 3-2 4.0 0.0 0.0	James, Jordan Kick Returns Bell, Mason Taylor, Eric Tackles Gaines, Theron	1 4 0 4 No. Yards TD Long 1 15 0 15 1 20 0 20 UA-A Total Sacks TFL 4-5 6.5 0.0 0.0
Kick Returns McNeilly, Luke King, Brandon Tackles Pierce, Brady Turner, Jacob	No. Yards TD Long 1 12 0 12 1 14 0 14 UA-A Total Sacks TFL 3-2 4.0 0.0 0.0 1-4 3.0 0.0 0.0	James, Jordan Kick Returns Bell, Mason Taylor, Eric Tackles Gaines, Theron Taylor, Eric	1 4 0 4 No. Yards TD Long 1 15 0 15 1 20 0 20 UA-A Total Sacks TFL 4-5 6.5 0.0 0.0 4-1 4.5 0.0 0.0
Kick Returns McNeilly, Luke King, Brandon Tackles Pierce, Brady Turner, Jacob Jameson, Finley	No. Yards TD Long 1 12 0 12 1 14 0 14 UA-A Total Sacks TFL 3-2 4.0 0.0 0.0 1-4 3.0 0.0 0.0	James, Jordan Kick Returns Bell, Mason Taylor, Eric Tackles Gaines, Theron	1 4 0 4 No. Yards TD Long 1 15 0 15 1 20 0 20 UA-A Total Sacks TFL 4-5 6.5 0.0 0.0 4-1 4.5 0.0 0.0
Kick Returns McNeilly, Luke King, Brandon Tackles Pierce, Brady Turner, Jacob	No. Yards TD Long 1 12 0 12 1 14 0 14 UA-A Total Sacks TFL 3-2 4.0 0.0 0.0 1-4 3.0 0.0 0.0 2-1 2.5 0.0 1.0	James, Jordan Kick Returns Bell, Mason Taylor, Eric Tackles Gaines, Theron Taylor, Eric King, Dylan	1 4 0 4 No. Yards TD Long 1 15 0 15 1 20 0 20 UA-A Total Sacks TFL 4-5 6.5 0.0 0.0 4-1 4.5 0.0 0.0 3-1 3.5 0.0 0.0
Kick Returns McNeilly, Luke King, Brandon Tackles Pierce, Brady Turner, Jacob Jameson, Finley Byrd, Aden Otr Time	No. Yards TD Long 1 12 0 12 1 14 0 14 UA-A Total Sacks TFL 3-2 4.0 0.0 0.0 1-4 3.0 0.0 0.0 2-1 2.5 0.0 1.0 2-1 2.5 0.0 0.0 Scoring Play	James, Jordan Kick Returns Bell, Mason Taylor, Eric Tackles Gaines, Theron Taylor, Eric King, Dylan Ellison, S.	1 4 0 4 No. Yards TD Long 1 15 0 15 1 20 0 20 UA-A Total Sacks TFL 4-5 6.5 0.0 0.0 4-1 4.5 0.0 0.0 3-1 3.5 0.0 0.0 3-0 3.0 0.0 1.0
Kick Returns McNeilly, Luke King, Brandon Tackles Pierce, Brady Turner, Jacob Jameson, Finley Byrd, Aden Otr Time 1st 07:27	No. Yards TD Long 1 12 0 12 1 14 0 14 UA-A Total Sacks TFL 3-2 4.0 0.0 0.0 1-4 3.0 0.0 0.0 2-1 2.5 0.0 1.0 2-1 2.5 0.0 0.0 Scoring Play SUMMIT - Wade, Keaton 17 yd run (Cra	James, Jordan Kick Returns Bell, Mason Taylor, Eric Tackles Gaines, Theron Taylor, Eric King, Dylan Ellison, S.	1 4 0 4 No. Yards TD Long 1 15 0 15 1 20 0 20 UA-A Total Sacks TFL 4-5 6.5 0.0 0.0 4-1 4.5 0.0 0.0 3-1 3.5 0.0 0.0 3-0 3.0 0.0 1.0 V-H), 9-79 4:41 6-0
Kick Returns McNeilly, Luke King, Brandon Tackles Pierce, Brady Turner, Jacob Jameson, Finley Byrd, Aden Otr Time 1st 07:27 04:23	No. Yards TD Long 1 12 0 12 1 14 0 14 UA-A Total Sacks TFL 3-2 4.0 0.0 0.0 1-4 3.0 0.0 0.0 2-1 2.5 0.0 1.0 2-1 2.5 0.0 0.0 Scoring Play SUMMIT - Wade, Keaton 17 yd run (Cra	James, Jordan Kick Returns Bell, Mason Taylor, Eric Tackles Gaines, Theron Taylor, Eric King, Dylan Ellison, S. Ine, Ryan kick failed ogers, Avery kick),	1 4 0 4 No. Yards TD Long 1 15 0 15 1 20 0 20 UA-A Total Sacks TFL 4-5 6.5 0.0 0.0 4-1 4.5 0.0 0.0 3-1 3.5 0.0 0.0 3-0 3.0 0.0 1.0 V-H 0, 9-79 4:41 6-0 6-62 3:05 6-7
Kick Returns McNeilly, Luke King, Brandon Tackles Pierce, Brady Turner, Jacob Jameson, Finley Byrd, Aden Otr Time 1st 07:27 04:23 00:59	No. Yards TD Long 1 12 0 12 1 14 0 14 UA-A Total Sacks TFL 3-2 4.0 0.0 0.0 1-4 3.0 0.0 0.0 2-1 2.5 0.0 1.0 2-1 2.5 0.0 0.0 Scoring Play SUMMIT - Wade, Keaton 17 yd run (Cra	James, Jordan Kick Returns Bell, Mason Taylor, Eric Tackles Gaines, Theron Taylor, Eric King, Dylan Ellison, S. Ine, Ryan kick failed ogers, Avery kick), 1-71 e (Rogers, Avery kick), 1-71	1 4 0 4 No. Yards TD Long 1 15 0 15 1 20 0 20 UA-A Total Sacks TFL 4-5 6.5 0.0 0.0 4-1 4.5 0.0 0.0 3-1 3.5 0.0 0.0 3-0 3.0 0.0 1.0 V-H 0, 9-79 4:41 6-0 6-62 3:05 6-7 0:10 6-14
Kick Returns McNeilly, Luke King, Brandon Tackles Pierce, Brady Turner, Jacob Jameson, Finley Byrd, Aden Otr Time 1st 07:27 04:23 00:59 2nd 06:46	No. Yards TD Long 1 12 0 12 1 14 0 14 UA-A Total Sacks TFL 3-2 4.0 0.0 0.0 1-4 3.0 0.0 0.0 2-1 2.5 0.0 1.0 2-1 2.5 0.0 0.0 Scoring Play SUMMIT - Wade, Keaton 17 yd run (Cra OAKLAND - James, Jordan 29 yd run (R OAKLAND - Patterson, A. 71 yd pass from Hewitt, Kade SUMMIT - Wade, Destin 2 yd run (Wade	James, Jordan Kick Returns Bell, Mason Taylor, Eric Tackles Gaines, Theron Taylor, Eric King, Dylan Ellison, S. Ine, Ryan kick failed ogers, Avery kick), 1-71 e, Destin rush failed	1 4 0 4 No. Yards TD Long 1 15 0 15 1 20 0 20 UA-A Total Sacks TFL 4-5 6.5 0.0 0.0 4-1 4.5 0.0 0.0 3-1 3.5 0.0 0.0 3-0 3.0 0.0 1.0 V-H 0, 9-79 4:41 6-0 6-62 3:05 6-7 0:10 6-14 0, 14-80 6:22 12-14
Kick Returns McNeilly, Luke King, Brandon Tackles Pierce, Brady Turner, Jacob Jameson, Finley Byrd, Aden Otr Time 1st 07:27 04:23 00:59 2nd 06:46 03:23	No. Yards TD Long 1 12 0 12 1 14 0 14 UA-A Total Sacks TFL 3-2 4.0 0.0 0.0 1-4 3.0 0.0 0.0 2-1 2.5 0.0 1.0 2-1 2.5 0.0 0.0 Scoring Play SUMMIT - Wade, Keaton 17 yd run (Cra OAKLAND - James, Jordan 29 yd run (R OAKLAND - Patterson, A. 71 yd pass from Hewitt, Kade SUMMIT - Wade, Destin 2 yd run (Wade OAKLAND - James, Jordan 5 yd run (Ro	James, Jordan Kick Returns Bell, Mason Taylor, Eric Tackles Gaines, Theron Taylor, Eric King, Dylan Ellison, S. Ine, Ryan kick failed ogers, Avery kick), 1-71 e, Destin rush failed) gers, Avery kick), 8	1 4 0 4 No. Yards TD Long 1 15 0 15 1 20 0 20 UA-A Total Sacks TFL 4-5 6.5 0.0 0.0 4-1 4.5 0.0 0.0 3-1 3.5 0.0 0.0 3-0 3.0 0.0 1.0 V-H 0, 9-79 4:41 6-0 6-62 3:05 6-7 0:10 6-14 0, 14-80 6:22 12-14 -53 3:14 12-21
Kick Returns McNeilly, Luke King, Brandon Tackles Pierce, Brady Turner, Jacob Jameson, Finley Byrd, Aden Otr Time 1st 07:27 04:23 00:59 2nd 06:46	No. Yards TD Long 1 12 0 12 1 14 0 14 UA-A Total Sacks TFL 3-2 4.0 0.0 0.0 1-4 3.0 0.0 0.0 2-1 2.5 0.0 1.0 2-1 2.5 0.0 0.0 Scoring Play SUMMIT - Wade, Keaton 17 yd run (Cra OAKLAND - James, Jordan 29 yd run (R OAKLAND - Patterson, A. 71 yd pass from Hewitt, Kade SUMMIT - Wade, Destin 2 yd run (Wade	James, Jordan Kick Returns Bell, Mason Taylor, Eric Tackles Gaines, Theron Taylor, Eric King, Dylan Ellison, S. Ine, Ryan kick failed ogers, Avery kick), 1-71 e, Destin rush failed) gers, Avery kick), 8	1 4 0 4 No. Yards TD Long 1 15 0 15 1 20 0 20 UA-A Total Sacks TFL 4-5 6.5 0.0 0.0 4-1 4.5 0.0 0.0 3-1 3.5 0.0 0.0 3-0 3.0 0.0 1.0 V-H 0, 9-79 4:41 6-0 6-62 3:05 6-7 0:10 6-14 0, 14-80 6:22 12-14 -53 3:14 12-21

Play-by-Play Summary (3rd quarter) SUMMIT vs OAKLAND (Dec 4, 2021 at Chattanooga, TN)

Start of 3rd quarter, clock 12:00.

2-10 Summit 20 SUMMIT ball on SUMMIT40.

Hall, James kickoff 60 yards to the OAKLANDO, touchback.

OAKI	drive	start	at	12.	$\cap \cap$

1-10 Oakland 20 James, Jordan rush for 13 yards to the OAKLAND33, 1ST DOWN OAKLAND (Byrd, Aden). R12

4 plays, 18 yards, 2:32

R13

P14

R17

R16

- 1-10 Oakland 33 James, Jordan rush for 4 yards to the OAKLAND37 (Jameson, Finley; Wade, Keaton).
- 2-6 Oakland 37 Patterson, A. rush for loss of 2 yards to the OAKLAND35 (Wade, Keaton; Dippold, John).
- 3-8 Oakland 35 James, Jordan rush for 3 yards to the OAKLAND38 (Jameson, Finley; Wade, Keaton).
- 4-5 Oakland 38 Rogers, Avery punt 17 yards to the SUMMIT45, out-of-bounds.

SUMMIT drive start at 09:28.

- 1-10 Summit 45 Wade, Destin pass complete to King, Brandon for 5 yards to the 50 yardline.
- 2-5 Summit 50 Wade, Destin rush for 3 yards to the OAKLAND47 (Taylor, Eric).
- 3-2 Oakland 47 Wade, Destin rush for 6 yards to the OAKLAND41, 1ST DOWN SUMMIT (King, Dylan).
- 1-10 Oakland 41 Wade, Destin pass complete to Pierce, Brady for 10 yards to the OAKLAND31, fumble forced by Lilly, Chandler, fumble by Pierce, Brady recovered by SUMMIT Harvey, Austin at OAKLAND30, 1ST DOWN SUMMIT.
- 1-10 Oakland 30 Wade, Destin rush for no gain to the OAKLAND30 (Bullard, Adrien).
- 2-10 Oakland 30 Wade, Destin rush for 1 yard to the OAKLAND29, out-of-bounds (Gaines, Theron), PENALTY X15 OAKLAND personal foul 15 yards to the OAKLAND14, 1ST DOWN SUMMIT.
- 1-10 Oakland 14 1st and 10.
- 1-10 Oakland 14 Wade, Destin rush for 11 yards to the OAKLAND3, 1ST DOWN SUMMIT (King, Dylan; Smith, Korey).
- 1-G Oakland 03 Wade, Destin rush for loss of 3 yards to the OAKLAND6 (Taylor, Eric).
- 2-G Oakland 06 Wade, Destin pass incomplete to Pierce, Brady, QB hurry by Taylor, Eric.
- 3-G Oakland 06 Wade, Keaton rush for 4 yards to the OAKLAND2 (Cole, Caleb; Ellison, S.)
- 4-G Oakland 02 Wade, Destin rush for 2 yards to the OAKLANDO, TOUCHDOWN, clock 03:58.
- 1-G Oakland 03 Hollis, D. pass attempt failed.

OAKLAND 28, SUMMIT 18

11 plays, 55 yards, 5:30

Hall, James kickoff 60 yards to the OAKLANDO, touchback.

OAKLAND drive start at 03:58.

- 1-10 Oakland 20 James, Jordan rush for 5 yards to the OAKLAND25 (Jameson, Finley).
- 2-5 Oakland 25 James, Jordan rush for 14 yards to the OAKLAND39, 1ST DOWN OAKLAND (Pierce, Brady). R13
- 1-10 Oakland 39 TEAM rush for no gain to the OAKLAND39, fumble by TEAM recovered by OAKLAND James, Jordan at OAKLAND32.
- 2-17 Oakland 32 James, Khalil rush for 2 yards to the OAKLAND34 (Pierce, Brady)
- 3-15 Oakland 34 Hewitt, Kade pass intercepted by Turner, Jacob at the OAKLAND47, Turner, Jacob return 2 yards to the OAKLAND45 (Burrell, Brian), PENALTY SUMMIT sideline interference 5 yards to the 50 yardline, 1st and 10, SUMMIT ball on 50 yardline.

5 plays, 14 yards, 2:36

SUMMIT drive start at 01:22.

- 1-10 Summit 50 Wade, Destin rush for 26 yards to the OAKLAND24, 1ST DOWN SUMMIT (Ellison, S.).
- 1-10 Oakland 24 Wade, Destin pass incomplete to King, Brandon.
- 2-10 Oakland 24 Timeout SUMMIT, clock 01:08.
- 2-10 Oakland 24 Wade, Keaton rush for 6 yards to the OAKLAND18 (Bullard, Adrien).
- 3-4 Oakland 18 Wade, Destin pass incomplete to King, Brandon, QB hurry by Taylor, Eric.
- 4-4 Oakland 18 Wade, Destin pass incomplete to King, Brandon.

5 plays, 32 yards, 0:58

OAKLAND drive start at 00:24.

- 1-10 Oakland 18 James, Jordan rush for 26 yards to the OAKLAND44, 1ST DOWN OAKLAND, out-of-bounds R14 (Pierce, Brady).
- 1-10 Oakland 44 James, Jordan rush for 15 yards to the SUMMIT41, 1ST DOWN OAKLAND, out-of-bounds (Felts, R15 Noah).
- 1-10 Summit 41 James, Jordan rush for 17 yards to the SUMMIT24, 1ST DOWN OAKLAND (Felts, Noah).

END OF 3rd QUARTER: OAKLAND 28, SUMMIT 18

		Time		1st D	owns	6	Conver	sions			
Quarter Summary	Score	Poss	R	Ρ	Χ	Т	3rd	4th	Rushing	Passing	Penalties
SUMMIT	6	06:28	3	1	1	5	1-3	1-2	10-56	2-6-0-16	1-5
OAKLAND	0	05:32	5	0	O	5	0-2	0-0	11-90	0-1-1-0	1-15

Quickie Statistics (3rd quarter) SUMMIT vs OAKLAND (Dec 4, 2021 at Chattanooga, TN)

Score

FIRST DOWNS

RUSHES-YARDS (NET)

TOTAL OFFENSE PLAYS-YARDS

PASSING YDS (NET)

Passes Att-Comp-Int

Fumble Returns-Yards

Kickoff Returns-Yards

Interception Returns-Yards

Punt Returns-Yards

SUMMIT OAKLAND

28

16

124

0-0

1-4

0-0

2-35

27-218

6-4-1

33-342

18

17

59

0-0

0-0

2-26

1-2

36-232

15-6-0

51-291

	Punts (Number-Avg)	1-32.0	1-17.0	
	Fumbles-Lost	1-0	1-0	
	Penalties-Yards	4-36	3-45	
	Possession Time	22:51	13:09	
	Third-Down Conversions	5 of 9	2 of 4	
	Fourth-Down Conversions	1 of 3	0 of 0	
SUMMIT		OAKLAND		
Rushing	No. Gain Loss Net TD Lg Avg	Rushing	No. Gain Loss Net	
Wade, Destin	24 153 3 150 2 32 6.2	James, Jordan	18 171 2 169	2 29 9.4
Wade, Keaton	9 72 1 71 1 17 7.9	Patterson, A.	7 57 3 54	0 22 7.7
Pierce, Brady	3 13 2 11 0 13 3.7	James, Khalil	1 2 0 2	0 2 2.0
		TEAM	1 0 7 -7	0 0 -7.0
Passing	C-A-I Yds TD Long Sack	Passing		Long Sack
Wade, Destin	6-15-0 59 0 17 0	Hewitt, Kade	4-6-1 124 2	71 0
Receiving	No. Yards TD Long	Receiving	No. Yards TD L	ong
Pierce, Brady	3 27 0 14	Patterson, A.	1 71 1	71
Harvey, Austin	1 17 0 17	James, Jordan	1 25 0	25
Shake, Tanner	1 10 0 10	James, Khalil	1 14 1	14
King, Brandon	1 5 0 5	Horton, Isaiah	1 14 0	14
Punting	No. Yds Avg Long In20 TB	Punting	No. Yds Avg Lon	g In20 TB
Pierce, Brady	1 32 32.0 32 0 0	Rogers, Avery		7 0 0
Punt Returns	No. Yards TD Long	Punt Returns	No. Yards TD Lo	ong
		James, Jordan	1 4 0	4
Kick Returns	No. Yards TD Long	Kick Returns	No. Yards TD Lo	ong
McNeilly, Luke	1 12 0 12	Bell, Mason	1 15 0	15
King, Brandon	1 14 0 14	Taylor, Eric	1 20 0	20
· ·		. a.y.e.,e		
Tackles	UA-A Total Sacks TFL	Tackles	UA-A Total Sacks	
Pierce, Brady	6-2 7.0 0.0 0.0	Gaines, Theron	5-5 7.5 0.0	
Jameson, Finley Byrd, Aden	3-3 4.5 0.0 1.0 3-1 3.5 0.0 0.0	Taylor, Eric King, Dylan	6-1 6.5 0.0 4-2 5.0 0.0	
Turner, Jacob	1-4 3.0 0.0 0.0	Ellison, S.	4-2 5.0 0.0 4-1 4.5 0.0	
rumer, Jacob	1-4 3.0 0.0 0.0	LIIISOII, S.	4-1 4.3 0.0	1.0
Otr Time	Scoring Play			V-H
1st 07:27	SUMMIT - Wade, Keaton 17 yd run (Cra			6 - 0
04:23	OAKLAND - James, Jordan 29 yd run (R			6 - 7
00:59	OAKLAND - Patterson, A. 71 yd pass from Hewitt, Kade			6 - 14
2nd 06:46	SUMMIT - Wade, Destin 2 yd run (Wade OAKLAND - James, Jordan 5 yd run (Ro			12 - 14 12 - 21
03:23 00:24	OAKLAND - James, Jordan 5 yd run (Roj OAKLAND - James, Khalil 14 yd pass from Hewitt, Kad			12 - 21
3rd 03:58	SUMMIT - Wade, Destin 2 yd run (Hollis			18 - 28
5.4 55.56	January Dostin 2 ya ran (Homs	., 2. pass ranca), 11	55 5.55	10 20

Play-by-Play Summary (4th quarter) SUMMIT vs OAKLAND (Dec 4, 2021 at Chattanooga, TN)

1-10 Summit 24 Start of 4th quarter, clock 12:00.	
1-10 Summit 24 James, Jordan rush for 16 yards to the SUMMIT8, 1ST DOWN OAKLAND, out-of-bounds (Byrd, Aden).	R17
1-G Summit 08 James, Jordan rush for no gain to the SUMMIT8 (Reed, Maddox; Wade, Keaton).	
2-G Summit 08 Patterson, A. rush for 8 yards to the SUMMITO, TOUCHDOWN, clock 11:13.	
1-G Summit 03 Rogers, Avery kick attempt good.	
OAKLAND 35, SUMMIT 18 6 plays, 82 yards, 1:11	
Rogers, Avery kickoff 60 yards to the SUMMITO, touchback.	
SUMMIT drive start at 11:13.	
1-10 Summit 20 Wade, Destin rush for 8 yards to the SUMMIT28 (Ellison, S.; Smith, Korey). 2-2 Summit 28 Wade, Destin rush for 3 yards to the SUMMIT31, 1ST DOWN SUMMIT (Gaines, Theron).	R18
1-10 Summit 31 Wade, Destin pass complete to Pierce, Brady for 69 yards to the OAKLANDO, 1ST DOWN	P19
SUMMIT, TOUCHDOWN, clock 10:05.	
1-G Oakland 03 Wade, Destin rush attempt good.	
OAKLAND 35, SUMMIT 26 3 plays, 80 yards, 1:15	
Hall, James kickoff 52 yards to the OAKLAND8, Horton, Isaiah return 19 yards to the	
OAKLAND27 (Turner, Jacob).	
OAKLAND drive start at 09:58. 1-10 Oakland 27 James, Jordan rush for 6 yards to the OAKLAND33 (Turner, Jacob; Byrd, Aden), PENALTY	
OAKLAND holding 10 yards to the OAKLAND17, NO PLAY.	
1-20 Oakland 17 Timeout OAKLAND, clock 09:32.	
1-20 Oakland 17 Hewitt, Kade pass complete to Horton, Isaiah for 4 yards to the OAKLAND21 (Hendrix,	
Brady; Sloan, John). 2-16 Oakland 21 Hewitt, Kade pass incomplete to James, Khalil.	
3-16 Oakland 21 Hewitt, Kade pass complete to James, Jordan for 32 yards to the SUMMIT47, 1ST DOWN	P18
OAKLAND (Pierce, Brady).	
1-10 Summit 47 Patterson, A. rush for no gain to the SUMMIT47 (Wade, Keaton). 2-10 Summit 47 James, Jordan rush for 8 yards to the SUMMIT39 (Byrd, Aden).	
3-2 Summit 39 James, Jordan rush for 12 yards to the SUMMIT27, 1ST DOWN OAKLAND (Felts, Noah).	R19
1-10 Summit 27 James, Jordan rush for 6 yards to the SUMMIT21 (Jameson, Finley; Pierce, Brady).	
2-4 Summit 21 Patterson, A. rush for 7 yards to the SUMMIT14, 1ST DOWN OAKLAND, out-of-bounds (Byrd,	R20
Aden). 1-10 Summit 14 James, Jordan rush for 3 yards to the SUMMIT11 (Pierce, Brady).	
2-7 Summit 11 James, Jordan rush for 3 yards to the SUMMIT8, out-of-bounds (Wade, Keaton).	
3-4 Summit 08 Hewitt, Kade rush for 3 yards to the SUMMIT5 (Pierce, Brady).	D04
 4-1 Summit 05 Patterson, A. rush for 5 yards to the SUMMITO, 1ST DOWN OAKLAND, TOUCHDOWN, clock 04:03. 1-G Summit 03 Patterson, A. pass attempt to James, Jordan good. 	R21
OAKLAND 43, SUMMIT 26	
12 plays, 73 yards, 6:06	
Rogers, Avery kickoff 56 yards to the SUMMIT4, King, Brandon return 39 yards to the	
SUMMIT43 (Lilly, Chandler). SUMMIT drive start at 03:52.	
1-10 Summit 43 Wade, Destin pass incomplete to Shake, Tanner.	
2-10 Summit 43 Wade, Destin pass complete to Harvey, Austin for 9 yards to the OAKLAND48, out-of-bounds	
(Taylor, Eric). 3-1 Oakland 48 Wade, Destin rush for 4 yards to the OAKLAND44, 1ST DOWN SUMMIT (Taylor, Eric).	R20
1-10 Oakland 44 Wade, Destin rass intercepted by King, Dylan at the OAKLAND7, King, Dylan return 0 yards	NZU
to the OAKLAND7 (Harvey, Austin) (Lilly, Chandler).	
4 plays, 13 yards, 0:43	
OAKLAND drive start at 03:09. 1-10 Oakland 07 Patterson, A. rush for 15 yards to the OAKLAND22, 1ST DOWN OAKLAND (Pierce, Brady; Byrd,	R22
Aden).	
1-10 Oakland 22 Hewitt, Kade rush for 11 yards to the OAKLAND33, 1ST DOWN OAKLAND (Pierce, Brady).	R23
1-10 Oakland 33 James, Jordan rush for 8 yards to the OAKLAND41 (Jameson, Finley; Dippold, John).2-2 Oakland 41 James, Jordan rush for 7 yards to the OAKLAND48, 1ST DOWN OAKLAND (Jameson, Finley).	R24
1-10 Oakland 48 Patterson, A. rush for 5 yards to the SUMMIT47 (Byrd, Aden; Jameson, Finley).	1124
2-5 Summit 47 Patterson, A. rush for 13 yards to the SUMMIT34, 1ST DOWN OAKLAND (Pierce, Brady).	R25
End of game, clock 00:00.	
6 plays, 59 yards, 3:09 FINAL SCORE: OAKLAND 43, SUMMIT 26	
Time 1st Downs Conversions	

		Time		1st D	owns	5	Conver	sions			
Quarter Summary	Score	Poss	R	Р	Χ	Т	3rd	4th	Rushing	Passing	Penalties
SUMMIT	8	01:58	2	1	0	3	1-1	0-0	3-15	2-4-1-78	0-0
OAKLAND	15	10:02	8	1	0	9	2-3	1-1	18-130	2-3-0-36	1-10

Quickie Statistics (4th quarter) SUMMIT vs OAKLAND (Dec 4, 2021 at Chattanooga, TN)

Score

FIRST DOWNS

RUSHES-YARDS (NET)

TOTAL OFFENSE PLAYS-YARDS

PASSING YDS (NET)

Passes Att-Comp-Int

SUMMIT OAKLAND

43

25

160 9-6-1

45-348

54-508

26

20

137

39-247

19-8-1

58-384

	TOTAL OFFEINSE PLAYS-YAR		54-508
	Fumble Returns-Yards	0-0	0-0
	Punt Returns-Yards	0-0	1-4
	Kickoff Returns-Yards	3-65	3-54
	Interception Returns-Yards	1-2	1-0
	Punts (Number-Avg)	1-32.0	1-17.0
	Fumbles-Lost	1-0	1-0
	Penalties-Yards	4-36	4-55
	Possession Time	24:49	23:11
	Third-Down Conversions	6 of 10	4 of 7
	Fourth-Down Conversions	1 of 3	1 of 1
SUMMIT		OAKLAND	
	No Coin Loss Not TD La Ava		No Coin Loss Not TD La Ava
Rushing Wade, Destin	No. Gain Loss Net TD Lg Avg 27 168 3 165 2 32 6.1	Rushing James, Jordan	No. Gain Loss Net TD Lg Avg 27 234 2 232 2 29 8.6
Wade, Destin Wade, Keaton	27 168 3 165 2 32 6.1 9 72 1 71 1 17 7.9	Patterson, A.	14 110 3 107 2 22 7.6
Pierce, Brady	3 13 2 11 0 13 3.7	Hewitt, Kade	2 14 0 14 0 11 7.0
Flerce, brady	3 13 2 11 0 13 3.7		1 2 0 2 0 2 2.0
		James, Khalil	1 2 0 2 0 2 2.0
Passing	C-A-I Yds TD Long Sack	Passing	C-A-I Yds TD Long Sack
Wade, Destin	8-19-1 137 1 69 0	Hewitt, Kade	6-9-1 160 2 71 0
Receiving	No. Yards TD Long	Receiving	No. Yards TD Long
Pierce, Brady	4 96 1 69	James, Jordan	2 57 0 32
Harvey, Austin	2 26 0 17	Horton, Isaiah	2 18 0 14
Shake, Tanner	1 10 0 10	Patterson, A.	1 71 1 71
King, Brandon	1 5 0 5	James, Khalil	1 14 1 14
Punting Piorco Brady	No. Yds Avg Long In20 TB	Punting Pagers Avery	No. Yds Avg Long In20 TB
Punting Pierce, Brady	No. Yds Avg Long In20 TB 1 32 32.0 32 0 0	Punting Rogers, Avery	No. Yds Avg Long In20 TB 1 17 17.0 17 0 0
Pierce, Brady	1 32 32.0 32 0 0	Rogers, Avery	1 17 17.0 17 0 0
		Rogers, Avery Punt Returns	
Pierce, Brady Punt Returns	1 32 32.0 32 0 0 No. Yards TD Long	Rogers, Avery Punt Returns James, Jordan	1 17 17.0 17 0 0 No. Yards TD Long
Pierce, Brady Punt Returns Kick Returns	1 32 32.0 32 0 0 No. Yards TD Long No. Yards TD Long	Rogers, Avery Punt Returns James, Jordan Kick Returns	1 17 17.0 17 0 0 No. Yards TD Long 1 4 0 4 No. Yards TD Long
Pierce, Brady Punt Returns	1 32 32.0 32 0 0 No. Yards TD Long No. Yards TD Long 2 53 0 39	Rogers, Avery Punt Returns James, Jordan	1 17 17.0 17 0 0 No. Yards TD Long 1 4 0 4 No. Yards TD Long 1 15 0 15
Pierce, Brady Punt Returns Kick Returns	1 32 32.0 32 0 0 No. Yards TD Long No. Yards TD Long	Rogers, Avery Punt Returns James, Jordan Kick Returns	1 17 17.0 17 0 0 No. Yards TD Long 1 4 0 4 No. Yards TD Long
Pierce, Brady Punt Returns Kick Returns King, Brandon McNeilly, Luke	1 32 32.0 32 0 0 No. Yards TD Long No. Yards TD Long 2 53 0 39 1 12 0 12	Rogers, Avery Punt Returns James, Jordan Kick Returns Bell, Mason Horton, Isaiah	1 17 17.0 17 0 0 No. Yards TD Long 1 4 0 4 No. Yards TD Long 1 15 0 15 1 19 0 19
Pierce, Brady Punt Returns Kick Returns King, Brandon McNeilly, Luke Tackles	1 32 32.0 32 0 0 No. Yards TD Long No. Yards TD Long 2 53 0 39 1 12 0 12 UA-A Total Sacks TFL	Rogers, Avery Punt Returns James, Jordan Kick Returns Bell, Mason Horton, Isaiah Tackles	1 17 17.0 17 0 0 No. Yards TD Long 1 4 0 4 No. Yards TD Long 1 15 0 15 1 19 0 19 UA-A Total Sacks TFL
Pierce, Brady Punt Returns Kick Returns King, Brandon McNeilly, Luke Tackles Pierce, Brady	1 32 32.0 32 0 0 No. Yards TD Long No. Yards TD Long 2 53 0 39 1 12 0 12 UA-A Total Sacks TFL 11-4 13.0 0.0 0.0	Rogers, Avery Punt Returns James, Jordan Kick Returns Bell, Mason Horton, Isaiah Tackles Taylor, Eric	1 17 17.0 17 0 0 No. Yards TD Long 1 4 0 4 No. Yards TD Long 1 15 0 15 1 19 0 19 UA-A Total Sacks TFL 8-1 8.5 0.0 1.0
Pierce, Brady Punt Returns Kick Returns King, Brandon McNeilly, Luke Tackles Pierce, Brady Byrd, Aden	1 32 32.0 32 0 0 No. Yards TD Long No. Yards TD Long 2 53 0 39 1 12 0 12 UA-A Total Sacks TFL 11-4 13.0 0.0 0.0 6-3 7.5 0.0 0.0	Rogers, Avery Punt Returns James, Jordan Kick Returns Bell, Mason Horton, Isaiah Tackles Taylor, Eric Gaines, Theron	1 17 17.0 17 0 0 No. Yards TD Long 1 4 0 4 No. Yards TD Long 1 15 0 15 1 19 0 19 UA-A Total Sacks TFL 8-1 8.5 0.0 1.0 6-5 8.5 0.0 0.0
Pierce, Brady Punt Returns Kick Returns King, Brandon McNeilly, Luke Tackles Pierce, Brady Byrd, Aden Jameson, Finley	1 32 32.0 32 0 0 No. Yards TD Long No. Yards TD Long 2 53 0 39 1 12 0 12 UA-A Total Sacks TFL 11-4 13.0 0.0 0.0 6-3 7.5 0.0 0.0 4-6 7.0 0.0 1.0	Rogers, Avery Punt Returns James, Jordan Kick Returns Bell, Mason Horton, Isaiah Tackles Taylor, Eric Gaines, Theron King, Dylan	1 17 17.0 17 0 0 No. Yards TD Long 1 4 0 4 No. Yards TD Long 1 15 0 15 1 19 0 19 UA-A Total Sacks TFL 8-1 8.5 0.0 1.0 6-5 8.5 0.0 0.0 4-2 5.0 0.0 0.0
Pierce, Brady Punt Returns Kick Returns King, Brandon McNeilly, Luke Tackles Pierce, Brady Byrd, Aden	1 32 32.0 32 0 0 No. Yards TD Long No. Yards TD Long 2 53 0 39 1 12 0 12 UA-A Total Sacks TFL 11-4 13.0 0.0 0.0 6-3 7.5 0.0 0.0	Rogers, Avery Punt Returns James, Jordan Kick Returns Bell, Mason Horton, Isaiah Tackles Taylor, Eric Gaines, Theron	1 17 17.0 17 0 0 No. Yards TD Long 1 4 0 4 No. Yards TD Long 1 15 0 15 1 19 0 19 UA-A Total Sacks TFL 8-1 8.5 0.0 1.0 6-5 8.5 0.0 0.0
Pierce, Brady Punt Returns Kick Returns King, Brandon McNeilly, Luke Tackles Pierce, Brady Byrd, Aden Jameson, Finley Wade, Keaton	No. Yards TD Long No. Yards TD Long 2 53 0 39 1 12 0 12 UA-A Total Sacks TFL 11-4 13.0 0.0 0.0 6-3 7.5 0.0 0.0 4-6 7.0 0.0 1.0 3-4 5.0 0.0 0.5	Rogers, Avery Punt Returns James, Jordan Kick Returns Bell, Mason Horton, Isaiah Tackles Taylor, Eric Gaines, Theron King, Dylan	No. Yards TD Long 1 4 0 4 No. Yards TD Long 1 15 0 15 1 19 0 19 UA-A Total Sacks TFL 8-1 8.5 0.0 1.0 6-5 8.5 0.0 0.0 4-2 5.0 0.0 0.0 4-2 5.0 0.0 1.0
Pierce, Brady Punt Returns Kick Returns King, Brandon McNeilly, Luke Tackles Pierce, Brady Byrd, Aden Jameson, Finley Wade, Keaton Otr Time	No. Yards TD Long No. Yards TD Long 2 53 0 39 1 12 0 12 UA-A Total Sacks TFL 11-4 13.0 0.0 0.0 6-3 7.5 0.0 0.0 4-6 7.0 0.0 1.0 3-4 5.0 0.0 0.5 Scoring Play	Rogers, Avery Punt Returns James, Jordan Kick Returns Bell, Mason Horton, Isaiah Tackles Taylor, Eric Gaines, Theron King, Dylan Ellison, S.	No. Yards TD Long 1 4 0 4 No. Yards TD Long 1 15 0 15 1 19 0 19 UA-A Total Sacks TFL 8-1 8.5 0.0 1.0 6-5 8.5 0.0 0.0 4-2 5.0 0.0 1.0 V-H
Pierce, Brady Punt Returns Kick Returns King, Brandon McNeilly, Luke Tackles Pierce, Brady Byrd, Aden Jameson, Finley Wade, Keaton Otr Time 1st 07:27	No. Yards TD Long No. Yards TD Long 2 53 0 39 1 12 0 12 UA-A Total Sacks TFL 11-4 13.0 0.0 0.0 6-3 7.5 0.0 0.0 4-6 7.0 0.0 1.0 3-4 5.0 0.0 0.5 Scoring Play SUMMIT - Wade, Keaton 17 yd run (Cra	Rogers, Avery Punt Returns James, Jordan Kick Returns Bell, Mason Horton, Isaiah Tackles Taylor, Eric Gaines, Theron King, Dylan Ellison, S.	1 17 17.0 17 0 0 No. Yards TD Long 1 4 0 4 No. Yards TD Long 1 15 0 15 1 19 0 19 UA-A Total Sacks TFL 8-1 8.5 0.0 1.0 6-5 8.5 0.0 0.0 4-2 5.0 0.0 0.0 4-2 5.0 0.0 1.0 V-H 0, 9-79 4:41 6 - 0
Pierce, Brady Punt Returns Kick Returns King, Brandon McNeilly, Luke Tackles Pierce, Brady Byrd, Aden Jameson, Finley Wade, Keaton Otr Time 1st 07:27 04:23	No. Yards TD Long No. Yards TD Long 2 53 0 39 1 12 0 12 UA-A Total Sacks TFL 11-4 13.0 0.0 0.0 6-3 7.5 0.0 0.0 4-6 7.0 0.0 1.0 3-4 5.0 0.0 0.5 Scoring Play SUMMIT - Wade, Keaton 17 yd run (Cradon 29 yd run (Randon 20 yd	Rogers, Avery Punt Returns James, Jordan Kick Returns Bell, Mason Horton, Isaiah Tackles Taylor, Eric Gaines, Theron King, Dylan Ellison, S.	1 17 17.0 17 0 0 No. Yards TD Long 1 4 0 4 No. Yards TD Long 1 15 0 15 1 19 0 19 UA-A Total Sacks TFL 8-1 8.5 0.0 1.0 6-5 8.5 0.0 0.0 4-2 5.0 0.0 0.0 4-2 5.0 0.0 1.0 V-H 0, 9-79 4:41 6-0 6-62 3:05 6-7
Pierce, Brady Punt Returns Kick Returns King, Brandon McNeilly, Luke Tackles Pierce, Brady Byrd, Aden Jameson, Finley Wade, Keaton Otr Time 1st 07:27 04:23 00:59	No. Yards TD Long No. Yards TD Long 2 53 0 39 1 12 0 12 UA-A Total Sacks TFL 11-4 13.0 0.0 0.0 6-3 7.5 0.0 0.0 4-6 7.0 0.0 1.0 3-4 5.0 0.0 0.5 Scoring Play SUMMIT - Wade, Keaton 17 yd run (Crado 29 yd run (Routh 29 yd run (Routh 20 yd run (Rou	Rogers, Avery Punt Returns James, Jordan Kick Returns Bell, Mason Horton, Isaiah Tackles Taylor, Eric Gaines, Theron King, Dylan Ellison, S. Ine, Ryan kick failed) Logers, Avery kick), 6 (Rogers, Avery kick), 1-71	1 17 17.0 17 0 0 No. Yards TD Long 1 4 0 4 No. Yards TD Long 1 15 0 15 1 19 0 19 UA-A Total Sacks TFL 8-1 8.5 0.0 1.0 6-5 8.5 0.0 0.0 4-2 5.0 0.0 0.0 4-2 5.0 0.0 1.0 V-H 0, 9-79 4:41 6 - 0 6-62 3:05 6 - 7 0:10 6-14
Pierce, Brady Punt Returns Kick Returns King, Brandon McNeilly, Luke Tackles Pierce, Brady Byrd, Aden Jameson, Finley Wade, Keaton Otr Time 1st 07:27 04:23 00:59 2nd 06:46	No. Yards TD Long No. Yards TD Long 2 53 0 39 1 12 0 12 UA-A Total Sacks TFL 11-4 13.0 0.0 0.0 6-3 7.5 0.0 0.0 4-6 7.0 0.0 1.0 3-4 5.0 0.0 0.5 Scoring Play SUMMIT - Wade, Keaton 17 yd run (Crado AKLAND - James, Jordan 29 yd run (Rockland - Patterson, A. 71 yd pass from Hewitt, Kade SUMMIT - Wade, Destin 2 yd run (Wade Summit - Wade, Destin 2 yd run (Wade Summit - Wade, Destin 2 yd run (Wade Summit - Wade)	Rogers, Avery Punt Returns James, Jordan Kick Returns Bell, Mason Horton, Isaiah Tackles Taylor, Eric Gaines, Theron King, Dylan Ellison, S. Ine, Ryan kick failed) Rogers, Avery kick), 6 Re (Rogers, Avery kick), 1-71 Re, Destin rush failed)	1 17 17.0 17 0 0 No. Yards TD Long 1 4 0 4 No. Yards TD Long 1 15 0 15 1 19 0 19 UA-A Total Sacks TFL 8-1 8.5 0.0 1.0 6-5 8.5 0.0 0.0 4-2 5.0 0.0 0.0 4-2 5.0 0.0 1.0 V-H 0, 9-79 4:41 6-0 6-62 3:05 6-7 0:10 6-14 1, 14-80 6:22 12-14
Pierce, Brady Punt Returns Kick Returns King, Brandon McNeilly, Luke Tackles Pierce, Brady Byrd, Aden Jameson, Finley Wade, Keaton Otr Time 1st 07:27 04:23 00:59 2nd 06:46 03:23	No. Yards TD Long No. Yards TD Long 2 53 0 39 1 12 0 12 UA-A Total Sacks TFL 11-4 13.0 0.0 0.0 6-3 7.5 0.0 0.0 4-6 7.0 0.0 1.0 3-4 5.0 0.0 0.5 Scoring Play SUMMIT - Wade, Keaton 17 yd run (Cradon 29 yd run (Rould 19 yd run (Roul	Rogers, Avery Punt Returns James, Jordan Kick Returns Bell, Mason Horton, Isaiah Tackles Taylor, Eric Gaines, Theron King, Dylan Ellison, S. Ine, Ryan kick failed) Rogers, Avery kick), 6 Re (Rogers, Avery kick), 1-71 Re, Destin rush failed) Rogers, Avery kick), 8-	1 17 17.0 17 0 0 No. Yards TD Long 1 4 0 4 No. Yards TD Long 1 15 0 15 1 19 0 19 UA-A Total Sacks TFL 8-1 8.5 0.0 1.0 6-5 8.5 0.0 0.0 4-2 5.0 0.0 0.0 4-2 5.0 0.0 1.0
Pierce, Brady Punt Returns Kick Returns King, Brandon McNeilly, Luke Tackles Pierce, Brady Byrd, Aden Jameson, Finley Wade, Keaton Otr Time 1st 07:27 04:23 00:59 2nd 06:46 03:23 00:24	No. Yards TD Long No. Yards TD Long 2 53 0 39 1 12 0 12 UA-A Total Sacks TFL 11-4 13.0 0.0 0.0 6-3 7.5 0.0 0.0 4-6 7.0 0.0 1.0 3-4 5.0 0.0 0.5 Scoring Play SUMMIT - Wade, Keaton 17 yd run (Cradon 20 yd run (Rodon 20 yd run (Rodo	Rogers, Avery Punt Returns James, Jordan Kick Returns Bell, Mason Horton, Isaiah Tackles Taylor, Eric Gaines, Theron King, Dylan Ellison, S. Ine, Ryan kick failed) Rogers, Avery kick), 6 Rogers, Avery kick), 1-71 Rogers, Avery kick), 8-8 Rogers, Avery kick), 8-8 Rogers, Avery kick), 8-8 Rogers, Avery kick), 8-6 Rogers, Avery kick), 6-66	1 17 17.0 17 0 0 No. Yards TD Long 1 4 0 4 No. Yards TD Long 1 15 0 15 1 19 0 19 UA-A Total Sacks TFL 8-1 8.5 0.0 1.0 6-5 8.5 0.0 0.0 4-2 5.0 0.0 0.0 4-2 5.0 0.0 1.0
Pierce, Brady Punt Returns Kick Returns King, Brandon McNeilly, Luke Tackles Pierce, Brady Byrd, Aden Jameson, Finley Wade, Keaton Otr Time 1st 07:27 04:23 00:59 2nd 06:46 03:23 00:24 3rd 03:58	No. Yards TD Long No. Yards TD Long 2 53 0 39 1 12 0 12 UA-A Total Sacks TFL 11-4 13.0 0.0 0.0 6-3 7.5 0.0 0.0 4-6 7.0 0.0 1.0 3-4 5.0 0.0 0.5 Scoring Play SUMMIT - Wade, Keaton 17 yd run (Cradon 2000) OAKLAND - James, Jordan 29 yd run (Rodon 2000) 0.0 OAKLAND - Patterson, A. 71 yd pass from Hewitt, Kaden 2000 0.0 OAKLAND - James, Jordan 5 yd run (Rodon 2000) 0.0 OAKLAND - James, Khalil 14 yd pass from Hewitt, Kaden 2000 0.0 SUMMIT - Wade, Destin 2 yd run (Hollis) 0.0	Rogers, Avery Punt Returns James, Jordan Kick Returns Bell, Mason Horton, Isaiah Tackles Taylor, Eric Gaines, Theron King, Dylan Ellison, S. Ine, Ryan kick failed) Gogers, Avery kick), 6-66 (Rogers, Avery kick), 8-6 (Rogers, Avery kick), 8-6 (Rogers, Avery kick), 8-6 (Rogers, Avery kick), 11-11 (Rogers, Avery kick)	1 17 17.0 17 0 0 No. Yards TD Long 1 4 0 4 No. Yards TD Long 1 15 0 15 1 19 0 19 UA-A Total Sacks TFL 8-1 8.5 0.0 1.0 6-5 8.5 0.0 0.0 4-2 5.0 0.0 0.0 4-2 5.0 0.0 1.0
Pierce, Brady Punt Returns Kick Returns King, Brandon McNeilly, Luke Tackles Pierce, Brady Byrd, Aden Jameson, Finley Wade, Keaton Otr Time 1st 07:27 04:23 00:59 2nd 06:46 03:23 00:24 3rd 03:58 4th 11:13	No. Yards TD Long No. Yards TD Long 2 53 0 39 1 12 0 12 UA-A Total Sacks TFL 11-4 13.0 0.0 0.0 6-3 7.5 0.0 0.0 4-6 7.0 0.0 1.0 3-4 5.0 0.0 0.5 Scoring Play SUMMIT - Wade, Keaton 17 yd run (Cradon 20 yd run (Rodon 20 yd run (Rodo	Rogers, Avery Punt Returns James, Jordan Kick Returns Bell, Mason Horton, Isaiah Tackles Taylor, Eric Gaines, Theron King, Dylan Ellison, S. Ine, Ryan kick failed) Gogers, Avery kick), 6-8 (Rogers, Avery kick), 1-71 (Rogers, Avery kick), 8-8 (Rogers, Avery kick), 8-8 (Rogers, Avery kick), 6-66 (Rogers, Avery kick), 6-66 (Rogers, Avery kick), 6-68 (Rogers, Avery kick), 6-68 (Rogers, Avery kick), 6-88 (Rogers, Avery kick), 6-88 (Rogers, Avery kick), 6-88	1 17 17.0 17 0 0 No. Yards TD Long 1 4 0 4 No. Yards TD Long 1 15 0 15 1 19 0 19 UA-A Total Sacks TFL 8-1 8.5 0.0 1.0 6-5 8.5 0.0 0.0 4-2 5.0 0.0 0.0 4-2 5.0 0.0 1.0
Pierce, Brady Punt Returns Kick Returns King, Brandon McNeilly, Luke Tackles Pierce, Brady Byrd, Aden Jameson, Finley Wade, Keaton Otr Time 1st 07:27 04:23 00:59 2nd 06:46 03:23 00:24 3rd 03:58	No. Yards TD Long No. Yards TD Long 2 53 0 39 1 12 0 12 UA-A Total Sacks TFL 11-4 13.0 0.0 0.0 6-3 7.5 0.0 0.0 4-6 7.0 0.0 1.0 3-4 5.0 0.0 0.5 Scoring Play SUMMIT - Wade, Keaton 17 yd run (Cradon 2000) OAKLAND - James, Jordan 29 yd run (Rodon 2000) 0.0 OAKLAND - Patterson, A. 71 yd pass from Hewitt, Kaden 2000 0.0 OAKLAND - James, Jordan 5 yd run (Rodon 2000) 0.0 OAKLAND - James, Khalil 14 yd pass from Hewitt, Kaden 2000 0.0 SUMMIT - Wade, Destin 2 yd run (Hollis) 0.0	Rogers, Avery Punt Returns James, Jordan Kick Returns Bell, Mason Horton, Isaiah Tackles Taylor, Eric Gaines, Theron King, Dylan Ellison, S. Ine, Ryan kick failed) Gogers, Avery kick), 6-8 (Rogers, Avery kick), 1-71 (P. Destin rush failed) Gogers, Avery kick), 8-8 (Rogers, Avery kick), 6-66 (S. D. pass failed), 11 ers, Avery kick), 6-8 (Wade, Destin rush), 3-80 1	1 17 17.0 17 0 0 No. Yards TD Long 1 4 0 4 No. Yards TD Long 1 15 0 15 1 19 0 19 UA-A Total Sacks TFL 8-1 8.5 0.0 1.0 6-5 8.5 0.0 0.0 4-2 5.0 0.0 0.0 4-2 5.0 0.0 1.0

2020 Class 6A State Football Playoffs

November 6 - December 5, 2020





Notes

All times are local time. In the first and second rounds the higher seeded team shall be the host school. In the third round and semifinals in even-numbered years the bottom team in each bracket shall be the host team. If two teams from the same region meet in the third round, the team seeded higher in the region standings shall host.

Scoring Summary (Final) Oakland vs Brentwood (Dec 5, 2020 at Cookeville, Tenn.)

Oakland (15-0) vs. Brentwood (11-4)

Date: Dec 5, 2020 • Site: Cookeville, Tenn. • Stadium: Tucker Stadium

Attendance: 3544

Score by Quarters	1	2	3	4	Total
Oakland	28	14	7	7	56
Brentwood	6	6	6	15	33

Otr Time	Scoring Play	V-H
1st 06:42	OAKLAND - James, Jordan 3 yd run (Turk, Michael kick), 9-65 3:52	7 - 0
04:03	BRNTWOOD - Walton, Aaron 55 yd pass from Granzow, Cade (Day, Thomas kick failed), 5-74 2:33	7 - 6
03:39	OAKLAND - James, Jordan 81 yd run (Rogers, Avery kick failed), 1-81 0:23	13 - 6
03:22	OAKLAND - Patterson, A. 31 yd run (Dobbs, Bryson pass from Schlacter, Ian), 1-31 0:09	21 - 6
00:31	OAKLAND - James, Jordan 4 yd run (Rogers, Avery kick), 4-14 1:42	28 - 6
2nd 08:47	BRNTWOOD - Walton, Aaron 11 yd pass from Granzow, Cade (Granzow, Cade pass failed), 1-11 0:04	28 - 12
07:48	OAKLAND - James, Jordan 59 yd run (Rogers, Avery kick), 2-59 0:56	35 - 12
00:51	OAKLAND - James, Jordan 2 yd run (Rogers, Avery kick), 8-67 3:09	42 - 12
3rd 04:31	BRNTWOOD - Walters, Luke 14 yd pass from Granzow, Cade (Granzow, Cade pass failed), 6-44 1:48	42 - 18
00:14	OAKLAND - James, Jordan 5 yd run (Rogers, Avery kick), 9-71 4:10	49 - 18
4th 04:51	OAKLAND - Patterson, A. 14 yd run (Rogers, Avery kick), 10-70 4:53	56 - 18
02:42	BRNTWOOD - Walton, Aaron 52 yd pass from White, Davis (Merrill, W. pass from White, Davis), 3-75 2:02	56 - 26
00:58	BRNTWOOD - Hirschman, Mac 8 yd pass from White, Davis (Day, Thomas kick), 4-38 1:41	56 - 33

Kickoff time: 7:09 pm • End of Game: 9:56 pm • Total elapsed time: 2:47

Officials: Referee: Michael Smith; Umpire: Chris Warwick; Linesman: Shawn Wilson;

Line judge: Adam Minner; Back judge: Darryl O'Neal; Field judge: Paul Romero;

Side judge: A. Thomas; Center judge: Hillard/Wilson; Temperature: 37 • Wind: ESE 0 • Weather: Clear

Oakland 42 points in half new record (previous record 38)

Previous Bishop Byrne, 2002; Brentwood Acad., 1981

Most outstanding player: Jordan James, Oakland

Team Statistics (Final) Oakland vs Brentwood (Dec 5, 2020 at Cookeville, Tenn.)

	OAKLAND	BRNTWO
FIRST DOWNS	21	17
Rushing	18	4
Passing	3	12
Penalty	0	1
NET YARDS RUSHING	468	55
Rushing Attempts	46	15
Average Per Rush	10.2	3.7
Rushing Touchdowns	8	0
Yards Gained Rushing	480	73
Yards Lost Rushing	12	18
NET YARDS PASSING	86	310
Completions-Attempts-Int	10-16-1	25-41-2
Average Per Attempt	5.4	7.6
Average Per Completion	8.6	12.4
·	0.0	5
Passing Touchdowns TOTAL OFFENSE YARDS	554	365
Total offense plays	62	56
Average Gain Per Play	8.9	6.5
Fumbles: Number-Lost	1-1	1-1
Penalties: Number-Yards	5-45	6-33
PUNTS-YARDS	1-36	3-140
Average Yards Per Punt	36.0	46.7
Net Yards Per Punt	36.0	45.3
Inside 20	0	2
50+ Yards	0	1
Touchbacks	0	0
Fair catch	1	0
KICKOFFS-YARDS	9-500	4-171
Average Yards Per Kickoff	55.6	42.8
Net Yards Per Kickoff	33.0	34.5
Touchbacks	1	0
Fair Catch Yards	0	0
Punt returns: Number-Yards-TD	1-4-0	0-0-0
Average Per Return	4.0	0.0
Kickoff returns: Number-Yds-TD	3-33-0	8-183-0
Average Per Return	11.0	22.9
Interceptions: Number-Yds-TD	2-64-0	1-24-0
Fumble Returns: Number-Yds-TD	0-0-0	1-8-0
Miscellaneous Yards	0	0
Possession Time	26:57	21:03
1st Quarter	6:15	5:45
2nd Quarter	5:55	6:05
3rd Quarter	8:56	3:04
4th Quarter	5:51	6:09
Third-Down Conversions	6 of 9	5 of 10
Fourth-Down Conversions	1 of 2	0 of 2
Red-Zone Scores-Chances	5-5	3-4
Touchdowns	5-5	3-4
Field goals	0-5	0-4
Sacks By: Number-Yards	2-14	1-8
PAT Kicks	6-7	1-2
Field Goals	0-0	0-0
Points off turnovers	15	12

Individual Statistics (Final) Oakland vs Brentwood (Dec 5, 2020 at Cookeville, Tenn.)

Oakland

Brentwood

Rushing James, Jordan Patterson, A. Schlacter, Ian Manning, Kobe James, Khalil Totals	No. Gain Loss Net TD Lg Avg 23 230 4 226 6 81 9.8 18 176 0 176 2 32 9.8 3 64 8 56 0 33 18.7 1 7 0 7 0 7 7.0 1 3 0 3 0 3 3.0 46 480 12 468 8 81 10.2	Rushing Granzow, Cade Walters, Luke Collins, Scott White, Davis Totals	No. Gain Loss Net TD Lg Avg 6 43 4 39 0 20 6.5 5 19 0 19 0 7 3.8 2 11 0 11 0 8 5.5 2 0 14 -14 0 0 -7.0 15 73 18 55 0 20 3.7
Passing	C-A-I Yds TD Long Sack	Passing	C-A-I Yds TD Long Sack
Schlacter, Ian	10-16-1 86 0 26 1	Granzow, Cade	20-32-2 186 3 55 0
Totals	10-16-1 86 0 26 1	White, Davis	5-9-0 124 2 52 2
		Totals	25-41-2 310 5 55 2
Receiving	No. Yards TD Long	Receiving	No. Yards TD Long
Patterson, A.	4 18 0 8	Walters, Luke	8 43 1 14
Horton, Isaiah	2 8 0 9	Walton, Aaron	6 164 3 55
James, Jordan	1 26 0 26	Merrill, W.	5 73 0 38
Dobbs, Bryson	1 24 0 24	Collins, Scott	5 22 0 8
Thorpe, Cassius	1 8 0 8	Hirschman, Mac	1 8 1 8
Schlacter, Ian	1 2 0 2	Totals	25 310 5 55
Totals	10 86 0 26		
Punting	No. Yds Avg Long In20 TB	Punting	No. Yds Avg Long In20 TB
Dobbs, Bryson	1 36 36.0 36 0 0	Weber, Tanner	3 140 46.7 50 2 0
Totals	1 36 36.0 36 0 0	Totals	3 140 46.7 50 2 0
Returns James, Jordan Horton, Isaiah Patterson, X. Totals	Punt Kickoff Intercept No Yds Lg No Yds Lg No Yds Lg 1 4 4 2 29 24 0 <td< td=""><td>Returns Merrill, W. Brock, Jake Howse, John Totals</td><td>Punt Kickoff Intercept No Yds Lg No Yds Lg No Yds Lg 0 0 0 2 49 29 0 0 0 0 0 0 0 0 0 1 24 24 0 0 0 134 26 0 0 0 0 0 0 8 183 29 1 24 24</td></td<>	Returns Merrill, W. Brock, Jake Howse, John Totals	Punt Kickoff Intercept No Yds Lg No Yds Lg No Yds Lg 0 0 0 2 49 29 0 0 0 0 0 0 0 0 0 1 24 24 0 0 0 134 26 0 0 0 0 0 0 8 183 29 1 24 24
Field goals	Otr Time Dist Result	Field goals	Qtr Time Dist Result
<u>Kickoffs</u> Turk, Michael Rogers, Avery	No. Yards Avg TB OB 1 60 60.0 1 0 8 440 55.0 0 0	Kickoffs Day, Thomas	No. Yards Avg TB OB 4 171 42.8 0 1
All-purpose	Run Rcv KR PR IR Total	All-purpose	Run Rcv KR PR IR Total
James, Jordan	226 26 29 4 0 285	Walton, Aaron	0 164 0 0 0 164
Patterson, A.	176 18 0 0 0 194	Howse, John	0 0 134 0 0 134
Horton, Isaiah	0 8 0 0 64 72	Merrill, W.	0 73 49 0 0 122
Schlacter, Ian	56 2 0 0 0 58	Walters, Luke	19 43 0 0 0 62

FUMBLES: Oakland-James, Jordan 1-1. Brentwood-Howse, John 1-1.

Defensive Statistics (Final) Oakland vs Brentwood (Dec 5, 2020 at Cookeville, Tenn.)

# Oakland	Solo	Ast	Total :	Sacks-Yds	TFL-Yds	FF	FR-Yds	Int-Yds	BrUp	Blks	QBH
26 McGhee, A.	5	1	5.5	-	-	-	-	-	1	_	_
23 Franklin, J.	5	0	5.0	-	-	-	1-0	-	-	-	-
22 Taylor, Eric	4	1	4.5	-	-	-	-	-	-	-	-
9 Gaines, Theron	4	1	4.5	0.5-3	1.5-7	1	-	-	-	-	-
6 King, Dylan	4	1	4.5	-	-	-	_	-	-	-	-
21 McLaurin, Ethan	3	0	3.0	-	-	-	-	-	-	-	1
18 Patterson, X.	3	0	3.0	-	-	-	-	-	-	-	-
15 Manning, Kobe	2	2	3.0	0.5-3	0.5-3	-	-	-	-	-	1
38 Gordan, Jesiah	2	0	2.0	-	-	-	_	-	-	-	-
7 Horton, Isaiah	2	0	2.0	-	-	-	-	2-64	-	-	-
2 James, Jordan	1	0	1.0	-	-	-	_	-	-	-	-
8 Schlacter, Ian	1	0	1.0	-	-	-	-	-	-	-	1
30 James, Freddie	1	0	1.0	-	-	-	_	-	-	-	-
13 Bullard, Adrien	1	0	1.0	-	-	-	-	-	-	-	-
24 Ellison, S.	1	0	1.0	-	-	-	-	-	-	-	-
32 Thorpe, Cassius	0	1	0.5	0.5-4	0.5-4	-	_	-	-	-	-
84 Myers, Braxton	0	1	0.5	0.5-4	0.5-4	-	-	-	-	-	-
11 Cole, Caleb	0	0	0.0	-	-	-	-	-	-	-	1
Totals	39	8	43.0	2.0-14	3.0-18	1	1-0	2-64	1	0	4
# Brentwood	Solo	Ast	Total :	Sacks-Yds	TFL-Yds	FF	FR-Yds	Int-Yds	BrUp	Blks	QBH
# Brentwood 14 Patton, Carter	Solo 7	Ast 3	8.5	Sacks-Yds -	TFL-Yds -	FF -	FR-Yds -	Int-Yds -	BrUp 1	Blks -	QBH -
				Sacks-Yds - -	TFL-Yds - -	FF - -	FR-Yds - -	<u>Int-Yds</u> - 1-24		Blks - -	<u>QBH</u> - -
14 Patton, Carter	7	3	8.5	-	TFL-Yds - - 0.5-1	FF - -	FR-Yds - - -	-	1	Blks - -	<u>QBH</u> - -
14 Patton, Carter 8 Brock, Jake	7 5	3 4	8.5 7.0	-	-	FF	FR-Yds - - - -	-	1	Blks - - - -	QBH - - -
14 Patton, Carter8 Brock, Jake26 Donelson, S.30 Morales, Joe2 Howse, John	7 5 3	3 4 7	8.5 7.0 6.5 4.5 4.0	- - -	- - 0.5-1	FF - - - -	FR-Yds - - - - -	-	1	Blks	QBH - - - - -
14 Patton, Carter8 Brock, Jake26 Donelson, S.30 Morales, Joe	7 5 3 3	3 4 7 3	8.5 7.0 6.5 4.5	- - -	- - 0.5-1 1.0-1	FF - - - - -	FR-Yds	- 1-24 - -	1	Blks	QBH - - - - -
14 Patton, Carter8 Brock, Jake26 Donelson, S.30 Morales, Joe2 Howse, John	7 5 3 3 4 1 2	3 4 7 3 0 5 2	8.5 7.0 6.5 4.5 4.0	- - -	- - 0.5-1 1.0-1	FF - - - - - -	FR-Yds	- 1-24 - -	1	Blks	QBH - - - - - -
14 Patton, Carter 8 Brock, Jake 26 Donelson, S. 30 Morales, Joe 2 Howse, John 33 Wilhelm, Hayden	7 5 3 3 4 1	3 4 7 3 0 5	8.5 7.0 6.5 4.5 4.0 3.5	- - - - -	- 0.5-1 1.0-1 -	FF	FR-Yds	- 1-24 - -	1 1 - - -	Blks	QBH - - - - - - -
14 Patton, Carter 8 Brock, Jake 26 Donelson, S. 30 Morales, Joe 2 Howse, John 33 Wilhelm, Hayden 63 Lowe, James	7 5 3 3 4 1 2	3 4 7 3 0 5 2	8.5 7.0 6.5 4.5 4.0 3.5 3.0	- - - - -	- 0.5-1 1.0-1 -	FF	FR-Yds	- 1-24 - -	1 1 - - -	Blks	<u>OBH</u>
14 Patton, Carter 8 Brock, Jake 26 Donelson, S. 30 Morales, Joe 2 Howse, John 33 Wilhelm, Hayden 63 Lowe, James 18 Hailey, Nick	7 5 3 3 4 1 2 2	3 4 7 3 0 5 2	8.5 7.0 6.5 4.5 4.0 3.5 3.0 3.0	- - - - - 1.0-8	- 0.5-1 1.0-1 - - 1.5-8	- - - - -	- - - - - -	- 1-24 - - - - -	1 1 - - - 1	-	<u>OBH</u>
14 Patton, Carter 8 Brock, Jake 26 Donelson, S. 30 Morales, Joe 2 Howse, John 33 Wilhelm, Hayden 63 Lowe, James 18 Hailey, Nick 20 Brummett, Baker	7 5 3 3 4 1 2 2	3 4 7 3 0 5 2 2	8.5 7.0 6.5 4.5 4.0 3.5 3.0 3.0	- - - - - 1.0-8	- 0.5-1 1.0-1 - - 1.5-8	- - - - -	- - - - - -	- 1-24 - - - - -	1 1 - - - 1	-	<u>OBH</u>
14 Patton, Carter 8 Brock, Jake 26 Donelson, S. 30 Morales, Joe 2 Howse, John 33 Wilhelm, Hayden 63 Lowe, James 18 Hailey, Nick 20 Brummett, Baker 21 Walters, Luke	7 5 3 3 4 1 2 2 1	3 4 7 3 0 5 2 2 4 2	8.5 7.0 6.5 4.5 4.0 3.5 3.0 3.0 3.0	- - - - - 1.0-8	- 0.5-1 1.0-1 - - 1.5-8 - 1.0-1	-	-	- 1-24 - - - - - - -	1 1 - - - 1 -	- - - - - - -	OBH
14 Patton, Carter 8 Brock, Jake 26 Donelson, S. 30 Morales, Joe 2 Howse, John 33 Wilhelm, Hayden 63 Lowe, James 18 Hailey, Nick 20 Brummett, Baker 21 Walters, Luke 44 Carter, Seth	7 5 3 3 4 1 2 2 1 1	3 4 7 3 0 5 2 2 4 2 2	8.5 7.0 6.5 4.5 4.0 3.5 3.0 3.0 2.0 2.0	- - - - - 1.0-8 - -	- 0.5-1 1.0-1 - - 1.5-8 - 1.0-1	-	-	- 1-24 - - - - - - -	1 1 - - - 1 -	- - - - - - -	OBH
14 Patton, Carter 8 Brock, Jake 26 Donelson, S. 30 Morales, Joe 2 Howse, John 33 Wilhelm, Hayden 63 Lowe, James 18 Hailey, Nick 20 Brummett, Baker 21 Walters, Luke 44 Carter, Seth 83 Whitby, Parker	7 5 3 3 4 1 2 2 1 1 1	3 4 7 3 0 5 2 2 4 2 2	8.5 7.0 6.5 4.5 4.0 3.5 3.0 3.0 2.0 2.0 1.5	- - - - - 1.0-8 - - -	- 0.5-1 1.0-1 - 1.5-8 - 1.0-1	-	- - - - - - - - -	- 1-24 - - - - - - - -	1 1 - - - 1 -	- - - - - - -	OBH
14 Patton, Carter 8 Brock, Jake 26 Donelson, S. 30 Morales, Joe 2 Howse, John 33 Wilhelm, Hayden 63 Lowe, James 18 Hailey, Nick 20 Brummett, Baker 21 Walters, Luke 44 Carter, Seth 83 Whitby, Parker 45 Rich, Spencer	7 5 3 3 4 1 2 2 1 1 1 1	3 4 7 3 0 5 2 2 4 2 2 1 1	8.5 7.0 6.5 4.5 4.0 3.5 3.0 3.0 2.0 2.0 1.5 1.5	- - - - - 1.0-8 - - -	- 0.5-1 1.0-1 - 1.5-8 - 1.0-1	-	- - - - - - - - - -	- 1-24 - - - - - - - -	1 1 - - - 1 -	- - - - - - -	OBH
14 Patton, Carter 8 Brock, Jake 26 Donelson, S. 30 Morales, Joe 2 Howse, John 33 Wilhelm, Hayden 63 Lowe, James 18 Hailey, Nick 20 Brummett, Baker 21 Walters, Luke 44 Carter, Seth 83 Whitby, Parker 45 Rich, Spencer 82 Labreche, JP	7 5 3 3 4 1 2 2 1 1 1 1 1	3 4 7 3 0 5 2 2 4 2 2 1 1 3	8.5 7.0 6.5 4.5 4.0 3.5 3.0 3.0 2.0 2.0 1.5 1.5	- - - - - 1.0-8 - - - - -	- 0.5-1 1.0-1 - 1.5-8 - 1.0-1	-	- - - - - - - - - -	- 1-24 - - - - - - - - -	1 1 - - - 1 -	- - - - - - -	OBH
14 Patton, Carter 8 Brock, Jake 26 Donelson, S. 30 Morales, Joe 2 Howse, John 33 Wilhelm, Hayden 63 Lowe, James 18 Hailey, Nick 20 Brummett, Baker 21 Walters, Luke 44 Carter, Seth 83 Whitby, Parker 45 Rich, Spencer 82 Labreche, JP 57 Connor, Luke	7 5 3 3 4 1 2 2 1 1 1 1 1 0	3 4 7 3 0 5 2 2 4 2 2 1 1 3 0	8.5 7.0 6.5 4.5 4.0 3.5 3.0 3.0 2.0 2.0 1.5 1.5 1.5	- - - - - 1.0-8 - - - - - -	- 0.5-1 1.0-1 - 1.5-8 - 1.0-1	-	- - - - - - - - - 1-8	- 1-24 - - - - - - - - -	1 1 - - - 1 -	- - - - - - -	OBH
14 Patton, Carter 8 Brock, Jake 26 Donelson, S. 30 Morales, Joe 2 Howse, John 33 Wilhelm, Hayden 63 Lowe, James 18 Hailey, Nick 20 Brummett, Baker 21 Walters, Luke 44 Carter, Seth 83 Whitby, Parker 45 Rich, Spencer 82 Labreche, JP 57 Connor, Luke 37 Walters, Leland	7 5 3 3 4 1 2 2 1 1 1 1 1 0	3 4 7 3 0 5 2 2 4 2 2 1 1 3 0 1	8.5 7.0 6.5 4.5 4.0 3.5 3.0 3.0 2.0 2.0 1.5 1.5 1.5 0.5	- - - - - 1.0-8 - - - - - - -	- 0.5-1 1.0-1 - 1.5-8 - 1.0-1	-	- - - - - - - - - 1-8	- 1-24 - - - - - - - - -	1 1 1 - - 1 1 - - - - - -	-	OBH

Drive Chart (By Team) (Final) Oakland vs Brentwood (Dec 5, 2020 at Cookeville, Tenn.)

			Drive St	arted		Drive	e Ended	Consumed		
Team	Qtr	Spot	Time	Obtained	Spot	Time	How lost	PI - Yds	TOP	
OAKLAN	1st	O35	10:34	Punt	B00	06:42	*TOUCHDOWN	9 - 65	3:52 .	
OAKLAN		019	03:54	Kickoff	B00	03:31	*TOUCHDOWN	1 - 81	0:23	
OAKLAN		B31	03:31	Fumble	B00	03:22	*TOUCHDOWN	1 - 31	0:09	
OAKLAN		B14	02:13	Interception	B00	00:31	*TOUCHDOWN	4 - 14	1:42.	
OAKLAN	2nd	012	09:45	Punt	O13	08:51	Interception	2 - 1	0:54	
OAKLAN		O41	08:44	Kickoff	B00	07:48	*TOUCHDOWN	2 - 59	0:56	
OAKLAN		O50	06:10	Interception	B46	05:17	Downs	4 - 4	0:53	
OAKLAN		O33	04:00	Downs	B00	00:51	*TOUCHDOWN	8 - 67	3:09.	
OAKLAN	3rd	O14	11:54	Kickoff	O33	09:41	Punt	4 - 19	2:13	
OAKLAN		O15	08:39	Punt	B48	06:19	Fumble	6 - 37	2:20	
OAKLAN		029	04:24	Kickoff	B00	00:14	*TOUCHDOWN	9 - 71	4:10 .	
OAKLAN	4th	O30	09:44	Downs	B00	04:51	*TOUCHDOWN	10 - 70	4:53.	
OAKLAN		O45	00:58	Kickoff	O50	00:00	End of half	2 - 5	0:58	

	1st	2nd	3rd	4th	1st	2nd	
Oakland	Qtr	Qtr	Qtr	Qtr	Half	Half	Total
Time of possession	06:15	05:55	08:56	05:51	12:10	14:47	26:57
3rd down conversions	1-1	1-2	3-4	1-2	2-3	4-6	6-9
Average field position	B48	O34	019	O37	O43	026	036
4th down conversions	0-0	0-1	0-0	1-1	0-1	1-1	1-2

			Drive S	tarted		Drive	e Ended	Consumed		
Team	Qtr	Spot	Time	Obtained	Spot	Time	How lost	PI - Yds	TOP	
BRNTWC) 1st	B20	12:00	Kickoff	B25	10:34	Punt	3 - 5	1:26	
BRNTWC)	B26	06:36	Kickoff	000	04:03	*TOUCHDOWN	5 - 74	2:33	
BRNTWO)	B28	03:39	Kickoff	B31	03:31	Fumble	0 - 3	0:08	
BRNTWC)	B26	03:15	Kickoff	B21	02:13	Interception	2 - (5)	1:02	
BRNTWO)	B27	00:25	Kickoff	B42	09:45	Punt	5 - 15	2:40	
BRNTW C	2nd	011	08:51	Interception	000	08:47	*TOUCHDOWN	1 - 11	0:04.	
BRNTWO)	B29	07:43	Kickoff	B49	06:10	Interception	3 - 20	1:33	
BRNTWC)	B46	05:17	Downs	O33	04:00	Downs	7 - 21	1:17	
BRNTWO)	B31	00:43	Kickoff	B41	00:00	End of half	3 - 10	0:43	
BRNTWC	3rd	B31	09:41	Punt	B35	08:39	Punt	3 - 4	1:02	
BRNTWO)	O44	06:19	Fumble	000	04:31	*TOUCHDOWN	6 - 44	1:48 .	
BRNTWC)	B28	00:07	Kickoff	O30	09:44	Downs	11 - 42	2:23 .	
BRNTWO	0 4th	B25	04:44	Kickoff	000	02:42	*TOUCHDOWN	3 - 75	2:02	
BRNTWC)	O38	02:39	Kickoff	000	00:58	*TOUCHDOWN	4 - 38	1:41.	

	1st	2nd	3rd	4th	1st	2nd	
Brentwood	Qtr	Qtr	Qtr	Qtr	Half	Half	Total
Time of possession	05:45	06:05	03:04	06:09	11:50	09:13	21:03
3rd down conversions	1-2	2-4	0-1	2-3	3-6	2-4	5-10
Average field position	B24	B48	B38	B43	B36	B40	B38
4th down conversions	0-0	0-1	0-0	0-1	0-1	0-1	0-2

Drive Chart (By Quarter) (Final) Oakland vs Brentwood (Dec 5, 2020 at Cookeville, Tenn.)

		Drive S	tarted		Drive	e Ended	Consum	ned
<u>Team</u> Qtr	Spot	Time	Obtained	Spot	Time	How lost	PI - Yds	TOP
BRNTWO 1st	B20	12:00	Kickoff	B25	10:34	Punt	3 - 5	1:26
OAKLAN	O35	10:34	Punt	B00	06:42	*TOUCHDOWN	9 - 65	3:52.
BRNTWO	B26	06:36	Kickoff	000	04:03	*TOUCHDOWN	5 - 74	2:33
OAKLAN	019	03:54	Kickoff	B00	03:31	*TOUCHDOWN	1 - 81	0:23
BRNTWO	B28	03:39	Kickoff	B31	03:31	Fumble	0 - 3	0:08
OAKLAN	B31	03:31	Fumble	B00	03:22	*TOUCHDOWN	1 - 31	0:09
BRNTWO	B26	03:15	Kickoff	B21	02:13	Interception	2 - (5)	1:02
OAKLAN	B14	02:13	Interception	B00	00:31	*TOUCHDOWN	4 - 14	1:42 .
BRNTWO	B27	00:25	Kickoff	B42	09:45	Punt	5 - 15	2:40
OAKLAN 2nd	012	09:45	Punt	O13	08:51	Interception	2 - 1	0:54
BRNTWO	011	08:51	Interception	000	08:47	*TOUCHDOWN	1 - 11	0:04 .
OAKLAN	O41	08:44	Kickoff	B00	07:48	*TOUCHDOWN	2 - 59	0:56
BRNTWO	B29	07:43	Kickoff	B49	06:10	Interception	3 - 20	1:33
OAKLAN	O50	06: 10	Interception	B46	05:17	Downs	4 - 4	0:53
BRNTWO	B46	05:17	Downs	O33	04:00	Downs	7 - 21	1:17
OAKLAN	O33	04:00	Downs	B00	00:51	*TOUCHDOWN	8 - 67	3:09.
BRNTWO	B31	00:43	Kickoff	B41	00:00	End of half	3 - 10	0:43
OAKLAN 3rd	014	11:54	Kickoff	O33	09:41	Punt	4 - 19	2:13
BRNTWO	B31	09:41	Punt	B35	08:39	Punt	3 - 4	1:02
OAKLAN	015	08:39	Punt	B48	06:19	Fumble	6 - 37	2:20
BRNTWO	O44	06:19	Fumble	000	04:31	*TOUCHDOWN	6 - 44	1:48 .
OAKLAN	029	04:24	Kickoff	B00	00:14	*TOUCHDOWN	9 - 71	4:10 .
BRNTWO	B28	00:07	Kickoff	O30	09:44	Downs	11 - 42	2:23 .
OAKLAN 4th	O30	09:44	Downs	B00	04:51	*TOUCHDOWN	10 - 70	4:53 .
BRNTWO	B25	04:44	Kickoff	000	02:42	*TOUCHDOWN	3 - 75	2:02
BRNTWO	O38	02:39	Kickoff	000	00:58	*TOUCHDOWN	4 - 38	1:41 .
OAKLAN	O45	00:58	Kickoff	O50	00:00	End of half	2 - 5	0:58

Play-by-Play Summary (1st quarter) Oakland vs Brentwood (Dec 5, 2020 at Cookeville, Tenn.)

Captains: Brentwood, Walker Merrill; Oakland, Victor Stephenson

Oakland wins toss, defers choice; Brentwood receives, defends north go

1-10 Oakland 40 OAKLAND ball on OAKLAND40.

Turk, Michael kickoff 60 yards to the BRNTWOODO, touchback.

- 1-10 Brntwood 20 PENALTY BRNTWOOD delay of game 5 yards to the BRNTWOOD15.
- 1-15 Brntwood 15 Walters, Luke rush for 2 yards to the BRNTWOOD17 (McLaurin, Ethan).
- 2-13 Brntwood 17 Granzow, Cade rush for 3 yards to the BRNTWOOD20 (Gaines, Theron).
- 3-10 Brntwood 20 Granzow, Cade pass complete to Walters, Luke for 5 yards to the BRNTWOOD25, out-of-bounds (Taylor, Eric).
- 4-5 Brntwood 25 Weber, Tanner punt 44 yards to the OAKLAND31, James, Jordan return 4 yards to the OAKLAND35 (Patton, Carter).

3 plays, 5 yards, 1:26

R1

OAKLAND drive start at 10:34.

- 1-10 Oakland 35 James, Jordan rush for 5 yards to the OAKLAND40 (Lowe, James).
- 2-5 Oakland 40 James, Jordan rush for 7 yards to the OAKLAND47, 1ST DOWN OAKLAND (Patton, Carter; Lowe, lames)
- 1-10 Oakland 47 Schlacter, Ian pass complete to Patterson, A. for 8 yards to the BRNTWOOD45 (Hailey, Nick).

Sideline warning - Brentwood

- 2-2 Brntwood 45 Schlacter, Ian pass complete to Patterson, A. for 3 yards to the BRNTWOOD42, 1ST DOWN P2 OAKLAND (Wilhelm, Hayden).
- 1-10 Brntwood 42 Patterson, A. rush for 3 yards to the BRNTWOOD39 (Brummett, Baker; Morales, Joe).
- 2-7 Brntwood 39 James, Jordan rush for loss of 1 yard to the BRNTWOOD40 (Morales, Joe)
- 3-8 Brntwood 40 Schlacter, Ian rush for 33 yards to the BRNTWOOD7, 1ST DOWN OAKLAND, out-of-bounds R3 (Patton, Carter; Brummett, Baker).
- 1-G Brntwood 07 Patterson, A. rush for 4 yards to the BRNTWOOD3 (Brummett, Baker; Donelson, S.).
- 2-G Brntwood 03 James, Jordan rush for 3 yards to the BRNTWOODO, TOUCHDOWN, clock 06:42.
- 1-G Brntwood 03 PENALTY BRNTWOOD encroachment 2 yards to the BRNTWOOD1.
- 1-G Brntwood 01 Turk, Michael kick attempt good.

Oakland 7, Brentwood 0

9 plays, 65 yards, 3:58

Rogers, Avery kickoff 53 yards to the BRNTWOOD7, Howse, John return 19 yards to the BRNTWOOD26 (Gaines, Theron).

BRENTWOOD drive start at 06:36.

- 1-10 Brntwood 26 Granzow, Cade pass complete to Merrill, W. for 6 yards to the BRNTWOOD32 (Manning, Kobe; McGhee, A.).
- 2-4 Brntwood 32 Granzow, Cade rush for 3 yards to the BRNTWOOD35 (McLaurin, Ethan).
- 3-1 Brntwood 35 Granzow, Cade pass complete to Merrill, W. for 3 yards to the BRNTWOOD38, 1ST DOWN P1 BRNTWOOD (Taylor, Eric).
- 1-10 Brntwood 38 Granzow, Cade pass complete to Collins, Scott for 7 yards to the BRNTWOOD45 (Franklin, J.).
- 2-3 Brntwood 45 Granzow, Cade pass complete to Walton, Aaron for 55 yards to the OAKLANDO, 1ST DOWN P2 BRNTWOOD, TOUCHDOWN, clock 04:03.
- 1-G Oakland 03 Day, Thomas kick attempt failed

Oakland 7, Brentwood 6

5 plays, 74 yards, 2:42

Day, Thomas kickoff 45 yards to the OAKLAND15, Patterson, X. return 4 yards to the OAKLAND19 (Walters, Luke; Labreche, JP).

OAKLAND drive start at 03:54.

1-10 Oakland 19 James, Jordan rush for 81 yards to the BRNTWOODO, 1ST DOWN OAKLAND, TOUCHDOWN, clock R 03:39.

1-G Brntwood 03 Rogers, Avery kick attempt failed.

Oakland 13, Brentwood 6

1 play, 81 yards, 0:15

Rogers, Avery kickoff 54 yards to the BRNTWOOD6, Howse, John return 22 yards to the BRNTWOOD28, fumble forced by Gaines, Theron, fumble by Howse, John recovered by OAKLAND Franklin, J. at BRNTWOOD31.

OAKLAND drive start at 03:31, OAKLAND ball on BRNTWOOD31.

1-10 Brntwood 31 Patterson, A. rush for 31 yards to the BRNTWOOD0, 1ST DOWN OAKLAND, TOUCHDOWN, clock R5 03:22.

1-G Brntwood 03 Schlacter, Ian pass attempt to Dobbs, Bryson good.

Oakland 21, Brentwood 6

1 play, 31 yards, 0:16

Rogers, Avery kickoff 57 yards to the BRNTWOOD3, Howse, John return 23 yards to the BRNTWOOD26 (McGhee, A.).

BRENTWOOD drive start at 03:15.

- 1-10 Brntwood 26 Granzow, Cade pass complete to Collins, Scott for no gain to the BRNTWOOD26 (McGhee, A.).
- 2-10 Brntwood 26 Granzow, Cade rush for 14 yards to the BRNTWOOD40, out-of-bounds (King, Dylan), PENALTY BRNTWOOD illegal formation 5 yards to the BRNTWOOD21, NO PLAY.

Play-by-Play Summary (1st quarter) Oakland vs Brentwood (Dec 5, 2020 at Cookeville, Tenn.)

2-15 Brntwood 21 Granzow, Cade pass intercepted by Horton, Isaiah at the BRNTWOOD37, Horton, Isaiah return 23 yards to the BRNTWOOD14 (Connor, Luke).

2 plays, minus 5 yards, 1:02

OAKLAND drive start at 02:13.

- 1-10 Brntwood 14 James, Jordan rush for 2 yards to the BRNTWOOD12 (Donelson, S.; Carter, Seth).
- 2-8 Brntwood 12 James, Jordan rush for 9 yards to the BRNTWOOD3, 1ST DOWN OAKLAND (Hailey, Nick; Wilhelm, R6 Hayden).
- 1-G Brntwood 03 James, Jordan rush for loss of 1 yard to the BRNTWOOD4 (Donelson, S.; Lowe, James).
- 2-G Brntwood 04 James, Jordan rush for 4 yards to the BRNTWOOD0, TOUCHDOWN, clock 00:31.
- 1-G Brntwood 03 Rogers, Avery kick attempt good.

Oakland 28, Brentwood 6

4 plays, 14 yards, 1:48

Rogers, Avery kickoff 59 yards to the BRNTWOOD1, Howse, John return 26 yards to the BRNTWOOD27 (King, Dylan).

BRENTWOOD drive start at 00:25.

1-10 Brntwood 27 Granzow, Cade pass complete to Collins, Scott for 6 yards to the BRNTWOOD33, out-of-bounds (Gordan, Jesiah).

2-4 Brntwood 33 Collins, Scott rush for 3 yards to the BRNTWOOD36 (Manning, Kobe).

END OF 1st QUARTER: Oakland 28, Brentwood 6

		Time		1st Downs		Conversions					
Quarter Summary	Score	Poss	R	Р	Χ	Т	3rd	4th	Rushing	Passing	Penalties
Oakland	28	06:17	5	1	0	6	1-1	0-0	13-180	2-2-0-11	0-0
Brentwood	6	05:43	0	2	0	2	1-2	0-0	4-11	7-8-1-82	3-12

Quickie Statistics (1st quarter) Oakland vs Brentwood (Dec 5, 2020 at Cookeville, Tenn.)

Score

FIRST DOWNS

RUSHES-YARDS (NET)

TOTAL OFFENSE PLAYS-YARDS

PASSING YDS (NET)

Passes Att-Comp-Int

Fumble Returns-Yards

OAKLAND BRNTWOO

6

4-11

8-7-1

12-93

0-0

82

28

6

11

0-0

13-180

2-2-0

15-191

	rumble Returns-raius	0-0	0-0	
	Punt Returns-Yards	1-4	0-0	
	Kickoff Returns-Yards	1-4	4-93	
	Interception Returns-Yards	1-23	0-0	
	Punts (Number-Avg)	0-0.0	1-44.0	
	Fumbles-Lost	0-0	1-1	
	Penalties-Yards	0-0	3-12	
		06:17		
	Possession Time		05:43	
	Third-Down Conversions	1 of 1	1 of 2	
	Fourth-Down Conversions	0 of 0	0 of 0	
Oakland		Brentwood		
Rushing	No. Gain Loss Net TD Lg Avg	Rushing	No. Gain Loss Net	TD Lg Avg
James, Jordan	9 111 2 109 3 81 12.1	Granzow, Cade	2 6 0 6	0 3 3.0
Patterson, A.	3 38 0 38 1 31 12.7	Collins, Scott	1 3 0 3	
Schlacter, Ian	1 33 0 33 0 33 33.0	Walters, Luke	1 2 0 2	0 2 2.0
Schlacter, ran	1 00 0 00 0 00.0	Walters, Lake	1 2 0 2	0 2 2.0
Passing	C-A-I Yds TD Long Sack	Passing	C-A-I Yds TE	D Long Sack
Schlacter, Ian	2-2-0 11 0 8 0	Granzow, Cade	7-8-1 82	1 55 0
Receiving	No. Yards TD Long	Receiving	No. Yards TD	Long
Patterson, A.	2 11 0 8	Collins, Scott	3 13 0	
		Merrill, W.	2 9 0	6
		Walton, Aaron	1 55 1	55
		Walters, Luke	1 5 0	5
		Traitoro, Zuito		· ·
Punting	No. Yds Avg Long In20 TB	Punting	No. Yds Avg Lo	ng In20 TB
		Weber, Tanner	1 44 44.0	44 0 0
Dunt Daturna	No Vordo TD Long	Dunt Datums	No Varda ID I	Long
Punt Returns	No. Yards TD Long 1 4 0 4	Punt Returns	No. Yards TD I	Long
James, Jordan	1 4 0 4			
Kick Returns	No. Yards TD Long	Kick Returns	No. Yards TD I	Long
Patterson, X.	1 4 0 4	Howse, John	4 93 0	26
rattorson, A.		1101130, 301111	, , , , ,	20
Tackles	UA-A Total Sacks TFL	Tackles	UA-A Total Sack	s TFL
Gaines, Theron	3-0 3.0 0.0 0.0	Lowe, James	1-2 2.0 0.	
McGhee, A.	2-1 2.5 0.0 0.0	Patton, Carter	1-2 2.0 0.	
Taylor, Eric	2-0 2.0 0.0 0.0	Wilhelm, Hayden	1-1 1.5 0.	
McLaurin, Ethan	2-0 2.0 0.0 0.0	Morales, Joe	1-1 1.5 0.	
Wolddini, Ethan	2 0 2.0 0.0 0.0	Wordies, 300	1.5	1.0
Qtr Time	Scoring Play			V-H
1st 06:42	OAKLAND - James, Jordan 3 yd run (Tu			7 - 0
04:03	BRNTWOOD - Walton, Aaron 55 yd pass from Granzov			7 - 6
03:39	OAKLAND - James, Jordan 81 yd run (R	ogers, Avery kick fai	led), 1-81 0:15	13 - 6
03:22	OAKLAND - Patterson, A. 31 yd run (Dobbs, Bryson pa	ss from Schlacter, Ian), 1-31	0:16	21 - 6
00:31	OAKLAND - James, Jordan 4 yd run (Ro			28 - 6
	,			

Play-by-Play Summary (2nd quarter) Oakland vs Brentwood (Dec 5, 2020 at Cookeville, Tenn.)

Brntwood 36 Start of 2nd quarter, clock 12:00. Brntwood 36 Granzow, Cade rush for 3 yards to the BRNTWOOD39 (Franklin, J.), PENALTY BRNTWOOD holding 11 yards to the BRNTWOOD25, NO PLAY. 3-12 Brntwood 25 Granzow, Cade pass incomplete to Walton, Aaron, PENALTY OAKLAND pass interference 15 Х3 yards to the BRNTWOOD40, 1ST DOWN BRNTWOOD, NO PLAY. 1-10 Brntwood 40 Granzow, Cade pass incomplete to Merrill, W... 2-10 Brntwood 40 Granzow, Cade pass complete to Collins, Scott for 1 yard to the BRNTWOOD41 (Franklin, J.). Brntwood 41 Granzow, Cade pass complete to Walters, Luke for 1 yard to the BRNTWOOD42 (Franklin, J.). 4-8 Brntwood 42 Weber, Tanner punt 46 yards to the OAKLAND12, downed. 5 plays, 15 yards, 2:40 OAKLAND drive start at 09:45. 1-10 Oakland 12 James, Jordan rush for 1 yard to the OAKLAND13 (Brock, Jake; Patton, Carter). 2-9 Oakland 13 Schlacter, Ian pass intercepted by Brock, Jake at the OAKLAND35, Brock, Jake return 24 yards to the OAKLAND11 (James, Jordan). 2 plays, 1 yard, 0:54 BRENTWOOD drive start at 08:51. 1-10 Oakland 11 Granzow, Cade pass complete to Walton, Aaron for 11 yards to the OAKLANDO, 1ST DOWN Ρ4 BRNTWOOD, TOUCHDOWN, clock 08:47. 1-G Oakland 03 Granzow, Cade pass attempt failed, PENALTY BRNTWOOD ineligible downfield on pass declined Oakland 28, Brentwood 12 1 play, 11 yards, 0:07 Weber, Tanner kickoff 17 yards to the OAKLAND43, on-side kick, recovered by OAKLAND Floyd, Cameron on OAKLAND41. OAKLAND drive start at 08:44. 1-10 Oakland 41 James, Jordan rush for no gain to the OAKLAND41 (Patton, Carter). James, Jordan rush for 59 yards to the BRNTWOODO, 1ST DOWN OAKLAND, TOUCHDOWN, clock R7 2-10 Oakland 41 07:48 Brntwood 03 Rogers, Avery kick attempt good Oakland 35, Brentwood 12 2 plays, 59 yards, 1:01 Rogers, Avery kickoff 50 yards to the BRNTWOOD10, Howse, John return 19 yards to the BRNTWOOD29 (King, Dylan). BRENTWOOD drive start at 07:43. 1-10 Brntwood 29 Granzow, Cade pass complete to Merrill, W. for 13 yards to the BRNTWOOD42, 1ST DOWN P5 BRNTWOOD (McGhee, A.). 1-10 Brntwood 42 Walters, Luke rush for 7 yards to the BRNTWOOD49 (McGhee, A.). Brntwood 49 Granzow, Cade pass intercepted by Horton, Isaiah at the OAKLAND9, Horton, Isaiah return 41 yards to the 50 yardline (Walters, Luke). 3 plays, 20 yards, 1:33 OAKLAND drive start at 06:10. 1-10 Oakland 50 Patterson, A. rush for 4 yards to the BRNTWOOD46 (Brock, Jake; Rich, Spencer). Brntwood 46 Schlacter, Ian pass incomplete to Horton, Isaiah. Brntwood 46 Schlacter, Ian pass incomplete to Taylor, Eric (Brock, Jake). Brntwood 46 Schlacter, Ian pass incomplete to Patterson, A... 4 plays, 4 yards, 0:53 BRENTWOOD drive start at 05:17. 1-10 Brntwood 46 Granzow, Cade pass complete to Walters, Luke for 5 yards to the OAKLAND49 (Taylor, Eric). Oakland 49 Granzow, Cade pass incomplete to Merrill, W... 2-5 Oakland 49 Granzow, Cade pass complete to Walton, Aaron for 13 yards to the OAKLAND36, 1ST DOWN Р6 3-5 BRNTWOOD, out-of-bounds (Patterson, X.). 1-10 Oakland 36 Granzow, Cade pass incomplete to Merrill, W... 2-10 Oakland 36 Granzow, Cade rush for 3 yards to the OAKLAND33, out-of-bounds (Patterson, X.). 3-7 Oakland 33 Granzow, Cade pass incomplete to Merrill, W., QB hurry by Cole, Caleb. 4-7 Oakland 33 Timeout Brentwood, clock 04:06. 4-7 Oakland 33 Granzow, Cade pass incomplete to Davis, Jacob, QB hurry by Manning, Kobe. 7 plays, 21 yards, 1:17 OAKLAND drive start at 04:00. 1-10 Oakland 33 James, Jordan rush for 3 yards to the OAKLAND36 (Morales, Joe). Schlacter, Ian pass complete to Patterson, A. for no gain to the OAKLAND36 (Morales, Joe) 2-7 Oakland 36 Schlacter, Ian pass complete to James, Jordan for 26 yards to the BRNTWOOD38, 1ST DOWN Oakland 36 P8 OAKLAND (Brock, Jake). 1-10 Brntwood 38 Schlacter, Ian pass complete to Horton, Isaiah for 9 yards to the BRNTWOOD29 (Howse, John). Brntwood 29 James, Jordan rush for 11 yards to the BRNTWOOD18, 1ST DOWN OAKLAND (Brummett, R9 Baker; Wilhelm, Hayden). 1-10 Brntwood 18 James, Jordan rush for 13 yards to the BRNTWOOD5, 1ST DOWN OAKLAND (Patton, Carter). R10

Brntwood 05 James, Jordan rush for 3 yards to the BRNTWOOD2 (Brock, Jake; Wilhelm, Hayden).

2-G Brntwood 02 James, Jordan rush for 2 yards to the BRNTWOOD0, TOUCHDOWN, clock 00:51.
1-G Brntwood 03 Rogers, Avery kick attempt good.

Play-by-Play Summary (2nd quarter) Oakland vs Brentwood (Dec 5, 2020 at Cookeville, Tenn.)

Oakland 42, Brentwood 12

8 plays, 67 yards, 3:17
Rogers, Avery kickoff 58 yards to the BRNTWOOD2, Merrill, W. return 29 yards to the BRNTWOOD31 (Franklin, J.).

BRENTWOOD drive start at 00:43.

- 1-10 Brntwood 31 Granzow, Cade rush for loss of 4 yards to the BRNTWOOD27 (Gaines, Theron).
- 2-14 Brntwood 27 Granzow, Cade pass complete to Walters, Luke for 7 yards to the BRNTWOOD34, out-of-bounds.
- 3-7 Brntwood 34 Granzow, Cade pass complete to Walters, Luke for 7 yards to the BRNTWOOD41, 1ST DOWN BRNTWOOD (Horton, Isaiah).

End of half, clock 00:00.

3 plays, 10 yards, 0:43 END OF 2nd QUARTER: Oakland 42, Brentwood 12 Ρ7

		Time		1st D	owns	6	Conve	rsions			
Quarter Summary	Score	Poss	R	Р	X	Т	3rd	4th	Rushing	Passing	Penalties
Oakland	14	06:05	3	1	0	4	1-2	0-1	9-96	3-7-1-35	1-15
Brentwood	6	05:55	0	4	1	5	2-4	0-1	3-6	8-14-1-58	1-11

Quickie Statistics (Halftime) Oakland vs Brentwood (Dec 5, 2020 at Cookeville, Tenn.)

Score

FIRST DOWNS

RUSHES-YARDS (NET)

TOTAL OFFENSE PLAYS-YARDS

PASSING YDS (NET)

Passes Att-Comp-Int

Fumble Returns-Yards

Kickoff Returns-Yards

Interception Returns-Yards

Punt Returns-Yards

OAKLAND BRNTWOO

12 7

7-17

140

0-0

0-0

6-141

1-24

22-15-2

29-157

42

10

46

0-0

1-4

1-4

2-64

22-276

9-5-1

31-322

	Punts (Number-Avg) Fumbles-Lost Penalties-Yards Possession Time Third-Down Conversions Fourth-Down Conversions	0-0.0 0-0 1-15 12:22 2 of 3 0 of 1	2-45.0 1-1 4-23 11:38 3 of 6 0 of 1	
Oakland		Brentwood	N. 6.1.1. N.	
Rushing James, Jordan Patterson, A. Schlacter, Ian	No. Gain Loss Net TD Lg Avg 17 203 2 201 5 81 11.8 4 42 0 42 1 31 10.5 1 33 0 33 0 33 33.0	Rushing Walters, Luke Granzow, Cade Collins, Scott	4 9 4 5	9 0 7 4.5
Passing Schlacter, Ian	C-A-I Yds TD Long Sack 5-9-1 46 0 26 0	Passing Granzow, Cade	C-A-I Yds T 15-22-2 140	D Long Sack 2 55 0
Receiving Patterson, A. James, Jordan Horton, Isaiah	No. Yards TD Long 3 11 0 8 1 26 0 26 1 9 0 9	Receiving Walters, Luke Collins, Scott Walton, Aaron Merrill, W.	No. Yards TD 5 25 0 4 14 0 3 79 2 3 22 0	Long 7 7 7 55 13
Punting	No. Yds Avg Long In20 TB	Punting Weber, Tanner	No. Yds Avg L 2 90 45.0	ong In20 TB 46 1 0
Punt Returns James, Jordan	No. Yards TD Long 1 4 0 4	Punt Returns	No. Yards TD	Long
Kick Returns Patterson, X.	No. Yards TD Long 1 4 0 4	Kick Returns Howse, John Merrill, W.	No. Yards TD 5 112 0 1 29 0	Long 26 29
Tackles McGhee, A. Gaines, Theron Franklin, J. Taylor, Eric	UA-A Total Sacks TFL 4-1 4.5 0.0 0.0 4-0 4.0 0.0 1.0 4-0 4.0 0.0 0.0 3-0 3.0 0.0 0.0	Tackles Patton, Carter Morales, Joe Wilhelm, Hayden Brock, Jake	3-1 3.5 C 1-3 2.5 C	ks TFL 0.0 0.0 0.0 1.0 0.0 0.0 0.0 0.0
Otr Time 1st 06: 42 04: 03 03: 39 03: 22 00: 31	Scoring Play OAKLAND - James, Jordan 3 yd run (Tui BRNTWOOD - Walton, Aaron 55 yd pass from Granzov OAKLAND - James, Jordan 81 yd run (R OAKLAND - Patterson, A. 31 yd run (Dobbs, Bryson pa OAKLAND - James, Jordan 4 yd run (Ro	v, Cade (Day, Thomas kick fail ogers, Avery kick faile ss from Schlacter, Ian), 1-31 0 gers, Avery kick), 4-1	led), 5-74 2:42 ed), 1-81 0:15 :16 4 1:48	V-H 7 - 0 7 - 6 13 - 6 21 - 6 28 - 6
2nd 08:47 07:48 00:51	BRNTWOOD - Walton, Aaron 11 yd pass from Granzov OAKLAND - James, Jordan 59 yd run (R OAKLAND - James, Jordan 2 yd run (Ro	ogers, Avery kick), 2-	59 1:01	28 - 12 35 - 12 42 - 12

Play-by-Play Summary (3rd quarter) Oakland vs Brentwood (Dec 5, 2020 at Cookeville, Tenn.)

Start of 3rd quarter, clock 12:00.

1-10 Brntwood 41 BRNTWOOD ball on BRNTWOOD40.

Day, Thomas kickoff 51 yards to the OAKLAND9, James, Jordan return 5 yards to the OAKLAND14 (Walters, Luke; Walters, Leland).

OAKLAND drive start at 11:54.

- 1-10 Oakland 14 James, Jordan rush for 12 yards to the OAKLAND26, 1ST DOWN OAKLAND, out-of-bounds (Howse, John).
- 1-10 Oakland 26 PENALTY OAKLAND false start 5 yards to the OAKLAND21.
- 1-15 Oakland 21 Patterson, A. rush for 1 yard to the OAKLAND22 (Donelson, S.; Morales, Joe).
- 2-14 Oakland 22 Patterson, A. rush for 3 yards to the OAKLAND25 (Wilhelm, Hayden; Whitby, Parker).
- 3-11 Oakland 25 Schlacter, Ian pass complete to Thorpe, Cassius for 8 yards to the OAKLAND33 (Brock, Jake).
- 4-3 Oakland 33 Dobbs, Bryson punt 36 yards to the BRNTWOOD31, fair catch by Merrill, W...

4 plays, 19 yards, 2:13

BRENTWOOD drive start at 09:41.

- 1-10 Brntwood 31 Walters, Luke rush for 4 yards to the BRNTWOOD35 (Manning, Kobe).
- 2-6 Brntwood 35 Granzow, Cade pass incomplete to Walton, Aaron.
- 3-6 Brntwood 35 Granzow, Cade pass incomplete to Walters, Luke.
- 4-6 Brntwood 35 Weber, Tanner punt 50 yards to the OAKLAND15, out-of-bounds.

3 plays, 4 yards, 1:02

R12

R8

R9

R14

R16

OAKLAND drive start at 08:39.

- 1-10 Oakland 15 James, Jordan rush for 8 yards to the OAKLAND23 (Brock, Jake; Labreche, JP).
- 2-2 Oakland 23 Patterson, A. rush for 3 yards to the OAKLAND26, 1ST DOWN OAKLAND (Donelson, S.).
- 1-10 Oakland 26 Schlacter, Ian pass incomplete to Horton, Isaiah (Patton, Carter).
- 2-10 Oakland 26 James, Jordan rush for no gain to the OAKLAND26 (Hailey, Nick).
- 3-10 Oakland 26 Patterson, A. rush for 28 yards to the BRNTWOOD46, 1ST DOWN OAKLAND, out-of-bounds R13 (Patton, Carter).
- 1-10 Brntwood 46 James, Jordan rush for 3 yards to the BRNTWOOD43, fumble forced by Rich, Spencer, fumble by James, Jordan recovered by BRNTWOOD Labreche, JP at BRNTWOOD48, Labreche, JP for 8 yards to the OAKLAND44 (Schlacter, Ian).

6 plays, 37 yards, 2:20

BRENTWOOD drive start at 06:19, BRNTWOOD ball on OAKLAND44.

- 1-10 Oakland 44 Granzow, Cade pass complete to Collins, Scott for 8 yards to the OAKLAND36 (Patterson, X)
- 2-2 Oakland 36 Walters, Luke rush for 2 yards to the OAKLAND34, 1ST DOWN BRNTWOOD (King, Dylan).
- 1-10 Oakland 34 Granzow, Cade pass incomplete to Merrill, W..
- 2-10 Oakland 34 Granzow, Cade rush for 20 yards to the OAKLAND14, 1ST DOWN BRNTWOOD (Horton, Isaiah).
- 1-10 Oakland 14 Granzow, Cade pass incomplete to Walton, Aaron, QB hurry by Schlacter, Ian.
- 2-10 Oakland 14 Granzow, Cade pass complete to Walters, Luke for 14 yards to the OAKLANDO, 1ST DOWN P10 BRNTWOOD, TOUCHDOWN, clock 04:31.
- 1-G Oakland 03 Granzow, Cade pass attempt failed.

Oakland 42, Brentwood 18

6 plays, 44 yards, 1:55

Day, Thomas kickoff 55 yards to the OAKLAND5, James, Jordan return 24 yards to the OAKLAND29 (Gwaltney, Kade; Hanley, Henry).

OAKLAND drive start at 04:24.

- 1-10 Oakland 29 Patterson, A. rush for 32 yards to the BRNTWOOD39, 1ST DOWN OAKLAND, out-of-bounds (Brock, Jake).
- 1-10 Brntwood 39 Patterson, A. rush for 5 yards to the BRNTWOOD34 (Patton, Carter).
- 2-5 Brntwood 34 Schlacter, Ian sacked for loss of 8 yards to the BRNTWOOD42 (Lowe, James).
- 3-13 Brntwood 42 Schlacter, Ian pass complete to Dobbs, Bryson for 24 yards to the BRNTWOOD18, 1ST DOWN P15 OAKLAND (Patton, Carter).
- 1-10 Brntwood 18 Patterson, A. rush for no gain to the BRNTWOOD18 (Donelson, S.).
- 2-10 Brntwood 18 James, Jordan rush for 2 yards to the BRNTWOOD16 (Brock, Jake), PENALTY OAKLAND holding (Keating, Peter) 12 yards to the BRNTWOOD28.
- 2-20 Brntwood 28 Schlacter, Ian pass complete to Patterson, A. for 13 yards to the BRNTWOOD15 (Brock, Jake; Donelson, S.), PENALTY OAKLAND holding (Keating, Peter) 8 yards to the BRNTWOOD36,
- 2-28 Brntwood 36 Schlacter, Ian pass incomplete to Taylor, Eric.
- 3-28 Brntwood 36 Schlacter, Ian rush for 31 yards to the BRNTWOOD5, 1ST DOWN OAKLAND (Patton, Carter).

1-G Brntwood 05 1st and 5.

- 1-G Brntwood 05 James, Jordan rush for 5 yards to the BRNTWOOD0, TOUCHDOWN, clock 00:14.
- 1-G Brntwood 03 Rogers, Avery kick attempt good.

Oakland 49, Brentwood 18

9 plays, 71 yards, 4:17

Rogers, Avery kickoff 54 yards to the BRNTWOOD6, Howse, John return 22 yards to the BRNTWOOD28 (King, Dylan).

BRENTWOOD drive start at 00:07.

1-10 Brntwood 28 Timeout Brentwood, clock 00:07.

Play-by-Play Summary (3rd quarter) Oakland vs Brentwood (Dec 5, 2020 at Cookeville, Tenn.)

1-10 Brntwood 28 Granzow, Cade pass complete to Merrill, W. for 13 yards to the BRNTWOOD41, 1ST DOWN BRNTWOOD, out-of-bounds (Taylor, Eric).

1-10 Brntwood 41 Walters, Luke rush for 4 yards to the BRNTWOOD45 (Franklin, J.).

END OF 3rd QUARTER: Oakland 49, Brentwood 18

		Time		1st D	owns	5	Convers	ions			
Quarter Summary	Score	Poss	R	Ρ	Χ	Т	3rd	4th	Rushing	Passing	Penalties
Oakland	7	08:50	5	1	0	6	3-4	0-0	15-120	2-4-0-32	3-25
Brentwood	6	03:04	2	2	0	4	0-1	0-0	4-30	3-7-0-35	0-0

P11

Quickie Statistics (3rd quarter) Oakland vs Brentwood (Dec 5, 2020 at Cookeville, Tenn.)

Score

FIRST DOWNS

RUSHES-YARDS (NET)

TOTAL OFFENSE PLAYS-YARDS

PASSING YDS (NET)

Fumble Returns-Yards

Kickoff Returns-Yards

Punt Returns-Yards

Passes Att-Comp-Int

OAKLAND BRNTWOO

18

11 11-47

175

1-8 0-0

29-18-2

40-222

7-163

49

16

78

0-0

1-4

3-33

37-396

13-7-1

50-474

	Interception Returns-Yards Interception Returns-Yards Punts (Number-Avg) Fumbles-Lost Penalties-Yards Possession Time Third-Down Conversions Fourth-Down Conversions	3-33 2-64 1-36.0 1-1 4-40 21:12 5 of 7 0 of 1	7-163 1-24 3-46.7 1-1 4-23 14:42 3 of 7 0 of 1		
Oakland		Brentwood			
Rushing	No. Gain Loss Net TD Lg Avg	Rushing	No. Gain Loss	Net TD	La Ava
James, Jordan	23 230 4 226 6 81 9.8	Granzow, Cade	5 29 4		20 5.0
Patterson, A.	11 114 0 114 1 32 10.4	Walters, Luke	5 19 0		7 3.8
Schlacter, Ian	3 64 8 56 0 33 18.7	Collins, Scott	1 3 0	3 0	3 3.0
Passing	C-A-I Yds TD Long Sack	Passing	C-A-I Y	ds TD Lor	ng Sack
Schlacter, Ian	7-13-1 78 0 26 1	Granzow, Cade	18-29-2 1	75 3 5	55 0
Receiving	No. Yards TD Long	Receiving	No. Yards	TD Long	
Patterson, A.	3 11 0 8	Walters, Luke	6 39	1 14	
James, Jordan	1 26 0 26	Collins, Scott	5 22	0 8	
Dobbs, Bryson	1 24 0 24	Merrill, W.	4 35	0 13	
Horton, Isaiah	1 9 0 9	Walton, Aaron	3 79	2 55	
Punting	No. Yds Avg Long In20 TB	Punting		vg Long I	
Dobbs, Bryson	1 36 36.0 36 0 0	Weber, Tanner	3 140 46	5.7 50	2 0
Punt Returns	No. Yards TD Long	Punt Returns	No. Yards	TD Long	
James, Jordan	1 4 0 4				
Kick Returns	No. Yards TD Long	Kick Returns	No. Yards	TD Long	
James, Jordan	2 29 0 24	Howse, John	6 134	0 26	
Patterson, X.	1 4 0 4	Merrill, W.	1 29	0 29	
Tackles	UA-A Total Sacks TFL	Tackles	UA-A Total	Sacks	TFL
Franklin, J.	5-0 5.0 0.0 0.0	Patton, Carter	7-3 8.5	0.0	0.0
McGhee, A.	4-1 4.5 0.0 0.0	Brock, Jake	4-4 6.0	0.0	0.0
Gaines, Theron	4-0 4.0 0.0 1.0	Morales, Joe	3-2 4.0	0.0	1.0
Taylor, Eric	4-0 4.0 0.0 0.0	Donelson, S.	2-4 4.0	0.0	0.5
Qtr Time	Scoring Play				V-H
1st 06:42	OAKLAND - James, Jordan 3 yd run (Tui				7 - 0
04:03	BRNTWOOD - Walton, Aaron 55 yd pass from Granzow				7 - 6
03:39	OAKLAND - James, Jordan 81 yd run (Ro				13 - 6
03:22	OAKLAND - Patterson, A. 31 yd run (Dobbs, Bryson pa				21 - 6
00:31	OAKLAND - James, Jordan 4 yd run (Rog				28 - 6
2nd 08:47 07:48	BRNTWOOD - Walton, Aaron 11 yd pass from Granzow OAKLAND - James, Jordan 59 yd run (Ri				28 - 12 35 - 12
00:51	OAKLAND - James, Jordan 59 yd run (Ro				42 - 12
3rd 04:31	BRNTWOOD - Walters, Luke 14 yd pass from Granzow				42 - 12 42 - 18
00:14	OAKLAND - James, Jordan 5 yd run (Rog				49 - 18
00.11	o zamos, sordan o yaran (no	90.0,70019 10010), 7 7	,		., .

Play-by-Play Summary (4th quarter) Oakland vs Brentwood (Dec 5, 2020 at Cookeville, Tenn.)

2-6 Brntwood 45 Start of 4th quarter, clock 12:00. Brntwood 45 Collins, Scott rush for 8 yards to the OAKLAND47, 1ST DOWN BRNTWOOD (McLaurin, Ethan). R12 1-10 Oakland 47 Granzow, Cade pass incomplete to Walters, Luke, QB hurry by McLaurin, Ethan. 2-10 Oakland 47 Granzow, Cade pass complete to Walters, Luke for 1 yard to the OAKLAND46 (McGhee, A.). Oakland 46 Granzow, Cade pass complete to Walton, Aaron for 10 yards to the OAKLAND36, 1ST DOWN P13 BRNTWOOD, out-of-bounds. 1-10 Oakland 36 Granzow, Cade rush for 14 yards to the OAKLAND22, 1ST DOWN BRNTWOOD (King, Dylan; Taylor, R14 Eric). 1-10 Oakland 22 White, Davis pass complete to Walters, Luke for 3 yards to the OAKLAND19, out-of-bounds (Bullard, Adrien). Timeout Oakland, clock 10:44. 2-7 Oakland 19 2-7 Oakland 19 White, Davis sacked for loss of 6 yards to the OAKLAND25 (Gaines, Theron; Manning, Kobe). 3-13 Oakland 25 White, Davis pass incomplete to Merrill, W. (McGhee, A.). 4-13 Oakland 25 PENALTY BRNTWOOD delay of game 5 yards to the OAKLAND30. 4-18 Oakland 30 White, Davis pass incomplete to Merrill, W... 11 plays, 42 yards, 2:23 OAKLAND drive start at 09:44. 1-10 Oakland 30 Timeout Oakland, clock 09:43. 1-10 Oakland 30 Patterson, A. rush for 2 yards to the OAKLAND32 (Donelson, S.; Labreche, JP). Patterson, A. rush for 6 yards to the OAKLAND38 (Donelson, S.; Wilhelm, Hayden). Oakland 38 Patterson, A. rush for 11 yards to the OAKLAND49, 1ST DOWN OAKLAND (Whitby, Parker). 3-2 R17 1-10 Oakland 49 Patterson, A. rush for 14 yards to the BRNTWOOD37, 1ST DOWN OAKLAND (Howse, John). R18 1-10 Brntwood 37 Schlacter, Ian pass complete to Patterson, A. for 7 yards to the BRNTWOOD30, out-of-bounds (Howse, John). 2-3 Brntwood 30 Schlacter, Ian pass complete to Horton, Isaiah for loss of 1 yard to the BRNTWOOD31 (Brummett, Baker). Brntwood 31 Schlacter, Ian pass complete to Schlacter, Ian for 2 yards to the BRNTWOOD29 (Donelson, 3-4 S.) (Lowe, James). 4-2 Brntwood 29 Patterson, A. rush for 4 yards to the BRNTWOOD25, 1ST DOWN OAKLAND (Brock, Jake). R19 1-10 Brntwood 25 Patterson, A. rush for 11 yards to the BRNTWOOD14, 1ST DOWN OAKLAND (Hailey, R20 Nick; Morales, Joe). 1-10 Brntwood 14 Patterson, A. rush for 14 yards to the BRNTWOODO, 1ST DOWN OAKLAND, TOUCHDOWN, clock R21 04:51 Brntwood 03 Rogers, Avery kick attempt good 1-G Oakland 56, Brentwood 18 10 plays, 70 yards, 5:00 Rogers, Avery kickoff 55 yards to the BRNTWOOD5, Merrill, W. return 20 yards to the BRNTWOOD25 (James, Freddie). BRENTWOOD drive start at 04:44. 1-10 Brntwood 25 White, Davis pass incomplete to Collins, Scott. 2-10 Brntwood 25 White, Davis pass complete to Walton, Aaron for 23 yards to the BRNTWOOD48, 1ST DOWN P15 BRNTWOOD (Ellison, S.). 1-10 Brntwood 48 White, Davis pass complete to Walton, Aaron for 52 yards to the OAKLANDO, 1ST DOWN P16 BRNTWOOD, TOUCHDOWN, clock 02:42. 1-G Oakland 03 Timeout Brentwood, clock 02:42. White, Davis pass attempt to Merrill, W. good. 1-G Oakland 03 Oakland 56, Brentwood 26 3 plays, 75 yards, 2:05 Day, Thomas kickoff 20 yards to the OAKLAND40, on-side kick, recovered by BRNTWOOD Walters, Luke on OAKLAND38. BRENTWOOD drive start at 02:39. 1-10 Oakland 38 White, Davis pass incomplete to Walton, Aaron. 2-10 Oakland 38 White, Davis sacked for loss of 8 yards to the OAKLAND46 (Thorpe, Cassius; Myers, Braxton). 3-18 Oakland 46 White, Davis pass complete to Merrill, W. for 38 yards to the OAKLAND8, 1ST DOWN BRNTWOOD P17 (Gordan, Jesiah). Oakland 08 Timeout Brentwood, clock 01:06. 1-G 1-G Oakland 08 White, Davis pass complete to Hirschman, Mac for 8 yards to the OAKLANDO, TOUCHDOWN, clock 00:58. Oakland 03 Day, Thomas kick attempt good. Oakland 56, Brentwood 33 4 plays, 38 yards, 1:41 Day, Thomas kickoff 20 yards to the OAKLAND40, out-of-bounds, PENALTY BRNTWOOD illegal

procedure 5 yards to the OAKLAND45, 1st and 10, OAKLAND ball on OAKLAND45.

OAKLAND drive start at 00:58. 1-10 Oakland 45 PENALTY OAKLAND substitution infraction 5 yards to the OAKLAND40.

1-15 Oakland 40 Manning, Kobe rush for 7 yards to the OAKLAND47 (Carter, Seth; Donelson, S.).

Oakland 47 James, Khalil rush for 3 yards to the 50 yardline (Carter, Seth). End of game, clock 00:00.

Play-by-Play Summary (4th quarter) Oakland vs Brentwood (Dec 5, 2020 at Cookeville, Tenn.)

FINAL SCORE: Oakland 56, Brentwood 33

		Time		1st D	owns	;	Convers	sions			
Quarter Summary	Score	Poss	R	Р	Χ	Т	3rd	4th	Rushing	Passing	Penalties
Oakland	7	05:58	5	0	0	5	1-2	1-1	9-72	3-3-0-8	1-5
Brentwood	15	06:02	2	4	0	6	2-3	0-1	4-8	7-12-0-135	2-10

Quickie Statistics (4th quarter) Oakland vs Brentwood (Dec 5, 2020 at Cookeville, Tenn.)

Score

02:42

00:58

FIRST DOWNS

RUSHES-YARDS (NET)

TOTAL OFFENSE PLAYS-YARDS

PASSING YDS (NET)

Passes Att-Comp-Int

OAKLAND BRNTWOO

33

17

310

56 - 26 56 - 33

15-55

41-25-2

56-365

56

21

86

46-468

16-10-1

62-554

	TOTAL OFF LINSE FLATS-TAK	02-334	30-303	
	Fumble Returns-Yards	0-0	1-8	
	Punt Returns-Yards	1-4	0-0	
	Kickoff Returns-Yards	3-33	8-183	
	Interception Returns-Yards	2-64	1-24	
	Punts (Number-Avg)	1-36.0	3-46.7	
	Fumbles-Lost	1-1	1-1	
	Penalties-Yards	5-45	6-33	
	Possession Time	27:10	20:44	
	Third-Down Conversions	6 of 9	5 of 10	
	Fourth-Down Conversions	1 of 2	0 of 2	
	Fourth-Down Conversions	1 01 2	0 01 2	
Oakland		Brentwood		
Rushing	No. Gain Loss Net TD Lg Avg	Rushing	No. Gain Loss Net	TD Lg Avg
James, Jordan	23 230 4 226 6 81 9.8	Granzow, Cade	6 43 4 39	0 20 6.5
Patterson, A.	18 176 0 176 2 32 9.8	Walters, Luke	5 19 0 19	0 7 3.8
Schlacter, Ian	3 64 8 56 0 33 18.7	Collins, Scott	2 11 0 11	0 8 5.5
Manning, Kobe	1 7 0 7 0 7 7.0	White, Davis	2 0 14 -14	0 0 -7.0
Danalaa	C.A.I. Vd- TD Lever Ceals	Danatan	C A I V-I- TD) C -
Passing Cableston Lan	C-A-I Yds TD Long Sack	Passing Code		Long Sack
Schlacter, Ian	10-16-1 86 0 26 1	Granzow, Cade	20-32-2 186 3	
		White, Davis	5-9-0 124 2	2 52 2
Receiving	No. Yards TD Long	Receiving	No. Yards TD I	_ong
Patterson, A.	4 18 0 8	Walters, Luke	8 43 1	14
Horton, Isaiah	2 8 0 9	Walton, Aaron	6 164 3	55
James, Jordan	1 26 0 26	Merrill, W.	5 73 0	38
Dobbs, Bryson	1 24 0 24	Collins, Scott	5 22 0	8
· ·				
Punting	No. Yds Avg Long In20 TB	Punting	No. Yds Avg Lo	
Dobbs, Bryson	1 36 36.0 36 0 0	Weber, Tanner	3 140 46.7	50 2 0
Punt Returns	No. Yards TD Long	Punt Returns	No. Yards TD L	_ong
James, Jordan	1 4 0 4	T drit Retains	No. Taras 12 E	<u> </u>
James, Jordan				
Kick Returns	No. Yards TD Long	Kick Returns	No. Yards TD L	_ong
James, Jordan	2 29 0 24	Howse, John	6 134 0	26
Patterson, X.	1 4 0 4	Merrill, W.	2 49 0	29
Tackles	UA-A Total Sacks TFL	Tackles	UA-A Total Sack	s TFL
McGhee, A.	5-1 5.5 0.0 0.0	Patton, Carter	7-3 8.5 0.	
Franklin, J.	5-0 5.0 0.0 0.0	Brock, Jake	5-4 7.0 O.	
Halikiili, J.	3-0 3.0 0.0 0.0	DIOCK, Jake	3-4 7.0 0.	0 0.0
<u> Otr Time</u>	Scoring Play			V-H
1st 06:42	OAKLAND - James, Jordan 3 yd run (Tu	rk, Michael kick), 9-6	65 3:58	7 - 0
04:03	BRNTWOOD - Walton, Aaron 55 yd pass from Granzov	w, Cade (Day, Thomas kick f	ailed), 5-74 2:42	7 - 6
03:39	OAKLAND - James, Jordan 81 yd run (R	ogers, Avery kick fai	led), 1-81 0:15	13 - 6
03:22	OAKLAND - Patterson, A. 31 yd run (Dobbs, Bryson pa			21 - 6
00:31	OAKLAND - James, Jordan 4 yd run (Ro	gers, Avery kick), 4-	14 1:48	28 - 6
2nd 08:47	BRNTWOOD - Walton, Aaron 11 yd pass from Granzov			28 - 12
07:48	OAKLAND - James, Jordan 59 yd run (R	ogers, Avery kick), 2	2-59 1:01	35 - 12
00:51	OAKLAND - James, Jordan 2 yd run (Ro			42 - 12
3rd 04:31	BRNTWOOD - Walters, Luke 14 yd pass from Granzow			42 - 18
00:14	OAKLAND - James, Jordan 5 yd run (Ro			49 - 18
4th 04:51	OAKLAND - Patterson, A. 14 yd run (Ro			56 - 18
02.42	PDNITMOOD Malton Agron F2 vd pace from White F	Davie (Marrill W pace from W	Mhito David 2 75 2:05	E4 24

BRNTWOOD - Walton, Aaron 52 yd pass from White, Davis (Merrill, W. pass from White, Davis), 3-75 2:05

BRNTWOOD - Hirschman, Mac 8 yd pass from White, Davis (Day, Thomas kick), 4-38 1:41

Quickie Statistics (Final) Oakland vs Brentwood (Dec 5, 2020 at Cookeville, Tenn.)

Score

FIRST DOWNS

RUSHES-YARDS (NET)

TOTAL OFFENSE PLAYS-YARDS

PASSING YDS (NET)

Fumble Returns-Yards

Kickoff Returns-Yards

Punts (Number-Avg)

Interception Returns-Yards

Punt Returns-Yards

Passes Att-Comp-Int

OAKLAND BRNTWOO

33

17

310

1-8

0-0

8-183

3-46.7

1-24

15-55

41-25-2

56-365

56

21

86

0-0

1-4

3-33

2-64

1-36.0

46-468

16-10-1

62-554

		Fumbles-Lost	1-1	1-1	
		Penalties-Yards	5-45	6-33	
		Possession Time	26:57	21:03	
		Third-Down Conversions	6 of 9	5 of 10	
		Fourth-Down Conversions	1 of 2	0 of 2	
		Red-Zone Scores-Chances	5-5	3-4	
Oakland			Brentwood		
Rushing		No. Gain Loss Net TD Lg Avg	Rushing		D Lg Avg
James, Jor		23 230 4 226 6 81 9.8	Granzow, Cade	6 43 4 39	0 20 6.5
Patterson,		18 176 0 176 2 32 9.8	Walters, Luke	5 19 0 19	0 7 3.8
Schlacter,		3 64 8 56 0 33 18.7	Collins, Scott	2 11 0 11	0 8 5.5
Manning, K	cope	1 7 0 7 0 7 7.0	White, Davis	2 0 14 -14	0 0 -7.0
Passing		C-A-I Yds TD Long Sack	Passing		Long Sack
Schlacter,	Ian	10-16-1 86 0 26 1	Granzow, Cade	20-32-2 186 3	55 0
			White, Davis	5-9-0 124 2	52 2
Receiving		No. Yards TD Long	Receiving	No. Yards TD Lo	ong
Patterson,	Α.	4 18 0 8	Walters, Luke	8 43 1	14
Horton, Isa		2 8 0 9	Walton, Aaron	6 164 3	55
James, Jor		1 26 0 26	Merrill, W.	5 73 0	38
Dobbs, Bry	/son	1 24 0 24	Collins, Scott	5 22 0	8
Punting		No. Yds Avg Long In20 TB	Punting	No. Yds Avg Long	g In20 TB
Dobbs, Bry	/son	1 36 36.0 36 0 0	Weber, Tanner	3 140 46.7 50	0 2 0
Punt Retu	urns	No. Yards TD Long	Punt Returns	No. Yards TD Lo	ng
James, Jor	⁻ dan	1 4 0 4			
Kick Retu	ırns	No. Yards TD Long	Kick Returns	No. Yards TD Lo	ng
James, Jor		2 29 0 24	Howse, John	6 134 0	26
Patterson,	Χ.	1 4 0 4	Merrill, W.	2 49 0	29
Tackles		UA-A Total Sacks TFL	Tackles	UA-A Total Sacks	TFL
McGhee, A	١.	5-1 5.5 0.0 0.0	Patton, Carter	7-3 8.5 0.0	0.0
Franklin, J	•	5-0 5.0 0.0 0.0	Brock, Jake	5-4 7.0 0.0	0.0
Qtr T	Гime	Scoring Play			V-H
	06:42	OAKLAND - James, Jordan 3 yd run (Tu	rk, Michael kick), 9-6	55 3:52	7 - 0
C	04:03	BRNTWOOD - Walton, Aaron 55 yd pass from Granzov			7 - 6
C	03:39	OAKLAND - James, Jordan 81 yd run (R	ogers, Avery kick fai	led), 1-81 0:23	13 - 6
	03:22	OAKLAND - Patterson, A. 31 yd run (Dobbs, Bryson pa			21 - 6
	00:31	OAKLAND - James, Jordan 4 yd run (Ro			28 - 6
	08:47	BRNTWOOD - Walton, Aaron 11 yd pass from Granzov			28 - 12
	07:48	OAKLAND - James, Jordan 59 yd run (R			35 - 12
	00:51	OAKLAND - James, Jordan 2 yd run (Ro			42 - 12
	04:31	BRNTWOOD - Walters, Luke 14 yd pass from Granzow			42 - 18
	00:14	OAKLAND - James, Jordan 5 yd run (Ro			49 - 18
	04:51	OAKLAND - Patterson, A. 14 yd run (Ro			56 - 18
	02:42	BRNTWOOD - Walton, Aaron 52 yd pass from White, D			56 - 26
C	00:58	BRNTWOOD - Hirschman, Mac 8 yd pass from White, I	Davis (Day, Thomas Rick), 4-	-30 1.41	56 - 33

2019 Class 6A State Football Playoffs

November 8 - December 7, 2019






Notes

All times are local time. In the first and second rounds the higher seeded team shall be the host school. In the third round and semifinals in odd-numbered years the top team in each bracket shall be the host team. If two teams from the same region meet in the third round, the team seeded higher in the region standings shall host.

2018 Class 6A State Football Playoffs

November 2 - November 29, 2018





Notes:

All times are local time. In the first and second rounds the higher seeded team shall be the host school. In the third round and semifinals in even-numbered years the bottom team in each bracket shall be the host team. If two teams from the same region meet in the third round, the team seeded higher in the region standings shall host.

Scoring Summary (Final) 2018 TSSAA Blue Cross Bowl Oakland vs Whitehaven (Nov 29, 2018 at Cookeville, Tenn.)

Oakland (14-1) vs. Whitehaven (11-4)

Date: Nov 29, 2018 • Site: Cookeville, Tenn. • Stadium: Tucker Stadium

Attendance:

Score by Quarters	1	2	3	4	Total
Oakland	7	10	3	17	37
Whitehaven	0	0	0	0	0

Qtr Time	Scoring Play	V-H
1st 06:22	OAKLAND - Myers, Xavier 3 yd run (Taylor, Garrett kick), 9-50 4:22	7 - 0
2nd 05:44	OAKLAND - Taylor, Garrett 29 yd field goal, 9-30 3:37	10 - 0
01:25	OAKLAND - Wilson, Mookie 1 yd run (Taylor, Garrett kick), 7-67 2:55	17 - 0
3rd 01:39	OAKLAND - Taylor, Garrett 31 yd field goal, 9-35 5:04	20 - 0
4th 07:53	OAKLAND - Cantrell, C. 0 yd fumble recovery (Taylor, Garrett kick), 9-58 4:09	27 - 0
07:21	OAKLAND - Taylor, Garrett 39 yd field goal, 4-0 0:22	30 - 0
03:42	OAKLAND - Jefferson, J. 2 yd run (Taylor, Garrett kick), 6-23 2:56	37 - 0

Kickoff time: 7:07 pm • End of Game: 9:39 • Total elapsed time: 2:32

Officials: Referee: Brian Story; Umpire: Deno Devers; Linesman: Seth Hudson; Line judge: Rico Greene; Back judge: J. McWhirter; Field judge: T. McWhirter;

Side judge: Jim Jobe; Center judge: Winters/Sueiro; Temperature: 47 • Wind: SE@5 • Weather: Showers

MVP: #26 Xavier Myers (Oakland)

Team Statistics (Final) 2018 TSSAA Blue Cross Bowl Oakland vs Whitehaven (Nov 29, 2018 at Cookeville, Tenn.)

	OAKLAND	WHAVEN
FIRST DOWNS	23	3
Rushing	15	2
Passing	4	1
Penalty	4	0
NET YARDS RUSHING	225	53
Rushing Attempts	57	15
Average Per Rush	3.9	3.5
Rushing Touchdowns	4	0
Yards Gained Rushing	251	57
Yards Lost Rushing	26	4
NET YARDS PASSING	97	28
Completions-Attempts-Int	9-15-1	7-23-1
Average Per Attempt	6.5	1.2
Average Per Completion	10.8	4.0
Passing Touchdowns	0	0
TOTAL OFFENSE YARDS	322	81
Total offense plays	72	38
Average Gain Per Play	4.5	2.1
Fumbles: Number-Lost	3-1	2-1
Penalties: Number-Yards	4-25	9-57
PUNTS-YARDS	0-0	7-238
Average Yards Per Punt	0.0	34.0
Net Yards Per Punt	0.0	32.1
Inside 20	0	0
50+ Yards	0	1
Touchbacks	0	0
Fair catch	0	3
KICKOFFS-YARDS	8-480	1-56
Average Yards Per Kickoff	60.0	56.0
Net Yards Per Kickoff	40.0	31.0
Touchbacks	8	0
Fair Catch Yards	0	0
Punt returns: Number-Yards-TD	1-13-0	0-0-0
Average Per Return	13.0	0.0
Kickoff returns: Number-Yds-TD	1-25-0	0-0-0
Average Per Return	25.0	0.0
Interceptions: Number-Yds-TD	1-10-0	1-9-0
Fumble Returns: Number-Yds-TD	0-0-0	0-0-0
Miscellaneous Yards	0	0
Possession Time	34:14	13:46
1st Quarter	9:07	2:53
2nd Quarter	9:03	2:57
3rd Quarter	8:39	3:21
4th Quarter	7:25	4:35
Third-Down Conversions	7 of 15	2 of 11
Fourth-Down Conversions	1 of 2	0 of 1
Red-Zone Scores-Chances	6-7	0-0
Touchdowns	4-7	0-0
Field goals	2-7	0-0
Sacks By: Number-Yards	2-3	1-6
PAT Kicks	4-4	0-0
Field Goals	3-3	0-0
Points off turnovers	6	0

Individual Statistics (Final) 2018 TSSAA Blue Cross Bowl Oakland vs Whitehaven (Nov 29, 2018 at Cookeville, Tenn.)

Oakland

Whitehaven

Rushing Myers, Xavier Jefferson, J. Wilson, Mookie Washington, W. Linnell, Brevin TEAM Cantrell, C. Totals	No. Gain Loss Net TD Lg Avg 29 113 6 107 1 19 3.7 11 71 5 66 1 25 6.0 8 53 0 53 1 20 6.6 2 8 0 8 0 7 4.0 4 6 6 0 0 3 0.0 3 0 9 -9 0 0 -3.0 0 0 0 1 0 0.0 57 251 26 225 4 25 3.9	RushingNo. GainTaylor, Marcus329Sneed, Cameron822Harris, K.36Martin, Jared10Totals1557	0 29 0 16 9.7 0 22 0 7 2.8
Passing Linnell, Brevin Wilson, Mookie Totals	C-A-I Yds TD Long Sack 9-14-1 97 0 25 1 0-1-0 0 0 0 0 9-15-1 97 0 25 1	Passing C-A-I Harris, K. 7-23-1 Totals 7-23-1	Yds TD Long Sack 28 0 9 2 28 0 9 2
Receiving Jefferson, J. Washington, W. Myers, Xavier Totals	No. Yards TD Long 5 40 0 12 3 48 0 25 1 9 0 9 9 97 0 25	Receiving No. Yar Boddie, Devin 4 Mullins, Keveon 3 Totals 7	rds TD Long 16 0 9 12 0 8 28 0 9
<u>Punting</u> Totals	No. Yds Avg Long In20 TB 0 0 0.0 0 0 0	PuntingNo.YdMcDonald, T.723Totals723	8 34.0 54 0 0
Returns Washington, W. Buczynski, Q. Totals	Punt Kickoff Intercept No Yds Lg No Yds Lg No Yds Lg 1 13 13 1 25 25 0 0 0 0 0 0 0 0 1 10 10 1 13 13 1 25 25 1 10 10	Returns No Yds L Hunter, Tyler 0 0 Totals 0 0	Kickoff Intercept -g No Yds Lg No Yds Lg 0 0 0 0 1 9 9 0 0 0 0 1 9 9
Field goals Taylor, Garrett Taylor, Garrett Taylor, Garrett	QtrTimeDistResult2nd05:4429 yardsGood3rd01:3931 yardsGood4th07:2139 yardsGood	Field goals	e Dist Result
Kickoffs Taylor, Garrett	No. Yards Avg TB OB 8 480 60.0 8 0	Kickoffs No. Yard Anne, Mamadou 1	ds Avg TB OB 56 56.0 0 0
All-purpose Myers, Xavier Jefferson, J. Washington, W. Wilson, Mookie	Run Rcv KR PR IR Total 107 9 0 0 0 116 66 40 0 0 0 106 8 48 25 13 0 94 53 0 0 0 53		0 0 0 0 29 0 0 0 0 22 6 0 0 0 16

FUMBLES: Oakland-Myers, Xavier 1-1; Linnell, Brevin 1-0; TEAM 1-0. Whitehaven-Boddie, Devin 1-1; Taylor, Marcus 1-0.

Defensive Statistics (Final) 2018 TSSAA Blue Cross Bowl Oakland vs Whitehaven (Nov 29, 2018 at Cookeville, Tenn.)

# Oakland	Solo	Ast	Total	Sacks-Yds	TFL-Yds	FF	FR-Yds	Int-Yds	BrUp	Blks	QBH
9 Randolph, Tekoy	2	3	3.5	1.0-2	1.0-2	1	-	-	1	-	-
6 Jefferson, J.	2	2	3.0	-	-	1	-	-	1	-	-
36 Moore, Aaron	1	4	3.0	-	0.5-1	-	-	-	-	-	2
14 Goodrich, K.	2	1	2.5	-	-	-	-	-	-	-	1
25 Pannell, Tim	1	2	2.0	-	-	-	-	_	-	-	-
16 Anderson, D.D.	1	1	1.5	-	-	-	-	-	-	-	-
68 Willard, Jalyn	1	1	1.5	-	-	-	-	-	-	-	-
26 Myers, Xavier	1	0	1.0	-	-	-	-	-	-	-	-
77 Ellis, Ethan	1	0	1.0	-	-	-	-	-	-	-	-
17 Willis, Eddie	1	0	1.0	-	-	-	-	-	-	-	-
7 Anderson, J.	0	2	1.0	0.5-1	0.5-1	-	-	-	1	-	-
40 Thorpe, Cassius	0	1	0.5	-	0.5-0	-	-	-	-	-	-
10 Buczynski, Q.	0	1	0.5	0.5-0	0.5-0	-	-	1-10	-	-	-
T TEAM	0	0	0.0	-	-	-	1-0	-	-	-	-
5 Washington, W.	0	0	0.0	-	-	-	-	-	1	-	
Totals	13	18	22.0	2.0-3	3.0-4	2	1-0	1-10	4	0	3
# Whitehaven	Solo	Λct	Total	Sacke Vde	TEL Vdc		ED Vds	Int Vds	Drlln	DIkc	OPU
# Whitehaven	Solo			Sacks-Yds	TFL-Yds	FF	FR-Yds	Int-Yds	BrUp	Blks	QBH
6 Gray, Joshua	8	7	11.5	-	0.5-0	FF -	FR-Yds -	Int-Yds -	BrUp -	Blks	QBH -
6 Gray, Joshua 1 Eason, Bryson	8 5	7 9	11.5 9.5	Sacks-Yds - -	0.5-0	FF - -	FR-Yds - -	Int-Yds - -	BrUp - 1	Blks - -	<u>QBH</u> - -
6 Gray, Joshua1 Eason, Bryson3 McDonald, T.	8 5 7	7 9 4	11.5 9.5 9.0	-	0.5-0 - -	FF - -	FR-Yds - - -	Int-Yds - - -	BrUp - 1	Blks - - -	<u>QBH</u> - - -
6 Gray, Joshua1 Eason, Bryson3 McDonald, T.2 French, M.	8 5 7 6	7 9 4 5	11.5 9.5 9.0 8.5	-	0.5-0 - - 1.5-3	FF	FR-Yds - - - -	Int-Yds - - - -	BrUp - 1 - -	Blks	<u>QBH</u>
6 Gray, Joshua1 Eason, Bryson3 McDonald, T.2 French, M.22 Hall, Antonio	8 5 7 6 4	7 9 4 5 3	11.5 9.5 9.0 8.5 5.5	- - - -	0.5-0 - - 1.5-3 0.5-2	FF	FR-Yds - - - - -	Int-Yds	BrUp - 1 - - -	Blks	QBH - - - -
 6 Gray, Joshua 1 Eason, Bryson 3 McDonald, T. 2 French, M. 22 Hall, Antonio 24 Boyd, Maceo 	8 5 7 6 4 3	7 9 4 5 3	11.5 9.5 9.0 8.5 5.5 4.0	-	0.5-0 - 1.5-3 0.5-2	FF	FR-Yds - - - - - -	- - - -	BrUp - 1 - - -	Blks	QBH - - - - -
 6 Gray, Joshua 1 Eason, Bryson 3 McDonald, T. 2 French, M. 22 Hall, Antonio 24 Boyd, Maceo 5 Hunter, Tyler 	8 5 7 6 4 3 2	7 9 4 5 3 2 4	11.5 9.5 9.0 8.5 5.5 4.0 4.0	- - - - -	0.5-0 - - 1.5-3 0.5-2	FF	FR-Yds	Int-Yds	BrUp - 1 - - -	Blks	QBH - - - - -
 6 Gray, Joshua 1 Eason, Bryson 3 McDonald, T. 2 French, M. 22 Hall, Antonio 24 Boyd, Maceo 5 Hunter, Tyler 54 Malone, Jalil 	8 5 7 6 4 3 2	7 9 4 5 3 2 4	11.5 9.5 9.0 8.5 5.5 4.0 4.0 2.0	- - - - - -	0.5-0 - - 1.5-3 0.5-2 - 0.5-2	FF	FR-Yds	- - - -	BrUp - 1 - - - - -	Blks	QBH
 6 Gray, Joshua 1 Eason, Bryson 3 McDonald, T. 2 French, M. 22 Hall, Antonio 24 Boyd, Maceo 5 Hunter, Tyler 54 Malone, Jalil 36 Whitmore, A. 	8 5 7 6 4 3 2 1	7 9 4 5 3 2 4 2	11.5 9.5 9.0 8.5 5.5 4.0 4.0 2.0 2.0	- - - - -	0.5-0 - 1.5-3 0.5-2	FF	FR-Yds	- - - -	BrUp - 1 - - - - - -	Blks	QBH
 6 Gray, Joshua 1 Eason, Bryson 3 McDonald, T. 2 French, M. 22 Hall, Antonio 24 Boyd, Maceo 5 Hunter, Tyler 54 Malone, Jalil 36 Whitmore, A. 11 Sneed, Cameron 	8 5 7 6 4 3 2 1 1	7 9 4 5 3 2 4 2 2	11.5 9.5 9.0 8.5 5.5 4.0 2.0 2.0 1.0	- - - - - - 1.0-6	0.5-0 - - 1.5-3 0.5-2 - 0.5-2	FF	FR-Yds	- - - -	BrUp 1	Blks	QBH
 6 Gray, Joshua 1 Eason, Bryson 3 McDonald, T. 2 French, M. 22 Hall, Antonio 24 Boyd, Maceo 5 Hunter, Tyler 54 Malone, Jalil 36 Whitmore, A. 11 Sneed, Cameron 81 Thornton, M. 	8 5 7 6 4 3 2 1 1 1	7 9 4 5 3 2 4 2 2 0 0	11.5 9.5 9.0 8.5 5.5 4.0 2.0 2.0 1.0	- - - - - -	0.5-0 - - 1.5-3 0.5-2 - 0.5-2	FF	FR-Yds	- - - -	BrUp 1	Blks	QBH
 6 Gray, Joshua 1 Eason, Bryson 3 McDonald, T. 2 French, M. 22 Hall, Antonio 24 Boyd, Maceo 5 Hunter, Tyler 54 Malone, Jalil 36 Whitmore, A. 11 Sneed, Cameron 81 Thornton, M. 4 Boddie, Devin 	8 5 7 6 4 3 2 1 1 1 1	7 9 4 5 3 2 4 2 2 0 0	11.5 9.5 9.0 8.5 5.5 4.0 2.0 2.0 1.0 1.0	- - - - - - 1.0-6	0.5-0 - - 1.5-3 0.5-2 - 0.5-2	FF	-	- - - -	BrUp 1	Blks	QBH
 6 Gray, Joshua 1 Eason, Bryson 3 McDonald, T. 2 French, M. 22 Hall, Antonio 24 Boyd, Maceo 5 Hunter, Tyler 54 Malone, Jalil 36 Whitmore, A. 11 Sneed, Cameron 81 Thornton, M. 4 Boddie, Devin 55 Walker, Zyon 	8 5 7 6 4 3 2 1 1 1 1 1	7 9 4 5 3 2 4 2 2 0 0	11.5 9.5 9.0 8.5 5.5 4.0 2.0 2.0 1.0 1.0	- - - - - - 1.0-6	0.5-0 - 1.5-3 0.5-2 - 0.5-2 - 1.0-6 -	-	FR-Yds	- - - - - 0-9 - - -	BrUp 1	-	QBH 1
 6 Gray, Joshua 1 Eason, Bryson 3 McDonald, T. 2 French, M. 22 Hall, Antonio 24 Boyd, Maceo 5 Hunter, Tyler 54 Malone, Jalil 36 Whitmore, A. 11 Sneed, Cameron 81 Thornton, M. 4 Boddie, Devin 	8 5 7 6 4 3 2 1 1 1 1	7 9 4 5 3 2 4 2 2 0 0	11.5 9.5 9.0 8.5 5.5 4.0 2.0 2.0 1.0 1.0	- - - - - 1.0-6	0.5-0 - 1.5-3 0.5-2 - 0.5-2 - 1.0-6 -	-	- - - - - - - - - - - - 1	- - - - - 0-9 - - -	BrUp	-	-

Participation Report (Final) 2018 TSSAA Blue Cross Bowl Oakland vs Whitehaven (Nov 29, 2018 at Cookeville, Tenn.)

Oakland: 2-Linnell, Brevin, 4-Wilson, Mookie, 5-Washington, W., 6-Jefferson, J., 7-Anderson, J., 9-Randolph, Tekoy, 10-Buczynski, Q., 14-Goodrich, K., 16-Anderson, D.D., 17-Willis, Eddie, 21-Cantrell, C., 25-Pannell, Tim, 26-Myers, Xavier, 36-Moore, Aaron, 40-Thorpe, Cassius, 68-Willard, Jalyn, 77-Ellis, Ethan, 95-Taylor, Garrett.

Whitehaven: 1-Eason, Bryson, 2-French, M., 3-McDonald, T., 4-Boddie, Devin, 5-Hunter, Tyler, 6-Gray, Joshua, 11-Sneed, Cameron, 12-Harris, K., 14-Mullins, Keveon, 20-Frazier, Jamal, 22-Hall, Antonio, 24-Boyd, Maceo, 28-Taylor, Marcus, 36-Whitmore, A., 41-Martin, Jared, 51-Bradley, Jarred, 54-Malone, Jalil, 55-Walker, Zyon, 81-Thornton, M., 98-Anne, Mamadou.

Drive Chart (By Team) (Final) 2018 TSSAA Blue Cross Bowl Oakland vs Whitehaven (Nov 29, 2018 at Cookeville, Tenn.)

			Drive St	tarted		Drive	Consum	ned	
Team	Qtr	Spot	Time	Obtained	Spot	Time	How lost	PI - Yds	TOP
OAKLAN	1st	O50	10:44	Punt	WOO	06:22	*TOUCHDOWN	9 - 50	4:22 .
OAKLAN		W36	06:00	Punt	W40	05:55	Fumble	1 - (4)	0:05
OAKLAN		O30	04:40	Punt	WO1	10:18	Downs	12 - 69	6:22 .
OAKLAN	2nd	W42	09:21	Punt	W12	05:44	*FIELD GOAL	9 - 30	3:37 .
OAKLAN		O33	04:20	Punt	WOO	01:25	*TOUCHDOWN	7 - 67	2:55 .
OAKLAN		027	00:49	Punt	O24	00:00	End of half	2 - (3)	0:49
OAKLAN	3rd	O34	12:00	Kickoff	046	08:27	Interception	7 - 12	3:33
OAKLAN		W49	06:43	Fumble	W14	01:39	*FIELD GOAL	9 - 35	5:04.
OAKLAN		O42	00:02	Punt	WOO	07:53	*TOUCHDOWN	9 - 58	4:09 .
OAKLAN	4th	W22	07:43	Interception	W22	07:21	*FIELD GOAL	4 - 0	0:22
OAKLAN		W23	06:38	Downs	WOO	03:42	*TOUCHDOWN	6 - 23	2:56 .

	1st	2nd	3rd	4th	1st	2nd	
Oakland	Qtr	Qtr	Qtr	Qtr	Half	Half	Total
Time of possession	09:07	09:03	08:39	07:25	18:10	16:04	34:14
3rd down conversions	4-4	1-4	1-4	1-3	5-8	2-7	7-15
Average field position	O48	039	O42	W23	O43	W44	049
4th down conversions	0-0	0-1	1-1	0-0	0-1	1-1	1-2

			Drive St	tarted		Drive	e Ended	Consum	ned
Team	Qtr	Spot	Time	Obtained	Spot	Time	How lost	PI - Yds	TOP
WHAVEN	l 1st	W20	12:00	Kickoff	W21	10:44	Punt	3 - 1	1:16
WHAVEN		W20	06:22	Kickoff	W20	06:00	Punt	3 - 0	0:22
WHAVEN		W40	05:55	Fumble	W49	04:40	Punt	3 - 9	1:15
WHAVEN	l 2nd	WO1	10:18	Downs	80W	09:21	Punt	3 - 7	0:57
WHAVEN		W20	05:44	Kickoff	W27	04:20	Punt	3 - 7	1:24
WHAVEN		W20	01:25	Kickoff	W19	00:49	Punt	3 - (1)	0:36
WHAVEN	l 3rd	W35	12:00	Possession	W35	12:00	Kickoff	0 - 0	0:00
WHAVEN		W46	08:27	Interception	W49	06:43	Fumble	3 - 3	1:44
WHAVEN		W20	01:39	Kickoff	W27	00:02	Punt	6 - 7	1:37
WHAVEN	l 4th	W20	07:53	Kickoff	W20	07:43	Interception	1 - 0	0:10
WHAVEN		W20	07:21	Kickoff	W23	06:38	Downs	4 - 3	0:43
WHAVEN	l	W20	03:42	Kickoff	W48	00:00	End of half	6 - 28	3:42

	1st	2nd	3rd	4th	1st	2nd	
Whitehaven	Qtr	Qtr	Qtr	Qtr	Half	Half	Total
Time of possession	02:53	02:57	03:21	04:35	05:50	07:56	13:46
3rd down conversions	0-3	0-3	1-3	1-2	0-6	2-5	2-11
Average field position	W26	W13	W33	W20	W20	W25	W22
4th down conversions	0-0	0-0	0-0	0-1	0-0	0-1	0-1

Drive Chart (By Quarter) (Final) 2018 TSSAA Blue Cross Bowl Oakland vs Whitehaven (Nov 29, 2018 at Cookeville, Tenn.)

			Drive S	tarted		Driv	e Ended	Consum	ned
Team	Qtr	Spot	Time	Obtained	Spot	Time	How lost	PI - Yds	TOP
WHAVEN	l 1st	W20	12:00	Kickoff	W21	10:44	Punt	3 - 1	1:16
OAKLAN		O50	10:44	Punt	WOO	06:22	*TOUCHDOWN	9 - 50	4:22 .
WHAVEN	J	W20	06:22	Kickoff	W20	06:00	Punt	3 - 0	0:22
OAKLAN		W36	06:00	Punt	W40	05:55	Fumble	1 - (4)	0:05
WHAVEN	J	W40	05:55	Fumble	W49	04:40	Punt	3 - 9	1:15
OAKLAN		O30	04:40	Punt	WO1	10:18	Downs	12 - 69	6:22 .
WHAVEN	l 2nd	WO1	10:18	Downs	W08	09:21	Punt	3 - 7	0:57
OAKLAN		W42	09:21	Punt	W12	05:44	*FIELD GOAL	9 - 30	3:37 .
WHAVEN	J	W20	05:44	Kickoff	W27	04:20	Punt	3 - 7	1:24
OAKLAN		O33	04:20	Punt	WOO	01:25	*TOUCHDOWN	7 - 67	2:55.
WHAVEN	J	W20	01:25	Kickoff	W19	00:49	Punt	3 - (1)	0:36
OAKLAN		027	00:49	Punt	O24	00:00	End of half	2 - (3)	0:49
WHAVEN	√3rd	W35	12:00	Possession	W35	12:00	Kickoff	0 - 0	0:00
OAKLAN		O34	12:00	Kickoff	046	08:27	Interception	7 - 12	3:33
WHAVEN	J	W46	08:27	Interception	W49	06:43	Fumble	3 - 3	1:44
OAKLAN		W49	06:43	Fumble	W14	01:39	*FIELD GOAL	9 - 35	5:04 .
WHAVEN	J	W20	01:39	Kickoff	W27	00:02	Punt	6 - 7	1:37
OAKLAN		O42	00:02	Punt	WOO	07:53	*TOUCHDOWN	9 - 58	4:09 .
WHAVEN	√4th	W20	07:53	Kickoff	W20	07:43	Interception	1 - 0	0:10
OAKLAN		W22	07:43	Interception	W22	07:21	*FIELD GOAL	4 - 0	0:22
WHAVEN	J	W20	07:21	Kickoff	W23	06:38	Downs	4 - 3	0:43
OAKLAN		W23	06:38	Downs	WOO	03:42	*TOUCHDOWN	6 - 23	2:56.
WHAVEN	J	W20	03:42	Kickoff	W48	00:00	End of half	6 - 28	3:42

Play-by-Play Summary (1st quarter) Oakland vs Whitehaven (Nov 29, 2018 at Cookeville, Tenn.)

Captains for Whitehaven: 5, 9, 15, 64 Captains for Oakland: 2,5,63,21

Whitehaven has won the toss and will receive the football. Oakland will defend the south end zone. Taylor, Garrett kickoff 60 yards to the WHAVENO, touchback. 1-10 Whaven 20 Sneed, Cameron rush for no gain to the WHAVEN20 (Willard, Jalyn). 2-10 Whaven 20 Harris, K. sacked for loss of 2 yards to the WHAVEN18 (Anderson, J.; Randolph, Tekoy). 3-12 Whaven 18 Harris, K. pass complete to Mullins, Keveon for 3 yards to the WHAVEN21, out-of-bounds. 4-9 Whaven 21 McDonald, T. punt 29 yards to the 50 yardline, fair catch by Washington, W... 3 plays, 1 yard, 1:16 OAKLAND drive start at 10:44. 1-10 Oakland 50 PENALTY WHAVEN encroachment 5 yards to the WHAVEN45. Whaven 45 Myers, Xavier rush for 9 yards to the WHAVEN36, 1ST DOWN OAKLAND (McDonald, T.). R1 1-10 Whaven 36 Jefferson, J. rush for 2 yards to the WHAVEN34 (Gray, Joshua). 2-8 Whaven 34 Myers, Xavier rush for 2 yards to the WHAVEN32 (Hunter, Tyler; Gray, Joshua). 3-6 Whaven 32 Linnell, Brevin pass complete to Washington, W. for 14 yards to the WHAVEN18, 1ST DOWN P2 OAKLAND (Gray, Joshua). 1-10 Whaven 18 Jefferson, J. rush for 5 yards to the WHAVEN13 (Gray, Joshua; Boyd, Maceo). 2-5 Whaven 13 Myers, Xavier rush for no gain to the WHAVEN13 (French, M.). Whaven 13 PENALTY WHAVEN encroachment (French, M.) 5 yards to the WHAVEN8, 1ST DOWN OAKLAND. Х3 3-5 Whaven 08 Linnell, Brevin rush for 2 yards to the WHAVEN6 (Hunter, Tyler). 2-G Whaven 06 Myers, Xavier rush for 3 yards to the WHAVEN3 (Malone, Jalil). 3-G Whaven 03 Myers, Xavier rush for 3 yards to the WHAVENO, TOUCHDOWN, clock 06:22. Whaven 03 Taylor, Garrett kick attempt good 1-G Oakland 7, Whitehaven 0 9 plays, 50 yards, 4:22 Taylor, Garrett kickoff 60 yards to the WHAVENO, touchback. WHITEHAVEN drive start at 06:22. 1-10 Whaven 20 Harris, K. pass incomplete to Mullins, Keveon. 2-10 Whaven 20 Harris, K. pass incomplete to Mullins, Keveon (Anderson, J.). 3-10 Whaven 20 Harris, K. pass incomplete to Mullins, Keveon. 4-10 Whaven 20 McDonald, T. punt 16 yards to the WHAVEN36, downed. 3 plays, O yards, 0:22 OAKLAND drive start at 06:00. 1-10 Whaven 36 Myers, Xavier rush for loss of 2 yards to the WHAVEN38, fumble by Myers, Xavier recovered by WHAVEN Walker, Zyon at WHAVEN40. 1 play, minus 4 yards, 0:05 WHITEHAVEN drive start at 05:55. 1-10 Whaven 40 Harris, K. pass complete to Mullins, Keveon for 8 yards to the WHAVEN48 (Pannell, Tim). 2-2 Whaven 48 Harris, K. pass complete to Mullins, Keveon for 1 yard to the WHAVEN49 (Goodrich, K.; Moore, Aaron). 3-1 Whaven 49 Sneed, Cameron rush for no gain to the WHAVEN49 (Jefferson, J.; Moore, Aaron). Whaven 49 Timeout Whitehaven, clock 04:49. 4-1 McDonald, T. punt 34 yards to the OAKLAND17, Washington, W. return 13 yards to the Whaven 49 OAKLAND30 (Boyd, Maceo). 3 plays, 9 yards, 1:15 OAKLAND drive start at 04:40. 1-10 Oakland 30 Linnell, Brevin pass complete to Washington, W. for 25 yards to the WHAVEN45, 1ST DOWN PΔ OAKLAND (McDonald, T.). 1-10 Whaven 45 Myers, Xavier rush for 14 yards to the WHAVEN31, 1ST DOWN OAKLAND, out-of-bounds R5 (McDonald, T.). 1-10 Whaven 31 PENALTY OAKLAND false start 5 yards to the WHAVEN36. 1-15 Whaven 36 Myers, Xavier rush for 4 yards to the WHAVEN32 (Eason, Bryson; Hunter, Tyler). 2-11 Whaven 32 Linnell, Brevin pass complete to Jefferson, J. for 10 yards to the WHAVEN22 (McDonald, T.; Hall, Antonio). Whaven 22 Myers, Xavier rush for 5 yards to the WHAVEN17, 1ST DOWN OAKLAND (Eason, Bryson). R6 1-10 Whaven 17 Myers, Xavier rush for 8 yards to the WHAVEN9 (French, M.). 2-2 Whaven 09 Linnell, Brevin pass complete to Randolph, Tekoy for 9 yards to the WHAVENO, clock 01:35, PENALTY OAKLAND ineligible downfield on pass 5 yards to the WHAVEN14, NO PLAY. Whaven 14 Myers, Xavier rush for 6 yards to the WHAVEN8 (French, M.). 2-7 Whaven 08 Myers, Xavier rush for 5 yards to the WHAVEN3, 1ST DOWN OAKLAND (McDonald, T.; Malone, R7 3-1 Whaven 03 Myers, Xavier rush for no gain to the WHAVEN3 (French, M.) 1-G END OF 1st QUARTER: Oakland 7, Whitehaven 0

Play-by-Play Summary (1st quarter) Oakland vs Whitehaven (Nov 29, 2018 at Cookeville, Tenn.)

		Time		1st D	owns	5	Conversi	ons			
Quarter Summary	Score	Poss	R	Р	Χ	Т	3rd 4	4th	Rushing	Passing	Penalties
Oakland	7	09:07	4	2	1	7	2-2	0-0	16-64	3-3-0-49	2-10
Whitehaven	0	02:53	0	0	0	0	0-3	0-0	3-(-2)	3-6-0-12	2-10

Quickie Statistics (1st quarter) Oakland vs Whitehaven (Nov 29, 2018 at Cookeville, Tenn.)

Score

FIRST DOWNS

RUSHES-YARDS (NET)

TOTAL OFFENSE PLAYS-YARDS

PASSING YDS (NET)

Passes Att-Comp-Int

Fumble Returns-Yards

Kickoff Returns-Yards

Punts (Number-Avg)

Fumbles-Lost

06:22

Penalties-Yards

Interception Returns-Yards

Punt Returns-Yards

OAKLAND

7

7

49

0-0 1-13

0-0

0-0

1-1

0-0.0

2-10

16-64

3-3-0

19-113

0

0

3--2

9-10

0-0

0-0

0-0

0-0

0-0

2-10

3-26.3

12 6-3-0

	Possession Time	09:07	02:53	
	Third-Down Conversions	4 of 4	0 of 3	
	Fourth-Down Conversions	0 of 0	0 of 0	
Oakland		Whitehaven		
Rushing	No. Gain Loss Net TD Lg Avg	Rushing	No. Gain Loss Net TD	La Ava
Myers, Xavier Jefferson, J. Linnell, Brevin	13 59 4 55 1 14 4.2 2 7 0 7 0 5 3.5 1 2 0 2 0 2 2.0	Sneed, Cameron Harris, K.	2 0 0 0 0 1 0 2 -2 0	0 0.0 0 -2.0
Passing	C-A-I Yds TD Long Sack	Passing	C-A-I Yds TD Lo	ng Sack
Linnell, Brevin	3-3-0 49 0 25 0	Harris, K.	3-6-0 12 0	8 1
Emmon, Brown	7, 6 26 6	riarrio, re		
Receiving	No. Yards TD Long	Receiving	No. Yards TD Long	1
Washington, W. Jefferson, J.	2 39 0 25 1 10 0 10	Mullins, Keveon	3 12 0 8	
Punting	No. Yds Avg Long In20 TB	Punting	No. Yds Avg Long	
		McDonald, T.	3 79 26.3 34	0 0
Punt Returns Washington, W.	No. Yards TD Long 1 13 0 13	Punt Returns	No. Yards TD Long	_
Kick Returns	No. Yards TD Long	Kick Returns	No. Yards TD Long	_
Tackles	UA-A Total Sacks TFL	Tackles	UA-A Total Sacks	TFL
Willard, Jalyn	1-0 1.0 0.0 0.0	French, M.	4-0 4.0 0.0	0.0
Pannell, Tim	1-0 1.0 0.0 0.0	McDonald, T.	3-2 4.0 0.0	0.0
Moore, Aaron	0-2 1.0 0.0 0.0	Gray, Joshua	2-2 3.0 0.0	0.0
Randolph, Tekoy	0-1 0.5 0.5 0.5	Hunter, Tyler	1-2 2.0 0.0	0.0
Qtr Time	Scoring Play			V-H

OAKLAND - Myers, Xavier 3 yd run (Taylor, Garrett kick), 9-50 4:22

Play-by-Play Summary (2nd quarter) Oakland vs Whitehaven (Nov 29, 2018 at Cookeville, Tenn.)

2-G Whaven 03 Start of 2nd quarter, clock 12:00. Myers, Xavier rush for no gain to the WHAVEN3 (Eason, Bryson; Walker, Zyon). 2-G Whaven 03 3-G Whaven 03 Myers, Xavier rush for 2 yards to the WHAVEN1 (Eason, Bryson; Bradley, Jarred). 4-G Whaven 01 Myers, Xavier rush for no gain to the WHAVEN1 (Eason, Bryson; Gray, Joshua). 12 plays, 69 yards, 6:22 WHITEHAVEN drive start at 10:18. 1-10 Whaven 01 Harris, K. rush for 6 yards to the WHAVEN7 (Goodrich, K.). Whaven 07 PENALTY WHAVEN false start (Hamilton, C.) 3 yards to the WHAVEN4. Whaven 04 Harris, K. pass incomplete to Boddie, Devin. 2-7 Whaven 04 Timeout Whitehaven, clock 09:34. 3-7 Whaven 04 Harris, K. pass complete to Boddie, Devin for 4 yards to the WHAVEN8 (Anderson, D.D.). 3-7 4-3 Whaven 08 McDonald, T. punt 34 yards to the WHAVEN42, fair catch by Washington, W... 3 plays, 7 yards, 0:57 OAKLAND drive start at 09:21. 1-10 Whaven 42 Myers, Xavier rush for 2 yards to the WHAVEN40 (Hunter, Tyler; Boyd, Maceo). 2-8 Whaven 40 Jefferson, J. rush for 25 yards to the WHAVEN15, 1ST DOWN OAKLAND (McDonald, T.). R8 1-10 Whaven 15 Myers, Xavier rush for 2 yards to the WHAVEN13 (Boyd, Maceo). Whaven 13 Jefferson, J. rush for 3 yards to the WHAVEN10 (Eason, Bryson). 3-5 Whaven 10 TEAM rush for loss of 7 yards to the WHAVEN17, fumble by TEAM recovered by OAKLAND Linnell, Brevin at WHAVEN16. 4-11 Whaven 16 Taylor, Garrett field goal attempt from 33 MISSED - wide left,, clock 06:42, PENALTY Χ9 WHAVEN personal foul 8 yards to the WHAVEN8, 1ST DOWN OAKLAND, NO PLAY. Whaven 08 Jefferson, J. rush for loss of 4 yards to the WHAVEN12 (Hunter, Tyler; Hall, Antonio). 2-G Whaven 12 Linnell, Brevin pass incomplete to Randolph, Tekoy (Eason, Bryson). 3-G Whaven 12 Linnell, Brevin pass incomplete to Jefferson, J... Whaven 12 Taylor, Garrett field goal attempt from 29 GOOD, clock 05:44. 4-G Oakland 10, Whitehaven 0 Taylor, Garrett kickoff 59 yards to the WHAVEN1, Mullins, Keveon return to the WHAVEN36 (Sibert, Malik), PENALTY WHAVEN holding off-setting, PENALTY OAKLAND personal foul off-setting, NO PLAY. 9 plays, 30 yards, 3:37 Taylor, Garrett kickoff 60 yards to the WHAVENO, touchback. WHITEHAVEN drive start at 05:44. 1-10 Whaven 20 Harris, K. pass incomplete to Frazier, Mose. 2-10 Whaven 20 Sneed, Cameron rush for 6 yards to the WHAVEN26 (Randolph, Tekoy). Whaven 26 Sneed, Cameron rush for 1 yard to the WHAVEN27 (Moore, Aaron). Whaven 27 McDonald, T. punt 40 yards to the OAKLAND33, fair catch by Washington, W... 3 plays, 7 yards, 1:24 OAKLAND drive start at 04:20. 1-10 Oakland 33 Linnell, Brevin pass complete to Jefferson, J. for 12 yards to the OAKLAND45, 1ST DOWN P10 OAKLAND (Hall, Antonio). 1-10 Oakland 45 Myers, Xavier rush for 19 yards to the WHAVEN36, 1ST DOWN OAKLAND (Boyd, Maceo). R11 1-10 Whaven 36 Wilson, Mookie rush for 20 yards to the WHAVEN16, 1ST DOWN OAKLAND (McDonald, T.). R12 1-10 Whaven 16 Jefferson, J. rush for 11 yards to the WHAVEN5, 1ST DOWN OAKLAND (Hall, Antonio). R13 1-G Whaven 05 Timeout Whitehaven, clock 02:50. 1-G Whaven 05 Wilson, Mookie rush for 3 yards to the WHAVEN2 (Eason, Bryson; McDonald, T.). 2-G Whaven 02 Myers, Xavier rush for 1 yard to the WHAVEN1 (Eason, Bryson; Bradley, Jarred). Wilson, Mookie rush for 1 yard to the WHAVENO, TOUCHDOWN, clock 01:25. Whaven 01 3-G Whaven 03 Taylor, Garrett kick attempt good. 1-G Oakland 17, Whitehaven 0 7 plays, 67 yards, 2:55 Taylor, Garrett kickoff 60 yards to the WHAVENO, touchback. WHITEHAVEN drive start at 01:25. 1-10 Whaven 20 Harris, K. pass incomplete to James, Jeremiah, PENALTY WHAVEN ineligible downfield on pass declined. 2-10 Whaven 20 Harris, K. sacked for loss of 1 yard to the WHAVEN19 (Randolph, Tekoy; Buczynski, Q.). 3-11 Whaven 19 Timeout Oakland, clock 01:11. 3-11 Whaven 19 Harris, K. pass incomplete to Boddie, Devin, QB hurry by Moore, Aaron. 4-11 Whaven 19 McDonald, T. punt 54 yards to the OAKLAND27, downed. 3 plays, minus 1 yard, 0:36 OAKLAND drive start at 00:49. 1-10 Oakland 27 TEAM rush for loss of 2 yards to the OAKLAND25. 2-12 Oakland 25 TEAM rush for loss of 1 yard to the OAKLAND24. End of half, clock 00:00.

2 plays, minus 3 yards, 0:49

Play-by-Play Summary (2nd quarter) Oakland vs Whitehaven (Nov 29, 2018 at Cookeville, Tenn.)

		Time		1st D	owns	5	Convers	sions			
Quarter Summary	Score	Poss	R	Р	Χ	Т	3rd	4th	Rushing	Passing	Penalties
Oakland	10	09:03	4	1	1	6	1-4	0-1	17-76	1-3-0-12	0-0
Whitehaven	0	02:57	0	0	0	0	0-3	0-0	4-12	1-5-0-4	2-11

Quickie Statistics (Halftime) Oakland vs Whitehaven (Nov 29, 2018 at Cookeville, Tenn.)

Score

FIRST DOWNS

RUSHES-YARDS (NET)

TOTAL OFFENSE PLAYS-YARDS

PASSING YDS (NET)

Fumble Returns-Yards

Kickoff Returns-Yards

Punts (Number-Avg)

Fumbles-Lost

Penalties-Yards

Interception Returns-Yards

Punt Returns-Yards

Passes Att-Comp-Int

OAKLAND

17

13

61

0-0

0-0

0-0

2-1

0-0.0

2-10

1-13

33-140

6-4-0

39-201

0

0

7-10

11-4-0

18-26

0-0

0-0

0-0

0-0

0-0

4-21

6-34.5

16

	Possession Time	18:10	05:50	
	Third-Down Conversions	5 of 8	0 of 6	
	Fourth-Down Conversions	0 of 1	0 of 0	
Oakland		Whitehaven		
Rushing	No. Gain Loss Net TD Lg Avg	Rushing	No. Gain Loss Net TD	Lg Avg
Myers, Xavier	20 85 4 81 1 19 4.1	Sneed, Cameron	4 7 0 7 0	
Jefferson, J.	6 46 4 42 0 25 7.0	Harris, K.	3 6 3 3 0	6 1.0
Wilson, Mookie	3 24 0 24 1 20 8.0			
Linnell, Brevin	1 2 0 2 0 2 2.0			
Passing	C-A-I Yds TD Long Sack	Passing	C-A-I Yds TD Lo	
Linnell, Brevin	4-6-0 61 0 25 0	Harris, K.	4-11-0 16 0	8 2
Receiving	No. Yards TD Long	Receiving	No. Yards TD Lon	<u>g</u>
Washington, W.	2 39 0 25	Mullins, Keveon		8
Jefferson, J.	2 22 0 12	Boddie, Devin	1 4 0	4
<u>Punting</u>	No. Yds Avg Long In20 TB	Punting	No. Yds Avg Long	
Punting	No. Yds Avg Long In20 TB	Punting McDonald, T.	No. Yds Avg Long 6 207 34.5 54	1n20 TB 0 0
Punt Returns	No. Yards TD Long			0 0
	<u> </u>	McDonald, T.	6 207 34.5 54	0 0
Punt Returns Washington, W.	No. Yards TD Long	McDonald, T. Punt Returns	6 207 34.5 54 No. Yards TD Long	<u>0</u>
Punt Returns	No. Yards TD Long 1 13 0 13 No. Yards TD Long	McDonald, T. Punt Returns Kick Returns	6 207 34.5 54 No. Yards TD Long No. Yards TD Long	0 0 g
Punt Returns Washington, W. Kick Returns Tackles	No. Yards TD Long 1 13 0 13 No. Yards TD Long UA-A Total Sacks TFL	McDonald, T. Punt Returns Kick Returns Tackles	6 207 34.5 54 No. Yards TD Long No. Yards TD Long UA-A Total Sacks	0 0 9. 9. TFL
Punt Returns Washington, W. Kick Returns Tackles Moore, Aaron	No. Yards TD Long 1 13 0 13 No. Yards TD Long UA-A Total Sacks TFL 1-2 2.0 0.0 0.0	McDonald, T. Punt Returns Kick Returns Tackles McDonald, T.	6 207 34.5 54 No. Yards TD Long No. Yards TD Long UA-A Total Sacks 5-3 6.5 0.0	0 0 9 9 TFL 0.0
Punt Returns Washington, W. Kick Returns Tackles Moore, Aaron Randolph, Tekoy	No. Yards TD Long 1 13 0 13 No. Yards TD Long UA-A Total Sacks TFL 1-2 2.0 0.0 0.0 1-2 2.0 1.0 1.0	McDonald, T. Punt Returns Kick Returns Tackles McDonald, T. Eason, Bryson	6 207 34.5 54 No. Yards TD Long No. Yards TD Long UA-A Total Sacks 5-3 6.5 0.0 2-6 5.0 0.0	0 0 9 9 TFL 0.0 0.0
Punt Returns Washington, W. Kick Returns Tackles Moore, Aaron Randolph, Tekoy Goodrich, K.	No. Yards TD Long 1 13 0 13 No. Yards TD Long UA-A Total Sacks TFL 1-2 2.0 0.0 0.0 1-2 2.0 1.0 1.0 1-1 1.5 0.0 0.0	McDonald, T. Punt Returns Kick Returns Tackles McDonald, T. Eason, Bryson French, M.	6 207 34.5 54 No. Yards TD Long No. Yards TD Long UA-A Total Sacks 5-3 6.5 0.0 2-6 5.0 0.0 4-0 4.0 0.0	0 0 9 9 TFL 0.0 0.0 0.0
Punt Returns Washington, W. Kick Returns Tackles Moore, Aaron Randolph, Tekoy	No. Yards TD Long 1 13 0 13 No. Yards TD Long UA-A Total Sacks TFL 1-2 2.0 0.0 0.0 1-2 2.0 1.0 1.0	McDonald, T. Punt Returns Kick Returns Tackles McDonald, T. Eason, Bryson	6 207 34.5 54 No. Yards TD Long No. Yards TD Long UA-A Total Sacks 5-3 6.5 0.0 2-6 5.0 0.0	0 0 9 9 TFL 0.0 0.0
Punt Returns Washington, W. Kick Returns Tackles Moore, Aaron Randolph, Tekoy Goodrich, K.	No. Yards TD Long 1 13 0 13 No. Yards TD Long UA-A Total Sacks TFL 1-2 2.0 0.0 0.0 1-2 2.0 1.0 1.0 1-1 1.5 0.0 0.0 1-0 1.0 0.0 0.0 Scoring Play	McDonald, T. Punt Returns Kick Returns Tackles McDonald, T. Eason, Bryson French, M. Boyd, Maceo	6 207 34.5 54 No. Yards TD Long No. Yards TD Long UA-A Total Sacks 5-3 6.5 0.0 2-6 5.0 0.0 4-0 4.0 0.0 3-2 4.0 0.0	0 0 9 TFL 0.0 0.0 0.0 0.0 V-H
Punt Returns Washington, W. Kick Returns Tackles Moore, Aaron Randolph, Tekoy Goodrich, K. Pannell, Tim Otr Time 1st 06:22	No. Yards TD Long 1 13 0 13 No. Yards TD Long UA-A Total Sacks TFL 1-2 2.0 0.0 0.0 1-2 2.0 1.0 1.0 1-1 1.5 0.0 0.0 1-0 1.0 0.0 0.0 Scoring Play OAKLAND - Myers, Xavier 3 yd run (Tay	McDonald, T. Punt Returns Kick Returns Tackles McDonald, T. Eason, Bryson French, M. Boyd, Maceo	6 207 34.5 54 No. Yards TD Long No. Yards TD Long UA-A Total Sacks 5-3 6.5 0.0 2-6 5.0 0.0 4-0 4.0 0.0 3-2 4.0 0.0	0 0 9 TFL 0.0 0.0 0.0 0.0 V-H 7 - 0
Punt Returns Washington, W. Kick Returns Tackles Moore, Aaron Randolph, Tekoy Goodrich, K. Pannell, Tim	No. Yards TD Long 1 13 0 13 No. Yards TD Long UA-A Total Sacks TFL 1-2 2.0 0.0 0.0 1-2 2.0 1.0 1.0 1-1 1.5 0.0 0.0 1-0 1.0 0.0 0.0 Scoring Play	McDonald, T. Punt Returns Kick Returns Tackles McDonald, T. Eason, Bryson French, M. Boyd, Maceo Vlor, Garrett kick), 9- goal, 9-30 3:37	6 207 34.5 54 No. Yards TD Long No. Yards TD Long UA-A Total Sacks 5-3 6.5 0.0 2-6 5.0 0.0 4-0 4.0 0.0 3-2 4.0 0.0	0 0 9 TFL 0.0 0.0 0.0 0.0 V-H

Play-by-Play Summary (3rd quarter) Oakland vs Whitehaven (Nov 29, 2018 at Cookeville, Tenn.)

Start of 3rd quarter, clock 12:00.

3-13 Oakland 24 Change of possession, WHAVEN ball on WHAVEN35, 1st and 10.

WHITEHAVEN drive start at 12:00.

Anne, Mamadou kickoff 56 yards to the OAKLAND9, Washington, W. return 25 yards to the OAKLAND34 (Hall, Antonio).

OAKLAND drive start at 12:00.

- 1-10 Oakland 34 Wilson, Mookie rush for 3 yards to the OAKLAND37 (Eason, Bryson; Walker, Zyon).
- 2-7 Oakland 37 Myers, Xavier rush for 6 yards to the OAKLAND43 (Gray, Joshua).
- 3-1 Oakland 43 Linnell, Brevin rush for 3 yards to the OAKLAND46, 1ST DOWN OAKLAND (French, M.; Whitmore, R14 A.).
- 1-10 Oakland 46 Jefferson, J. rush for 13 yards to the WHAVEN41, 1ST DOWN OAKLAND (Hall, Antonio).
- 1-10 Whaven 41 Myers, Xavier rush for loss of 2 yards to the WHAVEN43 (French, M.).
- 2-12 Whaven 43 PENALTY OAKLAND false start (Randolph, Tekoy) 5 yards to the WHAVEN48.
- 2-17 Whaven 48 Linnell, Brevin sacked for loss of 6 yards to the OAKLAND46 (Whitmore, A.).
- 3-23 Oakland 46 Linnell, Brevin pass intercepted by Frazier, Jamal at the WHAVEN37, Hunter, Tyler return 9 yards to the WHAVEN46 (Myers, Xavier).

7 plays, 12 yards, 3:33

WHITEHAVEN drive start at 08:27.

- 1-10 Whaven 46 Sneed, Cameron rush for 7 yards to the OAKLAND47 (Goodrich, K.).
- 2-3 Oakland 47 Sneed, Cameron rush for 4 yards to the OAKLAND43 (Buczynski, Q.; Moore, Aaron), PENALTY WHAVEN holding 9 yards to the WHAVEN44, NO PLAY.
- 2-12 Whaven 44 Sneed, Cameron rush for 2 yards to the WHAVEN46 (Jefferson, J.).
- 3-10 Whaven 46 Harris, K. pass complete to Boddie, Devin for 2 yards to the WHAVEN48, fumble forced by Randolph, Tekoy, fumble by Boddie, Devin recovered by OAKLAND TEAM at WHAVEN49.

3 plays, 3 yards, 1:44

OAKLAND drive start at 06:43.

- 1-10 Whaven 49 Timeout Whitehaven, clock 06:43.
- 1-10 Whaven 49 Wilson, Mookie rush for 14 yards to the WHAVEN35, 1ST DOWN OAKLAND (Eason, Bryson; McDonald, T.).
- R16

R17

R15

- 1-10 Whaven 35 Jefferson, J. rush for 4 yards to the WHAVEN31 (Gray, Joshua).
- 2-6 Whaven 31 Wilson, Mookie rush for 2 yards to the WHAVEN29 (Hunter, Tyler).
- 3-4 Whaven 29 Myers, Xavier rush for 3 yards to the WHAVEN26 (French, M.; Gray, Joshua).
- 4-1 Whaven 26 Timeout Oakland, clock 03:52.
- 4-1 Whaven 26 Jefferson, J. rush for 6 yards to the WHAVEN20, 1ST DOWN OAKLAND (McDonald, T.).
- 1-10 Whaven 20 Jefferson, J. rush for loss of 1 yard to the WHAVEN21 (French, M.; Gray, Joshua).
- 2-11 Whaven 21 Wilson, Mookie rush for 7 yards to the WHAVEN14 (Gray, Joshua).
- 3-4 Whaven 14 Myers, Xavier rush for no gain to the WHAVEN14 (Eason, Bryson; Whitmore, A.).
- 4-4 Whaven 14 Taylor, Garrett field goal attempt from 31 GOOD, clock 01:39.

Oakland 20, Whitehaven 0

9 plays, 35 yards, 5:04

Taylor, Garrett kickoff 60 yards to the WHAVENO, touchback.

WHITEHAVEN drive start at 01:39.

- 1-10 Whaven 20 Sneed, Cameron rush for 3 yards to the WHAVEN23 (Jefferson, J.; Willard, Jalyn).
- 2-7 Whaven 23 Harris, K. pass complete to Boddie, Devin for no gain to the WHAVEN23 (Anderson, J.; Pannell, Tim).
- 3-7 Whaven 23 Harris, K. pass complete to Boddie, Devin for 9 yards to the WHAVEN32, 1ST DOWN WHAVEN P1 (Willis, Eddie).
- 1-10 Whaven 32 PENALTY WHAVEN false start (James, Jeremiah) 5 yards to the WHAVEN27.
- 1-15 Whaven 27 Harris, K. pass incomplete to Sneed, Cameron (Randolph, Tekoy).
- 2-15 Whaven 27 Harris, K. pass incomplete to Exom, Joshua.
- 3-15 Whaven 27 Harris, K. pass incomplete to Exom, Joshua, QB hurry by Goodrich, K., QB hurry by Moore, Aaron.
- 4-15 Whaven 27 McDonald, T. punt 31 yards to the OAKLAND42, downed.

6 plays, 7 yards, 1:37

OAKLAND drive start at 00:02.

1-10 Oakland 42 Myers, Xavier rush for 1 yard to the OAKLAND43 (Gray, Joshua).

END OF 3rd QUARTER: Oakland 20, Whitehaven 0

		Time		1st D	owns	5	Convers	sions			
Quarter Summary	Score	Poss	R	Р	Χ	Т	3rd	4th	Rushing	Passing	Penalties
Oakland	3	08:39	4	0	0	4	1-4	1-1	15-53	0-1-1-0	1-5
Whitehaven	0	03:21	0	1	0	1	1-3	0-0	3-12	3-6-0-12	2-14

Quickie Statistics (3rd quarter) Oakland vs Whitehaven (Nov 29, 2018 at Cookeville, Tenn.)

Score

FIRST DOWNS

RUSHES-YARDS (NET)

TOTAL OFFENSE PLAYS-YARDS

PASSING YDS (NET)

Passes Att-Comp-Int

Fumble Returns-Yards

Kickoff Returns-Yards

Punts (Number-Avg)

Fumbles-Lost

Interception Returns-Yards

Punt Returns-Yards

OAKLAND

20

17

61

0-0

1-13

1-25

0-0

2-1

0-0.0

48-193

7-4-1

55-254

0

1

28

10-22

17-7-0

27-50

0-0

0-0

0-0

1-9

1-1

7-34.0

	Penalties-Yards	3-15	6-35	
	Possession Time	26:49	09:11	
	Third-Down Conversions	6 of 12	1 of 9	
	Fourth-Down Conversions	1 of 2	0 of 0	
Oakland		Whitehaven		
Rushing	No. Gain Loss Net TD Lg Avg	Rushing	No. Gain Loss Net TI	D Lg Avg
Myers, Xavier	25 95 6 89 1 19 3.6	Sneed, Cameron		0 7 2.7
Jefferson, J. Wilson, Mookie	10 69 5 64 0 25 6.4 7 50 0 50 1 20 7.1	Harris, K.	3 6 3 3	0 6 1.0
Linnell, Brevin	3 5 6 -1 0 3 -0.3			
LITTIEII, DIEVITI	3 3 0 -1 0 3 -0.3			
Passing	C-A-I Yds TD Long Sack	Passing	C-A-I Yds TD L 7-17-0 28 0	ong Sack
Linnell, Brevin	4-7-1 61 0 25 1	Harris, K.	7-17-0 28 0	9 2
Receiving	No. Yards TD Long	Receiving	No. Yards TD Lor	na
Washington, W.	2 39 0 25	Boddie, Devin	4 16 0	9
Jefferson, J.	2 22 0 12	Mullins, Keveon	3 12 0	8
Dunting	No. Yds Ava Long In20 TB	Dunting	No Vds Ava Long	In2O TP
Punting	No. Yds Avg Long In20 TB	<u>Punting</u> McDonald, T.	No. Yds Avg Long 7 238 34.0 54	
Punt Returns	No. Yards TD Long	Punt Returns	No. Yards TD Lor	<u>ng</u>
Washington, W.	1 13 0 13			
Kick Returns	No. Yards TD Long	Kick Returns	No. Yards TD Lor	na
Washington, W.	1 25 0 25	THOR HOLDING	140. 14143 12 201	<u>.9</u>
Tackles Randolph, Tekoy	<u>UA-A Total Sacks TFL</u> 2-2 3.0 1.0 1.0	Tackles Gray, Joshua	UA-A Total Sacks 6-5 8.5 0.0	TFL_ 0.5
Goodrich, K.	2-2 3.0 1.0 1.0 2-1 2.5 0.0 0.0	McDonald, T.	6-5 8.5 0.0 6-4 8.0 0.0	0.5
Jefferson, J.	1-2 2.0 0.0 0.0	French, M.	5-3 6.5 0.0	1.5
Moore, Aaron	1-2 2.0 0.0 0.0	Eason, Bryson	2-9 6.5 0.0	0.0
		. 3		
Otr Time	Scoring Play			V-H
1st 06:22	OAKLAND - Myers, Xavier 3 yd run (Tay		-50 4:22	7 - 0
1st 06:22 2nd 05:44	OAKLAND - Myers, Xavier 3 yd run (Tay OAKLAND - Taylor, Garrett 29 yd field g	joal, 9-30 3:37		7 - 0 10 - 0
1st 06:22	OAKLAND - Myers, Xavier 3 yd run (Tay	joal, 9-30 3:37 aylor, Garrett kick),		7 - 0

Play-by-Play Summary (4th quarter) Oakland vs Whitehaven (Nov 29, 2018 at Cookeville, Tenn.)

2-9		Start of 4th quarter, clock 12:00.	
2-9 3-2		Washington, W. rush for 7 yards to the 50 yardline (Gray, Joshua). Myers, Xavier rush for 7 yards to the WHAVEN43, 1ST DOWN OAKLAND (French, M.; Gray,	R18
1-10	Whaven 43	Joshua). Linnell, Brevin pass complete to Washington, W. for 9 yards to the WHAVEN34 (Boddie,	
2-1	Whaven 34	Devin). Linnell, Brevin pass complete to Myers, Xavier for 9 yards to the WHAVEN25, 1ST DOWN	P19
		OAKLAND (French, M.; Gray, Joshua).	
		Linnell, Brevin pass complete to Jefferson, J. for 2 yards to the WHAVEN23 (McDonald, T.). PENALTY WHAVEN personal foul 12 yards to the WHAVEN11, 1ST DOWN OAKLAND.	X20
	Whaven 11	Myers, Xavier rush for 2 yards to the WHAVEN9 (French, M.).	
2-8	Whaven 09	Linnell, Brevin pass incomplete to Randolph, Tekoy, PENALTY WHAVEN pass interference 5 yards to the WHAVEN4, NO PLAY.	
2-3		Wilson, Mookie rush for 3 yards to the WHAVEN1, 1ST DOWN OAKLAND (Eason, Bryson).	R21
1-G	Whaven 01	Linnell, Brevin rush for no gain to the WHAVEN1, fumble by Linnell, Brevin recovered by OAKLAND Cantrell, C. at WHAVEN0, TOUCHDOWN, clock 07:53.	
1-G	Whaven 03	Taylor, Garrett kick attempt good.	
		Oakland 27, Whitehaven 0	
		9 plays, 58 yards, 4:09	
\	IIIAN/ENI alada a	Taylor, Garrett kickoff 60 yards to the WHAVENO, touchback.	
		e start at 07:53.	
	i-io whaven	1 20 Harris, K. pass intercepted by Buczynski, Q. at the WHAVEN32, Buczynski, Q. return 10 yards to the WHAVEN22 (Sneed, Cameron).	
		1 play, 0 yards, 0:10	
	ND drive sta	nrt at 07:43.	
		Wilson, Mookie pass incomplete.	
		Linnell, Brevin pass incomplete to Washington, W.	
		Linnell, Brevin pass incomplete to Washington, W Taylor, Garrett field goal attempt from 39 GOOD, clock 07:21.	
4-10	Wilavell 22	Oakland 30, Whitehaven 0	
		4 plays, 0 yards, 0:22	
		Taylor, Garrett kickoff 60 yards to the WHAVENO, touchback.	
WHITE	HAVEN drive	e start at 07:21.	
		20 Sneed, Cameron rush for 3 yards to the WHAVEN23 (Randolph, Tekoy; Pannell, Tim).	
		1 23 Harris, K. pass incomplete to Boddie, Devin.	
		n 23 Harris, K. pass incomplete to Exom, Joshua. n 23 Harris, K. pass incomplete to Exom, Joshua (Jefferson, J.).	
	+ / WildVell	4 plays, 3 yards, 0:43	
OAKLA	ND drive sta		
1-10	Whaven 23	Myers, Xavier rush for 8 yards to the WHAVEN15 (Eason, Bryson).	
		Myers, Xavier rush for 1 yard to the WHAVEN14 (Hall, Antonio; Malone, Jalil).	
3-1	Whaven 14	Washington, W. rush for 1 yard to the WHAVEN13, out-of-bounds (Gray, Joshua), PENALTY OAKLAND holding 10 yards to the WHAVEN23.	
3_10	Whaven 23		
		Linnell, Brevin pass complete to Jefferson, J. for 7 yards to the WHAVEN16 (Thornton,	
		M.), QB hurry by Bradley, Jarred.	
4-3		PENALTY WHAVEN encroachment 5 yards to the WHAVEN11, 1ST DOWN OAKLAND.	X22
	Whaven 11	Linnell, Brevin pass complete to Jefferson, J. for 9 yards to the WHAVEN2 (Eason, Bryson).	
2-1 2-1		Timeout Oakland, clock 03:45. Jefferson, J. rush for 2 yards to the WHAVENO, 1ST DOWN OAKLAND, TOUCHDOWN, clock 03:42.	R23
1-G		Taylor, Garrett kick attempt good.	K23
		Oakland 37, Whitehaven 0	
		6 plays, 23 yards, 2:56	
\		Taylor, Garrett kickoff 60 yards to the WHAVENO, touchback.	
		e start at 03:42. I 20 Taylor, Marcus rush for 3 yards to the WHAVEN23 (Ellis, Ethan).	
	2-7 Whaven		
		23 Taylor, Marcus rush for 16 yards to the WHAVEN39, 1ST DOWN WHAVEN (Anderson, D.D.; Moore,	R2
	1-10 Whaven	Aaron). 139 Harris, K. pass incomplete to Frazier, Mose (Washington, W.).	
	2-10 Whaven		R3
-		by Taylor, Marcus recovered by WHAVEN James, Jeremiah at WHAVEN49, 1ST DOWN WHAVEN.	
•	1-10 Whaven	Martin, Jared rush for loss of 1 yard to the WHAVEN48 (Moore, Aaron; Thorpe, Cassius).	
		End of game, clock 00:00.	
		6 plays, 28 yards, 3:42	

6 plays, 28 yards, 3:42 FINAL SCORE: Oakland 37, Whitehaven 0

Play-by-Play Summary (4th quarter) Oakland vs Whitehaven (Nov 29, 2018 at Cookeville, Tenn.)

		Time		1st D	owns	6	Conver	sions			
Quarter Summary	Score	Poss	R	Р	Χ	Т	3rd	4th	Rushing	Passing	Penalties
Oakland	17	07:25	3	1	2	6	1-3	0-0	9-32	5-8-0-36	1-10
Whitehaven	0	04:35	2	0	0	2	1-2	0-1	5-31	0-6-1-0	3-22

Quickie Statistics (4th quarter) Oakland vs Whitehaven (Nov 29, 2018 at Cookeville, Tenn.)

Score

FIRST DOWNS

RUSHES-YARDS (NET)

TOTAL OFFENSE PLAYS-YARDS

PASSING YDS (NET)

Fumble Returns-Yards

Kickoff Returns-Yards

Interception Returns-Yards

Punt Returns-Yards

Passes Att-Comp-Int

OAKLAND

37

23

97

0-0

1-13

1-25

1-10

57-225

15-9-1

72-322

0 3

28

15-53

23-7-1

38-81

0-0

0-0

0-0

1-9

Penalties-Yards 4-25 9-	2-1 -57 : 46 ⁻ 11
Penalties-Yards 4-25 9- Possession Time 34:14 13: Third-Down Conversions 7 of 15 2 of	-57 : 46 ⁻ 11
Possession Time 34:14 13: Third-Down Conversions 7 of 15 2 of	: 46 ⁻ 11
Possession Time 34:14 13: Third-Down Conversions 7 of 15 2 of	: 46 ⁻ 11
Third-Down Conversions 7 of 15 2 of	11
Fourtif-Down Conversions 1 of 2 of C	
	OI I
Oakland Whitehaven	
Rushing No. Gain Loss Net TD Lg Avg Rushing No. Ga	ain Loss Net TD Lg Avg
	29 0 29 0 16 9.7
Jefferson, J. 11 71 5 66 1 25 6.0 Sneed, Cameron 8	22 0 22 0 7 2.8
Wilson, Mookie 8 53 0 53 1 20 6.6 Harris, K. 3	6 3 3 0 6 1.0
Washington, W. 2 8 0 8 0 7 4.0 Martin, Jared 1	0 1 -1 0 0 -1.0
Tradinington, TV. 2 0 0 0 7 1.0 Martin, saroa 1	
Passing C-A-I Yds TD Long Sack Passing C-A-	-I Yds TD Long Sack
Linnell, Brevin 9-14-1 97 0 25 1 Harris, K. 7-23	3-1 28 0 9 2
Wilson, Mookie 0-1-0 0 0 0	
Receiving No. Yards TD Long Receiving No. Y	Yards TD Long
Jefferson, J. 5 40 0 12 Boddie, Devin 4	16 0 9
Washington, W. 3 48 0 25 Mullins, Keveon 3	
	12 0 8
Myers, Xavier 1 9 0 9	
Myers, Xavier 1 9 0 9	12 0 8
Myers, Xavier 1 9 0 9 Punting No. Yds Avg Long In20 TB Punting No. Yds	12 0 8 Yds Avg Long In20 TB
Myers, Xavier 1 9 0 9 Punting No. Yds Avg Long In20 TB Punting No. Yds	12 0 8 Yds Avg Long In20 TB
Myers, Xavier 1 9 0 9 Punting No. Yds Avg Long In20 TB Punting No. McDonald, T. 7	12 0 8 Yds Avg Long In20 TB 238 34.0 54 0 0
Myers, Xavier 1 9 0 9 Punting No. Yds Avg Long In20 TB Punting No. Yds Avg Long In20 TB Punting No. Yards TD Long Punt Returns No. Yards No.	12 0 8 Yds Avg Long In20 TB
Myers, Xavier 1 9 0 9 Punting No. Yds Avg Long In20 TB Punting No. McDonald, T. 7	12 0 8 Yds Avg Long In20 TB 238 34.0 54 0 0
Myers, Xavier 1 9 0 9 Punting No. Yds Avg Long In20 TB Punting No. Yds Avg Long In20 TB Punting No. Yds McDonald, T. 7 Punt Returns No. Yards TD Long Punt Returns No. Yds No. Yards TD Long Kick Returns No. Yds No. Yards TD Long Kick Returns No. Yds No.	12 0 8 Yds Avg Long In20 TB 238 34.0 54 0 0
Myers, Xavier 1 9 0 9 Punting No. Yds Avg Long In20 TB Punting No. Yds Avg Long In20 TB McDonald, T. 7 Punt Returns No. Yards TD Long Punt Returns No. Yards No. Yar	12 0 8 <u>Yds Avg Long In20 TB</u> 238 34.0 54 0 0 <u>Yards TD Long</u>
Myers, Xavier 1 9 0 9 Punting No. Yds Avg Long In20 TB Punting No. Yds Avg Long In20 TB Punting McDonald, T. 7 Punt Returns No. Yards TD Long Punt Returns No. Yds No. Yards TD Long Washington, W. 1 13 0 13 Kick Returns No. Yards TD Long Kick Returns No. Yds N	12 0 8 <u>Yds Avg Long In20 TB</u> 238 34.0 54 0 0 <u>Yards TD Long</u> <u>Yards TD Long</u>
Myers, Xavier 1 9 0 9 Punting No. Yds Avg Long In20 TB Punting No. Yds Avg Long In20 TB Punting McDonald, T. 7 Punt Returns No. Yards TD Long Punt Returns No. Yards No. Yards TD Long Washington, W. 1 13 0 13 Kick Returns No. Yards TD Long Kick Returns No. Yards No. Yards TD Long Washington, W. 1 25 0 25 Tackles UA-A Total Sacks TFL Tackles UA-A	12 0 8 Yds Avg Long In20 TB 238 34.0 54 0 0 Yards TD Long Yards TD Long Total Sacks TFL
Myers, Xavier 1 9 0 9 Punting No. Yds Avg Long In20 TB Punting No. Yards TD McDonald, T. 7 Punt Returns No. Yards TD Long Punt Returns No. Yards Yards No. Yards Yards Yards Yards Yards Yards Yards Yards Yards Yar	12 0 8 Yds Avg Long In20 TB 238 34.0 54 0 0 Yards TD Long Yards TD Long Total Sacks TFL 11.5 0.0 0.5
Myers, Xavier 1 9 0 9 Punting No. Yds Avg Long Punting No. No. Punt Returns No. Yards TD Long Punt Returns No. No. Washington, W. 1 13 0 13 Kick Returns No. Yards TD Long Kick Returns No. Washington, W. 1 25 0 25 Xick Returns No. No. Tackles UA-A Total Sacks TFL Tackles UA-A Randolph, Tekoy 2-3 3.5 1.0 1.0 Gray, Joshua 8-7 Jefferson, J. 2-2 3.0 0.0 0.0 Eason, Bryson 5-9	Yds Avg Long In20 TB 238 34.0 54 0 0 Yards TD Long Yards TD Long Total Sacks TFL 11.5 0.0 0.5 9.5 0.0 0.0
Myers, Xavier 1 9 0 9 Punting No. Yds Avg Long In20 TB Punting No. Yo. Yo. <t< td=""><td>Yds Avg Long In20 TB 238 34.0 54 0 0 Yards TD Long Yards TD Long Total Sacks TFL 11.5 0.0 0.5 9.5 0.0 0.0 9.0 0.0 0.0</td></t<>	Yds Avg Long In20 TB 238 34.0 54 0 0 Yards TD Long Yards TD Long Total Sacks TFL 11.5 0.0 0.5 9.5 0.0 0.0 9.0 0.0 0.0
Myers, Xavier 1 9 0 9 Punting No. Yds Avg Long Punting No. No. Punt Returns No. Yards TD Long Punt Returns No. No. Washington, W. 1 13 0 13 Kick Returns No. Yards TD Long Kick Returns No. Washington, W. 1 25 0 25 Xick Returns No. No. Tackles UA-A Total Sacks TFL Tackles UA-A Randolph, Tekoy 2-3 3.5 1.0 1.0 Gray, Joshua 8-7 Jefferson, J. 2-2 3.0 0.0 0.0 Eason, Bryson 5-9	Yds Avg Long In20 TB 238 34.0 54 0 0 Yards TD Long Yards TD Long Total Sacks TFL 11.5 0.0 0.5 9.5 0.0 0.0
Myers, Xavier 1 9 0 9 Punting No. Yds Avg Long In 20 TB Punting No. Yo. <	Yds Avg Long In20 TB 238 34.0 54 0 0 Yards TD Long Yards TD Long Total Sacks TFL 11.5 0.0 0.5 9.5 0.0 0.0 9.0 0.0 0.0 8.5 0.0 1.5
Myers, Xavier 1 9 0 9 Punting No. Yds Avg Long In20 TB Punting McDonald, T. No. Punt Returns No. Yards TD Long Long Long Long Long Long Long Long	Yds Avg Long In20 TB 238 34.0 54 0 0 Yards TD Long Yards TD Long Total Sacks TFL 11.5 0.0 0.5 9.5 0.0 0.0 9.0 0.0 0.0 8.5 0.0 1.5 V-H
Myers, Xavier 1 9 0 9 Punting No. Yds Avg Long Punting No. Punt Returns No. Yards TD Long Punt Returns No. Washington, W. 1 13 0 13 Kick Returns No. Yards TD Long Washington, W. 1 25 0 25 Tackles UA-A Total Sacks TFL Tackles UA-A Randolph, Tekoy 2-3 3.5 1.0 1.0 Gray, Joshua 8-7 Jefferson, J. 2-2 3.0 0.0 0.0 Eason, Bryson 5-9 Moore, Aaron 1-4 3.0 0.0 0.5 McDonald, T. 7-4 Goodrich, K. 2-1 2.5 0.0 0.0 French, M. 6-5	Yds Avg Long In20 TB 238 34.0 54 0 0 Yards TD Long Yards TD Long Total Sacks TFL 11.5 0.0 0.5 9.5 0.0 0.0 9.0 0.0 0.0 8.5 0.0 1.5
Myers, Xavier 1 9 0 9 Punting No. Yds Avg Long In20 TB Punting No. Yo. Punt Returns No. Yards TD Long Punt Returns No. Yards TD Long Washington, W. No. Yards TD Long Kick Returns No. Yards TD Long Kick Returns No. Yards Yards TD Long Long Kick Returns No. Yards	Yds Avg Long In20 TB 238 34.0 54 0 0 Yards TD Long Yards TD Long Yards TD Long Total Sacks TFL 11.5 0.0 0.5 9.5 0.0 0.0 9.0 0.0 0.0 8.5 0.0 1.5 Y-H 7 - 0 10 - 0 10 - 0
Myers, Xavier 1 9 0 9 Punting No. Yds Avg Long In20 TB Punting No. Yards TD Long McDonald, T. 7 Punt Returns No. Yards TD Long Punt Returns No. Yards Washington, W. 1 13 0 13 Xick Returns No. Yards TD Long Long Kick Returns No. Yards Yards TD Long Long Kick Returns No. Yards	Yds Avg Long In20 TB 238 34.0 54 0 0 Yards TD Long Yards TD Long Total Sacks TFL 11.5 0.0 0.5 9.5 0.0 0.0 9.0 0.0 0.0 8.5 0.0 1.5 V-H 10 - 0 55 17 - 0
Myers, Xavier 1 9 0 9 Punting No. Yds Avg Long Punting No. Punt Returns No. Yards TD Long Punt Returns No. Washington, W. 1 13 0 13 Kick Returns No. Yards TD Long Washington, W. 1 25 0 25 Tackles UA-A Total Sacks TFL Tackles UA-A Randolph, Tekoy 2-3 3.5 1.0 1.0 Gray, Joshua 8-7 Jefferson, J. 2-2 3.0 0.0 0.0 Eason, Bryson 5-9 Moore, Aaron 1-4 3.0 0.0 0.5 McDonald, T. 7-4 Goodrich, K. 2-1 2.5 0.0 0.0 French, M. 6-5 Otr Time Scoring Play Scoring Play Total Good, Garrett kick, Garrett kic	Yds Avg Long In20 TB 238 34.0 54 0 0 Yards TD Long Yards TD Long Total Sacks TFL 11.5 0.0 0.5 9.5 0.0 0.0 9.0 0.0 0.0 8.5 0.0 1.5 V-H 2 7 - 0 10 - 0 35 17 - 0 20 - 0
Myers, Xavier 1 9 0 9 Punting No. Yds Avg Long In 20 TB Punting No. Yo. <	Yds Avg Long In20 TB 238 34.0 54 0 0 Yards TD Long Yards TD Long Total Sacks TFL 11.5 0.0 0.5 9.5 0.0 0.0 9.0 0.0 0.0 8.5 0.0 1.5 V-H 2 7 - 0 10 - 0 35 17 - 0 20 - 0 9-58 4:09 27 - 0
Myers, Xavier 1 9 0 9 Punting No. Yds Avg Long Punting No. Punt Returns No. Yards TD Long Punt Returns No. Washington, W. 1 13 0 13 Kick Returns No. Yards TD Long Washington, W. 1 25 0 25 Tackles UA-A Total Sacks TFL Tackles UA-A Randolph, Tekoy 2-3 3.5 1.0 1.0 Gray, Joshua 8-7 Jefferson, J. 2-2 3.0 0.0 0.0 Eason, Bryson 5-9 Moore, Aaron 1-4 3.0 0.0 0.5 McDonald, T. 7-4 Goodrich, K. 2-1 2.5 0.0 0.0 French, M. 6-5 Otr Time Scoring Play Scoring Play Total Good, Garrett kick, Garrett kic	Yds Avg Long In20 TB 238 34.0 54 0 0 Yards TD Long Yards TD Long Total Sacks TFL 11.5 0.0 0.5 9.5 0.0 0.0 9.0 0.0 0.0 8.5 0.0 1.5 V-H 2 7 - 0 10 - 0 35 17 - 0 20 - 0

Quickie Statistics (Final) Oakland vs Whitehaven (Nov 29, 2018 at Cookeville, Tenn.)

Score

FIRST DOWNS

RUSHES-YARDS (NET)

TOTAL OFFENSE PLAYS-YARDS

PASSING YDS (NET)

Passes Att-Comp-Int

Fumble Returns-Yards

Kickoff Returns-Yards

Punt Returns-Yards

OAKLAND

37

23

97

0-0

1-13

1-25

57-225

15-9-1

72-322

0

3

28

15-53

23-7-1

38-81

0-0

0-0

0-0

	KICKOTI KETUTTIS-TATUS	1-23	0-0	
	Interception Returns-Yards	1-10	1-9	
	Punts (Number-Avg)	0-0.0	7-34.0	
	Fumbles-Lost	3-1	2-1	
	Penalties-Yards	4-25	9-57	
	Possession Time	34:14	13:46	
	Third-Down Conversions	7 of 15	2 of 11	
	Fourth-Down Conversions	1 of 2	0 of 1	
	Red-Zone Scores-Chances	6-7	0-0	
Oakland		Whitehaven		
Rushing	No. Gain Loss Net TD Lg Avg	Rushing	No. Gain Loss Net TD	Lg Avg
Myers, Xavier	29 113 6 107 1 19 3.7	Taylor, Marcus	3 29 0 29 0	
Jefferson, J.	11 71 5 66 1 25 6.0	Sneed, Cameron	8 22 0 22 0	
Wilson, Mookie	8 53 0 53 1 20 6.6	Harris, K.	3 6 3 3 0	
	2 8 0 8 0 7 4.0	Martin, Jared	1 0 1 -1 0	
Washington, W.	2 8 0 8 0 7 4.0	Mai IIII, Jai eu	1 0 1 -1 0	0 -1.0
Passing	C-A-I Yds TD Long Sack	Passing	C-A-I Yds TD Lo	ong Sack
Linnell, Brevin	9-14-1 97 0 25 1	Harris, K.	7-23-1 28 0	9 2
Wilson, Mookie	0-1-0 0 0 0 0			
D	N V I TO I	D	N V I TO I	
Receiving	No. Yards TD Long	Receiving	No. Yards TD Lon	<u> </u>
Jefferson, J.	5 40 0 12	Boddie, Devin	4 16 0	9
Washington, W.	3 48 0 25	Mullins, Keveon	3 12 0	8
Myers, Xavier	1 9 0 9			
Punting	No. Yds Avg Long In20 TB	Punting	No. Yds Avg Long	In20 TB
Funting	No. Tus Avg Long The	McDonald, T.	7 238 34.0 54	0 0
		MCDOHala, 1.	7 230 34.0 34	0 0
Punt Returns	No. Yards TD Long	Punt Returns	No. Yards TD Long	a
Washington, W.	1 13 0 13			<u></u>
3 • • •				
Kick Returns	No. Yards TD Long	Kick Returns	No. Yards TD Long	<u> </u>
Washington, W.	1 25 0 25			
Tackles	UA-A Total Sacks TFL	Tackles	UA-A Total Sacks	TFL
Randolph, Tekoy	2-3 3.5 1.0 1.0	Gray, Joshua	8-7 11.5 0.0	0.5
Jefferson, J.	2-2 3.0 0.0 0.0	Eason, Bryson	5-9 9.5 0.0	0.0
Moore, Aaron	1-4 3.0 0.0 0.5	McDonald, T.	7-4 9.0 0.0	0.0
'				
Goodrich, K.	2-1 2.5 0.0 0.0	French, M.	6-5 8.5 0.0	1.5
Qtr Time	Scoring Play			V-H
1st 06:22	OAKLAND - Myers, Xavier 3 yd run (Tay	lor, Garrett kick). 9-	50 4:22	7 - 0
2nd 05:44	OAKLAND - Taylor, Garrett 29 yd field g			10 - 0
01:25	OAKLAND - Wilson, Mookie 1 yd run (Ta		7-67 2:55	17 - 0
3rd 01:39	OAKLAND - Taylor, Garrett 31 yd field g		2, 2,00	20 - 0
4th 07:53	OAKLAND - Taylor, Garrett 31 ya ficia g		tt kick) 9-58 4:09	27 - 0
07:21	OAKLAND - Cantrell, C. o yd furfisie fed OAKLAND - Taylor, Garrett 39 yd field g		11 Kiok), 7 50 4.07	30 - 0
07.21	OAKLAND - Taylor, Garrett 39 yu nelu y	or Carrott kick) 4 2	2 2.56	37 - 0
03:42	OAKLAND - Jefferson, J. 2 yd run (Taylo	n, Garrett Kick), 6-2	3 2.30	37 - 0

2017 Class 6A State Football Playoffs

November 3 - December 1, 2017





Notes:

All times are local time. In the first and second rounds the higher seeded team shall be the host school. In the third round and semifinals in odd-numbered years the top team in each bracket shall be the host team. If two teams from the same region meet in the third round, the team seeded higher in the region standings shall host.

2016 Class 6A State Football Playoffs

November 4 - December 3, 2016





Notes:

All times are local time. In all play-off games the higher seed shall host in the first, second, and third round of the playoffs. In the semifinals in even-numbered years the bottom team in each bracket shall be the host team. If two teams from the same region meet in the semifinal round, the team seeded higher in the region standings shall host.

OAKLAND VS. WHITEHAVEN CLASS 6A PLAYOFFS



12/3/2016 Tucker Stadium - Cookeville, Tenn.

FINAL STATS

Whitehaven (15-0)

12

Oakland *(14-1)*

9

Oakland (14-1) vs. Whitehaven (15-0)
Date: 12/3/2016 • Site: Cookeville, Tenn. • Stadium: Tucker Stadium
Attendance: 0 • Start Time: 7:07 • Duration: 2:38

Scoring Summary(Final) Oakland vs. Whitehaven (12/3/2016 at Cookeville, Tenn.)

Oakland (14-1) vs. Whitehaven (15-0)

Date: 12/3/2016 • Site: Cookeville, Tenn. • Stadium: Tucker Stadium

Attendance: 0

Score by Quarters	1	2	3	4	Total
Oakland	9	0	0	0	9
Whitehaven	0	0	0	12	12

Qtr	Time	Scoring Play	V-H
1st	07:06	OAK - La. Patterson 1 yd TD RUSH (KICK by Sears), 7-32 2:50	7-0
1st	05:40	OAK - TEAM 1 yd SAF	9-0
4th	06:56	WHITE - Watkins 5 yd TD RUSH 14-64 2:35	9-6
4th	02:01	WHITE - Mosby 3 yd TD RUSH 5-80 1:56	9-12

Kickoff time: 7:07 • End of Game: 9:45 • Total elapsed time: 2:38

Officials: Referee: Rick Pearson; Umpire: Darryl Keckler; Linesman: C. Humphreys; Line judge: Dan Taylor; Back judge: Larry Whaley; Field judge: Shawn Johnson;

Side judge: T. McClain; Scorer: ;

Temperature: 40 • Wind: 3 NE • Weather: Cold, Cloudy

Team Statistics(Final) Oakland vs. Whitehaven (12/3/2016 at Cookeville, Tenn.)

	OAK	WHITE
FIRST DOWNS	14	11
Rushing	8	6
Passing	4	5
Penalty	2	0
NET YARDS RUSHING	131	251
Rushing Attempts	38	39
Average Per Rush	3.4	6.4
Rushing Touchdowns	1	2
Yards Gained Rushing	143	260
Yards Lost Rushing	12	9
NET YARDS PASSING	58	48
Completions-Attempts-Int	8-15-1	6-15-0
Average Per Attempt	3.9	3.2
Average Per Completion	7.3	8
Passing Touchdowns	0	0
TOTAL OFFENSIVE YARDS	189	299
Total offensive plays	53	54
Average Gain Per Play	3.6	5.5
Fumbles: Number-Lost	1-1	1-1
Penalties: Number-Yards	9-73	13-73
PUNTS-YARDS	6-224	5-149
Average Yards Per Punt	37.3	29.8
Net Yards Per Punt	36.5	29.8
Inside 20	2	1
50+ Yards	0	0
Touchbacks	0	0
Fair catch	0	1
KICKOFFS-YARDS	2-115	4-132
Average Yards Per Kickoff	57.5	33
Net Yards Per Kickoff	43	30
Touchbacks	0	0
Punt returns: Number-Yards-TD	0-0-0	3-5-0
Average Per Return	0	1.7
Kickoff returns: Number-Yards-TD	4-29-0	2-12-0
Average Per Return	7.3	6
Interceptions: Number-Yards-TD	0-0-0	1-39-0
Fumble Returns: Number-Yards	1-0	1-0
Miscellaneous Yards	0	0
Possession Time	25:48	22:12
1st Quarter	04:31	07:29
2nd Quarter	06:47	05:13
3rd Quarter	07:41	04:19
4th Quarter Third-Down Conversions	06:49	05:11
	3 of 11 0 of 1	4 of 13
Fourth-Down Conversions Red Zone Scores-Chances		2 of 2 2 of 2
Touchdowns	1 of 1 1	2 01 2
Field Goals	0 of 0	0 of 0
Sacks By: Number-Yards	0-0	1-4
PAT Kicks	1-1	0-1
Field Goals	of	of
Points off turnovers	0	0
i onics on turnovers	U	U

Individual Statistics(Final) Oakland vs. Whitehaven (12/3/2016 at Cookeville, Tenn.)

Oakland

Rushing	No.	Gain	Loss	Net	TD	Lg	Avg
La. Patterson	23	94	6	88	1	12	3.8
Snelling	3	17	0	17	0	11	5.7
Roper	6	18	3	15	0	8	2.5
Matthews	5	14	1	13	0	8	2.6
TEAM	1	0	2	-2	0	0	-2
Totals	38	143	12	131	1	12	3.4

Passing	C-A-I	Yds	TD	Long	Sack
Matthews	8-15-1	58	0	14	1
Totals	8-15-1	58	0	14	1

Receiving	No.	Yards	TD	Long	Tgt
Stevens	4	17	0	14	6
Reed	1	12	0	12	1
Rooks	1	11	0	11	2
Gamble	1	9	0	9	3
Onwumere	1	9	0	9	1
Totals	8	58	0	14	13

Punting	No.	Yds	Avg	Long	In20	ТВ
Taylor	6	224	37.3	45	2	0
Totals	6	224	37.3	45	2	0

	Į	Punt		K	ickoff		Intercept		
Returns	No	Yds	Lg	No	Yds	Lg	No	Yds	Lg
La. Patterson	0	0	0	1	11	11	0	0	0
Stevens	0	0	0	1	18	18	0	0	0
B. Turner	0	0	0	1	0	0	0	0	0
Cauthen	0	0	0	1	0	0	0	0	0
Totals	0	0	0	4	29	18	0	0	0

rieiu guais	rielu guais		DISC	resuit		
Kickoffs	No.	Yards	Ava	тв о	ıR	
RICKOTTS	1101	raras	719			
Sears	2	115 yards	57.5	0 0		

All-purpose	Run	Rcv	KR	PR	IR	Total
La. Patterson	88	0	11	0	0	99
Stevens	0	17	18	0	0	35
Snelling	17	0	0	0	0	17
Roper	15	0	0	0	0	15

Whitehaven

Rushing	No.	Gain	Loss	Net	TD	Lg	Avg
Watkins	23	135	2	133	1	41	5.8
Mosby	8	113	0	113	1	60	14.1
Cason	3	7	0	7	0	4	2.3
Witherspoon	3	5	0	5	0	3	1.7
TEAM	1	0	2	-2	0	0	-2
A. Harris	1	0	5	-5	0	0	-5
Totals	39	260	9	251	2	60	6.4

Passing	C-A-I	Yds	TD	Long	Sack
Mosby	6-15-0	48	0	21	0
Totals	6-15-0	48	0	21	0

Receiving	No.	Yards	TD	Long	Tgt
M. Johnson	3	14	0	10	5
Richardson	2	32	0	21	5
Garrett	1	2	0	2	2
Totals	6	48	0	21	15

Punting	No.	Yds	Avg	Long	In20	TB
Miller	4	107	26.8	42	1	0
Gee	1	42	42.0	42	0	0
Totals	5	149	29.8	42	1	0

	I	Punt		K	ickoff		Intercept		
Returns	No	Yds	Lg	No	Yds	Lg	No	Yds	Lg
M. Johnson	1	10	10	2	0	0	0	0	0
Richardson	1	-5	0	0	0	0	0	0	0
R. Williams	1	0	0	0	0	0	1	39	39
Miller	0	0	0	0	12	9	0	0	0
Totals	3	5	10	2	12	9	1	39	39

Field goals		Qtr Time	Dist	Resu	lt	
Kickoffs	No.	Yards	Avg	ТВ	ОВ	
Brewer	4	132 yards	33	0	0	

All-purpose	Run	Rcv	KR	PR	IR	Total
Watkins	133	0	0	0	0	133
Mosby	113	0	0	0	0	113
R. Williams	0	0	0	0	39	39
Richardson	0	32	0	-5	0	27

FUMBLES: Oakland- Matthews 1-1 . Whitehaven- Mosby 1-1 .

Defensive Statistics(Final) Oakland vs. Whitehaven (12/3/2016 at Cookeville, Tenn.)

#	Oakland	Solo	Ast	Total	Sacks-Yds	TFL-Yds [*]	FF	FR-Yds	Int-Yds	BrUp	Blks	QBH
28	Cauthen	6	6	12	-	-	-	1-0	-	_	_	_
20	B. Turner	5	4	9	-	-	-	-	-	-	-	-
21	Cantrell	4	3	7	-	1.0-2	-	-	-	-	-	2
99	Onwumere	5	1	6	-	-	1	-	-	1	-	-
3	Moton	4	1	5	-	-	-	-	-	1	-	-
6	Oliver	1	4	5	-	-	-	-	-	-	-	-
4	La. Patterson	3	1	4	=	-	-	-	-	-	-	-
7	Stevens	3	0	3	=	2.0-6	-	-	=	-	-	-
63	Li. Patterson	2	0	2	=	-	-	-	-	-	-	-
11	Gamble	1	0	1	=	-	-	-	=	1	-	-
14	Reed				-	-	-	-	-	1	-	-
TM	TEAM				-	-	-	-	-	-	-	-
	Totals	34	20	54	0-0	3.0-8	1	1-0	0-0	4	0	2
	Whitehaven	Solo		Total	Sacks-Yds	TFL-Yds	FF	FR-Yds	Int-Yds	BrUp	Blks	QBH
	Tillman	4	2	6	-	-	-	-	-	-	-	-
	Eason	5	1	6	-	2.0-6	-	-	-	-	-	1
	Smith	2	3	5	-	-	-	1-0	-	-	-	-
	Wilson	3	2	5	1.0-4	1.0-4	1	-	-	-	-	-
	R. Williams	4	1	5	-	-	-	-	1-39	-	-	-
	Thacker	3	2	5	-	1.0-3	-	-	-	-	-	-
	Miller	3	1	4	-	-	-	-	-	-	-	-
	Gray	3	0	3	-	1.0-8	-	-	-	-	-	-
	Whitfield	3	0	3	-	-	-	-	-	-	-	-
	Jab. Malone	2	0	2	-	-	-	-	-	-	-	-
	Calhoun	1	1	2	-	-	-	-	-	-	-	1
	Garrett	1	0	1	-	-	-	-	-	-	-	-
10	A. Johnson	1	0	1	-	-	-	-	-	-	-	-
	Walton	0	1	1	-	-	-	-	-	-	-	-
	Geter	1	0	1	-	-	-	-	-	-	-	-
92	D. Robinson	1	0	1	-	-	-	-	-	-	-	-
85	Whitmore				-		-	-	-	1	-	1
	Totals	37	14	51	1-4	5.0-21	1	1-0	1-39	1	0	3

Participation Report(Final) Oakland vs. Whitehaven (12/3/2016 at Cookeville, Tenn.)

Oakland Whitehaven

Pos	##	OFFENSE	Pos	##	OFFENSE
Pos	##	DEFENSE	Pos	##	DEFENSE

Oakland: 3-Moton; 4-La. Patterson; 6-Oliver; 7-Stevens; 10-Matthews; 11-Gamble; 14-Reed; 15-Rooks; 20-B. Turner; 21-Cantrell; 22-Roper; 26-Sears; 28-Cauthen; 33-Snelling; 63-Li. Patterson; 95-Taylor; 99-Onwumere;

Whitehaven: 1-Smith; 2-M. Johnson; 3-A. Harris; 4-Wilson; 5-Jab. Malone; 6-Tillman; 8-Mosby; 9-Garrett; 10-A. Johnson; 11-Watkins; 12-Richardson; 19-R. Williams; 20-Eason; 22-Miller; 23-Gray; 24-Cason; 25-Witherspoon; 28-Thacker; 30-Gee; 42-Calhoun; 50-Walton; 64-Geter; 72-Whitfield; 85-Whitmore; 92-D. Robinson; 98-Brewer;

Drive Chart (By Team)(Final) Oakland vs. Whitehaven (12/3/2016 at Cookeville, Tenn.)

			Drive Sta	arted		Drive Ended					
Team	Qtr	Spot	Time	Obtained	Spot	Time	How lost	PI-Yds	TOP		
OAK	1st	WHITE32	09:56	PUNT	WHITE00	07:06	*TD	7 - 32	2:50		
OAK	1st	WHITE49	05:40	KO	WHITE47	03:59	PUNT	3 - 2	1:41		
OAK	2nd	OAK11	09:27	PUNT	OAK17	06:19	PUNT	6 - 6	3:08		
OAK	2nd	OAK32	04:49	PUNT	WHITE44	01:23	PUNT	8 - 24	3:26		
OAK	2nd	OAK21	00:13	FUMB	OAK19	00:00	HALF	12	0:13		
OAK	3rd	OAK33	12:00	KO	OAK32	09:52	PUNT	31	2:08		
OAK	3rd	OAK44	07:31	PUNT	WHITE24	02:41	INT	8 - 32	4:50		
OAK	3rd	OAK20	00:43	PUNT	OAK45	09:31	PUNT	7 - 25	3:12		
OAK	4th	OAK24	06:56	KO	OAK43	03:57	PUNT	5 - 19	2:59		
OAK	4th	OAK34	02:01	KO	WHITE46	00:40	FUMB	5 - 20	1:21		

	1st	2nd	3rd	4th	1st	2nd	
Oakland	Qtr	Qtr	Qtr	Qtr	Half	Half	Total
Time of possession	04:31	06:47	07:41	06:49	11:18	14:30	25:48
3rd down conversions	1-2	1-3	0-2	1-4	2-5	1-6	3-11
4th down conversions	0-0	0-0	0-0	0-1	0-0	0-1	0-1

			Drive Sta	arted		Drive En	ded	Cons	sumed
Team	Qtr	Spot	Time	Obtained	Spot	Time	How lost	PI-Yds	TOP
WHITE	1st	WHITE02	12:00	КО	WHITE23	09:56	PUNT	3 - 21	2:04
WHITE	1st	WHITE03	07:06	KO	WHITE00	05:40	*SAF	33	1:26
WHITE	1st	WHITE02	03:59	PUNT	WHITE50	09:27	PUNT	12 - 48	6:32
WHITE	2nd	WHITE50	06:19	PUNT	OAK49	04:49	PUNT	3 - 1	1:30
WHITE	2nd	WHITE07	01:23	PUNT	OAK21	00:13	FUMB	7 - 72	1:10
WHITE	3rd	WHITE40	12:00	POSS	WHITE40	12:00	KO	0 - 0	0:00
WHITE	3rd	WHITE20	09:52	PUNT	WHITE14	07:31	PUNT	36	2:21
WHITE	3rd	WHITE36	02:41	INT	WHITE38	00:43	PUNT	3 - 2	1:58
WHITE	4th	WHITE36	09:31	PUNT	OAK00	06:56	*TD	14 - 64	2:35
WHITE	4th	WHITE20	03:57	PUNT	OAK00	02:01	*TD	5 - 80	1:56
WHITE	4th	WHITE46	00:40	FUMB	WHITE44	00:00	HALF	12	0:40

	1st	2nd	3rd	4th	1st	2nd	
Whitehaven	Qtr	Qtr	Qtr	Qtr	Half	Half	Total
Time of possession	07:29	05:13	04:19	05:11	12:42	9:30	22:12
3rd down conversions	0-2	3-6	0-2	1-3	3-8	1-5	4-13
4th down conversions	0-0	0-0	0-0	2-2	0-0	2-2	2-2

Drive Chart (By Quarter)(Final) Oakland vs. Whitehaven (12/3/2016 at Cookeville, Tenn.)

			Drive Sta	rted		Drive En	Cons	umed	
Team	Qtr	Spot	Time	Obtained	Spot	Time	How lost	PI-Yds	TOP
WHITE	1st	WHITE02	12:00	КО	WHITE23	09:56	PUNT	3 - 21	2:04
OAK	1st	WHITE32	09:56	PUNT	WHITE00	07:06	*TD	7 - 32	2:50
WHITE	1st	WHITE03	07:06	KO	WHITE00	05:40	*SAF	33	1:26
OAK	1st	WHITE49	05:40	KO	WHITE47	03:59	PUNT	3 - 2	1:41
WHITE	1st	WHITE02	03:59	PUNT	WHITE50	09:27	PUNT	12 - 48	6:32
OAK	2nd	OAK11	09:27	PUNT	OAK17	06:19	PUNT	6 - 6	3:08
WHITE	2nd	WHITE50	06:19	PUNT	OAK49	04:49	PUNT	3 - 1	1:30
OAK	2nd	OAK32	04:49	PUNT	WHITE44	01:23	PUNT	8 - 24	3:26
WHITE	2nd	WHITE07	01:23	PUNT	OAK21	00:13	FUMB	7 - 72	1:10
OAK	2nd	OAK21	00:13	FUMB	OAK19	00:00	HALF	12	0:13
WHITE	3rd	WHITE40	12:00	POSS	WHITE40	12:00	KO	0 - 0	0:00
OAK	3rd	OAK33	12:00	KO	OAK32	09:52	PUNT	31	2:08
WHITE	3rd	WHITE20	09:52	PUNT	WHITE14	07:31	PUNT	36	2:21
OAK	3rd	OAK44	07:31	PUNT	WHITE24	02:41	INT	8 - 32	4:50
WHITE	3rd	WHITE36	02:41	INT	WHITE38	00:43	PUNT	3 - 2	1:58
OAK	3rd	OAK20	00:43	PUNT	OAK45	09:31	PUNT	7 - 25	3:12
WHITE	4th	WHITE36	09:31	PUNT	OAK00	06:56	*TD	14 - 64	2:35
OAK	4th	OAK24	06:56	KO	OAK43	03:57	PUNT	5 - 19	2:59
WHITE	4th	WHITE20	03:57	PUNT	OAK00	02:01	*TD	5 - 80	1:56
OAK	4th	OAK34	02:01	KO	WHITE46	00:40	FUMB	5 - 20	1:21
WHITE	4th	WHITE46	00:40	FUMB	WHITE44	00:00	HALF	12	0:40

Play-by-Play Summary (1st quarter) Oakland vs. Whitehaven (12/3/2016 at Cookeville, Tenn.)

Captains for Whitehaven: 64, 1, 22, 11 Captains for Oakland: 28, 7, 6, 4

Whitehaven has won the toss and has elected to receive the football.

Sears kickoff 58 yards to the WHITE2, M. Johnson return 0 yards to the WHITE2, Miller for 9 yards to the

WHITE11, Miller for 3 yards to the WHITE14 (Moton).

- 1-10 WHITE14 Mosby rush for 2 yards to the WHITE16 (Cauthen).
- 2-8 WHITE16 Cason rush for 3 yards to the WHITE19 (La. Patterson).
- 3-5 WHITE19 Watkins rush for 4 yards to the WHITE23 (La. Patterson).
- 4-1 WHITE23 Miller punt 9 yards to the WHITE32, out-of-bounds.

3 plays, 9 yards, 2:04

OAKLAND drive start at 09:56.

- 1-10 WHITE32 La. Patterson rush for 4 yards to the WHITE28 (D. Robinson).
- 2-6 WHITE28 La. Patterson rush for 4 yards to the WHITE24 (Calhoun).
- 3-2 WHITE24 Roper rush for 8 yards to the WHITE16, 1ST DOWN OAK (Jab. Malone).
- 1-10 WHITE16 La. Patterson rush for 1 yard to the WHITE15 (Wilson; Thacker).
- 2-9 WHITE15 Matthews pass complete to Onwumere for 9 yards to the WHITE6, 1ST DOWN OAK (Jab. Malone), PENALTY P WHITE personal foul (D. Jackson) 3 yards to the WHITE3.

1st and 3.

- 1-0 WHITE03 Timeout Whitehaven, clock 07:52.
- 1-0 WHITE03 Roper rush for 2 yards to the WHITE1 (Thacker).
- 2-0 WHITE01 La. Patterson rush for 1 yard to the WHITE0, TOUCHDOWN, clock 07:06.
- 1-0 WHITE03 Sears kick attempt good.

Oakland 7, Whitehaven 0

7 plays, 32 yards, 2:50

Sears kickoff 57 yards to the WHITE3, M. Johnson return 0 yards to the WHITE3, out-of-bounds.

WHITEHAVEN drive start at 07:06.

- 1-10 WHITE03 Timeout Whitehaven, clock 07:04.
- 1-10 WHITE03 Watkins rush for 2 yards to the WHITE5 (Cauthen).
- 2-8 WHITE05 PENALTY WHITE false start (Whitfield) 2 yards to the WHITE3.
- 2-10 WHITE03 PENALTY WHITE delay of game 1 yards to the WHITE2.
- 2-11 WHITE02 PENALTY WHITE false start 1 yards to the WHITE1.
- 2-12 WHITE01 Mosby pass incomplete to Richardson.
- 3-12 WHITE01 Mosby pass complete to M. Johnson for loss of 1 yard to the WHITE0 (Stevens), TEAM safety, clock 05:40.

Oakland 9, Whitehaven 0

3 plays, -3 yards, 1:26

Brewer kickoff 47 yards to the OAK33, Stevens return 18 yards to the WHITE49, out-of-bounds (A. Johnson).

R

R

OAKLAND drive start at 05:40.

- 1-10 WHITE49 Snelling rush for 1 yard to the WHITE48 (Wilson; Calhoun).
- 2-9 WHITE48 La. Patterson rush for 1 yard to the WHITE47 (Whitfield).
- 3-8 WHITE47 Matthews pass incomplete to Gamble.
- 4-8 WHITE47 Taylor punt 45 yards to the WHITE2, downed.

3 plays, 2 yards, 1:41

WHITEHAVEN drive start at 03:59.

- 1-10 WHITE02 Mosby pass incomplete to Richardson.
- 2-10 WHITE02 Witherspoon rush for 3 yards to the WHITE5 (Cauthen; B. Turner).
- 3-7 WHITE05 Watkins rush for 14 yards to the WHITE19, 1ST DOWN WHITE (Moton; Cauthen).
- 1-10 WHITE19 Watkins rush for 7 yards to the WHITE26 (La. Patterson).
- 2-3 WHITE26 Witherspoon rush for 1 yard to the WHITE27 (Onwumere).
- 3-2 WHITE27 Mosby rush for 3 yards to the WHITE30, 1ST DOWN WHITE (Cantrell).
- 1-10 WHITE30 Witherspoon rush for 1 yard to the WHITE31 (Onwumere).
- 2-9 WHITE31 Watkins rush for 1 yard to the WHITE32 (Cantrell; Cauthen).

END OF 1st QUARTER: Oakland 9, Whitehaven 0

		Time	1:	st D	ow.	ns	Conve	rsions			
Quarter Summary	Score	Poss	R	P	X	Т	3rd	4th	Rushing	Passing	Penalties
Oakland	9	04:31	1	1	0	2	1-2	0-0	8-22	1-2-0-9	0-0
Whitehaven	0	07:29	2	0	0	2	0-2	0-0	11-41	1-3-01	4-7

Quickie Statistics (1st Quarter only) Oakland vs. Whitehaven (12/3/2016 at Cookeville, Tenn.)

	OAK	WHITE
Score	9	0
FIRST DOWNS	2	2
RUSHES-YARDS (NET)	8-22	11-41
PASSING-YARDS (NET)	9	-1
Passes Att-Comp-Int	2-1-0	3-1-0
TOTAL OFFENSE PLAYS-YARDS	10-31	14-40
Fumble Returns-Yards	0-0	0-0
Punt Returns-Yards	0-0	0-0
Kickoff Returns-Yards	1-18	2-12
Interception Returns-Yards	0-0	0-0
Punts (Number-Avg)	1-45.0	1-9.0
Fumbles-Lost	0-0	0-0
Penalties-Yards	0-0	4-7
Possession Time	04:31	07:29
Third-Down Conversions	1-2	0-2
Fourth-Down Conversions	0-0	0-0

Oakland White	ehaven
---------------	--------

Onwumere

2-0

2.0

0.0

0.0

Oakland								Whitehavei	n						
Rushing	No	. Gai	n Los	s Ne	t TC) Avg	Lg	Rushing	No.	Gain	Loss	Net	TD	Avg	Lg
La. Patterson		5 1	1 (0 1	1 :	1 2.2	4	Watkins	5	28	0	28	0	5.6	14
Snelling		1	1 (0 :	1 () 1	. 1	Mosby	2	5	0	5	0	2.5	3
Roper		2 1	0 (0 10	0 () 5	8	Cason	1	3	0	3	0	3	3
								Witherspoon	3	5	0	5	0	1.7	3
Passing		C-A-I	Yds	TD	Lg	9	Sack	Passing	C-	A-I	Yds	TD	Lg	S	Sack
Matthews	:	1-2-0	9	0	9		0	Mosby	1-	3-0	-1	1	-1		0
Receiving		No.	Yard	ds 1	ΓD	Tgt	Lg	Receiving	r	No.	Yards	s TC)	Tgt	Lg
Gamble		0		0	0	1		M. Johnson		1	-:	1 :	1	1	-1
								Richardson		0	(0 (0	2	
Punting	No.	Yds	Avg	Lng	g	In20	ТВ	Punting	No.	Yds	Avg	Lng		In20	ТВ
Taylor	1	45	45.0	4	5	1	0	Miller	1	9	9.0	9		0	0
Punt Returns			No.	Ya	rds	TD	Lg	Punt Returns		ı	No.	Yar	ds	TD	Lg
Kick Returns			No.	Ya	rds	TD	Lg	Kick Returns		N	lo.	Yard	ds	TD	Lg
Stevens			1		18	0	18	M. Johnson			2		0	0	0
Tackles	UA	A-A	Tota	al	Sac	cks	TFL	Tackles	UA-A		Total	!	Sack	s	TFL
Cauthen		2-3	3.	.5		0.0	0.0	Wilson	0-	-2	1.0		0.	.0	0.0
B. Turner		0-1	0.	.5		0.0	0.0								
Cantrell		1-1	1.	.5		0.0	0.0								
_			_	_											

Qtr	Time	Scoring Play	V-H
1st	07:06	OAK - La. Patterson 1 yd TD RUSH (KICK by Sears), 7-32 2:50	7-0
1st	05:40	OAK - TEAM 1 yd SAF	9-0

Play-by-Play Summary (2nd quarter) Oakland vs. Whitehaven (12/3/2016 at Cookeville, Tenn.)

3-8	WHITE32	Start of 2nd quarter, clock 12:00.	
3-8		Mosby rush for 12 yards to the WHITE44, 1ST DOWN WHITE (Oliver;Cantrell).	R
1-10		Watkins rush for 3 yards to the WHITE47 (Cauthen).	
2-7		Watkins rush for 2 yards to the WHITE49 (La. Patterson;B. Turner).	
3-5		Mosby rush for 1 yard to the 50 yardline (Cauthen;Onwumere).	
4-4	WHITE50	Miller punt 39 yards to the OAK11, downed.	
		12 plays, 48 yards, 6:32	
		F - 5 - 7 - 7 - 7 - 7 - 7 - 7 - 7 - 7 - 7	
ΟΔΚΙ ΔΙ	ND drive st	art at 09:27.	
	OAK11	La. Patterson rush for 5 yards to the OAK16 (Whitfield).	
2-5	OAK16	Roper rush for 5 yards to the OAK21, 1ST DOWN OAK (R. Williams).	R
	OAK21	La. Patterson rush for 11 yards to the OAK32, 1ST DOWN OAK (Tillman; R. Williams).	R
	OAK32	La. Patterson rush for no gain to the OAK32 (Wilson).	
	OAK32	Matthews pass complete to Stevens for 5 yards to the OAK37 (R. Williams).	
3-5	OAK37	PENALTY OAK personal foul (Cauthen) 15 yards to the OAK22.	
	OAK22	PENALTY OAK false start 5 yards to the OAK17.	
	OAK17	Matthews pass incomplete, QB hurry by Calhoun.	
	OAK17	Taylor punt 43 yards to the WHITE40, M. Johnson return 10 yards to the 50 yardline (B. Turner).	
		6 plays, 6 yards, 3:08	
WHITEH	IAVEN driv	e start at 06:19.	
1-10	WHITE50	Cason rush for 4 yards to the OAK46 (Li. Patterson).	
2-6	OAK46	Watkins rush for 2 yards to the OAK44 (Cantrell; Cauthen).	
3-4	OAK44	A. Harris rush for loss of 5 yards to the OAK49 (Stevens).	
4-9	OAK49	Miller punt 17 yards to the OAK32, fair catch by Stevens.	
		3 plays, 1 yards, 1:30	
OAKLAN	ND drive st	art at 04:49.	
1-10	OAK32	Matthews pass complete to Gamble for 9 yards to the OAK41 (Tillman).	
2-1	OAK41	La. Patterson rush for 7 yards to the OAK48, 1ST DOWN OAK (Smith).	R
1-10	OAK48	Roper rush for 1 yard to the OAK49 (Tillman; Miller).	
2-9	OAK49	Timeout Oakland, clock 03:05.	
2-9	OAK49	La. Patterson rush for loss of 3 yards to the OAK46 (Eason).	
3-12	OAK46	Matthews pass complete to Reed for 12 yards to the WHITE42, 1ST DOWN OAK, out-of-bounds.	Р
1-10	WHITE42	La. Patterson rush for 3 yards to the WHITE39 (Miller).	
2-7	WHITE39	Matthews pass incomplete to Stevens, QB hurry by Eason.	
3-7		PENALTY OAK false start (Gamble) 5 yards to the WHITE44.	
		Matthews pass incomplete to Stevens.	
4-12	WHITE44	Taylor punt 37 yards to the WHITE7, downed.	
		8 plays, 24 yards, 3:26	
		e start at 01:23.	
1-10		Watkins rush for 8 yards to the WHITE15 (B. Turner;Oliver).	
2-2		Mosby pass complete to Garrett for 2 yards to the WHITE17, 1ST DOWN WHITE, out-of-bounds.	Р
		Mosby pass incomplete to Watkins, QB hurry by Cantrell.	
		PENALTY WHITE false start 5 yards to the WHITE12.	
		Watkins rush for 41 yards to the OAK47, 1ST DOWN WHITE, out-of-bounds (Moton).	R
	OAK47	Mosby pass incomplete to Richardson (Moton).	
	OAK47	Watkins rush for 6 yards to the OAK41 (B. Turner).	
3-4	OAK41	Timeout Whitehaven, clock 00:25.	
3-4	OAK41	Mosby rush for 6 yards to the OAK35, fumble forced by Onwumere, fumble by Mosby recovered by OAK	
		Cauthen at OAK21.	
		7 plays, 72 yards, 1:10	
OAKLAS	MD alulion - 4		
		TEAM rush for loss of 2 yards to the OAK10	
1-10	OAK21	TEAM rush for loss of 2 yards to the OAK19.	

O

1-10 OAK21 TEAM rush for loss of 2 yards to the OAK19.
2-12 OAK19 End of half, clock 00:00.

1 plays, -2 yards, 0:13

END OF 2nd QUARTER: Oakland 9, Whitehaven 0

		Time	1st Downs		Conve	rsions					
Quarter Summary	Score	Poss	R	P	X	Т	3rd	4th	Rushing	Passing	Penalties
Oakland	0	06:47	3	1	0	4	1-3	0-0	9-27	3-6-0-26	3-25
Whitehaven	0	05:13	2	1	0	3	3-6	0-0	11-94	1-3-0-2	1-5

Quickie Statistics (Halftime Cumulative) Oakland vs. Whitehaven (12/3/2016 at Cookeville, Tenn.)

	OAK	WHITE
Score	9	0
FIRST DOWNS	6	5
RUSHES-YARDS (NET)	17-49	22-135
PASSING-YARDS (NET)	35	1
Passes Att-Comp-Int	8-4-0	6-2-0
TOTAL OFFENSE PLAYS-YARDS	25-84	28-136
Fumble Returns-Yards	1-0	0-0
Punt Returns-Yards	0-0	1-10
Kickoff Returns-Yards	1-18	2-12
Interception Returns-Yards	0-0	0-0
Punts (Number-Avg)	3-85	3-37
Fumbles-Lost	0-0	2-2
Penalties-Yards	3-25	5-12
Possession Time	11:18	12:42
Third-Down Conversions	2-5	3-8
Fourth-Down Conversions	0-0	0-0

Oakland White	ehaven
---------------	--------

Rushing	No.	Gain	Loss	Net	TD	Lg	Avg	Rushing	No.	Gain	Loss	Net	TD	Lg	Avg
La. Patterson	11	. 37	· -3	34	0	11	3.1	Watkins	11	90	0	90	0	41	8.2
Snelling	1	. 1	. 0	1	0	1	1	Mosby	5	24	0	24	0	12	4.8
Roper	4	. 16	0	16	0	8	4	Cason	2	7	0	7	0	4	3.5
								Witherspoon	3	5	0	5	0	3	1.7
Passing	c	-A-I	Yds	TD	Lg		Sack	Passing	C-	A-I	Yds	TD	Lg		Sack
Matthews	4	-8-0	35	0	12		0	Mosby	2-	6-0	1	0	2		0
Receiving		No.	Yds	TD		Tgt	Lg	Receiving		No.	Yds	. T I	D	Tgt	Lg
Stevens		1	5	0		3	5	M. Johnson		1	-1		0	1	-1
Gamble		1	9	0		2	9	Richardson		0	0)	0	3	
Reed		1	12	0		1	12	Garrett		1	2		0	1	2
Punting	No.	Yds	Avg	Lg		In20	ТВ	Punting	No.	Yds	Avg	Lg		In20	ТВ
Taylor	3	125	41.7	45		2	0	Miller	3	65	21.7	39		1	0
Punt Returns		ı	No.	Yar	ds	TD	Lg	Punt Returns		N	lo.	Yar	ds	TD	Lg
-								M. Johnson			1		10	0	10
Kick Returns		r	No.	Yar	ds	TD	Lg	Kick Returns		N	ο.	Yar	ds	TD	Lg
Stevens			1		18	0	18	M. Johnson			2		0	0	0
Tackles	UA	-A	Tota	ĺ	Sac	ks	TFL	Tackles	UA-A		Total		Sacl	ks	TFL
Cauthen		3-5	5.5	5	(0.0	0.0	Tillman	1	-2	2.0		0	.0	0.0
D. T		2.2	2.5				0.0	-	-	^	1.0		^		1.0

Tackles	UA-A	Total	Sacks	TFL	Tackles	UA-A	Total	Sacks	TFL
Cauthen	3-5	5.5	0.0	0.0	Tillman	1-2	2.0	0.0	0.0
B. Turner	2-3	3.5	0.0	0.0	Eason	1-0	1.0	0.0	1.0
Cantrell	1-3	2.5	0.0	0.0	Smith	1-0	1.0	0.0	0.0
Onwumere	3-1	3.5	0.0	0.0	Wilson	1-2	2.0	0.0	0.0

Qtr	Time	Scoring Play	V-H
1st	07:06	OAK - La. Patterson 1 yd TD RUSH (KICK by Sears), 7-32 2:50	7-0
1st	05:40	OAK - TEAM 1 vd SAF	9-0

Quickie Statistics (2nd Quarter only) Oakland vs. Whitehaven (12/3/2016 at Cookeville, Tenn.)

	OAK	WHITE
Score	0	0
FIRST DOWNS	4	3
RUSHES-YARDS (NET)	9-27	11-94
PASSING-YARDS (NET)	26	2
Passes Att-Comp-Int	6-3-0	3-1-0
TOTAL OFFENSE PLAYS-YARDS	15-53	14-96
Fumble Returns-Yards	1-0	0-0
Punt Returns-Yards	0-0	1-10
Kickoff Returns-Yards	0-0	0-0
Interception Returns-Yards	0-0	0-0
Punts (Number-Avg)	2-40.0	2-28.0
Fumbles-Lost	0-0	1-1
Penalties-Yards	3-25	1-5
Possession Time	06:47	05:13
Third-Down Conversions	1-3	3-6
Fourth-Down Conversions	0-0	0-0

Oakland	Whitehaven
---------	------------

Oakland									Whitehave	en						
Rushing	N	o. (Gain	Loss	Net	TD	Avg	ı Lg	Rushing	No.	Gain	Loss	Net	TD	Avg	Lg
La. Patterson		6	26	-3	23	0	3.8	3 11	Watkins	6	62	0	62	0	10.3	41
Roper		2	6	0	6	0	3	3 5	Mosby	3	19	0	19	0	6.3	12
									Cason	1	4	0	4	0	4	4
Passing		C-A-I	l	Yds	TD	Lg	9	Sack	Passing		C-A-I	Yds	TD) Lg	9	Sack
Matthews		3-6-0)	26	0	12		0	Mosby		1-3-0	2	C) 2		0
Receiving		No.		Yards	; Т	D	Tgt	Lg	Receiving		No.	Yaı	rds	TD	Tgt	Lg
Stevens		1		Į	5	0	3	5	Richardson		0		0	0	1	
Gamble		1		g)	0	1	9	Garrett		1		2	0	1	2
Reed		1		12	2	0	1	12								
Punting	No.	Yds	5	Avg	Lng		In20	ТВ	Punting	No.	Yds	Avg	j l	Lng	In20	ТВ
Taylor	2	80)	40.0	43		1	0	Miller	2	56	28.0)	39	1	0
Punt Returns			N	lo.	Yar	ds	TD	Lg	Punt Returns			No.	Υ	′ards	TD	Lg
									M. Johnson			1		10	0	10
Kick Returns			N	ο.	Yar	ds	TD	Lg	Kick Returns			No.	Y	'ards	TD	Lg
Tackles	U	A-A		Total		Sac	ks	TFL	Tackles	UA	- A	Tota	ıl	Sac	:ks	TFL
Cauthen		1-2	2	2.0		(0.0	0.0	Tillman		1-2	2.	0		0.0	0.0
B. Turner		2-2	2	3.0		(0.0	0.0	Eason		1-0	1.	0		0.0	1.0
Cantrell		0-2	2	1.0		(0.0	0.0	Smith		1-0	1.	0		0.0	0.0
Onwumere		1-1	1	1.5		(0.0	0.0	Wilson		1-0	1.	0		0.0	0.0
Qtr		1	ime	1	Sc	orin	a Pla	v						,	/-H	

Play-by-Play Summary (3rd quarter) Oakland vs. Whitehaven (12/3/2016 at Cookeville, Tenn.)

Start of 3rd quarter, clock 12:00. Change of possession, WHITE ball on WHITE40, 1st and 10.

WHITEHAVEN drive start at 12:00, WHITE ball on WHITE40.

0 plays, 0 yards, 0:00

Brewer kickoff 38 yards to the OAK22, La. Patterson return 11 yards to the OAK33 (Garrett).

OAKLAND drive start at 12:00.

1-10	OAK33	Roper rush for 2 yards to the OAK35 (Whitfield).
2-8	OAK35	La. Patterson rush for 5 yards to the OAK40 (Eason).
3-3	OAK40	La. Patterson rush for loss of 3 yards to the OAK37 (Thacker).
4-6	OAK37	PENALTY OAK false start 5 yards to the OAK32.
4-11	OAK32	Taylor punt 43 yards to the WHITE25, Richardson return -5 yards to the WHITE20 (B. Turner).

3 plays, -1 yards, 2:08

WHITEHAVEN drive start at 09:52.

1-10	WHITE20	Cason rush for no	gain to the WHITE20	(Onwumere).

- 2-10 WHITE20 Watkins rush for loss of 2 yards to the WHITE18 (Cantrell).
- 3-12 WHITE18 Timeout Whitehaven, clock 08:31.
- 3-12 WHITE18 Watkins rush for 6 yards to the WHITE24 (Cantrell).
- 4-6 WHITE24 Miller punt 35 yards to the OAK41, downed, PENALTY WHITE illegal shift 5 yards to the WHITE19, NO PLAY.
- 4-11 WHITE19 PENALTY WHITE false start 5 yards to the WHITE14.
- 4-16 WHITE14 Miller punt 42 yards to the OAK44, downed.

3 plays, -6 yards, 2:21

OAKLAND drive start at 07:31

MNLA	ND unive st	ait at 07.31.	
1-10	OAK44	La. Patterson rush for 5 yards to the OAK49 (R. Williams).	
2-5	OAK49	La. Patterson rush for no gain to the OAK49 (Eason).	
3-5	OAK49	PENALTY WHITE encroachment 6 yards to the WHITE45, 1ST DOWN OAK.	Е
1-10	WHITE45	La. Patterson rush for 8 yards to the WHITE37 (Wilson).	
2-2	WHITE37	La. Patterson rush for 3 yards to the WHITE34, 1ST DOWN OAK (Miller).	R
1-10	WHITE34	La. Patterson rush for 12 yards to the WHITE22, 1ST DOWN OAK (Tillman).	R
1-10	WHITE22	PENALTY OAK false start 5 yards to the WHITE27.	
1-15	WHITE27	La. Patterson rush for 2 yards to the WHITE25 (Smith;Walton).	
2-13	WHITE25	Matthews rush for $f 1$ yard to the WHITE24 (Gray).	
3-12	WHITE24	Matthews pass intercepted by R. Williams at the WHITE12, R. Williams return 39 yards to the OAK49, out-of-	
		bounds (Li. Patterson), PENALTY WHITE sideline interference 15 yards to the WHITE36, 1st and 10, WHITE ball	
		on WHITE36.	

R

8 plays, 32 yards, 4:50

WHITEHAVEN drive start at 02:41.

- 1-10 WHITE36 Watkins rush for 1 yard to the WHITE37 (Oliver; B. Turner).
- WHITE37 Watkins rush for 1 yard to the WHITE38 (Cauthen). 2-9
- WHITE38 Watkins rush for no gain to the WHITE38 (Cauthen; Oliver). 3-8
- 4-8 WHITE38 Gee punt 42 yards to the OAK20, out-of-bounds.

3 plays, 2 yards, 1:58

OAKLAND drive start at 00:43

OAILA	ib anive se	uit ut voi+si
1-10	OAK20	Snelling rush for 11 yards to the OAK31, 1ST DOWN OAK (Gray).
1-10	OAK31	Snelling rush for 5 yards to the OAK36 (Smith;Thacker).

END OF 3rd QUARTER: Oakland 9, Whitehaven 0

		Time	1:	1st Downs			Conve	rsions				
Quarter Summary	Score	Poss	R	P	X	Т	3rd	4th	Rushing	Passing	Penalties	
Oakland	0	07:41	3	0	1	4	0-2	0-0	12-51	0-1-1-0	2-10	
Whitehaven	0	04:19	0	0	0	0	0-2	0-0	6-6		4-31	

Quickie Statistics (3rd Quarter Cumulative) Oakland vs. Whitehaven (12/3/2016 at Cookeville, Tenn.)

	OAK	WHITE
Score	9	0
FIRST DOWNS	10	5
RUSHES-YARDS (NET)	29-100	28-141
PASSING-YARDS (NET)	35	1
Passes Att-Comp-Int	9-4-1	6-2-0
TOTAL OFFENSE PLAYS-YARDS	38-135	34-142
Fumble Returns-Yards	1-0	0-0
Punt Returns-Yards	0-0	2-5
Kickoff Returns-Yards	2-29	2-12
Interception Returns-Yards	0-0	1-39
Punts (Number-Avg)	4-128	5-79
Fumbles-Lost	0-0	2-2
Penalties-Yards	5-35	9-43
Possession Time	18:59	17:1
Third-Down Conversions	2-7	3-10
Fourth-Down Conversions	0-0	0-0

Oakland Whitehaven

Rushing	No.	Gain	Loss	Net	TD	Lg	Avg	Rushing	No.	Gain	Loss	Net	TD	Lg	Avg
La. Patterson	19	72	-6	66	0	12	3.5	Watkins	16	98	-2	96	0	41	6
Snelling	3	17	0	17	0	11	5.7	Mosby	5	24	0	24	0	12	4.8
Roper	5	18	0	18	0	8	3.6	Cason	3	7	0	7	0	4	2.3
Matthews	1	1	0	1	0	1	1	Witherspoon	3	5	0	5	0	3	1.7
Passing	C.	·A-I	Yds	TD	Lg		Sack	Passing	C	A-I	Yds	TD	Lg		Sack
Matthews	4-	9-1	35	0	12		0	Mosby	2-	5-0	1	0	2		0
Receiving		No.	Yds	TD	7	Гgt	Lg	Receiving		No.	Yds	TI	D	Tgt	Lg
Stevens		1	5	0		3	5	M. Johnson		1	-1		0	1	-1
		1	9	0		2	9	Richardson		0	0		0	3	
Gamble			_	•				Title ason		U	U	'	U	_	
Gamble Reed		1	12	0		1	12	Garrett		1	2		0	1	2
	No.		12	0					No.			1	0		2 TB
Reed	No .	1		0 Lg		1	ТВ	Garrett	No.	1	2	1	0	1	

Punt Returns	No.	Yards	TD	Lg	Punt Returns	No.	Yards	TD	Lg
					M. Johnson	1	10	0	10
					Richardson	1	-5	0	-5

Kick Returns	No.	Yards	TD	Lg	Kick Returns	No.	Yards	TD	Lg
Stevens	1	18	0	18	M. Johnson	2	0	0	0
La Pattorcon	1	11	Λ	11					

Tackles	UA-A	Total	Sacks	TFL	Tackles	UA-A	Total	Sacks	TFL
Cauthen	4-6	7.0	0.0	0.0	Tillman	2-2	3.0	0.0	0.0
B. Turner	3-4	5.0	0.0	0.0	Eason	3-0	3.0	0.0	1.0
Cantrell	3-3	4.5	0.0	1.0	Smith	1-2	2.0	0.0	0.0
Onwumere	4-1	4.5	0.0	0.0	Wilson	2-2	3.0	0.0	0.0

Qtr	Time	Scoring Play	V-H
1st	07:06	OAK - La. Patterson 1 yd TD RUSH (KICK by Sears), 7-32 2:50	7-0
1st	05:40	OAK - TEAM 1 yd SAF	9-0

Quickie Statistics (3rd Quarter only) Oakland vs. Whitehaven (12/3/2016 at Cookeville, Tenn.)

	OAK	WHITE
Score	0	0
FIRST DOWNS	4	0
RUSHES-YARDS (NET)	12-51	6-6
PASSING-YARDS (NET)	0	
Passes Att-Comp-Int	1-0-1	
TOTAL OFFENSE PLAYS-YARDS	13-51	6-6
Fumble Returns-Yards	0-0	0-0
Punt Returns-Yards	0-0	15
Kickoff Returns-Yards	1-11	0-0
Interception Returns-Yards	0-0	1-39
Punts (Number-Avg)	1-43.0	2-42.0
Fumbles-Lost	0-0	0-0
Penalties-Yards	2-10	4-31
Possession Time	07:41	04:19
Third-Down Conversions	0-2	0-2
Fourth-Down Conversions	0-0	0-0

Oakland Whitehaven

0 0.11.0.10.															
Rushing	No.	Gain	Loss	Net	TD	Avg	Lg	Rushing	No.	Gain	Loss	Net	TD	Avg	Lg
La. Patterson	8	35	-3	32	0	4	12	Watkins	5	8	-2	6	0	1.2	6
Snelling	2	16	0	16	0	8	11	Cason	1	0	0	0	0	0	
Roper	1	2	0	2	0	2	2								
Matthews	1	1	0	1	0	1	1								
Passing	C	A-I	Yds	TD	Lg	9	Sack	Passing		C-A-I	Yds	TD	Lg	9	Sack
Matthews	0-3	l-1	0	0			0								
Receiving	N	0.	Yards	s TC	•	Tgt	Lg	Receiving		No.	Yar	ds	TD	Tgt	Lg
Punting	No.	Yds	Avg	Lng		In20	ТВ	Punting	No.	Yds	Avg	L	ng	In20	ТВ
Taylor	1	43	43.0	43		0	0	Miller	1	42	42.0		42	0	0
,	_							Gee	1		42.0		42	0	0
Punt Returns		N	lo.	Yard	ls	TD	Lg	Punt Returns			No.	Y	ards	TD	Lg
								Richardson			1		-5	0	Lg -5
Kick Returns		N	lo.	Yard	ds	TD	Lg	Kick Returns			No.	Y	ards	TD	Lg
La. Patterson			1	-	11	0	11								
Tackles	UA-	4	Total		Sac	ks	TFL	Tackles	UA	- A	Total	l	Sac	ks	TFL
Cauthen		1-1	1.5		(0.0	0.0	Tillman		1-0	1.0)	(0.0	0.0
B. Turner		1-1	1.5			0.0	0.0	Eason		2-0	2.0			0.0	0.0
Cantrell		2-0	2.0			0.0	1.0	Smith		0-2	1.0			0.0	0.0
Onwumere		1-0	1.0		(0.0	0.0	Wilson		1-0	1.0)		0.0	0.0
Qtr		Time	•	Sc	orin	g Pla	у						\	/-H	

Play-by-Play Summary (4th quarter) Oakland vs. Whitehaven (12/3/2016 at Cookeville, Tenn.)

2-5	OAK36	Start of 4th quarter, clock 12:00.	
2-5	OAK36	Roper rush for loss of 3 yards to the OAK33 (Eason).	
3-8	OAK33	Matthews pass complete to Rooks for 11 yards to the OAK44, 1ST DOWN OAK.	Р
1-10	OAK44	Matthews rush for 5 yards to the OAK49 (Smith; Eason).	
2-5	OAK49	PENALTY OAK personal foul 15 yards to the OAK34.	
	OAK34	La. Patterson rush for 11 yards to the OAK45 (Tillman).	
3-9	OAK45	Matthews pass incomplete to Gamble.	
4-9	OAK45	Taylor punt 19 yards to the WHITE36, R. Williams return 0 yards to the WHITE36.	
		7 plays, 25 yards, 3:12	
WHITE	JAVEN driv	e start at 09:31.	
		Watkins rush for 8 yards to the WHITE44 (Cauthen).	
2-2		Mosby pass complete to M. Johnson for 5 yards to the WHITE49, 1ST DOWN WHITE.	Р
1-10		Watkins rush for 2 yards to the OAK49 (Onwumere).	
2-8	OAK49	Mosby pass incomplete to M. Johnson.	
3-8	OAK49	Mosby rush for 12 yards to the OAK37, 1ST DOWN WHITE (Oliver).	R
1-10		Watkins rush for 6 yards to the OAK31 (Cantrell).	
2-4 3-4	OAK31 OAK31	Mosby pass incomplete to Watkins (Onwumere). Mosby pass incomplete to Biggins (Reed).	
3-4 4-4	OAK31	Mosby pass incomplete to Biggins (Reed). Mosby pass complete to Richardson for 11 yards to the OAK20, 1ST DOWN WHITE, out-of-bounds (Stevens).	Р
1-10		Watkins rush for 4 yards to the OAK16 (Gamble).	•
2-6	OAK16	PENALTY WHITE false start 5 yards to the OAK21.	
2-11	OAK21	Mosby pass incomplete to Garrett, QB hurry by Cantrell.	
3-11	OAK21	PENALTY WHITE false start (Sharp) 5 yards to the OAK26.	
3-16		Mosby pass incomplete to M. Johnson (Gamble).	
	OAK26	Mosby pass complete to Richardson for 21 yards to the OAK5, 1ST DOWN WHITE (Moton).	Р
1-0	OAK05	Watkins rush for 5 yards to the OAKO, TOUCHDOWN, clock 06:56.	
1-0	OAK03	Brewer kick attempt failed.	
		Oakland 9, Whitehaven 6	
1-0	WHITE40	PENALTY OAK unsportsmanlike conduct (Moton) 15 yards to the OAK45.	
1-0	WIIIILTO	14 plays, 64 yards, 2:35	
		_ , , , , , , , , , , , , , , , , , , ,	
		Brewer kickoff 21 yards to the OAK24, Cauthen return 0 yards to the OAK24.	
	ND drive st	art at 06:56.	
1-10	OAK24	Matthews rush for 8 yards to the OAK32 (Tillman).	D
1-10 2-2	OAK24 OAK32	Matthews rush for 8 yards to the OAK32 (Tillman). La. Patterson rush for 4 yards to the OAK36, 1ST DOWN OAK, out-of-bounds (Eason).	R
1-10 2-2 1-10	OAK24 OAK32 OAK36	Matthews rush for 8 yards to the OAK32 (Tillman). La. Patterson rush for 4 yards to the OAK36, 1ST DOWN OAK, out-of-bounds (Eason). La. Patterson rush for 1 yard to the OAK37 (Geter).	R
1-10 2-2	OAK24 OAK32	Matthews rush for 8 yards to the OAK32 (Tillman). La. Patterson rush for 4 yards to the OAK36, 1ST DOWN OAK, out-of-bounds (Eason).	R
1-10 2-2 1-10 2-9	OAK24 OAK32 OAK36 OAK37	Matthews rush for 8 yards to the OAK32 (Tillman). La. Patterson rush for 4 yards to the OAK36, 1ST DOWN OAK, out-of-bounds (Eason). La. Patterson rush for 1 yard to the OAK37 (Geter). La. Patterson rush for 6 yards to the OAK43 (Thacker).	R
1-10 2-2 1-10 2-9 3-3	OAK24 OAK32 OAK36 OAK37 OAK43	Matthews rush for 8 yards to the OAK32 (Tillman). La. Patterson rush for 4 yards to the OAK36, 1ST DOWN OAK, out-of-bounds (Eason). La. Patterson rush for 1 yard to the OAK37 (Geter). La. Patterson rush for 6 yards to the OAK43 (Thacker). Matthews rush for no gain to the OAK43 (Smith). Timeout Oakland, clock 04:07. Taylor punt 37 yards to the WHITE20, downed.	R
1-10 2-2 1-10 2-9 3-3 4-3	OAK24 OAK32 OAK36 OAK37 OAK43	Matthews rush for 8 yards to the OAK32 (Tillman). La. Patterson rush for 4 yards to the OAK36, 1ST DOWN OAK, out-of-bounds (Eason). La. Patterson rush for 1 yard to the OAK37 (Geter). La. Patterson rush for 6 yards to the OAK43 (Thacker). Matthews rush for no gain to the OAK43 (Smith). Timeout Oakland, clock 04:07.	R
1-10 2-2 1-10 2-9 3-3 4-3 4-3	OAK24 OAK32 OAK36 OAK37 OAK43 OAK43	Matthews rush for 8 yards to the OAK32 (Tillman). La. Patterson rush for 4 yards to the OAK36, 1ST DOWN OAK, out-of-bounds (Eason). La. Patterson rush for 1 yard to the OAK37 (Geter). La. Patterson rush for 6 yards to the OAK43 (Thacker). Matthews rush for no gain to the OAK43 (Smith). Timeout Oakland, clock 04:07. Taylor punt 37 yards to the WHITE20, downed. 5 plays, 19 yards, 2:59	R
1-10 2-2 1-10 2-9 3-3 4-3 4-3	OAK24 OAK32 OAK36 OAK37 OAK43 OAK43 OAK43	Matthews rush for 8 yards to the OAK32 (Tillman). La. Patterson rush for 4 yards to the OAK36, 1ST DOWN OAK, out-of-bounds (Eason). La. Patterson rush for 1 yard to the OAK37 (Geter). La. Patterson rush for 6 yards to the OAK43 (Thacker). Matthews rush for no gain to the OAK43 (Smith). Timeout Oakland, clock 04:07. Taylor punt 37 yards to the WHITE20, downed. 5 plays, 19 yards, 2:59	R
1-10 2-2 1-10 2-9 3-3 4-3 4-3	OAK24 OAK32 OAK36 OAK37 OAK43 OAK43 OAK43 WHITE20	Matthews rush for 8 yards to the OAK32 (Tillman). La. Patterson rush for 4 yards to the OAK36, 1ST DOWN OAK, out-of-bounds (Eason). La. Patterson rush for 1 yard to the OAK37 (Geter). La. Patterson rush for 6 yards to the OAK43 (Thacker). Matthews rush for no gain to the OAK43 (Smith). Timeout Oakland, clock 04:07. Taylor punt 37 yards to the WHITE20, downed. 5 plays, 19 yards, 2:59 Te start at 03:57. Watkins rush for 6 yards to the WHITE26 (B. Turner).	R
1-10 2-2 1-10 2-9 3-3 4-3 4-3 WHITEH 1-10 2-4	OAK24 OAK32 OAK36 OAK37 OAK43 OAK43 OAK43 WHITE20 WHITE26	Matthews rush for 8 yards to the OAK32 (Tillman). La. Patterson rush for 4 yards to the OAK36, 1ST DOWN OAK, out-of-bounds (Eason). La. Patterson rush for 1 yard to the OAK37 (Geter). La. Patterson rush for 6 yards to the OAK43 (Thacker). Matthews rush for no gain to the OAK43 (Smith). Timeout Oakland, clock 04:07. Taylor punt 37 yards to the WHITE20, downed. 5 plays, 19 yards, 2:59 Te start at 03:57. Watkins rush for 6 yards to the WHITE26 (B. Turner). PENALTY WHITE false start (Clifton) 5 yards to the WHITE21.	
1-10 2-2 1-10 2-9 3-3 4-3 4-3 WHITEH 1-10 2-4 2-9	OAK24 OAK32 OAK36 OAK37 OAK43 OAK43 OAK43 WHITE20 WHITE20 WHITE26 WHITE21	Matthews rush for 8 yards to the OAK32 (Tillman). La. Patterson rush for 4 yards to the OAK36, 1ST DOWN OAK, out-of-bounds (Eason). La. Patterson rush for 1 yard to the OAK37 (Geter). La. Patterson rush for 6 yards to the OAK43 (Thacker). Matthews rush for no gain to the OAK43 (Smith). Timeout Oakland, clock 04:07. Taylor punt 37 yards to the WHITE20, downed. 5 plays, 19 yards, 2:59 Te start at 03:57. Watkins rush for 6 yards to the WHITE26 (B. Turner). PENALTY WHITE false start (Clifton) 5 yards to the WHITE21. Mosby rush for 60 yards to the OAK19, 1ST DOWN WHITE, out-of-bounds (Moton).	R R P
1-10 2-2 1-10 2-9 3-3 4-3 4-3 WHITEH 1-10 2-4	OAK24 OAK32 OAK36 OAK37 OAK43 OAK43 OAK43 WHITE20 WHITE26	Matthews rush for 8 yards to the OAK32 (Tillman). La. Patterson rush for 4 yards to the OAK36, 1ST DOWN OAK, out-of-bounds (Eason). La. Patterson rush for 1 yard to the OAK37 (Geter). La. Patterson rush for 6 yards to the OAK43 (Thacker). Matthews rush for no gain to the OAK43 (Smith). Timeout Oakland, clock 04:07. Taylor punt 37 yards to the WHITE20, downed. 5 plays, 19 yards, 2:59 Te start at 03:57. Watkins rush for 6 yards to the WHITE26 (B. Turner). PENALTY WHITE false start (Clifton) 5 yards to the WHITE21.	R
1-10 2-2 1-10 2-9 3-3 4-3 4-3 WHITEH 1-10 2-4 2-9 1-10	OAK24 OAK32 OAK36 OAK37 OAK43 OAK43 OAK43 WHITE20 WHITE20 WHITE26 WHITE21 OAK19	Matthews rush for 8 yards to the OAK32 (Tillman). La. Patterson rush for 4 yards to the OAK36, 1ST DOWN OAK, out-of-bounds (Eason). La. Patterson rush for 1 yard to the OAK37 (Geter). La. Patterson rush for 6 yards to the OAK43 (Thacker). Matthews rush for no gain to the OAK43 (Smith). Timeout Oakland, clock 04:07. Taylor punt 37 yards to the WHITE20, downed. 5 plays, 19 yards, 2:59 Te start at 03:57. Watkins rush for 6 yards to the WHITE26 (B. Turner). PENALTY WHITE false start (Clifton) 5 yards to the WHITE21. Mosby rush for 60 yards to the OAK19, 1ST DOWN WHITE, out-of-bounds (Moton). Mosby pass complete to M. Johnson for 10 yards to the OAK9, 1ST DOWN WHITE (B. Turner).	R
1-10 2-2 1-10 2-9 3-3 4-3 4-3 WHITEN 1-10 2-4 2-9 1-10 1-0 2-0 1-0	OAK24 OAK32 OAK36 OAK37 OAK43 OAK43 OAK43 HAVEN driv WHITE20 WHITE20 WHITE21 OAK19 OAK09 OAK03 OAK03	Matthews rush for 8 yards to the OAK32 (Tillman). La. Patterson rush for 4 yards to the OAK36, 1ST DOWN OAK, out-of-bounds (Eason). La. Patterson rush for 1 yard to the OAK37 (Geter). La. Patterson rush for 6 yards to the OAK43 (Thacker). Matthews rush for no gain to the OAK43 (Smith). Timeout Oakland, clock 04:07. Taylor punt 37 yards to the WHITE20, downed. 5 plays, 19 yards, 2:59 Te start at 03:57. Watkins rush for 6 yards to the WHITE26 (B. Turner). PENALTY WHITE false start (Clifton) 5 yards to the WHITE21. Mosby rush for 60 yards to the OAK19, 1ST DOWN WHITE, out-of-bounds (Moton). Mosby pass complete to M. Johnson for 10 yards to the OAK9, 1ST DOWN WHITE (B. Turner). Watkins rush for 6 yards to the OAK3 (Cauthen). Mosby rush for 3 yards to the OAK0, TOUCHDOWN, clock 02:01. Brewer kick attempt failed, PENALTY OAK roughing the kicker 2 yards to the OAK1, NO PLAY.	R
1-10 2-2 1-10 2-9 3-3 4-3 4-3 WHITEN 1-10 2-4 2-9 1-10 1-0 2-0	OAK24 OAK32 OAK36 OAK37 OAK43 OAK43 OAK43 HAVEN driv WHITE20 WHITE20 WHITE21 OAK19 OAK09 OAK03	Matthews rush for 8 yards to the OAK32 (Tillman). La. Patterson rush for 4 yards to the OAK36, 1ST DOWN OAK, out-of-bounds (Eason). La. Patterson rush for 1 yard to the OAK37 (Geter). La. Patterson rush for 6 yards to the OAK43 (Thacker). Matthews rush for no gain to the OAK43 (Smith). Timeout Oakland, clock 04:07. Taylor punt 37 yards to the WHITE20, downed. 5 plays, 19 yards, 2:59 Te start at 03:57. Watkins rush for 6 yards to the WHITE26 (B. Turner). PENALTY WHITE false start (Clifton) 5 yards to the WHITE21. Mosby rush for 60 yards to the OAK19, 1ST DOWN WHITE, out-of-bounds (Moton). Mosby pass complete to M. Johnson for 10 yards to the OAK9, 1ST DOWN WHITE (B. Turner). Watkins rush for 6 yards to the OAK3 (Cauthen). Mosby rush for 3 yards to the OAK0, TOUCHDOWN, clock 02:01.	R
1-10 2-2 1-10 2-9 3-3 4-3 4-3 WHITEN 1-10 2-4 2-9 1-10 1-0 2-0 1-0	OAK24 OAK32 OAK36 OAK37 OAK43 OAK43 OAK43 HAVEN driv WHITE20 WHITE20 WHITE21 OAK19 OAK09 OAK03 OAK03	Matthews rush for 8 yards to the OAK32 (Tillman). La. Patterson rush for 4 yards to the OAK36, 1ST DOWN OAK, out-of-bounds (Eason). La. Patterson rush for 1 yard to the OAK37 (Geter). La. Patterson rush for 6 yards to the OAK43 (Thacker). Matthews rush for no gain to the OAK43 (Smith). Timeout Oakland, clock 04:07. Taylor punt 37 yards to the WHITE20, downed. 5 plays, 19 yards, 2:59 Te start at 03:57. Watkins rush for 6 yards to the WHITE26 (B. Turner). PENALTY WHITE false start (Clifton) 5 yards to the WHITE21. Mosby rush for 60 yards to the OAK19, 1ST DOWN WHITE, out-of-bounds (Moton). Mosby pass complete to M. Johnson for 10 yards to the OAK9, 1ST DOWN WHITE (B. Turner). Watkins rush for 6 yards to the OAK3 (Cauthen). Mosby rush for 3 yards to the OAK3 (Cauthen). Brewer kick attempt failed, PENALTY OAK roughing the kicker 2 yards to the OAK1, NO PLAY. Watkins rush attempt failed.	R
1-10 2-2 1-10 2-9 3-3 4-3 4-3 WHITEN 1-10 2-4 2-9 1-10 1-0 2-0 1-0	OAK24 OAK32 OAK36 OAK37 OAK43 OAK43 OAK43 HAVEN driv WHITE20 WHITE20 WHITE21 OAK19 OAK09 OAK03 OAK03	Matthews rush for 8 yards to the OAK32 (Tillman). La. Patterson rush for 4 yards to the OAK36, 1ST DOWN OAK, out-of-bounds (Eason). La. Patterson rush for 1 yard to the OAK37 (Geter). La. Patterson rush for 6 yards to the OAK43 (Thacker). Matthews rush for no gain to the OAK43 (Smith). Timeout Oakland, clock 04:07. Taylor punt 37 yards to the WHITE20, downed. 5 plays, 19 yards, 2:59 Te start at 03:57. Watkins rush for 6 yards to the WHITE26 (B. Turner). PENALTY WHITE false start (Clifton) 5 yards to the WHITE21. Mosby rush for 60 yards to the OAK19, 1ST DOWN WHITE, out-of-bounds (Moton). Mosby pass complete to M. Johnson for 10 yards to the OAK9, 1ST DOWN WHITE (B. Turner). Watkins rush for 6 yards to the OAK3 (Cauthen). Mosby rush for 3 yards to the OAK0, TOUCHDOWN, clock 02:01. Brewer kick attempt failed, PENALTY OAK roughing the kicker 2 yards to the OAK1, NO PLAY. Watkins rush attempt failed.	R
1-10 2-2 1-10 2-9 3-3 4-3 4-3 WHITEN 1-10 2-4 2-9 1-10 1-0 2-0 1-0	OAK24 OAK32 OAK36 OAK37 OAK43 OAK43 OAK43 HAVEN driv WHITE20 WHITE20 WHITE21 OAK19 OAK09 OAK03 OAK03	Matthews rush for 8 yards to the OAK32 (Tillman). La. Patterson rush for 4 yards to the OAK36, 1ST DOWN OAK, out-of-bounds (Eason). La. Patterson rush for 1 yard to the OAK37 (Geter). La. Patterson rush for 6 yards to the OAK43 (Thacker). Matthews rush for no gain to the OAK43 (Smith). Timeout Oakland, clock 04:07. Taylor punt 37 yards to the WHITE20, downed. 5 plays, 19 yards, 2:59 Te start at 03:57. Watkins rush for 6 yards to the WHITE26 (B. Turner). PENALTY WHITE false start (Clifton) 5 yards to the WHITE21. Mosby rush for 60 yards to the OAK19, 1ST DOWN WHITE, out-of-bounds (Moton). Mosby pass complete to M. Johnson for 10 yards to the OAK9, 1ST DOWN WHITE (B. Turner). Watkins rush for 6 yards to the OAK3 (Cauthen). Mosby rush for 3 yards to the OAK3 (Cauthen). Brewer kick attempt failed, PENALTY OAK roughing the kicker 2 yards to the OAK1, NO PLAY. Watkins rush attempt failed.	R
1-10 2-2 1-10 2-9 3-3 4-3 4-3 WHITEN 1-10 2-4 2-9 1-10 1-0 2-0 1-0	OAK24 OAK32 OAK36 OAK37 OAK43 OAK43 OAK43 HAVEN driv WHITE20 WHITE20 WHITE21 OAK19 OAK09 OAK03 OAK03	Matthews rush for 8 yards to the OAK32 (Tillman). La. Patterson rush for 4 yards to the OAK36, 1ST DOWN OAK, out-of-bounds (Eason). La. Patterson rush for 1 yard to the OAK37 (Geter). La. Patterson rush for 6 yards to the OAK43 (Thacker). Matthews rush for no gain to the OAK43 (Smith). Timeout Oakland, clock 04:07. Taylor punt 37 yards to the WHITE20, downed. 5 plays, 19 yards, 2:59 Te start at 03:57. Watkins rush for 6 yards to the WHITE26 (B. Turner). PENALTY WHITE false start (Clifton) 5 yards to the WHITE21. Mosby rush for 60 yards to the OAK19, 1ST DOWN WHITE, out-of-bounds (Moton). Mosby pass complete to M. Johnson for 10 yards to the OAK9, 1ST DOWN WHITE (B. Turner). Watkins rush for 6 yards to the OAK3 (Cauthen). Mosby rush for 3 yards to the OAK3 (Cauthen). Mosby rush for 3 yards to the OAK0, TOUCHDOWN, clock 02:01. Brewer kick attempt failed, PENALTY OAK roughing the kicker 2 yards to the OAK1, NO PLAY. Watkins rush attempt failed. Oakland 9, Whitehaven 12	R
1-10 2-2 1-10 2-9 3-3 4-3 4-3 WHITEN 1-10 2-4 2-9 1-10 1-0 2-0 1-0	OAK24 OAK32 OAK36 OAK37 OAK43 OAK43 OAK43 HAVEN driv WHITE20 WHITE21 OAK19 OAK09 OAK03 OAK03 OAK01	Matthews rush for 8 yards to the OAK32 (Tillman). La. Patterson rush for 4 yards to the OAK36, 1ST DOWN OAK, out-of-bounds (Eason). La. Patterson rush for 1 yard to the OAK37 (Geter). La. Patterson rush for 6 yards to the OAK43 (Thacker). Matthews rush for no gain to the OAK43 (Smith). Timeout Oakland, clock 04:07. Taylor punt 37 yards to the WHITE20, downed. 5 plays, 19 yards, 2:59 e start at 03:57. Watkins rush for 6 yards to the WHITE26 (B. Turner). PENALTY WHITE false start (Clifton) 5 yards to the WHITE21. Mosby rush for 60 yards to the OAK19, 1ST DOWN WHITE, out-of-bounds (Moton). Mosby pass complete to M. Johnson for 10 yards to the OAK9, 1ST DOWN WHITE (B. Turner). Watkins rush for 6 yards to the OAK3 (Cauthen). Mosby rush for 3 yards to the OAK0, TOUCHDOWN, clock 02:01. Brewer kick attempt failed, PENALTY OAK roughing the kicker 2 yards to the OAK1, NO PLAY. Watkins rush attempt failed. Oakland 9, Whitehaven 12 5 plays, 80 yards, 1:56 Brewer kickoff 26 yards to the OAK34, B. Turner return 0 yards to the OAK34.	R
1-10 2-2 1-10 2-9 3-3 4-3 4-3 WHITEN 1-10 2-4 2-9 1-10 1-0 2-0 1-0	OAK24 OAK32 OAK36 OAK37 OAK43 OAK43 OAK43 HAVEN driv WHITE20 WHITE21 OAK19 OAK09 OAK03 OAK03 OAK01	Matthews rush for 8 yards to the OAK32 (Tillman). La. Patterson rush for 4 yards to the OAK36, 1ST DOWN OAK, out-of-bounds (Eason). La. Patterson rush for 1 yard to the OAK37 (Geter). La. Patterson rush for 6 yards to the OAK43 (Thacker). Matthews rush for no gain to the OAK43 (Smith). Timeout Oakland, clock 04:07. Taylor punt 37 yards to the WHITE20, downed. 5 plays, 19 yards, 2:59 Te start at 03:57. Watkins rush for 6 yards to the WHITE26 (B. Turner). PENALTY WHITE false start (Clifton) 5 yards to the WHITE21. Mosby rush for 60 yards to the OAK19, 1ST DOWN WHITE, out-of-bounds (Moton). Mosby pass complete to M. Johnson for 10 yards to the OAK9, 1ST DOWN WHITE (B. Turner). Watkins rush for 6 yards to the OAK3 (Cauthen). Mosby rush for 3 yards to the OAK0, TOUCHDOWN, clock 02:01. Brewer kick attempt failed, PENALTY OAK roughing the kicker 2 yards to the OAK1, NO PLAY. Watkins rush attempt failed. Oakland 9, Whitehaven 12 5 plays, 80 yards, 1:56 Brewer kickoff 26 yards to the OAK34, B. Turner return 0 yards to the OAK34. Eart at 02:01.	R
1-10 2-2 1-10 2-9 3-3 4-3 4-3 WHITEN 1-10 2-4 2-9 1-10 1-0 2-0 1-0	OAK24 OAK32 OAK36 OAK37 OAK43 OAK43 OAK43 HAVEN driv WHITE20 WHITE20 WHITE21 OAK19 OAK09 OAK03 OAK03 OAK01	Matthews rush for 8 yards to the OAK32 (Tillman). La. Patterson rush for 4 yards to the OAK36, 1ST DOWN OAK, out-of-bounds (Eason). La. Patterson rush for 1 yard to the OAK37 (Geter). La. Patterson rush for 6 yards to the OAK43 (Thacker). Matthews rush for no gain to the OAK43 (Smith). Timeout Oakland, clock 04:07. Taylor punt 37 yards to the WHITE20, downed. 5 plays, 19 yards, 2:59 e start at 03:57. Watkins rush for 6 yards to the WHITE26 (B. Turner). PENALTY WHITE false start (Clifton) 5 yards to the WHITE21. Mosby rush for 60 yards to the OAK19, 1ST DOWN WHITE, out-of-bounds (Moton). Mosby pass complete to M. Johnson for 10 yards to the OAK9, 1ST DOWN WHITE (B. Turner). Watkins rush for 6 yards to the OAK3 (Cauthen). Mosby rush for 3 yards to the OAK0, TOUCHDOWN, clock 02:01. Brewer kick attempt failed, PENALTY OAK roughing the kicker 2 yards to the OAK1, NO PLAY. Watkins rush attempt failed. Oakland 9, Whitehaven 12 5 plays, 80 yards, 1:56 Brewer kickoff 26 yards to the OAK34, B. Turner return 0 yards to the OAK34.	R P
1-10 2-2 1-10 2-9 3-3 4-3 4-3 WHITEN 1-10 2-4 2-9 1-10 1-0 2-0 1-0	OAK24 OAK32 OAK36 OAK37 OAK43 OAK43 OAK43 HAVEN driv WHITE20 WHITE26 WHITE21 OAK19 OAK09 OAK03 OAK03 OAK01	Matthews rush for 8 yards to the OAK32 (Tillman). La. Patterson rush for 4 yards to the OAK36, 1ST DOWN OAK, out-of-bounds (Eason). La. Patterson rush for 1 yard to the OAK37 (Geter). La. Patterson rush for 6 yards to the OAK43 (Thacker). Matthews rush for no gain to the OAK43 (Smith). Timeout Oakland, clock 04:07. Taylor punt 37 yards to the WHITE20, downed. 5 plays, 19 yards, 2:59 e start at 03:57. Watkins rush for 6 yards to the WHITE26 (B. Turner). PENALTY WHITE false start (Clifton) 5 yards to the WHITE21. Mosby rush for 60 yards to the OAK19, 1ST DOWN WHITE, out-of-bounds (Moton). Mosby pass complete to M. Johnson for 10 yards to the OAK9, 1ST DOWN WHITE (B. Turner). Watkins rush for 6 yards to the OAK3 (Cauthen). Mosby rush for 3 yards to the OAK3 (Cauthen). Mosby rush for 3 yards to the OAK3 (Cauthen). Mosby rush for 6 yards to the OAK3 (Touthen). Watkins rush for 6 yards to the OAK3 (Touthen). Watkins rush for 6 yards to the OAK3 (Touthen). Oakland 9, Whitehaven 12 5 plays, 80 yards, 1:56 Brewer kickoff 26 yards to the OAK34, B. Turner return 0 yards to the OAK34. **art at 02:01.* Matthews pass complete to Stevens for 14 yards to the OAK48, 1ST DOWN OAK (R. Williams), PENALTY WHITE roughing passer 15 yards to the WHITE37, 1ST DOWN OAK.	R P
1-10 2-2 1-10 2-9 3-3 4-3 4-3 WHITEN 1-10 2-4 2-9 1-10 1-0 2-0 1-0 1-0 1-0	OAK24 OAK32 OAK36 OAK37 OAK43 OAK43 OAK43 AVEN driv WHITE20 WHITE26 WHITE21 OAK19 OAK09 OAK03 OAK03 OAK01 ND drive st OAK34 10. WHITE37	Matthews rush for 8 yards to the OAK32 (Tillman). La. Patterson rush for 4 yards to the OAK36, 1ST DOWN OAK, out-of-bounds (Eason). La. Patterson rush for 1 yard to the OAK37 (Geter). La. Patterson rush for 6 yards to the OAK43 (Thacker). Matthews rush for no gain to the OAK43 (Smith). Timeout Oakland, clock 04:07. Taylor punt 37 yards to the WHITE20, downed. 5 plays, 19 yards, 2:59 Te start at 03:57. Watkins rush for 6 yards to the WHITE26 (B. Turner). PENALTY WHITE false start (Clifton) 5 yards to the WHITE21. Mosby rush for 60 yards to the OAK19, 1ST DOWN WHITE, out-of-bounds (Moton). Mosby pass complete to M. Johnson for 10 yards to the OAK9, 1ST DOWN WHITE (B. Turner). Watkins rush for 6 yards to the OAK3 (Cauthen). Mosby rush for 3 yards to the OAK0, TOUCHDOWN, clock 02:01. Brewer kick attempt failed, PENALTY OAK roughing the kicker 2 yards to the OAK1, NO PLAY. Watkins rush attempt failed. Dakland 9, Whitehaven 12 5 plays, 80 yards, 1:56 Brewer kickoff 26 yards to the OAK34, B. Turner return 0 yards to the OAK34. Tart at 02:01. Matthews pass complete to Stevens for 14 yards to the OAK48, 1ST DOWN OAK (R. Williams), PENALTY WHITE roughing passer 15 yards to the WHITE37, 1ST DOWN OAK. PENALTY OAK false start (Boone) 6 yards to the WHITE43.	R P
1-10 2-2 1-10 2-9 3-3 4-3 4-3 WHITEH 1-10 2-4 2-9 1-10 1-0 1-0 1-0 1-0 1-10 1-10	OAK24 OAK32 OAK36 OAK37 OAK43 OAK43 OAK43 HAVEN driv WHITE20 WHITE26 WHITE21 OAK19 OAK09 OAK03 OAK03 OAK01 ND drive st OAK34 10. WHITE37 WHITE43	Matthews rush for 8 yards to the OAK32 (Tillman). La. Patterson rush for 4 yards to the OAK36, 1ST DOWN OAK, out-of-bounds (Eason). La. Patterson rush for 1 yard to the OAK37 (Geter). La. Patterson rush for 6 yards to the OAK43 (Thacker). Matthews rush for no gain to the OAK43 (Smith). Timeout Oakland, clock 04:07. Taylor punt 37 yards to the WHITE20, downed. 5 plays, 19 yards, 2:59 e start at 03:57. Watkins rush for 6 yards to the WHITE26 (B. Turner). PENALTY WHITE false start (Clifton) 5 yards to the WHITE21. Mosby rush for 60 yards to the OAK19, 1ST DOWN WHITE, out-of-bounds (Moton). Mosby pass complete to M. Johnson for 10 yards to the OAK9, 1ST DOWN WHITE (B. Turner). Watkins rush for 6 yards to the OAK3 (Cauthen). Mosby rush for 3 yards to the OAK3 (Cauthen). Mosby rush for 3 yards to the OAK3 (Cauthen). Mosby rush for 3 yards to the OAK3 (Cauthen). Mosby rush for 8 yards to the OAK3 (Tauthen). Mosby rush for 8 yards to the OAK3 (Tauthen). Mosby rush for 8 yards to the OAK3 (Tauthen). Mosby rush for 9 yards to the OAK3 (Tauthen). Mosby rush for 8 yards to the OAK3 (Tauthen). Mosby rush for 9 yards to the OAK3 (Tauthen). Mosby rush for 8 yards to the OAK3 (Tauthen). Mosby rush for 8 yards to the OAK3 (Tauthen). Mosby rush for 8 yards to the OAK3 (Tauthen). Mosby rush for 9 yards to the OAK3 (Tauthen). Mosby rush for 8 yards to the OAK3 (Tauthen). Mosby rush for 8 yards to the OAK3 (Tauthen). Mosby rush for 8 yards to the OAK3 (Tauthen). Mosby rush for 8 yards to the OAK3 (Tauthen). Mosby rush for 8 yards to the OAK4, Tauthen OAK4, Tauth	R P
1-10 2-2 1-10 2-9 3-3 4-3 4-3 WHITEH 1-10 2-4 2-9 1-10 1-0 1-0 1-0 1-0 1-10 1-10 1-10 1	OAK24 OAK32 OAK36 OAK37 OAK43 OAK43 OAK43 OAK43 HAVEN driv WHITE20 WHITE26 WHITE21 OAK19 OAK09 OAK03 OAK03 OAK01 ND drive st OAK34 10. WHITE37 WHITE43 WHITE37	Matthews rush for 8 yards to the OAK32 (Tillman). La. Patterson rush for 4 yards to the OAK36, IST DOWN OAK, out-of-bounds (Eason). La. Patterson rush for 1 yard to the OAK37 (Geter). La. Patterson rush for 6 yards to the OAK43 (Thacker). Matthews rush for no gain to the OAK43 (Smith). Timeout Oakland, clock 04:07. Taylor punt 37 yards to the WHITE20, downed. 5 plays, 19 yards, 2:59 Te start at 03:57. Watkins rush for 6 yards to the WHITE26 (B. Turner). PENALTY WHITE false start (Clifton) 5 yards to the WHITE21. Mosby rush for 60 yards to the OAK3, 1ST DOWN WHITE, out-of-bounds (Moton). Mosby pass complete to M. Johnson for 10 yards to the OAK9, 1ST DOWN WHITE (B. Turner). Watkins rush for 6 yards to the OAK3 (Cauthen). Mosby rush for 3 yards to the OAK0, TOUCHDOWN, clock 02:01. Brewer kick attempt failed, PENALTY OAK roughing the kicker 2 yards to the OAK1, NO PLAY. Watkins rush attempt failed. Oakland 9, Whitehaven 12 5 plays, 80 yards, 1:56 Brewer kickoff 26 yards to the OAK34, B. Turner return 0 yards to the OAK34. Tart at 02:01. Matthews pass complete to Stevens for 14 yards to the OAK48, 1ST DOWN OAK (R. Williams), PENALTY WHITE roughing passer 15 yards to the WHITE37, 1ST DOWN OAK. PENALTY OAK false start (Boone) 6 yards to the WHITE37 (Miller). Matthews pass incomplete to Stevens for 6 yards to the WHITE37 (Miller). Matthews pass incomplete to Rooks (Whitmore), QB hurry by Whitmore.	R P
1-10 2-2 1-10 2-9 3-3 4-3 4-3 WHITEH 1-10 2-4 2-9 1-10 1-0 2-0 1-0 1-0 1-0 1-10 1-10 3-10	OAK24 OAK32 OAK36 OAK37 OAK43 OAK43 OAK43 OAK43 HAVEN driv WHITE20 WHITE21 OAK19 OAK09 OAK03 OAK03 OAK01 ND drive st OAK34 10. WHITE37 WHITE37 WHITE37 WHITE37	Matthews rush for 8 yards to the OAK32 (Tillman). La. Patterson rush for 4 yards to the OAK36, IST DOWN OAK, out-of-bounds (Eason). La. Patterson rush for 1 yard to the OAK37 (Geter). La. Patterson rush for 6 yards to the OAK43 (Thacker). Matthews rush for no gain to the OAK43 (Smith). Timeout Oakland, clock 04:07. Taylor punt 37 yards to the WHITE20, downed. 5 plays, 19 yards, 2:59 e start at 03:57. Watkins rush for 6 yards to the WHITE26 (B. Turner). PENALTY WHITE false start (Clifton) 5 yards to the WHITE21. Mosby rush for 60 yards to the OAK19, 1ST DOWN WHITE, out-of-bounds (Moton). Mosby pass complete to M. Johnson for 10 yards to the OAK9, 1ST DOWN WHITE (B. Turner). Watkins rush for 6 yards to the OAK3 (Cauthen). Mosby rush for 3 yards to the OAK0, TOUCHDOWN, clock 02:01. Brewer kick attempt failed, PENALTY OAK roughing the kicker 2 yards to the OAK1, NO PLAY. Watkins rush attempt failed. Oakland 9, Whitehaven 12 5 plays, 80 yards, 1:56 Brewer kickoff 26 yards to the OAK34, B. Turner return 0 yards to the OAK34. cart at 02:01. Matthews pass complete to Stevens for 14 yards to the OAK48, 1ST DOWN OAK (R. Williams), PENALTY WHITE roughing passer 15 yards to the WHITE37, 1ST DOWN OAK. PENALTY OAK false start (Boone) 6 yards to the WHITE43. Matthews pass complete to Stevens for 6 yards to the WHITE35, out-of-bounds (Gray).	R P
1-10 2-2 1-10 2-9 3-3 4-3 4-3 WHITEN 1-10 2-4 2-9 1-10 1-0 1-0 1-0 1-10 1-10 1-10 1-110 1-16 2-10 3-10 4-18	OAK24 OAK32 OAK36 OAK37 OAK43 OAK43 OAK43 OAK43 HAVEN driv WHITE20 WHITE26 WHITE21 OAK19 OAK09 OAK03 OAK03 OAK01 ND drive st OAK34 10. WHITE37 WHITE43 WHITE37 WHITE43 WHITE37 WHITE45	Matthews rush for 8 yards to the OAK32 (Tillmann). La. Patterson rush for 1 yard to the OAK36, 1ST DOWN OAK, out-of-bounds (Eason). La. Patterson rush for 1 yard to the OAK37 (Geter). La. Patterson rush for 6 yards to the OAK43 (Thacker). Matthews rush for no gain to the OAK43 (Smith). Timeout Oakland, clock 04:07. Taylor punt 37 yards to the WHITE20, downed. 5 plays, 19 yards, 2:59 Te start at 03:57. Watkins rush for 6 yards to the WHITE26 (B. Turner). PENALTY WHITE false start (Clifton) 5 yards to the WHITE21. Mosby rush for 60 yards to the OAK19, 1ST DOWN WHITE, out-of-bounds (Moton). Mosby pass complete to M. Johnson for 10 yards to the OAK9, 1ST DOWN WHITE (B. Turner). Watkins rush for 6 yards to the OAK3 (Cauthen). Mosby rush for 3 yards to the OAK3 (Cauthen). Mosby rush for 3 yards to the OAK3 (Cauthen). Mosby rush for 3 yards to the OAK3 (Toucht DOWN, clock 02:01. Brewer kick attempt failed, PENALTY OAK roughing the kicker 2 yards to the OAK1, NO PLAY. Watkins rush attempt failed. Oakland 9, Whitehaven 12 5 plays, 80 yards, 1:56 Brewer kickoff 26 yards to the OAK34, B. Turner return 0 yards to the OAK34. **cart at 02:01.* Matthews pass complete to Stevens for 14 yards to the OAK48, 1ST DOWN OAK (R. Williams), PENALTY WHITE roughing passer 15 yards to the WHITE37, 1ST DOWN OAK. PENALTY OAK false start (Boone) 6 yards to the WHITE43. Matthews pass incomplete to Stevens for 6 yards to the WHITE43. Matthews pass incomplete to Stevens for 10 sos of 8 yards to the WHITE45, out-of-bounds (Gray). Timeout Oakland, clock 00:47.	R P
1-10 2-2 1-10 2-9 3-3 4-3 4-3 WHITEN 1-10 2-4 2-9 1-10 1-0 2-0 1-0 1-0 1-10 1-10 1-10 1-1	OAK24 OAK32 OAK36 OAK37 OAK43 OAK43 OAK43 OAK43 HAVEN driv WHITE20 WHITE20 WHITE21 OAK19 OAK09 OAK03 OAK03 OAK03 OAK01 ND drive st OAK34 10. WHITE37 WHITE43 WHITE43 WHITE45 WHITE45	Matthews rush for 8 yards to the OAK32 (Tillman). La. Patterson rush for 4 yards to the OAK36, IST DOWN OAK, out-of-bounds (Eason). La. Patterson rush for 1 yard to the OAK37 (Geter). La. Patterson rush for 6 yards to the OAK43 (Thacker). Matthews rush for no gain to the OAK43 (Smith). Timeout Oakland, clock 04:07. Taylor punt 37 yards to the WHITE20, downed. 5 plays, 19 yards, 2:59 e start at 03:57. Watkins rush for 6 yards to the WHITE26 (B. Turner). PENALTY WHITE false start (Clifton) 5 yards to the WHITE21. Mosby rush for 60 yards to the OAK19, 1ST DOWN WHITE, out-of-bounds (Moton). Mosby pass complete to M. Johnson for 10 yards to the OAK9, 1ST DOWN WHITE (B. Turner). Watkins rush for 6 yards to the OAK3 (Cauthen). Mosby rush for 3 yards to the OAK0, TOUCHDOWN, clock 02:01. Brewer kick attempt failed, PENALTY OAK roughing the kicker 2 yards to the OAK1, NO PLAY. Watkins rush attempt failed. Oakland 9, Whitehaven 12 5 plays, 80 yards, 1:56 Brewer kickoff 26 yards to the OAK34, B. Turner return 0 yards to the OAK34. cart at 02:01. Matthews pass complete to Stevens for 14 yards to the OAK48, 1ST DOWN OAK (R. Williams), PENALTY WHITE roughing passer 15 yards to the WHITE37, 1ST DOWN OAK. PENALTY OAK false start (Boone) 6 yards to the WHITE43. Matthews pass complete to Stevens for 6 yards to the WHITE35, out-of-bounds (Gray).	R P

at WHITE46.

- WHITEHAVEN drive start at 00:40.

 1-10 WHITE46 Timeout Whitehaven, clock 00:40.

 1-10 WHITE46 TEAM rush for loss of 2 yards to the WHITE44.

 2-12 WHITE44 End of game, clock 00:00.

1 plays, -2 yards, 0:40

Oakland 9, Whitehaven 12

		Time	1:	1st Downs			Conve	rsions			
Quarter Summary	Score	Poss	R	Ρ	X	Т	3rd	4th	Rushing	Passing	Penalties
Oakland	0	06:49	1	2	1	4	1-4	0-1	9-31	4-6-0-23	4-38
Whitehaven	12	05:11	2	4	0	6	1-3	2-2	11-110	4-9-0-47	4-30

Quickie Statistics (4th Quarter only) Oakland vs. Whitehaven (12/3/2016 at Cookeville, Tenn.)

	OAK	WHITE
Score	0	12
FIRST DOWNS	4	6
RUSHES-YARDS (NET)	9-31	11-110
PASSING-YARDS (NET)	23	47
Passes Att-Comp-Int	6-4-0	9-4-0
TOTAL OFFENSE PLAYS-YARDS	15-54	20-157
Fumble Returns-Yards	0-0	1-0
Punt Returns-Yards	0-0	1-0
Kickoff Returns-Yards	2-0	0-0
Interception Returns-Yards	0-0	0-0
Punts (Number-Avg)	2-28.0	-
Fumbles-Lost	1-1	0-0
Penalties-Yards	4-38	4-30
Possession Time	06:49	05:11
Third-Down Conversions	1-4	1-3
Fourth-Down Conversions	0-1	2-2

Oakland Whitehaven

Rushing	No.	Gain	Loss	Net	TD	Avg	Lg	Rushing	No.	Gain	Loss	Net	TD	Avg	Lg
La. Patterson	4	22	0	22	0	5.5	11	Watkins	7	37	0	37	1	5.3	8
Roper	1	0	-3	-3	0	-3		Mosby	3	75	0	75	1	25	60
Matthews	3	13	0	13	0	4.3	8								

Passing	C-A-I	Yds	TD	Lg	Sack	Passing	C-A-I	Yds	TD	Lg	Sack
Matthews	4-6-0	19	0	14	0	Mosby	4-9-0	47	0	21	0

Receiving		No.	Yards	TD	Tgt	Lg	Receiving		No.	Yards	TD	Tgt	Lg
Stevens		3	12	0	3	14	M. Johnson		2	15	0	4	10
Gamble		0	0	0	1		Richardson		2	32	0	2	21
Rooks		1	11	0	2	11	Garrett		0	0	0	1	
Punting	No.	Yds	Avg	Lng	In20	ТВ	Punting	No.	Yds	Avg	Lng	In20	ТВ

Taylor	2	56	28.0	37	0	0

Punt Returns	No.	Yards	TD	Lg	Punt Returns	No.	Yards	TD	Lg
					R. Williams	1	0	0	0

Kick Returns	No.	Yards	TD	Lg	Kick Returns	No.	Yards	TD	Lg
B. Turner	1	0	0	0					
Cauthen	1	0	0	0					

Tackles	UA-A	Total	Sacks	TFL	Tackles	UA-A	Total	Sacks	TFL
Cauthen	2-0	2.0	0.0	0.0	Tillman	2-0	2.0	0.0	0.0
B. Turner	2-0	2.0	0.0	0.0	Eason	2-1	2.5	0.0	1.0
Cantrell	1-0	1.0	0.0	0.0	Smith	1-1	1.5	0.0	0.0
Onwumere	1-0	1.0	0.0	0.0	Wilson	1-0	1.0	1.0	1.0

		Scoring Play	V-H
4th	06:56	WHITE - Watkins 5 yd TD RUSH 14-64 2:35	9-6
4th	02:01	WHITE - Mosby 3 vd TD RUSH 5-80 1:56	9-12

2015 Class 6A State Football Playoffs







vo teams from the same region meet in the semifinal round, the team seeded higher in the region standings shall host.										

November 7 - December 6, 2014





November 8 - December 7, 2013





November 2 - December 1, 2012





November 4 - December 3, 2011





November 5 - December 4, 2010





November 6 - December 5, 2009





November 7 - December 6, 2008





Scoring Summary

Scoring Summary (Final) 2008 Blue Cross Bowl

Oakland vs Franklin (Dec 6, 2008 at Murfreesboro, TN)

Oakland (14-1) vs. Franklin (13-2)

Date: Dec 6, 2008 • Site: Murfreesboro, TN • Stadium: Floyd • Attendance:

Score by Quarters	1	2	3	4	Score
Oakland	6	7	0	7	20
Franklin	7	0	0	6	13

SCORING SUMMAR	RY	OAK -FRANK
1st 08:44 FRANK	Lee, Keylo 27 yd pass from Nichols, Graham (Chapuis, Nathan kick)	
	7 plays, 59 yards, TOP 3:16	0 - 7
02:09 OAK	Bass, Sam 44 yd run (Hornsby, Trevor kick failed)	
	11 plays, 84 yards, TOP 6:35	6 - 7
2nd 06:14 OAK	Bass, Sam 3 yd run (Hornsby, Trevor kick)	
	4 plays, 19 yards, TOP 1:25	13 - 7
4th 07:11 FRANK	Ford, Alex 16 yd run (Chapuis, Nathan kick failed)	
	7 plays, 45 yards, TOP 3:13	13 - 13
00:09 OAK	Bass, Sam 1 yd run (Hornsby, Trevor kick)	
	15 plays, 72 yards, TOP 7:02	20 - 13

Kickoff time: 7:07 PM • End of Game: 9:28 PM • Total elapsed time: 2:21

Referee: L. Hutchinson • Umpire: Doug Dillinger • Linesman: Shelby Miller • Line judge: Janson

Martin • Back judge: Scott Held • Field judge: E. Guthrie ECO • Scorer: Layman/Morris •

Temperature: 40 • Wind: 8 at SW • Weather: Cloudy

Offensive MVP: #6 - Sam Bass, Oakland Defensive MVP: #48 - Nick Gordon, Franklin

Team Statistics

Team Statistics (Final) 2008 Blue Cross Bowl

Oakland vs Franklin (Dec 6, 2008 at Murfreesboro, TN)

id vs Franklin (Dec 0, 2008 a	at ividi	ii eesbo
Team Totals	OAK	
FIRST DOWNS	16	15
Rushing	16	7
Passing	0	8
Penalty	0	0
NET YARDS RUSHING	270	149
Rushing Attempts	58	26
Average Per Rush	4.7	5.7
Rushing Touchdowns	3	1
Yards Gained Rushing	288	151
Yards Lost Rushing	18	2
NET YARDS PASSING	0	129
Completions-Attempts-Int	0-2-0	10-13-0
Average Per Attempt	0.0	9.9
Average Per Completion	0.0	12.9
Passing Touchdowns	0	1
TOTAL OFFENSE YARDS	270	278
Total offense plays	60	39
Average Gain Per Play	4.5	7.1
Fumbles: Number-Lost	2-0	2-2
Penalties: Number-Yards	6-46	3-16
PUNTS-YARDS	2-65	0-0
Average Yards Per Punt	32.5	0.0
Net Yards Per Punt	30.0	0.0
Inside 20	0	0
50+ Yards	0	0
Touchbacks	0	0
Fair catch	0	0
KICKOFFS-YARDS	4-132	3-145
Average Yards Per Kickoff	33.0	48.3
Net Yards Per Kickoff	25.0	36.7
Touchbacks	0	0
Punt returns: Number-Yards-TD	0-0-0	1-5-0
Average Per Return	0.0	5.0
Kickoff returns: Number-Yds-TD	3-35-0	4-32-0
Average Per Return	11.7	8.0
Interceptions: Number-Yds-TD	0-0-0	0-0-0
Fumble Returns: Number-Yds-TD	2-56-0	0-0-0
Miscellaneous Yards	0	0
Possession Time	29:18	18:33
1st Quarter	6:35	5:25
2nd Quarter	8:17	3:43
3rd Quarter	5:48	6:12
4th Quarter	8:38	3:13
Third-Down Conversions	7 of 13	3 of 5
Fourth-Down Conversions	2 of 3	0 of 2
Red-Zone Scores-Chances	2-3	1-2
Sacks By: Number-Yards	0-0	0-0
PAT Kicks	2-3	1-2
Field Goals	0-0	0-0

Individual Statistics

Individual Statistics (Final) 2008 Blue Cross Bowl

Oakland vs Franklin (Dec 6, 2008 at Murfreesboro, TN) Oakland Franklin

RUSHING	No.	Gain	Loss	Net	TD	Lg	Avg.
Valentine, P.	28	122	5	117	0	16	4.2
Bass, Sam	15	111	0	111	3	44	7.4
Nelson, B.J.	11	48	11	37	0	9	3.4
Frasier, Dre	3	7	0	7	0	3	2.3
TEAM	1	0	2	-2	0	0	-2.0
Totals	58	288	18	270	3	44	4.7

RUSHING	No.	Gain	Loss	Net	TD	Lg	Avg.
Ford, Alex	20	103	1	102	1	16	5.1
Lee, Keylo	6	48	1	47	0	29	7.8
Totals	26	151	2	149	1	29	5.7

PASSING	Cmp-Att-Int	Yds	TD	Long	Sack
Adams, C.	0-2-0	0	0	0	0
Totals	0-2-0	0	0	0	0

PASSING	Cmp-Att-Int	Yds	TD	Long	Sack
Nichols, Graham	10-13-0	129	1	27	0
Totals	10-13-0	129	1	27	0

RECEIVING	No.	Yds	TD	Lg	
Totals	Ο	Ο	Ω	Ο	

RECEIVING	No.	Yds	TD	Lg
Lee, Keylo	3	50	1	27
Eaton, Jarriell	3	46	0	17
Kibler, Danny	1	18	0	18
Starnes, Jamal	1	9	0	9
Sellers, Ramsey	1	7	0	7
Ford, Alex	1	-1	0	0
Totals	10	129	1	27

PUNTING	No.	Yds	Avg	Long	In20	ТВ
Nelson, B.J.	2	65	32.5	37	0	0
Totals	2	65	32.5	37	0	0

PUNTING	No.	Yds	Avg Long I		In20	TB
Totals	0	0	0.0	0	0	0

	Punts			Ki	ckoff	ſs	Intercept		
ALL RETURNS	No	Yds	Lg	No	Yds	Lg	No	Yds	Lg
Nelson, B.J.	0	0	0	2	19	16	0	0	0
Wade, Deion	0	0	0	1	16	16	0	0	0
Totals	0	0	0	3	35	16	0	0	0
	_					_			

	F	Punts	;	Ki	ckoff	S	Intercept		
ALL RETURNS	No	Yds	Lg	No	Yds	Lg	No	Yds	Lg
Ford, Alex	1	5	5	3	18	11	0	0	0
Nathan, Cole	0	0	0	1	14	14	0	0	0
Totals	1	5	5	4	32	14	0	0	0

ALL PURPOSE	Rush	Rcv	KR	PR	IR	Total
Valentine, P.	117	0	0	0	0	117
Bass, Sam	111	0	0	0	0	111
Nelson, B.J.	37	0	19	0	0	56
Wade, Deion	0	0	16	Ο	0	16
Frasier, Dre	7	0	0	Ο	0	7
TEAM	-2	0	0	0	0	-2
Totals	270	0	35	0	0	305

ALL PURPOSE	Rush	Rcv	KR	PR	IR	Total
Ford, Alex	102	-1	18	5	0	124
Lee, Keylo	47	50	0	0	0	97
Eaton, Jarriell	0	46	0	0	0	46
Kibler, Danny	0	18	0	0	0	18
Nathan, Cole	0	0	14	0	0	14
Starnes, Jamal	0	9	0	0	0	9
Sellers, Ramsey	0	7	0	0	0	7
Totals	149	129	32	5	0	315

FIELD GOAL ATTEMPTS

FIELD GOAL ATTEMPTS

KICKOFFS No. Yds TB OB Avg.
Hornsby, Trevor 4 132 0 0 33.0

KICKOFFS No. Yds TB OB Avg.
Gentry, John 3 145 0 0 48.3

FUMBLES: Oakland-Nelson, B.J. 2-0. Franklin-Lee, Keylo 1-1; Ford, Alex 1-1.

Drive Chart

Drive Chart (Final)
2008 Blue Cross Bowl
Oakland vs Franklin (Dec 6, 2008 at Murfreesboro, TN)

		Dri	ve Stai	rted		Drive Ended			Consu	med	
Team	Qtr	Spot	Time	Obtained	Spot	Time		How Lost	PI-Yds	TOP	RZ
OAK	1st	016	08:44	Kickoff	F00	02:09	*	TOUCHDOWN	11-84	6:35	
OAK	2nd	F40	11:47	Fumble	F20	07:51		Downs	10-20	3:56	#
OAK	2nd	F19	07:39	Fumble	F00	06:14	*	TOUCHDOWN	4-19	1:25	#
OAK	2nd	O33	02:56	Downs	O45	00:00		End of half	9-12	2:56	
OAK	3rd	026	12:00	Kickoff	049	06:49		Punt	8-23	5:11	
OAK	3rd	009	00:37	Downs	013	10:24		Punt	3-4	2:13	
OAK	4th	028	07:11	Kickoff	F00	00:09	*	TOUCHDOWN	15-72	7:02	#
FRANK	1st	F41	12:00	Kickoff	000	08:44	*	TOUCHDOWN	7-59	3:16	
FRANK	1st	F44	02:09	Kickoff	012	11:47		Fumble	5-44	2:22	
FRANK	2nd	F20	07:51	Downs	F22	07:39		Fumble	2-2	0:12	
FRANK	2nd	F27	06:14	Kickoff	O33	02:56		Downs	6-40	3:18	
FRANK	3rd	F40	12:00	Possession	F40	12:00		Kickoff	0-0	0:00	
FRANK	3rd	F23	06:49	Punt	009	00:37		Downs	11-68	6:12	#
FRANK	4th	O45	10:24	Punt	000	07:11	*	TOUCHDOWN	7-45	3:13	#
FRANK	4th	F28	00:09	Kickoff	F42	00:00		0:00	1-14	0:00	

	1st	2nd	3rd	4th	1st	2nd	
Oakland	Qtr	Qtr	Qtr	Qtr	Half	Half	Total
Time of possession	06:35	08:17	05:48	08:38	14:52	14:26	29:18
3rd Down Conversions	1/2	2/4	1/2	3/5	3/6	4/7	7/13
Average field position	016	F42	017	028	O47	021	036
4th Down Conversions	1/1	0/1	0/0	1/1	1/2	1/1	2/3

	1st	2nd	3rd	4th	1st	2nd	
Franklin	Qtr	Qtr	Qtr	Qtr	Half	Half	Total
Time of possession	05:25	03:43	06:12	03:13	09:08	09:25	18:33
3rd Down Conversions	1/1	0/1	0/1	2/2	1/2	2/3	3/5
Average field position	F42	F23	F23	O45	F33	F39	F35
4th Down Conversions	0/0	0/1	0/1	0/0	0/1	0/1	0/2

Drive Chart (By Quarter)

		Dri	ve Sta	rted		Driv	e E	Ended	Consu	med	
Team	Qtr	Spot	Time	Obtained	Spot	Time		How Lost	PI-Yds	TOP	RZ
FRANK	1st	F41	12:00	Kickoff	000	08:44	*	TOUCHDOWN	7-59	3:16	
OAK	1st	016	08:44	Kickoff	F00	02:09	*	TOUCHDOWN	11-84	6:35	
FRANK	1st	F44	02:09	Kickoff	012	11:47		Fumble	5-44	2:22	
OAK	2nd	F40	11:47	Fumble	F20	07:51		Downs	10-20	3:56	#
FRANK	2nd	F20	07:51	Downs	F22	07:39		Fumble	2-2	0:12	
OAK	2nd	F19	07:39	Fumble	F00	06:14	*	TOUCHDOWN	4-19	1:25	#
FRANK	2nd	F27	06:14	Kickoff	O33	02:56		Downs	6-40	3:18	
OAK	2nd	O33	02:56	Downs	O45	00:00		End of half	9-12	2:56	
FRANK	3rd	F40	12:00	Possession	F40	12:00		Kickoff	0-0	0:00	
OAK	3rd	026	12:00	Kickoff	049	06:49		Punt	8-23	5:11	
FRANK	3rd	F23	06:49	Punt	009	00:37		Downs	11-68	6:12	#
OAK	3rd	009	00:37	Downs	013	10:24		Punt	3-4	2:13	
FRANK	4th	O45	10:24	Punt	000	07:11	*	TOUCHDOWN	7-45	3:13	#
OAK	4th	028	07:11	Kickoff	F00	00:09	*	TOUCHDOWN	15-72	7:02	#
FRANK	4th	F28	00:09	Kickoff	F42	00:00		0:00	1-14	0:00	

Defensive Statistics

Defensive Statistics (Final) 2008 Blue Cross Bowl

Oakland vs Franklin (Dec 6, 2008 at Murfreesboro, TN)

					(200	_,_						
##	Oakland				TFL/Yds	FF	FR-Yds	Int-Yds	BrUp	Blkd	Sack/Yds	QBH
13	Barnes, Zach	3	4	7				•				
7	Keeling, Joell	3	2	5	1.0/1			•				
5	Nelson, B.J.	4		4								
78	Barrett, Derek	3	1	4								
21	Wade, Deion	3	1	4			1-53					
9	Amey, Anthony	2	2	4	1.0/1							
62	McAdoo, Tim	3		3								
57	Murray, Austin	2	1	3				•				
52	Coffey, Darius		3	3				•				
6	Bass, Sam	1	1	2	1.0/1							
4	Mayberry, T		2	2				•				
48	Sharp, Tony		2	2				•				
8	McAdoo, Darius	1		1		1						
25	Hargis, Jarrod	1		1								
20	Mitchell, Buddy		1	1			1-3					
##	Franklin	Solo	Ast	Total	TFL/Yds	FF	FR-Yds	Int-Yds	BrUp	Blkd	Sack/Yds	QBH
22	Jones, Jonny	5	7	12	0.5/1							
48	Gordon, Nick	7	4	11								
40	Nathan, Cole	6	3	9	1.0/3							
15	Sellers, Ramsey	4	4	8	1.0/3	1						
58	Wilson, Timmy	5	1	6								
8	Starnes, Jamal	4	2	6								
41	Howard, Hunter	1	3	4								
24	Zegel, Daniel	2	1	3					1			
57	Jervis, J.D.	1	2	3								
27	Zegel, Joseph		3	3	0.5/1							
54	Woodall, Ben	2		2								
28	Nall, Hunter		2	2								
4	Ford, Alex	1	•	1								
29	See, Jordan	1		1								
38	Leach, Brandon	1		1								
5	Lee, Keylo	1		1								

Participation Report

Participation Report (Final) 2008 Blue Cross Bowl

Oakland vs Franklin (Dec 6, 2008 at Murfreesboro, TN)

Oakland: 2-Hornsby, Trevor, 4-Mayberry, T, 5-Nelson, B.J., 6-Bass, Sam, 7-Keeling, Joell, 8-McAdoo, Darius, 9-Amey, Anthony, 13-Barnes, Zach, 16-Adams, C., 20-Mitchell, Buddy, 21-Wade, Deion, 25-Hargis, Jarrod, 34-Valentine, P., 39-Frasier, Dre, 48-Sharp, Tony, 52-Coffey, Darius, 57-Murray, Austin, 62-McAdoo, Tim, 78-Barrett, Derek.

Franklin: 1-Eaton, Jarriell, 4-Ford, Alex, 5-Lee, Keylo, 8-Starnes, Jamal, 9-Nichols, Graham, 15-Sellers, Ramsey, 16-Chapuis, Nathan, 22-Jones, Jonny, 24-Zegel, Daniel, 27-Zegel, Joseph, 28-Nall, Hunter, 29-See, Jordan, 38-Leach, Brandon, 40-Nathan, Cole, 41-Howard, Hunter, 48-Gordon, Nick, 54-Woodall, Ben, 55-Gentry, John, 57-Jervis, J.D., 58-Wilson, Timmy, 81-Kibler, Danny.

Box Score

Box Score (Final)
Oakland vs Franklin (Dec 6, 2008 at Murfreesboro, TN)

Score by Quarters Score 6 7 0 7 - 20 Oakland........ Record: (14-1) Franklin..... 7 0 0 6 - 13 Record: (13-2) Scoring Summary: 1st 08:44 FRANK - Lee, Keylo 27 yd pass from Nichols, Graham (Chapuis, Nathan kick), 7-59 3:16, OAK 0 - FRANK 7 02:09 OAK - Bass, Sam 44 yd run (Hornsby, Trevor kick failed), 11-84 6:35, OAK 6 -2nd 06:14 OAK - Bass, Sam 3 yd run (Hornsby, Trevor kick), 4-19 1:25, OAK 13 - FRANK 74th 07:11 FRANK - Ford, Alex 16 yd run (Chapuis, Nathan kick failed), 7-45 3:13, OAK 13 00:09 OAK - Bass, Sam 1 yd run (Hornsby, Trevor kick), 15-72 7:02, OAK 20 - FRANK 13 FRANK OAK FIRST DOWNS..... 16 15 RUSHES-YARDS (NET)...... 58-270 26-149 PASSING YDS (NET)..... 0 129 Passes Att-Comp-Int...... 2-0-0 13-10-0 TOTAL OFFENSE PLAYS-YARDS..... 60-270 39-278 Fumble Returns-Yards..... 2-56 0 - 0Punt Returns-Yards..... 0 - 01-5 Kickoff Returns-Yards..... 3 - 354 - 32Interception Returns-Yards.... 0 - 00 - 0Punts (Number-Avg)..... 2-32.5 0-0.0 Fumbles-Lost..... 2-0 2-2 Penalties-Yards..... 6-46 3-16 Possession Time..... 29:18 18:33 7 of 13 Third-Down Conversions...... 3 of 5 Fourth-Down Conversions..... 2 of 3 0 of 2 Red-Zone Scores-Chances..... 2-3 1-2 0 - 00 - 0Sacks By: Number-Yards..... RUSHING: Oakland-Valentine, P. 28-117; Bass, Sam 15-111; Nelson, B.J. 11-37; Frasier, Dre 3-7; TEAM 1-minus 2. Franklin-Ford, Alex 20-102; Lee, Keylo 6-47.

PASSING: Oakland-Adams, C. 0-2-0-0. Franklin-Nichols, Graham 10-13-0-129.

RECEIVING: Oakland-. Franklin-Lee, Keylo 3-50; Eaton, Jarriell 3-46; Kibler, Danny 1-18; Starnes, Jamal 1-9; Sellers, Ramsey 1-7; Ford, Alex 1-minus 1.

INTERCEPTIONS: Oakland-None. Franklin-None.

FUMBLES: Oakland-Nelson, B.J. 2-0. Franklin-Ford, Alex 1-1; Lee, Keylo 1-1.

Stadium: Floyd Attendance: 0

Kickoff time: 7:07 PM End of Game: 9:28 PM Total elapsed time: 2:21

Officials: Referee: L. Hutchinson; Umpire: Doug Dillinger; Linesman: Shelby Miller;

Line judge: Janson Martin; Back judge: Scott Held; Field judge: E. Guthrie ECO;

Scorer: Layman/Morris;

Temperature: 40 Wind: 8 at SW Weather: Cloudy

Offensive MVP: #6 - Sam Bass, Oakland Defensive MVP: #48 - Nick Gordon, Franklin

Oakland vs Franklin (Dec 6, 2008 at Murfreesboro, TN)

SACKS (UA-A): Oakland-None. Franklin-None.

TACKLES (UA-A): Oakland-Barnes, Zach 3-4; Keeling, Joell 3-2; Nelson, B.J. 4-0; Barrett, Derek 3-1; Wade, Deion 3-1; Amey, Anthony 2-2; McAdoo, Tim 3-0; Murray, Austin 2-1; Coffey, Darius 0-3; Bass, Sam 1-1; Sharp, Tony 0-2; Mayberry, T 0-2; Hargis, Jarrod 1-0; McAdoo, Darius 1-0; Mitchell, Buddy 0-1. Franklin-Jones, Jonny 5-7; Gordon, Nick 7-4; Nathan, Cole 6-3; Sellers, Ramsey 4-4; Wilson, Timmy 5-1; Starnes, Jamal 4-2; Howard, Hunter 1-3; Zegel, Daniel 2-1; Jervis, J.D. 1-2; Zegel, Joseph 0-3; Woodall, Ben 2-0; Nall, Hunter 0-2; Lee, Keylo 1-0; Ford, Alex 1-0; See, Jordan 1-0; Leach, Brandon 1-0.

Player participation:

Oakland: 2-Hornsby, Trevor, 4-Mayberry, T, 5-Nelson, B.J., 6-Bass, Sam, 7-Keeling, Joell, 8-McAdoo, Darius, 9-Amey, Anthony, 13-Barnes, Zach, 16-Adams, C., 20-Mitchell, Buddy, 21-Wade, Deion, 25-Hargis, Jarrod, 34-Valentine, P., 39-Frasier, Dre, 48-Sharp, Tony, 52-Coffey, Darius, 57-Murray, Austin, 62-McAdoo, Tim, 78-Barrett, Derek. Franklin: 1-Eaton, Jarriell, 4-Ford, Alex, 5-Lee, Keylo, 8-Starnes, Jamal, 9-Nichols, Graham, 15-Sellers, Ramsey, 16-Chapuis, Nathan, 22-Jones, Jonny, 24-Zegel, Daniel, 27-Zegel, Joseph, 28-Nall, Hunter, 29-See, Jordan, 38-Leach, Brandon, 40-Nathan, Cole, 41-Howard, Hunter, 48-Gordon, Nick, 54-Woodall, Ben, 55-Gentry, John, 57-Jervis, J.D., 58-Wilson, Timmy, 81-Kibler, Danny.

Play-by-Play Summary

Play-by-Play Summary 2008 Blue Cross Bowl

Oakland vs Franklin (Dec 6, 2008 at Murfreesboro, TN) 1st Quarter

Hornsby, Trevor kickoff 30 yards to the FRANK30, Ford, Alex return 11 yards to the FRANK41 (Mitchell, Buddy; Barnes, Zach).

Frank 1-10 at Frank41 Ford, Alex rush for 4 yards to the FRANK45 (Barrett, Derek).

Frank 2-6 at Frank 45 Nichols, Graham pass complete to Sellers, Ramsey for 7 yards to the OAK48, 1ST DOWN FRANK (Nelson, B.J.).

Frank 1-10 at Oak48 Ford, Alex rush for 6 yards to the OAK42 (Murray, Austin).

Frank 2-4 at Oak42 Nichols, Graham pass complete to Lee, Keylo for 10 yards to the OAK32, 1ST DOWN FRANK (Keeling, Joell).

Frank 1-10 at Oak32 Ford, Alex rush for 6 yards to the OAK26 (Amey, Anthony; Keeling, Joell).

Nichols, Graham pass complete to Ford, Alex for loss of 1 yard to the OAK27 (Keeling, Joell). Frank 2-4 at Oak26

Nichols, Graham pass complete to Lee, Keylo for 27 yards to the OAKO, 1ST DOWN FRANK, Frank 3-5 at Oak27 TOUCHDOWN, clock 08:44.

Chapuis, Nathan kick attempt good.

Franklin 7, Oakland 0

Drive: 7 plays, 59 yards, TOP 03:16

Gentry, John kickoff 47 yards to the OAK13, Nelson, B.J. return 3 yards to the OAK16 (Leach,

Brandon).

Oak 1-10 at Oak16 OAKLAND drive start at 08:44.

Valentine, P. rush for 4 yards to the OAK20 (Howard, Hunter). Oak 1-10 at Oak16

Oak 2-6 at Oak20 Valentine, P. rush for 6 yards to the OAK26, 1ST DOWN OAK (Zegel, Joseph; Howard, Hunter).

Oak 1-10 at Oak26 PENALTY OAK delay of game 5 yards to the OAK21.

Oak 1-15 at Oak21 Valentine, P. rush for no gain to the OAK21 (Sellers, Ramsey).

Oak 2-15 at Oak21 Bass, Sam rush for 9 yards to the OAK30 (Sellers, Ramsey; Zegel, Joseph).

Oak 3-6 at Oak30 Bass, Sam rush for 5 yards to the OAK35 (Wilson, Timmy).

Oak 4-1 Bass, Sam rush for 6 yards to the OAK41, 1ST DOWN OAK (Starnes, Jamal; Howard, at Oak35 Hunter).

Valentine, P. rush for 3 yards to the OAK44 (Zegel, Daniel; Nall, Hunter). Oak 1-10 at Oak41

Oak 2-7 at Oak44 Nelson, B.J. rush for 2 yards to the OAK46, fumble forced by Sellers, Ramsey, fumble by

Nelson, B.J. recovered by OAK TEAM at FRANK46, 1ST DOWN OAK.

Oak 1-10 at Frank46 Nelson, B.J. rush for 1 yard to the FRANK45 (Woodall, Ben).

Oak 2-9 at Frank45 Valentine, P. rush for 1 yard to the FRANK44 (Nathan, Cole).

Oak 3-8 at Frank44 Bass, Sam rush for 44 yards to the FRANKO, 1ST DOWN OAK, TOUCHDOWN, clock 02:09. Hornsby, Trevor kick attempt failed.

Franklin 7, Oakland 6

Drive: 11 plays, 84 yards, TOP 06:35

Hornsby, Trevor kickoff 30 yards to the FRANK30, Nathan, Cole return 14 yards to the

FRANK44 (Hargis, Jarrod).

Frank 1-10 at Frank44 FRANKLIN drive start at 02:09.

Frank 1-10 at Frank44 PENALTY OAK Encroachment 5 yards to the FRANK49.

Frank 1-5 at Frank49 Ford, Alex rush for 5 yards to the OAK46, 1ST DOWN FRANK (Wade, Deion; Coffey, Darius).

Frank 1-10 at Oak46 Ford, Alex rush for 13 yards to the OAK33, **1ST DOWN FRANK** (Wade, Deion).

Ford, Alex rush for 9 yards to the OAK24 (Nelson, B.J.). Frank 1-10 at Oak33

Frank 2-1 at Oak24 Ford, Alex rush for 3 yards to the OAK21, 1ST DOWN FRANK (Barrett, Derek).

Drive: 4 plays, 35 yards, TOP 02:22

Franklin 7, Oakland 6

2nd Quarter

```
Frank 1-10 at Oak21
                      Start of 2nd quarter, clock 12:00.
Frank 1-10 at Oak21 Lee, Keylo rush for 9 yards to the OAK12, fumble by Lee, Keylo recovered by OAK Wade,
Deion at OAK12, Wade, Deion for 53 yards to the FRANK35 (Lee, Keylo).
                      Drive: 5 plays, 44 yards, TOP 02:22
Oak 1-10 at Frank35 OAKLAND drive start at 11:47, OAK ball on FRANK40.
Oak
     1-10 at Frank40 Valentine, P. rush for 7 yards to the FRANK33 (Gordon, Nick).
Oak 2-3 at Frank33 Valentine, P. rush for 10 yards to the FRANK23, 1ST DOWN OAK (Gordon, Nick).
Oak 1-10 at Frank23 Nelson, B.J. rush for 9 yards to the FRANK14 (Zegel, Daniel).
Oak 2-1 at Frank14 Bass, Sam rush for 2 yards to the FRANK12, 1ST DOWN OAK (Gordon, Nick; Jervis, J.D.).
Oak 1-10 at Frank12 Valentine, P. rush for 2 yards to the FRANK10 (Jones, Jonny).
Oak 2-8 at Frank10 Valentine, P. rush for 5 yards to the FRANK5, clock 09:01, PENALTY OAK holding 10 yards to
the FRANK15.
Oak 2-13 at Frank15 2nd and 13.
Oak 2-13 at Frank15 Bass, Sam rush for 11 yards to the FRANK4 (Starnes, Jamal), PENALTY OAK holding 16 yards
to the FRANK20.
Oak 2-18 at Frank20 2nd and 18.
Oak 2-18 at Frank20 Nelson, B.J. rush for loss of 3 yards to the FRANK23 (Nathan, Cole).
Oak 3-21 at Frank23 Timeout Oakland, clock 08:06.
Oak 3-21 at Frank23 Adams, C. pass incomplete to Mitchell, Buddy (Zegel, Daniel).
Oak 4-21 at Frank23 PENALTY OAK delay of game 5 yards to the FRANK28.
Oak 4-26 at Frank28 Nelson, B.J. rush for 8 yards to the FRANK20 (Howard, Hunter; Sellers, Ramsey).
                      Drive: 10 plays, 20 yards, TOP 03:56
Frank 1-10 at Frank20 FRANKLIN drive start at 07:51.
Frank 1-10 at Frank20 Nichols, Graham pass incomplete to Maurer, Steven.
Frank 2-10 at Frank20 Ford, Alex rush for no gain to the FRANK20, fumble forced by McAdoo, Darius, fumble by
Ford, Alex recovered by OAK Mitchell, Buddy at FRANK22, Mitchell, Buddy for 3 yards to the FRANK19 (Ford, Alex).
                      Drive: 2 plays, 2 yards, TOP 00:12
Oak 1-10 at Frank19 OAKLAND drive start at 07:39, OAK ball on FRANK19.
Oak 1-10 at Frank19 Valentine, P. rush for 9 yards to the FRANK10 (Gordon, Nick).
Oak 2-1 at Frank10 Valentine, P. rush for 3 yards to the FRANK7, 1ST DOWN OAK (Wilson, Timmy).
Oak 1-G at Frank07 Valentine, P. rush for 4 yards to the FRANK3 (Nathan, Cole).
Oak 2-G at Frank03 Bass, Sam rush for 3 yards to the FRANK0, TOUCHDOWN, clock 06:14.
                      Hornsby, Trevor kick attempt good.
                      Oakland 13, Franklin 7
                      Drive: 4 plays, 19 yards, TOP 01:25
                      Hornsby, Trevor kickoff 34 yards to the FRANK26, Ford, Alex return 1 yards to the FRANK27.
Frank 1-10 at Frank27 FRANKLIN drive start at 06:14.
Frank 1-10 at Frank27 Ford, Alex rush for 4 yards to the FRANK31 (Amey, Anthony; Bass, Sam).
Frank 2-6 at Frank31 Lee, Keylo rush for 29 yards to the OAK40, 1ST DOWN FRANK (Barnes, Zach).
Frank 1-10 at Oak40 Ford, Alex rush for 8 yards to the OAK32 (McAdoo, Tim).
Frank 2-2 at Oak32
                      Lee, Keylo rush for no gain to the OAK32 (Keeling, Joell; Coffey, Darius).
                      Ford, Alex rush for loss of 1 yard to the OAK33 (Amey, Anthony).
Frank 3-2 at Oak32
                      Nichols, Graham pass incomplete to Maurer, Steven.
Frank 4-3 at Oak33
                      Drive: 6 plays, 40 yards, TOP 03:18
Oak 1-10 at Oak33
                      OAKLAND drive start at 02:56.
Oak 1-10 at Oak33 Valentine, P. rush for 2 yards to the OAK35 (Nathan, Cole).
Oak 2-8 at Oak35
                      Frasier, Dre rush for 3 yards to the OAK38 (Nathan, Cole; Jones, Jonny).
Oak 3-5 at Oak38
                      Bass, Sam rush for 6 yards to the OAK44, 1ST DOWN OAK (Gordon, Nick).
Oak 1-10 at Oak44
                      Nelson, B.J. rush for 5 yards to the OAK49 (Gordon, Nick).
                      Frasier, Dre rush for 2 yards to the FRANK49 (Nathan, Cole; Sellers, Ramsey).
Oak 2-5 at Oak49
Oak 3-3
           at Frank49 Nelson, B.J. rush for 4 yards to the FRANK45, 1ST DOWN OAK (Gordon, Nick; Sellers,
Ramsey).
Oak 1-10 at Frank45 Timeout Oakland, clock 00:16.
Oak 1-10 at Frank45 Nelson, B.J. rush for loss of 5 yards to the 50 yardline, fumble by Nelson, B.J. recovered by
OAK Bass, Sam at OAK47.
Oak 2-18 at Oak47 Timeout Oakland, clock 00:09.
Oak 2-18 at Oak47 Adams, C. pass incomplete.
Oak 3-18 at Oak47
                      TEAM rush for loss of 2 yards to the OAK45.
Oak 4-20 at Oak45
                      End of half, clock 00:00.
                      Drive: 9 plays, 12 yards, TOP 02:56
```

Oakland 13, Franklin 7

3rd Quarter

```
Oak 4-20 at Oak45
                      Start of 3rd quarter, clock 12:00.
Oak 4-20 at Oak45
                      Change of possession, FRANK ball on FRANK40, 1st and 10.
                      Drive: 9 plays, 12 yards, TOP 02:56
Frank 1-10 at Frank40 FRANKLIN drive start at 12:00.
                      Gentry, John kickoff 50 yards to the OAK10, Wade, Deion return 16 yards to the OAK26 (See,
Jordan).
Oak 1-10 at Oak26
                      OAKLAND drive start at 12:00.
                      Valentine, P. rush for no gain to the OAK26 (Jones, Jonny).
Oak 1-10 at Oak26
Oak 2-10 at Oak26
                      Valentine, P. rush for 5 yards to the OAK31 (Starnes, Jamal).
Oak 3-5 at Oak31
                      Timeout Franklin, clock 11:06.
Oak 3-5 at Oak31
                      Bass, Sam rush for 7 yards to the OAK38, 1ST DOWN OAK (Zegel, Daniel).
Oak 1-10 at Oak38
                      Valentine, P. rush for 8 yards to the OAK46 (Starnes, Jamal).
Oak 2-2 at Oak46
                      Valentine, P. rush for 4 yards to the 50 yardline, 1ST DOWN OAK (Jones, Jonny; Wilson,
Timmy).
Oak 1-10 at Oak50
                      Bass, Sam rush for no gain to the 50 yardline (Wilson, Timmy), PENALTY OAK IM 5 yards to
the OAK45, NO PLAY.
Oak 1-15 at Oak45
                      Valentine, P. rush for loss of 3 yards to the OAK42 (Sellers, Ramsey).
Oak 2-18 at Oak42
                      Nelson, B.J. rush for 5 yards to the OAK47 (Woodall, Ben).
Oak 3-13 at Oak47
                      Bass, Sam rush for 2 yards to the OAK49 (Nathan, Cole).
Oak 4-11 at Oak49
                      Nelson, B.J. punt 28 yards to the FRANK23, downed.
                      Drive: 8 plays, 23 yards, TOP 05:11
Frank 1-10 at Frank23 FRANKLIN drive start at 06:49.
Frank 1-10 at Frank23 Nichols, Graham pass complete to Kibler, Danny for 18 yards to the FRANK41, 1ST DOWN
FRANK (Wade, Deion).
Frank 1-10 at Frank41 PENALTY FRANK illegal procedure 5 yards to the FRANK36.
Frank 1-15 at Frank36 Ford, Alex rush for 4 yards to the FRANK40 (McAdoo, Tim).
Frank 2-11 at Frank40 Nichols, Graham pass complete to Eaton, Jarriell for 17 yards to the OAK43, 1ST DOWN
FRANK (Nelson, B.J.).
Frank 1-10 at Oak43
                      Ford, Alex rush for 1 yard to the OAK42 (Keeling, Joell).
Frank 2-9 at Oak42
                      Nichols, Graham pass complete to Lee, Keylo for 13 yards to the OAK29, 1ST DOWN
FRANK (Wade, Deion).
Frank 1-10 at Oak29
                      Lee, Keylo rush for 4 yards to the OAK25 (Barrett, Derek).
                      Ford, Alex rush for 8 yards to the OAK17, 1ST DOWN FRANK (Murray, Austin).
Frank 2-6 at Oak25
Frank 1-10 at Oak17
                      Lee, Keylo rush for 6 yards to the OAK11 (Barnes, Zach).
Frank 2-4
          at Oak11
                      Ford, Alex rush for 1 yard to the OAK10 (Coffey, Darius; Barnes, Zach).
Frank 3-3
           at Oak10
                      Lee, Keylo rush for loss of 1 yard to the OAK11 (Bass, Sam).
Frank 4-4 at Oak11
                      Ford, Alex rush for 2 yards to the OAK9 (Mayberry, T; Barrett, Derek).
                      Drive: 11 plays, 68 yards, TOP 06:12
Oak 1-10 at Oak09
                      OAKLAND drive start at 00:37.
                      Valentine, P. rush for loss of 2 yards to the OAK7 (Jones, Jonny; Zegel, Joseph).
Oak 1-10 at Oak09
```

Drive: 1 plays, minus 2 yards, TOP 02:13

Oakland 13, Franklin 7

4th Quarter

```
Oak 2-12 at Oak07
                      Start of 4th quarter, clock 12:00.
Oak 2-12 at Oak07
                      Valentine, P. rush for 1 yard to the OAK8 (Wilson, Timmy).
Oak 3-11 at Oak08
                      Valentine, P. rush for 5 yards to the OAK13 (Gordon, Nick).
Oak 4-6 at Oak13
                      Nelson, B.J. punt 37 yards to the 50 yardline, Ford, Alex return 5 yards to the OAK45 (Sharp,
Tony; Barnes, Zach).
                      Drive: 3 plays, 4 yards, TOP 02:13
Frank 1-10 at Oak45
                      FRANKLIN drive start at 10:24.
Frank 1-10 at Oak45
                      Timeout Franklin, clock 10:24.
Frank 1-10 at Oak45
                      Nichols, Graham pass incomplete to Eaton, Jarriell.
Frank 2-10 at Oak45
                      Nichols, Graham pass complete to Starnes, Jamal for 9 yards to the OAK36 (Nelson, B.J.).
Frank 3-1 at Oak36
                      Ford, Alex rush for 7 yards to the OAK29, 1ST DOWN FRANK (Amey, Anthony).
Frank 1-10 at Oak29
                      PENALTY FRANK false start 6 yards to the OAK35.
Frank 1-16 at Oak35
                      Ford, Alex rush for 3 yards to the OAK32 (McAdoo, Tim).
Frank 2-13 at Oak32
                      Ford, Alex rush for 1 yard to the OAK31 (Mayberry, T; Murray, Austin).
Frank 3-12 at Oak31
                      Nichols, Graham pass complete to Eaton, Jarriell for 15 yards to the OAK16, 1ST DOWN
FRANK.
                      Ford, Alex rush for 16 yards to the OAKO, 1ST DOWN FRANK, TOUCHDOWN, clock 07:11.
Frank 1-10 at Oak16
                      Chapuis, Nathan kick attempt failed.
                      Oakland 13, Franklin 13
                      Drive: 7 plays, 45 yards, TOP 03:13
                      Gentry, John kickoff 48 yards to the OAK12, Nelson, B.J. return 16 yards to the OAK28
(Nathan, Cole).
Oak 1-10 at Oak28
                      OAKLAND drive start at 07:11.
Oak 1-10 at Oak28
                      Nelson, B.J. rush for 3 yards to the OAK31 (Sellers, Ramsey).
Oak 2-7 at Oak31
                      Nelson, B.J. rush for 3 yards to the OAK34 (Jones, Jonny).
Oak 3-4 at Oak34
                      Valentine, P. rush for 5 yards to the OAK39, 1ST DOWN OAK (Jervis, J.D.).
Oak 1-10 at Oak39
                      Valentine, P. rush for 11 yards to the 50 yardline, 1ST DOWN OAK (Nall, Hunter; Starnes,
Jamal).
Oak 1-10 at Oak50 Bass, Sam rush for 4 yards to the FRANK46 (Wilson, Timmy).
Oak 2-6 at Frank46 Valentine, P. rush for 2 yards to the FRANK44 (Jones, Jonny).
Oak 3-4 at Frank44 Bass, Sam rush for 7 yards to the FRANK37, 1ST DOWN OAK (Starnes, Jamal).
Oak 1-10 at Frank37 Valentine, P. rush for 2 yards to the FRANK35 (Gordon, Nick).
Oak 2-8 at Frank35 Valentine, P. rush for 5 yards to the FRANK30 (Jones, Jonny; Jervis, J.D.).
Oak 3-3
          at Frank30 Valentine, P. rush for 2 yards to the FRANK28 (Jones, Jonny; Gordon, Nick).
Oak 4-1
           at Frank28 Bass, Sam rush for 3 yards to the FRANK25, 1ST DOWN OAK (Jones, Jonny; Gordon, Nick).
Oak
     1-10 at Frank25 Timeout Oakland, clock 01:28.
Oak 1-10 at Frank25 Valentine, P. rush for 16 yards to the FRANK9, 1ST DOWN OAK (Jones, Jonny), PENALTY
FRANK face mask 5 yards to the FRANK4.
Oak 1-G at Frank04 1st and 4.
Oak 1-G at Frank04 Frasier, Dre rush for 2 yards to the FRANK2 (Nathan, Cole; Jones, Jonny).
Oak 2-G at Frank02 Bass, Sam rush for 1 yard to the FRANK1 (Wilson, Timmy).
Oak 3-G at Frank01 Timeout Oakland, clock 00:13.
Oak 3-G at Frank01 Bass, Sam rush for 1 yard to the FRANK0, TOUCHDOWN, clock 00:09.
                      Hornsby, Trevor kick attempt good.
                      Oakland 20, Franklin 13
```

Drive: 15 plays, 72 yards, TOP 07:02

Hornsby, Trevor kickoff 38 yards to the FRANK22, Ford, Alex return 6 yards to the FRANK28 (Sharp, Tony; Barnes, Zach).

Frank 1-10 at Frank28 FRANKLIN drive start at 00:09.

Frank 1-10 at Frank28 Nichols, Graham pass complete to Eaton, Jarriell for 14 yards to the FRANK42, 1ST DOWN FRANK (Barnes, Zach).

Drive: 1 plays, 14 yards, TOP 00:00

Oakland 20, Franklin 13

Play Breakdown Summary

Play Breakdown Summary (Final) 2008 Blue Cross Bowl

Oakland vs Franklin (Dec 6, 2008 at Murfreesboro, TN)

- Cultidita 1011aiii	till (Dec 6, 2006 at Wulli eesbolo, 114)
Oakland	Franklin
Down RUN PASS Total	Down RUN PASS Total
OVERALL 58 2 60	OVERALL 26 13 39
1ST DOWN 22 0 22	1ST DOWN 15 4 19
	2ND DOWN-SHORT 2 0 2
2ND DOWN-SHORT 6 0 6 2ND DOWN-MIDDLE 3 0 3	2ND DOWN-SHORT 2 0 2 2ND DOWN-MIDDLE 3 3 6
ZND DOWN-MIDDLE 3 0 3	ZND DOWN-MIDDLE 5 5 6
2ND DOWN-LONG 12 1 13	2ND DOWN-LONG 2 3 5
3RD DOWN-SHORT 1 0 1	3RD DOWN-SHORT 2 0 2
3RD DOWN-MIDDLE 4 0 4	3RD DOWN-MIDDLE 1 0 1
3RD DOWN-SHORT 1 0 1 3RD DOWN-MIDDLE 4 0 4 3RD DOWN-LONG 7 1 8	3RD DOWN-MIDDLE 1 0 1 3RD DOWN-LONG 0 2 2
4TH DOWN 3 0 3	4TH DOWN 1 1 2
III BONN	
Oakland	Franklin
Formation RUN PASS Total	Formation RUN PASS Total
58 2 60	
	20 13 39
Oakland (Sorted by Play type)	
1CT DOWN DIN (22 DIM O DACC)	מס גם האונה אונים 10.
1ST DOWN RUN (22 RUN, 0 PASS)	1ST DOWN PASS
1-10 F19 #34 9 []	
1-15 021 #34 0 []	
1-15 045 #34 -3 []	
1-7 F07 #34 4 []	
1-10 033 #34 2 []	
1-10 F25 #34 16 []	
1-10 038 #34 8 []	
1-10 F12 #34 2 []	
1-10 F37 #34 2 []	
1-10 039 #34 11 []	
1-10 F40 #34 7 []	
1-10 016 #34 4 []	
1-10 026 #34 0 []	
1-10 041 #34 3 []	
1-10 009 #34 -2 []	
1-4 F04 #39 2 []	
1-10 F46 #5 1 []	
1-10 044 #5 5 []	
1-10 F45 #5 -5 []	
1-10 028 #5 3 []	
1-10 F23 #5 9 []	
1-10 050 #6 4 []	
	OND CHODE DAGG
2ND-SHORT RUN (6 RUN, 0 PASS)	2ND-SHORT PASS
2-1 F10 #34 3 []	
2-2 046 #34 4 []	
2-3 F33 #34 10 []	
2-3 F03 #6 3 []	
2-1 F14 #6 2 []	
2-2 F02 #6 1 []	
2ND-MIDDLE RUN (3 RUN, 0 PASS)	2ND-MIDDLE PASS
	ZIV PILODE FASS
2-6 020 #34 6 []	
2-6 F46 #34 2 []	
2-5 049 #39 2 []	
	_
2ND-LONG RUN (12 RUN, 1 PASS)	2ND-LONG PASS
2-12 007 #34 1 []	2-18 O47 #16 to # - []
2-9 F45 #34 1 []	
2-8 F10 #34 5 []	
2-8 F35 #34 5 []	
2-10 026 #34 5 []	
2-8 035 #39 3 []	
2-7 044 #5 2 []	
2-18 042 #5 5 []	
2-7 031 #5 3 []	
	'I

```
2-13 F15 #6 11 [
                ]
2-15 021 #6
           9 [
3RD-SHORT RUN (1 RUN, 0 PASS)
                                                           3RD-SHORT PASS
3-1 F01 #6
            1 [
                   1
3RD-MIDDLE RUN (4 RUN, 0 PASS)
                                                           3RD-MIDDLE PASS
3-3 F30 #34 2 [ ]
3-4 034 #34
             5 ſ
                    1
3-3 F49 #5
             4 [
                    1
3-4 F44 #6
           7 [
3RD-LONG RUN (7 RUN, 1 PASS)
                                                           3RD-LONG PASS
                                                           3-21 F23 #16 to #20
3-11 008 #34 5 [
                                                                                - [
                                                                                       ]
3-5 031 #6 7 [
3-13 047 #6
           2 [
3-8 F44 #6 44 [
3-5 038 #6 6 [
3-6 030 #6 5 [
3-18 O47 #TM -2 [
4TH DOWN RUN (3 RUN, 0 PASS)
                                                           4TH DOWN PASS
4-26 F28 #5 8 [ ]
4-1 035 #6
           6 [
                    1
4-1 F28 #6
           3 [
                   ]
Franklin (Sorted by Play type)
1ST DOWN RUN (15 RUN, 4 PASS)
                                                           1ST DOWN PASS
1-5 F49 #4 5 [ ]
                                                           1-10 F28 #9 to #1 14 [
                                                           1-10 O45 #9 to #1
1-10 016 #4
            16 [
                    1
                                                                                        ]
           6 [
1-10 032 #4
                    1
                                                                                        1
1-16 035 #4
             3 [
                    ]
                                                                                        ]
1-10 040 #4
             8 [
                    ]
1-15 F36 #4
             4 [
1-10 043 #4
             1 [
1-10 F27 #4
            4 [
                    1
1-10 048 #4
             6 [
                    1
1-10 F41 #4
            4 [
                    1
1-10 046 #4
           13 [
1-10 033 #4
           9 [
                    ]
1-10 017 #5
           6 [
1-10 029 #5
           4 [
1-10 021 #5
             9 [
2ND-SHORT RUN (2 RUN, 0 PASS)
                                                           2ND-SHORT PASS
2-1 024 #4 3 [ ]
2-2 032 #5
           0 [
2ND-MIDDLE RUN (3 RUN, 3 PASS)
                                                           2ND-MIDDLE PASS
                                                           2-6 F45 #9 to #15
2-6 025 #4
           8 [ ]
                                                                                7 [
                                                                                        ]
                                                           2-4 O26 #9 to #4 -1 [
2-4 O42 #9 to #5 10 [
2-4 011 #4
            1 [
2-6 F31 #5
            29 [
2ND-LONG RUN (2 RUN, 3 PASS)
                                                           2ND-LONG PASS
2-10 F20 #4
           0 [ ]
                                                           2-11 F40 #9 to #1
                                                                                17 [
                                                                                        ]
2-13 032 #4
           1 [
                                                           2-9 O42 #9 to #5
                                                                               13 [
                                                                                        ]
                                                           2-10 O45 #9 to #8
                                                                                9 [
                                                                                        ]
3RD-SHORT RUN (2 RUN, 0 PASS)
                                                           3RD-SHORT PASS
3-2 032 #4
           -1 [ ]
3-1 036 #4
            7 [
3RD-MIDDLE RUN (1 RUN, 0 PASS)
                                                           3RD-MIDDLE PASS
3-3 010 #5
           -1 [
3RD-LONG RUN (0 RUN, 2 PASS)
                                                           3RD-LONG PASS
                                                           3-12 O31 #9 to #1 15 [
3-5 O27 #9 to #5 27 [
                                                                                        ]
4TH DOWN RUN (1 RUN, 1 PASS)
                                                           4TH DOWN PASS
4-4 011 #4
                                                           4-3 O33 #9 to #45
             2 [
                                                                                 - [
                                                                                        ]
```

November 7 - December 6, 2003






November 8 - December 7, 2002






November 2 - December 1, 2001





November 3 - December 2, 2000





November 5 - December 4, 1999





November 6 - December 5, 1998





Box Score

Box Score (Final)

Oakland vs Hendersonville (Dec 05, 1998 at Nashville, Tenn.)

```
Score by Quarters 1 2 3 4 Score
```

Scoring Summary:

1st 10:52 OHS - Wardell Alsup 56 yd pass from Robbie Knight (Colby Wright kick), 3 plays, 68 yards, TOP 1:08, OHS 7 - HHS 0

03:10 OHS - Roland Ogletree 22 yd run (Colby Wright kick failed), 11 plays, 78 yards, TOP 4:19, OHS 13 - HHS

2nd 10:05 HHS - Jeremy Willis 28 yd field goal, 11 plays, 52 yards, TOP 5:05, OHS 13 - HHS 3

03:09 OHS - Roland Ogletree 3 yd run (Colby Wright kick), 14 plays, 71 yards, TOP 6:56, OHS 20 - HHS 3

02:53 HHS - Ryan Alexander 96 yd kickoff return (Jeremy Willis kick), , OHS 20 - HHS 10

00:06 OHS - Wardell Alsup 7 yd pass from Robbie Knight (Colby Wright kick failed), 9 plays, 88 yards, TOP 2:47. OHS 26 - HHS 10

3rd 09:45 OHS - Roland Ogletree 2 yd run (Alvin McDermott rush failed), 8 plays, 51 yards, TOP 2:11, OHS 32 - HHS

07:17 HHS - Kelly Hamilton 1 yd run (Justin Wall rush), 5 plays, 67 yards, TOP 2:28, OHS 32 - HHS 18

02:01 OHS - James Smith 24 yd punt return (Colby Wright kick), , OHS 39 - HHS 18

4th 10:12 OHS - Alvin McDermott 16 yd run (Colby Wright kick), 7 plays, 53 yards, TOP 2:42, OHS 46 - HHS 18

00:00 HHS - Kelly Hamilton 65 yd run, 6 plays, 78 yards, TOP 2:53, OHS 46 - HHS 24

	OHS	HHS
FIRST DOWNS	27	10
RUSHES-YARDS (NET)	48-261	36-221
PASSING YDS (NET)	234	40
Passes Att-Comp-Int	19-16-0	7-2-0
TOTAL OFFENSE PLAYS-YARDS	67-495	43-261
Fumble Returns-Yards	0-0	0-0
Punt Returns-Yards	1-24	0-0
Kickoff Returns-Yards	3-35	8-194
Interception Returns-Yards	0-0	0-0
Punts (Number-Avg)	1-31.0	3-22.3
Fumbles-Lost	1-0	1-1
Penalties-Yards	10-82	4-25
Possession Time	27:18	20:42
Sacks By: Number-Yards	3-27	0-0

RUSHING: Oakland-Roland Ogletree 18-96; Robbie Knight 10-70; D. Hathaway 9-46; Alvin McDermott 6-37; D. Savannah 4-13; Matt King 1-minus 1. Hendersonville-Kenny Louallen 11-93; Kelly Hamilton 8-62; Justin Wall 6-23; Ryan Alexander 4-22; Kory Hamilton 3-11; Hollingsworth 1-9; Kurt Wanless 3-1.

PASSING: Oakland-Robbie Knight 16-19-0-234. Hendersonville-Kelly Hamilton 2-6-0-40; Desmond Walls 0-1-0-0.

RECEIVING: Oakland-Wardell Alsup 9-139; Desmond Rhodes 3-51; Roland Ogletree 2-23; Jeremy Harrison 1-17; Alvin McDermott 1-4. Hendersonville-Ryan Alexander 1-32; Justin Wall 1-8.

INTERCEPTIONS: Oakland-None. Hendersonville-None.

Stadium: Vanderbilt Stadium Attendance: 14500

Kickoff time: 7:40 pm End of Game: 10 pm Total elapsed time: 2:20

Officials: Referee: Eddie Kessler; Umpire: Glen Wiggins; Linesman: Kenneth Craft;

Line judge: C. Cranford; Back judge: R. Hazelwood; Scorer: Brent Ross;

Temperature: 50 Wind: S 5-10 Weather: Night

Offensive MVP: Robbie Knight, Oakland Defensive MVP: Aaron Wells, Oakland

Oakland vs Hendersonville (Dec 05, 1998 at Nashville, Tenn.)

SACKS (UA-A): Oakland-Aaron Wells 2-0; Cory Hixson 1-0. Hendersonville-None.

TACKLES (UA-A): Oakland-Jeremy Harrison 1-7; Desmond Rhodes 4-3; Aaron Wells 3-3; Cory Hixson 4-1; James Smith 2-2; Newt Ealy 1-3; Alvin McDermott 2-1; Mason Jones 1-2; D. Savannah 1-1; Chad Pfalmer 0-2; Gabriel Batten 0-2; Wardell Alsup 1-0; V. Stevenson 1-0; Tee Thompson 1-0; Colby Wright 1-0; Jeremy Spivey 1-0; Jeff Weaver 1-0; Jamie Mallette 1-0; Brett Trott 0-1. Hendersonville-Adam Nunley 5-8; Hollingsworth 6-5; Josh Clark 1-9; Kenny Louallen 3-5; Josh Schmitt 3-4; Gary Sanders 2-4; Jeremy Wortham 1-4; Desmond Walls 2-2; Ryan Alexander 2-2; R. Dinwiddie 1-2; David Huntsman 0-3; Jeff Bonner 0-3; Andy Stewart 2-0; Michael Burnett 0-2; Eric Haag 0-1.

Player participation:

Oakland: 3-Alvin McDermott, 4-Jeremy Harrison, 5-D. Hathaway, 8-Roland Ogletree, 10-James Smith, 11-Robbie Knight,

12-Wardell Alsup, 13-Desmond Rhodes, 14-Matt King, 15-V. Stevenson, 19-Colby Wright, 23-D. Savannah, 28-Tee Thompson,

31-Aaron Wells, 35-Cory Hixson, 41-Chad Pfalmer, 45-Mason Jones, 47-Jamie Mallette, 50-Jeff Weaver, 54-Gabriel Batten,

64-Newt Ealy, 65-Jeremy Spivey, 74-Brett Trott.

Hendersonville: 1-Justin Wall, 3-Ryan Alexander, 4-Hollingsworth, 5-Kory Hamilton, 10-Kelly Hamilton, 11-Josh Schmitt,

12-Desmond Walls, 14-Jeremy Willis, 16-Josh Clark, 20-Andy Stewart, 24-Kurt Wanless, 33-Kenny Louallen, 51-Adam Nunley,

53-Michael Burnett, 54-Eric Haag, 55-Jeff Bonner, 61-David Huntsman, 72-Jeremy Wortham, 78-Gary Sanders, 85-Eric Biggs,

89-R. Dinwiddie.

Play-by-Play Summary (1st Quarter)

```
Hendersonville wins toss, defers. Oakland receives, defends north goal
0 1-10 040
             HHS ball on HHS40.
                 Jeremy Willis kickoff 38 yards to the OHS22, D. Hathaway return 10 yards
                 to the OHS32 (Josh Schmitt; Jeff Bonner).
0 1-10 032
             Robbie Knight pass complete to Wardell Alsup for 5 yards to the OHS37.
0 2-5 037
             Roland Ogletree rush over left tackle for 7 yards to the OHS44, 1ST DOWN
             OHS (Adam Nunley).
0 1-10 044
             Robbie Knight pass complete to Wardell Alsup for 56 yards to the HHSO,
             1ST DOWN OHS, TOUCHDOWN, clock 10:52.
             Colby Wright kick attempt good.
                                _____
                                OAKLAND 7, HENDERSONVILLE 0
                                ----- 3 plays, 68 yards, TOP 01:08 -----
             Colby Wright kickoff 49 yards to the HHS11, Ryan Alexander return 9 yards to
             the HHS20 (V. Stevenson).
                 HENDERSONVILLE drive start at 10:52 (1st).
    H 1-10 H20
    H 1-10 H20
                 Desmond Walls pass incomplete to Josh Schmitt.
    H 2-10 H20
                 Justin Wall rush right for 3 yards to the HHS23 (Jeremy Spivey).
    H 3-7 H23 Kenny Louallen rush up middle for 8 yards to the HHS31, 1ST DOWN
                 HHS (Mason Jones; Jeremy Harrison).
    н 1-10 н31
                Ryan Alexander rush left for 13 yards to the HHS44, 1ST DOWN HHS
                 (James Smith).
    H 1-10 H44
                 Kelly Hamilton pass incomplete to Josh Schmitt.
    H 2-10 H44
                 Kenny Louallen rush over right tackle for 1 yard to the HHS45 (Aaron
                 Wells; Jeremy Harrison).
    Н 3-9 Н45
                 Kenny Louallen rush up middle for 1 yard to the HHS46 (Mason Jones).
    н 4-8 н46
                 Jeremy Willis punt 32 yards to the OHS22, out-of-bounds.
----- 7 plays, 26 yards, TOP 03:23 ------
0 1-10 022
             OAKLAND drive start at 07:29 (1st).
             D. Hathaway rush for 3 yards to the OHS25 (Gary Sanders).
0 1-10 022
0 2-7 025
             Robbie Knight rush over left guard for 9 yards to the OHS34, 1ST DOWN
             OHS (Josh Clark; Hollingsworth).
0 1-10 034
             Roland Ogletree rush left for no gain to the OHS34 (Josh Clark).
0 2-10 034
             Robbie Knight pass incomplete to Jeremy Harrison (Josh Clark).
0 3-10 034
             Robbie Knight pass complete to Roland Ogletree for 13 yards to the OHS47,
             1ST DOWN OHS (Josh Clark; Hollingsworth).
0 1-10 047
             Roland Ogletree rush right for 9 yards to the HHS44 (Desmond Walls; Josh
             Clark).
O 2-1 H44
             D. Hathaway rush up middle for 3 yards to the HHS41, 1ST DOWN OHS
             (Adam Nunley; Eric Haag).
O 1-10 H41
             D. Hathaway rush over left guard for 3 yards to the HHS38 (Josh Clark; Adam
             Nunley).
О 2-7 Н38
             Robbie Knight rush for 8 yards to the HHS30, 1ST DOWN OHS (Andy
             Stewart).
O 1-10 H30
             Robbie Knight rush for 8 yards to the HHS22 (Kenny Louallen).
O 2-2 H22
             Roland Ogletree rush right for 22 yards to the HHSO, 1ST DOWN OHS,
             TOUCHDOWN, clock 03:10.
             Colby Wright kick attempt failed.
```

OAKLAND 13, HENDERSONVILLE 0

----- 11 plays, 78 yards, TOP 04:19 -----

Colby Wright kickoff	52 yards to	to the HHS8,	Ryan Alexander	return 29	yards	to
the HHS37 (Colby Wri	ght).					

- H 1-10 H37 HENDERSONVILLE drive start at 03:10 (1st).
- H 1-10 H37 Kenny Louallen rush up middle for 1 yard to the HHS38 (Desmond Rhodes; Newt Ealy).
- H 2-9 H38 Ryan Alexander rush left for 6 yards to the HHS44, out-of-bounds (Aaron Wells), PENALTY OHS personal foul 15 yards to the OHS41, **1ST DOWN**HHS.
- H 1-10 041 1st and 10.
- H 1-10 O41 Justin Wall rush for 2 yards to the OHS39 (Mason Jones; Jeremy Harrison).
- H 2-8 O39 Kenny Louallen rush over left guard for 1 yard to the OHS38 (Aaron Wells; Newt Ealy).
- H 3-7 O38 Kelly Hamilton rush right for 11 yards to the OHS27, **1ST DOWN HHS** (James Smith; Desmond Rhodes).
- H 1-10 O27 Kenny Louallen rush over right tackle for 7 yards to the OHS20 (Cory Hixson).
- H 2-3 020 Kenny Louallen rush over left guard for 6 yards to the OHS14, 1ST DOWN HHS (Desmond Rhodes).

====END OF 1st QUARTER==== OAKLAND 13, HENDERSONVILLE 0

Play-by-Play Summary (2nd quarter) H 1-10 O14 Start of 2nd quarter, clock 12:00. H 1-10 014 Kelly Hamilton rush for no gain to the OHS14 (Desmond Rhodes; Jeremy Harrison). H 2-10 O14 Ryan Alexander rush for loss of 5 yards to the OHS19 (James Smith). H 3-15 O19 Ryan Alexander rush for 8 yards to the OHS11 (Jeremy Harrison). H 4-7 O11 Jeremy Willis field goal attempt from 28 GOOD, clock 10:05. OAKLAND 13, HENDERSONVILLE 3 ----- 11 plays, 52 yards, TOP 05:05 -----Jeremy Willis kickoff 49 yards to the OHS11, Desmond Rhodes return 18 yards to the OHS29. 0 1-10 029 OAKLAND drive start at 10:05 (2nd). 0 1-10 029 Robbie Knight rush to the OHS27, fumble by Robbie Knight recovered by OHS Robbie Knight at OHS25. 0 2-14 025 D. Hathaway rush for 4 yards to the OHS29 (Adam Nunley). 0 3-10 029 Robbie Knight pass complete to Desmond Rhodes for 15 yards to the OHS44, 1ST DOWN OHS (Josh Schmitt). 0 1-10 044 Alvin McDermott rush for loss of 2 yards to the OHS42 (Desmond Walls), PENALTY OHS holding 12 yards to the OHS32, NO PLAY. 0 1-22 032 Robbie Knight pass complete to Alvin McDermott for 4 yards to the OHS36 (Adam Nunley). 0 2-18 036 PENALTY HHS Encroachment 5 yards to the OHS41. 0 2-13 041 Robbie Knight pass complete to Wardell Alsup for 12 yards to the HHS47 (Desmond Walls; Ryan Alexander). O 3-1 H47 Roland Ogletree rush over right tackle for 4 yards to the HHS43, 1ST DOWN OHS (Jeremy Wortham; Kenny Louallen). O 1-10 H43 PENALTY HHS Encroachment 5 yards to the HHS38. Robbie Knight pass complete to Wardell Alsup for 14 yards to the HHS24, O 1-5 H38 1ST DOWN OHS (Hollingsworth). O 1-10 H24 Robbie Knight rush up middle for 1 yard to the HHS23 (Adam Nunley; Jeremy Wortham). O 2-9 H23 Robbie Knight rush for 7 yards to the HHS16 (Adam Nunley; Jeff Bonner). O 3-2 H16 Roland Ogletree rush for 4 yards to the HHS12, 1ST DOWN OHS (Jeremy Wortham). O 1-10 H12 Timeout Oakland, clock 04:32. O 1-10 H12 D. Hathaway rush over left tackle for 1 yard to the HHS11 (Jeremy Wortham; Adam Nunley). O 2-9 H11 Roland Ogletree rush left for 9 yards to the HHS2, 1ST DOWN OHS, out-of-bounds (Hollingsworth). Roland Ogletree rush over left tackle for loss of 1 yard to the HHS3 (Kenny O 1-G H02 O 2-G H03 Roland Ogletree rush over left tackle for 3 yards to the HHSO, TOUCHDOWN, clock 03:09. Colby Wright kick attempt good.

OAKLAND 20, HENDERSONVILLE 3

----- 14 plays, 71 yards, TOP 06:56 -------

Colby Wright kickoff 56 yards to the HHS4, Ryan Alexander return 96 yards to the OHSO, TOUCHDOWN, clock 02:53.

Jeremy Willis kick attempt good.

OAKLAND 20, HENDERSONVILLE 10

Jeremy Willis kickoff 55 yards to the OHS5, Desmond Rhodes return 7 yards to the OHS12, out-of-bounds (Desmond Walls).

- O 1-10 O12 OAKLAND drive start at 02:53 (2nd).
- O 1-10 O12 Robbie Knight pass incomplete to Wardell Alsup (Josh Schmitt).
- O 2-10 O12 Robbie Knight rush left for 13 yards to the OHS25, **1ST DOWN OHS** (Ryan Alexander).
- O 1-10 O25 D. Hathaway rush over right guard for 4 yards to the OHS29 (Kenny Louallen; Josh Schmitt).
- O 2-6 O29 Robbie Knight pass complete to Desmond Rhodes for 4 yards to the OHS33 (Hollingsworth).
- O 3-2 O33 Alvin McDermott rush right for 4 yards to the OHS37, **1ST DOWN OHS** (Adam Nunley).
- O 1-10 O37 Robbie Knight pass complete to Wardell Alsup for 12 yards to the OHS49, 1ST DOWN OHS, out-of-bounds.
- O 1-10 O49 Robbie Knight pass complete to Desmond Rhodes for 32 yards to the HHS19, 1ST DOWN OHS (Desmond Walls).
- O 1-10 H19 Timeout Oakland, clock 00:25.
- O 1-10 H19 Robbie Knight pass complete to Jeremy Harrison for 17 yards to the HHS2, 1ST DOWN OHS (Josh Schmitt).
- O 1-G HO2 Timeout Oakland, clock 00:18.
- O 1-G H02 Robbie Knight pass complete to Jeremy Harrison for 2 yards to the HHS0, clock 00:10, PENALTY OHS illegal formation 5 yards to the HHS7, NO PLAY.
- O 1-G H07 Robbie Knight pass complete to Wardell Alsup for 7 yards to the HHSO, TOUCHDOWN, clock 00:06, PENALTY HHS pass interference declined. Colby Wright kick attempt failed.

OAKLAND 26, HENDERSONVILLE 10

Colby Wright kickoff 22 yards to the OHS40, out-of-bounds, PENALTY OHS illegal procedure 5 yards to the OHS35, NO PLAY.

----- 9 plays, 88 yards, TOP 02:47 -----

Colby Wright kickoff 29 yards to the ${\tt HHS36}$, Andy Stewart return 5 yards to the ${\tt HHS41}$.

- H 1-10 H41 HENDERSONVILLE drive start at 00:06 (2nd).
- H 1-10 H41 Kelly Hamilton pass complete to Ryan Alexander for 32 yards to the OHS27, 1ST DOWN HHS (Desmond Rhodes).
- H 1-10 027 End of 1st half, clock 00:00.

 Hendersonville receives. Oakland kick and defends south goal.

====END OF 2nd QUARTER===== OAKLAND 26, HENDERSONVILLE 10

Play-by-Play Summary (3rd quarter) Start of 3rd quarter, clock 12:00, OHS ball on OHS40. Colby Wright kickoff 57 yards to the OHS40, out-of-bounds, PENALTY OHS illegal procedure 5 yards to the OHS35, NO PLAY. ----- 1 plays, 32 yards, TOP 00:10 ------Colby Wright kickoff 20 yards to the HHS45, Eric Biggs return to the OHS49, fumble by Eric Biggs recovered by OHS Chad Pfalmer at OHS49. 0 1-10 049 OAKLAND drive start at 11:56 (3rd). 0 1-10 049 PENALTY OHS substitution infraction 5 yards to the OHS44. 0 1-15 044 Roland Ogletree rush right for 5 yards to the OHS49, clock 11:43, PENALTY OHS holding 10 yards to the OHS39. 1st and 20. 0 1-20 039 0 1-20 039 Robbie Knight rush for 20 yards to the HHS41, 1ST DOWN OHS, out-of-bounds. O 1-10 H41 Robbie Knight pass complete to Wardell Alsup for 15 yards to the HHS26, 1ST DOWN OHS (Adam Nunley). Robbie Knight pass complete to Wardell Alsup for 10 yards to the HHS16, O 1-10 H26 1ST DOWN OHS, out-of-bounds (Hollingsworth). Timeout Hendersonville, clock 10:56. O 1-10 H16 O 1-10 H16 Robbie Knight rush draw play for 5 yards to the HHS11 (Jeremy Wortham; Adam Nunley). O 2-5 H11 Alvin McDermott rush right for 6 yards to the HHS5, 1ST DOWN OHS (Gary Sanders; Ryan Alexander). O 1-G H05 Roland Ogletree rush up middle for 3 yards to the HHS2 (Gary Sanders; Josh Clark). O 2-G H02 Roland Ogletree rush over left guard for 2 yards to the HHSO, TOUCHDOWN, clock 09:45. Alvin McDermott rush attempt failed. OAKLAND 32, HENDERSONVILLE 10 ------ 8 plays, 51 yards, TOP 02:11 --------Colby Wright kickoff 47 yards to the HHS13, Hollingsworth return 20 yards to the HHS33 (Alvin McDermott). Н 1-10 Н33 HENDERSONVILLE drive start at 09:45 (3rd). н 1-10 нзз Justin Wall rush right for 4 yards to the HHS37 (Jeremy Harrison; Chad Pfalmer). н 2-6 н37 Kenny Louallen rush over right tackle for 58 yards to the OHS5, 1ST **DOWN HHS** (Desmond Rhodes). H 1-G 005 Kenny Louallen rush over right tackle for 3 yards to the OHS2 (Jeremy Harrison; Cory Hixson). H 2-G 002 Justin Wall rush right for 1 yard to the OHS1 (Newt Ealy). H 3-G 001 Kelly Hamilton rush quarterback sneek for 1 yard to the OHSO, TOUCHDOWN, clock 07:17. Justin Wall rush attempt good. OAKLAND 32, HENDERSONVILLE 18 _____ ----- 5 plays, 67 yards, TOP 02:28 ------Jeremy Willis kickoff 60 yards to the OHSO, touchback. OAKLAND drive start at 07:17 (3rd). 0 1-10 020

1ST DOWN OHS (Hollingsworth).
O 1-10 030 D. Hathaway rush over right quard for 16 yards to the OHS46 (Ryan

Roland Ogletree rush right for 2 yards to the OHS22 (Kenny Louallen; Gary

Robbie Knight pass complete to Wardell Alsup for 8 yards to the OHS30,

0 1-10 020

0 2-8 022

Sanders).

```
Alexander), PENALTY OHS clipping 15 yards to the OHS31.
 0 1-9 031
             1st and 9.
 0 1-9 031
             Roland Ogletree rush for 2 yards to the OHS33 (Hollingsworth).
 0 2-7 033
             Robbie Knight pass complete to Roland Ogletree for 10 yards to the OHS43,
             1ST DOWN OHS, out-of-bounds (Kenny Louallen).
 0 1-10 043
             Roland Ogletree rush right for no gain to the OHS43 (Josh Schmitt).
             Robbie Knight pass incomplete to Wardell Alsup (Hollingsworth).
 0 2-10 043
 0 3-10 043
             Roland Ogletree rush over left end for 9 yards to the HHS48 (Michael
             Burnett; Josh Schmitt).
 O 4-1 H48
             PENALTY OHS delay of game 5 yards to the OHS47.
            Colby Wright punt 31 yards to the HHS22, fair catch by Josh Schmitt.
 0 4-6 047
----- 8 plays, 27 yards, TOP 03:39 -----
     H 1-10 H22
                HENDERSONVILLE drive start at 03:38 (3rd).
     H 1-10 H22 Justin Wall rush reverse for 9 yards to the HHS31, out-of-bounds (Cory
                 Hixson).
     н 2-1 н31
                 Kelly Hamilton sacked for loss of 10 yards to the HHS21 (Aaron Wells).
     H 3-11 H21
                 Kenny Louallen rush over right guard for 4 yards to the HHS25 (James
                 Smith; Jeremy Harrison).
                 Jeremy Willis punt -1 yards to the HHS24, James Smith return 24 yards to
     H 4-7 H25
                 the HHS0, TOUCHDOWN, clock 02:01.
----- 3 plays, 3 yards, TOP 01:37 -----
             Colby Wright kick attempt good.
                              OAKLAND 39, HENDERSONVILLE 18
                               Colby Wright kickoff 51 yards to the HHS9, Justin Wall return 15 yards to
              the HHS24 (Alvin McDermott).
     H 1-10 H24 HENDERSONVILLE drive start at 02:01 (3rd).
     H 1-10 H24 Kelly Hamilton pass incomplete to Josh Schmitt, PENALTY HHS
                 ineligible downfield on pass 5 yards to the HHS19, NO PLAY.
     H 1-15 H19 Kelly Hamilton pass incomplete to Kenny Louallen (Jeremy Harrison).
     H 2-15 H19 Kelly Hamilton screen pass complete to Justin Wall for 8 yards to the
                 HHS27 (Cory Hixson), PENALTY HHS holding 10 yards to the HHS17.
     H 2-17 H17
                 2nd and 17.
     H 2-17 H17 Kelly Hamilton pass incomplete to Justin Wall.
     H 3-17 H17 Kelly Hamilton pass incomplete to Josh Schmitt.
     H 4-17 H17 Jeremy Willis punt 36 yards to the OHS47, downed.
----- 4 plays, minus 7 yards, TOP 01:07 ------
 0 1-10 047
             OAKLAND drive start at 00:54 (3rd).
```

- 0 1-10 047 D. Hathaway rush for 3 yards to the OHS50 (Michael Burnett; Gary Sanders).
- O 2-7 O50 Alvin McDermott rush over right guard for 5 yards to the HHS45 (Adam Nunley; Hollingsworth).

====END OF 3rd QUARTER===== OAKLAND 39, HENDERSONVILLE 18

```
Play-by-Play Summary (4th quarter)
O 3-2 H45
            Start of 4th quarter, clock 12:00.
 O 3-2 H45
              Alvin McDermott rush over left guard for 4 yards to the HHS41, 1ST DOWN
              OHS (Kenny Louallen; Josh Clark).
 O 1-10 H41
              Roland Ogletree rush over left tackle for 6 yards to the HHS35 (Kenny
              Louallen; Hollingsworth).
 O 2-4 H35
              Roland Ogletree rush over left tackle for 10 yards to the HHS25, 1ST DOWN
              OHS (Hollingsworth; R. Dinwiddie).
 O 1-10 H25
              D. Hathaway rush over left tackle for 9 yards to the HHS16 (R.
              Dinwiddie; Adam Nunley).
 O 2-1 H16
              Alvin McDermott rush over left end for 16 yards to the HHSO, 1ST DOWN
              OHS, TOUCHDOWN, clock 10:12.
              Colby Wright kick attempt good.
                               OAKLAND 46, HENDERSONVILLE 18
                               ----- 7 plays, 53 yards, TOP 02:42 ------
              Colby Wright kickoff 50 yards to the HHS10, Justin Wall return 14 yards to
              the HHS24 (Alvin McDermott; D. Savannah).
                 HENDERSONVILLE drive start at 10:12 (4th).
     H 1-10 H24
     H 1-10 H24
                 Kory Hamilton rush up middle for 4 yards to the HHS28 (Chad
                 Pfalmer; Aaron Wells).
     Н 2-6 Н28
                 Justin Wall rush right for 4 yards to the HHS32 (Wardell Alsup).
     Н 3-2 Н32
               Kelly Hamilton rush for 12 yards to the HHS44, 1ST DOWN HHS
                 (Desmond Rhodes).
     H 1-10 H44
                 Kory Hamilton rush for 4 yards to the HHS48.
                Kenny Louallen rush up middle for 3 yards to the OHS49 (Newt
     Н 2-6 Н48
                 Ealy; Gabriel Batten).
     Н 3-3 О49
                 Kelly Hamilton sacked for loss of 11 yards to the HHS40 (Aaron Wells).
     H 4-14 H40
                 Kelly Hamilton sacked for loss of 6 yards to the HHS34 (Cory Hixson).
----- 7 plays, 10 yards, TOP 03:43 ------
 O 1-10 H34
             OAKLAND drive start at 06:29 (4th).
             Robbie Knight rush over right guard for 3 yards to the HHS31 (Gary Sanders).
 O 1-10 H34
 O 2-7 H31
             D. Savannah rush for 6 yards to the HHS25 (Josh Clark; Josh Schmitt).
 O 3-1 H25
             Alvin McDermott rush over left tackle for 2 yards to the HHS23, 1ST DOWN
              OHS (Josh Clark; David Huntsman).
 O 1-10 H23
             D. Savannah rush for 2 yards to the HHS21 (Jeff Bonner; David Huntsman).
 O 2-8 H21
             D. Savannah rush for 2 yards to the HHS19 (R. Dinwiddie).
 O 3-6 H19
             D. Savannah rush up middle for 3 yards to the HHS16 (David Huntsman; Josh
              Clark).
 O 4-3 H16
             PENALTY OHS false start 5 yards to the HHS21.
            Matt King rush over left end for loss of 1 yard to the HHS22 (Andy Stewart).
 O 4-8 H21
 ----- 7 plays, 12 yards, TOP 03:36 -----
     H 1-10 H22
                HENDERSONVILLE drive start at 02:53 (4th).
     H 1-10 H22
                 Kory Hamilton rush for 3 yards to the HHS25 (Brett Trott; Gabriel Batten).
     H 2-7 H25
                Hollingsworth rush left for 9 yards to the HHS34, 1ST DOWN HHS
                 (Tee Thompson).
     Н 1-10 Н34
                 Kurt Wanless rush for loss of 4 yards to the HHS30 (Jamie Mallette).
                 Kurt Wanless rush for 7 yards to the HHS37 (Jeff Weaver).
     H 2-14 H30
     н 3-7 н 37
                 Kurt Wanless rush right for loss of 2 yards to the HHS35 (D. Savannah).
     н 4-9 н 35
                 Kelly Hamilton rush left for 65 yards to the OHSO, 1ST DOWN HHS,
                 TOUCHDOWN, clock 00:00.
                               _____
                               OAKLAND 46, HENDERSONVILLE 24
                               H 1-G 002
                End of 2nd half, clock 00:00.
  ----- 6 plays, 78 yards, TOP 02:53 -----
                               =======FINAL SCORE======
                               OAKLAND 46, HENDERSONVILLE 24
```

November 9 - November 9, 1990





November 10 - December 9, 1989





NCAA QUICKIE STATISTICS

First Quarter

Half

Third Quarter

(Final)

(Circle One)

TE.	AM _	
	DAKLAND	GALLATIN
	Visitors	Home
Score		
First Downs	<u> </u>	7
Rushes—Yardage (Net)	39 - 110	
Passing Yardage (Net)	36	3
Rushing—Yardage Lost	(-13)	(-28)
*Return Yardage (Net)	- 19	107
Passes—AttCompInt	18-4-3	6-1-0
Total Offense—Yards	146	183
Punts (Number-Average)	4 _ 31.3	6 - 32.5
Fumbles—Lost	1-0	4 - 1
Penalties—Yards	6-49	3 - 25
Possession Time	25:17	22:43
*Return of Punts, Intercepted Pa	sses and Fumbles (not kick	offs).

OAKLA	NΟ	IND	IVIDUAL	LEADERS GALL	AT 11	}	
Visitors				Hom			
Rushing Att. JEROME HOMPSON 20 AL MITCHELL 10	Net Yards 67	**TD	Long /5	Rushing Att. MARKELL RICE 13 MARK MEMURNY & ROBERT ROGAN 11	Net Yards 20 78 38	72 1 0	Long 50 51
-							
Passing AttCompInt.	Yds. 36	.TD 0	Sacks	Passing AttCompInt.	0	TD O	Sacks
MANTY GOLDEN 1-0-0	_0_	0	0	MARIC MEMORALY 1-1.0	3	0	0
Pass Receiving No. MAKTY GOLDEN 2	Yards 33	TD ·	Long 13	Pass Receiving No. BILIAN NUSSBAUM	Yards 	TD O	Long 3
DANIEL RIGGS 1	10	0	10				
Punting GANTH PETRICCI	No. 7	Avg. 31.3	Long 39	Punting CHAIS ROGERS BRYCE BLEXANDER	No. 4	Avg. 31.5 34.5	Long 47 47

Copyright 1984 National Collegiate Athletic Association

MUP- MARKELL RICE - GALLATIN

TEAMS	. 1	2	3	4	TOTAL
GALLATIN	(0	6	7	0	19
MURF. OAKLAND	0	3	6	0	9

-SCORING SUMMARY-

TEAM SCORING	PLAYER SCORING AND HOW	QUARTER	EXTRA PT.	TIME REMAINING	KEY PLAY IN DRIVE-	SCORE NOW
G	MARKELL RICE 33 yord run	1	KICK	10:58	33 yards	6-0
0	GARTH PETRICLI 40 YARF FG	2		2:20		6-3
G	MARK MEMURRY I YARD RUN	2	PASS FAILED	:39	54 yards 4 plays	12-3
G	MARKELL RICE 50 YARD RUN	3	EVAN HJERPE KICK	11:11	61 yards 2 plays	19-3
0	P.J. DANIELS 98 YARD KO RETURN	3	RUN. FAILED	10:54		19-9
		te:				

NCAA QUICKIE STATISTICS

First Quarter

Half

Third Quarter

Final

(Circle One)

TEAM

	····	
	MURF. DAKLAND	_ GALLATIN
	Visitors	Home
Score	3	12
First Downs	5	2
Rushes-Yardage (Net)	24 -57	14-80
Passing Yardage (Net)	23	3
Rushing-Yardage Lost	(-12)	(-19)
*Return Yardage (Net)		53
Passes—AttCompInt	-7 - 3 - 1	5-1-0
Total Offense—Yards	80	83
Punts (Number-Average)	3 - 28.7	2 - 38.0
Fumbles-Lost	-1-0	2 - 0
Penalties-Yards	: 2 - 10	1 - 5
Possession Time	15:15	8:45
*Return of Punts, Intercepted P.	asses and Fumbles (not kick	offs)

\cap			IND	IVIDUAL	LEADERS								
	AICLA	ND			GACLATIN								
	Visitors	3				ome							
Rushing JEROME THOMPSIN AL MITCHELL	Att. 13	Net Yards 39	0 0	Long 15	MARKELL RICE .	tt. Y	Net ards 26	TD /	Long 34 5				
AC MIGROR	-	J Z			MARK MEMURAY		10	<u></u>	5.1				
Passing AttCo	ompInt.	Yds. 23	.TD 	Sacks	Passing AttComp. MAKK MENLAN 1-1	0	ds. <i>O</i>	TD 0	Sacks				
Pass Receiving MKTY GOLDEN DANIEL RIEGS	No. /	Yards / O	TD ()	Long / 0 / 0	Pass Receiving N	o. Ya	3	TD O	Long				
Punting GARTH PETRICEI		No. 3	Avg. 28.7	Long 37	Punting CHAIS NOGERS	N	lo. 2	Avg. 38.0	Long 47				

Defensive Statistics


	0											184	2									T
S	SACK																					
AL	FR											_										†
T 0 T	INI								2-32	01-1												
 -	A	7	~	. ~	0	0	7	0	_	-	1	1			> -	- 0	~	2	<u> </u>			
	H	7	2	4	9	7	4	7	0	0	1	W	-		- (0	W	0	_	0			
	OTHER											(לפור בס										
	OB SACKS											~										
	FUMBLE RECOVERY																					
	INT.							-	<u>-</u>	(10 set rat)												_
	ASSISŤS	=		==			11 11							•								
	TACKLES	1	1111	11	UI III		=	111				- 11					111 111					
	NO.	5	٥٢	65	7	32	41	35 1	≫	هِ.	2.7	12 1	1 2 1	1 SL	7	9	10	=	7			-
2 1	×.		-				2												رد (1			
SALLATIN	PLAYER	MARIUM MIMWARY	NELSON HARPER	BATAN ANDREW	PARMELL BASS	EKIK DILLER	SHANE BROWN	JASON SCOTT	CHAIS LEE	JHAWN BANKS	JASON ABBOTT	DNAYNE SHERLIN	CHALLES BRINKLEY	BRENT TIBULL	DEWATNE SCOTT	MARK McCURRY	MARICELL RICE	LEON WARRIS	SHAWW GAEGORY		t ·	

Defensive Statistics

	0																			
S	SACK						7										302			
AL	FR													-						
T 0 .	INT																			
 	۷	-	_	-	0	-	7	٦	}	7	5	0		7	Ч					
	-	7	7	7	=	N	9	00	}	~	w	-		7	0					
	OTHER																			
0	OB SACKS						1 1													
Statistics	FUMBLE RECOVERY													-1						
isive	INI					-														
Delensive	ASSISTS	-		,			_=			=	1111				11.					
	TACKLES	11	- =	11: 11		101		# = =			~			=						
	NO.	49	72	44	40	0%	5	50	7	9	01	₹ <u>`</u>	637	T.	77					
MURF. OAKLAND	PLAYER	DAVID WATSON	WAYNE BARNETT	HAREY MARUN	Don DwpLASS	DAMEL RICES	SHAWN RIMARKON	ANTHONY MITCHELL	TRACK LIVE	MACTY GOLDEN	AS AL MITTHELL	D.T. DAMIELS	TNY MEEK!	NOAH PRATER	CHARLES TREETU					1 P

November 4 - December 3, 1988





November 6 - December 5, 1987





November 7 - December 6, 1986





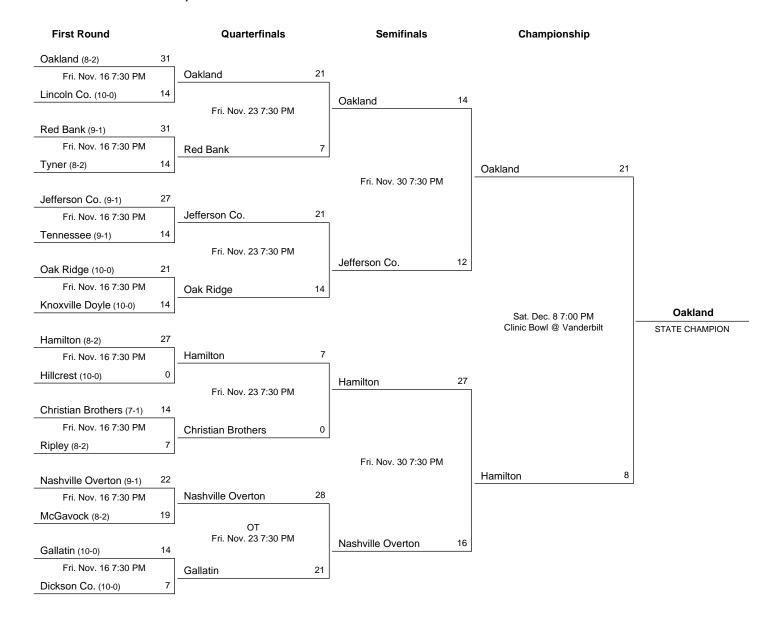
November 8 - December 7, 1985





November 16 - December 8, 1984





Oakland

NCAA QUICKIE STATISTICS

First Quarter	Half		Third Quarter		Fin	al)	
Est. Crowd 8,000			e One) AM				
C ST C ROW OT O, C C C		1 =	Hamilton Visitors		kland Home		
Score			7		7/		
First Downs			15		1		
Rushes—Yardage (Net			17- 65	44	-/3	2	
Passing Yardage (Net)			166		76		
Rushing—Yardage Los	st		и				
*Return Yardage (Net).			79 -10-7	7	_ 2	0	
Passes—AttCompInt			231	7	08	-0	
Total Offense—Yards .			5,-32		<u>∪ o</u> ?	4	
Punts (Number-Averag			3 3				
Fumbles—Lost			9 65	-	101	2	
Penalties—Yards					<u> </u>		
Possession Time *Return of			usses and Fumbles (not kic	koffe)			
Hamilton Visitors Rushing Att. Yards Ericlee 13 44		Long	Rushing Tames Howse	Home Att.	Net Yards	- -	Long
Passing AttCompInt. Yds.		Sacks	Passing Att0			TD O	Sacks
Pass Receiving No. Yards Darrell Miller J 44 Billy Williams 3 39 Decarlo Williams 3 27	TD	Long 29 16 13	Pass Receiving Mike Young Ricky Wade Gary Mitchell	No. /	Yards 28 15 33	TD	Long
Patrick Pertins 5	Avg. 32	Long 41	Punting Mitte Young		No.	Avg. 34	Long

NCAA QUICKIE STATISTICS

First Quarter

Half

Third Quarter

Final

(Circle One)

TEAM

	#/ \IVI	
	Hamilton Visitors	Oakland Home
	VISILOIS	nome
Score		2/
First Downs	4	6
Rushes—Yardage (Net)	_16-26	-22 - 7/
Passing Yardage (Net)	_43	6/
Rushing—Yardage Lost		
*Return Yardage (Net)		
Passes—AttCompInt	A A	5 -2-0
Total Offense-Yards		132
Punts (Number-Average)	_3-3D_	2 - 38
Fumbles—Lost	$_{3}-3_{-}$	2 - 1
Penalties-Yards	5-25	2 - 20
Possession Time	asses and Fumbles (not kid	koffs).

INDIVIDUAL LEADERS

11	. 11	INDI	VIDUAL	LEADERS	1		
_Man	<i>7/1/10/1</i> Visitors			<u>Dakland</u> Hor			
Rushing Ericlee	Att. Yards	TD O	Long 9	Rushing Att. James Howse 13 Ricky Wade 7	Net Yards 48	dt	Long 13 7
Passing AttCor Ramsey Haiky 8 -	npInt. Yds. 3 - 1 43:	.TD	Sacks	Passing AttCompIn Jimbo Ralston 5 - 2 - C	t. Yds.	TD O	Sacks
Pass Receiving DarrellMiller Decarlo Williams	No. Yards 1 29 2 14	TD	Long	Pass Receiving No. Mike Young 1 Gary Mitchell 1	Yards <u>28</u> <u>33</u>	TD	Long
Punting Patrick Perkins	No.	Avg. 30	Long 3/a	Punting Mike Young	No.	Avg. 38	Long 47

November 11 - December 2, 1977



