

Nashville Christian School Football Nashville, TN



POSTSEASON HISTORY REPORT GENERATED APRIL 20, 2024

Summary

Championship Record: 34-19 Appearances (20): 2023, 2022, 2021, 2020, 2019, 2018, 2017, 2016, 2015, 2014, 2013, 2012, 2011, 2010, 2000, 1999, 1998, 1997, 1996, 1986 Finals Appearances/Runners-up (3): 2015, 2021, 2022 Championships (1): 2015

Finals Appearances

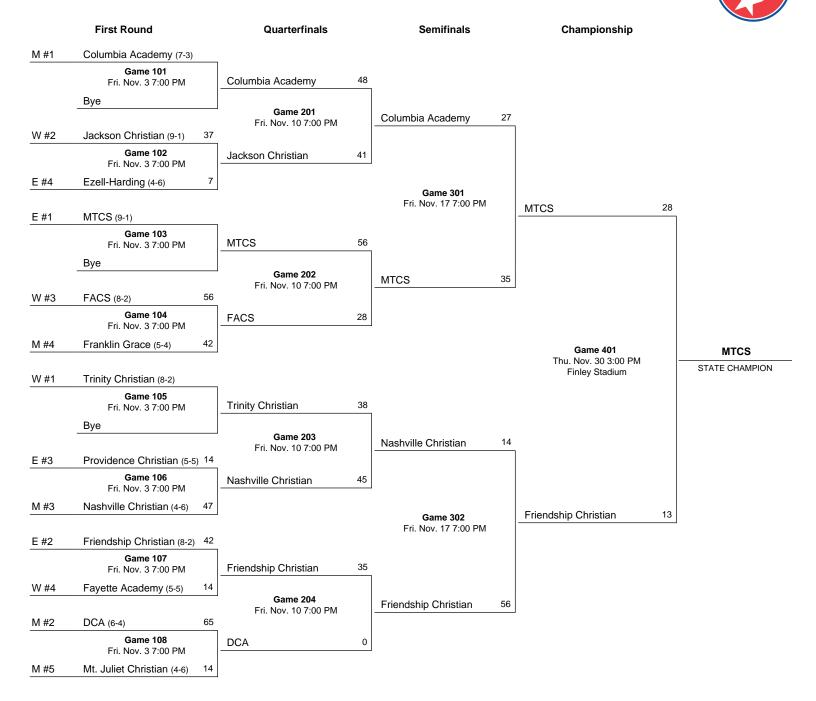
Year	Class	Award	Detail
2015	Class 1A	Team Champions	(14-1)
2021	Division II-A	Team Runner-Up	(11-3)
2022	Division II-A	Team Runner-Up	(10-3)

Awards

Year	Award	Name	Class
2015 Tennessee Titans Mr	. Football Lineman of the Year	Daniel Bituli	Class 1A
2017 Tennessee Titans Mr	. Football	Brant Lawless	Division II A

2023 Division II Class A State Football Playoffs

November 3 - November 30, 2023

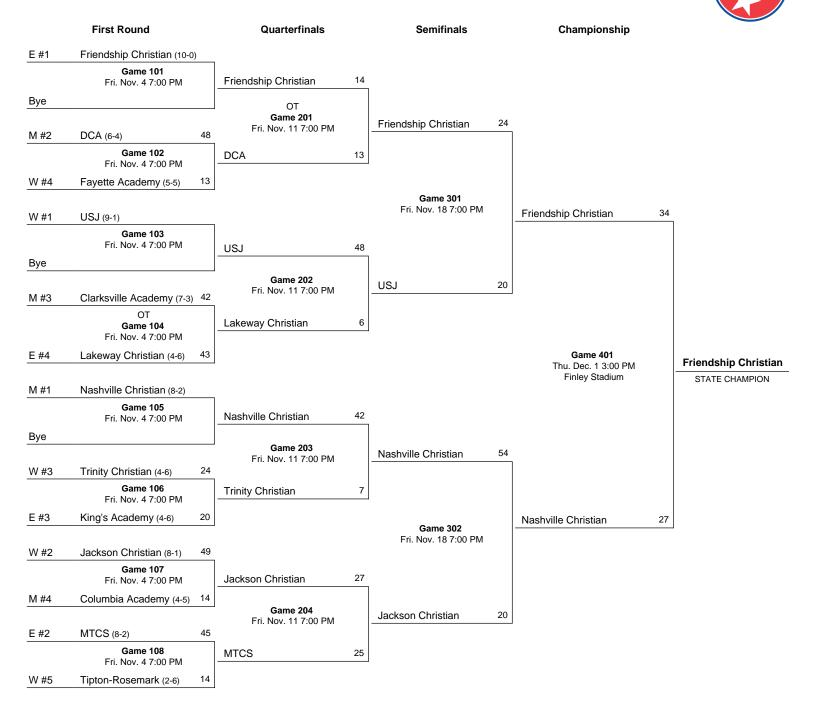


Notes:

All times are local time. The higher seeded team will host through the Semifinal Round. If two teams are the same seed, the top team will host.

2022 Division II Class A State Football Playoffs

November 4 - December 1, 2022



Notes:

All times are local time. If the #2 West and #2 East teams meet in the Quarterfinals, the #2 West team will host. The higher seeded team will host the Semifinal Round. If two schools are the same seed, in even-numbered years the bottom team in each bracket shall be the host team. (Exception: If #1 East and #1 West advance to the semifinals, #1 East will host the semifinal game.)



Scoring Summary (Final) TSSAA Blue Cross Bowl Friendship Christian vs Nashville Christian (Dec. 1, 2022 at Chattanooga, Tenn.)



Friendship Christian (13-0) vs. Nashville Christian (10-3) Date: Dec. 1, 2022 • Site: Chattanooga, Tenn. • Stadium: Finley Stadium Attendance:

Score by Quarters	1	2	3	4	Total
Friendship Christian	14	6	14	0	34
Nashville Christian	6	7	7	7	27

Qtr Time	Scoring Play	V-H
1st 05:00	FCS - Montgomery, B. 56 yd pass from Weekly, Garrett (Williams, L. kick), 1-56 0:08	7 - 0
04:48	NCS - Warmbrod, James 95 yd kickoff return (Martin, Wyatt kick blockd)	7 - 6
01:27	FCS - Montgomery, B. 17 yd pass from Weekly, Garrett (Williams, L. kick), 4-21 1:42	14 - 6
2nd 07:08	NCS - Warmbrod, James 27 yd pass from Curtis, Jared (Martin, Wyatt kick), 2-19 0:41	14 - 13
05:24	FCS - Montgomery, B. 4 yd pass from Weekly, Garrett (Williams, L. kick blockd), 4-42 1:28	20 - 13
3rd 09:31	NCS - Holt, Bryson 4 yd run (Martin, Wyatt kick), 6-69 2:24	20 - 20
06:55	FCS - Wolcott, Tyson 3 yd run (Williams, L. kick), 6-80 2:34	27 - 20
05:49	FCS - Smiley, Tyler 35 yd interception return (Williams, L. kick)	34 - 20
4th 10:54	NCS - Warmbrod, James 19 yd run (Martin, Wyatt kick), 10-94 2:50	34 - 27

Kickoff time: 3:09 pm • End of Game: 5:50 pm • Total elapsed time: 2:41 Officials: Referee: Scott Flerl; Umpire: Wesley Pittman; Linesman: Tavares Armour; Line judge: Scott Lundeen; Back judge: Tyler Love; Field judge: B. Coddington; Side judge: Anthony Young; Center judge: C. Reese - ECO; Temperature: 46 • Wind: E 7mph • Weather: Cloudy Most Outstanding Player: Garrett Weekly, Friendship Chr.



Team Statistics (Final) TSSAA Blue Cross Bowl Friendship Christian vs Nashville Christian (Dec. 1, 2022 at Chattanooga, Tenn.)



FIRST DOWNS 14 15 Rushing 9 7 Passing 5 7 Penalty 0 1 NET YARDS RUSHING 154 126 Rushing Attempts 37 33 Average Per Rush 4.2 3.8 Rushing Touchdowns 1 2 38 RT YARDS PASSING 166 195 Completions-Attempts-Int 13-16-0 10-23-3 Average Per Attempt 10.4 8.5 Average Per Completion 12.8 19.5 Passing Touchdowns 3 1 TOTAL OFFENSE YARDS 320 321 Total offense plays 53 56 Average Gain Per Play 6.0 5.7 Fumbles: Number-Yards 4-30 2-23 PUNTS-YARDS 5-153 4-126 Average Yards Per Punt 22.6 28.2 Inside 20 2 1 S0+ Yards 0 0 0 Touchbacks 1 0 1 KICKOFFS-YARDS 6-245 </th <th></th> <th>FCS</th> <th>NCS</th>		FCS	NCS
Passing 5 7 Penalty 0 1 NET YARDS RUSHING 154 126 Rushing Attempts 37 33 Average Per Rush 4.2 3.8 Rushing Touchdowns 1 2 Yards Gained Rushing 176 164 Yards Gained Rushing 22 38 NET YARDS PASSING 166 195 Completions-Attempts-Int 13-16-0 10-23-3 Average Per Completion 12.8 19.5 Passing Touchdowns 3 1 TOTAL OFFENSE YARDS 320 221 Total offense plays 53 56 Average Gain Per Play 6.0 5.7 Fumbles: Number-Lost 0-0 2-1 Penalties: Number-Yards 4-30 2-23 PUNTS-YARDS 5-153 4-126 Average Yards Per Punt 30.6 31.5 Net Yards Per Punt 22.6 28.2 Inside 20 2 1 50+ Ya	FIRST DOWNS	14	15
Penalty 0 1 NET YARDS RUSHING 154 126 Rushing Attempts 37 33 Average Per Rush 4.2 3.8 Rushing Touchdowns 1 2 Yards Gained Rushing 176 164 Yards Lost Rushing 22 38 NET YARDS PASSING 166 195 Completions-Attempts-Int 13-16-0 10-23-3 Average Per Completion 12.8 19.5 Passing Touchdowns 3 1 TOTAL OFFENSE YARDS 320 321 Total offense plays 53 56 Average Gain Per Play 6.0 5.7 Fumbles: Number-Lost 0-0 2-1 Penalties: Number-Yards 4-30 2-23 PUNTS-YARDS 5-153 4-126 Average Yards Per Punt 3.06 31.5 Net Yards Per Punt 3.06 31.5 Net Yards Per Kickoff 4.08 47.2 Net Yards Per Kickoff 4.08 47.2	Rushing		
NET YARDS RUSHING 154 126 Rushing Attempts 37 33 Average Per Rush 4.2 3.8 Rushing Touchdowns 1 2 Yards Gained Rushing 176 164 Yards Lost Rushing 22 38 NET YARDS PASSING 166 195 Completions-Attempts-Int 13-16-0 10-23-3 Average Per Attempt 10.4 8.5 Average Per Completion 12.8 19.5 Passing Touchdowns 3 1 TOTAL OFFENSE YARDS 320 321 Total offense plays 53 56 Average Gain Per Play 6.0 5.7 Fumbles: Number-Lost 0-0 2-1 Penatties: Number-Yards 4-30 2-23 PUNTS-YARDS 5-153 4-126 Average Yards Per Punt 22.6 28.2 Inside 20 2 1 50+ Yards 0 0 0 Touchbacks 1 0 16<	Passing		
Rushing Attempts 37 33 Average Per Rush 4.2 3.8 Rushing Touchdowns 1 2 Yards Gained Rushing 176 164 Yards Lost Rushing 22 38 NET YARDS PASSI NG 166 195 Completions-Attempts-Int 13-16-0 10-23-3 Average Per Attempt 10.4 8.5 Average Per Completion 12.8 19.5 Passing Touchdowns 3 1 TOTAL OFFENSE YARDS 320 321 Total offense plays 53 56 Average Gain Per Play 6.0 5.7 Fumbles: Number-Lost 0-0 2-13 Penalties: Number-Yards 4-30 2-23 PUNTS-YARDS 5-153 4-126 Average Yards Per Punt 30.6 31.5 Net Yards 0 0 0 Fair catch 0 1 0 Furdise 20 2 1 50+ Yards 0 0			1
Average Per Rush 4.2 3.8 Rushing Touchdowns 1 2 Yards Gained Rushing 176 164 Yards Lost Rushing 22 38 NET YARDS PASSI NG 166 195 Completions-Attempts-Int 13-16-0 10-23-3 Average Per Attempt 10.4 8.5 Average Per Completion 12.8 19.5 Passing Touchdowns 3 1 TOTAL OFFENSE YARDS 320 321 Total offense plays 53 56 Average Gain Per Play 6.0 5.7 Fumbles: Number-Lost 0-0 2-1 Penalties: Number-Yards 4-30 2-23 PUNTS-YARDS 5-153 4-126 Average Yards Per Punt 2.6 28.2 Inside 20 2 1 50+ Yards 0 0 Touchbacks 0 1 Fair Catch 0 1 KICKOFFS-YARDS 6-245 5-236 Average Ya	NET YARDS RUSHING		
Rushing Touchdowns 1 2 Yards Gained Rushing 176 164 Yards Lost Rushing 22 38 NET YARDS PASSI NG 166 195 Completions-Attempts-Int 13-16-0 10-23-3 Average Per Attempt 10.4 8.5 Average Per Completion 12.8 19.5 Passing Touchdowns 3 1 TOTAL OFFENSE YARDS 320 321 Total offense plays 53 56 Average Gain Per Play 6.0 5.7 Fumbles: Number-Lost 0-0 2-21 Penalties: Number-Yards 4-30 2-23 PUNTS-YARDS 5-153 4-126 Average Yards Per Punt 22.6 28.2 Inside 20 2 1 50+ Yards 0 0 Touchbacks 1 0 Fair Catch 0 1 KICKOFFS-YARDS 6-245 5-236 Average Yards Per Kickoff 17.7 31.2 <	Rushing Attempts	37	33
Yards Gained Rushing 176 164 Yards Lost Rushing 22 38 NET YARDS PASSI NG 166 195 Completions-Attempts-Int 13-16-0 10-23-3 Average Per Attempt 10.4 8.5 Average Per Completion 12.8 19.5 Passing Touchdowns 3 1 TOTAL OFFENSE YARDS 320 321 Total offense plays 53 56 Average Gain Per Play 6.0 5.7 Fumbles: Number-Lost 0-0 2-1 Penalties: Number-Yards 4-30 2-23 PUNTS-YARDS 5-153 4-126 Average Yards Per Punt 30.6 31.5 Net Yards Per Punt 22.6 28.2 Inside 20 2 1 50+ Yards 0 0 0 Touchbacks 1 0 1 Fair catch 0 1 1 KICKOFFS-YARDS 6-245 5-236 Average Pare Kickoff 17.7 31.2 Touchbacks 0 1 1 <td>Average Per Rush</td> <td>4.2</td> <td></td>	Average Per Rush	4.2	
Yards Lost Rushing 22 38 NET YARDS PASSI NG 166 195 Completions-Attempts-Int 13-16-0 10-23-3 Average Per Attempt 10.4 8.5 Average Per Completion 12.8 19.5 Passing Touchdowns 3 1 TOTAL OFFENSE YARDS 320 321 Total offense plays 53 56 Average Gain Per Play 6.0 5.7 Fumbles: Number-Lost 0-0 2-1 Penalties: Number-Yards 4-30 2-23 PUNTS-YARDS 5-153 4-126 Average Yards Per Punt 30.6 31.5 Net Yards Per Punt 20.6 28.2 Inside 20 2 1 50+ Yards 0 0 Touchbacks 1 0 Fair catch 0 1 KICKOFFS-YARDS 6-245 5-236 Average Yards Per Kickoff 17.7 31.2 Touchbacks 0 0 0	•		
NET YARDS PASSING 166 195 Completions-Attempts-Int 13-16-0 10-23-3 Average Per Attempt 10.4 8.5 Average Per Completion 12.8 19.5 Passing Touchdowns 3 1 TOTAL OFFENSE YARDS 320 321 Total offense plays 53 56 Average Gain Per Play 6.0 5.7 Fumbles: Number-Lost 0-0 2-1 Penalties: Number-Yards 4-30 2-23 PUNTS-YARDS 5-153 4-126 Average Yards Per Punt 30.6 31.5 Net Yards Per Punt 22.6 28.2 Inside 20 2 1 50+ Yards 0 0 Touchbacks 1 0 Fair catch 0 1 KICKOFFS-YARDS 6-245 5-236 Average Yards Per Kickoff 17.7 31.2 Touchbacks 0 0 1 Fair Catch Yards 0 0 0			
Completions-Attempts-Int 13-16-0 10-23-3 Average Per Attempt 10.4 8.5 Average Per Completion 12.8 19.5 Passing Touchdowns 3 1 TOTAL OFFENSE YARDS 320 321 Total offense plays 53 56 Average Gain Per Play 6.0 5.7 Fumbles: Number-Lost 0-0 2-1 Penalties: Number-Yards 4-30 2-23 PUNTS-YARDS 5-153 4-126 Average Yards Per Punt 30.6 31.5 Net Yards Per Punt 22.6 28.2 Inside 20 2 1 50+ Yards 0 0 Touchbacks 1 0 Fair catch 0 1 KICKOFFS-YARDS 6-245 5-236 Average Park Ekkoff 17.7 31.2 Touchbacks 0 1 Fair Catch Yards 0 0 Punt returns: Number-Yards-TD 1-13-0 2-20-0 <td< td=""><td></td><td></td><td></td></td<>			
Average Per Attempt 10.4 8.5 Average Per Completion 12.8 19.5 Passing Touchdowns 3 1 TOTAL OFFENSE YARDS 320 321 Total offense plays 53 56 Average Gain Per Play 6.0 5.7 Fumbles: Number-Lost 0-0 2-1 Penalties: Number-Yards 4-30 2-23 PUNTS-YARDS 5-153 4-126 Average Yards Per Punt 30.6 31.5 Net Yards Per Punt 22.6 28.2 Inside 20 2 1 50+ Yards 0 0 Touchbacks 1 0 Fair catch 0 1 KICKOFFS-YARDS 6-245 5-236 Average Yards Per Kickoff 40.8 47.2 Net Yards Per Kickoff 17.7 31.2 7 Touchbacks 0 1 1 Fair Catch Yards 0 0 0 Punt returns: Number-Yards-TD 2-60-0			
Average Per Completion 12.8 19.5 Passing Touchdowns 3 1 TOTAL OFFENSE YARDS 320 321 Total offense plays 53 56 Average Gain Per Play 6.0 5.7 Fumbles: Number-Lost 0-0 2-1 Penalties: Number-Yards 4-30 2-23 PUNTS-YARDS 5-153 4-126 Average Yards Per Punt 30.6 31.5 Net Yards Per Punt 22.6 2 Inside 20 2 1 50+ Yards 0 0 Touchbacks 1 0 Fair catch 0 1 KICKOFFS-YARDS 6-245 5-236 Average Yards Per Kickoff 17.7 31.2 Touchbacks 0 1 1 Fair Catch Yards 0 0 0 Punt returns: Number-Yads-TD 1-13-0 2-20-0 Average Per Return 13.0 10.0 Kickoff returns: Number-Yds-TD 2-60-0 <t< td=""><td></td><td></td><td></td></t<>			
Passing Touchdowns 3 1 TOTAL OFFENSE YARDS 320 321 Total offense plays 53 56 Average Gain Per Play 6.0 5.7 Fumbles: Number-Lost 0-0 2-1 Penalties: Number-Yards 4-30 2-23 PUNTS-YARDS 5-153 4-126 Average Yards Per Punt 30.6 31.5 Net Yards Per Punt 22.6 28.2 Inside 20 2 1 50+ Yards 0 0 Touchbacks 1 0 Fair catch 0 1 KICKOFFS-YARDS 6-245 5-236 Average Yards Per Kickoff 17.7 31.2 Touchbacks 0 1 0 Fair Catch Yards 0 0 0 Punt returns: Number-Yards-TD 1-13-0 2-20-0 Average Per Return 30.0 34.8 Interceptions: Number-Yds-TD 2-60-0 4-139-1 Average Per Return 30.0 <			
TOTAL OFFENSE YARDS 320 321 Total offense plays 53 56 Average Gain Per Play 6.0 5.7 Fumbles: Number-Lost 0-0 2-1 Penalties: Number-Yards 4-30 2-23 PUNTS-YARDS 5-153 4-126 Average Yards Per Punt 30.6 31.5 Net Yards Per Punt 22.6 28.2 Inside 20 2 1 50+ Yards 0 0 Touchbacks 1 0 Fair Catch 0 1 KICKOFFS-YARDS 6-245 5-236 Average Yards Per Kickoff 17.7 31.2 Touchbacks 0 1 0 Fair Catch Yards 0 0 0 Punt returns: Number-Yards-TD 1-13-0 2-20-0 Average Per Return 30.0 34.8 Interceptions: Number-Yds-TD 2-60-0 4-139-1 Average Per Return 30.0 34.8 Interceptions: Number-Yds-TD 3-6			
Total offense plays 53 56 Average Gain Per Play 6.0 5.7 Fumbles: Number-Lost 0-0 2-1 Penalties: Number-Yards 4-30 2-23 PUNTS-YARDS 5-153 4-126 Average Yards Per Punt 30.6 31.5 Net Yards Per Punt 22.6 28.2 Inside 20 2 1 50+ Yards 0 0 Touchbacks 1 0 Fair catch 0 1 KICKOFFS-YARDS 6-245 5-236 Average Yards Per Kickoff 17.7 31.2 Touchbacks 0 1 KICKOFFS-YARDS 6-245 5-236 Average Yards Per Kickoff 17.7 31.2 Touchbacks 0 1 Fair Catch Yards 0 0 Punt returns: Number-Yards-TD 1-13-0 2-20-0 Average Per Return 30.0 34.8 Interceptions: Number-Yds-TD 2-60-0 4-139-1 Average Per Return 30.0 34.8 Interceptions: Number			-
Average Gain Per Play 6.0 5.7 Fumbles: Number-Lost 0-0 2-1 Penalties: Number-Yards 4-30 2-23 PUNTS-YARDS 5-153 4-126 Average Yards Per Punt 30.6 31.5 Net Yards Per Punt 22.6 28.2 Inside 20 2 1 50+ Yards 0 0 Touchbacks 1 0 Fair catch 0 1 KICKOFFS-YARDS 6-245 5-236 Average Yards Per Kickoff 40.8 47.2 Net Yards Per Kickoff 17.7 31.2 Touchbacks 0 1 1 Fair Catch Yards 0 0 0 Punt returns: Number-Yards-TD 1-13-0 2-20-0 Average Per Return 13.0 10.0 Kickoff returns: Number-Yds-TD 2-60-0 4-139-1 Average Per Return 30.0 34.8 Interceptions: Number-Yds-TD 3-36-1 0-0-0 Miscellaneous Yards			
Fumbles: Number-Lost 0-0 2-1 Penalties: Number-Yards 4-30 2-23 PUNTS-YARDS 5-153 4-126 Average Yards Per Punt 30.6 31.5 Net Yards Per Punt 22.6 28.2 Inside 20 2 1 50+ Yards 0 0 Touchbacks 1 0 Fair catch 0 1 KICKOFFS-YARDS 6-245 5-236 Average Yards Per Kickoff 40.8 47.2 Net Yards Per Kickoff 40.8 47.2 Net Yards Per Kickoff 17.7 31.2 Touchbacks 0 1 Fair Catch Yards 0 0 Punt returns: Number-Yards-TD 1-13-0 2-20-0 Average Per Return 13.0 10.0 Kickoff returns: Number-Yds-TD 2-60-0 4-139-1 Average Per Return 30.0 34.8 Interceptions: Number-Yds-TD 3-36-1 0-0-0 Fumble Returns: Number-Yds-TD 1-8-0			
Penalties: Number-Yards 4-30 2-23 PUNTS-YARDS 5-153 4-126 Average Yards Per Punt 30.6 31.5 Net Yards Per Punt 22.6 28.2 Inside 20 2 1 50+ Yards 0 0 Touchbacks 1 0 Fair catch 0 1 KICKOFFS-YARDS 6-245 5-236 Average Yards Per Kickoff 40.8 47.2 Net Yards Per Kickoff 17.7 31.2 Touchbacks 0 1 Fair Catch Yards 0 0 Punt returns: Number-Yards-TD 1-13-0 2-20-0 Average Per Return 30.0 34.8 Interceptions: Number-Yds-TD 2-60-0 4-139-1 Average Per Return 30.0 34.8 Interceptions: Number-Yds-TD 3-61 0-00 Fumble Returns: Number-Yds-TD 3-63-1 0-00 Miscellaneous Yards 0 0 0 Possession Time 26:30			
PUNTS-YARDS 5-153 4-126 Average Yards Per Punt 30.6 31.5 Net Yards Per Punt 22.6 28.2 Inside 20 2 1 50+ Yards 0 0 Touchbacks 1 0 Fair catch 0 1 KICKOFFS-YARDS 6-245 5-236 Average Yards Per Kickoff 17.7 31.2 Touchbacks 0 1 Fair Catch Yards Per Kickoff 17.7 31.2 Touchbacks 0 1 Fair Catch Yards 0 1 Fair Catch Yards 0 0 Punt returns: Number-Yards-TD 1-13-0 2-20-0 Average Per Return 30.0 34.8 Interceptions: Number-Yds-TD 2-60-0 4-139-1 Average Per Return 30.0 34.8 Interceptions: Number-Yds-TD 3-36-1 0-00 Fumble Returns: Number-Yds-TD 1-8-0 0-00 Miscellaneous Yards 0 0 0<			
Average Yards Per Punt 30.6 31.5 Net Yards Per Punt 22.6 28.2 Inside 20 2 1 50+ Yards 0 0 Touchbacks 1 0 Fair catch 0 1 KICKOFFS-YARDS 6-245 5-236 Average Yards Per Kickoff 40.8 47.2 Net Yards Per Kickoff 17.7 31.2 Touchbacks 0 1 Fair Catch Yards 0 0 Punt returns: Number-Yards-TD 1-13-0 2-20-0 Average Per Return 13.0 10.0 Kickoff returns: Number-Yds-TD 2-60-0 4-139-1 Average Per Return 30.0 34.8 Interceptions: Number-Yds-TD 3-36-1 0-00 Fumble Returns: Number-Yds-TD 1-8-0 0-00 Miscellaneous Yards 0 0 Possession Time 26:30 21:30 1st Quarter 7:37 4:23 3rd Quarter 4:17 7:43 4th Quarter 5:24 6:36 Third-Do			
Net Yards Per Punt 22.6 28.2 Inside 20 2 1 50+ Yards 0 0 Touchbacks 1 0 Fair catch 0 1 KICKOFFS-YARDS 6-245 5-236 Average Yards Per Kickoff 40.8 47.2 Net Yards Per Kickoff 17.7 31.2 Touchbacks 0 1 Fair Catch Yards Per Kickoff 17.7 31.2 Touchbacks 0 0 Put returns: Number-Yards-TD 1-13-0 2-20-0 Average Per Return 13.0 10.0 Kickoff returns: Number-Yds-TD 2-60-0 4-139-1 Average Per Return 30.0 34.8 Interceptions: Number-Yds-TD 3-36-1 0-0-0 Fumble Returns: Number-Yds-TD 1-8-0 0-0-0 Miscellaneous Yards 0 0 0 Possession Time 26:30 21:30 1st Quarter 7:37 4:23 3rd Quarter 4:17 7:43			
Inside 20 2 1 50+ Yards 0 0 Touchbacks 1 0 Fair catch 0 1 KICKOFFS-YARDS 6-245 5-236 Average Yards Per Kickoff 40.8 47.2 Net Yards Per Kickoff 17.7 31.2 Touchbacks 0 1 Fair Catch Yards 0 0 Punt returns: Number-Yards-TD 1-13-0 2-20-0 Average Per Return 13.0 10.0 Kickoff returns: Number-Yds-TD 2-60-0 4-139-1 Average Per Return 30.0 34.8 Interceptions: Number-Yds-TD 3-36-1 0-00 Fumble Returns: Number-Yds-TD 1-8-0 0-00 Miscellaneous Yards 0 0 Possession Time 26:30 21:30 1st Quarter 7:37 4:23 3rd Quarter 4:17 7:43 4th Quarter 5:24 6:36 Third-Down Conversions 1 of 2 3 of 12 Fourth-Down Conversions 1 of 2 3 of 4			
50+ Yards 0 0 Touchbacks 1 0 Fair catch 0 1 KICKOFFS-YARDS 6-245 5-236 Average Yards Per Kickoff 40.8 47.2 Net Yards Per Kickoff 17.7 31.2 Touchbacks 0 1 Fair Catch Yards 0 0 Punt returns: Number-Yards-TD 1-13-0 2-20-0 Average Per Return 13.0 10.0 Kickoff returns: Number-Yds-TD 2-60-0 4-139-1 Average Per Return 30.0 34.8 Interceptions: Number-Yds-TD 3-36-1 0-00 Fumble Returns: Number-Yds-TD 1-8-0 0-00 Fumble Returns: Number-Yds-TD 1-8-0 0 Possession Time 26:30 21:30 1st Quarter 7:37 4:23 3rd Quarter 7:37 4:23 3rd Quarter 5:24 6:36 Third-Down Conversions 1 of 2 3 of 12 Fourth-Down Conversions 1 of 2<			
Touchbacks 1 0 Fair catch 0 1 KICKOFFS-YARDS 6-245 5-236 Average Yards Per Kickoff 40.8 47.2 Net Yards Per Kickoff 17.7 31.2 Touchbacks 0 1 Fair Catch Yards 0 0 Punt returns: Number-Yards-TD 1-13-0 2-20-0 Average Per Return 13.0 10.0 Kickoff returns: Number-Yds-TD 2-60-0 4-139-1 Average Per Return 30.0 34.8 Interceptions: Number-Yds-TD 3-36-1 0-0-0 Fumble Returns: Number-Yds-TD 1-8-0 0-0-0 Miscellaneous Yards 0 0 0 Possession Time 26:30 21:30 1st Quarter 7:37 4:23 3rd Quarter 7:37 4:23 3rd Quarter 3:12 6:36 Third-Down Conversions 5 of 12 3 of 12 Fourth-Down Conversions 1 of 2 3 of 4 Red-Zone Scores-Chances 3-3 3-5			
Fair catch 0 1 KICKOFFS-YARDS 6-245 5-236 Average Yards Per Kickoff 40.8 47.2 Net Yards Per Kickoff 17.7 31.2 Touchbacks 0 1 Fair Catch Yards 0 0 Punt returns: Number-Yards-TD 1-13-0 2-20-0 Average Per Return 13.0 10.0 Kickoff returns: Number-Yds-TD 2-60-0 4-139-1 Average Per Return 30.0 34.8 Interceptions: Number-Yds-TD 3-36-1 0-0-0 Fumble Returns: Number-Yds-TD 1-8-0 0-0-0 Miscellaneous Yards 0 0 Possession Time 26:30 21:30 1st Quarter 7:37 4:23 3rd Quarter 4:17 7:43 4th Quarter 5:24 6:36 Third-Down Conversions 5 of 12 3 of 12 Fourth-Down Conversions 1 of 2 3 of 4 Red-Zone Scores-Chances 3-3 3-5 Touchdowns 3-3 3-5 Field goals 0-3 0			
KICKOFFS-YARDS 6-245 5-236 Average Yards Per Kickoff 40.8 47.2 Net Yards Per Kickoff 17.7 31.2 Touchbacks 0 1 Fair Catch Yards 0 0 Punt returns: Number-Yards-TD 1-13-0 2-20-0 Average Per Return 13.0 10.0 Kickoff returns: Number-Yds-TD 2-60-0 4-139-1 Average Per Return 30.0 34.8 Interceptions: Number-Yds-TD 3-36-1 0-00 Fumble Returns: Number-Yds-TD 1-8-0 0-00 Fumble Returns: Number-Yds-TD 1-8-0 0 Miscellaneous Yards 0 0 Possession Time 26:30 21:30 1st Quarter 7:37 4:23 3rd Quarter 4:17 7:43 4th Quarter 5:24 6:36 Third-Down Conversions 5 of 12 3 of 12 Fourth-Down Conversions 1 of 2 3 of 4 Red-Zone Scores-Chances 3-3 3-5 Touchdowns 3-3 3-5 Field goals <td< td=""><td></td><td></td><td></td></td<>			
Average Yards Per Kickoff 40.8 47.2 Net Yards Per Kickoff 17.7 31.2 Touchbacks 0 1 Fair Catch Yards 0 0 Punt returns: Number-Yards-TD 1-13-0 2-20-0 Average Per Return 13.0 10.0 Kickoff returns: Number-Yds-TD 2-60-0 4-139-1 Average Per Return 30.0 34.8 Interceptions: Number-Yds-TD 3-36-1 0-00 Fumble Returns: Number-Yds-TD 1-8-0 0-00 Miscellaneous Yards 0 0 Possession Time 26:30 21:30 1st Quarter 7:37 4:23 3rd Quarter 4:17 7:43 4th Quarter 5:24 6:36 Third-Down Conversions 5 of 12 3 of 12 Fourth-Down Conversions 1 of 2 3 of 4 Red-Zone Scores-Chances 3-3 3-5 Touchdowns 3-3 3-5 Field goals 0-3 0-5 Sacks By: Number-Yards 4-30 1-12 PAT Kicks 4-5			•
Net Yards Per Kickoff 17.7 31.2 Touchbacks 0 1 Fair Catch Yards 0 0 Punt returns: Number-Yards-TD 1-13-0 2-20-0 Average Per Return 13.0 10.0 Kickoff returns: Number-Yds-TD 2-60-0 4-139-1 Average Per Return 30.0 34.8 Interceptions: Number-Yds-TD 3-36-1 0-0-0 Fumble Returns: Number-Yds-TD 1-8-0 0-0-0 Miscellaneous Yards 0 0 Possession Time 26:30 21:30 1st Quarter 9:12 2:48 2nd Quarter 4:17 7:43 4th Quarter 5:24 6:36 Third-Down Conversions 1 of 2 3 of 12 Fourth-Down Conversions 1 of 2 3 of 4 Red-Zone Scores-Chances 3-3 3-5 Touchdowns 3-3 3-5 Field goals 0-3 0-5 Sacks By: Number-Yards 4-30 1-12 PAT Kicks <t< td=""><td></td><td></td><td></td></t<>			
Touchbacks 0 1 Fair Catch Yards 0 0 Punt returns: Number-Yards-TD 1-13-0 2-20-0 Average Per Return 13.0 10.0 Kickoff returns: Number-Yds-TD 2-60-0 4-139-1 Average Per Return 30.0 34.8 Interceptions: Number-Yds-TD 3-36-1 0-0-0 Fumble Returns: Number-Yds-TD 1-8-0 0-0-0 Miscellaneous Yards 0 0 Possession Time 26:30 21:30 1st Quarter 9:12 2:48 2nd Quarter 7:37 4:23 3rd Quarter 4:17 7:43 4th Quarter 5:24 6:36 Third-Down Conversions 1 of 2 3 of 12 Fourth-Down Conversions 1 of 2 3 of 4 Red-Zone Scores-Chances 3-3 3-5 Touchdowns 3-3 3-5 Field goals 0-3 0-5 Sacks By: Number-Yards 4-30 1-12 PAT Kicks 4-5 3-4 Field Goals 0-0 0-0			
Fair Catch Yards 0 0 Punt returns: Number-Yards-TD 1-13-0 2-20-0 Average Per Return 13.0 10.0 Kickoff returns: Number-Yds-TD 2-60-0 4-139-1 Average Per Return 30.0 34.8 Interceptions: Number-Yds-TD 3-36-1 0-0-0 Fumble Returns: Number-Yds-TD 1-8-0 0-0-0 Miscellaneous Yards 0 0 Possession Time 26:30 21:30 1st Quarter 9:12 2:48 2nd Quarter 7:37 4:23 3rd Quarter 4:17 7:43 4th Quarter 5:24 6:36 Third-Down Conversions 1 of 2 3 of 12 Fourth-Down Conversions 1 of 2 3 of 4 Red-Zone Scores-Chances 3-3 3-5 Touchdowns 3-3 3-5 Field goals 0-3 0-5 Sacks By: Number-Yards 4-30 1-12 PAT Kicks 4-5 3-4 Field Goals 0-0 0-0			
Punt returns: Number-Yards-TD 1-13-0 2-20-0 Average Per Return 13.0 10.0 Kickoff returns: Number-Yds-TD 2-60-0 4-139-1 Average Per Return 30.0 34.8 Interceptions: Number-Yds-TD 3-36-1 0-0-0 Fumble Returns: Number-Yds-TD 1-8-0 0-0-0 Fumble Returns: Number-Yds-TD 1-8-0 0 Possession Time 26:30 21:30 1st Quarter 9:12 2:48 2nd Quarter 7:37 4:23 3rd Quarter 4:17 7:43 4th Quarter 5:24 6:36 Third-Down Conversions 5 of 12 3 of 12 Fourth-Down Conversions 1 of 2 3 of 4 Red-Zone Scores-Chances 3-3 3-5 Touchdowns 3-3 3-5 Field goals 0-3 0-5 Sacks By: Number-Yards 4-30 1-12 PAT Kicks 4-5 3-4 Field Goals 0-0 0-0			-
Average Per Return 13.0 10.0 Kickoff returns: Number-Yds-TD 2-60-0 4-139-1 Average Per Return 30.0 34.8 Interceptions: Number-Yds-TD 3-36-1 0-0-0 Fumble Returns: Number-Yds-TD 1-8-0 0-0-0 Miscellaneous Yards 0 0 Possession Time 26:30 21:30 1st Quarter 9:12 2:48 2nd Quarter 7:37 4:23 3rd Quarter 4:17 7:43 4th Quarter 5:24 6:36 Third-Down Conversions 5 of 12 3 of 12 Fourth-Down Conversions 1 of 2 3 of 4 Red-Zone Scores-Chances 3-3 3-5 Touchdowns 3-3 3-5 Field goals 0-3 0-5 Sacks By: Number-Yards 4-30 1-12 PAT Kicks 4-5 3-4 Field Goals 0-0 0-0			
Kickoff returns: Number-Yds-TD 2-60-0 4-139-1 Average Per Return 30.0 34.8 Interceptions: Number-Yds-TD 3-36-1 0-0-0 Fumble Returns: Number-Yds-TD 1-8-0 0-0-0 Miscellaneous Yards 0 0 Possession Time 26:30 21:30 1st Quarter 9:12 2:48 2nd Quarter 7:37 4:23 3rd Quarter 4:17 7:43 4th Quarter 5:24 6:36 Third-Down Conversions 5 of 12 3 of 12 Fourth-Down Conversions 1 of 2 3 of 4 Red-Zone Scores-Chances 3-3 3-5 Touchdowns 3-3 3-5 Field goals 0-3 0-5 Sacks By: Number-Yards 4-30 1-12 PAT Kicks 4-5 3-4 Field Goals 0-0 0-0			
Average Per Return 30.0 34.8 Interceptions: Number-Yds-TD 3-36-1 0-0-0 Fumble Returns: Number-Yds-TD 1-8-0 0-0-0 Miscellaneous Yards 0 0 Possession Time 26:30 21:30 1st Quarter 9:12 2:48 2nd Quarter 7:37 4:23 3rd Quarter 4:17 7:43 4th Quarter 5:24 6:36 Third-Down Conversions 5 of 12 3 of 12 Fourth-Down Conversions 1 of 2 3 of 4 Red-Zone Scores-Chances 3-3 3-5 Touchdowns 3-3 3-5 Field goals 0-3 0-5 Sacks By: Number-Yards 4-30 1-12 PAT Kicks 4-5 3-4 Field Goals 0-0 0-0			
Interceptions: Number-Yds-TD 3-36-1 0-0-0 Fumble Returns: Number-Yds-TD 1-8-0 0-00 Miscellaneous Yards 0 0 Possession Time 26:30 21:30 1st Quarter 9:12 2:48 2nd Quarter 7:37 4:23 3rd Quarter 4:17 7:43 4th Quarter 5:24 6:36 Third-Down Conversions 5 of 12 3 of 12 Fourth-Down Conversions 1 of 2 3 of 4 Red-Zone Scores-Chances 3-3 3-5 Tield goals 0-3 0-5 Sacks By: Number-Yards 4-30 1-12 PAT Kicks 4-5 3-4 Field Goals 0-0 0-0			
Fumble Returns: Number-Yds-TD 1-8-0 0-0-0 Miscellaneous Yards 0 0 Possession Time 26:30 21:30 1st Quarter 9:12 2:48 2nd Quarter 7:37 4:23 3rd Quarter 4:17 7:43 4th Quarter 5:24 6:36 Third-Down Conversions 5 of 12 3 of 12 Fourth-Down Conversions 1 of 2 3 of 4 Red-Zone Scores-Chances 3-3 3-5 Touchdowns 3-3 3-5 Field goals 0-3 0-5 Sacks By: Number-Yards 4-30 1-12 PAT Kicks 4-5 3-4 Field Goals 0-0 0-0			
Miscellaneous Yards 0 0 Possession Time 26:30 21:30 1st Quarter 9:12 2:48 2nd Quarter 7:37 4:23 3rd Quarter 4:17 7:43 4th Quarter 5:24 6:36 Third-Down Conversions 5 of 12 3 of 12 Fourth-Down Conversions 1 of 2 3 of 4 Red-Zone Scores-Chances 3-3 3-5 Touchdowns 3-3 3-5 Field goals 0-3 0-5 Sacks By: Number-Yards 4-30 1-12 PAT Kicks 4-5 3-4 Field Goals 0-0 0-0			
Possession Time 26:30 21:30 1st Quarter 9:12 2:48 2nd Quarter 7:37 4:23 3rd Quarter 4:17 7:43 4th Quarter 5:24 6:36 Third-Down Conversions 5 of 12 3 of 12 Fourth-Down Conversions 1 of 2 3 of 4 Red-Zone Scores-Chances 3-3 3-5 Touchdowns 3-3 3-5 Field goals 0-3 0-5 Sacks By: Number-Yards 4-30 1-12 PAT Kicks 4-5 3-4 Field Goals 0-0 0-0			
1st Quarter 9:12 2:48 2nd Quarter 7:37 4:23 3rd Quarter 4:17 7:43 4th Quarter 5:24 6:36 Third-Down Conversions 5 of 12 3 of 12 Fourth-Down Conversions 1 of 2 3 of 4 Red-Zone Scores-Chances 3-3 3-5 Touchdowns 3-3 3-5 Field goals 0-3 0-5 Sacks By: Number-Yards 4-30 1-12 PAT Kicks 4-5 3-4 Field Goals 0-0 0-0			
2nd Quarter 7:37 4:23 3rd Quarter 4:17 7:43 4th Quarter 5:24 6:36 Third-Down Conversions 5 of 12 3 of 12 Fourth-Down Conversions 1 of 2 3 of 4 Red-Zone Scores-Chances 3-3 3-5 Touchdowns 3-3 3-5 Field goals 0-3 0-5 Sacks By: Number-Yards 4-30 1-12 PAT Kicks 4-5 3-4 Field Goals 0-0 0-0			
3rd Quarter 4:17 7:43 4th Quarter 5:24 6:36 Third-Down Conversions 5 of 12 3 of 12 Fourth-Down Conversions 1 of 2 3 of 4 Red-Zone Scores-Chances 3-3 3-5 Touchdowns 3-3 3-5 Field goals 0-3 0-5 Sacks By: Number-Yards 4-30 1-12 PAT Kicks 4-5 3-4 Field Goals 0-0 0-0			
4th Quarter5:246:36Third-Down Conversions5 of 123 of 12Fourth-Down Conversions1 of 23 of 4Red-Zone Scores-Chances3-33-5Touchdowns3-33-5Field goals0-30-5Sacks By: Number-Yards4-301-12PAT Kicks4-53-4Field Goals0-00-0			
Third-Down Conversions5 of 123 of 12Fourth-Down Conversions1 of 23 of 4Red-Zone Scores-Chances3-33-5Touchdowns3-33-5Field goals0-30-5Sacks By: Number-Yards4-301-12PAT Kicks4-53-4Field Goals0-00-0			
Fourth-Down Conversions1 of 23 of 4Red-Zone Scores-Chances3-33-5Touchdowns3-33-5Field goals0-30-5Sacks By: Number-Yards4-301-12PAT Kicks4-53-4Field Goals0-00-0			
Red-Zone Scores-Chances3-33-5Touchdowns3-33-5Field goals0-30-5Sacks By: Number-Yards4-301-12PAT Kicks4-53-4Field Goals0-00-0	Fourth-Down Conversions		3 of 4
Field goals 0-3 0-5 Sacks By: Number-Yards 4-30 1-12 PAT Kicks 4-5 3-4 Field Goals 0-0 0-0			
Field goals 0-3 0-5 Sacks By: Number-Yards 4-30 1-12 PAT Kicks 4-5 3-4 Field Goals 0-0 0-0	Touchdowns	3-3	3-5
Sacks By: Number-Yards4-301-12PAT Kicks4-53-4Field Goals0-00-0	Field goals		
PAT Kicks 4-5 3-4 Field Goals 0-0 0-0			
Points off turnovers 14 0	Field Goals	0-0	0-0
	Points off turnovers	14	0



Individual Statistics (Final) TSSAA Blue Cross Bowl Friendship Christian vs Nashville Christian (Dec. 1, 2022 at Chattanooga, Tenn.)

Nashville Christian



Friendship Christian

Rushing Weekly, Garrett <u>Wolcott, Tyson</u> Totals	No. Gain Loss Net TD Lg Avg 17 113 19 94 0 25 5.5 20 63 3 60 1 9 3.0 37 176 22 154 1 25 4.2	RushingNo. Gain LossNetTDLgAvgCarden, Cameron14723690224.9Curtis, Jared126230320352.7Warmbrod, James22102111910.5Haywood, Brock2505042.5Holt, Bryson345-114-0.3Totals33164381262353.8
Passing Weekly, Garrett Totals	C-A-IYdsTDLongSack13-16-0166356113-16-01663561	PassingC-A-IYdsTDLongSackCurtis, Jared10-21-31951424TEAM0-2-00000Totals10-23-31951424
Receiving Montgomery, B. Eakes, Chase Anthony, C. <u>Wolcott, Tyson</u> Totals	No.YardsTDLong711135625104727082-30313166356	ReceivingNo.YardsTDLongWarmbrod, James483135Smith, Donovan368042Satterfield, J.241027Carden, Cameron1303Totals10195142
<u>Punting</u> Williams, L. <u>TEAM</u> Totals	No.YdsAvgLongIn20TB414135.2402111212.01200515330.64021	PuntingNo.YdsAvgLongIn20TBEllis, Jacob412631.54210Totals412631.54210
Returns Anthony, C. Smiley, Tyler Nelson, Reagan Barton, C. Totals	Punt Kickoff Intercept No Yds Lg No Yds Lg No Yds Lg 1 13 13 0 0 0 0 0 0 0 0 0 0 0 1 52 52 2 35 35 0 0 0 1 8 8 0 0 0 0 0 0 0 0 1 1 1 1 1 13 13 2 60 52 3 36 35	ReturnsNoYdsLgNoYdsLgNoYdsLgRobbins, J.11212000000Smith, Donovan18811313000Holt, Bryson0000195000Warmbrod, James22012413995000
<u>Field goals</u> <u>Kickoffs</u> Williams, L.	QtrTimeDistResultNo.YardsAvgTBOB624540.800	Field goalsQtrTimeDistResultKickoffsNo.YardsAvgTBOBMartin, Wyatt523647.212
<u>All-purpose</u> Montgomery, B. Weekly, Garrett Smiley, Tyler Wolcott, Tyson	RunRcvKRPRIRTotal01110001119400009400520358760-300057	All-purposeRunRcvKRPRIRTotalWarmbrod, James21839500199Smith, Donovan068138089Carden, Cameron6930072Satterfield, J.04100041

FUMBLES: Friendship Christian-None. Nashville Christian-Curtis, Jared 1-0; Holt, Bryson 1-1.



Defensive Statistics (Final) TSSAA Blue Cross Bowl Friendship Christian vs Nashville Christian (Dec. 1, 2022 at Chattanooga, Tenn.)



# Friendship Christia	Solo	Ast	Total	Sacks-Yds	TFL-Yds	FF	FR-Yds	Int-Yds	BrUp	Blks	QBH
1 Eakes, Chase	4	3	5.5	-	-	-	1-8	-	2	-	-
55 Weatherford, A.	4	3	5.5	-	-	-	-	-	-	-	-
5 Wolcott, Tyson	4	2	5.0	1.0-8	1.5-9	-	-	-	-	1	1
8 Weekly, Garrett	3	3	4.5	-	-	-	-	-	-	-	-
63 Barton, C.	2	5	4.5	-	2.0-15	-	-	1-1	-	-	-
44 de Araujo Jorge	4	0	4.0	2.0-20	3.0-24	1	-	-	-	-	-
50 Lively, Devin	2	2	3.0	1.0-2	2.5-4	1	-	-	-	-	1
6 Montgomery, B.	2	0	2.0	-	-	-	-	-	-	-	-
2 Smiley, Tyler	1	2	2.0	-	-	-	-	2-35	-	-	-
54 Carman, Cason	1	2	2.0	-	-	-	-	-	1	-	-
22 Caron, Aiden	1	0	1.0	-	-	-	-	-	-	-	-
3 Anthony, C.	1	0	1.0	-	-	-	-	-	-	-	-
26 Thompson, Will	1	0	1.0	-	-	-	-	-	-	-	-
21 Pruneau, Sammy	0	1	0.5	-	-	-	-	-	-	-	-
51 Davenport, D.	0	1	0.5	-	-	-	-	-	-	-	-
4 Stringer, B.	0	1	0.5	-	-	-	-	-	-	-	-
53 Powers, Reid	0	1	0.5	-	-	-	-	-	-	-	-
Totals	30	26	43.0	4.0-30	9.0-52	2	1-8	3-36	3	1	2
<u># Nashville Christian</u>	Solo	Ast		Sacks-Yds	TFL-Yds	FF	FR-Yds	Int-Yds	BrUp	Blks	QBH
54 Woodard, Peyton	9	0	9.0	-	1.0-1	-	-	-	-	-	-
24 Carden, Cameron	6	3	7.5	-	1.0-1	-	-	-	-	-	-
45 Potts, Jaden	6	2	7.0	1.0-12	2.5-18	-	-	-	-	-	-
7 Warmbrod, James	5	1	5.5	-	-	-	-	-	1	1	-
10 Robbins, J.	3	5	5.5	-	0.5-1	-	-	-	1	-	-
66 Bradley, Kevin	3	0	3.0	-	-	-	-	-	-	-	-
3 Tole, Braylon	3	0	3.0	-	-	_	-	-	1	-	-
	Ũ	0	0.0								
67 Santas, Vasili	2	0	2.0	-	-	-	-	-	-	-	-
67 Santas, Vasili 2 Curtis, Jared		-		-	-	-	-	-	-	-	-
	2	0	2.0	-	- - 1.0-6	-	- -	-	-	- - 1	
2 Curtis, Jared	2 1	0	2.0 1.0		- - 1.0-6 -	-		- - -	-	- - 1 -	-
2 Curtis, Jared 21 Holt, Bryson	2 1 1	0 0 0	2.0 1.0 1.0		- - 1.0-6 - -	-		- - - -	-	- - 1 -	-
 Curtis, Jared Holt, Bryson Smith, Donovan 	2 1 1 1	0 0 0 0	2.0 1.0 1.0 1.0		- - 1.0-6 - -	-	-		-	- - 1 - -	
 Curtis, Jared Holt, Bryson Smith, Donovan Haywood, Brock 	2 1 1 1 1	0 0 0 0 0	2.0 1.0 1.0 1.0 1.0	-	- - 1.0-6 - - -	-			-	- 1 - - -	
 Curtis, Jared Holt, Bryson Smith, Donovan Haywood, Brock Otero, Blair 	2 1 1 1 1 0	0 0 0 0 0 0	2.0 1.0 1.0 1.0 1.0 0.5	-	- - 1.0-6 - - - -	-		- - - - - - - - -	-	- - 1 - - - - - 2	



Drive Chart (By Team) (Final) TSSAA Blue Cross Bowl Friendship Christian vs Nashville Christian (Dec. 1, 2022 at Chattanooga, Tenn.)



Drive Started						Drive	Consumed		
Team	Qtr	Spot	Time	Obtained	Spot	Time	How lost	PI - Yds	TOP
FCS	1st	F35	12:00	Kickoff	N25	06:07	Downs	9 - 40	5:53
FCS		F44	05:08	Punt	NOO	05:00	*TOUCHDOWN	1 - 56	0:08
FCS		F35	04:48	Kickoff	F41	03:19	Punt	3 - 6	1:29
FCS		N21	03:09	Interception	NOO	01:27	*TOUCHDOWN	4 - 21	1:42.
FCS	2nd	F35	10:04	Punt	F19	07:49	Punt	3 - (16)	2:15
FCS		N42	06:52	Kickoff	NOO	05:24	*TOUCHDOWN	4 - 42	1:28.
FCS		F16	03:38	Punt	N49	00:00	End of half	7 - 35	3:38
FCS	3rd	F20	09:29	Kickoff	NOO	06:55	*TOUCHDOWN	6 - 80	2:34.
FCS		NOO	05:49	Interception	NOO	05:49	*TOUCHDOWN	0 - 0	0:00
FCS		N40	03:25	Punt	N38	01:44	Punt	3 - 2	1:41
FCS	4th	F44	10:49	Kickoff	N35	07:02	Punt	7 - 21	3:47
FCS		F14	02:54	Fumble	F37	01:34	Punt	5 - 23	1:20
FCS		F01	00:12	Interception	F01	00:00	End of half	1 - 0	0:12

	1st	2nd	3rd	4th	1st	2nd	
Friendship Christian	Qtr	Qtr	Qtr	Qtr	Half	Half	Total
Time of possession	09:12	07:37	04:17	05:24	16:49	09:41	26:30
3rd down conversions	1-4	2-3	1-2	1-3	3-7	2-5	5-12
Average field position	F48	F36	F40	F19	F43	F27	F36
4th down conversions	1-2	0-0	0-0	0-0	1-2	0-0	1-2

	Drive Started					Driv	Consum	ned	
Team	Qtr	Spot	Time	Obtained	Spot	Time	How lost	PI - Yds	TOP
NCS	1st	N25	06:07	Downs	N27	05:08	Punt	3 - 2	0:59
NCS		FOO	04:48	Kickoff	F00	04:48	*TOUCHDOWN	0 - 0	0:00
NCS		N17	03:19	Punt	N17	03:09	Interception	1 - 0	0:10
NCS		N28	01:27	Kickoff	N44	10:04	Punt	6 - 16	3:23
NCS	2nd	F19	07:49	Punt	F00	07:08	*TOUCHDOWN	2 - 19	0:41.
NCS		N34	05:24	Kickoff	N42	03:38	Punt	3 - 8	1:46
NCS	3rd	N31	11:55	Kickoff	F00	09:31	*TOUCHDOWN	6 - 69	2:24 .
NCS		N35	06:49	Kickoff	N21	05:49	Interception	3 - (14)	1:00
NCS		N31	05:44	Kickoff	N19	03:25	Punt	3 - (12)	2:19
NCS		N06	01:44	Punt	F00	10:54	*TOUCHDOWN	10 - 94	2:50.
NCS	4th	N20	07:02	Punt	F06	02:54	Fumble	9 - 74	4:08.
NCS		N29	01:34	Punt	FO4	00:12	Interception	10 - 67	1:22.

	1st	2nd	3rd	4th	1st	2nd	
Nashville Christian	Qtr	Qtr	Qtr	Qtr	Half	Half	Total
Time of possession	02:48	04:23	07:43	06:36	07:11	14:19	21:30
3rd down conversions	1-2	0-2	1-4	1-4	1-4	2-8	3-12
Average field position	N42	F43	N25	N24	N47	N25	N36
4th down conversions	0-0	0-0	1-1	2-3	0-0	3-4	3-4



Drive Chart (By Quarter) (Final) TSSAA Blue Cross Bowl Friendship Christian vs Nashville Christian (Dec. 1, 2022 at Chattanooga, Tenn.)



Drive Started				Driv	Consum	ned			
Team	Qtr	Spot	Time	Obtained	Spot	Time	How lost	PI - Yds	TOP
FCS	1st	F35	12:00	Kickoff	N25	06:07	Downs	9 - 40	5:53
NCS		N25	06:07	Downs	N27	05:08	Punt	3 - 2	0:59
FCS		F44	05:08	Punt	NOO	05:00	*TOUCHDOWN	1 - 56	0:08
NCS		FOO	04:48	Kickoff	FOO	04:48	*TOUCHDOWN	0 - 0	0:00
FCS		F35	04:48	Kickoff	F41	03:19	Punt	3 - 6	1:29
NCS		N17	03:19	Punt	N17	03:09	Interception	1 - 0	0:10
FCS		N21	03:09	Interception	N00	01:27	*TOUCHDOWN	4 - 21	1:42.
NCS		N28	01:27	Kickoff	N44	10:04	Punt	6 - 16	3:23
FCS	2nd	F35	10:04	Punt	F19	07:49	Punt	3 - (16)	2:15
NCS		F19	07:49	Punt	FOO	07:08	*TOUCHDOWN	2 - 19	0:41.
FCS		N42	06:52	Kickoff	N00	05:24	*TOUCHDOWN	4 - 42	1:28.
NCS		N34	05:24	Kickoff	N42	03:38	Punt	3 - 8	1:46
FCS		F16	03:38	Punt	N49	00:00	End of half	7 - 35	3:38
NCS	3rd	N31	11:55	Kickoff	FOO	09:31	*TOUCHDOWN	6 - 69	2:24.
FCS		F20	09:29	Kickoff	NOO	06:55	*TOUCHDOWN	6 - 80	2:34 .
NCS		N35	06:49	Kickoff	N21	05:49	Interception	3 - (14)	1:00
FCS		NOO	05:49	Interception	NOO	05:49	*TOUCHDOWN	0 - 0	0:00
NCS		N31	05:44	Kickoff	N19	03:25	Punt	3 - (12)	2:19
FCS		N40	03:25	Punt	N38	01:44	Punt	3 - 2	1:41
NCS		N06	01:44	Punt	FOO	10:54	*TOUCHDOWN	10 - 94	2:50.
FCS	4th	F44	10:49	Kickoff	N35	07:02	Punt	7 - 21	3:47
NCS		N20	07:02	Punt	F06	02:54	Fumble	9 - 74	4:08.
FCS		F14	02:54	Fumble	F37	01:34	Punt	5 - 23	1:20
NCS		N29	01:34	Punt	FO4	00:12	Interception	10 - 67	1:22.
FCS		F01	00:12	Interception	F01	00:00	End of half	1 - 0	0:12



Play-by-Play Summary (1st quarter) Friendship Christian vs Nashville Christian (Dec. 1, 2022 at Chattanooga, Tenn.)



Cantaina, Nachuilla (the Marmhrod Smith Book Boy	
	'hr. Warmbrod, Smith, Beck, Ray Chr. Weatherford, Lively, Weekly, Pruneau	
	s choice; FCS to receive; NCS defends east goal	
1-10 FCS 40	NCS ball on NCS40.	
1 10 500 05	Martin, Wyatt kickoff 50 yards to the FCS10, out-of-bounds, FCS ball on FCS35.	
1-10 FCS 35 2-1 FCS 44	Weekly, Garrett rush for 9 yards to the FCS44 (Warmbrod, James). Wolcott, Tyson rush for 7 yards to the NCS49, 1ST DOWN FCS (Tole, Braylon).	R1
1-10 NCS 49	Weekly, Garrett rush for 6 yards to the NCS43 (Robbins, J.).	RI
2-4 NCS 43	Weekly, Garrett pass incomplete to Montgomery, B., PENALTY FCS illegal shift 5 yards to	
	the NCS48, NO PLAY.	
2-9 NCS 48	Weekly, Garrett pass complete to Anthony, C. for loss of 1 yard to the NCS49 (Woodard,	
2 10 NCC 40	Peyton).	20
3-10 NCS 49	Weekly, Garrett rush for 15 yards to the NCS34, 1ST DOWN FCS (Robbins, J.; Andrews, Lawson).	R2
1-10 NCS 34	Wolcott, Tyson rush for 4 yards to the NCS30 (Robbins, J.).	
2-6 NCS 30	Wolcott, Tyson rush for 1 yard to the NCS29 (Carden, Cameron).	
3-5 NCS 29	Wolcott, Tyson rush for 2 yards to the NCS27 (Santas, Vasili).	
4-3 NCS 27	Wolcott, Tyson rush for 2 yards to the NCS25 (Carden, Cameron; Robbins, J.).	
	<i>9 plays, 40 yards, 5:53</i> FIAN drive start at 06:07.	
1-10 NCS 25	Curtis, Jared pass incomplete to Smith, Donovan, QB hurry by Lively, Devin.	
2-10 NCS 25	Warmbrod, James rush for 2 yards to the NCS27 (Eakes, Chase; Weatherford, A.).	
3-8 NCS 27	Curtis, Jared pass incomplete to Warmbrod, James (Eakes, Chase).	
4-8 NCS 27	Ellis, Jacob punt 29 yards to the FCS44, fair catch by Montgomery, B	
	<i>3 plays, 2 yards, 0:59</i>	
1-10 FCS 44	STIAN drive start at 05:08. Weekly, Garrett pass complete to Montgomery, B. for 56 yards to the NCS0, 1ST DOWN FCS,	P3
1-10 103 44	TOUCHDOWN, clock 05:00.	15
1-G NCS 03	Williams, L. kick attempt good.	
	Friendship Christian 7, Nashville Christian 0	
	1 play, 56 yards, 0:20	
	Williams, L. kickoff 55 yards to the NCS5, Warmbrod, James return 95 yards to the FCS0,	
	TOUCHDOWN, clock 04:48.	
1-G FCS 03	Martin, Wyatt kick attempt failed (blocked) (blocked by Wolcott, Tyson)	
1-G FCS 03	Martin, Wyatt kick attempt failed (blocked) (blocked by Wolcott, Tyson). Friendship Christian 7, Nashville Christian 6	
1-G FCS 03	Friendship Christian 7, Nashville Christian 6 <i>0 plays, 0 yards, 0:12</i>	
	Friendship Christian 7, Nashville Christian 6 <i>O plays, O yards, O:12</i> Martin, Wyatt kickoff 48 yards to the FCS12, out-of-bounds, FCS ball on FCS35.	
FRIENDSHIP CHRIS	Friendship Christian 7, Nashville Christian 6 <i>O plays, O yards, O:12</i> Martin, Wyatt kickoff 48 yards to the FCS12, out-of-bounds, FCS ball on FCS35. STLAN drive start at 04:48.	
FRIENDSHIP CHRIS 1-10 FCS 35	Friendship Christian 7, Nashville Christian 6 <i>O plays, O yards, O:12</i> Martin, Wyatt kickoff 48 yards to the FCS12, out-of-bounds, FCS ball on FCS35. STIAN drive start at 04:48. Weekly, Garrett pass complete to Eakes, Chase for 4 yards to the FCS39 (Robbins, J.).	
FRIENDSHIP CHRIS 1-10 FCS 35 2-6 FCS 39	Friendship Christian 7, Nashville Christian 6 <i>O plays, O yards, O:12</i> Martin, Wyatt kickoff 48 yards to the FCS12, out-of-bounds, FCS ball on FCS35. STIAN drive start at 04:48. Weekly, Garrett pass complete to Eakes, Chase for 4 yards to the FCS39 (Robbins, J.). Timeout Nashville Christian, clock 04:14.	
FRI ENDSHI P CHRI S 1-10 FCS 35 2-6 FCS 39 2-6 FCS 39	Friendship Christian 7, Nashville Christian 6 <i>O plays, O yards, O:12</i> Martin, Wyatt kickoff 48 yards to the FCS12, out-of-bounds, FCS ball on FCS35. STIAN drive start at 04:48. Weekly, Garrett pass complete to Eakes, Chase for 4 yards to the FCS39 (Robbins, J.). Timeout Nashville Christian, clock 04:14. Weekly, Garrett rush for 2 yards to the FCS41 (Woodard, Peyton).	
FRIENDSHIP CHRIS 1-10 FCS 35 2-6 FCS 39	Friendship Christian 7, Nashville Christian 6 <i>O plays, O yards, O:12</i> Martin, Wyatt kickoff 48 yards to the FCS12, out-of-bounds, FCS ball on FCS35. STIAN drive start at 04:48. Weekly, Garrett pass complete to Eakes, Chase for 4 yards to the FCS39 (Robbins, J.). Timeout Nashville Christian, clock 04:14.	
FRI ENDSHI P CHRI S 1-10 FCS 35 2-6 FCS 39 2-6 FCS 39 3-4 FCS 41	Friendship Christian 7, Nashville Christian 6O plays, O yards, O:12Martin, Wyatt kickoff 48 yards to the FCS12, out-of-bounds, FCS ball on FCS35.STIAN drive start at 04:48.Weekly, Garrett pass complete to Eakes, Chase for 4 yards to the FCS39 (Robbins, J.).Timeout Nashville Christian, clock 04:14.Weekly, Garrett rush for 2 yards to the FCS41 (Woodard, Peyton).Weekly, Garrett pass incomplete to Montgomery, B. (Robbins, J.).Williams, L. punt 40 yards to the NCS19, Smith, Donovan return 8 yards to the NCS27,out-of-bounds, PENALTY NCS holding 10 yards to the NCS17, 1st and 10, NCS ball on NCS17.	
FRI ENDSHI P CHRI S 1-10 FCS 35 2-6 FCS 39 2-6 FCS 39 3-4 FCS 41 4-4 FCS 41	Friendship Christian 7, Nashville Christian 6O plays, O yards, O:12Martin, Wyatt kickoff 48 yards to the FCS12, out-of-bounds, FCS ball on FCS35.STIAN drive start at 04:48.Weekly, Garrett pass complete to Eakes, Chase for 4 yards to the FCS39 (Robbins, J.).Timeout Nashville Christian, clock 04:14.Weekly, Garrett rush for 2 yards to the FCS41 (Woodard, Peyton).Weekly, Garrett pass incomplete to Montgomery, B. (Robbins, J.).Williams, L. punt 40 yards to the NCS19, Smith, Donovan return 8 yards to the NCS27,out-of-bounds, PENALTY NCS holding 10 yards to the NCS17, 1st and 10, NCS ball on NCS17. <i>3 plays, 6 yards, 1:29</i>	
FRI ENDSHI P CHRIS 1-10 FCS 35 2-6 FCS 39 2-6 FCS 39 3-4 FCS 41 4-4 FCS 41 NASHVILLE CHRIST	Friendship Christian 7, Nashville Christian 6O plays, O yards, O:12Martin, Wyatt kickoff 48 yards to the FCS12, out-of-bounds, FCS ball on FCS35.STIAN drive start at 04:48.Weekly, Garrett pass complete to Eakes, Chase for 4 yards to the FCS39 (Robbins, J.).Timeout Nashville Christian, clock 04:14.Weekly, Garrett rush for 2 yards to the FCS41 (Woodard, Peyton).Weekly, Garrett pass incomplete to Montgomery, B. (Robbins, J.).Williams, L. punt 40 yards to the NCS19, Smith, Donovan return 8 yards to the NCS27,out-of-bounds, PENALTY NCS holding 10 yards to the NCS17, 1st and 10, NCS ball on NCS17. <i>3 plays, 6 yards, 1:29</i> TIAN drive start at 03:19.	
FRI ENDSHI P CHRI S 1-10 FCS 35 2-6 FCS 39 2-6 FCS 39 3-4 FCS 41 4-4 FCS 41	Friendship Christian 7, Nashville Christian 6O plays, O yards, O:12Martin, Wyatt kickoff 48 yards to the FCS12, out-of-bounds, FCS ball on FCS35.STIAN drive start at 04:48.Weekly, Garrett pass complete to Eakes, Chase for 4 yards to the FCS39 (Robbins, J.).Timeout Nashville Christian, clock 04:14.Weekly, Garrett rush for 2 yards to the FCS41 (Woodard, Peyton).Weekly, Garrett pass incomplete to Montgomery, B. (Robbins, J.).Williams, L. punt 40 yards to the NCS19, Smith, Donovan return 8 yards to the NCS27,out-of-bounds, PENALTY NCS holding 10 yards to the NCS17, 1st and 10, NCS ball on NCS17. <i>3 plays, 6 yards, 1:29</i> TIAN drive start at 03:19.Curtis, Jared pass intercepted by Barton, C. at the NCS22, Barton, C. return 1 yards to	
FRI ENDSHI P CHRIS 1-10 FCS 35 2-6 FCS 39 2-6 FCS 39 3-4 FCS 41 4-4 FCS 41 NASHVILLE CHRIST	Friendship Christian 7, Nashville Christian 6O plays, O yards, O:12Martin, Wyatt kickoff 48 yards to the FCS12, out-of-bounds, FCS ball on FCS35.STIAN drive start at 04:48.Weekly, Garrett pass complete to Eakes, Chase for 4 yards to the FCS39 (Robbins, J.).Timeout Nashville Christian, clock 04:14.Weekly, Garrett rush for 2 yards to the FCS41 (Woodard, Peyton).Weekly, Garrett pass incomplete to Montgomery, B. (Robbins, J.).Williams, L. punt 40 yards to the NCS19, Smith, Donovan return 8 yards to the NCS27,out-of-bounds, PENALTY NCS holding 10 yards to the NCS17, 1st and 10, NCS ball on NCS17. <i>3 plays, 6 yards, 1:29</i> TIAN drive start at 03:19.	
FRIENDSHIP CHRIS 1-10 FCS 35 2-6 FCS 39 2-6 FCS 39 3-4 FCS 41 4-4 FCS 41 NASHVILLE CHRIST 1-10 NCS 17	Friendship Christian 7, Nashville Christian 6O plays, O yards, O:12Martin, Wyatt kickoff 48 yards to the FCS12, out-of-bounds, FCS ball on FCS35.STIAN drive start at 04:48.Weekly, Garrett pass complete to Eakes, Chase for 4 yards to the FCS39 (Robbins, J.).Timeout Nashville Christian, clock 04:14.Weekly, Garrett rush for 2 yards to the FCS41 (Woodard, Peyton).Weekly, Garrett pass incomplete to Montgomery, B. (Robbins, J.).Williams, L. punt 40 yards to the NCS19, Smith, Donovan return 8 yards to the NCS27,out-of-bounds, PENALTY NCS holding 10 yards to the NCS17, 1st and 10, NCS ball on NCS17. <i>3 plays, 6 yards, 1:29</i> TIAN drive start at 03:19.Curtis, Jared pass intercepted by Barton, C. at the NCS22, Barton, C. return 1 yards to the NCS21 (Carden, Cameron; Payne, Daniel).	
FRIENDSHIP CHRIS 1-10 FCS 35 2-6 FCS 39 2-6 FCS 39 3-4 FCS 41 4-4 FCS 41 NASHVILLE CHRIST 1-10 NCS 17 FRIENDSHIP CHRIS 1-10 NCS 21	Friendship Christian 7, Nashville Christian 6 Oplays, O yards, 0:12 Martin, Wyatt kickoff 48 yards to the FCS12, out-of-bounds, FCS ball on FCS35. STIAN drive start at 04:48. Weekly, Garrett pass complete to Eakes, Chase for 4 yards to the FCS39 (Robbins, J.). Timeout Nashville Christian, clock 04:14. Weekly, Garrett rush for 2 yards to the FCS41 (Woodard, Peyton). Weekly, Garrett pass incomplete to Montgomery, B. (Robbins, J.). Williams, L. punt 40 yards to the NCS19, Smith, Donovan return 8 yards to the NCS27, out-of-bounds, PENALTY NCS holding 10 yards to the NCS17, 1st and 10, NCS ball on NCS17. <i>3 plays, 6 yards, 1:29</i> TIAN drive start at 03:19. Curtis, Jared pass intercepted by Barton, C. at the NCS22, Barton, C. return 1 yards to the NCS21 (Carden, Cameron; Payne, Daniel). <i>1 play, 0 yards, 0:10</i> STIAN drive start at 03:09. PENALTY FCS false start 5 yards to the NCS26.	
FRI ENDSHI P CHRIS 1-10 FCS 35 2-6 FCS 39 2-6 FCS 39 3-4 FCS 41 4-4 FCS 41 NASHVILLE CHRIST 1-10 NCS 17 FRI ENDSHI P CHRIS 1-10 NCS 21 1-15 NCS 26	Friendship Christian 7, Nashville Christian 6 Oplays, O yards, 0:12 Martin, Wyatt kickoff 48 yards to the FCS12, out-of-bounds, FCS ball on FCS35. STIAN drive start at 04:48. Weekly, Garrett pass complete to Eakes, Chase for 4 yards to the FCS39 (Robbins, J.). Timeout Nashville Christian, clock 04:14. Weekly, Garrett rush for 2 yards to the FCS41 (Woodard, Peyton). Weekly, Garrett pass incomplete to Montgomery, B. (Robbins, J.). Williams, L. punt 40 yards to the NCS19, Smith, Donovan return 8 yards to the NCS27, out-of-bounds, PENALTY NCS holding 10 yards to the NCS17, 1st and 10, NCS ball on NCS17. <i>3 plays, 6 yards, 1:29</i> FIAN drive start at 03:19. Curtis, Jared pass intercepted by Barton, C. at the NCS22, Barton, C. return 1 yards to the NCS21 (Carden, Cameron; Payne, Daniel). <i>1 play, 0 yards, 0:10</i> STIAN drive start at 03:09. PENALTY FCS false start 5 yards to the NCS26. Wolcott, Tyson rush for no gain to the NCS26 (Woodard, Peyton).	
FRI ENDSHI P CHRIS 1-10 FCS 35 2-6 FCS 39 2-6 FCS 39 3-4 FCS 41 4-4 FCS 41 NASHVILLE CHRIST 1-10 NCS 17 FRI ENDSHI P CHRIS 1-10 NCS 21 1-15 NCS 26 2-15 NCS 26	Friendship Christian 7, Nashville Christian 6 Oplays, Oyards, 0:12 Martin, Wyatt kickoff 48 yards to the FCS12, out-of-bounds, FCS ball on FCS35. STIAN drive start at 04:48. Weekly, Garrett pass complete to Eakes, Chase for 4 yards to the FCS39 (Robbins, J.). Timeout Nashville Christian, clock 04:14. Weekly, Garrett rush for 2 yards to the FCS41 (Woodard, Peyton). Weekly, Garrett pass incomplete to Montgomery, B. (Robbins, J.). Williams, L. punt 40 yards to the NCS19, Smith, Donovan return 8 yards to the NCS27, out-of-bounds, PENALTY NCS holding 10 yards to the NCS17, 1st and 10, NCS ball on NCS17. <i>3 plays, 6 yards, 1:29</i> TIAN drive start at 03:19. Curtis, Jared pass intercepted by Barton, C. at the NCS22, Barton, C. return 1 yards to the NCS21 (Carden, Cameron; Payne, Daniel). <i>1 play, 0 yards, 0:10</i> STIAN drive start at 03:09. PENALTY FCS false start 5 yards to the NCS26. Wolcott, Tyson rush for no gain to the NCS26 (Woodard, Peyton). Weekly, Garrett pass complete to Montgomery, B. for 5 yards to the NCS21, out-of-bounds.	
FRI ENDSHI P CHRIS 1-10 FCS 35 2-6 FCS 39 2-6 FCS 39 3-4 FCS 41 4-4 FCS 41 NASHVILLE CHRIST 1-10 NCS 17 FRI ENDSHI P CHRIS 1-10 NCS 21 1-15 NCS 26 2-15 NCS 26 3-10 NCS 21	Friendship Christian 7, Nashville Christian 6 O plays, O yards, O:12 Martin, Wyatt kickoff 48 yards to the FCS12, out-of-bounds, FCS ball on FCS35. STI AN drive start at 04:48. Weekly, Garrett pass complete to Eakes, Chase for 4 yards to the FCS39 (Robbins, J.). Timeout Nashville Christian, clock 04:14. Weekly, Garrett rush for 2 yards to the FCS41 (Woodard, Peyton). Weekly, Garrett pass incomplete to Montgomery, B. (Robbins, J.). Williams, L. punt 40 yards to the NCS19, Smith, Donovan return 8 yards to the NCS27, out-of-bounds, PENALTY NCS holding 10 yards to the NCS17, 1st and 10, NCS ball on NCS17. <i>3 plays, 6 yards, 1:29</i> TIAN drive start at 03:19. Curtis, Jared pass intercepted by Barton, C. at the NCS22, Barton, C. return 1 yards to the NCS21 (Carden, Cameron; Payne, Daniel). <i>1 play, 0 yards, 0:10</i> STIAN drive start at 03:09. PENALTY FCS false start 5 yards to the NCS26. Wolcott, Tyson rush for no gain to the NCS26 (Woodard, Peyton). Weekly, Garrett pass complete to Montgomery, B. for 5 yards to the NCS21, out-of-bounds. Wolcott, Tyson rush for 4 yards to the NCS17 (Potts, Jaden).	
FRI ENDSHI P CHRIS 1-10 FCS 35 2-6 FCS 39 2-6 FCS 39 3-4 FCS 41 4-4 FCS 41 NASHVILLE CHRIST 1-10 NCS 17 FRI ENDSHI P CHRIS 1-10 NCS 21 1-15 NCS 26 2-15 NCS 26 3-10 NCS 17	Friendship Christian 7, Nashville Christian 6 O plays, O yards, O: 12 Martin, Wyatt kickoff 48 yards to the FCS12, out-of-bounds, FCS ball on FCS35. STI AN drive start at 04:48. Weekly, Garrett pass complete to Eakes, Chase for 4 yards to the FCS39 (Robbins, J.). Timeout Nashville Christian, clock 04:14. Weekly, Garrett pass incomplete to Montgomery, B. (Robbins, J.). Williams, L. punt 40 yards to the NCS19, Smith, Donovan return 8 yards to the NCS27, out-of-bounds, PENALTY NCS holding 10 yards to the NCS17, 1st and 10, NCS ball on NCS17. <i>3 plays, 6 yards, 1:29</i> TIAN drive start at 03:19. Curtis, Jared pass intercepted by Barton, C. at the NCS22, Barton, C. return 1 yards to the NCS21 (Carden, Cameron; Payne, Daniel). <i>1 play, 0 yards, 0: 10</i> STIAN drive start at 03:09. PENALTY FCS false start 5 yards to the NCS26. Wolcott, Tyson rush for no gain to the NCS26 (Woodard, Peyton). Weekly, Garrett pass complete to Montgomery, B. for 5 yards to the NCS21, out-of-bounds. Wolcott, Tyson rush for 4 yards to the NCS17 (Potts, Jaden). Timeout Friendship Christian, clock 01:33.	
FRI ENDSHI P CHRIS 1-10 FCS 35 2-6 FCS 39 2-6 FCS 39 3-4 FCS 41 4-4 FCS 41 NASHVILLE CHRIST 1-10 NCS 17 FRI ENDSHI P CHRIS 1-10 NCS 21 1-15 NCS 26 2-15 NCS 26 3-10 NCS 21	Friendship Christian 7, Nashville Christian 6 O plays, O yards, O:12 Martin, Wyatt kickoff 48 yards to the FCS12, out-of-bounds, FCS ball on FCS35. STI AN drive start at 04:48. Weekly, Garrett pass complete to Eakes, Chase for 4 yards to the FCS39 (Robbins, J.). Timeout Nashville Christian, clock 04:14. Weekly, Garrett rush for 2 yards to the FCS41 (Woodard, Peyton). Weekly, Garrett pass incomplete to Montgomery, B. (Robbins, J.). Williams, L. punt 40 yards to the NCS19, Smith, Donovan return 8 yards to the NCS27, out-of-bounds, PENALTY NCS holding 10 yards to the NCS17, 1st and 10, NCS ball on NCS17. <i>3 plays, 6 yards, 1:29</i> TIAN drive start at 03:19. Curtis, Jared pass intercepted by Barton, C. at the NCS22, Barton, C. return 1 yards to the NCS21 (Carden, Cameron; Payne, Daniel). <i>1 play, 0 yards, 0:10</i> STIAN drive start at 03:09. PENALTY FCS false start 5 yards to the NCS26. Wolcott, Tyson rush for no gain to the NCS26 (Woodard, Peyton). Weekly, Garrett pass complete to Montgomery, B. for 5 yards to the NCS21, out-of-bounds. Wolcott, Tyson rush for 4 yards to the NCS17 (Potts, Jaden).	Ρ4
FRI ENDSHI P CHRIS 1-10 FCS 35 2-6 FCS 39 2-6 FCS 39 3-4 FCS 41 4-4 FCS 41 NASHVILLE CHRIST 1-10 NCS 17 FRI ENDSHI P CHRIS 1-10 NCS 21 1-15 NCS 26 2-15 NCS 26 3-10 NCS 17	Friendship Christian 7, Nashville Christian 6 O plays, O yards, O:12 Martin, Wyatt kickoff 48 yards to the FCS12, out-of-bounds, FCS ball on FCS35. STIAN drive start at 04:48. Weekly, Garrett pass complete to Eakes, Chase for 4 yards to the FCS39 (Robbins, J.). Timeout Nashville Christian, clock 04:14. Weekly, Garrett rush for 2 yards to the FCS41 (Woodard, Peyton). Weekly, Garrett pass incomplete to Montgomery, B. (Robbins, J.). Williams, L. punt 40 yards to the NCS19, Smith, Donovan return 8 yards to the NCS27, out-of-bounds, PENALTY NCS holding 10 yards to the NCS17, 1st and 10, NCS ball on NCS17. <i>3 plays, 6 yards, 1:29</i> TIAN drive start at 03:19. Curtis, Jared pass intercepted by Barton, C. at the NCS22, Barton, C. return 1 yards to the NCS21 (Carden, Cameron; Payne, Daniel). <i>1 play, 0 yards, 0:10</i> STIAN drive start at 03:09. PENALTY FCS false start 5 yards to the NCS26. Wolcott, Tyson rush for no gain to the NCS26 (Woodard, Peyton). Weekly, Garrett pass complete to Montgomery, B. for 5 yards to the NCS21, out-of-bounds. Wolcott, Tyson rush for 4 yards to the NCS17 (Potts, Jaden). Timeout Friendship Christian, clock 01:33. Weekly, Garrett pass complete to Montgomery, B. for 17 yards to the NCS0, 1ST DOWN FCS, TOUCHDOWN, clock 01:27. Williams, L. kick attempt good. <td>Ρ4</td>	Ρ4
FRI ENDSHI P CHRIS 1-10 FCS 35 2-6 FCS 39 2-6 FCS 39 3-4 FCS 41 4-4 FCS 41 NASHVILLE CHRIST 1-10 NCS 17 FRI ENDSHI P CHRIST 1-10 NCS 21 1-15 NCS 26 2-15 NCS 26 3-10 NCS 17 4-6 NCS 17	Friendship Christian 7, Nashville Christian 6 Oplays, Oyards, 0:12 Martin, Wyatt kickoff 48 yards to the FCS12, out-of-bounds, FCS ball on FCS35. STIAN drive start at 04:48. Weekly, Garrett pass complete to Eakes, Chase for 4 yards to the FCS39 (Robbins, J.). Timeout Nashville Christian, clock 04:14. Weekly, Garrett rush for 2 yards to the FCS41 (Woodard, Peyton). Weekly, Garrett pass incomplete to Montgomery, B. (Robbins, J.). Williams, L. punt 40 yards to the NCS19, Smith, Donovan return 8 yards to the NCS27, out-of-bounds, PENALTY NCS holding 10 yards to the NCS17, 1st and 10, NCS ball on NCS17. <i>aplays, 6 yards, 1:29</i> TIAN drive start at 03:19. Curtis, Jared pass intercepted by Barton, C. at the NCS22, Barton, C. return 1 yards to the NCS21 (Carden, Cameron; Payne, Daniel). <i>T play, 0 yards, 0:10</i> STIAN drive start at 03:09. PENALTY FCS false start 5 yards to the NCS26. Wolcott, Tyson rush for no gain to the NCS26 (Woodard, Peyton). Weekly, Garrett pass complete to Montgomery, B. for 5 yards to the NCS21, out-of-bounds. Wolcott, Tyson rush for 4 yards to the NCS17 (Potts, Jaden). Timeout Friendship Christian, clock 01:33. <	Ρ4
FRI ENDSHI P CHRIS 1-10 FCS 35 2-6 FCS 39 2-6 FCS 39 3-4 FCS 41 4-4 FCS 41 NASHVILLE CHRIST 1-10 NCS 17 FRI ENDSHI P CHRIST 1-10 NCS 21 1-15 NCS 26 2-15 NCS 26 3-10 NCS 17 4-6 NCS 17	Friendship Christian 7, Nashville Christian 6 O plays, O yards, O:12 Martin, Wyatt kickoff 48 yards to the FCS12, out-of-bounds, FCS ball on FCS35. STIAN drive start at 04:48. Weekly, Garrett pass complete to Eakes, Chase for 4 yards to the FCS39 (Robbins, J.). Timeout Nashville Christian, clock 04:14. Weekly, Garrett rush for 2 yards to the FCS41 (Woodard, Peyton). Weekly, Garrett pass incomplete to Montgomery, B. (Robbins, J.). Williams, L. punt 40 yards to the NCS19, Smith, Donovan return 8 yards to the NCS27, out-of-bounds, PENALTY NCS holding 10 yards to the NCS17, 1st and 10, NCS ball on NCS17. <i>Japays, 6 yards, 1:29</i> TIAN drive start at 03:19. Curtis, Jared pass intercepted by Barton, C. at the NCS22, Barton, C. return 1 yards to the NCS21 (Carden, Cameron; Payne, Daniel). <i>T play, 0 yards, 0:10</i> STIAN drive start at 03:09. PENALTY FCS false start 5 yards to the NCS26. Wolcott, Tyson rush for no gain to the NCS26 (Woodard, Peyton). Weekly, Garrett pass complete to Montgomery, B. for 5 yards to the NCS21, out-of-bounds. Wolcott, Tyson rush for A yards to the NCS17 (Potts, Jaden). Timeout Friendship Christian, clock 01:33. Weekly, Garrett pass complete to Montgomery, B. for 17 yards to the NCS0, 1ST DOWN FCS, TOUCHDOWN, clock 01:27. Williams, L. kick attempt good. <td< td=""><td>P4</td></td<>	P4
FRI ENDSHI P CHRIS 1-10 FCS 35 2-6 FCS 39 2-6 FCS 39 3-4 FCS 41 4-4 FCS 41 NASHVILLE CHRIST 1-10 NCS 17 FRI ENDSHI P CHRIST 1-10 NCS 21 1-15 NCS 26 2-15 NCS 26 3-10 NCS 21 4-6 NCS 17 1-G NCS 03	Friendship Christian 7, Nashville Christian 6 O plays, O yards, $O: 12$ Martin, Wyatt kickoff 48 yards to the FCS12, out-of-bounds, FCS ball on FCS35.STIAN drive start at 04:48.Weekly, Garrett pass complete to Eakes, Chase for 4 yards to the FCS39 (Robbins, J.).Timeout Nashville Christian, clock 04:14.Weekly, Garrett rush for 2 yards to the FCS41 (Woodard, Peyton).Weekly, Garrett pass incomplete to Montgomery, B. (Robbins, J.).Williams, L. punt 40 yards to the NCS19, Smith, Donovan return 8 yards to the NCS27,out-of-bounds, PENALTY NCS holding 10 yards to the NCS17, 1st and 10, NCS ball on NCS17. 3 plays, 6 yards, 1:29TIAN drive start at 03:19.Curtis, Jared pass intercepted by Barton, C. at the NCS22, Barton, C. return 1 yards tothe NCS21 (Carden, Cameron; Payne, Daniel). 1 play, 0 yards, 0:10STIAN drive start at 03:09.PENALTY FCS false start 5 yards to the NCS26 (Woodard, Peyton).Weekly, Garrett pass complete to Montgomery, B. for 5 yards to the NCS21, out-of-bounds.Wolcott, Tyson rush for 4 yards to the NCS17 (Potts, Jaden).Timeout Friendship Christian, clock 01:33.Weekly, Garrett pass complete to Montgomery, B. for 17 yards to the NCS0, 1ST DOWN FCS, TOUCHDOWN, clock 01:27.Williams, L. kick attempt good.Friendship Christian 14, Nashville Christian 64 plays, 21 yards, 1:42Williams, L. kickoff 32 yards to the NCS28, fair catch by Otero, Blair.	P4
FRI ENDSHI P CHRIS 1-10 FCS 35 2-6 FCS 39 2-6 FCS 39 3-4 FCS 41 4-4 FCS 41 NASHVILLE CHRIST 1-10 NCS 17 FRI ENDSHI P CHRIST 1-10 NCS 21 1-15 NCS 26 2-15 NCS 26 3-10 NCS 21 4-6 NCS 17 1-G NCS 03	Friendship Christian 7, Nashville Christian 6 O plays, O yards, O:12 Martin, Wyatt kickoff 48 yards to the FCS12, out-of-bounds, FCS ball on FCS35. STIAN drive start at 04:48. Weekly, Garrett pass complete to Eakes, Chase for 4 yards to the FCS39 (Robbins, J.). Timeout Nashville Christian, clock 04:14. Weekly, Garrett rush for 2 yards to the FCS41 (Woodard, Peyton). Weekly, Garrett pass incomplete to Montgomery, B. (Robbins, J.). Williams, L. punt 40 yards to the NCS19, Smith, Donovan return 8 yards to the NCS27, out-of-bounds, PENALTY NCS holding 10 yards to the NCS17, 1st and 10, NCS ball on NCS17. <i>Japays, 6 yards, 1:29</i> TIAN drive start at 03:19. Curtis, Jared pass intercepted by Barton, C. at the NCS22, Barton, C. return 1 yards to the NCS21 (Carden, Cameron; Payne, Daniel). <i>T play, 0 yards, 0:10</i> STIAN drive start at 03:09. PENALTY FCS false start 5 yards to the NCS26. Wolcott, Tyson rush for no gain to the NCS26 (Woodard, Peyton). Weekly, Garrett pass complete to Montgomery, B. for 5 yards to the NCS21, out-of-bounds. Wolcott, Tyson rush for A yards to the NCS17 (Potts, Jaden). Timeout Friendship Christian, clock 01:33. Weekly, Garrett pass complete to Montgomery, B. for 17 yards to the NCS0, 1ST DOWN FCS, TOUCHDOWN, clock 01:27. Williams, L. kick attempt good. <td< td=""><td>P4</td></td<>	P4
FRI ENDSHI P CHRIS 1-10 FCS 35 2-6 FCS 39 2-6 FCS 39 3-4 FCS 41 4-4 FCS 41 NASHVILLE CHRIST 1-10 NCS 17 FRI ENDSHI P CHRIST 1-10 NCS 21 1-15 NCS 26 2-15 NCS 26 3-10 NCS 17 4-6 NCS 17 1-G NCS 03 NASHVILLE CHRIST	Friendship Christian 7, Nashville Christian 6 O plays, O yards, $O: 12$ Martin, Wyatt kickoff 48 yards to the FCS12, out-of-bounds, FCS ball on FCS35.STIAN drive start at 04:48.Weekly, Garrett pass complete to Eakes, Chase for 4 yards to the FCS39 (Robbins, J.).Timeout Nashville Christian, clock 04:14.Weekly, Garrett rush for 2 yards to the FCS41 (Woodard, Peyton).Weekly, Garrett pass incomplete to Montgomery, B. (Robbins, J.).Williams, L. punt 40 yards to the NCS19, Smith, Donovan return 8 yards to the NCS27,out-of-bounds, PENALTY NCS holding 10 yards to the NCS17, 1st and 10, NCS ball on NCS17. 3 plays, 6 yards, 1:29TIAN drive start at 03:19.Curtis, Jared pass intercepted by Barton, C. at the NCS22, Barton, C. return 1 yards tothe NCS21 (Carden, Cameron: Payne, Daniel). 1 play, 0 yards, 0:10STIAN drive start at 03:09.PENALTY FCS false start 5 yards to the NCS26.Wolcott, Tyson rush for no gain to the NCS26 (Woodard, Peyton).Weekly, Garrett pass complete to Montgomery, B. for 5 yards to the NCS21, out-of-bounds.Wolcott, Tyson rush for 4 yards to the NCS17 (Potts, Jaden).Timeout Friendship Christian, clock 01:33.Weekly, Garrett pass complete to Montgomery, B. for 17 yards to the NCS0, 1ST DOWN FCS, TOUCHDOWN, clock 01:27.Williams, L. kick attempt good.Friendship Christian 14, Nashville Christian 6 4 plays, 21 yards, 1:42Williams, L. kickoff 32 yards to the NCS28, fair catch by Otero, Blair.TIAN drive start at 01:27.	P4
FRI ENDSHI P CHRIS 1-10 FCS 35 2-6 FCS 39 2-6 FCS 39 3-4 FCS 41 4-4 FCS 41 NASHVILLE CHRIST 1-10 NCS 17 FRI ENDSHI P CHRIST 1-10 NCS 21 1-15 NCS 26 2-15 NCS 26 3-10 NCS 21 4-6 NCS 17 1-G NCS 03 NASHVILLE CHRIST 1-10 NCS 28	Friendship Christian 7, Nashville Christian 6 $O plays, O yards, O:12$ Martin, Wyatt kickoff 48 yards to the FCS12, out-of-bounds, FCS ball on FCS35.STI AN drive start at 04:48.Weekly, Garrett pass complete to Eakes, Chase for 4 yards to the FCS39 (Robbins, J.).Timeout Nashville Christian, clock 04:14.Weekly, Garrett pass incomplete to Montgomery, B. (Robbins, J.).Williams, L. punt 40 yards to the FCS41 (Woodard, Peyton).Weekly, Garrett pass incomplete to Montgomery, B. (Robbins, J.).Williams, L. punt 40 yards to the NCS19, Smith, Donovan return 8 yards to the NCS27,out-of-bounds, PENALTY NCS holding 10 yards to the NCS17, 1st and 10, NCS ball on NCS17. $_3 plays, 6 yards, 1:29$ TIAN drive start at 03:19.Curtis, Jared pass intercepted by Barton, C. at the NCS22, Barton, C. return 1 yards to the NCS21 (Carden, Cameron: Payne, Daniel). $T play, 0 yards, 0:10$ STIAN drive start at 03:09.PENALTY FCS false start 5 yards to the NCS26 (Woodard, Peyton).Weekly, Garrett pass complete to Montgomery, B. for 5 yards to the NCS21, out-of-bounds.Wolcott, Tyson rush for n gain to the NCS26 (Woodard, Peyton).Weekly, Garrett pass complete to Montgomery, B. for 17 yards to the NCS0, 1ST DOWN FCS, TOUCHDOWN, clock 01:27.Williams, L. kickoff 32 yards to the NCS28, fair catch by Otero, Blair.TIAN drive start at 01:27.Carden, Cameron rush for 1 yard to the NCS29 (Wolcott, Tyson).	P4



Play-by-Play Summary (1st quarter) Friendship Christian vs Nashville Christian (Dec. 1, 2022 at Chattanooga, Tenn.)



		Time		1st D	owns	5	Convers	sions			
Quarter Summary	Score	Poss	R	Ρ	Х	Т	3rd	4th	Rushing	Passing	Penalties
Friendship Christian		09:24	2	2	0	4	1-4	1-2	11-52	5-6-0-81	2-10
Nashville Christian	6	02:36	0	1	0	1	0-1	0-0	3-9	1-4-1-6	1-10



Quickie Statistics (1st quarter only) Friendship Christian vs Nashville Christian (Dec. 1, 2022 at Chattanooga, Tenn.)



	FCS	NCS
Score	14	6
FIRST DOWNS	4	1
RUSHES-YARDS (NET)	11-52	3-9
PASSING YDS (NET)	81	6
Passes Att-Comp-Int	6-5-0	4-1-1
TOTAL OFFENSE PLAYS-YARDS	17-133	7-15
Fumble Returns-Yards	0-0	0-0
Punt Returns-Yards	0-0	1-8
Kickoff Returns-Yards	0-0	1-95
Interception Returns-Yards	1-1	0-0
Punts (Number-Avg)	1-40.0	1-29.0
Fumbles-Lost	0-0	0-0
Penalties-Yards	2-10	1-10
Possession Time	09:24	02:36
Third-Down Conversions	1 of 4	1 of 2
Fourth-Down Conversions	1 of 2	0 of 0

Nashville Christian

Friendship Christian

Rushing Weekly, Garrett Wolcott, Tyson	No. Gain LossNetTDLgAvg4320320158.0720020072.9	<u>Rushing</u> Carden, Cameron Warmbrod, James	No. Gain Loss Net TD 2 7 0 7 0 1 2 0 2 0) 6 3.5
<u>Passing</u> Weekly, Garrett	C-A-IYdsTDLongSack5-6-0812560	Passing Curtis, Jared	C-A-I Yds TD Lo 1-4-1 6 0	ong Sack 6 0
<u>Receiving</u> Montgomery, B. Eakes, Chase Anthony, C.	No. Yards TD Long 3 78 2 56 1 4 0 4 1 -1 0 0	<u>Receiving</u> Smith, Donovan	No. Yards TD Lon 1 6 0	<u>a</u> 6
<u>Punting</u> Williams, L.	No. Yds Avg Long In20 TB 1 40 40.0 40 1 0	<u>Punting</u> Ellis, Jacob	No. Yds Avg Long 1 29 29.0 29	In20 TB 0 0
Punt Returns	No. Yards TD Long	Punt Returns Smith, Donovan	No. Yards TD Lon 1 8 0	<u>g</u> 8
Kick Returns	No. Yards TD Long	Kick Returns Warmbrod, James	No. Yards TD Lon 1 95 1 9	
Tackles Eakes, Chase Wolcott, Tyson Weatherford, A.	UA-ATotalSacksTFL1-11.50.00.01-01.00.00.00-10.50.00.0	Tackles Robbins, J. Woodard, Peyton Carden, Cameron Santas, Vasili	UA-ATotalSacks3-24.00.03-03.00.01-22.00.01-01.00.0	TFL 0.0 1.0 0.0 0.0
Otr Time 1st 05:00 04:48 01:27	Scoring Play FCS - Montgomery, B. 56 yd pass from Weekly, Garret NCS - Warmbrod, James 95 yd kickoff r FCS - Montgomery, B. 17 yd pass from Weekly, Garret	eturn (Martin, Wyatt	kick blockd)	V-H 7 - 0 7 - 6 14 - 6



Play-by-Play Summary (2nd quarter) Friendship Christian vs Nashville Christian (Dec. 1, 2022 at Chattanooga, Tenn.)



1-10 NCS 41	Start of 2nd	d quarter, cloo	ck 12:0	00.						
1-10 NCS 41								son; Barton, C	.).	
2-11 NCS 40		d rush for 8 y				ikes, Cl	nase; Weekly,	Garrett).		
3-3 NCS 48		shville Christi				14 (ala	Anousia langu			
	 3-3 NCS 48 Holt, Bryson rush for loss of 4 yards to the NCS44 (de Araujo Jorge). 4-7 NCS 44 Timeout Friendship Christian, clock 10:11. 									
4-7 NCS 44 4-7 NCS 44		punt 21 yards				bound	-			
4-7 1103 44	LIIIS, JACOD	punt zi yaru:			16 yards,		5.			
FRI ENDSHI P CHRI	STLAN drive sta	rt at 10:04.	0,		o yaras,	0.20				
1-10 FCS 35	Weekly, Garrett		te to W	/olcott,	Tyson for	r loss c	of 6 yards to	the FCS29 (Pot	tts,	
	Jaden).				5		5	,		
2-16 FCS 29	Weekly, Garrett	rush for 2 ya	rds to	the FCS	531 (Woo	odard, I	Peyton).			
3-14 FCS 31	Weekly, Garrett	sacked for lo	ss of 1	2 yards	s to the F	CS19 (Potts, Jaden)			
4-26 FCS 19	TEAM punt 12 y			Robbins	, J. retur	n 12 y	ards to the F	CS19 (Thomps	on,	
	Will) (blocked by	y Holt, Brysor					4 F			
	TIAN drive start	t at 07.40	3 pla)	ys, mini	us 16 yai	ras, 2:	15			
NASHVILLE CHRIS 1-10 FCS 19		d sacked for I	oss of	8 vards	to the F	CS27 (Wolcott Tys)		
2-18 FCS 27								ne FCS0, 1ST E	NOWN NCS	P2
2 10 100 27		VN, clock 07:0		Warmor	ou, sum	001012	i yaras to ti		, on the set	12
1-G FCS 03		att kick attem		d.						
		Friendship			, Nashvi	Ile Chi	ristian 13			
					19 yards,					
			yards 1	to the F	CS6, Sm	iley, Ty	ler return 52/	yards to the l	NCS42	
	(Carden, Ca	,								
FRIENDSHIP CHRI			arda ta	a tha NI	CC17 1C			abrad lamaa	Debbine	DE
1-10 NCS 42	Weekly, Garrett	rush for 25 y	ards to	o the NG	2217, 12	I DOW	IN FCS (Warr	nbrod, James;	RODDINS,	R5
1-10 NCS 17	J.). Weekly Garrett	rush for 11 v	ards to	n the N(^S6 1ST		I FCS (Smith	Donovan)		R6
1-G NCS 06				1-10 NCS 17 Weekly, Garrett rush for 11 yards to the NCS6, 1ST DOWN FCS (Smith, Donovan).						
2-G NCS 04								SO, TOUCHDC	WN, clock	
2-G NCS 04								SO, TOUCHDC	WN, clock	
2-G NCS 04	Weekly, Garrett	pass complet	te to M ed (bloo	lontgom cked) (t	nery, B. fo	or 4 ya oy Warr	rds to the NC		WN, clock	
	Weekly, Garrett 05:24.	pass complet	te to M ed (bloc Christ	lontgom <u>cked) (t</u> tian 20	nery, B. fo <u>olocked b</u> , Nash∨i	or 4 ya oy Warr ille Chi	rds to the NC		WN, clock	
	Weekly, Garrett 05:24. Williams, L. kick	pass complet attempt faile Friendship	te to M ed (bloc Christ 4,	lontgom cked) (t tian 20 <i>plays, 4</i>	nery, B. fo <u>plocked b</u> , <u>Nashvi</u> 42 yards,	or 4 ya oy Warr ille Chi <i>1:28</i>	rds to the NC nbrod, James ristian 13		WN, clock	
1-G NCS 03	Weekly, Garrett 05:24. Williams, L. kick Williams, L. kick	pass complet attempt faile Friendship coff 26 yards f	te to M ed (bloc Christ 4,	lontgom cked) (t tian 20 <i>plays, 4</i>	nery, B. fo <u>plocked b</u> , <u>Nashvi</u> 42 yards,	or 4 ya oy Warr ille Chi <i>1:28</i>	rds to the NC nbrod, James ristian 13		OWN, clock	
1-G NCS 03	Weekly, Garrett 05:24. Williams, L. kick Williams, L. kick TI AN drive start	attempt faile Friendship coff 26 yards t t at 05:24.	te to M ed (bloc <u>Christ</u> 4, to the l	lontgom <u>cked) (k</u> tian 20 <i>plays, 4</i> NCS34,	hery, B. fo blocked b , Nashvi 42 yards, fair catcl	or 4 ya oy Warr <u>ille Chi</u> <i>1:28</i> h by O	rds to the NC nbrod, James ristian 13 tero, Blair.		WN, clock	
1-G NCS 03 NASHVILLE CHRIS 1-10 NCS 34	Weekly, Garrett 05:24. Williams, L. kick Williams, L. kick TIAN drive start Haywood, E	attempt faile Friendship coff 26 yards t t at 05:24. Brock rush for	te to M ed (bloc Christ 4, to the l 1 yarc	lontgom <u>cked) (t</u> tian 20 <i>plays, 4</i> NCS34, d to the	nery, B. fo <u>olocked b</u> , <u>Nashvi</u> 4 <i>2 yards,</i> fair catcl NCS35 (or 4 ya oy Warr ille Chi <i>1:28</i> h by O (Weath	rds to the NC nbrod, James ristian 13 tero, Blair. erford, A.).		WN, clock	
1-G NCS 03 NASHVILLE CHRIS 1-10 NCS 34 2-9 NCS 35	Weekly, Garrett 05:24. Williams, L. kick Williams, L. kick TIAN drive start Haywood, E Haywood, E	attempt faile Friendship off 26 yards t t at 05:24. Brock rush for Brock rush for	te to M <u>ed (bloc</u> <u>Christ</u> <i>4</i> , to the 1 1 yarc 4 yarc	lontgom <u>cked) (k</u> tian 20 <i>plays, 4</i> NCS34, NCS34, d to the ds to the	hery, B. fo blocked b <u>Nashvi</u> <i>A2 yards,</i> fair catcl NCS35 (e NCS39	or 4 ya <u>oy Warr</u> <u>IIIe Chi</u> <i>1:28</i> h by O (Weath (Weath	rds to the NC nbrod, James ristian 13 tero, Blair. erford, A.). herford, A.).	5).		
1-G NCS 03 NASHVILLE CHRIS 1-10 NCS 34 2-9 NCS 35 3-5 NCS 39	Weekly, Garrett 05:24. Williams, L. kick Williams, L. kick TIAN drive start Haywood, E Haywood, E Curtis, Jare	attempt faile Friendship coff 26 yards t t at 05:24. Brock rush for crock rush for d pass comple	te to M ed (bloc <u>Christ</u> <i>4</i> , to the 1 yarc 4 yarc ete to 0	lontgom <u>cked) (t</u> tian 20 <i>plays, 4</i> NCS34, d to the ds to the Carden,	hery, B. fo blocked b <u>, Nashvi</u> 42 yards, fair catcl NCS35 (e NCS39 Camerol	or 4 ya <u>oy Warr</u> <u>IIE Chi</u> <i>1:28</i> h by O (Weath (Weath (Weath n for 3	rds to the NC nbrod, James ristian 13 tero, Blair. erford, A.). herford, A.).			
1-G NCS 03 NASHVILLE CHRIS 1-10 NCS 34 2-9 NCS 35	Weekly, Garrett 05:24. Williams, L. kick Williams, L. kick TIAN drive start Haywood, E Haywood, E Curtis, Jare	attempt faile Friendship off 26 yards t t at 05:24. Brock rush for Brock rush for	te to M d (bloc <u>Christ</u> 4, to the l 1 yarc 4 yarc ete to 0 s to the	lontgom <u>cked) (t</u> tian 20 <i>plays, 4</i> NCS34, d to the ds to the Carden, e FCS16	hery, B. fo blocked b <u>, Nashvi</u> 42 yards, fair catcl NCS35 (e NCS39 Camerol	or 4 ya by Warr <u>1:28</u> h by O (Weath (Weath n for 3 d.	rds to the NC nbrod, James ristian 13 tero, Blair. erford, A.). herford, A.).	5).		
1-G NCS 03 NASHVILLE CHRIS 1-10 NCS 34 2-9 NCS 35 3-5 NCS 39	Weekly, Garrett 05:24. Williams, L. kick Williams, L. kick TIAN drive start Haywood, E Haywood, E Curtis, Jare Ellis, Jacob	attempt faile Friendship coff 26 yards t t at 05:24. Brock rush for crock rush for d pass comple punt 42 yards	te to M d (bloc <u>Christ</u> 4, to the l 1 yarc 4 yarc ete to 0 s to the	lontgom <u>cked) (t</u> tian 20 <i>plays, 4</i> NCS34, d to the ds to the Carden, e FCS16	nery, B. fo blocked b <u>, Nashvi</u> 42 yards, fair catcl NCS35 (e NCS39 Camerol 5, downed	or 4 ya by Warr <u>1:28</u> h by O (Weath (Weath n for 3 d.	rds to the NC nbrod, James ristian 13 tero, Blair. erford, A.). herford, A.).	5).		
1-G NCS 03 NASHVILLE CHRIS 1-10 NCS 34 2-9 NCS 35 3-5 NCS 39 4-2 NCS 42	Weekly, Garrett 05: 24. Williams, L. kick Williams, L. kick TIAN drive start Haywood, E Haywood, E Curtis, Jare Ellis, Jacob STIAN drive sta Weekly, Garrett	attempt faile Friendship coff 26 yards t t at 05:24. Brock rush for cock rush for d pass comple punt 42 yards rt at 03:38.	te to M ed (bloc <u>Christ</u> 4 to the l 1 yarc 4 yarc ete to (s to the <i>3</i>	lontgom <u>cked) (k</u> <u>tian 20</u> <i>plays, 4</i> NCS34, NCS34, d to the ds to the carden, e FCS16 <i>plays, 4</i>	nery, B. fo blocked b <u>, Nashvi</u> 42 yards, fair catcl NCS35 (e NCS35 Camerol 6, downed 8 yards,	or 4 ya by Warr <u>ille Chi</u> <i>1:28</i> h by O (Weath (Weath (Weath n for 3 d. <i>1:46</i>	rds to the NG nbrod, James ristian 13 tero, Blair. erford, A.). herford, A.). yards to the	s). NCS42 (Barton		
1-G NCS 03 NASHVILLE CHRIS 1-10 NCS 34 2-9 NCS 35 3-5 NCS 39 4-2 NCS 42 FRIENDSHIP CHRI 1-10 FCS 16	Weekly, Garrett 05:24. Williams, L. kick Williams, L. kick TIAN drive start Haywood, E Haywood, E Curtis, Jare Ellis, Jacob STIAN drive sta Weekly, Garrett Cameron).	attempt faile Friendship coff 26 yards t t at 05:24. Brock rush for Brock rush for d pass comple punt 42 yards rt at 03:38. pass complet	te to M ed (bloc <u>Christ</u> 4, to the 1 1 yarc 4 yarc ete to 0 s to the <i>3</i> te to W	lontgom <u>tian 20</u> <u>plays</u> , 4 NCS34, d to the ds to the Carden, e FCS16 <u>plays</u> , 4 <u>locott</u> ,	hery, B. fo blocked b <u>Nashvi</u> 2 yards, fair catcl NCS35 (e NCS35 (e NCS35 (camerol 6, downed <i>8 yards</i> , Tyson fol	or 4 ya oy Warr <u>1:28</u> h by O (Weath (Weath n for 3 d. <i>1:46</i> r 3 yar	rds to the NG nbrod, James ristian 13 tero, Blair. erford, A.). herford, A.). yards to the	s). NCS42 (Barton		
1-G NCS 03 NASHVILLE CHRIS 1-10 NCS 34 2-9 NCS 35 3-5 NCS 39 4-2 NCS 42 FRIENDSHIP CHRI 1-10 FCS 16 2-7 FCS 19	Weekly, Garrett 05:24. Williams, L. kick Williams, L. kick TIAN drive start Haywood, E Haywood, E Curtis, Jare Ellis, Jacob STIAN drive sta Weekly, Garrett Cameron). Wolcott, Tyson 1	attempt faile Friendship coff 26 yards t t at 05:24. Brock rush for Brock rush for d pass comple punt 42 yards rt at 03:38. pass complet rush for loss of	te to M ed (bloc <u>Christ</u> <i>4</i> , to the 1 1 yarc 4 yarc ete to 0 <i>3</i> te to W of 2 yal	lontgom <u>cked) (k</u> <u>tian 20</u> <i>plays, 4</i> NCS34, d to the ds to the Carden, e FCS16 <i>plays, 4</i> <i>lolcott,</i> rds to th	hery, B. fo blocked b <u>, Nashvi</u> 2 yards, fair catcl NCS35 (e NCS35 (e NCS35 (e NCS35 camerol 6, downed <i>8 yards</i> , Tyson foi he FCS17	or 4 ya oy Warr <u>1:28</u> h by O (Weath (Weath n for 3 d. <i>1:46</i> r 3 yar 7.	rds to the NG <u>nbrod, James</u> <u>ristian 13</u> tero, Blair. erford, A.). yards to the ds to the FCS	S). NCS42 (Barton S19 (Carden,	n, C.).	
1-G NCS 03 NASHVILLE CHRIS 1-10 NCS 34 2-9 NCS 35 3-5 NCS 39 4-2 NCS 42 FRIENDSHIP CHRI 1-10 FCS 16 2-7 FCS 19 3-9 FCS 17	Weekly, Garrett 05:24. Williams, L. kick Williams, L. kick TIAN drive start Haywood, E Haywood, E Curtis, Jare Ellis, Jacob STIAN drive sta Weekly, Garrett Cameron). Wolcott, Tyson n Weekly, Garrett	attempt faile Friendship coff 26 yards t t at 05:24. Brock rush for d pass comple punt 42 yards rt at 03:38. pass complet rush for loss o rush for 17 y	te to M ed (bloc <u>Christ</u> 4) to the 1 1 yarc 4 yarc ete to 0 s to the 3 te to W of 2 yar	lontgom <u>cked) (k</u> <u>tian 20</u> <i>plays, 4</i> NCS34, d to the ds to the Carden, e FCS16 <i>plays, 4</i> <i>locott,</i> rds to the o the FC	hery, B. fo blocked b , Nashvi 42 yards, fair catcl NCS35 (e NCS35 (e NCS35 (e NCS39 Camerol 6, downed <i>8 yards,</i> Tyson for he FCS17 CS34, 1S	or 4 ya o <u>y Warr</u> <u>IIIe Chi</u> <i>1:28</i> h by O (Weath (Weath (Weath (Weath n for 3 d. <i>1:46</i> r 3 yar 7. T DOW	rds to the NG <u>nbrod, James</u> <u>ristian 13</u> tero, Blair. erford, A.). yards to the ds to the FCS N FCS (Warn	S). NCS42 (Barton S19 (Carden,	n, C.).	
1-G NCS 03 NASHVILLE CHRIS 1-10 NCS 34 2-9 NCS 35 3-5 NCS 39 4-2 NCS 42 FRIENDSHIP CHRI 1-10 FCS 16 2-7 FCS 19 3-9 FCS 17 1-10 FCS 34	Weekly, Garrett 05:24. Williams, L. kick Williams, L. kick TIAN drive start Haywood, E Haywood, E Curtis, Jare Ellis, Jacob STIAN drive sta Weekly, Garrett Cameron). Wolcott, Tyson n Weekly, Garrett Wolcott, Tyson n	attempt faile Friendship coff 26 yards t t at 05:24. Brock rush for Brock rush for d pass complet punt 42 yards rt at 03:38. pass complet rush for loss of rush for 17 yo cush for 4 yar	te to M ed (bloc <u>Christ</u> 4) to the 1 1 yarc 4 yarc ete to 0 s to the 3 te to W of 2 yar yards to ds to t	lontgom <u>cked) (k</u> <u>tian 20</u> <i>plays, 4</i> NCS34, d to the ds to the Carden, e FCS16 <i>plays, 4</i> <i>locott,</i> rds to the o the FCS he FCS3	hery, B. fo blocked b <u>Nashvi</u> <i>2 yards</i> , fair catcl NCS35 (e NCS35 (e NCS35 (e NCS39 Camerol <i>5</i> , downed <i>8 yards</i> , Tyson foi he FCS17 CS34, 15 38 (Potts	or 4 ya o <u>y Warr</u> <u>IIIe Chi</u> <i>1:28</i> h by O (Weath (Weath (Weath (Weath n for 3 d. <i>1:46</i> r 3 yar 7. T DOW	rds to the NG <u>nbrod, James</u> <u>ristian 13</u> tero, Blair. erford, A.). yards to the ds to the FCS N FCS (Warn i).	s). NCS42 (Barton 519 (Carden, nbrod, James).	n, C.).	R7
1-G NCS 03 NASHVILLE CHRIS 1-10 NCS 34 2-9 NCS 35 3-5 NCS 39 4-2 NCS 42 FRIENDSHIP CHRI 1-10 FCS 16 2-7 FCS 19 3-9 FCS 17 1-10 FCS 34 2-6 FCS 38	Weekly, Garrett 05: 24. Williams, L. kick Williams, L. kick TIAN drive start Haywood, E Haywood, E Curtis, Jare Ellis, Jacob STIAN drive sta Weekly, Garrett Cameron). Wolcott, Tyson n Weekly, Garrett Wolcott, Tyson n Weekly, Garrett	attempt faile Friendship coff 26 yards f t at 05:24. Brock rush for Brock rush for d pass complet punt 42 yards rt at 03:38. pass complet rush for loss of rush for 17 y rush for 4 yar rush for loss	te to M ed (bloc <u>Christ</u> 4, to the 1 1 yarc 4 yarc ete to 0 s to the 3 te to W of 2 yards to ds to t of 1 yards te to 1 to 1 yards te to 1 te to 1	lontgom <u>cked) (k</u> <u>tian 20</u> <i>plays, 4</i> NCS34, d to the ds to the Carden, e FCS16 <i>plays, 4</i> <i>l</i> olcott, rds to the o the FCS he FCS3 ard to the	hery, B. fo blocked b , Nashvi 42 yards, fair catcl NCS35 (e NCS35 (e NCS39 Camerol 6, downed <i>8 yards,</i> Tyson for he FCS17 CS34, 1S 38 (Potts he FCS37	or 4 ya oy Warr <u>IIIe Chi</u> <i>1:28</i> h by O (Weath (Weath (Weath (Weath n for 3 d. <i>1:46</i> r 3 yar 7. T DOW 5, Jader 7 (Card	rds to the NG <u>nbrod, James</u> <u>ristian 13</u> tero, Blair. erford, A.). yards to the ds to the FCS M FCS (Warn i). en, Cameron	s). NCS42 (Bartol 519 (Carden, nbrod, James).).	n, C.).	
1-G NCS 03 NASHVILLE CHRIS 1-10 NCS 34 2-9 NCS 35 3-5 NCS 39 4-2 NCS 42 FRIENDSHIP CHRI 1-10 FCS 16 2-7 FCS 19 3-9 FCS 17 1-10 FCS 34 2-6 FCS 38 3-7 FCS 37	Weekly, Garrett 05: 24. Williams, L. kick Williams, L. kick TIAN drive start Haywood, E Haywood, E Curtis, Jare Ellis, Jacob STIAN drive sta Weekly, Garrett Cameron). Wolcott, Tyson n Weekly, Garrett Wolcott, Tyson n Weekly, Garrett Wolcott, Tyson n	attempt faile Friendship coff 26 yards f t at 05:24. Brock rush for Brock rush for d pass complet punt 42 yards rt at 03:38. pass complet rush for loss of rush for loss of rush for 17 y rush for loss rush for loss rush for loss rush for loss	te to M ed (bloc <u>Christ</u> 4, to the 1 1 yarc 4 yarc ete to 0 s to the 3 te to W of 2 yards to ds to t of 1 yards to ds to t	lontgom <u>cked) (k</u> <u>tian 20</u> <u>plays</u> , 4 NCS34, d to the ds to the Carden, e FCS16 r plays, 4 volcott, rds to the o the FCS he FCS3 ard to the he FCS4	hery, B. fo blocked b , Nashvi 42 yards, fair catcl NCS35 (e NCS35 (e NCS39 Camerol 6, downed <i>8 yards,</i> Tyson for he FCS17 CS34, 1S 38 (Potts he FCS37	or 4 ya oy Warr <u>IIIe Chi</u> <i>1:28</i> h by O (Weath (Weath (Weath (Weath n for 3 d. <i>1:46</i> r 3 yar 7. T DOW 5, Jader 7 (Card	rds to the NG <u>nbrod, James</u> <u>ristian 13</u> tero, Blair. erford, A.). yards to the ds to the FCS M FCS (Warn i). en, Cameron	s). NCS42 (Bartol 519 (Carden, nbrod, James).).	n, C.).	R7 R8
1-G NCS 03 NASHVILLE CHRIS 1-10 NCS 34 2-9 NCS 35 3-5 NCS 39 4-2 NCS 42 FRIENDSHIP CHRI 1-10 FCS 16 2-7 FCS 19 3-9 FCS 17 1-10 FCS 34 2-6 FCS 38 3-7 FCS 37 1-10 FCS 46	Weekly, Garrett 05: 24. Williams, L. kick Williams, L. kick TIAN drive start Haywood, E Haywood, E Curtis, Jare Ellis, Jacob STIAN drive sta Weekly, Garrett Cameron). Wolcott, Tyson n Weekly, Garrett Wolcott, Tyson n Weekly, Garrett Wolcott, Tyson n Timeout Friends	attempt faile Friendship coff 26 yards f t at 05:24. Brock rush for Brock rush for d pass complet punt 42 yards rt at 03:38. pass complet rush for loss of rush for loss of rush for 17 y rush for loss rush for loss	te to M ed (bloc <u>Christ</u> 4, to the l 1 yarc 4 yarc ete to 0 s to the 3 te to W of 2 yaa tards to ds to t of 1 ya ds to t clock	lontgom cked) (<u>k</u> tian 20 plays, 4 NCS34, d to the ds to the Carden, e FCS16 r plays, 4 locket, rds to the o the FCS ard to the he FCS2 ard to the he FCS2 ard to the he FCS2 ard to the he FCS2 00:06.	hery, B. fo blocked b , Nashvi 42 yards, fair catcl NCS35 (e NCS35 (e NCS39 Camerol 6, downed <i>8 yards,</i> Tyson for he FCS17 CS34, 1S 38 (Potts he FCS37 46, 1ST [or 4 ya oy Warr <u>Ille Chi</u> <i>1:28</i> h by O (Weath (Weath (Weath (Weath (Weath (Weath a by O (Weath))))))))))))))))))))))))))))))))))))	rds to the NG <u>nbrod, James</u> <u>ristian 13</u> tero, Blair. erford, A.). yards to the ds to the FCS N FCS (Warn n). en, Cameron FCS (Warmb)	s). NCS42 (Bartol 519 (Carden, nbrod, James).).	n, C.).	
1-G NCS 03 NASHVILLE CHRIS 1-10 NCS 34 2-9 NCS 35 3-5 NCS 39 4-2 NCS 42 FRIENDSHIP CHRI 1-10 FCS 16 2-7 FCS 19 3-9 FCS 17 1-10 FCS 34 2-6 FCS 38 3-7 FCS 37	Weekly, Garrett 05: 24. Williams, L. kick Williams, L. kick TIAN drive start Haywood, E Haywood, E Curtis, Jare Ellis, Jacob STIAN drive sta Weekly, Garrett Cameron). Wolcott, Tyson n Weekly, Garrett Wolcott, Tyson n Weekly, Garrett Wolcott, Tyson n	attempt faile Friendship coff 26 yards f t at 05:24. Brock rush for Brock rush for d pass complet punt 42 yards rt at 03:38. pass complet rush for loss of rush for 17 y rush for loss rush for 2 yar sush for 9 yar hip Christian, rush for 5 yar	te to M ed (bloc <u>Christ</u> 4, to the l 1 yarc 4 yarc ete to 0 s to the 3 te to W of 2 yaa tards to ds to t of 1 ya ds to t clock	lontgom cked) (<u>k</u> tian 20 plays, 4 NCS34, d to the ds to the Carden, e FCS16 r plays, 4 locket, rds to the o the FCS ard to the he FCS2 ard to the he FCS2 ard to the he FCS2 ard to the he FCS2 00:06.	hery, B. fo blocked b , Nashvi 42 yards, fair catcl NCS35 (e NCS35 (e NCS39 Camerol 6, downed <i>8 yards,</i> Tyson for he FCS17 CS34, 1S 38 (Potts he FCS37 46, 1ST [or 4 ya oy Warr <u>Ille Chi</u> <i>1:28</i> h by O (Weath (Weath (Weath (Weath (Weath (Weath a by O (Weath))))))))))))))))))))))))))))))))))))	rds to the NG <u>nbrod, James</u> <u>ristian 13</u> tero, Blair. erford, A.). yards to the ds to the FCS N FCS (Warn n). en, Cameron FCS (Warmb)	s). NCS42 (Bartol 519 (Carden, nbrod, James).).	n, C.).	
1-G NCS 03 NASHVILLE CHRIS 1-10 NCS 34 2-9 NCS 35 3-5 NCS 39 4-2 NCS 42 FRIENDSHIP CHRI 1-10 FCS 16 2-7 FCS 19 3-9 FCS 17 1-10 FCS 34 2-6 FCS 38 3-7 FCS 37 1-10 FCS 46	Weekly, Garrett 05: 24. Williams, L. kick Williams, L. kick TIAN drive star Haywood, E Curtis, Jare Ellis, Jacob STIAN drive sta Weekly, Garrett Cameron). Wolcott, Tyson n Weekly, Garrett Wolcott, Tyson n Weekly, Garrett Wolcott, Tyson n Timeout Friends Wolcott, Tyson n End of half, cloc	attempt faile Friendship coff 26 yards to that 05:24. Brock rush for Brock rush for d pass complet punt 42 yards rush for loss of rush for loss rush for 5 yar k 00:00.	te to M d (bloc <u>Christ</u> 4, to the l 1 yard 4 yard te to W of 2 yard te to W of 2 yards to ds to t clock ds to t <u>clock</u> <u>clock</u>	lontgom cked) (k tian 20 plays, 4 NCS34, d to the ds to the Carden, e FCS16 r plays, 6 lolcott, rds to th o the FCS he FCS2 ard to th he FCS2 00:06. he NCS plays, 3	hery, B. fo blocked b , Nashvi 2 yards, fair catcl NCS35 (e NCS39 Camerol 6, downee <i>8 yards</i> , Tyson for he FCS17 CS34, 1S ⁻ 38 (Potts he FCS37 46, 1ST [49 (Brad <i>35 yards,</i>	or 4 ya oy Warr <u>1:28</u> h by O (Weath))))))))))))))))))))))))))))))))))))	rds to the NG <u>nbrod, James</u> <u>ristian 13</u> tero, Blair. erford, A.). verford, A.). yards to the ds to the FCS ds to the FCS N FCS (Warm). en, Cameron FCS (Warmbi vin).	s). NCS42 (Bartol 519 (Carden, nbrod, James).). rod, James).	n, C.).	
1-G NCS 03 NASHVILLE CHRIS 1-10 NCS 34 2-9 NCS 35 3-5 NCS 39 4-2 NCS 42 FRIENDSHIP CHRI 1-10 FCS 16 2-7 FCS 19 3-9 FCS 17 1-10 FCS 34 2-6 FCS 38 3-7 FCS 37 1-10 FCS 46	Weekly, Garrett 05: 24. Williams, L. kick Williams, L. kick TIAN drive star Haywood, E Curtis, Jare Ellis, Jacob STIAN drive sta Weekly, Garrett Cameron). Wolcott, Tyson n Weekly, Garrett Wolcott, Tyson n Weekly, Garrett Wolcott, Tyson n Timeout Friends Wolcott, Tyson n End of half, cloc	attempt faile Friendship coff 26 yards f t at 05:24. Brock rush for Brock rush for d pass complet punt 42 yards rt at 03:38. pass complet rush for loss of rush for 17 y rush for loss rush for 2 yar sush for 9 yar hip Christian, rush for 5 yar	te to M d (bloc <u>Christ</u> 4, to the l 1 yard 4 yard te to W of 2 yard te to W of 2 yards to ds to t clock ds to t <u>clock</u> <u>clock</u>	lontgom cked) (k tian 20 plays, 4 NCS34, d to the ds to the Carden, e FCS16 r plays, 6 lolcott, rds to th o the FCS he FCS2 ard to th he FCS2 00:06. he NCS plays, 3	hery, B. fo blocked b , Nashvi 2 yards, fair catcl NCS35 (e NCS39 Camerol 6, downee <i>8 yards</i> , Tyson for he FCS17 CS34, 1S ⁻ 38 (Potts he FCS37 46, 1ST [49 (Brad <i>35 yards,</i>	or 4 ya oy Warr <u>1:28</u> h by O (Weath))))))))))))))))))))))))))))))))))))	rds to the NG <u>nbrod, James</u> <u>ristian 13</u> tero, Blair. erford, A.). verford, A.). yards to the ds to the FCS ds to the FCS N FCS (Warm). en, Cameron FCS (Warmbi vin).	s). NCS42 (Bartol 519 (Carden, nbrod, James).). rod, James).	n, C.).	
1-G NCS 03 NASHVILLE CHRIS 1-10 NCS 34 2-9 NCS 35 3-5 NCS 39 4-2 NCS 42 FRIENDSHIP CHRI 1-10 FCS 16 2-7 FCS 19 3-9 FCS 17 1-10 FCS 34 2-6 FCS 38 3-7 FCS 37 1-10 FCS 46	Weekly, Garrett 05: 24. Williams, L. kick Williams, L. kick TIAN drive star Haywood, E Curtis, Jare Ellis, Jacob STIAN drive sta Weekly, Garrett Cameron). Wolcott, Tyson n Weekly, Garrett Wolcott, Tyson n Weekly, Garrett Wolcott, Tyson n Timeout Friends Wolcott, Tyson n End of half, cloc	attempt faile Friendship off 26 yards f t at 05:24. Brock rush for brock rush for d pass complet punt 42 yards rt at 03:38. pass complet rush for loss of rush for loss of rush for loss of rush for loss rush for 9 yar hip Christian, rush for 5 yar k 00:00.	te to M d (bloc <u>Christ</u> 4, to the l 1 yarc 4 yarc ete to 0 s to the 3 te to W of 2 yar vards to ds to t clock ds to t <u>Clock</u> <u>Christ</u>	lontgom cked) (k tian 20 plays, 4 NCS34, d to the ds to the Carden, e FCS16 r plays, 6 lolcott, rds to the o the FCS he FCS2 ard to the he FCS2 00:06. he NCS plays, 2 dship (hery, B. fo blocked b , Nashvi 2 yards, fair catcl NCS35 (e NCS39 Camerol 6, downed <i>8 yards</i> , Tyson for he FCS17 CS34, 1S 38 (Potts he FCS37 46, 1ST E 49 (Brad <u>35 yards,</u> Christian	or 4 ya by Warr <u>1:28</u> h by O (Weath (Weath (Weath (Weath (Weath (Weath (Weath (Total) (Card DOWN Uley, Ke <u>3:38</u> <u>20, N</u>	rds to the NG <u>nbrod, James</u> <u>ristian 13</u> tero, Blair. erford, A.). verford, A.). yards to the ds to the FCS ds to the FCS N FCS (Warm). en, Cameron FCS (Warmbi vin).	s). NCS42 (Bartol 519 (Carden, nbrod, James).). rod, James).	n, C.).	
1-G NCS 03 NASHVILLE CHRIS 1-10 NCS 34 2-9 NCS 35 3-5 NCS 39 4-2 NCS 42 FRIENDSHIP CHRI 1-10 FCS 16 2-7 FCS 19 3-9 FCS 17 1-10 FCS 34 2-6 FCS 38 3-7 FCS 37 1-10 FCS 46 1-10 FCS 46	Weekly, Garrett 05: 24. Williams, L. kick Williams, L. kick TIAN drive start Haywood, E Curtis, Jare Ellis, Jacob STIAN drive sta Weekly, Garrett Cameron). Wolcott, Tyson n Weekly, Garrett Wolcott, Tyson n Weekly, Garrett Wolcott, Tyson n Timeout Friends Wolcott, Tyson n End of half, cloc	attempt faile Friendship Friendship off 26 yards t t at 05:24. Brock rush for Brock rush for d pass comple punt 42 yards rt at 03:38. pass complet rush for loss of rush for loss of rush for loss of rush for loss of rush for 9 yar hip Christian, rush for 5 yar k 00:00.	te to M d (bloc <u>Christ</u> 4, to the l 1 yarc 4 yarc ete to the s to the s to the f 2 yar ards to ds to t clock ds to t <u>7</u> Frien 1st Dow	lontgom cked) (k tian 20 plays, « NCS34, d to the d to the d to the carden, e FCS16 plays, « lolcott, rds to the o the FCS output he FCS4 00:06. he NCS <u>plays, 3</u> d ship (wns	hery, B. fo blocked b <u>Nashvi</u> A2 yards, fair catcl NCS35 (e NCS35 (e NCS35 (e NCS39 Cameroi 5, downed 8 yards, Tyson for he FCS17 CS34, 1S 38 (Potts he FCS37 46, 1ST [49 (Brad <u>35 yards,</u> Convers	or 4 ya by Warr <u>Ille Chi</u> 7:28 h by O (Weath (Weath (Weath (Weath (Weath (Weath 1:46 r 3 yar 7. T DOW J J J J Card DOWN lley, Ke <u>3:38</u> <u>1:20, N</u> sions	rds to the NG <u>nbrod, James</u> <u>ristian 13</u> tero, Blair. erford, A.). vards to the ds to the FCS N FCS (Warn n). en, Cameron FCS (Warmbi vin).	s). NCS42 (Bartol 519 (Carden, nbrod, James).). rod, James).	n, C.).	
1-G NCS 03 NASHVILLE CHRIS 1-10 NCS 34 2-9 NCS 35 3-5 NCS 39 4-2 NCS 42 FRIENDSHIP CHRI 1-10 FCS 16 2-7 FCS 19 3-9 FCS 17 1-10 FCS 34 2-6 FCS 38 3-7 FCS 37 1-10 FCS 46 1-10 FCS 46	Weekly, Garrett 05: 24. Williams, L. kick Williams, L. kick TIAN drive start Haywood, E Curtis, Jare Ellis, Jacob STIAN drive sta Weekly, Garrett Cameron). Wolcott, Tyson n Weekly, Garrett Wolcott, Tyson n Weekly, Garrett Wolcott, Tyson n Timeout Friends Wolcott, Tyson n End of half, cloc END OF 2n	attempt faile Friendship Friendship off 26 yards t t at 05:24. Brock rush for Brock rush for d pass comple punt 42 yards rt at 03:38. pass complet rush for loss of rush for loss of rush for loss of rush for 17 y rush for loss of rush for 9 yar hip Christian, rush for 5 yar k 00:00.	te to M d (bloc <u>Christ</u> 4, to the l 1 yarc 4 yarc ete to the s to the s to the f 2 yar te to W of 2 yar ards to t clock ds to t <u>clock</u> <u>clock</u> <u>ternen</u> <u>ternen</u> <u>ternen</u>	lontgom cked) (k tian 20 plays, « NCS34, d to the d to the d to the carden, e FCS16 plays, « lolcott, rds to the o the FCS o the FCS ard to the he FCS2 00:06. he NCS <u>plays, 3</u> dship (wns X T	hery, B. fo blocked b <u>Nashvi</u> A2 yards, fair catcl NCS35 (e NCS35 (e NCS35 (e NCS39 Cameroi 5, downed 8 yards, Tyson for he FCS17 CS34, 1S 38 (Potts he FCS37 46, 1ST [49 (Brad <u>35 yards,</u> Christiar <u>Convers</u> <u>3rd</u>	or 4 ya by Warr <u>Ille Chi</u> 7:28 h by O (Weath (Weath n for 3 d. 1:46 r 3 yar 7. T DOW J Jader 7. 7. 1 DOW J Jader 7. 2 (Card DOWN lley, Ke <u>3:38</u> <u>1 20, N</u> sions <u>4th</u>	rds to the NC <u>mbrod, James</u> <u>ristian 13</u> tero, Blair. erford, A.). vards to the ds to the FCS N FCS (Warm N, Cameron FCS (Warmbi vin). <u>lashville Chi</u>	s). NCS42 (Bartol 519 (Carden, nbrod, James).). rod, James). ristian 13 Passing	n, C.). Penalties	
1-G NCS 03 NASHVILLE CHRIS 1-10 NCS 34 2-9 NCS 35 3-5 NCS 39 4-2 NCS 42 FRIENDSHIP CHRI 1-10 FCS 16 2-7 FCS 19 3-9 FCS 17 1-10 FCS 34 2-6 FCS 38 3-7 FCS 37 1-10 FCS 46 1-10 FCS 46	Weekly, Garrett 05: 24. Williams, L. kick Williams, L. kick TIAN drive start Haywood, E Haywood, E Curtis, Jare Ellis, Jacob STIAN drive sta Weekly, Garrett Cameron). Wolcott, Tyson n Weekly, Garrett Wolcott, Tyson n Timeout Friends Wolcott, Tyson n End of half, cloc END OF 2n	attempt faile Friendship Friendship off 26 yards t t at 05:24. Brock rush for Brock rush for d pass comple punt 42 yards rt at 03:38. pass complet rush for loss of rush for loss of rush for loss of rush for loss of rush for 9 yar hip Christian, rush for 5 yar k 00:00.	te to M d (bloc <u>Christ</u> 4, to the l 1 yarc 4 yarc ete to C s to the l 3 te to W of 2 yar ards to t of 1 ya ds to t clock ds to t <u>7</u> Frien 1st Dov P 0	lontgom cked) (k tian 20 plays, « NCS34, d to the d to the d to the carden, e FCS16 plays, « lolcott, rds to the o the FCS output he FCS4 00:06. he NCS <u>plays, 3</u> d ship (wns	hery, B. fo blocked b <u>Nashvi</u> A2 yards, fair catcl NCS35 (e NCS35 (e NCS35 (e NCS39 Cameroi 5, downed 8 yards, Tyson for he FCS17 CS34, 1S 38 (Potts he FCS37 46, 1ST [49 (Brad <u>35 yards,</u> Convers	or 4 ya by Warr <u>Ille Chi</u> 7:28 h by O (Weath (Weath (Weath (Weath (Weath (Weath 1:46 r 3 yar 7. T DOW J J J J Card DOWN lley, Ke <u>3:38</u> <u>1:20, N</u> sions	rds to the NG <u>nbrod, James</u> <u>ristian 13</u> tero, Blair. erford, A.). vards to the ds to the FCS N FCS (Warn n). en, Cameron FCS (Warmbi vin).	s). NCS42 (Bartol 519 (Carden, nbrod, James).). rod, James).	n, C.).	



Quickie Statistics (2nd quarter only) Friendship Christian vs Nashville Christian (Dec. 1, 2022 at Chattanooga, Tenn.)



		FCS	NCS	
	Score	6	7	
	FIRST DOWNS	4	1	
	RUSHES-YARDS (NET)	11-60	6-0	
	PASSING YDS (NET)	1	30	
	Passes Att-Comp-Int	3-3-0	2-2-0	
	TOTAL OFFENSE PLAYS-YAR	DS 14-61	8-30	
	Fumble Returns-Yards	0-0	0-0	
	Punt Returns-Yards	0-0	1-12	
	Kickoff Returns-Yards	1-52	0-0	
	Interception Returns-Yards	0-0	0-0	
	Punts (Number-Avg)	1-12.0	2-31.5	
	Fumbles-Lost	0-0	0-0	
	Penalties-Yards	0-0	0-0	
	Possession Time	07:21	04:39	
	Third-Down Conversions	2 of 3	0 of 2	
	Fourth-Down Conversions	0 of 0	0 of 0	
Friendship Chr	istian	Nashville Chris	tian	
Rushing	No. Gain Loss Net TD Lg Avg	Rushing	No. Gain Loss Net T	D Lg Avg
Weekly, Garrett	7 57 13 44 0 25 6.3	Haywood, Brock	2 5 0 5	0 4 2.5
Wolcott, Tyson	4 18 2 16 0 9 4.0	Curtis, Jared	2 8 8 0	0 8 0.0
5		Carden, Cameron	1 0 1 -1	0 0 -1.0
		Holt, Bryson	1 0 4 -4	0 0 -4.0
Passing	C-A-L Yds TD Long Sack	Passing	C-A-I Yds TD	Long Sack
Weekly, Garrett	<u>C-A-I Yds TD Long Sack</u> 3-3-0 1 1 4 1	Curtis, Jared	<u>C-A-I Yds TD</u> 2-2-0 30 1	Long Sack 27 1
Receiving	No. Yards TD Long	Receiving		ong
Wolcott, Tyson	2 -3 0 3	Warmbrod, James	1 27 1	27
Montgomery, B.	1 4 1 4	Carden, Cameron	1 3 0	3
Punting	No. Yds Avg Long In20 TB	Punting	No Yds Ava Long	g In20 TB
TEAM	No. Yds Avg Long In20 TB 1 12 12.0 12 0 0	Ellis, Jacob	<u>No. Yds Avg Long</u> 2 63 31.5 4	2 1 0
Punt Returns	No. Yards TD Long	Punt Returns	No. Yards TD Lo	ing
		Robbins, J.	1 12 0	12
Kick Returns	No. Yards TD Long	Kick Returns	No. Yards TD Lo	ng
Smiley, Tyler	1 52 0 52			
Tackles	UA-A Total Sacks TFL	Tackles	UA-A Total Sacks	TFL_
Weatherford, A.	2-0 2.0 0.0 0.0	Carden, Cameron	3-0 3.0 0.0	1.0
Wolcott, Tyson	1-1 1.5 1.0 1.5	Potts, Jaden	3-0 3.0 1.0	2.0
Barton, C.	1-1 1.5 0.0 0.5	Warmbrod, James		0.0
de Araujo Jorge	1-0 1.0 0.0 1.0	Woodard, Peyton	2-0 2.0 0.0	0.0
Qtr Time	Scoring Play	5		V-H
1st 05:00	FCS - Montgomery, B. 56 yd pass from Weekly, Garrett	t (Williams, L. kick), 1-56 0:2	0	7 - 0
04:48	NCS - Warmbrod, James 95 yd kickoff r			7 - 6
01:27	FCS - Montgomery, B. 17 yd pass from Weekly, Garrett	t (Williams, L. kick), 4-21 1:4	2	14 - 6
2nd 07:08	NCS - Warmbrod, James 27 yd pass from Curtis, Jared			0 - 7
05:24	FCS - Montgomery, B. 4 yd pass from Weekly, Garrett	(Williams, L. kick blockd), 4-4	42 1:28	6 - 7



Play-by-Play Summary (3rd quarter) Friendship Christian vs Nashville Christian (Dec. 1, 2022 at Chattanooga, Tenn.)

	Start of 3rd quarter, clock 12:00.	
2-5 NCS 49	FCS ball on FCS40.	
	Williams, L. kickoff 49 yards to the NCS11, Holt, Bryson return 20 yards to the NCS31	
	(Stringer, B.; Pruneau, Sammy).	
	TAN drive start at 11:55.	D 2
1-10 NCS 31 1-10 FCS 34	Curtis, Jared rush for 35 yards to the FCS34, 1ST DOWN NCS (Eakes, Chase). Carden, Cameron rush for 4 yards to the FCS30 (Wolcott, Tyson).	R3
2-6 FCS 30	Curtis, Jared pass incomplete to Warmbrod, James (Eakes, Chase).	
3-6 FCS 30	Curtis, Jared rush for 4 yards to the FCS26 (Wolcott, Tyson).	
4-2 FCS 26	Carden, Cameron rush for 22 yards to the FCS4, 1ST DOWN NCS (Weekly, Garrett).	R4
1-G FCS 04	Holt, Bryson rush for 4 yards to the FCS0, TOUCHDOWN, clock 09:31.	
1-G FCS 03	Martin, Wyatt kick attempt good. Nashville Christian 20, Friendship Christian 20	
	6 plays, 69 yards, 2:26	
	Martin, Wyatt kickoff 60 yards to the FCS0, touchback.	
FRIENDSHIP CHRIS	STIAN drive start at 09:29.	
1-10 FCS 20	Weekly, Garrett rush for no gain to the FCS20 (Carden, Cameron; Potts, Jaden).	
2-10 FCS 20	Weekly, Garrett pass complete to Anthony, C. for 8 yards to the FCS28.	DO
3-2 FCS 28	Weekly, Garrett pass complete to Eakes, Chase for 47 yards to the NCS25, 1ST DOWN FCS	P9
1-10 NCS 25	(Warmbrod, James). Weekly, Garrett pass complete to Montgomery, B. for 13 yards to the NCS12, 1ST DOWN FCS,	P10
1 10 1003 23	out-of-bounds (Tole, Braylon).	110
1-10 NCS 12	Wolcott, Tyson rush for 9 yards to the NCS3 (Woodard, Peyton).	
2-1 NCS 03	Wolcott, Tyson rush for 3 yards to the NCS0, 1ST DOWN FCS, TOUCHDOWN, clock 06:55.	R11
1-G NCS 03	Williams, L. kick attempt good.	
	Friendship Christian 27, Nashville Christian 20	
	<i>6 plays, 80 yards, 2:40</i> Williams, L. kickoff 36 yards to the NCS24, Holt, Bryson return 11 yards to the NCS35	
	(Anthony, C.).	
NASHVILLE CHRIST	TAN drive start at 06:49.	
1-10 NCS 35	Curtis, Jared pass incomplete to Smith, Donovan.	
2-10 NCS 35	Curtis, Jared sacked for loss of 10 yards to the NCS25 (de Araujo Jorge), fumble by	
	Curtis, Jared recovered by NCS Curtis, Jared at NCS25, Curtis, Jared for loss of 4 yards to the NCS21 (Barton, C.).	
3-24 NCS 21	Curtis, Jared pass intercepted by Smiley, Tyler at the NCS35, Smiley, Tyler return 35	
5-24 NG5 21	yards to the NCSO, TOUCHDOWN, clock 05:49.	
	3 plays, minus 14 yards, 1:00	
1-G NCS 03	Williams, L. kick attempt good.	
1.0 505.40	Friendship Christian 34, Nashville Christian 20	
1-G FCS 40	PENALTY FCS encroachment 5 yards to the FCS35. Williams, L. kickoff 47 yards to the NCS18, Smith, Donovan return 13 yards to the NCS31	
	(Caron, Aiden).	
NASHVILLE CHRIST	TAN drive start at 05:44.	
1-10 NCS 31	Carden, Cameron rush for no gain to the NCS31 (Lively, Devin; Barton, C.).	
2-10 NCS 31	Curtis, Jared pass incomplete to Warmbrod, James (Eakes, Chase), PENALTY NCS holding	
0.40, 100, 04	off-setting, PENALTY FCS pass interference off-setting, NO PLAY.	
2-10 NCS 31 3-7 NCS 34	Carden, Cameron rush for 3 yards to the NCS34 (Wolcott, Tyson;Weatherford, A.). Curtis, Jared pass complete to Warmbrod, James for 20 yards to the FCS46 (Eakes, Chase),	
3-7 NC3 34	PENALTY NCS illegal block 13 yards to the NCS21, NO PLAY.	
3-20 NCS 21	Curtis, Jared sacked for loss of 2 yards to the NCS19 (Lively, Devin).	
4-22 NCS 19	Timeout Friendship Christian, clock 03:34.	
4-22 NCS 19	Ellis, Jacob punt 34 yards to the FCS47, Anthony, C. return 13 yards to the NCS40	
	(Haywood, Brock).	
	<i>3 plays, minus 12 yards, 2:19</i>	
1-10 NCS 40	STLAN drive start at 03:25. Wolcott, Tyson rush for no gain to the NCS40 (Bradley, Kevin).	
2-10 NCS 40	Wolcott, Tyson rush for 2 yards to the NCS38 (Potts, Jaden).	
3-8 NCS 38	Weekly, Garrett pass incomplete to Anthony, C. (Tole, Braylon).	
4-8 NCS 38	Williams, L. punt 32 yards to the NCS6, downed.	
	3 plays, 2 yards, 1:41	
	TAN drive start at 01:44.	
1-10 NCS 06	Carden, Cameron rush for 5 yards to the NCS11 (Carman, Cason; Barton, C.).	DE
2-5 NCS 11 1-10 NCS 20	Carden, Cameron rush for 9 yards to the NCS20, 1ST DOWN NCS, out-of-bounds (Eakes, Chase). Curtis, Jared pass incomplete to Smith, Donovan, QB hurry by Wolcott, Tyson.	R5
2-10 NCS 20	Curtis, Jared pass complete to Warmbrod, James for 8 yards to the NCS28 (Carman, Cason).	
	Curtis, Jared rush for 10 yards to the NCS38, 1ST DOWN NCS, out-of-bounds (Weekly,	R6
3-2 NCS 28	curits, saled rush for to yards to the Nesso, 151 Down Nes, out-of-bounds (Weekly,	
	Garrett).	
3-2 NCS 28		



Play-by-Play Summary (3rd quarter) Friendship Christian vs Nashville Christian (Dec. 1, 2022 at Chattanooga, Tenn.)



		Time		1st D	owns	5	Conver	sions			
Quarter Summary	Score	Poss	R	Р	Х	Т	3rd	4th	Rushing	Passing	Penalties
Friendship Christian	14	04:21	1	_	0	•	1-2	0-0	5-14	3-4-0-68	1-5
Nashville Christian	7	07:29	4	0	0	4	0-3	1-1	13-83	1-5-1-8	1-13



Quickie Statistics (3rd quarter only) Friendship Christian vs Nashville Christian (Dec. 1, 2022 at Chattanooga, Tenn.)



	FCS NCS
Score	14 7
FIRST DOWNS	3 4
RUSHES-YARDS (NET)	5-14 13-83
PASSING YDS (NET)	68 8
Passes Att-Comp-Int	4-3-0 5-1-1
TOTAL OFFENSE PLAYS-YAR	
Fumble Returns-Yards	0-0 0-0
Punt Returns-Yards	1-13 0-0
Kickoff Returns-Yards	0-0 3-44
Interception Returns-Yards	1-35 0-0
Punts (Number-Avg)	1-32.0 1-34.0
Fumbles-Lost	0-0 1-0
Penalties-Yards	1-5 1-13
Possession Time	04:21 07:29
Third-Down Conversions	1 of 2 1 of 4
Fourth-Down Conversions	0 of 0 1 of 1
Friendship Christian	Nashville Christian
Friendship Christian	
Rushing No. Gain Loss Net TD Lg Avg	Rushing No. Gain Loss Net TD Lg Avg
Wolcott, Tyson 4 14 0 14 1 9 3.5	Carden, Cameron 6 43 0 43 0 22 7.2
Weekly, Garrett 1 0 0 0 0 0 0.0	Curtis, Jared 6 48 12 36 0 35 6.0
	Holt, Bryson 1 4 0 4 1 4 4.0
Passing C-A-I Yds TD Long Sack	Passing C-A-I Yds TD Long Sack
Weekly, Garrett 3-4-0 68 0 47 0	Curtis, Jared 1-5-1 8 0 8 2
Receiving No. Yards TD Long	Receiving No. Yards TD Long
Eakes, Chase 1 47 0 47	Warmbrod, James 1 8 0 8
Montgomery, B. 1 13 0 13	
Anthony, C. 1 8 0 8	
Durting No Vdc Avg Long Lo20 TD	Punting No Vds Avg Long Lo20 TR
Punting No. Yds Avg Long In20 TB Williams, L. 1 32 32.0 32 1 0	PuntingNo.YdsAvgLongIn20TBEllis, Jacob13434.03400
Willdins, L. 1 52 52.0 52 1 0	LIIIS, Jacob I 54 54.0 54 0 0
Punt Returns No. Yards TD Long	Punt Returns No. Yards TD Long
Anthony, C. 1 13 0 13	
Kick Returns No. Yards TD Long	Kick Returns No. Yards TD Long
	Holt, Bryson 2 31 0 20
	Smith, Donovan 1 13 0 13
Tackles UA-A Total Sacks TFL	Tackles UA-A Total Sacks TFL
Wolcott, Tyson 2-1 2.5 0.0 0.0	Potts, Jaden 1-1 1.5 0.0 0.0
Eakes, Chase 2-0 2.0 0.0 0.0	Haywood, Brock 1-0 1.0 0.0 0.0
Weekly, Garrett 2-0 2.0 0.0 0.0	Warmbrod, James 1-0 1.0 0.0 0.0
Carman, Cason 1-2 2.0 0.0 0.0	Tole, Braylon 1-0 1.0 0.0 0.0
	-
Qtr Time Scoring Play	V-H
1st 05:00 FCS - Montgomery, B. 56 yd pass from Weekly, Garrett	
04:48 NCS - Warmbrod, James 95 yd kickoff ru	
01:27 FCS - Montgomery, B. 17 yd pass from Weekly, Garrett 2nd 07:08 NCS - Warmbrod, James 27 yd pass from Curtis, Jared	
2nd 07:08 NCS - Warmbrod, James 27 yd pass from Curtis, Jared 05:24 FCS - Montgomery, B. 4 yd pass from Weekly, Garrett (
3rd 09:31 NCS - Holt, Bryson 4 yd run (Martin, Wy	
06:55 FCS - Wolcott, Tyson 3 yd run (Williams	
05:49 FCS - Smiley, Tyler 35 yd interception r	



Play-by-Play Summary (4th quarter) Friendship Christian vs Nashville Christian (Dec. 1, 2022 at Chattanooga, Tenn.)



	NCS 41	Start of 4th quarter, clock 12:00.	
2-7 1-10	NCS 41 NCS 50	Carden, Cameron rush for 9 yards to the 50 yardline, 1ST DOWN NCS (Weekly, Garrett). Carden, Cameron rush for 4 yards to the FCS46 (Weekly, Garrett;Davenport, D.).	R7
	FCS 46	Curtis, Jared pass complete to Satterfield, J. for 27 yards to the FCS19, 1ST DOWN NCS,	P8
		out-of-bounds (Eakes, Chase).	
	FCS 19	Warmbrod, James rush for 19 yards to the FCS0, 1ST DOWN NCS, TOUCHDOWN, clock 10:54.	R9
1-G	FCS 03	Martin, Wyatt kick attempt good.	
		Friendship Christian 34, Nashville Christian 27	
		<i>10 plays, 94 yards, 2:55</i> Martin, Wyatt kickoff 24 yards to the FCS36, Nelson, Reagan return 8 yards to the FCS44	
		(Potts, Jaden).	
FRIENDSH	P CHRIS	STIAN drive start at 10:49.	
1-10 FCS		Weekly, Garrett rush for 11 yards to the NCS45, 1ST DOWN FCS (Bradley, Kevin).	R12
1-10 NC		Wolcott, Tyson rush for loss of 1 yard to the NCS46 (Robbins, J.; Potts, Jaden).	
2-11 NC		Weekly, Garrett rush for 5 yards to the NCS41 (Otero, Blair; Robbins, J.).	546
3-6 NC	S 41	Weekly, Garrett pass complete to Montgomery, B. for 8 yards to the NCS33, 1ST DOWN FCS	P13
1-10 NC	c 22	(Warmbrod, James). Weekly, Garrett rush for loss of 6 yards to the NCS39 (Holt, Bryson).	
2-16 NC		Wolcott, Tyson rush for 4 yards to the NCS35 (Carden, Cameron).	
3-12 NC		Weekly, Garrett pass incomplete to 7 (Warmbrod, James).	
4-12 NC		Williams, L. punt 35 yards to the NCSO, touchback.	
		7 plays, 21 yards, 3:47	
NASHVILL	E CHRIS	TIAN drive start at 07:02.	
	NCS 20	Curtis, Jared pass incomplete to Sanders, D	
	NCS 20	Carden, Cameron rush for 8 yards to the NCS28 (Eakes, Chase; Smiley, Tyler).	
	NCS 28	Carden, Cameron rush for 1 yard to the NCS29 (Powers, Reid; Barton, C.).	
4-1		Curtis, Jared rush for 1 yard to the NCS30, 1ST DOWN NCS (Weatherford, A.).	R10
1-10	NCS 30	Curtis, Jared pass complete to Smith, Donovan for 42 yards to the FCS28, 1ST DOWN NCS (Montgomery, B.).	P11
1 10	FCS 28	Curtis, Jared rush for 5 yards to the FCS23 (Smiley, Tyler; Weekly, Garrett).	
	FCS 23	Carden, Cameron rush for loss of 2 yards to the FCS25 (Barton, C.; Lively, Devin).	
3-7	FCS 25	Curtis, Jared pass complete to Smith, Donovan for 20 yards to the FCS5, 1ST DOWN NCS	P12
		(Montgomery, B.).	
1-G	FCS 05	Holt, Bryson rush for loss of 1 yard to the FCS6, fumble forced by Lively, Devin, fumble	
		by Holt, Bryson recovered by FCS Eakes, Chase at FCS6, Eakes, Chase for 8 yards to the	
		FCS14 (Curtis, Jared).	
		<i>9 plays, 74 yards, 4:08</i>	
		STIAN drive start at 02:54, FCS ball on FCS14.	
1-10 FCS 2-2 FCS		Weekly, Garrett pass complete to Montgomery, B. for 8 yards to the FCS22 (Tole, Braylon). Weekly, Garrett rush for 8 yards to the FCS30, 1ST DOWN FCS (Santas, Vasili).	R14
1-10 FCS		Wolcott, Tyson rush for 2 yards to the FCS32 (Woodard, Peyton).	1114
2-8 FCS		Timeout Nashville Christian, clock 01:56.	
	5 32	Wolcott, Tyson rush for 3 yards to the FCS35 (Woodard, Peyton).	
3-5 FCS		Timeout Nashville Christian, clock 01:49.	
3-5 FCS	5 35	Timeout Friendship Christian, clock 01:49.	
	5 35	Wolcott, Tyson rush for 2 yards to the FCS37 (Woodard, Peyton).	
4-3 FCS		Timeout Nashville Christian, clock 01:43.	
4-3 FCS	5 37	Williams, L. punt 34 yards to the NCS29, out-of-bounds.	
NASHVILLE		<i>5 plays, 23 yards, 1:20</i> FLAN drive start at 01:34.	
	NCS 29		
	NCS 29	Curtis, Jared pass incomplete to Smith, Donovan (Montgomery, B.), PENALTY FCS holding	X13
		declined, PENALTY FCS pass interference 15 yards to the NCS44, 1ST DOWN NCS, NO PLAY.	
	NCS 44	Timeout Friendship Christian, clock 01:16.	
	NCS 44	Curtis, Jared sacked for loss of 10 yards to the NCS34 (de Araujo Jorge).	
	NCS 34	TEAM pass incomplete.	
3-20	NCS 34	Curtis, Jared pass complete to Warmbrod, James for 13 yards to the NCS47, out-of-bounds	
4-7	NCS 47	(Smiley, Tyler). Curtis, Jared pass complete to Satterfield, J. for 14 yards to the FCS39, 1ST DOWN NCS,	P14
4-7	1103 47	out-of-bounds.	1 14
1-10	FCS 39	Curtis, Jared pass complete to Warmbrod, James for 35 yards to the FCS4, 1ST DOWN NCS,	P15
. 10		out-of-bounds (de Araujo Jorge).	
1-G	FCS 04	Curtis, Jared rush for no gain to the FCS4 (Weatherford, A.).	
	FCS 04	TEAM pass incomplete.	
	FCS 04	Curtis, Jared pass incomplete to Smith, Donovan (Carman, Cason).	
4-G	FCS 04	Curtis, Jared pass intercepted by Smiley, Tyler at the FCS1, Smiley, Tyler return 0 yards	
		to the FCS1.	
		10 plays, 67 yards, 1:22	



Play-by-Play Summary (4th quarter) Friendship Christian vs Nashville Christian (Dec. 1, 2022 at Chattanooga, Tenn.)



Weekly, Garrett rush for no gain to the FCS1 (Carden, Cameron). End of game, clock 00:00. 1-10 FCS 01

1 play Quarde 0,12

1 play, 0 yards, 0:12											
	FINAL SCORE: Friendship Christian 34, Nashville Christian 27										
		Time		1st D	owns	5	Conve	rsions			
Quarter Summary	Score	Poss	R	Ρ	Х	Т	3rd	4th	Rushing	Passing	Penalties
Friendship Christian	0	05:19	2	1	0	3	1-3	0-0	10-28	2-3-0-16	1-15
Nashville Christian	7	06:41	3	5	1	9	1-4	2-3	11-34	6-12-1-151	0-0



Quickie Statistics (4th quarter only) Friendship Christian vs Nashville Christian (Dec. 1, 2022 at Chattanooga, Tenn.)



	FCS NCS	
Score	0 7	
FIRST DOWNS RUSHES-YARDS (NET)	3 9 10-28 11-34	
PASSING YDS (NET)	16 151	
Passes Att-Comp-Int	3-2-0 12-6-1	
TOTAL OFFENSE PLAYS-YAR	DS 13-44 23-185	
Fumble Returns-Yards	1-8 0-0	
Punt Returns-Yards	0-0 0-0	
Kickoff Returns-Yards	1-8 0-0	
Interception Returns-Yards Punts (Number-Avg)	1-0 0-0 2-34.5 0-0.0	
Fumbles-Lost	0-0 1-1	
Penalties-Yards	1-15 0-0	
Possession Time	05:19 06:41	
Third-Down Conversions	1 of 3 1 of 4	
Fourth-Down Conversions	0 of 0 2 of 3	
Friendship Christian	Nashville Christian	
Rushing No. Gain Loss Net TD Lg Avg	Rushing No. Gain Loss	
Weekly, Garrett 5 24 6 18 0 11 3.6	Carden, Cameron 5 22 2	
Wolcott, Tyson 5 11 1 10 0 4 2.0	Warmbrod, James 1 19 0 Holt, Bryson 1 0 1	
	Curtis, Jared 4 6 10	
Passing C-A-I Yds TD Long Sack Weekly, Garrett 2-3-0 16 0 8 0		ds TD Long Sack
Weekly, Garrett 2-3-0 16 0 8 0	Curtis, Jared 6-10-1 1 TEAM 0-2-0 1	51 0 42 1 0 0 0 0
Receiving No. Yards TD Long Montgomery B 2 16 0 8		TD Long
Montgomery, B. 2 16 0 8	Smith, Donovan262Warmbrod, James248	0 42 0 35
	Satterfield, J. 2 41	0 27
Punting No. Yds Avg Long In20 TB	Punting No. Yds Av	vg Long In20 TB
Williams, L. 2 69 34.5 35 0 1		
Punt Returns No. Yards TD Long	Punt Returns No. Yards	TD Long
Kick Returns No. Yards TD Long	Kick Returns No. Yards	TD Long
Nelson, Reagan 1 8 0 8		
Tackles UA-A Total Sacks TFL	Tackles UA-A Total	Sacks TFL
de Araujo Jorge 2-0 2.0 1.0 1.0	Woodard, Peyton 3-0 3.0	0.0 0.0
Montgomery, B. 2-0 2.0 0.0 0.0	Carden, Cameron 2-0 2.0	0.0 0.0
Weatherford, A. 2-0 2.0 0.0 0.0	Potts, Jaden 1-1 1.5	0.0 0.5
Weekly, Garrett 1-2 2.0 0.0 0.0	Santas, Vasili 1-0 1.0	0.0 0.0
Otr Time Scoring Play		V-H
1st 05:00 FCS - Montgomery, B. 56 yd pass from Weekly, Garrett	(Williams, L. kick), 1-56 0:20	7 - 0
04:48 NCS - Warmbrod, James 95 yd kickoff re		7 - 6
01:27 FCS - Montgomery, B. 17 yd pass from Weekly, Garrett	(Williams, L. kick), 4-21 1:42	14 - 6
2nd 07:08 NCS - Warmbrod, James 27 yd pass from Curtis, Jared		14 - 13
05:24 FCS - Montgomery, B. 4 yd pass from Weekly, Garrett (3rd 09:31 NCS - Holt, Bryson 4 yd run (Martin, Wy		20 - 13 20 - 20
3rd 09:31 NCS - Holt, Bryson 4 yd run (Martin, Wy 06:55 FCS - Wolcott, Tyson 3 yd run (Williams		20 - 20 27 - 20
05:49 FCS - Smiley, Tyler 35 yd interception re		34 - 20
4th 10:54 NCS - Warmbrod, James 19 yd run (Mar		0 - 7



10:54

4th

Quickie Statistics (Final) Friendship Christian vs Nashville Christian (Dec. 1, 2022 at Chattanooga, Tenn.)



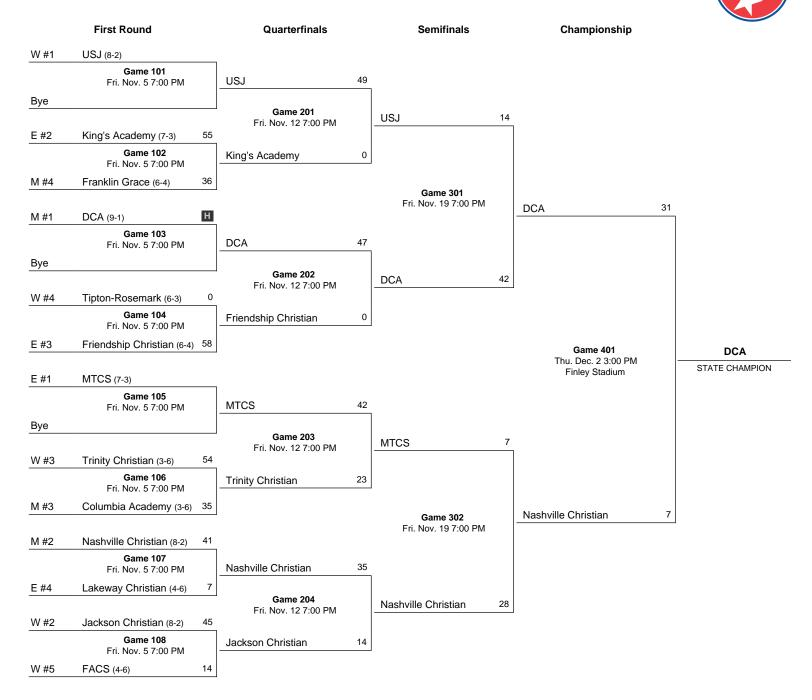
34 - 27

	FCS	NCS
Score	FCS34	<u>NCS</u> 27
FIRST DOWNS	14	15
RUSHES-YARDS (NET)	37-154	33-126
PASSING YDS (NET)	166	195
Passes Att-Comp-Int	16-13-0	23-10-3
TOTAL OFFENSE PLAYS-YARI		56-321
Fumble Returns-Yards	1-8	0-0
Punt Returns-Yards	1-13	2-20
Kickoff Returns-Yards	2-60	4-139
Interception Returns-Yards	3-36	0-0
Punts (Number-Avg)	5-30.6	4-31.5
Fumbles-Lost	0-0	2-1
Penalties-Yards	4-30	2-23
Possession Time	26:30	21:30
Third-Down Conversions	5 of 12	3 of 12
Fourth-Down Conversions	1 of 2	3 of 4
Red-Zone Scores-Chances	3-3	3-5
Friendship Christian	Nashville Christ	ian
-		
Rushing No. Gain Loss Net TD Lg Avg	Rushing	No. Gain Loss Net TD Lg Avg 14 72 3 69 0 22 4.9
Weekly, Garrett1711319940255.5Wolcott, Tyson2063360193.0	Carden, Cameron Curtis, Jared	14 72 3 69 0 22 4.9 12 62 30 32 0 35 2.7
Wolcott, Tysoff 20 05 5 00 1 9 5.0	Warmbrod, James	2 21 0 21 1 19 10.5
	Haywood, Brock	2 5 0 5 0 4 2.5
	haywood, brook	
Passing C-A-I Yds TD Long Sack	Passing	C-A-I Yds TD Long Sack
Weekly, Garrett 13-16-0 166 3 56 1	Curtis, Jared	10-21-3 195 1 42 4
	TEAM	0-2-0 0 0 0 0
Desciving No. Vanda TD Lang	Dessiving	No Varda TD Large
Receiving No. Yards TD Long Montgomery, B. 7 111 3 56	Receiving	No. Yards TD Long
Montgomery, B. 7 111 3 56 Eakes, Chase 2 51 0 47	Warmbrod, James Smith, Donovan	4 83 1 35 3 68 0 42
Anthony, C. 2 7 0 8	Satterfield, J.	2 41 0 27
Wolcott, Tyson 2 -3 0 3	Carden, Cameron	1 3 0 3
Punting No. Yds Avg Long In20 TB	Punting	No. Yds Avg Long In20 TB
Williams, L. 4 141 35.2 40 2 1	Ellis, Jacob	4 126 31.5 42 1 0
TEAM11212.01200		
Punt Returns No. Yards TD Long	Punt Returns	No. Yards TD Long
Punt Returns No. Yards TD Long Anthony, C. 1 13 0 13	Smith, Donovan	No. Yards TD Long 1 8 0 8
Anthony, 6. 1 13 0 13	Robbins, J.	1 12 0 12
Kick Returns No. Yards TD Long	Kick Returns	<u>No. Yards TD Long</u>
Smiley, Tyler 1 52 0 52	Holt, Bryson	2 31 0 20
Nelson, Reagan 1 8 0 8	Smith, Donovan	1 13 0 13
Tackles UA-A Total Sacks TFL	Tacklos	LIA A Total Sacks TEL
Tackles UA-A Total Sacks TFL Eakes, Chase 4-3 5.5 0.0 0.0	Tackles Woodard, Peyton	UA-A Total Sacks TFL 9-0 9.0 0.0 1.0
Weatherford, A. 4-3 5.5 0.0 0.0	Carden, Cameron	6-3 7.5 0.0 1.0
Wolcott, Tyson 4-2 5.0 1.0 1.5	Potts, Jaden	6-2 7.0 1.0 2.5
Weekly, Garrett 3-3 4.5 0.0 0.0	Warmbrod, James	5-1 5.5 0.0 0.0
5.		
Qtr Time Scoring Play	A.000 1 1111 4	V-H
1st 05:00 FCS - Montgomery, B. 56 yd pass from Weekly, Garrett		
04:48 NCS - Warmbrod, James 95 yd kickoff re		
01:27 FCS - Montgomery, B. 17 yd pass from Weekly, Garrett		
2nd 07:08 NCS - Warmbrod, James 27 yd pass from Curtis, Jared 05:24 FCS - Montgomery, B. 4 yd pass from Weekly, Garrett (
3rd 09:31 NCS - Holt, Bryson 4 yd run (Martin, Wy		20 - 13
06:55 FCS - Wolcott, Tyson 3 yd run (Waltin, Wy		20 - 20 - 20 - 20 - 20 - 20 - 20 - 20 -
05:49 FCS - Smiley, Tyler 35 yd interception re		
4th 10:54 NCS - Warmbrod James 19 vd run (Mar		

NCS - Warmbrod, James 19 yd run (Martin, Wyatt kick), 10-94 2:50

2021 Division II Class A State Football Playoffs

November 5 - December 2, 2021



Notes:

All times are local time. If the #2 Middle and #2 West teams meet in the Quarterfinals, the #2 Middle team will host. The higher seeded team will host the Semifinal Round. If two schools are the same seed, in odd-numbered years the top team in each bracket shall be the host team.

Scoring Summary (Final) TSSAA Blue Cross Bowl NASHVILLE CHRISTIAN vs DONELSON CHRISTIAN (Dec 02, 2021 at Chattanooga, TN)

NASHVILLE CHRISTIAN (11-3) vs. DONELSON CHRISTIAN (12-1) Date: Dec 02, 2021 • Site: Chattanooga, TN • Stadium: Finley Stadium Attendance:

Score by Quarters	1	2	3	4	Total
NASHVILLE CHRISTIA	0	0	7	0	7
DONELSON CHRISTIA	0	14	17	0	31

Qtr Time	Scoring Play	V-H
2nd 11:55	DCA - Jones, Ashton 1 yd run (Ducharme, B. kick), 2-6 0:09	0 - 7
06:36	DCA - Jones, Ashton 1 yd run (Ducharme, B. kick), 7-57 3:21	0 - 14
3rd 07:31	DCA - Sneed, Dayton 58 yd pass from Gaines, B. (Ducharme, B. kick), 4-82 2:32	0 - 21
04:19	DCA - Ducharme, B. 21 yd field goal, 5-44 1:07	0 - 24
02:46	NCS - Satterfield, J. 62 yd pass from Morris, Tyler (Crampton, Macy kick), 5-72 1:26	7 - 24
02:33	DCA - Cook, Jacob 91 yd kickoff return (Ducharme, B. kick)	7 - 31

Kickoff time: 3:07 pm • End of Game: 5:43 pm • Total elapsed time: 2:36 Officials: Referee: Charles Lea; Umpire: Bubba Victory; Linesman: Anthony Holbert; Line judge: Bruce Bailey Sr; Back judge: Steven Webb; Field judge: Randy Mullican; Side judge: Robert Springer; Center judge: David Erie ECO; Temperature: 72 • Wind: SW 8 • Weather: Sunny Most Valuable Player: Jacob Cook, DCA

Team Statistics (Final) TSSAA Blue Cross Bowl

NASHVILLE CHRISTIAN vs DONELSON CHRISTIAN (Dec 02, 2021 at Chattanooga, TN)

	NCS	DCA
FIRST DOWNS	12	10
Rushing	5	5
Passing	6	5
Penalty	1	0
NET YARDS RUSHING	101	129
Rushing Attempts	34	31
Average Per Rush	3.0	4.2
Rushing Touchdowns	0	2
Yards Gained Rushing	147	134
Yards Lost Rushing	46	5
NET YARDS PASSING	154	172
Completions-Attempts-Int	11-21-2	8-20-2
Average Per Attempt	7.3	8.6
Average Per Completion	14.0	21.5
Passing Touchdowns	1	1
TOTAL OFFENSE YARDS	255	301
Total offense plays	55	51
Average Gain Per Play	4.6	5.9
Fumbles: Number-Lost	2-1	1-0
Penalties: Number-Yards	7-49	9-67
PUNTS-YARDS	4-161	1-34
Average Yards Per Punt	40.2	34.0
Net Yards Per Punt	40.2	34.0
Inside 20	2	0
50+ Yards	1	0
Touchbacks	0	0
Fair catch	0	0
KICKOFFS-YARDS	2-98	6-303
Average Yards Per Kickoff	49.0	50.5
Net Yards Per Kickoff	-27.0	31.3
Touchbacks	0	1
Fair Catch Yards	0	0
Punt returns: Number-Yards-TD	0-0-0	0-0-0
Average Per Return	0.0	0.0
Kickoff returns: Number-Yds-TD	5-95-0	2-152-1
Average Per Return	19.0	76.0
Interceptions: Number-Yds-TD	2-11-0	2-84-0
Fumble Returns: Number-Yds-TD	0-0-0	0-0-0
Miscellaneous Yards	0	0
Possession Time	23:49	24:11
1st Quarter	5:21	6:39
2nd Quarter	6:06	5:54
3rd Quarter	8:03	3:57
4th Quarter	4:19	7:41
Third-Down Conversions	3 of 11	5 of 12
Fourth-Down Conversions	1 of 4	1 of 3
Red-Zone Scores-Chances	0-1	3-4
Touchdowns	0-1	2-4
Field goals	0-1	1-4
Sacks By: Number-Yards	0-0	4-32
PAT Kicks	1-1	4-4
Field Goals	0-0	1-1
Points off turnovers	0	7

Individual Statistics (Final) TSSAA Blue Cross Bowl NASHVILLE CHRISTIAN vs DONELSON CHRISTIAN (Dec 02, 2021 at Chattanooga, TN)

NASHVILLE CHRISTIAN

DONELSON CHRISTIAN

Rushing No. Gain Loss Net TD Lg Avg	Rushing No. Gain Loss Net TD Lg Avg
Strickland, J. 16 76 4 72 0 27 4.5	Jones, Ashton 28 134 2 132 2 27 4.7
King, Deion 4 29 5 24 0 27 6.0	Magalei, Nathan 1 0 0 0 0 0 0.0
King, Jamal 2 10 0 10 0 9 5.0	TEAM 2 0 3 -3 0 0 -1.5
Morris, Tyler 12 32 37 -5 0 8 -0.4	Totals 31 134 5 129 2 27 4.2
Totals 34 147 46 101 0 27 3.0	
PassingC-A-IYdsTDLongSackMorris, Tyler11-21-21541624	PassingC-A-IYdsTDLongSackGaines, B.8-20-21721580
Morris, Tyler 11-21-2 154 1 62 4 Totals 11-21-2 154 1 62 4	Gaines, B. 8-20-2 172 1 58 0 Totals 8-20-2 172 1 58 0
10tais 11-21-2 154 1 62 4	Totals 6-20-2 172 1 56 0
Receiving No. Yards TD Long	Receiving No. Yards TD Long
Warmbrod, James 3 24 0 19	Sneed, Dayton 4 97 1 58
Strickland, J. 2 32 0 17	Magalei, Nathan 3 60 0 43
Marsh, Jaelyn 2 17 0 13	Booker, Cameron 1 15 0 15
Satterfield, J. 1 62 1 62	Totals 8 172 1 58
Smith, Donovan 1 12 0 12	
McClary, W. 1 7 0 7	
<u>King, Jamal 1 0 0 0</u>	
Totals 11 154 1 62	
Punting No. Yds Avg Long In20 TB	Punting No. Yds Avg Long In20 TB
Humes, Aiden 4 161 40.2 53 2 0	Ducharme, B. 1 34 34.0 34 0 0
Totals 4 161 40.2 53 2 0	Totals 1 34 34.0 34 0 0
Punt Kickoff Intercept	Punt Kickoff Intercept
Returns No Yds Lg No Yds Lg No Yds Lg	Returns No Yds Lg No Yds Lg No Yds Lg
Marsh, Jaelyn 0 0 0 4 89 34 0 0 0	Magalei, Nathan 0 0 0 0 0 0 1 67 67
Robbins, J. 0 0 1 6 0 0 0	Cook, Jacob 0 0 0 1 91 91 0 0 0
Page, Luke 0 0 0 0 0 1 0 0	Sneed, Dayton 0 0 0 1 61 61 1 17 17
Warmbrod, James 0 0 0 0 0 0 1 11 11	Totals 0 0 0 2 152 91 2 84 67
Totals 0 0 5 95 34 2 11 11	10tais 0 0 0 2152 71 2 64 67
Totals0005953421111Field goalsQtrTimeDistResult	
Field goals Qtr Time Dist Result	<u>Field goals Otr Time Dist Result</u> Ducharme, B. 3rd 04:19 21 yards Good
Field goals Qtr Time Dist Result Kickoffs No. Yards Avg TB OB	<u>Field goals Otr Time Dist Result</u> Ducharme, B. 3rd 04:19 21 yards Good <u>Kickoffs No. Yards Avg TB OB</u>
Field goals Qtr Time Dist Result	<u>Field goals Otr Time Dist Result</u> Ducharme, B. 3rd 04:19 21 yards Good
Field goalsQtr Time DistResultKickoffsNo. YardsAvgTBOBMartin, Wyatt29849.000All-purposeRun RcvKRPRIRTotal	Field goalsQtrTimeDistResultDucharme, B.3rd04:1921 yardsGoodKickoffsNo.YardsAvgTBOBDucharme, B.630350.510All-purposeRunRcvKRPRIRTotal
Field goalsQtr Time DistResultKickoffsNo. YardsAvgTBOBMartin, Wyatt29849.000All-purposeRunRcvKRPRIRTotalMarsh, Jaelyn0178900106	Field goalsQtrTimeDistResultDucharme, B.3rd04:1921 yardsGoodKickoffsNo.YardsAvgTBOBDucharme, B.630350.510All-purposeRunRcvKRPRIRTotalSneed, Dayton09761017175
Field goalsQtr TimeDistResultKickoffsNo. YardsAvgTBOBMartin, Wyatt29849.000All-purposeRunRcvKRPRIRTotalMarsh, Jaelyn0178900106Strickland, J.723200104	Field goalsOtrTimeDistResultDucharme, B.3rd04:1921 yardsGoodKickoffsNo.YardsAvgTBOBDucharme, B.630350.510All-purposeRunRcvKRPRIRTotalSneed, Dayton09761017175Jones, Ashton1320000132
Field goalsQtr Time DistResultKickoffsNo. YardsAvgTBOBMartin, Wyatt29849.000All-purposeRunRcvKRPRIRTotalMarsh, Jaelyn0178900106	Field goalsQtrTimeDistResultDucharme, B.3rd04:1921 yardsGoodKickoffsNo.YardsAvgTBOBDucharme, B.630350.510All-purposeRunRcvKRPRIRTotalSneed, Dayton09761017175

FUMBLES: NASHVILLE CHRISTIAN-Morris, Tyler 2-1. DONELSON CHRISTIAN-Jones, Ashton 1-0.

Defensive Statistics (Final) TSSAA Blue Cross Bowl NASHVILLE CHRISTIAN vs DONELSON CHRISTIAN (Dec 02, 2021 at Chattanooga, TN)

# NASHVILLE CHRIST	Solo	Ast	Total S	Sacks-Yds	TFL-Yds	FF I	FR-Yds	Int-Yds	BrUp	Blks	QBH
8 Hamilton, N.	6	1	6.5	-	1.0-2	-	-	-	1	-	-
71 Humes, Aiden	3	6	6.0	-	-	-	-	-	-	-	-
12 Page, Luke	2	3	3.5	-	-	-	-	1-0	-	-	-
52 Humphrey, Alex	2	2	3.0	-	-	-	-	-	-	-	1
20 Page, Logan	2	2	3.0	-	-	-	-	-	1	-	-
9 Smith, Donovan	1	3	2.5	-	-	-	-	-	1	-	-
1 Morris, Tyler	1	2	2.0	-	-	-	-	-	-	-	-
24 Carden, Cameron	0	4	2.0	-	-	-	-	-	-	-	-
66 Bradley, Kevin	0	3	1.5	-	-	-	-	-	-	-	-
3 King, Jamal	1	0	1.0	-	-	-	-	-	-	-	-
43 Andrews, Lawson	1	0	1.0	-	-	-	-	-	-	-	-
15 Satterfield, J.	1	0	1.0	-	-	-	-	-	-	-	-
45 Potts, Jaden	0	2	1.0	-	-	-	-	-	-	-	-
68 Ray, Devin	0	1	0.5	-	-	-	-	-	-	-	-
22 Hoskins, M.	0	1	0.5	-	-	-	-	-	-	-	-
13 Marsh, Jaelyn	0	1	0.5	-	-	-	-	-	-	-	-
50 Kline, Lucas	0	1	0.5	-	-	-	-	-	-	-	-
7 Warmbrod, James	0	0	0.0	-	-	-	-	1-11	-	-	-
Totals	20	32	36.0	0.0-0	1.0-2	0	0-0	2-11	3	0	1
# DONELSON CHRIST	Solo	Ast	Total S	Sacks-Yds	TFL-Yds	FF I	FR-Yds	Int-Yds	BrUp	Blks	OBH
 <u># DONELSON CHRIST</u> 9 Cook, Jacob 		Ast 6		Sacks-Yds	TFL-Yds 1.0-5	FF I	FR-Yds -	Int-Yds -	BrUp 1	Blks	<u>QBH</u>
9 Cook, Jacob	4		7.0	Sacks-Yds - -	TFL-Yds 1.0-5 -	<u>FF</u> - -		Int-Yds - -		Blks -	<u>QBH</u> -
9 Cook, Jacob 18 Harris, Ashton	4 5	6 1	7.0 5.5	-	1.0-5 -	-		Int-Yds - -		Blks - -	<u>QBH</u> - - 1
9 Cook, Jacob 18 Harris, Ashton 58 Forsha, Nolan	4 5 5	6	7.0 5.5 5.5	- - 1.0-9	1.0-5 - 2.0-12	FF - - 1 1	-	-	1	Blks - - -	<u>QBH</u> - - 1
9 Cook, Jacob 18 Harris, Ashton 58 Forsha, Nolan 52 Tolbert, LJ	4 5 5 3	6 1 1 4	7.0 5.5 5.5 5.0	-	1.0-5 - 2.0-12 2.5-20	- - 1		-	1	Blks - - -	<u>QBH</u> - - 1 -
 9 Cook, Jacob 18 Harris, Ashton 58 Forsha, Nolan 52 Tolbert, LJ 33 Russell, Brady 	4 5 3 3	6 1 1 4 2	7.0 5.5 5.5 5.0 4.0	- - 1.0-9 2.5-20	1.0-5 - 2.0-12	- - 1		-	1	BIks - - - -	<u>OBH</u> - - 1 - -
 9 Cook, Jacob 18 Harris, Ashton 58 Forsha, Nolan 52 Tolbert, LJ 33 Russell, Brady 55 Schierling, G. 	4 5 3 3 2	6 1 1 4 2 2	7.0 5.5 5.5 5.0 4.0 3.0	- 1.0-9 2.5-20 -	1.0-5 - 2.0-12 2.5-20 1.0-1 -	- - 1		-	1	BIks	<u>QBH</u> - 1 - - -
 9 Cook, Jacob 18 Harris, Ashton 58 Forsha, Nolan 52 Tolbert, LJ 33 Russell, Brady 55 Schierling, G. 17 Altom, Stephen 	4 5 3 3 2 1	6 1 4 2 2 3	7.0 5.5 5.0 4.0 3.0 2.5	- 1.0-9 2.5-20 -	1.0-5 - 2.0-12 2.5-20	- - 1		- - - - -	1 - - - -	BIks - - - - - - - - -	<u>QBH</u> - - - - - - -
 9 Cook, Jacob 18 Harris, Ashton 58 Forsha, Nolan 52 Tolbert, LJ 33 Russell, Brady 55 Schierling, G. 17 Altom, Stephen 64 Lyles, David 	4 5 3 3 2 1 1	6 1 4 2 2 3 2	7.0 5.5 5.0 4.0 3.0 2.5 2.0	- 1.0-9 2.5-20 -	1.0-5 - 2.0-12 2.5-20 1.0-1 -	- - 1		- - - - - - - - - -	1 - - - -	Blks - - - - - - - - - - - - - - - - - - -	<u>OBH</u> - - 1 - - - - - - - - -
 9 Cook, Jacob 18 Harris, Ashton 58 Forsha, Nolan 52 Tolbert, LJ 33 Russell, Brady 55 Schierling, G. 17 Altom, Stephen 64 Lyles, David 7 Magalei, Nathan 	4 5 3 3 2 1 1 1	6 1 4 2 2 3 2 1	7.0 5.5 5.0 4.0 3.0 2.5 2.0 1.5	- 1.0-9 2.5-20 - - - -	1.0-5 - 2.0-12 2.5-20 1.0-1 - 1.0-5 -	- - 1		- - - - -	1 - - - - -	BIks - - - - - - - - - - - - - - - - - - -	<u>OBH</u> - 1 - - - - - - - - - - - - - - - - -
 9 Cook, Jacob 18 Harris, Ashton 58 Forsha, Nolan 52 Tolbert, LJ 33 Russell, Brady 55 Schierling, G. 17 Altom, Stephen 64 Lyles, David 7 Magalei, Nathan 28 Sims, Joseph 	4 5 3 3 2 1 1	6 1 4 2 2 3 2 1 1	7.0 5.5 5.0 4.0 3.0 2.5 2.0 1.5 1.5	- 1.0-9 2.5-20 - - - -	1.0-5 - 2.0-12 2.5-20 1.0-1 - 1.0-5 -	- - 1		- - - - - - - - - -	1 - - - - -	Blks - - - - - - - - - - - - - - - - - - -	<u>OBH</u> - 1 - - - - - - - - - - - - - - - - -
 9 Cook, Jacob 18 Harris, Ashton 58 Forsha, Nolan 52 Tolbert, LJ 33 Russell, Brady 55 Schierling, G. 17 Altom, Stephen 64 Lyles, David 7 Magalei, Nathan 28 Sims, Joseph 12 Gaines, B. 	4 5 3 3 2 1 1 1 1 1	6 1 4 2 2 3 2 1 1 0	$7.0 \\ 5.5 \\ 5.0 \\ 4.0 \\ 3.0 \\ 2.5 \\ 2.0 \\ 1.5 \\ 1.5 \\ 1.0 \\ $	- 1.0-9 2.5-20 - - - -	1.0-5 - 2.0-12 2.5-20 1.0-1 - 1.0-5 -	- - 1		- - - - - - - - - -	1 - - - - -	Blks - - - - - - - - - - - - - - - - - - -	<u>OBH</u> - 1 - - - - - - - - - - - - - - - - -
 9 Cook, Jacob 18 Harris, Ashton 58 Forsha, Nolan 52 Tolbert, LJ 33 Russell, Brady 55 Schierling, G. 17 Altom, Stephen 64 Lyles, David 7 Magalei, Nathan 28 Sims, Joseph 12 Gaines, B. 22 Hackett, Conner 	4 5 3 3 2 1 1 1 1 1 1 1 1	6 1 4 2 2 3 2 1 1	7.0 5.5 5.0 4.0 3.0 2.5 2.0 1.5 1.5	- 1.0-9 2.5-20 - - - -	1.0-5 - 2.0-12 2.5-20 1.0-1 - 1.0-5 -	- - 1		- - - - - - - - - -	1 - - - - -	Blks - - - - - - - - - - - - - - - - - - -	OBH - - - - - - - - - - - - - - - - - - -
 9 Cook, Jacob 18 Harris, Ashton 58 Forsha, Nolan 52 Tolbert, LJ 33 Russell, Brady 55 Schierling, G. 17 Altom, Stephen 64 Lyles, David 7 Magalei, Nathan 28 Sims, Joseph 12 Gaines, B. 22 Hackett, Conner 54 Francis, Aidan 	4 5 3 2 1 1 1 1 1 1 1 1 1	6 1 4 2 2 3 2 1 1 0 0 0	$\begin{array}{c} 7.0\\ 5.5\\ 5.5\\ 5.0\\ 4.0\\ 3.0\\ 2.5\\ 2.0\\ 1.5\\ 1.5\\ 1.0\\ 1.0\\ 1.0\\ 1.0\end{array}$	- 1.0-9 2.5-20 - - - - - - - - - - - - - - - - -	1.0-5 - 2.0-12 2.5-20 1.0-1 - 1.0-5 -	- - 1		- - - - - - - - - -	1 - - - - -	Blks - - - - - - - - - - - - - - - - - - -	OBH - - - - - - - - - - - - - - - - - - -
 9 Cook, Jacob 18 Harris, Ashton 58 Forsha, Nolan 52 Tolbert, LJ 33 Russell, Brady 55 Schierling, G. 17 Altom, Stephen 64 Lyles, David 7 Magalei, Nathan 28 Sims, Joseph 12 Gaines, B. 22 Hackett, Conner 54 Francis, Aidan 63 Barnett, G. 	4 5 3 2 1 1 1 1 1 1 1 1 0	6 1 4 2 2 3 2 1 1 0 0	$\begin{array}{c} 7.0 \\ 5.5 \\ 5.5 \\ 5.0 \\ 4.0 \\ 3.0 \\ 2.5 \\ 2.0 \\ 1.5 \\ 1.5 \\ 1.0 \\ 1.0 \\ 1.0 \\ 1.0 \\ 1.0 \end{array}$	- 1.0-9 2.5-20 - - - - - - - - - - - - - - - - -	1.0-5 - 2.0-12 2.5-20 1.0-1 - 1.0-5 -	- - 1		- - - - - - - - - -		Blks 	OBH - - 1 - - - - - - - - - - - - - - - -
 9 Cook, Jacob 18 Harris, Ashton 58 Forsha, Nolan 52 Tolbert, LJ 33 Russell, Brady 55 Schierling, G. 17 Altom, Stephen 64 Lyles, David 7 Magalei, Nathan 28 Sims, Joseph 12 Gaines, B. 22 Hackett, Conner 54 Francis, Aidan 63 Barnett, G. 19 Sneed, Dayton 	4 5 3 2 1 1 1 1 1 1 1 1 0 0	6 1 4 2 2 3 2 1 1 0 0 0 2	$\begin{array}{c} 7.0\\ 5.5\\ 5.5\\ 5.0\\ 4.0\\ 3.0\\ 2.5\\ 2.0\\ 1.5\\ 1.5\\ 1.0\\ 1.0\\ 1.0\\ 1.0\\ 0.5\end{array}$	- 1.0-9 2.5-20 - - - - - - - - - - - - - - - - - -	1.0-5 - 2.0-12 2.5-20 1.0-1 - 1.0-5 -	- - 1		- - - - - - 1-67 - - - - - - - - - - - - - - - - - -	1 - - - - -	Blks 	OBH - - 1 - - - - - - - - - - - - - - - -
 9 Cook, Jacob 18 Harris, Ashton 58 Forsha, Nolan 52 Tolbert, LJ 33 Russell, Brady 55 Schierling, G. 17 Altom, Stephen 64 Lyles, David 7 Magalei, Nathan 28 Sims, Joseph 12 Gaines, B. 22 Hackett, Conner 54 Francis, Aidan 63 Barnett, G. 	4 5 3 2 1 1 1 1 1 1 1 1 0	6 1 4 2 2 3 2 1 1 0 0 0 2 1	$\begin{array}{c} 7.0 \\ 5.5 \\ 5.5 \\ 5.0 \\ 4.0 \\ 3.0 \\ 2.5 \\ 2.0 \\ 1.5 \\ 1.5 \\ 1.0 \\ 1.0 \\ 1.0 \\ 1.0 \\ 1.0 \end{array}$	- 1.0-9 2.5-20 - - - - - - - - - - - - - - - - - -	1.0-5 - 2.0-12 2.5-20 1.0-1 - 1.0-5 -	- - 1		- - - - - - 1-67 - - - - - - - - - - - - - - - - - -	1 - - - - - - - - - - - - - - - - - - -	Blks 	OBH - - - - - - - - - - - - - - - - - - -

Drive Chart (By Team) (Final) TSSAA Blue Cross Bowl NASHVILLE CHRISTIAN vs DONELSON CHRISTIAN (Dec 02, 2021 at Chattanooga, TN)

			Drive	Starte	d		Drive	e Ended		Сс	nsum	ied
Team	Qtr	Spot	Time	Obta	ained	Spot	Time	How lost			Yds	TOP
NCS	1st	N11	08:09	Interception		N47	04:33	Punt		6 -	36	3:36
NCS		N49	01:49		rception	D37	00:04	Intercepti	on	4 -		1:45
NCS	2nd	N20	11:55	Kick		N27	09:57	Punt			7	1:58
NCS		N27	06:23	Kick		N22	04:14	Punt		3 -	(5)	2:09
NCS		N24	02:47	Pun		D46	01:01	Intercepti	on	6 -	30	1:46
NCS	3rd	N33	11:55	Kick	off	N29	10:03	Punt			(4)	1:52
NCS		N20	07:21	Kick		N48	05:26	Downs		6 -		1:55
NCS		N28	04:12	Kick		D00	02:46	*TOUCHD0	DWN		72	1:26
NCS		N34	02:26	Kick	off	D40	00:05	Downs		7 -	26	2:21
NCS	4th	N42	09:05	Dov	/ns	N40	07:17	Downs		4 -	(2)	1:48
NCS		N35	03:01	Dov	/ns	D27	00:30	Fumble		8 -	38	2:31 .
				1st	2nd	3rd	4th	n 1st	2nd	b		
NAS	HVILL	<u>E CHR</u>		Qtr	Qtr	Qtr	Qtr		Hal		Total	
Time	e of pos	ssessio	n (05:21	06:06	08:0	3 04:1	9 11:27	12:2		23:49	
		onvers		0-1	1-3	2-5			2-7		3-11	
Aver	age fie	eld posi	tion	N30	N23	N28	N38	3 N26	N32	2	N29	
4th d	down c	onvers	ions	0-0	0-0	0-2	1-2	2 0-0	1-4	ļ	1-4	
			Drivo	Starte	А		Driv	e Ended		C	nsum	od
Toom	Qtr	Spot				Spot	Time	How lost			Yds	TOP
<u>Team</u> DCA	1st	N26	Time 12:00	Kick	ained	N10	08:09	Intercepti	00			3:51.
DCA	151	D11	04:33	Pun		D38	01:49	Intercepti				2:44
DCA		N06	04:33		rception	N00	11:55	*TOUCHD		2 -	6	0:09.
DCA	2nd	D43	00:04	Pun		NOO	06:36	*TOUCHDO		7 -		3:21.
DCA	ZHU	D43 D42	09.57	Pun		D42	02:47	Punt		3 -		3.21. 1:27
DCA		D42 D35	01:01		rception	D42 D39	02:47	End of hal	f	3 -		1:01
DCA	3rd	D35 D18	10:03	Pun		N00	07:31	*TOUCHDO		4 -	4	2:32
DCA	Siu	N48	05:26	Dov		N04	07:31	*FIELD GC		4 - 5 -		1:07.
DCA		N00	03.20	Kick		N04	04:19	*TOUCHDO		0 -	44 0	0:00
DCA		D40	02:33	Dov		N42	02:33	Downs		7 -		3:00
DCA	4th	N40	00.05	Dow		N35	09.05	Downs		7 -	5	4:16
	4111								£			
DCA		D27	00:30	Fum	elai	D26	00:00	End of hal	I	1 -	(1)	0:30
				1.0+	and	2rd	4+6	1.ct	200	4		
				1st	2nd	3rd			2no		Totol	
		N CHR		<u>Qtr</u> 06: 39	<u>Qtr</u> 05:54	<u>Qtr</u> 03:5			Hal		Total	
		ssessio onvers		3-4 39					11:3		24:11 5-12	
		eld posi		3-4 N41	0-3 D40	0-1 N48	2-4 D43		2-5 D49		5-12 D49	

4th down conversions

0-0

1-1

0-0

0-2

1-1

0-2

1-3

Drive Chart (By Quarter) (Final) TSSAA Blue Cross Bowl NASHVILLE CHRISTIAN vs DONELSON CHRISTIAN (Dec 02, 2021 at Chattanooga, TN)

			Drive S		Driv	Consum	ned		
Team	Qtr	Spot	Time	Obtained	Spot	Time	How lost	PI - Yds	TOP
DCA	1st	N26	12:00	Kickoff	N10	08:09	Interception	6 - 16	3:51.
NCS		N11	08:09	Interception	N47	04:33	Punt	6 - 36	3:36
DCA		D11	04:33	Punt	D38	01:49	Interception	7 - 27	2:44
NCS		N49	01:49	Interception	D37	00:04	Interception	4 - 14	1:45
DCA		N06	00:04	Interception	NOO	11:55	*TOUCHDOWN	2 - 6	0:09.
NCS	2nd	N20	11:55	Kickoff	N27	09:57	Punt	3 - 7	1:58
DCA		D43	09:57	Punt	NOO	06:36	*TOUCHDOWN	7 - 57	3:21 .
NCS		N27	06:23	Kickoff	N22	04:14	Punt	3 - (5)	2:09
DCA		D42	04:14	Punt	D42	02:47	Punt	3 - 0	1:27
NCS		N24	02:47	Punt	D46	01:01	Interception	6 - 30	1:46
DCA		D35	01:01	Interception	D39	00:00	End of half	3 - 4	1:01
NCS	3rd	N33	11:55	Kickoff	N29	10:03	Punt	3 - (4)	1:52
DCA		D18	10:03	Punt	NOO	07:31	*TOUCHDOWN	4 - 82	2:32
NCS		N20	07:21	Kickoff	N48	05:26	Downs	6 - 28	1:55
DCA		N48	05:26	Downs	N04	04:19	*FIELD GOAL	5 - 44	1:07 .
NCS		N28	04:12	Kickoff	D00	02:46	*TOUCHDOWN	5 - 72	1:26
DCA		NOO	02:33	Kickoff	NOO	02:33	*TOUCHDOWN	0 - 0	0:00
NCS		N34	02:26	Kickoff	D40	00:05	Downs	7 - 26	2:21
DCA		D40	00:05	Downs	N42	09:05	Downs	7 - 18	3:00
NCS	4th	N42	09:05	Downs	N40	07:17	Downs	4 - (2)	1:48
DCA		N40	07:17	Downs	N35	03:01	Downs	7 - 5	4:16
NCS		N35	03:01	Downs	D27	00:30	Fumble	8 - 38	2:31.
DCA		D27	00:30	Fumble	D26	00:00	End of half	1 - (1)	0:30

Play-by-Play Summary (1st quarter)

NASHVILLE CHRISTIAN vs DONELSON CHRISTIAN (Dec 02, 2021 at Chattanooga, TN)

Captains: NCS 1, 2;	DCA 54, 55, 7	
NCS wins toss and d	lefers choice to 2nd half; DCA will receive	
	Martin, Wyatt kickoff 47 yards to the DCA13, Sneed, Dayton return 61 yards to the NCS26	
	(Andrews, Lawson).	
1-10 NCS 26		
2-5 NCS 21		
3-4 NCS 20	5	R1
1-G NCS 03		
2-G NCS 05		
2-G NCS 05	5	
2-G NCS 10		
3-G NCS 10		
	yards to the NCS11 (Gaines, B.).	
	6 plays, 16 yards, 3:51	
	TIAN drive start at 08:09.	
1-10 NCS 11	Strickland, J. rush for 9 yards to the NCS20 (Harris, Ashton).	5.4
2-1 NCS 20	Strickland, J. rush for 7 yards to the NCS27, 1ST DOWN NCS (Lyles, David).	R1
1-10 NCS 27	Strickland, J. rush for 27 yards to the DCA46, 1ST DOWN NCS (Cook, Jacob).	R2
1-10 DCA 46	PENALTY NCS delay of game (Morris, Tyler) 5 yards to the NCS49.	
1-15 NCS 49	Morris, Tyler pass incomplete to Satterfield, J. (Sneed, Dayton).	
2-15 NCS 49	Timeout NASHVILLE CHRISTIAN, clock 05:48.	
2-15 NCS 49	Strickland, J. rush for loss of 4 yards to the NCS45 (Russell, Brady), PENALTY NCS	
	holding (Flowers, R.) 10 yards to the NCS39, NO PLAY.	
2-25 NCS 39 3-25 NCS 39	Morris, Tyler pass incomplete to Smith, Donovan (Sneed, Dayton). PENALTY NCS delay of game (Morris, Tyler) 5 yards to the NCS34.	
3-30 NCS 34		
4-17 NCS 47	Morris, Tyler pass complete to Marsh, Jaelyn for 13 yards to the NCS47. Humes, Aiden punt 42 yards to the DCA11, out-of-bounds.	
4-17 NC3 47		
	<i>6 plays, 36 yards, 3:36</i> TIAN drive start at 04:33.	
1-10 DCA 11		
2-9 DCA 12		
3-9 DCA 12		P2
5-7 DOA 12	out-of-bounds (Hamilton, N.).	12
1-10 DCA 27		
2-10 DCA 27		
2-15 DCA 22	5	
	(Satterfield, J.).	
3-2 DCA 35		R3
	Tolbert, LJ at DCA38, 1ST DOWN DCA.	
1-10 DCA 38		
	NCS49.	
	7 plays, 27 yards, 2:44	
NASHVILLE CHRIS	TIAN drive start at 01:49.	
1-10 NCS 49	King, Jamal rush for 9 yards to the DCA42 (Magalei, Nathan).	
2-1 DCA 42	Strickland, J. rush for 15 yards to the DCA27, 1ST DOWN NCS, clock 01:03, PENALTY NCS	R3
	holding (Warmbrod, James) 10 yards to the DCA37.	
1-20 DCA 37	1st and 10.	
1-10 DCA 37	Strickland, J. rush for no gain to the DCA37 (Barnett, G.;Lyles, David).	
2-10 DCA 37	Morris, Tyler pass intercepted by Magalei, Nathan at the DCA27, Magalei, Nathan return 67	
	yards to the NCS6 (King, Jamal).	
	4 plays, 14 yards, 1:45	
DONELSON CHRIS	TIAN drive start at 00:04.	

 1-G
 NCS 06
 Jones, Ashton rush for 5 yards to the NCS1, out-of-bounds (Hamilton, N.; Hoskins, M.)

 END OF 1st QUARTER: DONELSON CHRISTIAN 0, NASHVILLE CHRISTIAN 0

		Time		1st D	owns	5	Conve	rsions			
Quarter Summary	Score	Poss	R	Р	Х	Т	3rd	4th	Rushing	Passing	Penalties
NASHVILLE CHRISTI	•	05:21	3	0	0	3	0-1	0-0	6-67	1-4-1-13	4-30
DONELSON CHRISTI	0	06:39	2	1	0	3	3-4	0-0	8-30	2-6-2-28	2-10

Quickie Statistics (1st quarter) NASHVILLE CHRISTIAN vs DONELSON CHRISTIAN (Dec 02, 2021 at Chattanooga, TN)

	NCS	DCA
Score	0	0
FIRST DOWNS	3	3
RUSHES-YARDS (NET)	6-67	8-30
PASSING YDS (NET)	13	28
Passes Att-Comp-Int	4-1-1	6-2-2
TOTAL OFFENSE PLAYS-YARDS	10-80	14-58
Fumble Returns-Yards	0-0	0-0
Punt Returns-Yards	0-0	0-0
Kickoff Returns-Yards	0-0	1-61
Interception Returns-Yards	2-11	1-67
Punts (Number-Avg)	1-42.0	0-0.0
Fumbles-Lost	0-0	1-0
Penalties-Yards	4-30	2-10
Possession Time	05:21	06:39
Third-Down Conversions	0 of 1	3 of 4
Fourth-Down Conversions	0 of 0	0 of 0

NASHVILLE CHRISTIAN

Rushing	No. Gain Loss Net TD Lg Avg
Strickland, J.	5 58 0 58 0 27 11.6
King, Jamal	1 9 0 9 0 9 9.0
Passing	<u>C-A-I Yds TD Long Sack</u> 1-4-1 13 0 13 0
Morris, Tyler	1-4-1 13 0 13 0
Receiving	No. Yards TD Long
Marsh, Jaelyn	1 13 0 13
Punting	No. Yds Avg Long In20 TB 1 42 42.0 42 1 0
Humes, Aiden	1 42 42.0 42 1 0
Punt Returns	<u>No. Yards TD Long</u>
Kick Returns	No. Yards TD Long
Tackles	UA-A Total Sacks TFL
Hamilton, N.	2-1 2.5 0.0 1.0
King, Jamal	1-0 1.0 0.0 0.0
Andrews, Lawson	1-0 1.0 0.0 0.0
Page, Luke	1-0 1.0 0.0 0.0

DONELSON CHRISTIAN

Rushing		ain Los		TD		vg
Jones, Ashton Magalei, Nathan	7 1		230 000	-		4.3 0.0
Magaici, Nathan		0 (5 0	0	0	0.0
Passing	<u>C-A</u> 2-6-	-I Y		D Lor		<u>ack</u>
Gaines, B.	2-6-	-2	28	0 1	15	0
Receiving	No.	Yards	TD	Long		
Booker, Cameron	1	15	0	15		
Magalei, Nathan	1	13	0	13		
Punting	No.	Yds A	vg La	ong I	n20	TB
Punt Returns	No. `	Yards	TD	Long		
Kick Returns	No. `	Yards	TD	Long		
Sneed, Dayton	1	61	0	61		
Tackles	UA-A	Total	Sacl	<s< td=""><td>TFL</td><td></td></s<>	TFL	
Lyles, David	1-1	1.5	0	.0	0.0	
Gaines, B.	1-0	1.0	0	.0	0.0	
	1-0	1.0	0	.0	0.0	
Magalei, Nathan Cook, Jacob	1-0	1.0	-	.0	0.0	

Play-by-Play Summary (2nd quarter) NASHVILLE CHRISTIAN vs DONELSON CHRISTIAN (Dec 02, 2021 at Chattanooga, TN)

2-G NCS 01 2-G NCS 01	Start of 2nd quarter, clock 12:00. Jones, Ashton rush for 1 yard to the NCS0, TOUCHDOWN, clock 11:55. Ducharma, B. kick attempt good	
1-G NCS 03	Ducharme, B. kick attempt good. DONELSON CHRISTIAN 7, NASHVILLE CHRISTIAN 0	
	2 plays, 6 yards, 0:09	
1-10 NCS 20	Ducharme, B. kickoff 60 yards to the NCS0, touchback. FLAN drive start at 11:55. Strickland, J. rush for no gain to the NCS20 (Cook, Jacob;Tolbert, LJ).	
2-10 NCS 20 3-2 NCS 28 4-3 NCS 27	Strickland, J. rush for 8 yards to the NCS28 (Harris, Ashton). Strickland, J. rush for loss of 1 yard to the NCS27 (Russell, Brady). Humes, Aiden punt 30 yards to the DCA43, out-of-bounds. <i>3 plays, 7 yards, 1:58</i>	
DONELSON CHRIST	TAN drive start at 09:57.	
1-10 DCA 43	Gaines, B. pass complete to Sneed, Dayton for 17 yards to the NCS40, 1ST DOWN DCA, out-of-bounds (Hamilton, N.).	P4
1-10 NCS 40	Jones, Ashton rush for 6 yards to the NCS34 (Hamilton, N.).	
2-4 NCS 34	Jones, Ashton rush for 27 yards to the NCS7, 1ST DOWN DCA (Smith, Donovan; Potts, Jaden), PENALTY NCS illegal block (Carden, Cameron) 4 yards to the NCS3.	R5
1-G NCS 03	1st and 3.	
1-G NCS 03 2-G NCS 02	Jones, Ashton rush for 1 yard to the NCS2 (Humes, Aiden; Kline, Lucas). Timeout DONELSON CHRISTIAN, clock 07:46.	
2-G NCS 02	· · · · · · · · · · · · · · · · · · ·	
3-G NCS 01 4-G NCS 01	Jones, Ashton rush for no gain to the NCS1 (Carden, Cameron;Bradley, Kevin). Jones, Ashton rush for 1 yard to the NCS0, TOUCHDOWN, clock 06:36.	
1-G NCS 03	Ducharme, B. kick attempt good.	
	DONELSON CHRISTIAN 14, NASHVILLE CHRISTIAN 0	
	7 plays, 57 yards, 5:43	
	Ducharme, B. kickoff 57 yards to the NCS3, Marsh, Jaelyn return 34 yards to the NCS37, clock 06:23, PENALTY NCS holding (McClary, W.) 10 yards to the NCS27, 1st and 10, NCS	
1-10 NCS 27	ball on NCS27. Morris, Tyler pass complete to King, Jamal for no gain to the NCS27 (Cook, Jacob).	
2-10 NCS 27	PENALTY NCS substitution infraction 5 yards to the NCS22.	
2-15 NCS 22 3-15 NCS 22	Morris, Tyler pass incomplete to Warmbrod, James. Strickland, J. rush for no gain to the NCS22 (Barnett, G.; Sims, Joseph).	
4-15 NCS 22	Humes, Aiden punt 36 yards to the DCA42, downed. <i>3 plays, minus 5 yards, 2:22</i>	
DONELSON CHRIST	TAN drive start at 04:14.	
1-10 DCA 42	Jones, Ashton rush for 6 yards to the DCA48 (Humphrey, Alex), PENALTY DCA holding (Lyles, David) 12 yards to the DCA30, NO PLAY.	
1-22 DCA 30	Gaines, B. pass incomplete to Sneed, Dayton (Page, Logan).	
2-22 DCA 30	Gaines, B. pass complete to Sneed, Dayton for 12 yards to the DCA42 (Hamilton, N.).	
3-10 DCA 42		
4-10 DCA 42	Ducharme, B. punt 34 yards to the NCS24, out-of-bounds. <i>3 plays, 0 yards, 1:27</i>	
1-10 NCS 24	FIAN drive start at 02:47. Strickland, J. rush for no gain to the NCS24 (Francis, Aidan).	
2-10 NCS 24	Morris, Tyler pass incomplete to Strickland, J	
3-10 NCS 24	Morris, Tyler pass complete to Smith, Donovan for 12 yards to the NCS36, 1ST DOWN NCS, out-of-bounds.	P4
1-10 NCS 36	Morris, Tyler rush for 1 yard to the NCS37 (Tolbert, LJ).	
2-9 NCS 37	Morris, Tyler pass complete to Strickland, J. for 17 yards to the DCA46, 1ST DOWN NCS (Cook, Jacob; Harris, Ashton).	P5
1-10 DCA 46	Morris, Tyler pass intercepted by Sneed, Dayton at the DCA18, Sneed, Dayton return 17 yards to the DCA35 (Ray, Devin; Marsh, Jaelyn).	
	<i>6 plays, 30 yards, 1:46</i> TAN drive start at 01:01.	
1-10 DCA 35	Jones, Ashton rush for 6 yards to the DCA41, out-of-bounds (Carden, Cameron; Humphrey, Alex), PENALTY DCA illegal shift 5 yards to the DCA30, NO PLAY.	
1-15 DCA 30 2-10 DCA 35	Jones, Ashton rush for 5 yards to the DCA35 (Humes, Aiden). Timeout NASHVILLE CHRISTIAN, clock 00:34.	
2-10 DCA 35	Jones, Ashton rush for 6 yards to the DCA41 (Page, Logan).	
3-4 DCA 41	Timeout NASHVILLE CHRISTIAN, clock 00:13.	
3-4 DCA 41	TEAM rush for loss of 2 yards to the DCA39. End of half, clock 00:00.	
	3 plays, 4 yards, 1:01	
	END OF 2nd QUARTER: DONELSON CHRISTIAN 14, NASHVILLE CHRISTIAN 0	

Play-by-Play Summary (2nd quarter) NASHVILLE CHRISTIAN vs DONELSON CHRISTIAN (Dec 02, 2021 at Chattanooga, TN)

		Time		1st D	owns	5	Convers	sions			
Quarter Summary	Score	Poss	R	Р	Х	Т	3rd	4th	Rushing	Passing	Penalties
NASHVILLE CHRISTI	0	03:44	0	2	0	2	1-3	0-0	6-8	3-6-1-29	3-19
DONELSON CHRISTI	14	08:16	1	1	0	2	0-3	1-1	10-46	2-4-0-29	2-17

Quickie Statistics (Halftime) NASHVILLE CHRISTIAN vs DONELSON CHRISTIAN (Dec 02, 2021 at Chattanooga, TN)

	NCS	DCA
Score	0	14
FIRST DOWNS	5	5
RUSHES-YARDS (NET)	12-75	18-76
PASSING YDS (NET)	42	57
Passes Att-Comp-Int	10-4-2	10-4-2
TOTAL OFFENSE PLAYS-YARDS	22-117	28-133
Fumble Returns-Yards	0-0	0-0
Punt Returns-Yards	0-0	0-0
Kickoff Returns-Yards	1-34	1-61
Interception Returns-Yards	2-11	2-84
Punts (Number-Avg)	3-36.0	1-34.0
Fumbles-Lost	0-0	1-0
Penalties-Yards	7-49	4-27
Possession Time	09:05	14:55
Third-Down Conversions	1 of 4	3 of 7
Fourth-Down Conversions	0 of 0	1 of 1

DONELSON CHRISTIAN

NASHVILLE CHRISTIAN

Rushing Strickland, J. King, Jamal Morris, Tyler	No. Gain Loss Net TD Lg Avg 10 66 1 65 0 27 6.5 1 9 0 9 0 9 9.0 1 1 0 1 0 1 1.0	RushingNo. GJones, Ashton16Magalei, Nathan1TEAM1	Sain Loss Net TD 80 2 78 2 0 0 0 0 0 2 -2 0	27 4.9 0 0.0			
<u>Passing</u> Morris, Tyler	C-A-IYdsTDLongSack4-10-2420170	PassingC-AGaines, B.4-1	A-I Yds TD Lo 0-2 57 0	ong Sack 17 0			
<u>Receiving</u> Strickland, J. Marsh, Jaelyn Smith, Donovan King, Jamal	No. YardsTDLong1170171130131120121000	ReceivingNo.Sneed, Dayton2Booker, Cameron1Magalei, Nathan1	Yards TD Long 29 0 1 15 0 1 13 0 1	7 5			
<u>Punting</u> Humes, Aiden	No. Yds Avg Long In20 TB 3 108 36.0 42 1 0	PuntingNo.Ducharme, B.1	Yds Avg Long 34 34.0 34	<u>In20 TB</u> 0 0			
Punt Returns	No. Yards TD Long	Punt Returns No.	Yards TD Long	3			
Kick Returns Marsh, Jaelyn	No. Yards TD Long 1 34 0 34	Kick ReturnsNo.Sneed, Dayton1	Yards TD Long 61 0 6	<u>_</u>			
<u>Tackles</u> Hamilton, N. Humes, Aiden Page, Logan Humphrey, Alex	UA-ATotalSacksTFL5-15.50.01.01-43.00.00.02-02.00.00.01-01.00.00.0	TacklesUA-ACook, Jacob2-2Harris, Ashton2-1Tolbert, LJ1-1Lyles, David1-1	A Total Sacks 3.0 0.0 2.5 0.0 1.5 0.0 1.5 0.0	TFL 0.0 0.0 0.0 0.0			
<u>Qtr</u> Time 2nd 11:55 06:36	Scoring Play DCA - Jones, Ashton 1 yd run (Ducharm DCA - Jones, Ashton 1 yd run (Ducharm			V-H 0 - 7 0 - 14			

Play-by-Play Summary (3rd quarter) NASHVILLE CHRISTIAN vs DONELSON CHRISTIAN (Dec 02, 2021 at Chattanooga, TN)

	Start of 3rd quarter, clock 12:00.	
4-6 DCA 39	DCA ball on DCA40. Ducharme, B. kickoff 50 yards to the NCS10, Marsh, Jaelyn return 23 yards to the NCS33	
	(Hackett, Conner).	
1-10 NCS 33	TLAN drive start at 11:55. Strickland, J. rush for 1 yard to the NCS34 (Cook, Jacob;Altom, Stephen).	
2-9 NCS 34	Strickland, J. rush for 4 yards to the NCS38 (Schierling, G.).	
3-5 NCS 38	Morris, Tyler sacked for loss of 9 yards to the NCS29 (Forsha, Nolan).	
4-14 NCS 29	Humes, Aiden punt 53 yards to the DCA18, out-of-bounds.	
DONELSON CHRIST	<i>3 plays, minus 4 yards, 1:52</i> FIAN drive start at 10:03.	
1-10 DCA 18	Gaines, B. pass complete to Magalei, Nathan for 4 yards to the DCA22 (Smith,	
	Donovan; Page, Luke).	R6
2-6 DCA 22	Jones, Ashton rush for 22 yards to the DCA44, 1ST DOWN DCA, out-of-bounds (Morris, Tyler; Smith, Donovan).	KO
1-10 DCA 44		
2-7 DCA 47		
2-12 DCA 42	Gaines, B. pass complete to Sneed, Dayton for 58 yards to the NCS0, 1ST DOWN DCA, TOUCHDOWN, clock 07:31.	P7
1-G NCS 03		
	DONELSON CHRISTIAN 21, NASHVILLE CHRISTIAN 0	
	4 plays, 82 yards, 2:42	
	Ducharme, B. kickoff 44 yards to the NCS16, Marsh, Jaelyn return 4 yards to the NCS20 (Gober, Wesley; Cook, Jacob).	
NASHVILLE CHRIS	TIAN drive start at 07:21.	
1-10 NCS 20	Morris, Tyler pass complete to McClary, W. for 7 yards to the NCS27, out-of-bounds	
	(Harris, Ashton).	5.4
2-3 NCS 27 1-10 DCA 46	King, Deion rush for 27 yards to the DCA46, 1ST DOWN NCS, out-of-bounds (Harris, Ashton). Timeout DONELSON CHRISTIAN, clock 07:02.	R6
1-10 DCA 46	PENALTY DCA encroachment 5 yards to the DCA41.	
1-5 DCA 41	King, Deion rush for no gain to the DCA41 (Forsha, Nolan; Cook, Jacob).	
2-5 DCA 41	Timeout NASHVILLE CHRISTIAN, clock 06:21.	
2-5 DCA 41 3-10 DCA 46	Morris, Tyler rush for loss of 5 yards to the DCA46 (Altom, Stephen).	
4-10 DCA 46	Morris, Tyler pass incomplete to Strickland, J Morris, Tyler sacked for loss of 6 yards to the NCS48 (Tolbert, LJ; Hyatt, Luke).	
	6 plays, 28 yards, 1:55	
	FIAN drive start at 05:26.	
1-10 NCS 48 1-15 DCA 47	5 6 7 5	P8
1-13 DOA 47	out-of-bounds (Morris, Tyler).	10
1-G NCS 10	Jones, Ashton rush for 6 yards to the NCS4 (Carden, Cameron; Humes, Aiden).	
2-G NCS 04		
3-G NCS 04 4-G NCS 04		
4 0 1103 04	DONELSON CHRISTIAN 24, NASHVILLE CHRISTIAN 0	
	5 plays, 44 yards, 1:14	
	Ducharme, B. kickoff 38 yards to the NCS22, Robbins, J. return 6 yards to the NCS28 (Sims, Joseph).	
NASHVILLE CHRIS	TIAN drive start at 04:12.	
1-10 NCS 28	Morris, Tyler rush for 5 yards to the NCS33, out-of-bounds (Russell, Brady).	
2-5 NCS 33	Morris, Tyler pass incomplete to Satterfield, J., QB hurry by Forsha, Nolan.	
3-5 NCS 33	Morris, Tyler rush for 4 yards to the NCS37, fumble forced by Forsha, Nolan, fumble by Morris, Tyler recovered by NCS Flowers, R. at NCS38, 1ST DOWN NCS.	R7
1-10 NCS 38	Strickland, J. rush for no gain to the NCS38 (Schierling, G.; Tolbert, LJ).	
2-10 NCS 38	Morris, Tyler pass complete to Satterfield, J. for 62 yards to the DCAO, 1ST DOWN NCS,	P8
1.0.004.00	TOUCHDOWN, clock 02:46.	
1-G DCA 03	Crampton, Macy kick attempt good. DONELSON CHRISTIAN 24, NASHVILLE CHRISTIAN 7	
	5 plays, 72 yards, 1:39	
	Martin, Wyatt kickoff 51 yards to the DCA9, Cook, Jacob return 91 yards to the NCSO,	
	TOUCHDOWN, clock 02:33.	
1-G NCS 03	Ducharme, B. kick attempt good. DONELSON CHRISTIAN 31, NASHVILLE CHRISTIAN 7	
	0 plays, 0 yards, 0:20	
	Ducharme, B. kickoff 54 yards to the NCS6, Marsh, Jaelyn return 28 yards to the NCS34	
	(Sneed, Dayton; Altom, Stephen).	
1-10 NCS 34	TLAN drive start at 02:26. Strickland, J. rush for 4 yards to the NCS38, out-of-bounds (Magalei, Nathan;Altom,	
	Stephen).	

Play-by-Play Summary (3rd quarter)

NASHVILLE CHRISTIAN vs DONELSON CHRISTIAN (Dec 02, 2021 at Chattanooga, TN)

Ρ9

2-6	NCS 38	King, Deion rush for 2 yards to the NCS40 (Russell, Brady; Tolbert, LJ).	
-----	--------	--	--

3-4 NCS 40 Morris, Tyler pass complete to Strickland, J. for 15 yards to the DCA45, 1ST DOWN NCS (Cook, Jacob).

1-10 DCA 45 King, Jamal rush for 1 yard to the DCA44 (Schierling, G.).

- 2-9 DCA 44 Morris, Tyler pass incomplete to Marsh, Jaelyn.
- 3-9 DCA 44 Morris, Tyler rush for 4 yards to the DCA40 (Lyles, David; Cook, Jacob), PENALTY NCS holding declined.
- 4-5 DCA 40 Morris, Tyler pass incomplete to Marsh, Jaelyn (Cook, Jacob).

7 plays, 26 yards, 2:21

DONELSON CHRISTIAN drive start at 00:05.

DUNELSUN CHRISTIA	N drive start at 00:05.
1-10 DCA 40	Jones, Ashton rush for 2 yards to the DCA42 (Humes, Aiden; Page, Luke).
E	ND OF 3rd OUARTER: DONELSON CHRISTIAN 31, NASHVILLE CHRISTIAN 7

		Time		1st D	owns	5	Convers	ions			
Quarter Summary	Score	Poss	R	Р	Х	Т	3rd	4th	Rushing	Passing	Penalties
NASHVILLE CHRISTI	7	07:47	2	2	0	4	2-5	0-2	14-33	3-7-0-84	0-0
DONELSON CHRISTI	17	04:01	1	2	0	3	0-1	0-0	4-33	3-5-0-105	3-15

Quickie Statistics (3rd quarter) NASHVILLE CHRISTIAN vs DONELSON CHRISTIAN (Dec 02, 2021 at Chattanooga, TN)

	NCS	DCA
Score	7	31
FIRST DOWNS	9	8
RUSHES-YARDS (NET)	26-108	22-109
PASSING YDS (NET)	126	162
Passes Att-Comp-Int	17-7-2	15-7-2
TOTAL OFFENSE PLAYS-YARDS	43-234	37-271
Fumble Returns-Yards	0-0	0-0
Punt Returns-Yards	0-0	0-0
Kickoff Returns-Yards	5-95	2-152
Interception Returns-Yards	2-11	2-84
Punts (Number-Avg)	4-40.2	1-34.0
Fumbles-Lost	1-0	1-0
Penalties-Yards	7-49	7-42
Possession Time	16:52	18:56
Third-Down Conversions	3 of 9	3 of 8
Fourth-Down Conversions	0 of 2	1 of 1

NASHVILLE CHRISTIAN

DONELSON CHRISTIAN

Rushing	No. Gain Loss Net TD Lg Avg	Rushing No. G	ain Loss Net TE	D Lg Avg			
Strickland, J.	14 75 1 74 0 27 5.3			2 27 5.6			
King, Deion	3 29 0 29 0 27 9.7	Magalei, Nathan 1	0 0 0 0	0.0 0			
King, Jamal	2 10 0 10 0 9 5.0	TEĂM 1		0 -2.0			
Morris, Tyler	7 15 20 -5 0 5 -0.7						
j j							
Passing	C-A-I Yds TD Long Sack	Passing C-A	-I Yds TD L	ong Sack			
Morris, Tyler	7-17-2 126 1 62 2	Gaines, B. 7-15	5-2 162 1	58 0			
5							
Receiving	No. Yards TD Long	Receiving No.	Yards TD Lor	ng			
Strickland, J.	2 32 0 17	Sneed, Dayton 3	87 1 5	58			
Satterfield, J.	1 62 1 62	Magalei, Nathan 3		43			
Marsh, Jaelyn	1 13 0 13	Booker, Cameron 1	15 0 1	15			
Smith, Donovan	1 12 0 12						
Punting	<u>No. Yds Avg Long In20 TB</u>	Punting No.	Yds Avg Long				
Humes, Aiden	4 161 40.2 53 2 0	Ducharme, B. 1	34 34.0 34	0 0			
Punt Returns	No. Yards TD Long	Punt Returns No.	Yards TD Lon	<u>ig</u>			
Kick Returns	No. Yards TD Long		Yards TD Lon				
Marsh, Jaelyn	4 89 0 34	Cook, Jacob 1		21			
Robbins, J.	1 6 0 6	Sneed, Dayton 1	61 0 6	51			
Tackles	UA-A Total Sacks TFL	Tackles UA-A	Total Sacks	TFL			
Hamilton, N.	5-1 5.5 0.0 1.0	Cook, Jacob 3-6	6.0 0.0	0.0			
Humes, Aiden	1-6 4.0 0.0 0.0	Harris, Ashton 4-1	4.5 0.0	0.0			
Page, Luke	2-2 3.0 0.0 0.0	Tolbert, LJ 1-4	3.0 0.5	0.5			
Page, Logan	2-0 2.0 0.0 0.0	Schierling, G. 2-1	2.5 0.0	0.0			
- <u>J</u> - J - J		3,					
Qtr Time	Scoring Play			V-H			
2nd 11:55	DCA - Jones, Ashton 1 yd run (Ducharn	ne, B. kick), 2-6 0:09		0 - 7			
06:36	DCA - Jones, Ashton 1 yd run (Ducharme, B. kick), 7-57 5:43 0 -						
3rd 07:31	DCA - Sneed, Dayton 58 yd pass from Gaines, B. (Duo			0 - 21			
04:19	DCA - Ducharme, B. 21 yd field goal, 5			0 - 24			
02:46	NCS - Satterfield, J. 62 yd pass from Morris, Tyler (Cra			7 - 24			
02.33	DCA - Cook Jacob 91 vd kickoff return			7 _ 31			

02:33 DCA - Cook, Jacob 91 yd kickoff return (Ducharme, B. kick) 7 - 31

Play-by-Play Summary (4th quarter) NASHVILLE CHRISTIAN vs DONELSON CHRISTIAN (Dec 02, 2021 at Chattanooga, TN)

2-8 DCA 42 2-8 DCA 42 3-4 DCA 46 1-10 NCS 49 2-5 NCS 44 3-3 NCS 42 4-3 NCS 42	Start of 4th quarter, clock 12:00. Jones, Ashton rush for 4 yards to the DCA46 (Humes, Aiden). Jones, Ashton rush for 5 yards to the NCS49, 1ST DOWN DCA (Smith, Donovan). Jones, Ashton rush for 5 yards to the NCS44 (Humphrey, Alex;Bradley, Kevin). Jones, Ashton rush for 2 yards to the NCS42 (Page, Logan;Carden, Cameron). Gaines, B. pass incomplete to Sneed, Dayton (Hamilton, N.), QB hurry by Humphrey, Alex. Gaines, B. pass incomplete to Booker, Cameron. <i>7 plays, 18 yards, 3:00</i>	R9
NASHVILLE CHRIST	TAN drive start at 09:05.	
1-10 NCS 42	Morris, Tyler rush for 8 yards to the 50 yardline (Russell, Brady).	
2-2 NCS 50	Strickland, J. rush for 1 yard to the DCA49 (Russell, Brady; Schierling, G.).	
3-1 DCA 49	Strickland, J. rush for loss of 3 yards to the NCS48 (Forsha, Nolan).	
4-4 NCS 48	Morris, Tyler sacked for loss of 8 yards to the NCS40 (Tolbert, LJ). 4 plays, minus 2 yards, 1:48	
DONELSON CHRIST	IAN drive start at 07:17.	
1-10 NCS 40	Jones, Ashton rush for 1 yard to the NCS39 (Potts, Jaden; Page, Luke).	
2-9 NCS 39	Jones, Ashton rush for 3 yards to the NCS36 (Humphrey, Alex).	
3-6 NCS 36	Gaines, B. pass complete to Sneed, Dayton for 10 yards to the NCS26, 1ST DOWN DCA (Hamilton, N.).	P10
1-10 NCS 26	Jones, Ashton rush for 1 yard to the NCS25 (Page, Logan; Humphrey, Alex).	
2-9 NCS 25	Jones, Ashton rush for 3 yards to the NCS22 (Page, Logan; Humphrey, Alex), PENALTY DCA	
	holding (Forsha, Nolan) 10 yards to the NCS35, NO PLAY.	
2-19 NCS 35	Jones, Ashton rush for no gain to the NCS35 (Humes, Aiden).	
3-19 NCS 35	Timeout DONELSON CHRISTIAN, clock 03:16.	
3-19 NCS 35	Gaines, B. pass incomplete to Booker, Cameron.	
4-19 NCS 35	Gaines, B. pass incomplete to Sneed, Dayton.	
	7 plays, 5 yards, 4:16	
1-10 NCS 35	IAN drive start at 03:01. Morris, Tyler pass complete to Warmbrod, James for no gain to the NCS35 (Forsha, Nolan).	
2-10 NCS 35	Morris, Tyler pass complete to Marsh, Jaelyn for 4 yards to the NCS39.	
3-6 NCS 39	Morris, Tyler rush for 4 yards to the NCS43, out-of-bounds.	
4-2 NCS 43	Morris, Tyler pass complete to Warmbrod, James for 5 yards to the NCS48, 1ST DOWN NCS.	P10
1-10 NCS 48	Morris, Tyler rush for 5 yards to the DCA47, out-of-bounds (Forsha, Nolan), PENALTY DCA	X11
	personal foul 15 yards to the DCA32, 1ST DOWN NCS.	
1-10 DCA 32	1st and 10.	
1-10 DCA 32	Morris, Tyler pass complete to Warmbrod, James for 19 yards to the DCA13, 1ST DOWN NCS	P12
4.40 004.40	(Harris, Ashton).	
1-10 DCA 13	King, Deion rush for loss of 5 yards to the DCA18 (Cook, Jacob).	
2-15 DCA 18	Morris, Tyler sacked for loss of 9 yards to the DCA27 (Tolbert, LJ), fumble by Morris, Tyler recovered by DCA Tolbert, LJ at DCA27.	
	<i>B plays, 38 yards, 2:31</i>	
DONELSON CHRIST	TAN drive start at 00:30.	
1-10 DCA 27	TEAM rush for loss of 1 yard to the DCA26.	
	End of game, clock 00:00.	
	1 play, minus 1 yard, 0:30	
	FINAL SCORE: DONELSON CHRISTIAN 31, NASHVILLE CHRISTIAN 7	
	Time 1st Downs Conversions	

		Time		1st D	owns	5	Convers	sions			
Quarter Summary	Score	Poss	R	Ρ	Х	Т	3rd	4th	Rushing	Passing	Penalties
NASHVILLE CHRISTI	0	04:19	0	2	1	3	0-2	1-2	8-(-7)	4-4-0-28	0-0
DONELSON CHRISTI	0	07:41	1	1	0	2	2-4	0-2	9-20	1-5-0-10	2-25

Quickie Statistics (4th quarter) NASHVILLE CHRISTIAN vs DONELSON CHRISTIAN (Dec 02, 2021 at Chattanooga, TN)

	NCS	DCA
Score	7	31
FIRST DOWNS	12	10
RUSHES-YARDS (NET)	34-101	31-129
PASSING YDS (NET)	154	172
Passes Att-Comp-Int	21-11-2	20-8-2
TOTAL OFFENSE PLAYS-YARDS	55-255	51-301
Fumble Returns-Yards	0-0	0-0
Punt Returns-Yards	0-0	0-0
Kickoff Returns-Yards	5-95	2-152
Interception Returns-Yards	2-11	2-84
Punts (Number-Avg)	4-40.2	1-34.0
Fumbles-Lost	2-1	1-0
Penalties-Yards	7-49	9-67
Possession Time	21:11	26:37
Third-Down Conversions	3 of 11	5 of 12
Fourth-Down Conversions	1 of 4	1 of 3

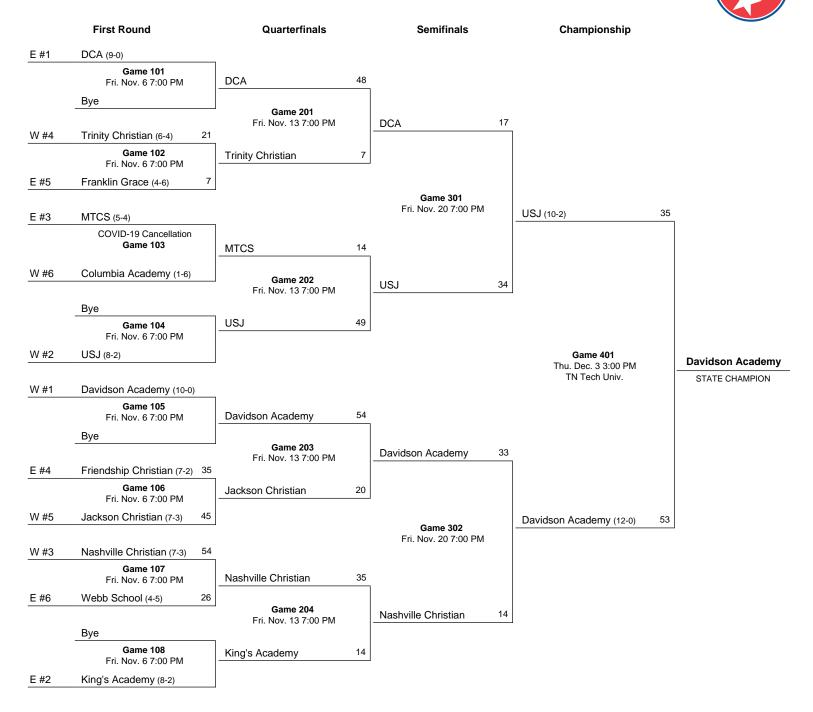
NASHVILLE CHRISTIAN

DONELSON CHRISTIAN

Rushing Strickland, J. King, Deion King, Jamal Morris, Tyler	No. Gain Loss Net TD Lg Avg 16 76 4 72 0 27 4.5 4 29 5 24 0 27 6.0 2 10 0 10 0 9 5.0 12 32 37 -5 0 8 -0.4	<u>Rushing</u> Jones, Ashton Magalei, Nathan TEAM	<u>No. Gain Loss</u> 28 134 2 1 0 0 2 0 3	132 2 27 4.7 0 0 0 0.0
<u>Passing</u> Morris, Tyler	C-A-I Yds TD Long Sack 11-21-2 154 1 62 4	Passing Gaines, B.		ds TD Long Sack 72 1 58 0
<u>Receiving</u> Warmbrod, James Strickland, J. Marsh, Jaelyn Satterfield, J.	No.YardsTDLong324019232017217013162162	<u>Receiving</u> Sneed, Dayton Magalei, Nathan Booker, Cameron	No. Yards 4 97 3 60 1 15	TD Long 1 58 0 43 0 15
<u>Punting</u> Humes, Aiden	No. Yds Avg Long In20 TB 4 161 40.2 53 2 0	Punting I Ducharme, B.	<u>No. Yds Av</u> 1 34 34	vg Long In20 TB 1.0 34 0 0
Punt Returns	No. Yards TD Long	Punt Returns	No. Yards	TD Long
<u>Kick Returns</u> Marsh, Jaelyn Robbins, J.	No. Yards TD Long 4 89 0 34 1 6 0 6	<u>Kick Returns</u> Cook, Jacob Sneed, Dayton	<u>No. Yards</u> 1 91 1 61	<u>TD Long</u> 1 91 0 61
Tackles	UA-A Total Sacks TFL	Tackles	UA-A Total	Sacks TFL
Hamilton, N.	6-1 6.5 0.0 1.0	Cook, Jacob	4-6 7.0	0.0 1.0
Humes, Aiden	3-6 6.0 0.0 0.0	Harris, Ashton	5-1 5.5	0.0 0.0
Page, Luke	2-3 3.5 0.0 0.0	Forsha, Nolan	5-1 5.5	1.0 2.0
Humphrey, Alex	2-2 3.0 0.0 0.0	Tolbert, LJ	3-4 5.0	2.5 2.5
Qtr Time	Scoring Play			V-H
	DCA - Jones, Ashton 1 yd run (Ducharm	ne, B. kick), 2-6 0:09		0 - 7
	DCA - Jones, Ashton 1 yd run (Ducharm			0 - 14
	DCA - Sneed, Dayton 58 yd pass from Gaines, B. (Ducl			0 - 21
	DCA - Ducharme, B. 21 yd field goal, 5-			0 - 24
02:46	NCS - Satterfield, J. 62 yd pass from Morris, Tyler (Crar	mpton, Macy kick), 5-72 1:39		7 - 24
00.00	DCA Carely largely 01 yelds also ff materials	(Durals among D. Litali)		7 01

02:33 DCA - Cook, Jacob 91 yd kickoff return (Ducharme, B. kick) 7 - 31

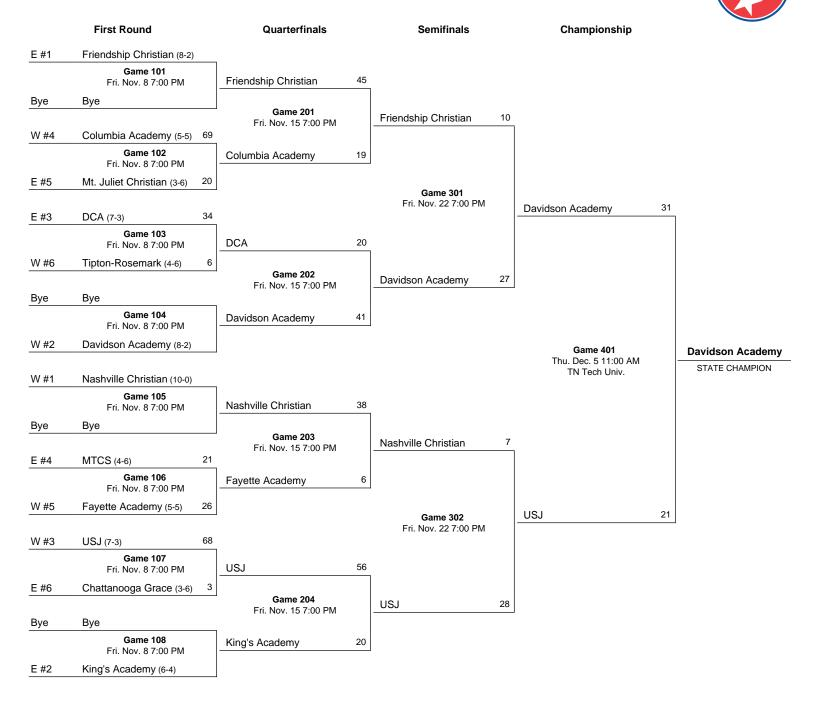
November 6 - December 3, 2020



Notes:

All times are local time. In the semifinal round the higher seeded team in each bracket shall host. If the two teams are the same seed, in even-numbered years the bottom team in each bracket shall be the host team.

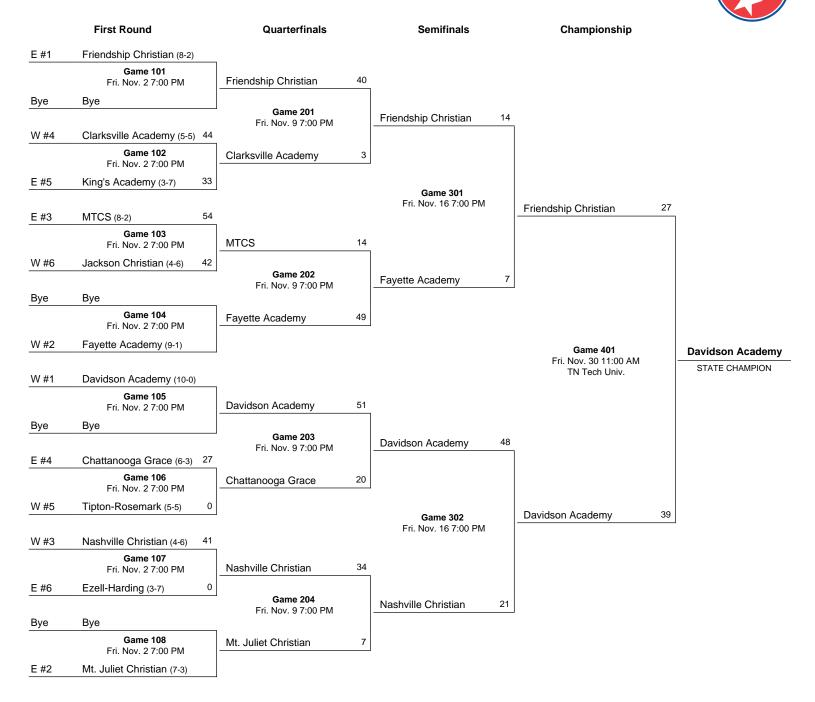
November 8 - December 5, 2019



Notes:

All times are local time. In the semifinal round the higher seeded team in each bracket shall host. If the two teams are the same seed, in odd-numbered years the top team in each bracket shall be the host team.

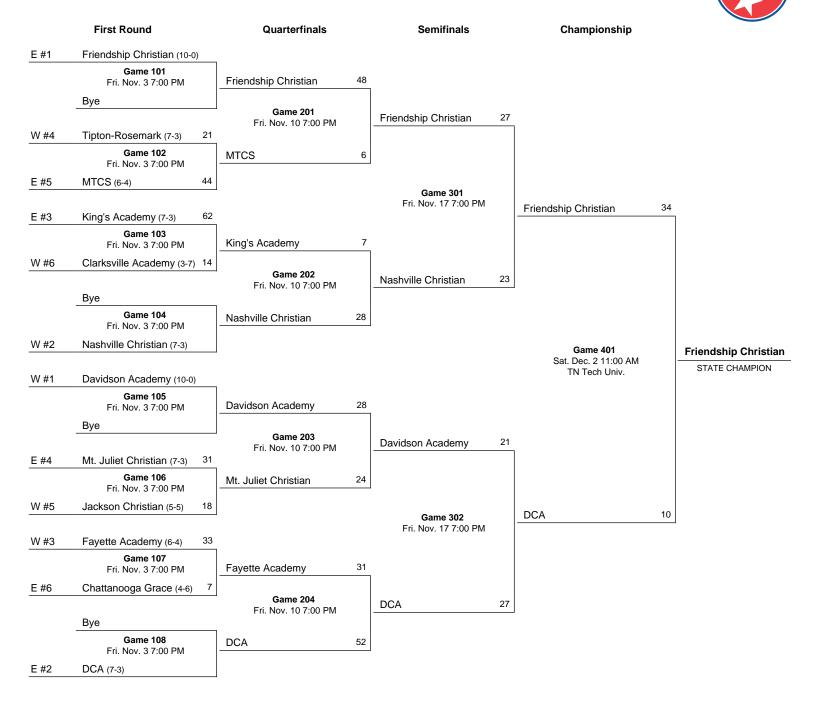
November 2 - November 30, 2018



Notes:

All times are local time. In the semifinal round the higher seeded team in each bracket shall host. If the two teams are the same seed, in even-numbered years the bottom team in each bracket shall be the host team.

November 3 - December 2, 2017




Notes:

All times are local time. In the semifinal round the higher seeded team in each bracket shall host. If the two teams are the same seed, in odd-numbered years the top team in each bracket shall be the host team.

2016 Class 1A State Football Playoffs

November 4 - December 3, 2016





Notes:

All times are local time. In the first and second rounds the higher seeded team shall be the host school. In the third round and semifinals in even-numbered years the bottom team in each bracket shall be the host team. If two teams from the same region meet in the third round, the team seeded higher in the region standings shall host.

2015 Class 1A State Football Playoffs

November 6 - December 5, 2015





Notes:

All times are local time. In the first and second rounds the higher seeded team shall be the host school. In the third round and semifinals in odd-numbered years the top team in each bracket shall be the host team. If two teams from the same region meet in the third round, the team seeded higher in the region standings shall host.

Scoring Summary (Final) The Automated ScoreBook Nashville Christian vs Greenback (Dec 04, 2015 at Cookeville, Tenn.)

Nashville Christian (14-1) vs. Greenback (12-3) Date: Dec 04, 2015 • Site: Cookeville, Tenn. • Stadium: Tucker Stadium Attendance:

Score by Quarters	1	2	3	4	Total
Nashville Christian	14	21	7	0	42
Greenback	0	7	0	7	14

V-H
6 - 0
14 - 0
21 - 0
28 - 0
35 - 0
35 - 7
42 - 7
42 - 14

Kickoff time: 11 AM • End of Game: 1:50 • Total elapsed time: 2:50 Officials: Referee: David Porter; Umpire: Rick Milton; Linesman: Chris Duke; Line judge: Matt Bradshaw; Back judge: Jeff Jennings; Field judge: Billy Cotten; Side judge: Darren Brown; Center judge: ECO: James Maxey; Temperature: 48 • Wind: NNE @ 3 • Weather: Sunny and cold Offensive MVP: Mareio McGraw - Nash. Christian Defensive MVP: Jesse Watson - Nash. Christian

Team Statistics (Final) The Automated ScoreBook Nashville Christian vs Greenback (Dec 04, 2015 at Cookeville, Tenn.)

	NASH	GREEN
FIRST DOWNS	18	11
Rushing	12	4
Passing	4	6
Penalty	2	1
NET YARDS RUSHING	281	60
Rushing Attempts	45	17
Average Per Rush	6.2	3.5
Rushing Touchdowns	5	1
Yards Gained Rushing	310	78
Yards Lost Rushing	29	18
NET YARDS PASSING	128	186
Completions-Attempts-Int	5-10-1	16-37-4
Average Per Attempt	12.8	5.0
Average Per Completion	25.6	11.6
Passing Touchdowns	1	1
TOTAL OFFENSE YARDS	409	246
Total offense plays	55	54
Average Gain Per Play	7.4	4.6
Fumbles: Number-Lost	1-1	2-2
Penalties: Number-Yards	11-91	6-56
PUNTS-YARDS	1-42	2-73
Average Yards Per Punt	42.0	36.5
Net Yards Per Punt	22.0	32.5
Inside 20	0	0
50+ Yards	0	0
Touchbacks	1	0
Fair catch	0	0
KICKOFFS-YARDS	7-335	1-19
Average Yards Per Kickoff	47.9	19.0
Net Yards Per Kickoff	33.7	19.0
Touchbacks	1	0
Punt returns: Number-Yards-TD	2-8-0	0-0-0
Average Per Return	4.0	0.0
Kickoff returns: Number-Yds-TD	1-0-0	6-79-0
Average Per Return	0.0	13.2
Interceptions: Number-Yds-TD	4-35-0	1-16-0
Fumble Returns: Number-Yds-TD	0-0-0	0-0-0
Miscellaneous Yards	0 0 0	0
Possession Time	24:52	23:08
1st Quarter	8:33	3:27
2nd Quarter	5:37	6:23
3rd Quarter	9:20	2:40
4th Quarter	1:22	10:38
Third-Down Conversions	3 of 10	4 of 11
Fourth-Down Conversions	2 of 4	2 of 4
Red-Zone Scores-Chances	2-3	2-3
Touchdowns	2-3	2-3
Field goals	0-3	0-3
Sacks By: Number-Yards	1-11	1-10
PAT Kicks	4-4	2-2
Field Goals	0-0	0-0
Points off turnovers	21	7
	21	,

Individual Statistics (Final) The Automated ScoreBook Nashville Christian vs Greenback (Dec 04, 2015 at Cookeville, Tenn.)

Nashville Christian

Greenback

Rushing Mareio McGraw Kyle Tidwell Blake Barfield Daniel Bituli Lelan Wilhoite Howard TEAM Totals	No. Gain Loss Net TD Lg Avg 12 116 2 114 2 66 9.5 12 73 11 62 1 30 5.2 10 63 2 61 1 30 6.1 3 46 0 46 1 41 15.3 2 9 2 7 0 9 3.5 2 3 7 -4 0 3 -2.0 4 0 5 -5 0 0 -1.2 45 310 29 281 5 66 6.2	Rushing Hunter Willis Kayne Roberts Breeden Gilbert Devin Divine Totals	No. Gain LossNetTDLgAvg84512330244.1731229194.11202022.0104-400-4.0177818601243.5
Passing	C-A-I Yds TD Long Sack	Passing	C-A-I Yds TD Long Sack
Kyle Tidwell Totals	<u>5-10-1 128 1 51 1</u> 5-10-1 128 1 51 1	Hunter Willis Kayne Roberts	16-36-4 186 1 40 1 0-1-0 0 0 0 0
TOLAIS	5-10-1 126 1 51 1	Totals	<u> 0-1-0 0 0 0 0 0 </u>
Receiving TJ Neal Jaylon Jackson Mareio McGraw Bryce Collier Totals	No.YardsTDLong24403015115112602617075128151	Receiving Tavin Kilpatrick Kayne Roberts Tylor Jones Devin Divine Tucker Brown Breeden Gilbert <u>Hunter Caldwell</u> Totals	No. Yards TD Long 5 71 0 14 4 81 0 40 2 11 0 10 2 3 0 3 1 11 1 11 1 7 0 7 1 2 0 2 16 186 1 40
Punting	No. Yds Avg Long In20 TB		No. Yds Avg Long In20 TB
<u>Howard</u> Totals	$\begin{array}{c ccccccccccccccccccccccccccccccccccc$	Hunter Willis Totals	2 73 36.5 38 0 0 2 73 36.5 38 0 0
Returns Lelan Wilhoite DuSean Sayles Jesse Watson Howard Totals	Punt Kickoff Intercept No Yds Lg No Yds Lg No Yds Lg 2 8 5 0 0 0 0 0 0 0 0 0 0 0 0 0 1 16 16 0 0 0 0 0 0 3 19 19 0 0 0 1 0 0 4 35 19		Punt Kickoff Intercept No Yds Lg No Yds Lg 0 0 0 2 51 31 1 16 16 0 0 0 2 21 18 0 0 0 0 0 0 2 7 6 0 0 0 0 0 6 79 31 1 16 16
Field goals	Qtr Time Dist Result	Field goals C	<u> 2tr Time Dist Result</u>
<u>Kickoffs</u> Howard	<u>No. Yards Avg TB OB</u> 7 335 47.9 1 0	Kickoffs Hunter Willis	<u>No. Yards Avg TB OB</u> 1 19 19.0 0 0
All-purpose	Run Rcv KR PR IR Total	All-purpose	Run Rcv KR PR IR Total
Mareio McGraw	114 26 0 0 0 140	Kayne Roberts	29 81 51 0 16 177
Kyle Tidwell	62 0 0 0 62	Tavin Kilpatrick	0 71 0 0 0 71
Blake Barfield Jaylon Jackson	$\begin{array}{cccccccccccccccccccccccccccccccccccc$	Hunter Willis Tylor Jones	33 0 0 0 33 0 11 21 0 0 32
Jayiun Jacksull	0 51 0 0 0 51	i yiui Julies	0 11 21 0 0 32

FUMBLES: Nashville Christian-Lelan Wilhoite 1-1. Greenback-Tavin Kilpatrick 1-1; Devin Divine 1-1.

Defensive Statistics (Final) The Automated ScoreBook Nashville Christian vs Greenback (Dec 04, 2015 at Cookeville, Tenn.)

# Nashville Christia	n Solo		Total S	Sacks-Yds	TFL-Yds	FF	FR-Yds		BrUp	Blks	QBH
2 Jesse Watson	4	2	6	-	-	1	-	2-19	-	-	-
27 Andrew Sullivan	4	1	5	1.0-11	1.0-11	-	-	-	3	-	1
57 Nate Hargrove	4	0	4	-	1.0-1	-	-	-	-	-	1
55 Austin Shelton	4	0	4	-	2.0-7	1	-	-	-	-	2
22 Blake Barfield	3	0	3	-	-	-	-	-	-	-	-
35 Daniel Bituli	3	0	3	-	-	-	1-0	-	-	-	-
28 Howard	3	0	3	-	-	-	-	1-0	2	-	-
12 Mareio McGraw	2	0	2	-	-	-	-	-	2	-	-
26 Xavier Myers	2	0	2	-	-	-	-	-	-	-	-
6 DuSean Sayles	1	1	2	-	-	-	-	1-16	2	-	-
25 Carter Clark	1	0	1	-	-	-	-	-	-	-	-
11 Lelan Wilhoite	1	0	1	-	-	-	-	-	-	-	-
13 TJ Neal	1	0	1	-	-	-	-	-	-	-	-
9 Jaylon Jackson	1	0	1	-	-	-	-	-	-	-	-
56 Brant Lawless	0	0	0	-	-	-	1-0	-	-	-	-
Totals	34	4	38	1.0-11	4.0-19	2	2-0	4-35	9	0	4
# Greenback	Solo			Sacks-Yds	TFL-Yds	FF	FR-Yds	Int-Yds	BrUp	Blks	QBH
50 Josh Silvey	6	2	8	0.5-5	0.5-5	-	-	-	-	-	-
2 Tylor Jones	5	1	6	-	-	-	-	-	-	-	-
44 Tucker Brown	5	0	5	-	1.0-2	-	-	-	1	-	-
53 Jaden Harris	4	1	5	-	-	-	-	-	-	-	-
76 Michael Thacker	4	0	4	-	-	1	-	-	-	-	-
20 Kevin Ogle	2	2	4	-	-	-	-	-	-	-	-
8 Hunter Willis	3	0	3	-	-	-	-	-	-	-	-
1 Kayne Roberts	3	0	3	-	1.0-7	-	-	1-16	-	-	-
33 Tavin Kilpatrick	2	1	3	-	-	-	-	-	-	-	-
9 Hunter Caldwell	2	0	2	-	1.0-1	-	-	-	-	-	-
3 Bryce Hanley	2	0	2	-	1.0-2	-	1-0	-	-	-	-
71 Ian Milsaps	1	0	1	-	-	-	-	-	-	-	-
6 Breeden Gilbert	1	0	1	-	-	-	-	-	-	-	-
29 Jacob Rhyne	1	0	1	-	-	-	-	-	-	-	-
16 Timmy Russell	0	1	1	-	-	-	-	-	-	-	-
54 Daniel Summers	0	1	1	0.5-5	0.5-5	-	-	-	-	-	-
15 Jake Allison	0	1	1	-	-	-	-	-	-	-	-
Totals	41	10	51	1.0-10	5.0-22	1	1-0	1-16	1	0	0

Drive Chart (By Team) (Final) The Automated ScoreBook Nashville Christian vs Greenback (Dec 04, 2015 at Cookeville, Tenn.)

			Drive Started			Driv	e Ended	Consum	ned
Team	Qtr	Spot	Time	Obtained	Spot	Time	How lost	PI - Yds	TOP
NASH	1st	N30	10:50	Punt	N28	09:51	Interception	3 - (2)	0:59
NASH		N26	09:00	Downs	G00	07:03	*TOUCHDOWN	4 - 74	1:57
NASH		N35	05:57	Punt	G00	02:29	*TOUCHDOWN	8 - 65	3:28.
NASH		N20	02:09	Interception	G00	11:05	*TOUCHDOWN	8 - 80	3:04.
NASH	2nd	G46	08:06	Downs	G00	07:52	*TOUCHDOWN	2 - 46	0:14
NASH		G35	07:03	Fumble	G27	04:06	Downs	7 - 8	2:57.
NASH		N41	03:55	Fumble	G00	03:01	*TOUCHDOWN	2 - 59	0:54
NASH		N34	01:33	Interception	N32	01:24	Fumble	1 - (2)	0:09
NASH		N41	00:28	Kickoff	N40	00:00	End of half	1 - (1)	0:28
NASH	3rd	N45	12:00	Kickoff	G42	09:18	Punt	4 - 13	2:42
NASH		G26	08:26	Interception	G26	06:01	Downs	4 - 0	2:25
NASH		N48	05:02	Interception	G00	00:49	*TOUCHDOWN	8 - 52	4:13
NASH	4th	N43	01:22	Kickoff	N39	00:00	End of half	3 - (4)	1:22

	1st	2nd	3rd	4th	1st	2nd	
Nashville Christian	Qtr	Qtr	Qtr	Qtr	Half	Half	Total
Time of possession	08:33	05:37	09:20	01:22	14:10	10:42	24:52
3rd down conversions	2-4	0-1	1-4	0-1	2-5	1-5	3-10
Average field position	N27	N47	G45	N43	N38	G48	N42
4th down conversions	1-1	0-1	1-2	0-0	1-2	1-2	2-4

			Drive S	tarted		Driv	Consum	ned	
Team	Qtr	Spot	Time	Obtained	Spot	Time	How lost	PI - Yds	TOP
GREEN	1st	G23	12:00	Kickoff	G28	10:50	Punt	3 - 5	1:10
GREEN		N25	09:51	Interception	N26	09:00	Downs	4 - (1)	0:51
GREEN		G30	07:03	Kickoff	G32	05:57	Punt	3 - 2	1:06
GREEN		N40	02:29	Kickoff	N40	02:09	Interception	1 - 0	0:20
GREEN	2nd	G20	11:05	Kickoff	G46	08:06	Downs	7 - 26	2:59
GREEN		G34	07:52	Kickoff	G35	07:03	Fumble	2 - 1	0:49
GREEN		G27	04:06	Downs	N41	03:55	Fumble	1 - 32	0:11
GREEN		G20	03:01	Kickoff	N10	01:33	Interception	6 - 70	1:28.
GREEN		N32	01:24	Fumble	NOO	00:28	*TOUCHDOWN	7 - 32	0:56.
GREEN	3rd	G40	12:00	Possession	G40	12:00	Kickoff	0 - 0	0:00
GREEN		G20	09:18	Punt	G28	08:26	Interception	3 - 8	0:52
GREEN		G26	06:01	Downs	G15	05:02	Interception	2 - (11)	0:59
GREEN		G12	00:49	Kickoff	N00	01:22	*TOUCHDOWN	15 - 88	11:2 .

	1st	2nd	3rd	4th	1st	2nd	
Greenback	Qtr	Qtr	Qtr	Qtr	Half	Half	Total
Time of possession	03:27	06:23	02:40	10:38	09:50	13:18	23:08
3rd down conversions	0-3	2-4	0-1	2-3	2-7	2-4	4-11
Average field position	G47	G33	G19	-	G39	G19	G34
4th down conversions	0-1	1-2	0-0	1-1	1-3	1-1	2-4

Drive Chart (By Quarter) (Final) The Automated ScoreBook Nashville Christian vs Greenback (Dec 04, 2015 at Cookeville, Tenn.)

			Drive S	tarted		Driv	e Ended	Consum	ned
Team	Qtr	Spot	Time	Obtained	Spot	Time	How lost	PI - Yds	TOP
GREEN	1st	G23	12:00	Kickoff	G28	10:50	Punt	3 - 5	1:10
NASH		N30	10:50	Punt	N28	09:51	Interception	3 - (2)	0:59
GREEN		N25	09:51	Interception	N26	09:00	Downs	4 - (1)	0:51
NASH		N26	09:00	Downs	G00	07:03	*TOUCHDOWN	4 - 74	1:57
GREEN		G30	07:03	Kickoff	G32	05:57	Punt	3 - 2	1:06
NASH		N35	05:57	Punt	G00	02:29	*TOUCHDOWN	8 - 65	3:28.
GREEN		N40	02:29	Kickoff	N40	02:09	Interception	1 - 0	0:20
NASH		N20	02:09	Interception	G00	11:05	*TOUCHDOWN	8 - 80	3:04.
GREEN	2nd	G20	11:05	Kickoff	G46	08:06	Downs	7 - 26	2:59
NASH		G46	08:06	Downs	G00	07:52	*TOUCHDOWN	2 - 46	0:14
GREEN		G34	07:52	Kickoff	G35	07:03	Fumble	2 - 1	0:49
NASH		G35	07:03	Fumble	G27	04:06	Downs	7 - 8	2:57.
GREEN		G27	04:06	Downs	N41	03:55	Fumble	1 - 32	0:11
NASH		N41	03:55	Fumble	G00	03:01	*TOUCHDOWN	2 - 59	0:54
GREEN		G20	03:01	Kickoff	N10	01:33	Interception	6 - 70	1:28.
NASH		N34	01:33	Interception	N32	01:24	Fumble	1 - (2)	0:09
GREEN		N32	01:24	Fumble	NOO	00:28	*TOUCHDOWN	7 - 32	0:56.
NASH		N41	00:28	Kickoff	N40	00:00	End of half	1 - (1)	0:28
GREEN	3rd	G40	12:00	Possession	G40	12:00	Kickoff	0 - 0	0:00
NASH		N45	12:00	Kickoff	G42	09:18	Punt	4 - 13	2:42
GREEN		G20	09:18	Punt	G28	08:26	Interception	3 - 8	0:52
NASH		G26	08:26	Interception	G26	06:01	Downs	4 - 0	2:25
GREEN		G26	06:01	Downs	G15	05:02	Interception	2 - (11)	0:59
NASH		N48	05:02	Interception	G00	00:49	*TOUCHDOWN	8 - 52	4:13
GREEN		G12	00:49	Kickoff	N00	01:22	*TOUCHDOWN	15 - 88	11:2 .
NASH	4th	N43	01:22	Kickoff	N39	00:00	End of half	3 - (4)	1:22

Play-by-Play Summary (1st quarter) Nashville Christian vs Greenback (Dec 04, 2015 at Cookeville, Tenn.)

Captains for Nashville Christian: 35,57,24

Captains for Greenback: 53, 5, 76, 71	
Greenback has won the toss. They will receive the football.	
Howard kickoff 43 yards to the GREEN17, T. Brown return 6 yards to the GREEN23 (Wilhoite).	
1-10 Green 23 Willis pass complete to Roberts for 5 yards to the GREEN28 (C. Clark).	
2-5 Green 28 Willis pass incomplete to Jones.	
3-5 Green 28 Willis pass incomplete to Roberts (Sayles).	
4-5 Green 28 Willis punt 35 yards to the NASH37, Wilhoite return 3 yards to the NASH40 (T. Brown), PENALTY NASH illegal block (McGraw) 10 yards to the NASH30, 1st and 10, NASH ball on	
NASH30.	
3 plays, 5 yards, 1:10	
NASHVILLE CHRISTIAN drive start at 10:50.	
1-10 Nash 30 McGraw rush for no gain to the NASH30 (Jones), PENALTY NASH IM declined.	
2-10 Nash 30 McGraw rush for loss of 2 yards to the NASH28 (T. Brown).	
3-12 Nash 28 Tidwell pass intercepted by Roberts at the NASH41, Roberts return 16 yards to the NASH25,	
out-of-bounds (McGraw).	
<i>3 plays, minus 2 yards, 0:59</i>	
GREENBACK drive start at 09:51.	
1-10 Nash 25 Willis rush for loss of 1 yard to the NASH26 (Hargrove).2-11 Nash 26 Willis pass incomplete to Jones (Sullivan).	
3-11 Nash 26 Roberts pass incomplete to Willis.	
4-11 Nash 26 Willis pass incomplete to Jones.	
4 plays, minus 1 yard, 0:51	
NASHVILLE CHRISTIAN drive start at 09:00.	
1-10 Nash 26 Barfield rush for 3 yards to the NASH29 (Milsaps).	
2-7 Nash 29 Tidwell rush for no gain to the NASH29 (Ogle).	
3-7 Nash 29 Timeout Nashville Christian, clock 07:36.	5.4
3-7 Nash 29 Tidwell rush for 30 yards to the GREEN41, 1ST DOWN NASH (Willis).	R1
1-10 Green 41 Bituli rush for 41 yards to the GREEN0, 1ST DOWN NASH, TOUCHDOWN, clock 07:03. 1-G Green 03 PENALTY GREEN encroachment 2 yards to the GREEN1.	R2
1-G Green 03 PENALTY GREEN encroachment 2 yards to the GREEN1. <u>1-G Green 01</u> Barfield rush attempt failed.	
Nashville Christian 6, Greenback 0	
4 plays, 74 yards, 1:57	
Howard kickoff 48 yards to the GREEN12, Jones return 18 yards to the GREEN30 (Myers).	
GREENBACK drive start at 07:03.	
1-10 Green 30 Willis pass incomplete to Roberts.	
2-10 Green 30 Gilbert rush for 2 yards to the GREEN32 (Watson).	
3-8 Green 32 Willis pass incomplete to Caldwell (McGraw).	
 3-8 Green 32 Willis pass incomplete to Caldwell (McGraw). 4-8 Green 32 Willis punt 38 yards to the NASH30, Wilhoite return 5 yards to the NASH35 (Gilbert). 	
 3-8 Green 32 Willis pass incomplete to Caldwell (McGraw). 4-8 Green 32 Willis punt 38 yards to the NASH30, Wilhoite return 5 yards to the NASH35 (Gilbert). 3 plays, 2 yards, 1:06 	
 3-8 Green 32 Willis pass incomplete to Caldwell (McGraw). 4-8 Green 32 Willis punt 38 yards to the NASH30, Wilhoite return 5 yards to the NASH35 (Gilbert). <i>3 plays, 2 yards, 1:06</i> NASHVILLE CHRISTIAN drive start at 05:57. 	
 3-8 Green 32 Willis pass incomplete to Caldwell (McGraw). 4-8 Green 32 Willis punt 38 yards to the NASH30, Wilhoite return 5 yards to the NASH35 (Gilbert). 3 plays, 2 yards, 1:06 NASHVILLE CHRISTIAN drive start at 05:57.	Ρ3
 3-8 Green 32 Willis pass incomplete to Caldwell (McGraw). 4-8 Green 32 Willis punt 38 yards to the NASH30, Wilhoite return 5 yards to the NASH35 (Gilbert). <i>3 plays, 2 yards, 1:06</i> NASHVILLE CHRISTIAN drive start at 05:57. 1-10 Nash 35 Bituli rush for 4 yards to the NASH39 (Harris). 2-6 Nash 39 Tidwell pass complete to Neal for 14 yards to the GREEN47, 1ST DOWN NASH (Willis). 1-10 Green 47 PENALTY NASH false start (Shelton) 5 yards to the NASH48. 	Ρ3
 3-8 Green 32 Willis pass incomplete to Caldwell (McGraw). 4-8 Green 32 Willis punt 38 yards to the NASH30, Wilhoite return 5 yards to the NASH35 (Gilbert). <i>3 plays, 2 yards, 1:06</i> NASHVILLE CHRISTIAN drive start at 05:57. 1-10 Nash 35 Bituli rush for 4 yards to the NASH39 (Harris). 2-6 Nash 39 Tidwell pass complete to Neal for 14 yards to the GREEN47, 1ST DOWN NASH (Willis). 1-10 Green 47 PENALTY NASH false start (Shelton) 5 yards to the NASH48. 1-15 Nash 48 McGraw rush for 8 yards to the GREEN44 (Kilpatrick). 	Ρ3
 3-8 Green 32 Willis pass incomplete to Caldwell (McGraw). 4-8 Green 32 Willis punt 38 yards to the NASH30, Wilhoite return 5 yards to the NASH35 (Gilbert). <i>3 plays, 2 yards, 1:06</i> NASHVILLE CHRISTIAN drive start at 05:57. 1-10 Nash 35 Bituli rush for 4 yards to the NASH39 (Harris). 2-6 Nash 39 Tidwell pass complete to Neal for 14 yards to the GREEN47, 1ST DOWN NASH (Willis). 1-10 Green 47 PENALTY NASH false start (Shelton) 5 yards to the NASH48. 1-15 Nash 48 McGraw rush for 8 yards to the GREEN44 (Kilpatrick). 2-7 Green 44 Howard rush for 3 yards to the GREEN41 (Jones). 	Ρ3
 3-8 Green 32 Willis pass incomplete to Caldwell (McGraw). 4-8 Green 32 Willis punt 38 yards to the NASH30, Wilhoite return 5 yards to the NASH35 (Gilbert). <i>3 plays, 2 yards, 1:06</i> NASHVILLE CHRISTIAN drive start at 05:57. 1-10 Nash 35 Bituli rush for 4 yards to the NASH39 (Harris). 2-6 Nash 39 Tidwell pass complete to Neal for 14 yards to the GREEN47, 1ST DOWN NASH (Willis). 1-10 Green 47 PENALTY NASH false start (Shelton) 5 yards to the NASH48. 1-15 Nash 48 McGraw rush for 8 yards to the GREEN44 (Kilpatrick). 2-7 Green 44 Howard rush for 3 yards to the GREEN41 (Jones). 3-4 Green 41 McGraw rush for 2 yards to the GREEN39 (Jones; Kilpatrick). 	
 3-8 Green 32 Willis pass incomplete to Caldwell (McGraw). 4-8 Green 32 Willis punt 38 yards to the NASH30, Wilhoite return 5 yards to the NASH35 (Gilbert). <i>3 plays, 2 yards, 1:06</i> NASHVILLE CHRISTIAN drive start at 05:57. 1-10 Nash 35 Bituli rush for 4 yards to the NASH39 (Harris). 2-6 Nash 39 Tidwell pass complete to Neal for 14 yards to the GREEN47, 1ST DOWN NASH (Willis). 1-10 Green 47 PENALTY NASH false start (Shelton) 5 yards to the NASH48. 1-15 Nash 48 McGraw rush for 8 yards to the GREEN44 (Kilpatrick). 2-7 Green 44 Howard rush for 3 yards to the GREEN41 (Jones). 3-4 Green 41 McGraw rush for 2 yards to the GREEN39 (Jones; Kilpatrick). 4-2 Green 39 McGraw rush for 5 yards to the GREEN34, 1ST DOWN NASH (Silvey). 	R4
 3-8 Green 32 Willis pass incomplete to Caldwell (McGraw). 4-8 Green 32 Willis punt 38 yards to the NASH30, Wilhoite return 5 yards to the NASH35 (Gilbert). <i>3 plays, 2 yards, 1:06</i> NASHVILLE CHRISTIAN drive start at 05:57. 1-10 Nash 35 Bituli rush for 4 yards to the NASH39 (Harris). 2-6 Nash 39 Tidwell pass complete to Neal for 14 yards to the GREEN47, 1ST DOWN NASH (Willis). 1-10 Green 47 PENALTY NASH false start (Shelton) 5 yards to the NASH48. 1-15 Nash 48 McGraw rush for 8 yards to the GREEN44 (Kilpatrick). 2-7 Green 44 Howard rush for 3 yards to the GREEN41 (Jones). 3-4 Green 41 McGraw rush for 2 yards to the GREEN39 (Jones; Kilpatrick). 4-2 Green 39 McGraw rush for 5 yards to the GREEN34, 1ST DOWN NASH (Silvey). 1-10 Green 34 Tidwell rush for 15 yards to the GREEN19, 1ST DOWN NASH (T. Brown). 	R4 R5
 3-8 Green 32 Willis pass incomplete to Caldwell (McGraw). 4-8 Green 32 Willis punt 38 yards to the NASH30, Wilhoite return 5 yards to the NASH35 (Gilbert). <i>3 plays, 2 yards, 1:06</i> NASHVILLE CHRISTIAN drive start at 05:57. 1-10 Nash 35 Bituli rush for 4 yards to the NASH39 (Harris). 2-6 Nash 39 Tidwell pass complete to Neal for 14 yards to the GREEN47, 1ST DOWN NASH (Willis). 1-10 Green 47 PENALTY NASH false start (Shelton) 5 yards to the NASH48. 1-15 Nash 48 McGraw rush for 8 yards to the GREEN41 (Jones). 2-7 Green 44 Howard rush for 2 yards to the GREEN39 (Jones; Kilpatrick). 4-2 Green 39 McGraw rush for 5 yards to the GREEN34, 1ST DOWN NASH (Silvey). 1-10 Green 41 Tidwell rush for 15 yards to the GREEN19, 1ST DOWN NASH (T. Brown). 1-10 Green 19 McGraw rush for 19 yards to the GREEN0, 1ST DOWN NASH, TOUCHDOWN, clock 02:29. 	R4
 3-8 Green 32 Willis pass incomplete to Caldwell (McGraw). 4-8 Green 32 Willis punt 38 yards to the NASH30, Wilhoite return 5 yards to the NASH35 (Gilbert). <i>3 plays, 2 yards, 1:06</i> NASHVILLE CHRISTIAN drive start at 05:57. 1-10 Nash 35 Bituli rush for 4 yards to the NASH39 (Harris). 2-6 Nash 39 Tidwell pass complete to Neal for 14 yards to the GREEN47, 1ST DOWN NASH (Willis). 1-10 Green 47 PENALTY NASH false start (Shelton) 5 yards to the NASH48. 1-15 Nash 48 McGraw rush for 8 yards to the GREEN44 (Kilpatrick). 2-7 Green 44 Howard rush for 3 yards to the GREEN41 (Jones). 3-4 Green 41 McGraw rush for 2 yards to the GREEN39 (Jones; Kilpatrick). 4-2 Green 39 McGraw rush for 5 yards to the GREEN34, 1ST DOWN NASH (Silvey). 1-10 Green 34 Tidwell rush for 15 yards to the GREEN19, 1ST DOWN NASH (T. Brown). 	R4 R5
 3-8 Green 32 Willis pass incomplete to Caldwell (McGraw). 4-8 Green 32 Willis punt 38 yards to the NASH30, Wilhoite return 5 yards to the NASH35 (Gilbert). <i>3 plays, 2 yards, 1:06</i> NASHVILLE CHRISTIAN drive start at 05:57. 1-10 Nash 35 Bituli rush for 4 yards to the NASH39 (Harris). 2-6 Nash 39 Tidwell pass complete to Neal for 14 yards to the GREEN47, 1ST DOWN NASH (Willis). 1-10 Green 47 PENALTY NASH false start (Shelton) 5 yards to the NASH48. 1-15 Nash 48 McGraw rush for 8 yards to the GREEN44 (Kilpatrick). 2-7 Green 44 Howard rush for 2 yards to the GREEN39 (Jones; Kilpatrick). 3-4 Green 41 McGraw rush for 5 yards to the GREEN39 (Jones; Kilpatrick). 4-2 Green 39 McGraw rush for 15 yards to the GREEN19, 1ST DOWN NASH (Silvey). 1-10 Green 19 McGraw rush for 19 yards to the GREEN0, 1ST DOWN NASH, TOUCHDOWN, clock 02:29. 1-6 Green 03 Timeout Nashville Christian, clock 02:29. 1-6 Green 03 Tidwell rush attempt good. 	R4 R5
 3-8 Green 32 Willis pass incomplete to Caldwell (McGraw). 4-8 Green 32 Willis punt 38 yards to the NASH30, Wilhoite return 5 yards to the NASH35 (Gilbert). <i>3 plays, 2 yards, 1:06</i> NASHVILLE CHRISTIAN drive start at 05:57. 1-10 Nash 35 Bituli rush for 4 yards to the NASH39 (Harris). 2-6 Nash 39 Tidwell pass complete to Neal for 14 yards to the GREEN47, 1ST DOWN NASH (Willis). 1-10 Green 47 PENALTY NASH false start (Shelton) 5 yards to the NASH48. 1-15 Nash 48 McGraw rush for 8 yards to the GREEN44 (Kilpatrick). 2-7 Green 44 Howard rush for 3 yards to the GREEN41 (Jones). 3-4 Green 41 McGraw rush for 2 yards to the GREEN39 (Jones; Kilpatrick). 4-2 Green 39 McGraw rush for 5 yards to the GREEN19, 1ST DOWN NASH (Silvey). 1-10 Green 14 Tidwell rush for 15 yards to the GREEN0, 1ST DOWN NASH (T. Brown). 1-10 Green 03 Tidwell rush attempt good. 	R4 R5
 3-8 Green 32 Willis pass incomplete to Caldwell (McGraw). 4-8 Green 32 Willis punt 38 yards to the NASH30, Wilhoite return 5 yards to the NASH35 (Gilbert). <i>3 plays, 2 yards, 1:06</i> NASHVILLE CHRISTIAN drive start at 05:57. 1-10 Nash 35 Bituli rush for 4 yards to the NASH39 (Harris). 2-6 Nash 39 Tidwell pass complete to Neal for 14 yards to the GREEN47, 1ST DOWN NASH (Willis). 1-10 Green 47 PENALTY NASH false start (Shelton) 5 yards to the NASH48. 1-15 Nash 48 McGraw rush for 8 yards to the GREEN44 (Kilpatrick). 2-7 Green 44 Howard rush for 3 yards to the GREEN39 (Jones; Kilpatrick). 4-2 Green 39 McGraw rush for 5 yards to the GREEN19, 1ST DOWN NASH (Silvey). 1-10 Green 14 Tidwell rush for 15 yards to the GREEN19, 1ST DOWN NASH (T. Brown). 1-10 Green 03 Tidwell rush for 19 yards to the GREEN0, 1ST DOWN NASH, TOUCHDOWN, clock 02: 29. 1-6 Green 03 Tidwell rush attempt good. 	R4 R5
 3-8 Green 32 Willis pass incomplete to Caldwell (McGraw). 4-8 Green 32 Willis punt 38 yards to the NASH30, Wilhoite return 5 yards to the NASH35 (Gilbert). <i>3 plays, 2 yards, 1:06</i> NASHVILLE CHRISTIAN drive start at 05:57. 1-10 Nash 35 Bituli rush for 4 yards to the NASH39 (Harris). 2-6 Nash 39 Tidwell pass complete to Neal for 14 yards to the GREEN47, 1ST DOWN NASH (Willis). 1-10 Green 47 PENALTY NASH false start (Shelton) 5 yards to the NASH48. 1-15 Nash 48 McGraw rush for 8 yards to the GREEN44 (Kilpatrick). 2-7 Green 44 Howard rush for 3 yards to the GREEN39 (Jones; Kilpatrick). 4-2 Green 39 McGraw rush for 2 yards to the GREEN39 (Jones; Kilpatrick). 1-10 Green 19 McGraw rush for 19 yards to the GREEN19, 1ST DOWN NASH (T. Brown). 1-10 Green 03 Tidwell rush for 19 yards to the GREEN0, 1ST DOWN NASH, TOUCHDOWN, clock 02:29. 1-6 Green 03 Tidwell rush attempt good. 	R4 R5
 3-8 Green 32 Willis pass incomplete to Caldwell (McGraw). 4-8 Green 32 Willis punt 38 yards to the NASH30, Wilhoite return 5 yards to the NASH35 (Gilbert). <i>3 plays, 2 yards, 1:06</i> NASHVILLE CHRISTIAN drive start at 05:57. 1-10 Nash 35 Bituli rush for 4 yards to the NASH39 (Harris). 2-6 Nash 39 Tidwell pass complete to Neal for 14 yards to the GREEN47, 1ST DOWN NASH (Willis). 1-10 Green 47 PENALTY NASH false start (Shelton) 5 yards to the NASH48. 1-15 Nash 48 McGraw rush for 8 yards to the GREEN44 (Kilpatrick). 2-7 Green 44 Howard rush for 2 yards to the GREEN39 (Jones; Kilpatrick). 4-2 Green 39 McGraw rush for 5 yards to the GREEN39 (Jones; Kilpatrick). 1-10 Green 19 McGraw rush for 19 yards to the GREEN19, 1ST DOWN NASH (T. Brown). 1-10 Green 03 Tidwell rush attempt good. 	R4 R5
 3-8 Green 32 Willis pass incomplete to Caldwell (McGraw). 4-8 Green 32 Willis punt 38 yards to the NASH30, Wilhoite return 5 yards to the NASH35 (Gilbert). <i>3 plays, 2 yards, 1:06</i> NASHVILLE CHRISTIAN drive start at 05:57. 1-10 Nash 35 Bituli rush for 4 yards to the NASH39 (Harris). 2-6 Nash 39 Tidwell pass complete to Neal for 14 yards to the GREEN47, 1ST DOWN NASH (Willis). 1-10 Green 47 PENALTY NASH false start (Shelton) 5 yards to the NASH48. 1-15 Nash 48 McGraw rush for 8 yards to the GREEN44 (Kilpatrick). 2-7 Green 41 McGraw rush for 2 yards to the GREEN41 (Jones). 3-4 Green 39 McGraw rush for 5 yards to the GREEN39 (Jones; Kilpatrick). 4-2 Green 39 McGraw rush for 15 yards to the GREEN19, 1ST DOWN NASH (Silvey). 1-10 Green 19 McGraw rush for 19 yards to the GREEN0, 1ST DOWN NASH (T. Brown). 1-10 Green 03 Tidwell rush for 19 yards to the GREEN0, 1ST DOWN NASH, TOUCHDOWN, clock 02: 29. 1-6 Green 03 Tidwell christian, clock 02: 29. 1-6 Green 03 Tidwell christian, clock 02: 29. 1-7 Green 03 Tidwell rush attempt good. 	R4 R5
 3-8 Green 32 Willis pass incomplete to Caldwell (McGraw). 4-8 Green 32 Willis punt 38 yards to the NASH30, Wilhoite return 5 yards to the NASH35 (Gilbert). 3 plays, 2 yards, 1:06 NASHVILLE CHRISTIAN drive start at 05:57. 1-10 Nash 35 Bituli rush for 4 yards to the NASH39 (Harris). 2-6 Nash 39 Tidwell pass complete to Neal for 14 yards to the GREEN47, 1ST DOWN NASH (Willis). 1-10 Green 47 PENALTY NASH false start (Shelton) 5 yards to the NASH48. 1-15 Nash 48 McGraw rush for 3 yards to the GREEN44 (Kilpatrick). 2-7 Green 44 Howard rush for 3 yards to the GREEN39 (Jones; Kilpatrick). 4-2 Green 39 McGraw rush for 2 yards to the GREEN39 (Jones; Kilpatrick). 1-10 Green 19 McGraw rush for 15 yards to the GREEN14, 1ST DOWN NASH (Silvey). 1-10 Green 19 McGraw rush for 19 yards to the GREEN39, IST DOWN NASH (T. Brown). 1-10 Green 03 Tidwell rush for 19 yards to the GREEN19, 1ST DOWN NASH, TOUCHDOWN, clock 02:29. 1-6 Green 03 Timeout Nashville Christian, clock 02:29. 1-6 Green 03 Tidwell rush attempt good. 8 plays, 65 yards, 3:28 Howard kickoff 46 yards to the GREEN14, Roberts return 31 yards to the GREEN45 (Myers), PENALTY NASH face mask 15 yards to the NASH40, 1st and 10, GREEN ball on NASH40. GREENBACK drive start at 02:29. 1-10 Nash 40 Willis pass intercepted by Watson at the NASH40, Watson return 0 yards to the NASH40, touchback. 	R4 R5
 3-8 Green 32 Willis pass incomplete to Caldwell (McGraw). 4-8 Green 32 Willis punt 38 yards to the NASH30, Wilhoite return 5 yards to the NASH35 (Gilbert). <i>3 plays, 2 yards, 1:06</i> NASHVILLE CHRISTIAN drive start at 05:57. 1-10 Nash 35 Bituli rush for 4 yards to the NASH39 (Harris). 2-6 Nash 39 Tidwell pass complete to Neal for 14 yards to the GREEN47, 1ST DOWN NASH (Willis). 1-10 Green 47 PENALTY NASH false start (Shelton) 5 yards to the NASH48. 1-15 Nash 48 McGraw rush for 8 yards to the GREEN44 (Kilpatrick). 2-7 Green 41 McGraw rush for 2 yards to the GREEN41 (Jones). 3-4 Green 39 McGraw rush for 5 yards to the GREEN39 (Jones; Kilpatrick). 4-2 Green 39 McGraw rush for 15 yards to the GREEN19, 1ST DOWN NASH (Silvey). 1-10 Green 19 McGraw rush for 19 yards to the GREEN0, 1ST DOWN NASH (T. Brown). 1-10 Green 03 Tidwell rush for 19 yards to the GREEN0, 1ST DOWN NASH, TOUCHDOWN, clock 02: 29. 1-6 Green 03 Tidwell christian, clock 02: 29. 1-6 Green 03 Tidwell christian, clock 02: 29. 1-7 Green 03 Tidwell rush attempt good. 	R4 R5
 3-8 Green 32 Willis pass incomplete to Caldwell (McGraw). 4-8 Green 32 Willis punt 38 yards to the NASH30, Wilholte return 5 yards to the NASH35 (Gilbert). <i>3 plays, 2 yards, 1:06</i> NASHVILLE CHRISTIAN drive start at 05:57. 1-10 Nash 35 Bituli rush for 4 yards to the NASH39 (Harris). 2-6 Nash 39 Tidwell pass complete to Neal for 14 yards to the GREEN47, 1ST DOWN NASH (Willis). 1-10 Green 47 PENALTY NASH false start (Shelton) 5 yards to the NASH48. 1-15 Nash 48 McGraw rush for 8 yards to the GREEN44 (Kilpatrick). 2-7 Green 44 Howard rush for 3 yards to the GREEN39 (Jones; Kilpatrick). 4-2 Green 39 McGraw rush for 5 yards to the GREEN34, 1ST DOWN NASH (Silvey). 1-10 Green 47 Tidwell rush for 15 yards to the GREEN14, ST DOWN NASH (Silvey). 1-10 Green 34 Tidwell rush for 19 yards to the GREEN0, 1ST DOWN NASH (T. Brown). 1-10 Green 03 Timeout Nashville Christian, clock 02: 29. 1-6 Green 03 Tidwell rush attempt good. <i>8 plays, 65 yards, 3:28</i> Howard kickoff 46 yards to the GREEN14, Roberts return 31 yards to the GREEN45 (Myers), PENALTY NASH face mask 15 yards to the NASH40, 1st and 10, GREEN ball on NASH40. GREENBACK drive start at 02: 29. 1-10 Nash 40 Willis pass intercepted by Watson at the NASH40, Watson return 0 yards to the NASH40, touchback. 	R4 R5
 3-8 Green 32 Willis pass incomplete to Caldwell (McGraw). 4-8 Green 32 Willis punt 38 yards to the NASH30, Wilhoite return 5 yards to the NASH35 (Gilbert). <i>3 plays, 2 yards, 1:06</i> NASHVILLE CHRISTIAN drive start at 05:57. 1-10 Nash 35 Bituli rush for 4 yards to the NASH39 (Harris). 2-6 Nash 39 Tidwell pass complete to Neal for 14 yards to the GREEN47, 1ST DOWN NASH (Willis). 1-10 Green 47 PENALTY NASH false start (Shelton) 5 yards to the NASH48. 1-15 Nash 48 McGraw rush for 3 yards to the GREEN44 (Kilpatrick). 2-7 Green 44 Howard rush for 3 yards to the GREEN41 (Jones). 3-4 Green 41 McGraw rush for 5 yards to the GREEN34, 1ST DOWN NASH (Silvey). 1-10 Green 19 McGraw rush for 15 yards to the GREEN19, 1ST DOWN NASH (Silvey). 1-10 Green 19 McGraw rush for 19 yards to the GREEN19, 1ST DOWN NASH, TOUCHDOWN, clock 02:29. 1-6 Green 03 Timeout Nashville Christian 14, Greenback 0	R4 R5 R6
 3-8 Green 32 Willis pass incomplete to Caldwell (McGraw). 4-8 Green 32 Willis punt 38 yards to the NASH30, Williotie return 5 yards to the NASH35 (Gilbert). <i>3 plays, 2 yards, 1:06</i> NASHVILLE CHRISTIAN drive start at 05:57. 1-10 Nash 35 Bituli rush for 4 yards to the NASH39 (Harris). 2-6 Nash 39 Tidwell pass complete to Neal for 14 yards to the GREEN47, 1ST DOWN NASH (Willis). 1-10 Green 47 PENALTY NASH false start (Shelton) 5 yards to the GREEN47, 1ST DOWN NASH (Willis). 1-15 Nash 48 McGraw rush for 8 yards to the GREEN44 (kilpatrick). 2-7 Green 44 Howard rush for 2 yards to the GREEN39 (Jones). 3-4 Green 41 McGraw rush for 5 yards to the GREEN39 (Jones). 3-4 Green 39 McGraw rush for 5 yards to the GREEN19, 1ST DOWN NASH (Silvey). 1-10 Green 34 Tidwell rush for 19 yards to the GREEN0, 1ST DOWN NASH (T. Brown). 1-10 Green 03 Tidwell rush attempt good. 1-6 Green 03 Tidwell rush attempt good. 1-6 Green 03 Tidwell rush attempt good. 1-76 Green 04 Howard kickoff 46 yards to the GREEN14, Roberts return 31 yards to the GREEN45 (Myers), PENALTY NASH face mask 15 yards to the NASH40, 1st and 10, GREEN ball on NASH40. GREENBACK drive start at 02:29. 1-10 Nash 40 Willis pass intercepted by Watson at the NASH40, 1st and 10, GREEN ball on NASH40. GREENBACK drive start at 02:09. 1-10 Nash 40 Willis pass intercepted by Watson at the NASH40, 1st and 10, GREEN ball on NASH40. <i>1 play, 0 yards, 0:20</i> NASHVILLE CHRISTIAN drive start at 02:09. 1-10 Nash 40 Tidwell rush for 3 yards to the NASH23 (Silvey), PENALTY GREEN face mask 15 yards to the NASH40, 1st and 10. 1-10 Nash 38 1st and 10. 	R4 R5 R6
 3-8 Green 32 Willis pass incomplete to Caldwell (McGraw). 4-8 Green 32 Willis punt 38 yards to the NASH30, Williotie return 5 yards to the NASH35 (Gilbert). <i>3 plays, 2 yards, 1:06</i> NASHVILLE CHRISTIAN drive start at 05:57. 1-10 Nash 35 Bituli rush for 4 yards to the NASH39 (Harris). 2-6 Nash 39 Tidwell pass complete to Neal for 14 yards to the GREEN47, 1ST DOWN NASH (Willis). 1-10 Green 47 PENALTY NASH false start (Shelton) 5 yards to the GREEN47, 1ST DOWN NASH (Willis). 2-7 Green 44 Howard rush for 8 yards to the GREEN39 (Jones). 3-4 Green 41 McGraw rush for 5 yards to the GREEN39 (Jones). 3-4 Green 41 McGraw rush for 5 yards to the GREEN39 (Jones). 3-4 Green 39 McGraw rush for 5 yards to the GREEN39 (Jones). 1-10 Green 34 Tidwell rush for 15 yards to the GREEN39 (Jones). 1-10 Green 19 McGraw rush for 5 yards to the GREEN0, 1ST DOWN NASH (Silvey). 1-10 Green 03 Tidwell rush for 19 yards to the GREEN0, 1ST DOWN NASH, TOUCHDOWN, clock 02: 29. 1-6 Green 03 Tidwell rush attempt good. Nashville Christian 14, Greenback 0 <i>8 plays, 65 yards, 3:28</i> Howard kickoff 46 yards to the GREEN14, Roberts return 31 yards to the GREEN45 (Myers), PENALTY NASH face mask 15 yards to the NASH40, 1st and 10, GREEN ball on NASH40. GREENBACK drive start at 02:09. 1-10 Nash 40 Willis pass intercepted by Watson at the NASH0, Watson return 0 yards to the NASH40. <i>1 play, 0 yards, 0:20</i> NASHVILLE CHRISTIAN drive start at 02:09. 1-10 Nash 20 Tidwell rush for 3 yards to the NASH23 (Silvey), PENALTY GREEN face mask 15 yards to the NASH40. 1-10 Nash 31 St and 10. 1-10 Nash 38 Ist and 10. 1-10 Nash 38 McGraw rush for 2 yards to the NASH40 (Hanley). 	R4 R5 R6
 3-8 Green 32 Willis pass incomplete to Caldwell (McGraw). <i>3 plays, 2 yards, 1:06</i> NASHVI LLE CHRI STI AN drive start at 05:57. 1-10 Nash 35 Bituli rush for 4 yards to the NASH39 (Harris). 2-6 Nash 39 Tidwell pass complete to Neal for 14 yards to the GREEN47, 1ST DOWN NASH (Willis). 1-10 Green 47 PENALTY NASH false start (Shelton) 5 yards to the NASH48. 1-15 Nash 48 McGraw rush for 8 yards to the GREEN44 (Kilpatrick). 2-7 Green 44 Howard rush for 3 yards to the GREEN41 (Jones). 3-4 Green 39 McGraw rush for 5 yards to the GREEN49, 1ST DOWN NASH (Silvey). 1-10 Green 03 Tidwell rush for 19 yards to the GREEN49, 1ST DOWN NASH (Silvey). 1-10 Green 10 McGraw rush for 19 yards to the GREEN40, 1ST DOWN NASH (Silvey). 1-10 Green 10 McGraw rush for 19 yards to the GREEN00, 1ST DOWN NASH (T. Brown). 1-10 Green 03 Timeout Nashville Christian 14, Greenback 0 <i>B plays, 65 yards, 3:28</i> Howard kickoff 46 yards to the GREEN14, Roberts return 31 yards to the GREEN45 (Myers), PENALTY NASH face mask 15 yards to the NASH40, 1st and 10, GREEN ball on NASH40. GREENBACK drive start at 02:29. 1-10 Nash 40 Willis pass intercepted by Watson at the NASH40, Watson return 0 yards to the NASH40, touchback. <i>1 play, 0 yards, 0:20</i> NASHVI LLE CHRISTIAN drive start at 02:09. 1-10 Nash 38 1st and 10. 1-10 Nash 38 1st and 10. 1-10 Nash 38 McGraw rush for 2 yards to the NASH23 (Silvey), PENALTY GREEN face mask 15 yards to the NASH23 (Silvey), 2-8 Nash 40 McGraw rush for 2 yards to the NASH40 (Hanley). 2-8 Nash 40 McGraw rush for 5 yards to the NASH40 (Hanley). 2-8 Nash 40 McGraw rush for 5 yards to the NASH40 (Hanley). 2-8 Nash 40 McGraw rush for 5 yards to the NASH45 (Harris). 	R4 R5 R6
 3-8 Green 32 Willis pass incomplete to Caldwell (McGraw). 4-8 Green 32 Willis punt 38 yards to the NASH30, Wilholte return 5 yards to the NASH35 (Gilbert). 3-plays, 2-yards, 7:06 NASHVILLE CHRISTIAN drive start at 05:57. 1-10 Nash 35 Bituli rush for 4 yards to the NASH39 (Harris). 2-6 Nash 39 Tidwell pass complete to Neal for 14 yards to the GREEN47, 1ST DOWN NASH (Willis). 1-10 Green 47 PENALTY NASH false start (Shelton) 5 yards to the NASH48. 1-15 Nash 48 McGraw rush for 8 yards to the GREEN44 (Kilpatrick). 2-7 Green 44 Howard rush for 2 yards to the GREEN39 (Jones; Kilpatrick). 4-2 Green 39 McGraw rush for 2 yards to the GREEN19, 1ST DOWN NASH (Slivey). 1-10 Green 19 McGraw rush for 19 yards to the GREEN0, 1ST DOWN NASH (Slivey). 1-10 Green 19 McGraw rush for 19 yards to the GREEN0, 1ST DOWN NASH, TOUCHDOWN, clock 02:29. 1-G Green 03 Timeout Nashville Christian, clock 02:29. 1-G Green 03 Timeout Nashville Christian, clock 02:29. 1-G Green 03 Tidwell rush attempt good. 8 plays, 65 yards, 3:28 Howard kickoff 46 yards to the GREEN14, Roberts return 31 yards to the GREEN45 (Myers), PENALTY NASH face mask 15 yards to the NASH40, 1st and 10, GREEN ball on NASH40. GREENBACK drive start at 02:29. 1-10 Nash 40 Willis pass intercepted by Watson at the NASH0, Watson return 0 yards to the NASH0, touchback. 1 play, 0 yards, 0:20 NASHVILLE CHRISTIAN drive start at 02:09. 1-10 Nash 38 Tst DOWN NASH. 1-10 Nash 38 McGraw rush for 3 yards to the NASH23 (Silvey), PENALTY GREEN face mask 15 yards to the NASH45 (Harris). 1-10 Nash 38 McGraw rush for 5 yards to the NASH40 (Hanley). 2-8 Nash 40 McGraw rush for 5 yards to the NASH40 (Hanley). 2-8 Nash 40 McGraw rush for 5 yards to the NASH40 (Hanley)	R4 R5 R6
 3-8 Green 32 Willis pass incomplete to Caldwell (McGraw). <i>3 plays, 2 yards, 1:06</i> NASHVI LLE CHRI STI AN drive start at 05:57. 1-10 Nash 35 Bituli rush for 4 yards to the NASH39 (Harris). 2-6 Nash 39 Tidwell pass complete to Neal for 14 yards to the GREEN47, 1ST DOWN NASH (Willis). 1-10 Green 47 PENALTY NASH false start (Shelton) 5 yards to the NASH48. 1-15 Nash 48 McGraw rush for 8 yards to the GREEN44 (Kilpatrick). 2-7 Green 44 Howard rush for 3 yards to the GREEN41 (Jones). 3-4 Green 39 McGraw rush for 5 yards to the GREEN49, 1ST DOWN NASH (Silvey). 1-10 Green 03 Tidwell rush for 19 yards to the GREEN49, 1ST DOWN NASH (Silvey). 1-10 Green 10 McGraw rush for 19 yards to the GREEN40, 1ST DOWN NASH (Silvey). 1-10 Green 10 McGraw rush for 19 yards to the GREEN00, 1ST DOWN NASH (T. Brown). 1-10 Green 03 Timeout Nashville Christian 14, Greenback 0 <i>B plays, 65 yards, 3:28</i> Howard kickoff 46 yards to the GREEN14, Roberts return 31 yards to the GREEN45 (Myers), PENALTY NASH face mask 15 yards to the NASH40, 1st and 10, GREEN ball on NASH40. GREENBACK drive start at 02:29. 1-10 Nash 40 Willis pass intercepted by Watson at the NASH40, Watson return 0 yards to the NASH40, touchback. <i>1 play, 0 yards, 0:20</i> NASHVI LLE CHRISTIAN drive start at 02:09. 1-10 Nash 38 1st and 10. 1-10 Nash 38 1st and 10. 1-10 Nash 38 McGraw rush for 2 yards to the NASH23 (Silvey), PENALTY GREEN face mask 15 yards to the NASH23 (Silvey), 2-8 Nash 40 McGraw rush for 2 yards to the NASH40 (Hanley). 2-8 Nash 40 McGraw rush for 5 yards to the NASH40 (Hanley). 2-8 Nash 40 McGraw rush for 5 yards to the NASH40 (Hanley). 2-8 Nash 40 McGraw rush for 5 yards to the NASH45 (Harris). 	R4 R5 R6

Play-by-Play Summary (1st quarter) Nashville Christian vs Greenback (Dec 04, 2015 at Cookeville, Tenn.)

	END	OF 1st (QUA	RTER	: Na	shvi	lle Chr	istian 1	4, Greenbad	ck 0	
Quarter Summary	Score	Time Poss	R	1st D P	owns X	с Т	Conve 3rd	rsions 4th	Rushing	Passing	Penalties
Nashville Christian Greenback	14 0	08:33 03:27	5 0	2 0	1 0	8 0	1-3 0-3	1-1 0-1	17-139 2-1	2-3-1-40 1-9-1-5	4-40 2-17

Quickie Statistics (1st quarter) Nashville Christian vs Greenback (Dec 04, 2015 at Cookeville, Tenn.)

		NASH	GREEN
	Score	14	0
	FIRST DOWNS	8	0
	RUSHES-YARDS (NET)	17-139	2-1
	PASSING YDS (NET)	40	5
	Passes Att-Comp-Int	3-2-1	9-1-1
	TOTAL OFFENSE PLAYS-YAR	DS 20-179	11-6
	Fumble Returns-Yards	0-0	0-0
	Punt Returns-Yards	2-8	0-0
	Kickoff Returns-Yards	0-0	3-55
	Interception Returns-Yards	1-0	1-16
	Punts (Number-Avg)	0-0.0	2-36.5
	Fumbles-Lost	0-0	0-0
	Penalties-Yards	4-40	2-17
	Possession Time	08:33	03:27
	Third-Down Conversions	2 of 4	0 of 3
	Fourth-Down Conversions	1 of 1	0 of 1
		Caraalaaala	
Nashville Christ	lan	Greenback	
Rushing	No. Gain Loss Net TD Lg Avg	Rushing	No. Gain Loss Net TD Lg Avg
Kyle Tidwell	4 48 0 48 0 30 12.0	Breeden Gilbert	1 2 0 2 0 2 2.0
Daniel Bituli	3 46 0 46 1 41 15.3	Hunter Willis	1 0 1 -1 0 0 -1.0
Mareio McGraw	8 41 2 39 1 19 4.9		
Blake Barfield	1 3 0 3 0 3 3.0		
Passing	CAL Vds TD Long Sack	Passing	C-A-I Yds TD Long Sack
Kyle Tidwell	<u>C-A-I Yds TD Long Sack</u> 2-3-1 40 0 26 0	Hunter Willis	<u>C-A-I Yds TD Long Sack</u> 1-8-1 5 0 5 0
Ryle Hawen	201 10 0 20 0	Kayne Roberts	0-1-0 0 0 0 0
Receiving	No. Yards TD Long	Receiving	No. Yards TD Long
Mareio McGraw	1 26 0 26	Kayne Roberts	1 5 0 5
TJ Neal	1 14 0 14		
Punting	No. Yds Avg Long In20 TB	Punting	No. Yds Avg Long In20 TB
Funning	NO. TUS AVY LONG THEO TO	Hunter Willis	<u>No. Yds Avg Long In20 TB</u> 2 73 36.5 38 0 0
		Hunter Willis	2 73 30.3 30 0 0
Punt Returns	No. Yards TD Long	Punt Returns	No. Yards TD Long
Lelan Wilhoite	2 8 0 5		
Kick Returns	No. Yards TD Long	Kick Returns	No. Yards TD Long
		Tucker Brown	1 6 0 6
		Tylor Jones	1 18 0 18
Tackles	UA-A Total Sacks TFL	Tackles	UA-A Total Sacks TFL
Xavier Myers	2-0 2 0.0 0.0	Tylor Jones	3-1 4 0.0 0.0
Mareio McGraw	1-0 1 0.0 0.0	Tucker Brown	3-0 3 0.0 1.0
Nate Hargrove	1-0 1 0.0 1.0	Josh Silvey	2-0 2 0.0 0.0
Carter Clark	1-0 1 0.0 0.0	Kevin Ogle	2-0 2 0.0 0.0
Qtr Time	Scoring Play		V-H
1st 07:03	NASH - Daniel Bituli 41 yd run (Blake B	arfield rush failed)	4-74 1:57 6 - 0
	NASH - Mareio McGraw 19 yd run (Kyle		
		,,	

Play-by-Play Summary (2nd quarter) Nashville Christian vs Greenback (Dec 04, 2015 at Cookeville, Tenn.)

 1-10 Green 38 Start of 2nd quarter, clock 12:00. 1-10 Green 38 McGraw rush for 2 yards to the GREEN36 (Harris). 2-8 Green 36 Wilholte rush for 9 yards to the GREEN27, 1ST DOWN NASH, out-of-bounds (T. Brown), X1 PENALTY GREEN personal foul (Gilbert) 14 yards to the GREEN13, 1ST DOWN NASH. 1-10 Green 13 Ist and 10. 1-10 Green 03 Tidwell rush for 13 yards to the GREEN0, 1ST DOWN NASH, TOUCHDOWN, clock 11:05. R1 1-6 Green 03 S. Marlin kick attempt qood. Restwille Christian 21, Greenback 0 <i>Bplays, 80 yards, 3:04</i> Howard kickoff 60 yards to the GREEN28 (Hargrove). 3-2 Green 20 Roberts rush for 4 yards to the GREEN28 (Hargrove). 3-2 Green 28 Willis pass complete to Kilpatrick for 12 yards to the GREEN40, 1ST DOWN GREEN, 0ut-of-bounds (McGraw). 1-10 Green 40 Willis rush for 1 yard to the GREEN41 (Bituli). 2-9 Green 41 Willis pass incomplete to Roberts (Howard). 3-9 Green 41 Willis pass incomplete to Kilpatrick for 5 yards to the GREEN46 (Bituli). 4-4 Green 46 Willis pass incomplete to Roberts (Howard). 2-10 Green 46 Tidwell pass incomplete to Roberts (Howard). 2-10 Green 46 Tidwell pass incomplete to Jackson for 51 yards to the GREEN0, 1ST DOWN NASH, TOUCHDOWN, clock 07:52. 1-6 Green 03 S. Marlin kick attempt qood. 2-10 Green 40 Tidwell pass incomplete to the GREEN14, Roberts return 20 yards to the GREEN34, out-of-bounds (McGraw). 2-10 Green 46 PENALTY NASH delay of game 5 yards to the GREEN0, 1ST DOWN NASH, TOUCHDOWN, clock 07:52. 1-6 Green 03 S. Marlin kick attempt qood. 2-10 Green 46 PENALTY ASH delay of game 5 yards to the GREEN34, fumble forced by Shelton, aut-of-bounds (Meal). 3-9 Green 41 Tidwell pass complete to Jackson for 51 yards to the GREEN34, out-of-bounds (Meal). 3-9 Green 31 S. Marlin kick attemp	
2-8 Green 36 Wilholte rush for 9 yards to the GREEN27, 1ST DOWN NASH, out-of-bounds (T. Brown), PENALTY GREEN personal foul (Gilbert) 14 yards to the GREEN13, 1ST DOWN NASH. 1.10 1-10 Green 13 Tidwell rush for 13 yards to the GREEN0, 1ST DOWN NASH, TOUCHDOWN, clock 11:05. R1 1-6 Green 03 S. Marlin kick attempt good. 8 plays, 80 yards, 3:04 Howard kickoff 60 yards to the GREEN2 (Barfield). 2-6 Green 24 Roberts rush for 4 yards to the GREEN28 (Bargrove). 3-2 Green 40 Willis pass complete to Kilpatrick for 12 yards to the GREEN40, 1ST DOWN GREEN, out-of-bounds (McGraw). 1-10 Green 41 Willis pass incomplete to Roberts (Howard). 9 3-2 Green 41 Willis pass incomplete to Roberts (Howard). 9 3-9 Green 41 Willis pass incomplete to Roberts (Howard). 9 3-9 Green 41 Willis pass incomplete to Roberts (Howard). 1 2-10 Green 46 Tidwell pass incomplete to Neal. 7 2-10 Green 40 Tidwell pass incomplete to Neal. 7 2-10 Green 40 Tidwell pass incomplete to Jackson for 51 yards to the GREEN0, 1ST DOWN NASH, TOUCHDOWN, clock 07:52. 1-16 1-16	
PENALTY GREEN personal foul (Gilbert) 14 yards to the GREEN13, 1ST DOWN NASH. 1-10 Green 13 Tist and 10. 1-10 Green 13 Tidwell rush for 13 yards to the GREEN0, 1ST DOWN NASH, TOUCHDOWN, clock 11:05. R1 1-G Green 03 S. Marlin kick attempt good. Nashville Christian 21, Greenback 0 <i>8 plays, 80 yards, 3:04</i> Howard kickoff 60 yards to the GREEN0, touchback. GREENBACK drive start at 11:05. 1-10 Green 20 Roberts rush for 4 yards to the GREEN24 (Barfield). 2-6 Green 24 Roberts rush for 4 yards to the GREEN28 (Hargrove). 3-2 Green 24 Roberts rush for 1 yards to the GREEN28 (Hargrove). 3-2 Green 41 Willis pass complete to Kilpatrick for 12 yards to the GREEN40, 1ST DOWN GREEN, P1 out-of-bounds (McGraw). 1-10 Green 40 Willis rush for 1 yard to the GREEN41 (Bituli). 2-9 Green 41 Willis pass incomplete to Roberts (Howard). 3-9 Green 41 Willis pass incomplete to Roberts (Howard). 3-9 Green 41 Willis pass incomplete to T. Brown, OB hurry by Shelton. <i>7 plays. 26 yards, 2:59</i> VASHVILLE CHRISTIAN drive start at 08:06. 2-10 Green 46 Tidwell pass incomplete to Neal. 2-10 Green 46 PENALTY NASH delay of game 5 yards to the GREEN0, 1ST DOWN NASH, TOUCHDOWN, P1 clock 07:52. 1-G Green 03 S. Marlin kick attempt good. 1-G Green 34 Roberts rush for 5 yards to the GREEN14, Roberts return 20 yards to the GREEN34, out-of-bounds (Neal). GREENBACK drive start at 07:52. 1-10 Green 34 Roberts rush for 5 yards to the GREEN39 (Shelton). 2-5 Green 34 Roberts rush for 5 yards to the GREEN39 (Shelton). 2-5 Green 34 Roberts rush for 5 yards to the GREEN34, fumble forced by Shelton, fumble by D. Divine recovered by NASH Lawless at GREEN35. <i>2 plays, 1 yard, 0:49</i> VASHVILLE CHRISTIAN drive start at 07:03.	
1-10 Green 13 1st and 10. 1-10 Green 13 Tidwell rush for 13 yards to the GREEN0, 1ST DOWN NASH, TOUCHDOWN, clock 11:05. R1 1-6 Green 03 S. Marlin kick attempt good. Nashville Christian 21, Greenback 0 8 plays, 80 yards, 3:04 Howard kickoff 60 yards to the GREEN24 (Barfield). 2-6 Green 24 Roberts rush for 4 yards to the GREEN28 (Hargrove). 3-2 Green 28 Willis pass complete to Kilpatrick for 12 yards to the GREEN40, 1ST DOWN GREEN, out-of-bounds (McGraw). 1-10 Green 40 Willis pass incomplete to Kilpatrick for 5 yards to the GREEN46 (Bituli). 2-9 Green 41 Willis pass incomplete to Naberts (Howard). 3-9 Green 41 Willis pass incomplete to Naberts (Howard). 3-9 Green 41 Willis pass incomplete to Naberts (Howards). 2-10 Green 46 Willis pass incomplete to Naberts (Howards). 2-10 Green 40 Tidwell pass incomplete to Naberts (Howards). 2-10 Green 40 Tidwell ogame 5 yards to the GREEN0, 1ST DOWN NASH, TOUCHDOWN, clock 07:52. 1-6 Green 03 S. Marlin kick attempt good. Asystick of a yards, 0:74 Howard k	
1-10 Green 13 Tidwell rush for 13 yards to the GREEN0, 1ST DOWN NASH, TOUCHDOWN, clock 11:05. R1 1-6 Green 03 S. Marlin kick attempt good. 8 plays, 80 yards, 3:04 8 Plays, 80 yards, 3:04 8 Howard kickoff 60 yards to the GREEN0, touchback. Green 20 Roberts rush for 4 yards to the GREEN24 (Barfield). 2-6 Green 24 Roberts rush for 1 yards to the GREEN28 (Hargrove). 9 3-2 Green 24 Roberts rush for 1 yards to the GREEN28 (Hargrove). 9 3-2 Green 24 Roberts rush for 1 yards to the GREEN28 (Hargrove). 9 3-2 Green 41 Willis pass complete to Kilpatrick for 12 yards to the GREEN40 (Bituli). 9 2-9 Green 41 Willis pass incomplete to Roberts (Howard). 9 9 3-9 Green 41 Willis pass incomplete to T.B. frow, 08 hurry by Shelton. 7 plays, 26 yards, 2:59 VASHVILLE CHRISTIAN drive start at 08:06. 11:00 Green 46 Tidwell pass complete to Neal. 2-10 Green 46 PENALTY NASH delay of game 5 yards to the GREEN0, 1ST DOWN NASH, TOUCHDOWN, P1 clock 07:52. 1-6 1-6 Green 03 S. Marlin kick attempt good. 2 plays, 46 yards, 0:14	
1-G Green 03 S. Marlin kick attempt good. Nashville Christian 21, Greenback 0 <i>B plays, 80 yards, 3:04</i> Howard kickoff 60 yards to the GREEN0, touchback. Green 20 Roberts rush for 4 yards to the GREEN24 (Barfield). 2-6 Green 24 Roberts rush for 4 yards to the GREEN28 (Hargrove). 3-2 3-2 Green 28 Willis pass complete to Kilpatrick for 12 yards to the GREEN40, 1ST DOWN GREEN, P1 out-of-bounds (McGraw). P1 1-10 Green 40 Willis pass incomplete to Roberts (Howard). 9 3-9 Green 41 Willis pass incomplete to T. Brown, OB hurry by Shelton. 7 plays, 26 yards, 2:59 VASHVILLE CHRISTIAN drive start at 08:06. 1-10 Green 46 Tidwell pass incomplete to Nael. 7 plays, 26 yards, 0:14 Advector of tidwell pass incomplete to Nael. 2-10 Green 46 PENALTY NASH delay of game 5 yards to the GREEN0, 1ST DOWN NASH, TOUCHDOWN, P1 Clock 07:52. 1-G Green 03 S. Marlin kick attempt good. 2 plays, 46 yards, 0:14 Howard kickoff 46 yards to the GREEN14, Roberts return 20 yards to the GREEN34, out-of-bounds (Neal). <td< td=""></td<>	
8 plays, 80 yards, 3:04 Howard kickoff 60 yards to the GREEN0, touchback. SREENBACK drive start at 11:05. 1-10 Green 20 Roberts rush for 4 yards to the GREEN24 (Barfield). 2-6 Green 24 Roberts rush for 4 yards to the GREEN28 (Hargrove). 3-2 Green 24 Willis pass complete to Kilpatrick for 12 yards to the GREEN40, 1ST DOWN GREEN, P1 out-of-bounds (McGraw). 1-10 Green 40 Willis pass incomplete to Roberts (Howard). 3-9 Green 41 Willis pass incomplete to Ributick for 5 yards to the GREEN46 (Bituli). 4-4 Green 46 Willis pass incomplete to T. Brown, OB hurry by Shelton. 7plays, 26 yards, 2:59 VASHVILLE CHRISTIAN drive start at 08:06. 1-10 Green 46 Tidwell pass incomplete to Neal. 2-10 Green 46 PKINTYNASH delay of game 5 yards to the ASH49. 2-15 Nash 49 Tidwell pass complete to Jackson for 51 yards to the GREEN0, 1ST DOWN NASH, TOUCHDOWN, clock 07:52. 1-G Green 03 S. Marlin kick attempt qood. 2 plays, 46 yards, 0:14 Howard kickoff 46 yards to the GREEN14, Roberts return 20 yards to the GREEN34, out-of-bounds (Neal). <td <="" colspane-34<="" td=""></td>	
Howard kickoff 60 yards to the GREENIO, touchback. GREENBACK drive start at 11:05. 1-10 Green 20 Roberts rush for 4 yards to the GREEN24 (Barfield). 2-6 Green 24 Roberts rush for 4 yards to the GREEN28 (Hargrove). 3-2 Green 28 Willis pass complete to Kilpatrick for 12 yards to the GREEN40, 1ST DOWN GREEN, P1 out-of-bounds (McGraw). 1-10 Green 40 Willis rush for 1 yard to the GREEN41 (Bituli). 2-9 Green 41 Willis pass incomplete to Roberts (Howard). 3-9 Green 41 Willis pass incomplete to T. Brown, OB hurry by Shelton. 7 plays, 26 yards, 2:59 VASHVILLE CHRISTIAN drive start at 08:06. 1-10 Green 46 Tidwell pass incomplete to Neal. 2-10 Green 46 PENALTY NASH delay of game 5 yards to the GREEN0, 1ST DOWN NASH, TOUCHDOWN, P1 clock 07:52. 1-6 Green 03 S. Marlin kick attempt good. SREENBACK drive start at 07:52. 1-10 Green 34 Roberts rush for 5 yards to the GREEN14, Roberts return 20 yards to the GREEN34, out-of-bounds (Neal). GREENBACK drive start at 07:52. 1-10 Green 34 Roberts rush for 5 yards to the GREEN34, fumble forced by Shelton, fumble by D. Divine recovered by NASH Lawless at GREEN35. 2 plays, 1 yard, 0:49 VASHVILLE CHRISTIAN drive start at 07:03.	
GREENBACK drive start at 11:05. 1-10 Green 20 Roberts rush for 4 yards to the GREEN24 (Barfield). 2-6 Green 28 Willis pass complete to Kilpatrick for 12 yards to the GREEN40, 1ST DOWN GREEN, out-of-bounds (McGraw). P1 3-2 Green 28 Willis rush for 1 yard to the GREEN41 (Bituli). P1 2-9 Green 40 Willis rush for 1 yard to the GREEN41 (Bituli). P1 3-9 Green 41 Willis pass incomplete to Roberts (Howard). 3-9 3-9 Green 40 Willis pass incomplete to Roberts (Howard). 7/plays. 26 yards to the GREEN46 (Bituli). 4-4 Green 46 Willis pass incomplete to T. Brown, QB hurry by Shelton. 7/plays. 26 yards, 2:59 VASHVILLE CHRISTIAN drive start at 08:06. Tidwell pass incomplete to Neal. 7/plays. 26 yards, 2:59 VASHVILLE CHRISTIAN drive start at 08:06. Tidwell pass incomplete to Neal. 2:10 2-10 Green 46 PENALTY NASH delay of game 5 yards to the GREEN0, 1ST DOWN NASH, TOUCHDOWN, P1 clock 07:52. 1-G Green 03 S. Marlin kick attempt good. 2/plays, 46 yards, 0:74 Howard kickoff 46 yards to the GREEN14, Roberts return 20 yards to the GREEN34, out-of-bounds (Neal). SREENBACK drive start at 07:52. <t< td=""></t<>	
 1-10 Green 20 Roberts rush for 4 yards to the GREEN24 (Barfield). 2-6 Green 24 Roberts rush for 4 yards to the GREEN28 (Hargrove). 3-2 Green 28 Willis pass complete to Kilpatrick for 12 yards to the GREEN40, 1ST DOWN GREEN, P1 out-of-bounds (McGraw). 1-10 Green 40 Willis rush for 1 yard to the GREEN41 (Bituli). 2-9 Green 41 Willis pass incomplete to Kilpatrick for 5 yards to the GREEN46 (Bituli). 4-4 Green 46 Willis pass incomplete to T. Brown, QB hurry by Shelton. 7 plays. 28 yards. 2:59 VASHVILLE CHRISTIAN drive start at 08:06. 1-10 Green 46 Tidwell pass incomplete to Neal. 2-10 Green 46 PENALTY NASH delay of game 5 yards to the GREEN0, 1ST DOWN NASH, TOUCHDOWN, P1 clock 07:52. 1-G Green 03 S. Marlin kick attempt good. 2 plays. 46 yards, 0:14 Howard kickoff 46 yards to the GREEN14, Roberts return 20 yards to the GREEN34, out-of-bounds (Neal). GREENBACK drive start at 07:52. 1-10 Green 34 Roberts rush for 5 yards to the GREEN39 (Shelton). 2-5 Green 39 D. Divine rush for loss of 5 yards to the GREEN34, fumble forced by Shelton, fumble by D. Divine recovered by NASH Lawless at GREEN35. 2 plays, 1 yard, 0:49 VASHVILLE CHRISTIAN drive start at 07:03. 	
2-6 Green 24 Roberts rush for 4 yards to the GREEN28 (Hargrove). 3-2 Green 28 Willis pass complete to Kilpatrick for 12 yards to the GREEN40, 1ST DOWN GREEN, out-of-bounds (McGraw). P1 1-10 Green 40 Willis rush for 1 yard to the GREEN41 (Bituli). P1 2-9 Green 41 Willis pass incomplete to Roberts (Howard). 3-9 3-9 Green 41 Willis pass complete to Kilpatrick for 5 yards to the GREEN46 (Bituli). 4-4 4-4 Green 46 Willis pass incomplete to T. Brown, QB hurry by Shelton. <i>T plays, 26 yards, 2:59</i> NASHVILLE CHRISTIAN drive start at 08:06. 1-10 Green 46 Tidwell pass incomplete to Neal. 2-10 Green 46 Tidwell pass complete to Neal. <i>T plays, 26 yards, 2:59</i> NASHVILLE CHRISTIAN drive start at 08:06. 1-10 Green 46 Tidwell pass complete to Neal. 2-10 Green 46 PENALTY NASH delay of game 5 yards to the GREEN0, 1ST DOWN NASH, TOUCHDOWN, P1 Clock 07:52. 1-G Green 03 S. Marlin kick attempt qood. Nashville Christian 28, Greenback 0 <i>2 plays, 46 yards, 0:14</i> Nover dickoff 46 yards to the GREEN14, Roberts return 20 yards to the GREEN34, out-of-bounds (Neal). Green 34 Roberts ru	
out-of-bounds (McGraw). 1-10 Green 40 Willis rush for 1 yard to the GREEN41 (Bituli). 2-9 Green 41 Willis pass incomplete to Roberts (Howard). 3-9 Green 41 Willis pass incomplete to Kilpatrick for 5 yards to the GREEN46 (Bituli). 4-4 Green 46 Willis pass incomplete to T. Brown, OB hurry by Shelton. <i>7 plays, 26 yards, 2:59</i> VASHVILLE CHRISTIAN drive start at 08:06. 1-10 Green 46 Tidwell pass incomplete to Neal. 2-10 Green 46 PENALTY NASH delay of game 5 yards to the NASH49. 2-15 Nash 49 Tidwell pass complete to Jackson for 51 yards to the GREEN0, 1ST DOWN NASH, TOUCHDOWN, P1 clock 07:52. 1-G Green 03 S. Marlin kick attempt good. <i>2 plays, 46 yards, 0:14</i> Howard kickoff 46 yards to the GREEN14, Roberts return 20 yards to the GREEN34, out-of-bounds (Neal). GREENBACK drive start at 07:52. 1-10 Green 34 Roberts rush for 5 yards to the GREEN39 (Shelton). 2-5 Green 39 D. Divine rush for loss of 5 yards to the GREEN34, fumble forced by Shelton, fumble by D. Divine recovered by NASH Lawless at GREEN35. <i>2 plays, 1 yard, 0:49</i> VASHVILLE CHRISTIAN drive start at 07:03.	
 1-10 Green 40 Willis rush for 1 yard to the GREEN41 (Bituli). 2-9 Green 41 Willis pass incomplete to Roberts (Howard). 3-9 Green 41 Willis pass complete to Kilpatrick for 5 yards to the GREEN46 (Bituli). 4-4 Green 46 Willis pass incomplete to T. Brown, QB hurry by Shelton. 7 plays, 26 yards, 2:59 NASHVILLE CHRISTIAN drive start at 08:06. 1-10 Green 46 Tidwell pass incomplete to Neal. 2-10 Green 46 PENALTY NASH delay of game 5 yards to the NASH49. 2-15 Nash 49 Tidwell pass complete to Jackson for 51 yards to the GREEN0, 1ST DOWN NASH, TOUCHDOWN, P1 clock 07:52. 1-G Green 03 S. Marlin kick attempt good. 2 howard kickoff 46 yards to the GREEN14, Roberts return 20 yards to the GREEN34, out-of-bounds (Neal). GREENBACK drive start at 07:52. 1-10 Green 34 Roberts rush for 5 yards to the GREEN39 (Shelton). 2-5 Green 39 D. Divine rush for 1 syards to the GREEN34, fumble forced by Shelton, fumble by D. Divine recovered by NASH Lawless at GREEN35. 2 plays, 1 yard, 0:49 NASHVILLE CHRISTIAN drive start at 07:03.	
 2-9 Green 41 Willis pass incomplete to Roberts (Howard). 3-9 Green 41 Willis pass complete to Kilpatrick for 5 yards to the GREEN46 (Bituli). 4-4 Green 46 Willis pass incomplete to T. Brown, OB hurry by Shelton. <i>7 plays, 26 yards, 2:59</i> VASHVILLE CHRISTIAN drive start at 08:06. 1-10 Green 46 Tidwell pass incomplete to Neal. 2-10 Green 46 PENALTY NASH delay of game 5 yards to the NASH49. 2-15 Nash 49 Tidwell pass complete to Jackson for 51 yards to the GREEN0, 1ST DOWN NASH, TOUCHDOWN, P1 clock 07:52. 1-G Green 03 S. Marlin kick attempt good. <i>2 plays, 46 yards, 0:14</i> Howard kickoff 46 yards to the GREEN14, Roberts return 20 yards to the GREEN34, out-of-bounds (Neal). GREENBACK drive start at 07:52. 1-10 Green 34 Roberts rush for 5 yards to the GREEN39 (Shelton). 2-5 Green 39 D. Divine rush for 10 synds to the GREEN34, fumble forced by Shelton, fumble by D. Divine recovered by NASH Lawless at GREEN35. <i>2 plays, 1 yard, 0:49</i> VASHVILLE CHRISTIAN drive start at 07:03.	
3-9 Green 41 Willis pass complete to Kilpatrick for 5 yards to the GREEN46 (Bituli). 4-4 Green 46 Willis pass incomplete to T. Brown, QB hurry by Shelton. <i>T plays, 26 yards, 2:59</i> NASHVILLE CHRISTIAN drive start at 08:06. 1-10 Green 46 Tidwell pass incomplete to Neal. 2-10 Green 46 PENALTY NASH delay of game 5 yards to the NASH49. 2-15 Nash 49 Tidwell pass complete to Jackson for 51 yards to the GREEN0, 1ST DOWN NASH, TOUCHDOWN, P1 clock 07:52. 1-G Green 03 S. Marlin kick attempt good. <i>2 plays, 46 yards, 0:14</i> Howard kickoff 46 yards to the GREEN14, Roberts return 20 yards to the GREEN34, out-of-bounds (Neal). GREENBACK drive start at 07:52. 1-10 Green 34 Roberts rush for 5 yards to the GREEN39 (Shelton). 2-5 Green 39 D. Divine rush for loss of 5 yards to the GREEN34, fumble forced by Shelton, fumble by D. Divine recovered by NASH Lawless at GREEN35. <i>2 plays, 1 yard, 0:49</i> NASHVILLE CHRISTIAN drive start at 07:03.	
 4-4 Green 46 Willis pass incomplete to T. Brown, QB hurry by Shelton. <i>7 plays, 26 yards, 2:59</i> NASHVILLE CHRISTIAN drive start at 08:06. 1-10 Green 46 Tidwell pass incomplete to Neal. 2-10 Green 46 PENALTY NASH delay of game 5 yards to the NASH49. 2-15 Nash 49 Tidwell pass complete to Jackson for 51 yards to the GREEN0, 1ST DOWN NASH, TOUCHDOWN, P1 clock 07:52. 1-G Green 03 S. Marlin kick attempt good. 2-10 Green 46 Penaltic kick off 46 yards to the GREEN14, Roberts return 20 yards to the GREEN34, out-of-bounds (Neal). GREENBACK drive start at 07:52. 1-10 Green 34 Roberts rush for 5 yards to the GREEN39 (Shelton). 2-5 Green 39 D. Divine rush for loss of 5 yards to the GREEN34, fumble forced by Shelton, fumble by D. Divine recovered by NASH Lawless at GREEN35. 2 plays, 1 yard, 0:49 	
T plays, 26 yards, 2:59 NASHVILLE CHRISTIAN drive start at 08:06. 1-10 Green 46 Tidwell pass incomplete to Neal. 2-10 Green 46 PENALTY NASH delay of game 5 yards to the NASH49. 2-15 Nash 49 Tidwell pass complete to Jackson for 51 yards to the GREENO, 1ST DOWN NASH, TOUCHDOWN, P1 clock 07:52. 1-6 Green 03 S. Marlin kick attempt good. Vashville Christian 28, Greenback 0 2 plays, 46 yards, 0:14 Howard kickoff 46 yards to the GREEN14, Roberts return 20 yards to the GREEN34, out-of-bounds (Neal). GREENBACK drive start at 07:52. 1-10 Green 34 Roberts rush for 5 yards to the GREEN39 (Shelton). 2-5 Green 39 D. Divine rush for loss of 5 yards to the GREEN34, fumble forced by Shelton, fumble by D. Divine recovered by NASH Lawless at GREEN35. 2 plays, 1 yard, 0:49	
 NASHVILLE CHRISTIAN drive start at 08:06. 1-10 Green 46 Tidwell pass incomplete to Neal. 2-10 Green 46 PENALTY NASH delay of game 5 yards to the NASH49. 2-15 Nash 49 Tidwell pass complete to Jackson for 51 yards to the GREENO, 1ST DOWN NASH, TOUCHDOWN, P1 clock 07:52. 1-G Green 03 S. Marlin kick attempt good. Nashville Christian 28, Greenback 0 2 plays, 46 yards, 0: 14 Howard kickoff 46 yards to the GREEN14, Roberts return 20 yards to the GREEN34, out-of-bounds (Neal). GREENBACK drive start at 07:52. 1-10 Green 34 Roberts rush for 5 yards to the GREEN39 (Shelton). 2-5 Green 39 D. Divine rush for loss of 5 yards to the GREEN34, fumble forced by Shelton, fumble by D. Divine recovered by NASH Lawless at GREEN35. 2 plays, 1 yard, 0:49 NASHVILLE CHRISTIAN drive start at 07:03.	
2-10 Green 46 2-15 Nash 49 1-G Green 03 S. Marlin kick attempt good. 1-G Green 04 Green	
2-15 Nash 49 Tidwell pass complete to Jackson for 51 yards to the GREENO, 1ST DOWN NASH, TOUCHDOWN, P1 clock 07:52. P1 1-G Green 03 S. Marlin kick attempt good. Nashville Christian 28, Greenback 0 2 plays, 46 yards, 0:14 Howard kickoff 46 yards to the GREEN14, Roberts return 20 yards to the GREEN34, out-of-bounds (Neal). P1 GREENBACK drive start at 07:52. 1-10 Green 34 Roberts rush for 5 yards to the GREEN39 (Shelton). P1 2-5 Green 39 D. Divine rush for loss of 5 yards to the GREEN35. 2 plays, 1 yard, 0:49 NASHVILLE CHRISTIAN drive start at 07:03.	
clock 07:52. 1-G Green 03 S. Marlin kick attempt good. Nashville Christian 28, Greenback 0 2 plays, 46 yards, 0:14 Howard kickoff 46 yards to the GREEN14, Roberts return 20 yards to the GREEN34, out-of-bounds (Neal). GREENBACK drive start at 07:52. 1-10 Green 34 Roberts rush for 5 yards to the GREEN39 (Shelton). 2-5 Green 39 D. Divine rush for loss of 5 yards to the GREEN34, fumble forced by Shelton, fumble by D. Divine recovered by NASH Lawless at GREEN35. 2 plays, 1 yard, 0:49	
1-G Green 03 S. Marlin kick attempt good. Nashville Christian 28, Greenback 0 2 plays, 46 yards, 0:14 Howard kickoff 46 yards to the GREEN14, Roberts return 20 yards to the GREEN34, out-of-bounds (Neal). GREENBACK drive start at 07:52. 1-10 Green 34 Roberts rush for 5 yards to the GREEN39 (Shelton). 2-5 Green 39 D. Divine rush for loss of 5 yards to the GREEN35. <i>2 plays, 1 yard, 0:49</i>	
Nashville Christian 28, Greenback 0 2 plays, 46 yards, 0:14 Howard kickoff 46 yards to the GREEN14, Roberts return 20 yards to the GREEN34, out-of-bounds (Neal). GREENBACK drive start at 07:52. 1-10 Green 34 Roberts rush for 5 yards to the GREEN39 (Shelton). 2-5 Green 39 D. Divine rush for loss of 5 yards to the GREEN35. 2 plays, 1 yard, 0:49 NASHVILLE CHRISTIAN drive start at 07:03.	
<i>2 plays, 46 yards, 0:14</i> Howard kickoff 46 yards to the GREEN14, Roberts return 20 yards to the GREEN34, out-of-bounds (Neal). GREENBACK drive start at 07:52. 1-10 Green 34 Roberts rush for 5 yards to the GREEN39 (Shelton). 2-5 Green 39 D. Divine rush for loss of 5 yards to the GREEN34, fumble forced by Shelton, fumble by D. Divine recovered by NASH Lawless at GREEN35. <i>2 plays, 1 yard, 0:49</i> NASHVILLE CHRISTIAN drive start at 07:03.	
out-of-bounds (Neal). GREENBACK drive start at 07:52. 1-10 Green 34 Roberts rush for 5 yards to the GREEN39 (Shelton). 2-5 Green 39 D. Divine rush for loss of 5 yards to the GREEN34, fumble forced by Shelton, fumble by D. Divine recovered by NASH Lawless at GREEN35. <i>2 plays, 1 yard, 0:49</i> NASHVILLE CHRISTIAN drive start at 07:03.	
GREENBACK drive start at 07:52. 1-10 Green 34 Roberts rush for 5 yards to the GREEN39 (Shelton). 2-5 Green 39 D. Divine rush for loss of 5 yards to the GREEN34, fumble forced by Shelton, fumble by D. Divine recovered by NASH Lawless at GREEN35. <i>2 plays, 1 yard, 0:49</i> NASHVILLE CHRISTIAN drive start at 07:03.	
1-10 Green 34Roberts rush for 5 yards to the GREEN39 (Shelton).2-5 Green 39D. Divine rush for loss of 5 yards to the GREEN34, fumble forced by Shelton, fumble by D. Divine recovered by NASH Lawless at GREEN35. 2 plays, 1 yard, 0:49NASHVILLE CHRISTIAN drive start at 07:03.	
2-5 Green 39 D. Divine rush for loss of 5 yards to the GREEN34, fumble forced by Shelton, fumble by D. Divine recovered by NASH Lawless at GREEN35. <i>2 plays, 1 yard, 0:49</i> NASHVILLE CHRISTIAN drive start at 07:03.	
Divine recovered by NASH Lawless at GREEN35. <i>2 plays, 1 yard, 0:49</i> NASHVILLE CHRISTIAN drive start at 07:03.	
<i>2 plays, 1 yard, 0:49</i> NASHVILLE CHRISTIAN drive start at 07:03.	
1-10 Green 35 Tidwell sacked for loss of 10 yards to the GREEN45 (Silvey; Summers).	
 2-20 Green 45 Timeout Nashville Christian, clock 06:31. 2-20 Green 45 Tidwell pass complete to Neal for 30 yards to the GREEN15, 1ST DOWN NASH, out-of-bounds P1 	
(Willis).	
1-10 Green 15 McGraw rush for no gain to the GREEN15, out-of-bounds (Kilpatrick), PENALTY NASH tripping	
15 yards to the GREEN30.	
1-25 Green 30 1st and 25.	
1-25 Green 30 Tidwell pass incomplete to McGraw.	
2-25 Green 30 PENALTY GREEN encroachment (Gilbert) 5 yards to the GREEN25.	
 2-20 Green 25 Tidwell rush for loss of 1 yard to the GREEN26 (Caldwell). 3-21 Green 26 Tidwell rush for 4 yards to the GREEN22, out-of-bounds (T. Brown). 	
4-17 Green 22 PENALTY NASH delay of game 5 yards to the GREEN27.	
4-22 Green 27 Tidwell pass incomplete to Neal (T. Brown).	
7 plays, 8 yards, 2:57	
GREENBACK drive start at 04:06.	
1-10 Green 27 Willis pass complete to Kilpatrick for 12 yards to the GREEN39, fumble forced by Watson,	
fumble by Kilpatrick recovered by NASH Bituli at NASH41.	
<i>1 play, 32 yards, 0:11</i> NASHVILLE CHRISTIAN drive start at 03:55.	
1-10 Nash 41 Howard rush for loss of 7 yards to the NASH34 (Roberts).	
2-17 Nash 34 McGraw rush for 66 yards to the GREENO, 1ST DOWN NASH, TOUCHDOWN, clock 03:01. R1	
1-G Green 03 S. Marlin kick attempt good.	
Nashville Christian 35, Greenback 0	
<i>2 plays, 59 yards, 0:54</i> Howard kickoff 41 yards to the CPEEN10, T. Brown return 1 yards to the CPEEN20	
Howard kickoff 41 yards to the GREEN19, T. Brown return 1 yards to the GREEN20, out-of-bounds.	
GREENBACK drive start at 03:01.	
1-10 Green 20 Willis pass complete to Roberts for 40 yards to the NASH40, 1ST DOWN GREEN (Sullivan). P2	
1-10 Nash 40 Willis pass incomplete to Roberts, QB hurry by Sullivan.	
2-10 Nash 40 Willis pass complete to D. Divine for no gain to the NASH40 (Watson; Sullivan).	
3-10 Nash 40 Willis pass complete to Roberts for 30 yards to the NASH10, 1ST DOWN GREEN, out-of-bounds P3	
(Howard), QB hurry by Hargrove. 1-G Nash 10 Willis pass incomplete to Jones (McGraw).	
1 - 0 mast to write pass incomplete to julies (incomes).	

Play-by-Play Summary (2nd quarter) Nashville Christian vs Greenback (Dec 04, 2015 at Cookeville, Tenn.)

()	/illis pass intercepted by Watson at the NASH0, Watson return 19 yards to the NASH19 Jones), PENALTY GREEN personal foul (D. Divine) 15 yards to the NASH34, 1st and 10, NASH all on NASH34.	
	6 plays, 70 yards, 1:28	
NASHVILLE CHRISTIAN d	Irive start at 01:33.	
	ite rush for 3 yards to the NASH37, fumble forced by Thacker, fumble by Wilhoite ered by GREEN Hanley at NASH32.	
	1 play, minus 2 yards, 0:09	
GREENBACK drive start at	t 01:24.	
1-10 Nash 32 W	/illis pass incomplete to T. Brown, QB hurry by Shelton.	
2-10 Nash 32 Ro	oberts rush for loss of 2 yards to the NASH34 (Shelton).	
3-12 Nash 34 Ti	imeout Greenback, clock 01:12.	
3-12 Nash 34 W	/illis pass complete to Jones for 10 yards to the NASH24 (Barfield).	
4-2 Nash 24 Ti	imeout Greenback, clock 00:53.	
4-2 Nash 24 Ro	oberts rush for 2 yards to the NASH22, 1ST DOWN GREEN, out-of-bounds (Howard).	R4
1-10 Nash 22 W	/illis pass incomplete to Jones (Sullivan).	
	/illis pass incomplete to Roberts, PENALTY NASH personal foul 11 yards to the NASH11, 1ST OWN GREEN, NO PLAY.	X5
1-10 Nash 11 W	/illis pass incomplete to Roberts.	
2-10 Nash 11 W	/illis pass complete to T. Brown for 11 yards to the NASH0, 1ST DOWN GREEN, TOUCHDOWN,	P6
cl	lock 00:28.	
<u> </u>	amsey kick attempt good.	
	Nashville Christian 35, Greenback 7	
	7 plays, 32 yards, 0:56	
	/illis kickoff 19 yards to the NASH41, Howard return 0 yards to the NASH41	
A)	Allison; Silvey).	
NASHVILLE CHRISTIAN d		
1-10 Nash 41 TEAM	rush for loss of 1 yard to the NASH40.	
End of	f half, clock 00:00.	
	1 play, minus 1 yard, 0:28	

					piuy,		us i yu	10, 0.20	/		
	END	OF 2nd	QUA	RTEF	R: Na	ishv	ille Chr	ristian 3	35, Greenba	nck 7	
		Time		1st D	owns	5	Conve	ersions			
Quarter Summary	Score	Poss	R	Ρ	Х	Т	3rd	4th	Rushing	Passing	Penalties
Nashville Christian	21	05:37	3	2	1	6	0-1	0-1	11-73	2-5-0-81	4-36
Greenback	7	06:23	1	4	1	6	2-4	1-2	7-10	8-16-1-140	3-34

Quickie Statistics (Halftime) Nashville Christian vs Greenback (Dec 04, 2015 at Cookeville, Tenn.)

	NASH	GREEN
Score	35	7
FIRST DOWNS	14	6
RUSHES-YARDS (NET)	28-212	9-11
PASSING YDS (NET)	121	145
Passes Att-Comp-Int	8-4-1	25-9-2
TOTAL OFFENSE PLAYS-YARDS	36-333	34-156
Fumble Returns-Yards	0-0	0-0
Punt Returns-Yards	2-8	0-0
Kickoff Returns-Yards	1-0	5-76
Interception Returns-Yards	2-19	1-16
Punts (Number-Avg)	0-0.0	2-36.5
Fumbles-Lost	1-1	2-2
Penalties-Yards	8-76	5-51
Possession Time	14:10	09:50
Third-Down Conversions	2 of 5	2 of 7
Fourth-Down Conversions	1 of 2	1 of 3

Greenback

Nashville Christian

Nashvine China	Stiall	GIEEIIDACK	
Rushing	No. Gain Loss Net TD Lg Avg	Rushing No. Gain Loss Net	TD Lg Avg
Mareio McGraw	11 109 2 107 2 66 9.7	Kayne Roberts 5 15 2 13	0 5 2.6
Kyle Tidwell	8 65 11 54 1 30 6.8	Breeden Gilbert 1 2 0 2	0 2 2.0
Daniel Bituli	3 46 0 46 1 41 15.3	Hunter Willis 2 1 1 0	0 1 0.0
Lelan Wilhoite	2 9 2 7 0 9 3.5	Devin Divine 1 0 4 -4	0 0 -4.0
Passing	<u>C-A-I Yds TD Long Sack</u> 4-8-1 121 1 51 1	Passing C-A-I Yds TD	Long Sack
Kyle Tidwell	4-8-1 121 1 51 1	Hunter Willis 9-24-2 145 1	40 0
		Kayne Roberts0-1-000	0 0
Receiving	No. Yards TD Long		ong
TJ Neal	2 44 0 30	Kayne Roberts 3 75 0	40
Jaylon Jackson	1 51 1 51	Tavin Kilpatrick 3 49 0	12
Mareio McGraw	1 26 0 26	Tucker Brown 1 11 1	11
		Tylor Jones 1 10 0	10
Punting	No. Yds Avg Long In20 TB	Punting No. Yds Avg Lor	ng In20 TB
runnig	NO. TUS AVY LONG THEO TO	PuntingNo.YdsAvgLorHunter Willis27336.53	<u>19 1120 1D</u> 38 0 0
Punt Returns	No. Yards TD Long	Punt Returns No. Yards TD Lo	ong
Lelan Wilhoite	2 8 0 5		
Kick Returns	No. Yards TD Long	Kick Returns No. Yards TD Lo	ong
Howard	1 0 0 0	Kayne Roberts 2 51 0	31
		Tucker Brown 2 7 0	6
Tookloo	LIA A Total Socks TEL	Taaklaa IIA A Tatal Saaka	
Tackles Austin Shelton	UA-A Total Sacks TFL 3-0 3 0.0 2.0	TacklesUA-ATotalSacksTucker Brown5-050.0	
Jesse Watson	2-1 3 0.0 0.0	Tylor Jones 4-1 5 0.0	
Mareio McGraw	2-0 2 0.0 0.0	Josh Silvey 2-2 4 0.5	
Blake Barfield	2-0 2 0.0 0.0	Hunter Willis 3-0 3 0.0	
Diake Dai neiu	2-0 2 0.0 0.0		, 0.0
<u>Otr</u> Time	Scoring Play		V-H
1st 07:03	NASH - Daniel Bituli 41 yd run (Blake Ba		6 - 0
02:29	NASH - Mareio McGraw 19 yd run (Kyle		14 - 0
2nd 11:05	NASH - Kyle Tidwell 13 yd run (Stetson		21 - 0
07:52	NASH - Jaylon Jackson 51 yd pass from Kyle Tidwell (S		28 - 0
03:01	NASH - Mareio McGraw 66 yd run (Stets		35 - 0
00:28	GREEN - Tucker Brown 11 yd pass from Hunter Willis (Creed Ramsey kick), 7-32 0:56	35 - 7

Play-by-Play Summary (3rd quarter) Nashville Christian vs Greenback (Dec 04, 2015 at Cookeville, Tenn.)

Start of 3rd quarter, clock 12:00.

2-11 Nash 40 Change of possession, GREEN ball on GREEN40, 1st and 10.

GREENBACK drive start at 12:00.

Willis kickoff 14 yards to the NASH46, on-side kick, recovered by NASH Barfield on NASH45.

NASHVILLE CHRISTIAN drive start at 12:00.

- 1-10 Nash 45 Barfield rush for 14 yards to the GREEN41, 1ST DOWN NASH (Roberts).
- 1-10 Green 41 Barfield rush for 3 yards to the GREEN38 (Ogle; Harris).
- 2-7 Green 38 Barfield rush for loss of 2 yards to the GREEN40 (Hanley).
- 3-9 Green 40 PENALTY NASH delay of game 5 yards to the GREEN45.
- 3-14 Green 45 Barfield rush for 3 yards to the GREEN42 (Russell; Ogle).
- 4-11 Green 42 Howard punt 42 yards to the GREENO, touchback.

4 plays, 13 yards, 2:42

R15

R16

R17

GREENBACK drive start at 09:18.

- 1-10 Green 20 Willis pass complete to Kilpatrick for 8 yards to the GREEN28 (Barfield).
- 2-2 Green 28 Willis pass incomplete to Roberts (Howard).
- 3-2 Green 28 Willis pass intercepted by Sayles at the GREEN42, Sayles return 16 yards to the GREEN26 (Silvey).

3 plays, 8 yards, 0:52

NASHVILLE CHRISTIAN drive start at 08:26.

- 1-10 Green 26 Tidwell rush for 1 yard to the GREEN25 (Thacker).
- 2-9 Green 25 Tidwell rush for 4 yards to the GREEN21 (Harris).
- 3-5 Green 21 Tidwell rush for no gain to the GREEN21 (Silvey).
- 4-5 Green 21 PENALTY NASH false start (Watson) 5 yards to the GREEN26.
- 4-10 Green 26 Tidwell pass incomplete to Neal.

4 plays, 0 yards, 2:25

GREENBACK drive start at 06:01.

- 1-10 Green 26 Willis sacked for loss of 11 yards to the GREEN15 (Sullivan).
- 2-21 Green 15 Willis pass intercepted by Howard at the NASH48, Watson return 0 yards to the NASH48 (Jones).

2 plays, minus 11 yards, 0:59

NASHVILLE CHRISTIAN drive start at 05:02.

- 1-10 Nash 48 Barfield rush for 1 yard to the NASH49 (Thacker).
- 2-9 Nash 49 Barfield rush for 8 yards to the GREEN43 (Rhyne).
- 3-1 Green 43 Barfield rush for no gain to the GREEN43 (Silvey).
- 4-1 Green 43 Tidwell rush for 3 yards to the GREEN40, 1ST DOWN NASH (Thacker).
- 1-10 Green 40 Barfield rush for 1 yard to the GREEN39 (Silvey).
- 2-9 Green 39 PENALTY NASH delay of game 5 yards to the GREEN44.
- 2-14 Green 44 Tidwell pass complete to Collier for 7 yards to the GREEN37 (Caldwell).
- 3-7 Green 37 McGraw rush for 7 yards to the GREEN30, 1ST DOWN NASH, out-of-bounds (Roberts).
- 1-10 Green 30 Barfield rush for 30 yards to the GREENO, 1ST DOWN NASH, TOUCHDOWN, clock 00:49. R18
- 1-G Green 03 S. Marlin kick attempt good.

Nashville Christian 42, Greenback 7

8 plays, 52 yards, 4:13

Howard kickoff 51 yards to the GREEN9, Jones return 3 yards to the GREEN12 (Watson).

GREENBACK drive start at 00:49.

The clock will now run without stopping.

stopping.		
END OF 3rd QUARTER: I	Nashville Christian 42	, Greenback 7

		Time		1st D	owns	5	Conve	rsions			
Quarter Summary	Score	Poss	R	Ρ	Х	Т	3rd	4th	Rushing	Passing	Penalties
Nashville Christian	7	09:20	4	0	0	4	1-4	1-2	14-73	1-2-0-7	3-15
Greenback	0	02:40	0	0	0	0	0-1	0-0	1-(-11)	1-4-2-8	0-0

Quickie Statistics (3rd quarter) Nashville Christian vs Greenback (Dec 04, 2015 at Cookeville, Tenn.)

	NASH	GREEN
Score	42	7
FIRST DOWNS	18	6
RUSHES-YARDS (NET)	42-285	10-0
PASSING YDS (NET)	128	153
Passes Att-Comp-Int	10-5-1	29-10-4
TOTAL OFFENSE PLAYS-YARDS	52-413	39-153
Fumble Returns-Yards	0-0	0-0
Punt Returns-Yards	2-8	0-0
Kickoff Returns-Yards	1-0	6-79
Interception Returns-Yards	4-35	1-16
Punts (Number-Avg)	1-42.0	2-36.5
Fumbles-Lost	1-1	2-2
Penalties-Yards	11-91	5-51
Possession Time	23:30	12:30
Third-Down Conversions	3 of 9	2 of 8
Fourth-Down Conversions	2 of 4	1 of 3

Nashville Christian

Nashville Chris	stian	Greenback		
Rushing	No. Gain Loss Net TD Lg Avg	Rushing	No. Gain Loss Net TD	Lg Avg
Mareio McGraw	12 116 2 114 2 66 9.5	Kayne Roberts	5 15 2 13 0	
Kyle Tidwell Blake Barfield	12 73 11 62 1 30 5.2 10 63 2 61 1 30 6.1	Breeden Gilbert Devin Divine	1 2 0 2 0 1 0 4 -4 0	
Daniel Bituli	3 46 0 46 1 41 15.3	Hunter Willis	$\begin{array}{cccccccccccccccccccccccccccccccccccc$	
Danior Ditan				
Passing	C-A-I Yds TD Long Sack	Passing		ong Sack
Kyle Tidwell	5-10-1 128 1 51 1	Hunter Willis	10-28-4 153 1	40 1
		Kayne Roberts	0-1-0 0 0	0 0
Receiving	No. Yards TD Long	Receiving	No. Yards TD Long	q
TJ Neal	2 44 0 30	Tavin Kilpatrick	4 57 0 1	_
Jaylon Jackson	1 51 1 51	Kayne Roberts	3 75 0 4	
Mareio McGraw	1 26 0 26 1 7 0 7	Tucker Brown	1 11 1 1 1 10 0 1	
Bryce Collier	1 7 0 7	Tylor Jones		0
Punting	No. Yds Avg Long In20 TB	Punting	No. Yds Avg Long	<u>In20 TB</u>
Howard	1 42 42.0 42 0 1	Hunter Willis	2 73 36.5 38	0 0
Punt Returns	No. Yards TD Long	Punt Returns	No. Yards TD Long	r
Lelan Wilhoite	No. Yards TD Long	Full Returns	NO. FAILUS TE EUR	1_
Kick Returns	No. Yards TD Long	Kick Returns	No. Yards TD Long	
Howard	1 0 0 0	Kayne Roberts	$2 51 0 3^{-1}$	
		Tucker Brown	2 7 0 0	6
Tackles	UA-A Total Sacks TFL	Tackles	UA-A Total Sacks	TFL
Jesse Watson	3-1 4 0.0 0.0	Josh Silvey	6-2 8 0.5	0.5
Blake Barfield	3-0 3 0.0 0.0	Tylor Jones	5-1 6 0.0	0.0
Austin Shelton	3-0 3 0.0 2.0	Tucker Brown	5-0 5 0.0	1.0
Andrew Sullivan	2-1 3 1.0 1.0	Jaden Harris	4-1 5 0.0	0.0
<u>Qtr</u> Time	Scoring Play			V-H
1st 07:03	NASH - Daniel Bituli 41 yd run (Blake B			6 - 0
02:29	NASH - Mareio McGraw 19 yd run (Kyle			14 - 0
2nd 11:05	NASH - Kyle Tidwell 13 yd run (Stetson			21 - 0
07:52	NASH - Jaylon Jackson 51 yd pass from Kyle Tidwell (S			28 - 0
03:01 00:28	NASH - Mareio McGraw 66 yd run (Stets GREEN - Tucker Brown 11 yd pass from Hunter Willis (35 - 0 35 - 7
3rd 00:49	NASH - Blake Barfield 30 yd run (Stetso			42 - 7
		,, 0 02		

Play-by-Play Summary (4th quarter) Nashville Christian vs Greenback (Dec 04, 2015 at Cookeville, Tenn.)

1-10 Greer		
1-10 Greer	5	s to the GREEN19 (Watson).
2-3 Greer	n 19 Willis pass complete to	Roberts for 6 yards to the GREEN25, 1ST DOWN GREEN (Jackson). P7
1-10 Greer	n 25 Willis pass incomplete	o Roberts (Sullivan).
2-10 Greer	n 25 Willis pass complete to	D. Divine for 3 yards to the GREEN28 (Sullivan).
3-7 Greer	n 28 Willis pass complete to	Kilpatrick for 14 yards to the GREEN42, 1ST DOWN GREEN (Sayles). P8
1-10 Greer	n 42 Willis pass incomplete	o Roberts (Sayles).
2-10 Greer	n 42 Willis rush for 24 yards	to the NASH34, 1ST DOWN GREEN, out-of-bounds (Bituli). R9
1-10 Nash	34 Willis pass complete to	Caldwell for 2 yards to the NASH32, out-of-bounds (Howard).
2-8 Nash	32 Willis pass complete to	Gilbert for 7 yards to the NASH25 (Watson; Sayles).
3-1 Nash	25 Willis rush for no gain	o the NASH25 (Hargrove).
4-1 Nash	25 Willis rush for 2 yards	b the NASH23, 1ST DOWN GREEN (Shelton). R10
1-10 Nash	23 PENALTY GREEN false	tart (Roberts) 5 yards to the NASH28.
1-15 Nash		Jones for 1 yard to the NASH27.
2-14 Nash	27 Willis rush for 12 yards	to the NASH15 (Sullivan).
3-2 Nash	15 Willis rush for 6 yards	b the NASH9, 1ST DOWN GREEN (Hargrove). R11
1-G Nash	09 Roberts rush for 9 yard	s to the NASH0, TOUCHDOWN, clock 01:22.
1-G Nash	03 Ramsey kick attempt g	bod.
<u>The clock will now</u>	run normally.	
	Nash	ville Christian 42, Greenback 14
		15 plays, 88 yards, 11:27
		o the NASH47, on-side kick, recovered by NASH Irvin on NASH43,
	PENALTY GREEN kick c	tching interference declined.
NASHVILLE CHR	ISTIAN drive start at 01:22.	
1-10 Nash 43	TEAM rush for loss of 2 var	s to the NASH41

- TEAM rush for loss of 2 yards to the NASH41. 1-10 Nash 43
- TEAM rush for loss of 1 yard to the NASH40. TEAM rush for loss of 1 yard to the NASH39. 2-12 Nash 41
- 3-13 Nash 40
 - End of game, clock 00:00.

	3	plays,	minus 4	yards,	1:22	
--	---	--------	---------	--------	------	--

|--|

		Time		1st D	owns	5	Conve	rsions			
Quarter Summary	Score	Poss	R	Ρ	Х	Т	3rd	4th	Rushing	Passing	Penalties
Nashville Christian	0	01:22	0	0	0	0	0-1	0-0	3-(-4)	0-0-0-0	0-0
Greenback	7	10:38	3	2	0	5	2-3	1-1	7-60	6-8-0-33	1-5

Quickie Statistics (4th quarter) Nashville Christian vs Greenback (Dec 04, 2015 at Cookeville, Tenn.)

	NASH	GREEN
Score	42	14
FIRST DOWNS	18	11
RUSHES-YARDS (NET)	45-281	17-60
PASSING YDS (NET)	128	186
Passes Att-Comp-Int	10-5-1	37-16-4
TOTAL OFFENSE PLAYS-YARDS	55-409	54-246
Fumble Returns-Yards	0-0	0-0
Punt Returns-Yards	2-8	0-0
Kickoff Returns-Yards	1-0	6-79
Interception Returns-Yards	4-35	1-16
Punts (Number-Avg)	1-42.0	2-36.5
Fumbles-Lost	1-1	2-2
Penalties-Yards	11-91	6-56
Possession Time	24:52	23:08
Third-Down Conversions	3 of 10	4 of 11
Fourth-Down Conversions	2 of 4	2 of 4

Nashville Christian

Nashville Chris	stian	Greenback						
Rushing	No. Gain Loss Net TD Lg Avg	Rushing	No. Gain Loss Net TD Lg A					
Mareio McGraw	12 116 2 114 2 66 9.5	Hunter Willis		4.1				
Kyle Tidwell Blake Barfield	12 73 11 62 1 30 5.2 10 63 2 61 1 30 6.1	Kayne Roberts Breeden Gilbert		4.1 2.0				
Daniel Bituli	3 46 0 46 1 41 15.3	Devin Divine		2.0 4.0				
Danier Ditali	3 40 0 40 1 41 13.3	Devin Divine		T . O				
Passing	C-A-I Yds TD Long Sack	Passing	C-A-I Yds TD Long Sa	ick				
Kyle Tidwell	5-10-1 128 1 51 1	Hunter Willis	16-36-4 186 1 40	1				
		Kayne Roberts	0-1-0 0 0 0	0				
Receiving	No. Yards TD Long	Receiving	No. Yards TD Long					
TJ Neal	2 44 0 30	Tavin Kilpatrick	5 71 0 14					
Jaylon Jackson	1 51 1 51	Kayne Roberts	4 81 0 40					
Mareio McGraw	1 26 0 26	Tylor Jones	2 11 0 10					
Bryce Collier	1 7 0 7	Devin Divine	2 3 0 3					
Punting	No. Yds Avg Long In20 TB	Punting	No. Yds Avg Long In20	ΤВ				
Howard	1 42 42.0 42 0 1	Hunter Willis	2 73 36.5 38 0	0				
Punt Returns	No. Yards TD Long	Punt Returns	<u>No. Yards TD Long</u>					
Lelan Wilhoite	2 8 0 5							
Kick Returns	No. Yards TD Long	Kick Returns	No. Yards TD Long					
Howard	1 0 0 0	Tucker Brown	2 7 0 6					
		Tylor Jones	2 21 0 18					
Tackles	UA-A Total Sacks TFL	Tackles	UA-A Total Sacks TFL					
Jesse Watson	4-2 6 0.0 0.0	Josh Silvey	6-2 8 0.5 0.5					
Andrew Sullivan	4-1 5 1.0 1.0	Tylor Jones	5-1 6 0.0 0.0					
Austin Shelton	4-0 4 0.0 2.0	Tucker Brown	5-0 5 0.0 1.0					
Nate Hargrove	4-0 4 0.0 1.0	Jaden Harris	4-1 5 0.0 0.0					
Qtr Time	Scoring Play		V-H					
<u>Qtr Time</u> 1st 07:03	NASH - Daniel Bituli 41 yd run (Blake B	arfield rush failed) 4						
02:29	NASH - Daniel Bituli 41 yu run (Blake Barneld rush lailed), 4-74 1.57 0 - 0 NASH - Mareio McGraw 19 yd run (Kyle Tidwell rush), 8-65 3:28 14 - 0							
2nd 11:05	NASH - Marelo McGraw 19 yd run (Njie Huweir rush), 8-85 3.28 14 - 0 NASH - Kyle Tidwell 13 yd run (Stetson Marlin kick), 8-80 3:04 21 - 0							
07:52		NASH - Jaylon Jackson 51 yd pass from Kyle Tidwell (Stetson Marlin kick), 2-46 0:14 28 - 0						
03:01	NASH - Mareio McGraw 66 yd run (Stets							
00:28	GREEN - Tucker Brown 11 yd pass from Hunter Willis (7				
3rd 00:49	NASH - Blake Barfield 30 yd run (Stetso	on Marlin kick), 8-52	4:13 42 - 7	7				
4th 01:22	GREEN - Kayne Roberts 9 yd run (Creed	d Ramsey kick), 15-8	8 11:27 42 - 1	4				

November 7 - December 5, 2014





November 8 - December 6, 2013






November 2 - November 30, 2012






November 4 - December 2, 2011





November 5 - December 3, 2010





November 3 - December 1, 2000





November 5 - December 3, 1999





November 6 - December 4, 1998





November 7 - December 5, 1997





November 8 - December 6, 1996





November 7 - December 6, 1986



