

Independence High School Football Thompson's Station, TN



POSTSEASON HISTORY REPORT GENERATED JULY 3, 2025

Summary

Championship Record: 20-15 Appearances (16): 2024, 2023, 2022, 2021, 2020, 2019, 2018, 2017, 2016, 2015, 2014, 2013, 2012, 2011, 2009, 2007 Finals Appearances/Runners-up (3): 2007, 2015, 2016 Championships (1): 2015

Finals Appearances

Year	Class	Award	Detail
2007	Class 5A	Team Runner-Up	(11-4)
2015	Class 5A	Team Champions	(15-0)
2016	Class 5A	Team Runner-Up	(14-1)

Awards

None found.

December 7 - December 7, 2024



Notes:

All times are local time. In the first and second rounds the higher seeded team hosts. In the third round and semifinals in even-numbered years the bottom team hosts. If two teams from the same region meet in the third round, the team seeded higher in the region standings shall host.




November 3 - December 2, 2023



Notes:

All times are local time. In the first and second rounds the higher seeded team shall be the host school. In the third round and semifinals in odd-numbered years the top team in each bracket shall be the host team. If two teams from the same region meet in the third round, the team seeded higher in the region standings shall host.

November 4 - December 3, 2022




Notes:

All times are local time. In the first and second rounds the higher seeded team shall be the host school. In the third round and semifinals in even-numbered years the bottom team in each bracket shall be the host team. If two teams from the same region meet in the third round, the team seeded higher in the region standings shall host.



November 5 - December 4, 2021





Notes:

All times are local time. In the first and second rounds the higher seeded team shall be the host school. In the third round and semifinals in odd-numbered years the top team in each bracket shall be the host team. If two teams from the same region meet in the third round, the team seeded higher in the region standings shall host.

November 6 - December 5, 2020



Notes:

All times are local time. In the first and second rounds the higher seeded team shall be the host school. In the third round and semifinals in even-numbered years the bottom team in each bracket shall be the host team. If two teams from the same region meet in the third round, the team seeded higher in the region standings shall host.



November 8 - December 7, 2019





Notes:

All times are local time. In the first and second rounds the higher seeded team shall be the host school. In the third round and semifinals in odd-numbered years the top team in each bracket shall be the host team. If two teams from the same region meet in the third round, the team seeded higher in the region standings shall host.

November 2 - November 29, 2018



Notes:

All times are local time. In the first and second rounds the higher seeded team shall be the host school. In the third round and semifinals in even-numbered years the bottom team in each bracket shall be the host team. If two teams from the same region meet in the third round, the team seeded higher in the region standings shall host.



November 3 - December 1, 2017



Notes:

All times are local time. In the first and second rounds the higher seeded team shall be the host school. In the third round and semifinals in odd-numbered years the top team in each bracket shall be the host team. If two teams from the same region meet in the third round, the team seeded higher in the region standings shall host.



November 4 - December 3, 2016



Notes:

All times are local time. In the first and second rounds the higher seeded team shall be the host school. In the third round and semifinals in even-numbered years the bottom team in each bracket shall be the host team. If two teams from the same region meet in the third round, the team seeded higher in the region standings shall host.



FARRAGUT VS. INDEPENDENCE



12/2/2016 Tucker Stadium - Cookeville, Tenn.

FINAL STATS

45

35

Farragut (14-1)

Independence (14-1)

Farragut (14-1) vs. Independence (14-1) Date: 12/2/2016 • Site: Cookeville, Tenn. • Stadium: Tucker Stadium Attendance: 0 • Start Time: 7:07 • Duration: 3:57

Scoring Summary(Final) Farragut vs. Independence (12/2/2016 at Cookeville, Tenn.)

Farragut (14-1) vs. Independence (14-1) Date: 12/2/2016 • Site: Cookeville, Tenn. • Stadium: Tucker Stadium Attendance: 0

Score by Quarters	1	2	3	4	Total
Farragut	7	7	13	18	45
Independence	14	21	0	0	35

Qtr	Time	Scoring Play	V-H
1st	09:02	IND - Sheffield 11 yd TD RUSH (KICK by Landry), 8-85 2:58	0-7
1st	04:37	FARR - Hardin 5 yd TD RUSH (KICK by Doyle), 11-76 4:25	7-7
1st	03:49	IND - Sheffield 76 yd TD PASS from Hines (KICK by Landry), 2-80 0:48	7-14
2nd	09:25	IND - Henderson 1 yd TD RUSH 9-80 2:50	7-20
2nd	05:55	IND - Scurry 20 yd TD PASS from Hines (PASS by Scurry), 4-35 1:30	7-28
2nd	02:49	IND - Hines 8 yd TD RUSH (KICK by Landry), 3-21 0:49	7-35
2nd	00:00	FARR - Collins 12 yd TD PASS from Fulton (KICK by Doyle), 6-38 1:01	14-35
3rd	11:34	FARR - Collins 74 yd TD PASS from Fulton (KICK by Doyle), 1-74 0:26	21-35
3rd	01:28	FARR - Hardin 3 yd TD RUSH 8-29 3:13	27-35
4th	11:55	FARR - Warren 10 yd TD PASS from Fulton (RUSH by Hardin), 5-23 0:38	35-35
4th	08:30	FARR - Doyle 42 yd FG 7-15 2:28	38-35
4th	05:07	FARR - Hardin 20 yd TD RUSH (KICK by Doyle), 7-53 2:10	45-35

Kickoff time: 7:07 • End of Game: 10:04 • Total elapsed time: 3:57 Officials: Referee: Bryan Frye; Umpire: Paul Koger; Linesman: Jim Thompson; Line judge: David Viar; Back judge: B. Kirkland; Field judge: D. C. Phillips; Side judge: Keith Denkins; Scorer: ; Temperature: 48 • Wind: 3 ENE • Weather: Cool, Clear

Team Statistics(Final) Farragut vs. Independence (12/2/2016 at Cookeville, Tenn.)

FIRST DOWNS Rushing Passing Penalty NET YARDS RUSHING Rushing Attempts Average Per Rush Rushing Touchdowns Yards Gained Rushing Yards Lost Pushing	25 13 12 0 160 43 3.7 3 203 43	24 9 14 165 30 5.5 3
Passing Penalty NET YARDS RUSHING Rushing Attempts Average Per Rush Rushing Touchdowns Yards Gained Rushing	12 0 160 43 3.7 3 203	14 165 30 5.5 3
Penalty NET YARDS RUSHING Rushing Attempts Average Per Rush Rushing Touchdowns Yards Gained Rushing	0 160 43 3.7 3 203	1 165 30 5.5 3
NET YARDS RUSHING Rushing Attempts Average Per Rush Rushing Touchdowns Yards Gained Rushing	160 43 3.7 3 203	165 30 5.5 3
Rushing Attempts Average Per Rush Rushing Touchdowns Yards Gained Rushing	43 3.7 3 203	30 5.5 3
Average Per Rush Rushing Touchdowns Yards Gained Rushing	3.7 3 203	5.5 3
Rushing Touchdowns Yards Gained Rushing	3 203	3
Yards Gained Rushing	203	
		170
Varde Loct Duching	43	172
Yards Lost Rushing		7
NET YARDS PASSING	290	327
Completions-Attempts-Int	20-35-1	23-40-6
Average Per Attempt	8.3	8.2
Average Per Completion	14.5	14.2
Passing Touchdowns	3	2
OTAL OFFENSIVE YARDS	450	492
Total offensive plays	78	70
Average Gain Per Play	5.8	7.0
umbles: Number-Lost	3-2	0-0
Penalties: Number-Yards	5-40	10-92
PUNTS-YARDS	3-103	1-31
Average Yards Per Punt	34.3	31.0
Net Yards Per Punt	20.7	11.0
Inside 20	1	0
50+ Yards	1	0
Touchbacks	0	0
Fair catch	0	0
KICKOFFS-YARDS	7-398	6-307
Average Yards Per Kickoff	56.9	51.2
Net Yards Per Kickoff	41.6	39.7
Touchbacks	3	0
Punt returns: Number-Yards-TD	1-20-0	3-41-0
Average Per Return	20	13.7
Kickoff returns: Number-Yards-TD	6-107-0	4-69-0
Average Per Return	17.8	17.3
nterceptions: Number-Yards-TD	6-20-0	1-5-0
Fumble Returns: Number-Yards	-	2-0
Miscellaneous Yards	0	0
Possession Time	27:17	20:43
1st Quarter	07:59	04:01
2nd Quarter	05:55	06:05
3rd Quarter	07:32	04:28
4th Quarter	05:51	06:09
Third-Down Conversions	8 of 15	3 of 8
Fourth-Down Conversions	2 of 2	1 of 2
Red Zone Scores-Chances	5 of 6	4 of 5
Touchdowns	5 01 0	4 01 3
Field Goals	0 of 1	0 of 0
Sacks By: Number-Yards	1-4	1-7
PAT Kicks	4-5	3-4
Field Goals		
Points off turnovers	1 of 2 23	of
	23	8

Individual Statistics(Final) Farragut vs. Independence (12/2/2016 at Cookeville, Tenn.)

Farragut

Rushing	No.	Gain	Loss	Net	TD	Lg	Avg
Hardin	35	191	27	164	3	20	4.7
Johnson	4	11	0	11	0	5	2.8
Fulton	3	1	8	-7	0	1	-2.3
TEAM	1	0	8	-8	0	0	-8
Totals	43	203	43	160	3	20	3.7
Passing	C-	A-I	Yds [·]	TD	Lon	g	Sack
Fulton	20-	35-1	290	3	7	4	1
Totals	20-3	35-1	290	3	7	4	1
Receiving		No.	Yards	TD	L	ong	Tgt
Collins		9	177	2		74	14
Warren		4	53	1		17	4
Devault		4	39	0	16		6
J. Gibbs		2	18	0		12	7
Hardin		1	3	0		3	2
Totals		20	290	3		74	34
Punting	No.	Yds	Avg	Lor	ng	In20	тв
Doyle	2	103	51.5		57	1	0
TEAM	1	0	0.0		0	0	0
Totals	3	103	34.3		57	1	0
	Pu	nt	Kicko	ff	In	terce	pt
Returns	No Y	ds Lg	No Yd	ls Lg	No	Yds	s Lg

Returns	No	Yds	Lg	No	Yds	Lg	No	Yds	Lg
Travis	0	0	0	0	0	0	1	2	2
I. Gibbs	0	0	0	5	81	24	1	0	0
Devault	1	20	20	0	0	0	2	15	20
Carter	0	0	0	1	26	26	0	0	0
Collins	0	0	0	0	0	0	1	3	3
Burkey	0	0	0	0	0	0	1	0	0
Totals	1	20	20	6	107	26	6	20	20
Field goals		Qtr	Tin	ne	Dist		R	esult	
Doyle		1 ct	00:	15	34 yar	dc	m	nissed	
Doyic		1st	00.	10	J4 yai	us		iisscu	
Doyle		4th	08:		42 yai			ood	
,	No	4th		30	,		g	bod	3
Doyle	No 7	4th	08:	30 5	,	°ds	g	bod	3
Doyle Kickoffs		4th	08: ards	30 5	,	rds Avg	go Ti	ood B OE	3
Doyle Kickoffs		4th	08: ards	30 5	,	rds Avg	go Ti	ood B OE	3

All-purpose	Run	Rcv	KR	PR	IR	Total
Collins	0	177	0	0	3	180
Hardin	164	3	0	0	0	167
I. Gibbs	0	0	81	0	0	81
Devault	0	39	0	20	15	74

FUMBLES: Farragut- Hardin 2-2 I. Gibbs 1-0 . Independence- .

Independence

Rushing	No.	Gain	Los	s	Net	TD	Lg	Avg
Henderson	15	65		0	65	1	15	4.3
Sheffield		45		0	45	1	23	9
Hines	6	37		4	33	1	- 9	5.5
Guidry	4	25		3	22	0	11	5.5
Totals	30	172		7	165	3	23	5.5
Passing	C-A-	I	Yds	Т	D	Lon	g	Sack
Hines	23-40	-6	327		2	7	6	1
Totals	23-40	-6	327		2	7	6	1
Receiving	Ν	lo.	Yard	s	TD	Lo	ong	Tgt
Scurry		9	11	2	1		20	13
Sheffield		5	12	7	1		76	7
Guidry		4	4	3	0		15	6
Henderson		3	2	2	0		15	4
Murphy		2	2	3	0		16	4
Totals		23	32	7	2		76	34
Punting	No.	Yds	Avg		Lon	g	In20	тв
Brickall	1	31	31.0)	1	31	0	0
Totals	1	31	31.0)		31	0	0

	F	Punt		Ki	Kickoff			Intercept	
Returns	No	Yds	Lg	No	Yds	Lg	No	Yds	Lg
Sheffield	0	0	0	1	23	23	0	0	0
Guidry	0	0	0	2	34	20	0	0	0
C. Huner	2	10	5	0	0	0	0	0	0
Henderson	0	0	0	1	12	12	0	0	0
Logan	1	31	0	0	0	0	1	5	5
Totals	3	41	5	4	69	23	1	5	5
Field goals		Qt	гT	ime	Di	st	Res	ult	
Field goals Kickoffs	No.		r T			st Avg	Res TE		
-	No. 5	Ya							3
Kickoffs		Ya 24	rds	ırds		Avg	TE	3 OE	8

All-purpose	Run	Rcv	KR	PR	IR	Total
Sheffield	45	127	23	0	0	195
Scurry	0	112	0	0	0	112
Guidry	22	43	34	0	0	99
Henderson	65	22	12	0	0	99

	Farragut	Solo	Ast	Fa	efensive St arragut vs. 2/2016 at Co Sacks-Yds	Independe	ence Tenr	1.) FR-Yds	Int-Yds	BrUp	Blks	QBH
	Al. Williams	5	2	7	-	-	-	-	-	-	-	-
42	Butler	3	4	7	-	1.0-3	-	-	-	-	-	-
1	Hardin	4	2	6	-	-	-	-	-	1	-	-
23	Collins	6	0	6	-	-	-	-	1-3	-	-	-
6	I. Gibbs	5	0	5	-	-	-	-	1-0	2	-	-
7	Devault	4	1	5	-	-	-	-	2-15	-	-	-
47	Yarborough	2	3	5	-	-	-	-	-	-	-	-
10	Swicegood	4	0	4	-	-	-	-	-	-	-	-
34	Guidish	1	3	4	1.0-4	1.0-4	-	-	-	-	-	-
73	Everett	1	3	4	-	-	-	-	-	-	-	-
5	Travis	1	1	2	-	-	-	-	1-2	2	-	-
80	McSwine	1	1	2	-	-	-	-	-	-	-	-
13	Doyle	1	0	1	-	-	-	-	-	-	-	-
22	Harmon	1	0	1	-	-	-	-	-	-	-	-
24	Lucas	1	0	1	-	-	-	-	-	-	-	-
25	Minix	1	0	1	-	-	-	-	-	-	-	-
31	Burkey	1	0	1	-	-	-	-	1-0	-	-	1
	Totals	42	20	62	1-4	2.0-7	0	0-0	6-20	5	0	1
#	Independence	So	o As	t Total	Sacks-Yds	TFL-Yds	FF	FR-Yds	Int-Yds	BrUp	Blks	QBH
34	Demke		8	4 12	0.5-3	0.5-3	-	-	-	-	-	1
70	Weathers		4	37	-	1.5-5						_
3	Steele		-			1.5 5	-	-	-	-	-	
32	Logan		6	06	-	-	-	-	-	-	-	-
Q				0 6 3 6	- 0.5-4		- - 1		- - 1-5			-
0	J. Huner		3		0.5-4	-		-		-	-	- 1 -
	•		3 2	3 6	0.5-4 -	- 1.5-23	1	-	1-5	- 1	-	- 1 -
13	J. Huner		3 2 4	3 6 3 5	0.5-4 - -	1.5-23 -	1 -	- - -	1-5 -	- 1 -		- 1
13 12	J. Huner C. Huner		3 2 4 4	3 6 3 5 1 5	0.5-4 - -	1.5-23 - -	1 - -		1-5 - -	- 1		-
13 12 15	J. Huner C. Huner Robertson Watson		3 2 4 4 3	3 6 3 5 1 5 0 4	0.5-4 - - -	1.5-23 - -	1	- - - -	1-5 - -	- 1 - 2		-
13 12 15 43	J. Huner C. Huner Robertson		3 2 4 4 3 3	3 6 3 5 1 5 0 4 1 4	0.5-4 - - - -	1.5-23 - - -	1 - - -	- - - -	1-5 - - - -	- 1 - 2 1		-
13 12 15 43 64	J. Huner C. Huner Robertson Watson Dupree Pierce		3 2 4 4 3 3 3 3	3 6 3 5 1 5 0 4 1 4 1 4	0.5-4 - - - - - -	1.5-23 - - - - 0.5-1	1 - - - -	- - - - - -	1-5 - - - -	- 1 - 2 1		-
13 12 15 43 64 7	J. Huner C. Huner Robertson Watson Dupree Pierce Guidry		3 2 4 4 3 3 3 3 1	3 6 3 5 1 5 0 4 1 4 1 4 1 4	0.5-4 - - - - - -	1.5-23 - - - - 0.5-1 -	1 - - - - 1	- - - - - - 2-0	1-5 - - - - - -	- - - 2 1 1	- - - - - - -	-
13 12 15 43 64 7 54	J. Huner C. Huner Robertson Watson Dupree Pierce		3 2 4 4 3 3 3 3 1 2	3 6 3 5 1 5 0 4 1 4 1 4 1 4 2 3	0.5-4 - - - - - - - - - -	1.5-23 - - - - 0.5-1 -	1 - - - 1	- - - - - - 2-0 -	1-5 - - - - - - - -	1 - - 2 1 1 - 1		-
13 12 15 43 64 7 54 57	J. Huner C. Huner Robertson Watson Dupree Pierce Guidry Bixby Cannon		3 2 4 3 3 3 3 1 2 3	3 6 3 5 1 5 0 4 1 4 1 4 2 3 1 3 0 3 0 3	0.5-4 - - - - - - - - - - -	1.5-23 - - - - 0.5-1 - - - - -	1 - - - - 1 -	- - - - - - - - - - - - - - - - - - -	1-5 - - - - - - - - -	- - 2 1 1 - 1	· · · · ·	-
13 12 15 43 64 7 54 57 11	J. Huner C. Huner Robertson Watson Dupree Pierce Guidry Bixby Cannon Murphy		3 2 4 4 3 3 3 3 1 2 3 2	3 6 3 5 1 5 0 4 1 4 1 4 2 3 1 3 0 3 0 3 0 3 0 2 0 2	0.5-4 - - - - - - - - - - - - -	1.5-23 - - - - 0.5-1 - - - - -	1 - - - 1 - -	- - - - - - 2-0 - - - -	1-5 - - - - - - - - -	- - 2 1 1 - - 1 -		-
13 12 15 43 64 7 54 57 11 33	J. Huner C. Huner Robertson Watson Dupree Pierce Guidry Bixby Cannon Murphy Roberts		3 2 4 3 3 3 3 1 2 3 2 2 2	3 6 3 5 1 5 0 4 1 4 1 4 2 3 1 3 0 3 0 3 0 2 0 2 0 2 0 2 0 2	0.5-4 - - - - - - - - - - - - -	1.5-23 - - - - - - - - - - - - - - 1.0-1 -	1 - - - 1 - - - - 1	- - - - - - 2-0 - - - - -	1-5 - - - - - - - - - - - - - - -	- - 2 1 - - 1 - - - - -		
13 12 43 64 7 54 57 11 33 2	J. Huner C. Huner Robertson Watson Dupree Pierce Guidry Bixby Cannon Murphy		3 2 4 3 3 3 1 2 3 2 2 2 1	3 6 3 5 1 5 0 4 1 4 1 4 2 3 1 3 0 3 0 3 0 3 0 2 0 2	0.5-4 - - - - - - - - - - - - - - - - - -	1.5-23 - - - 0.5-1 - - - 1.0-1 - - - -	1 - - - - - - - - - - - - - - - - - - -	- - - - - - 2-0 - - - - - - - -	1-5 - - - - - - - - - - - - - - -	- - 2 1 1 - - - - - - -		-

Participation Report(Final) Farragut vs. Independence (12/2/2016 at Cookeville, Tenn.)

Farrag	Farragut			Independence			
Pos	##	OFFENSE	_	Pos	##	OFFENSE	
Pos	##	DEFENSE	_	Pos	##	DEFENSE	

Farragut: 1-Hardin; 5-Travis; 6-I. Gibbs; 7-Devault; 9-Johnson; 10-Swicegood; 13-Doyle; 14-Carter; 17-J. Gibbs; 19-Fulton; 20-Al. Williams; 22-Harmon; 23-Collins; 24-Lucas; 25-Minix; 31-Burkey; 34-Guidish; 42-Butler; 47-Yarborough; 73-Everett; 80-McSwine; 87-Warren;

Independence: 2-Sheffield; 3-Steele; 4-Hines; 7-Guidry; 8-J. Huner; 10-Brickall; 11-Murphy; 12-Robertson; 13-C. Huner; 15-Watson; 21-Henderson; 23-Scurry; 31-Greenwell; 32-Logan; 33-Roberts; 34-Demke; 43-Dupree; 53-Landry; 54-Bixby; 57-Cannon; 64-Pierce; 70-Weathers; 93-Rigney;

Drive Chart (By Team)(Final) Farragut vs. Independence (12/2/2016 at Cookeville, Tenn.)

			Drive S	tarted		Drive E	nded	Con	sumed
Team	Qtr	Spot	Time	Obtained	Spot	Time	How lost	Pl-Yds	ТОР
FARR	1st	FARR24	09:02	КО	IND00	04:37	*TD	11 - 76	4:25
FARR	1st	FARR25	03:49	КО	IND17	00:15	FGA	12 - 58	3:34
FARR	2nd	FARR23	09:25	КО	FARR40	08:29	FUMB	2 - 17	0:56
FARR	2nd	FARR39	07:35	DOWNS	FARR24	07:25	INT	115	0:10
FARR	2nd	FARR37	05:55	КО	IND48	03:38	PUNT	5 - 15	2:17
FARR	2nd	FARR25	02:49	КО	FARR19	01:18	PUNT	36	1:31
FARR	2nd	IND38	01:01	INT	IND00	00:00	*TD	6 - 38	1:01
FARR	3rd	FARR40	12:00	POSS	FARR40	12:00	КО	0 - 0	0:00
FARR	3rd	FARR26	12:00	КО	IND00	11:34	*TD	1 - 74	0:26
FARR	3rd	FARR20	09:28	INT	IND27	06:08	FUMB	9 - 53	3:20
FARR	3rd	IND29	04:41	INT	IND00	01:28	*TD	8 - 29	3:13
FARR	3rd	IND23	00:33	PUNT	IND00	11:55	*TD	5 - 23	0:38
FARR	4th	IND40	10:58	INT	IND25	08:30	*FG	7 - 15	2:28
FARR	4th	FARR47	07:17	INT	IND00	05:07	*TD	7 - 53	2:10
FARR	4th	FARR33	03:22	INT	FARR38	02:14	PUNT	3 - 5	1:08

	1st	2nd	3rd	4th	1st	2nd	
Farragut	Qtr	Qtr	Qtr	Qtr	Half	Half	Total
Time of possession	07:59	05:55	07:32	05:51	13:54	13:23	27:17
3rd down conversions	3-4	1-3	2-3	2-5	4-7	4-8	8-15
4th down conversions	0-0	0-0	1-1	1-1	0-0	2-2	2-2

			Drive S	tarted			Drive Er	ded		Cons	sumed
Team	Qtr	Spot	Time	Obtained	l Spot		Time	How lost		Pl-Yds	ТОР
IND	1st	IND15	12:00	КО	FARRO)	09:02	*TD		8 - 85	2:58
IND	1st	IND20	04:37	КО	FARRO)	03:49	*TD		2 - 80	0:48
IND	1st	IND20	00:15	FGA	FARRO)	09:25	*TD		9 - 80	2:50
IND	2nd	FARR40	08:29	FUMB	FARR39)	07:35	DOWNS		4 - 1	0:54
IND	2nd	FARR35	07:25	INT	FARRO)	05:55	*TD		4 - 35	1:30
IND	2nd	FARR21	03:38	PUNT	FARRO)	02:49	*TD		3 - 21	0:49
IND	2nd	IND40	01:18	PUNT	IND40		01:01	INT		1 - 0	0:17
IND	3rd	IND23	11:34	КО	FARR37	7	09:28	INT		6 - 40	2:06
IND	3rd	IND13	06:08	FUMB	IND20		04:41	INT		3 - 7	1:27
IND	3rd	IND20	01:28	КО	IND27		00:33	PUNT		3 - 7	0:55
IND	4th	IND17	11:55	КО	IND19		10:58	INT		2 - 2	0:57
IND	4th	IND21	08:30	КО	IND32		07:17	INT		5 - 11	1:13
IND	4th	IND20	05:07	КО	IND32		03:22	INT		7 - 12	1:45
IND	4th	IND10	02:14	PUNT	FARR02	2	00:00	HALF		13 - 88	2:14
		•								-	
					1st 2nd	3rd	4th	1st	2nd		

	130	2110	514		TOC	2110		
Independence	Qtr	Qtr	Qtr	Qtr	Half	Half	Total	
Time of possession	04:01	06:05	04:28	06:09	10:6	10:37	20:43	
3rd down conversions	1-1	0-1	0-2	2-4	1-2	2-6	3-8	
4th down conversions	0-0	0-1	0-0	1-1	0-1	1-1	1-2	

Drive Chart (By Quarter)(Final) Farragut vs. Independence (12/2/2016 at Cookeville, Tenn.)

			Drive S	tarted		Drive E	nded	Cons	umed
Team	Qtr	Spot	Time	Obtained	Spot	Time	How lost	PI-Yds	ТОР
IND	1st	IND15	12:00	КО	FARR00	09:02	*TD	8 - 85	2:58
FARR	1st	FARR24	09:02	КО	IND00	04:37	*TD	11 - 76	4:25
IND	1st	IND20	04:37	КО	FARR00	03:49	*TD	2 - 80	0:48
FARR	1st	FARR25	03:49	КО	IND17	00:15	FGA	12 - 58	3:34
IND	1st	IND20	00:15	FGA	FARR00	09:25	*TD	9 - 80	2:50
FARR	2nd	FARR23	09:25	КО	FARR40	08:29	FUMB	2 - 17	0:56
IND	2nd	FARR40	08:29	FUMB	FARR39	07:35	DOWNS	4 - 1	0:54
FARR	2nd	FARR39	07:35	DOWNS	FARR24	07:25	INT	115	0:10
IND	2nd	FARR35	07:25	INT	FARR00	05:55	*TD	4 - 35	1:30
FARR	2nd	FARR37	05:55	КО	IND48	03:38	PUNT	5 - 15	2:17
IND	2nd	FARR21	03:38	PUNT	FARR00	02:49	*TD	3 - 21	0:49
FARR	2nd	FARR25	02:49	КО	FARR19	01:18	PUNT	36	1:31
ND	2nd	IND40	01:18	PUNT	IND40	01:01	INT	1 - 0	0:17
FARR	2nd	IND38	01:01	INT	IND00	00:00	*TD	6 - 38	1:01
FARR	3rd	FARR40	12:00	POSS	FARR40	12:00	КО	0 - 0	0:00
FARR	3rd	FARR26	12:00	КО	IND00	11:34	*TD	1 - 74	0:26
IND	3rd	IND23	11:34	КО	FARR37	09:28	INT	6 - 40	2:06
FARR	3rd	FARR20	09:28	INT	IND27	06:08	FUMB	9 - 53	3:20
IND	3rd	IND13	06:08	FUMB	IND20	04:41	INT	3 - 7	1:27
FARR	Зrd	IND29	04:41	INT	IND00	01:28	*TD	8 - 29	3:13
ND	Зrd	IND20	01:28	КО	IND27	00:33	PUNT	3 - 7	0:55
FARR	Зrd	IND23	00:33	PUNT	IND00	11:55	*TD	5 - 23	0:38
ND	4th	IND17	11:55	КО	IND19	10:58	INT	2 - 2	0:57
FARR	4th	IND40	10:58	INT	IND25	08:30	*FG	7 - 15	2:28
ND	4th	IND21	08:30	КО	IND32	07:17	INT	5 - 11	1:13
FARR	4th	FARR47	07:17	INT	IND00	05:07	*TD	7 - 53	2:10
ND	4th	IND20	05:07	КО	IND32	03:22	INT	7 - 12	1:45
FARR	4th	FARR33	03:22	INT	FARR38	02:14	PUNT	3 - 5	1:08
IND	4th	IND10	02:14	PUNT	FARR02	00:00	HALF	13 - 88	2:14

Play-by-Play Summary (1st quarter) Farragut vs. Independence (12/2/2016 at Cookeville, Tenn.)

s for Indepe	ndence: 4, 43, 34, 7	
s for Farrag	ut: 1, 19, 54, 9	
dence has i	won the toss and has elected to receive the football.	
	Doyle kickoff 57 yards to the IND3, Henderson return 12 yards to the IND15 (Swicegood).	
IND15	Hines pass complete to Murphy for 7 yards to the IND22 (Devault;Al. Williams).	
IND22	Henderson rush for 2 yards to the IND24 (Al. Williams).	
IND24	Henderson rush for 15 yards to the IND39, 1ST DOWN IND (Collins).	R
IND39	Hines pass complete to Scurry for 12 yards to the FARR49, 1ST DOWN IND (I. Gibbs).	Р
FARR49	Sheffield rush for 23 yards to the FARR26, 1ST DOWN IND (Collins).	R
FARR26	PENALTY FARR encroachment 5 yards to the FARR21.	
FARR21	Hines pass incomplete to Scurry (I. Gibbs).	
FARR21	Guidry rush for 10 yards to the FARR11, 1ST DOWN IND (Guidish;Yarborough).	R
FARR11	Sheffield rush for 11 yards to the FARR0, 1ST DOWN IND, TOUCHDOWN, clock 09:02.	R
FARR03	Landry kick attempt good.	
	s for Farrag dence has v IND15 IND22 IND24 IND39 FARR49 FARR26 FARR21 FARR21 FARR11	 IND15 Hines pass complete to Murphy for 7 yards to the IND22 (Devault;Al. Williams). IND22 Henderson rush for 2 yards to the IND24 (Al. Williams). IND24 Henderson rush for 15 yards to the IND39, 1ST DOWN IND (Collins). IND39 Hines pass complete to Scurry for 12 yards to the FARR49, 1ST DOWN IND (I. Gibbs). FARR49 Sheffield rush for 23 yards to the FARR26, 1ST DOWN IND (Collins). FARR26 PENALTY FARR encroachment 5 yards to the FARR21. FARR21 Hines pass incomplete to Scurry (I. Gibbs). FARR21 Guidry rush for 10 yards to the FARR11, 1ST DOWN IND (Guidish;Yarborough). FARR11 Sheffield rush for 11 yards to the FARR0, 1ST DOWN IND, TOUCHDOWN, clock 09:02.

Farragut 0, Independence 7

8 plays, 85 yards, 2:58

		Greenwell kickoff 60 yards to the FARR0, I. Gibbs return 24 yards to the FARR24 (J. Huner;Bixby).	
FARRAC	GUT drive s	start at 09:02.	
1-10	FARR24	Hardin rush for 10 yards to the FARR34, 1ST DOWN FARR (C. Huner).	R
1-10	FARR34	Fulton pass complete to Collins for 9 yards to the FARR43 (J. Huner;Logan).	
2-1	FARR43	Hardin rush for 12 yards to the IND45, 1ST DOWN FARR (Robertson).	R
1-10	IND45	Fulton pass incomplete to Collins.	
2-10	IND45	Hardin rush for 3 yards to the IND42 (Bixby).	
3-7	IND42	PENALTY IND encroachment 5 yards to the IND37.	
3-2	IND37	Hardin rush for 11 yards to the IND26, 1ST DOWN FARR (Demke).	R
1-10	IND26	Hardin rush for 2 yards to the IND24 (Weathers).	
2-8	IND24	Fulton pass complete to Collins for 2 yards to the IND22.	
3-6	IND22	Fulton pass complete to Warren for 12 yards to the IND10, 1ST DOWN FARR (Steele).	Р
1-0	IND10	Hardin rush for 5 yards to the IND5 (Steele).	
2-0	IND05	Hardin rush for 5 yards to the IND0, TOUCHDOWN, clock 04:37.	
10		Davide kick attempt good	

1-0 IND03 Doyle kick attempt good.

Farragut 7, Independence 7

11 plays, 76 yards, 4:25

Doyle kickoff 60 yards to the IND0, touchback.

INDEPENDENCE drive start at 04:37.

- Sheffield rush for 4 yards to the IND24 (Butler; Yarborough). 1-10 IND20
- 2-6 IND24 Hines pass complete to Sheffield for 76 yards to the FARRO, 1ST DOWN IND, TOUCHDOWN, clock 03:49. Ρ 1-0 FARR03 Landry kick attempt good.

Farragut 7, Independence 14

2 plays, 80 yards, 0:48

Greenwell kickoff 49 yards to the FARR11, I. Gibbs return 14 yards to the FARR25 (Roberts).

FARRAGUT drive start at 03:49.

Johnson rush for 2 yards to the FARR27 (J. Huner). 1-10 FARR25

2-8 FARR27 Fulton pass complete to Warren for 14 yards to the FARR41, 1ST DOWN FARR (Logan). Ρ 1-10 FARR41 Hardin rush for 13 yards to the IND46, 1ST DOWN FARR (Robertson). R 1-10 IND46 Fulton pass complete to Collins for 2 yards to the IND44 (Steele), PENALTY FARR holding (J. Gibbs) 10 yards to the FARR46. 1st and 18. 1-18 FARR46 Fulton pass incomplete to Devault (Robertson). 2-18 FARR46 Fulton pass complete to Warren for 17 yards to the IND37 (Logan). 3-1 IND37 Hardin rush for 4 yards to the IND33, 1ST DOWN FARR (Guidry; Pierce). R 1-10 IND33 Fulton pass complete to Collins for 16 yards to the IND17, 1ST DOWN FARR (Watson). Ρ 1-10 IND17 Hardin rush for no gain to the IND17 (Weathers). 2-10 IND17 Timeout Farragut, clock 00:32. IND17 Fulton pass incomplete to Devault (Watson). 2-10 3-10 IND17 Fulton pass incomplete to Collins. Doyle field goal attempt from 34 MISSED - wide left, spot at IND20, clock 00:15. 4-10 IND17 12 plays, 58 yards, 3:34

INDEPENDENCE drive start at 00:15.

1-10 IND20 Hines pass complete to Guidry for 15 yards to the IND35, 1ST DOWN IND (Collins). Ρ

END OF 1st QUARTER: Farragut 7, Independence 14

8Harter Summary	Seare	Ŧime 8833	ł	sŧB	88	R§ Ŧ	688% 3r8		Rushing	Bassing	Benalties
Quarter Summary	Score	Poss	<u></u>	<u>P</u>	<u>X</u>		318	4th	RUSHING	Passing	
Farragut	7	07:59	-5	3	0	8	3-4	0-0	11-67	7-11-0-72	2-15
Independence	14	04:01	4	3	0	7	1-1	0-0	6-65	4-5-0-110	1-5

Quickie Statistics (1st Quarter only) Farragut vs. Independence (12/2/2016 at Cookeville, Tenn.)

	FARR	IND
Score	7	14
FIRST DOWNS	8	7
RUSHES-YARDS (NET)	11-67	6-65
PASSING-YARDS (NET)	72	110
Passes Att-Comp-Int	11-7-0	5-4-0
TOTAL OFFENSE PLAYS-YARDS	22-139	11-175
Fumble Returns-Yards	0-0	0-0
Punt Returns-Yards	0-0	0-0
Kickoff Returns-Yards	2-38	1-12
Interception Returns-Yards	0-0	0-0
Punts (Number-Avg)	-	-
Fumbles-Lost	0-0	0-0
Penalties-Yards	2-15	1-5
Possession Time	07:59	04:01
Third-Down Conversions	3-4	1-1
Fourth-Down Conversions	0-0	0-0

Independence

Farragut

Rushing	No.	Gain	Loss	Net	TD	Avg	Lg	Rushing	No.	Gain	Loss	Net TD	Avg	Lg
Hardin	10	65	0	65	1	6.5	13	Henderson	2	17	0	17 0	8.5	5 15
Johnson	1	2	0	2	0	2	2	Sheffield	3	38	0	38 1	12.7	23
-								Guidry	1	10	0	10 0	10) 10
Passing		C-A-I	Yds	TD) Lg		Sack	Passing	c	- A-I	Yds	TD Lg		Sack
Fulton		7-11-0	72	(0	Hines	4	l-5-0	110	1 76		0
Receiving		No.	Yar	ds	TD	Tgt	Lg	Receiving		No.	Yards	5 TD	Tgt	Lg
Collins		4		29	0	6	16	Scurry		1	12	2 0	2	12
Devault		0		0	0	2		Sheffield		1	76	5 1	1	76
Warren		3		43	0	3	17	Guidry		1	15	5 0	1	15
Punting	No	. Yds	Avg	L	ng	In20	тв	Punting	No.	Yds	Avg	Lng	In20	тв
Punt Returns			No.	Y	ards	TD	Lg	Punt Returns			No.	Yards	TD	Lg
Kick Returns			No.	Y	ards	TD	Lg	Kick Returns			No.	Yards	TD	Lg
I. Gibbs			2		38	0	24	Henderson			1	12	0	12
Tackles		UA-A	Tot	al	Sa	cks	TFL	Tackles	UA-	A	Total	Sa	cks	TFL
Al. Williams		1-1	1	L.5		0.0	0.0	Demke		1-0	1.0		0.0	0.0
Butler		0-1	C).5		0.0	0.0	Weathers		2-0	2.0		0.0	0.0
Collins		3-0	Э	8.0		0.0	0.0	Steele		3-0	3.0		0.0	0.0
										2-1	2.5		0.0	0.0

Qtr	Time	Scoring Play	V-H
1st	09:02	IND - Sheffield 11 yd TD RUSH (KICK by Landry), 8-85 2:58	0-7
1st	04:37	FARR - Hardin 5 yd TD RUSH (KICK by Doyle), 11-76 4:25	7-7
1st	03:49	IND - Sheffield 76 yd TD PASS from Hines (KICK by Landry), 2-80 0:48	7-14

Play-by-Play Summary (2nd quarter) Farragut vs. Independence (12/2/2016 at Cookeville, Tenn.)

1-10	IND35	Start of 2nd quarter, clock 12:00.	
1-10	IND35	Henderson rush for 4 yards to the IND39 (Hardin).	
2-6	IND39	Hines rush for 8 yards to the IND47, 1ST DOWN IND, out-of-bounds.	R
1-10	IND47	Hines sacked for loss of 4 yards to the IND43 (Guidish).	
2-14	IND43	Hines pass complete to Sheffield for 15 yards to the FARR42, 1ST DOWN IND (Butler; Yarborough).	Р
1-10	FARR42	Hines pass complete to Scurry for 15 yards to the FARR27, 1ST DOWN IND (Butler).	Р
1-10	FARR27	Henderson rush for 8 yards to the FARR19, out-of-bounds (Devault).	
2-2	FARR19	Hines pass complete to Scurry for 18 yards to the FARR1, 1ST DOWN IND (Collins).	Р
1-0	FARR01	Henderson rush for 1 yard to the FARR0, TOUCHDOWN, clock 09:25.	
1-0	FARR03	Landry kick attempt failed.	

Farragut 7, Independence 20

9 plays, 80 yards, 2:50

Greenwell kickoff 57 yards to the FARR3, I. Gibbs return 20 yards to the FARR23 (Bixby).

FARRAGUT drive start at 09:25.

1-10	FARR23	Fulton pass complete to Collins for 38 yards to the IND39, 1ST DOWN FARR (Robertson).	Р
1-10	IND39	Hardin rush for loss of 19 yards to the FARR42, fumble forced by Logan, fumble by Hardin recovered by IND	
		Pierce at FARR40.	
		2 plays, 17 yards, 0:56	

INDEPENDENCE drive start at 08:29.

Henderson rush for 1 yard to the FARR39, out-of-bounds (Devault). 1-10 FARR40

- 2-9 FARR39 Hines pass incomplete to Scurry.
- 3-9 FARR39 Hines pass incomplete to Guidry (Travis).
- 4-9 FARR39 Hines pass incomplete to Murphy (I. Gibbs).

4 plays, 1 yards, 0:54

FARRAGUT drive start at 07:35.

PENALTY FARR unsportsmanlike conduct 15 yards to the FARR24. 1-10 FARR39 1st and 10. 1-10 FARR24

Fulton pass intercepted by Logan at the FARR40, Logan return 5 yards to the FARR35 (Devault). 1 plays, -15 yards, 0:10

INDEPENDENCE drive start at 07:25.

1-10	FARR35	Henderson rush for no gain to the FARR35 (Yarborough).	
T-TO	IANNJJ	THE ILLE SUIT I USITION THE YARKSS (TALBOI DUGIT).	

- FARR35 Hines pass complete to Henderson for 15 yards to the FARR20, 1ST DOWN IND (I. Gibbs). 2-10
- 1-10 FARR20 Sheffield rush for no gain to the FARR20 (Al. Williams).
- 2-10 FARR20 Hines pass complete to Scurry for 20 yards to the FARR0, 1ST DOWN IND, TOUCHDOWN, clock 05:55. Ρ Hines pass attempt to Scurry good. 1-0 FARR03

Ρ

R

Farragut 7, Independence 28

4 plays, 35 yards, 1:30

Greenwell kickoff 49 yards to the FARR11, Carter return 26 yards to the FARR37 (Greenwell).

FARRAGUT drive start at 05:55.

1-10	FARR37	Hardin rush for 3 yards to the FARR40 (Demke;Weathers).	
2-7	FARR40	Fulton pass complete to J. Gibbs for 12 yards to the IND48, 1ST DOWN FARR (Logan;C. Huner).	Ρ
1-10	IND48	Hardin rush for 8 yards to the IND40 (Demke).	
2-2	IND40	TEAM rush for loss of 8 yards to the IND48.	
3-10	IND48	Fulton pass incomplete to Collins (Dupree).	
4-10	IND48	TEAM punt BLOCKED, recovered by IND Logan at FARR21 (blocked by Logan) (Doyle).	
		5 plays, 15 yards, 2:17	

INDEPENDENCE drive start at 03:38.

1-10	FARR21	Hines pass complete to Scurry for 6 yards to the FARR15 (Hardin).
2-4	FARR15	Henderson rush for 7 yards to the FARR8, 1ST DOWN IND (Travis).
1-0	FARR08	Hines rush for 8 vards to the FARR0. TOUCHDOWN, clock 02:49.

FARR08 Hines rush for 8 yards to the FARR0, TOUCHDOWN, clock 02:49.

1-0 FARR03 Landry kick attempt good.

Farragut 7, Independence 35

3 plays, 21 yards, 0:49

Greenwell kickoff 34 yards to the FARR26, I. Gibbs return -1 yards to the FARR25, fumble forced by Murphy, fumble by I. Gibbs recovered by FARR I. Gibbs at FARR25.

FARRAGUT drive start at 02:49.

- 1-10 FARR25 Hardin rush for loss of 2 yards to the FARR23 (Dupree;Weathers).
- 2-12 FARR23 Fulton rush for 1 yard to the FARR24, PENALTY FARR illegal forward pass (Fulton) 5 yards to the FARR19.
- 3-16 FARR19 Fulton pass incomplete to Hardin, QB hurry by Cannon. 4-16 FARR19
 - Doyle punt 46 yards to the IND35, C. Huner return 5 yards to the IND40 (Lucas).

3 plays, -6 yards, 1:31

INDEPENDENCE drive start at 01:18, 1st and 10.

1-10 IND40	Hines pass intercepted by Devault at the FARR42, Devault return 20 yards to the IND38 (Murphy).
	1 plays, 0 yards, 0:17

FARRAGUT drive start at 01:01.

1-10	IND38	Hardin rush for 9 yards to the IND29 (C. Huner).						
2-1	IND29	Fulton pass incomplete to Lucas.						
3-1	IND29	Hardin rush for 5 yards to the IND24, 1ST DOWN FARR (Demke).	R					
1-10	IND24	Timeout Farragut, clock 00:18.						
1-10	IND24	Fulton pass complete to Devault for 12 yards to the IND12, 1ST DOWN FARR, out-of-bounds.	Р					
1-10	IND12	Fulton pass incomplete to J. Gibbs.						
2-10	IND12	Fulton pass complete to Collins for 12 yards to the IND0, 1ST DOWN FARR, TOUCHDOWN, clock 00:00.	Р					
1-0	IND03	Doyle kick attempt good.						
	Farragut 14, Independence 35							

1-0 FARR40 End of half, clock 00:00.

6 plays, 38 yards, 1:01

END OF 2nd QUARTER: Farragut 14, Independence 35

		Time	1:	st D	ow	ns	Conve	rsions			
Quarter Summary	Score	Poss	R	Ρ	Х	т	3rd	4th	Rushing	Passing	Penalties
Farragut	7	05:55	1	4	0	5	1-3	0-0	85	4-9-1-74	2-20
Independence	21	06:05	2	5	0	7	0-1	0-1	10-33	6-10-1-89	0-0

Quickie Statistics (Halftime Cumulative) Farragut vs. Independence (12/2/2016 at Cookeville, Tenn.)

	FARR	IND
Score	14	35
FIRST DOWNS	13	14
RUSHES-YARDS (NET)	19-62	16-98
PASSING-YARDS (NET)	146	199
Passes Att-Comp-Int	20-11-1	15-10-1
TOTAL OFFENSE PLAYS-YARDS	39-208	31-297
Fumble Returns-Yards	0-0	1-0
Punt Returns-Yards	0-0	2-36
Kickoff Returns-Yards	5-83	1-12
Interception Returns-Yards	1-20	1-5
Punts (Number-Avg)	2-23	0-0
Fumbles-Lost	4-2	0-0
Penalties-Yards	4-35	1-5
Possession Time	13:54	10:6
Third-Down Conversions	4-7	1-2
Fourth-Down Conversions	0-0	0-1

Farragut

Rushing	No.	Gain			TD	Lg	Avg	Rushin
Hardin	16	90	-21	69	0	13	4.3	Hende
Johnson	1	2	0	2	0	2	2	Sheffie
Fulton	1	1	0	1	0	1	1	Hines
								Guidry
Passing		C-A-I	Yds	TD	Lg		Sack	Passir
Fulton		11-20-1	146	0	38		0	Hines
Receiving		No.	Yds	TD		Tgt	Lg	Receiv
Collins		6	79	0		9	38	Scurry
Devault		1	12	0		3	12	Sheffie
Warren		3	43	0		3	17	Guidry
J. Gibbs		1	12	0		2	12	Hende
Punting	No.	Yds	Avg	Lg		In20	тв	Punting
Doyle	1	46	46.0	46		0	0	
Punt Returns			No.	Yard	ds	TD	Lg	Punt F
Kick Returns			No.	Yaro	ds	TD	Lg	Kick R
I. Gibbs			4		57	0	24	Hende
Carter			1	2	26	0	26	
Tackles		UA-A	Tota	I	Sac	ks	TFL	Tackle
Al. Williams		2-1	2.	5	().0	0.0	Demke
Butler		1-2	2.0	0	(0.0	0.0	Weath
Hardin		2-0	2.0	0	(0.0	0.0	Steele
Collins		4-0	4.0	0	(0.0	0.0	Logan

Independence

Avg	Rushing	No.	Gain	Loss	Net	TD	Lg	Avg
4.3	Henderson	8	38	0	38	0	15	4.8
2	Sheffield	4	38	0	38	0	23	9.5
1	Hines	2	16	0	16	0	8	8
	Guidry	1	10	0	10	0	10	10
ack	Passing		C-A-I	Yds	TD	Lg		Sack
0	Hines	10)-15-1	195	0	76		1
Lg	Receiving		No.	Yds	т	5	Tgt	Lg
38	Scurry		5	71	(0	7	20
12	Sheffield		2	91	(0	2	76
17	Guidry		1	15	(0	2	15
12	Henderson		1	15	(0	1	15
тв	Punting	No.	Yds	Avg	Lg		In20	тв
0								
Lg	Punt Returns		N	lo.	Yar	ds	TD	Lg
	C. Huner			1		5	0	5
Lg	Kick Returns		N	ο.	Yar		TD	Lg
24 26	Henderson			1		12	0	12
FL	Tackles	UA-A	4	Total		Sac	ks	TFL
0.0	Demke		3-1	3.5		(0.0	0.0
0.0	Weathers		2-2	3.0		(0.0	1.0
0.0	Steele		3-0	3.0		(0.0	0.0
0.0	Logan		3-2	4.0		(0.0	1.0

Qtr	Time	Scoring Play	V-H
1st	09:02	IND - Sheffield 11 yd TD RUSH (KICK by Landry), 8-85 2:58	0-7
1st	04:37	FARR - Hardin 5 yd TD RUSH (KICK by Doyle), 11-76 4:25	7-7
1st	03:49	IND - Sheffield 76 yd TD PASS from Hines (KICK by Landry), 2-80 0:48	7-14
2nd	09:25	IND - Henderson 1 yd TD RUSH 9-80 2:50	7-20

Qtr	Time	Scoring Play	V-H
2nd	05:55	IND - Scurry 20 yd TD PASS from Hines (PASS by Scurry), 4-35 1:30	7-28
2nd	02:49	IND - Hines 8 yd TD RUSH (KICK by Landry), 3-21 0:49	7-35
2nd	00:00	FARR - Collins 12 yd TD PASS from Fulton (KICK by Doyle), 6-38 1:01	14-35

Quickie Statistics (2nd Quarter only) Farragut vs. Independence (12/2/2016 at Cookeville, Tenn.)

	FARR	IND
Score	7	21
FIRST DOWNS	5	7
RUSHES-YARDS (NET)	85	10-33
PASSING-YARDS (NET)	74	89
Passes Att-Comp-Int	9-4-1	10-6-1
TOTAL OFFENSE PLAYS-YARDS	17-69	20-122
Fumble Returns-Yards	0-0	1-0
Punt Returns-Yards	0-0	2-36
Kickoff Returns-Yards	3-45	0-0
Interception Returns-Yards	1-20	1-5
Punts (Number-Avg)	2-23.0	-
Fumbles-Lost	2-1	0-0
Penalties-Yards	2-20	0-0
Possession Time	05:55	06:05
Third-Down Conversions	1-3	0-1
Fourth-Down Conversions	0-0	0-1

Independence

Farragut

	Gain 25 1 C-A-I 4-9-1	Loss -21 0 Yds	Net 4 1	TD 0 0	Avg 0.7 1	Lg 9 1	Rushing Henderson Sheffield	No. 6 1	Gain 21	Loss 0	Net 21	тр 1	Avg 3.5	
Fulton 1 Passing	1 C-A-I	0											3.5	: 8
Passing	C-A-I		1	0	1	1	Sheffield	1						
	-	Yds							0	0	0	0	0	
	-	Yds					Hines	2	16	0	16	1	8	8
Fulton	4-9-1		TD	Lg	9	ack	Passing	c	-A-I	Yds	TD	Lg	9	Sack
		74	1	38		0	Hines	6-	10-1	85	1	20		1
Receiving	No.	Yards	5	TD	Tgt	Lg	Receiving		No.	Yard	s T	D	Tgt	Lg
Collins	2	50		1	3	38	Scurry		4	5		1	5	20
Devault	1	12		0	1	12	Sheffield		1	1		0	1	15
J. Gibbs	1	12	2	0	2	12	Guidry		0			0	1	
-							Henderson		1	1	5	0	1	15
Punting No.	Yds	Avg	Ln	na	In20	тв	Punting	No.	Yds	Avg	Lng		In20	тв
Doyle 1	46	46.0		46	0	0								
Punt Returns		No.	Ya	ards	TD	Lg	Punt Returns			No.	Yar	ds	TD	Lg
							C. Huner			1		5	0	5
Kick Returns		No.	Ya	ards	TD	Lg	Kick Returns		I	No.	Yar	ds	TD	Lg
I. Gibbs		2		19	0	20								
Carter		1		26	0	26								
Tackles	UA-A	Tota	I	Sa	ks	TFL	Tackles	UA-A	•	Total		Sac	ks	TFL
Al. Williams	1-0	1.0)		0.0	0.0	Demke		2-1	2.5		C).0	0.0
Butler	1-1	1.5	5		0.0	0.0	Weathers		0-2	1.0		C	0.0	1.0
Hardin	2-0	2.0)		0.0	0.0	Logan		1-1	1.5		C	0.0	1.0
Collins	1-0	1.0)		0.0	0.0								
Qtr Time Scoring P	lay												v	н
2nd 09:25 IND - Hend														20
2nd 05:55 IND - Scur 2nd 02:49 IND - Hine	ry 20 y	d TD PASS	tron	n Hine	es (PAS	S by Scu	rry), 4-35 1:30						7-1 7-	28
							.9 oyle), 6-38 1:01							-35

Play-by-Play Summary (3rd quarter) Farragut vs. Independence (12/2/2016 at Cookeville, Tenn.)

1-0 FARR40 Start of 3rd quarter, clock 12:00. Change of possession, IND ball on IND40, 1st and 10.

INDEPENDENCE drive start at 12:00.

INDEPENDENCE URive start at 12:00

0 plays, 0 yards, 0:00

Rigney kickoff 58 yards to the FARR2, I. Gibbs return 24 yards to the FARR26 ((Roberts).
--	------------

FARRAGUT drive start at 12:00.

1-10	FARR26	Fulton pass complete to Collins for 74 yards to the IND0, 1ST DOWN FARR, TOUCHDOWN, clock 11:34.	Р
1-0		Dovle kick attempt good	

1-0 IND03 Doyle kick attempt good.

Farragut 21, Independence 35

1 plays, 74 yards, 0:26

		Doyle kickoff 60 yards to the IND0, Sheffield return 23 yards to the IND23 (Yarborough).	
	IND23	rive start at 11:34. Hines pass complete to Murphy for 16 yards to the IND39, 1ST DOWN IND (Travis;Butler).	Р
	IND25	Hines pass complete to Scurry for 8 yards to the IND47, out-of-bounds (I. Gibbs).	Р
2-2	IND39 IND47	Hines pass complete to Sheffield for 3 yards to the 50 yardline, 1ST DOWN IND (Al. Williams).	Р
	IND50	Guidry rush for 5 yards to the FARR45 (Hardin), PENALTY IND false start 5 yards to the IND45, NO PLAY.	
	IND45	Guidry rush for 11 yards to the FARR44, out-of-bounds (Al. Williams).	
2-4	FARR44	Hines pass complete to Henderson for 18 yards to the FARR26 (Hardin;Butler), PENALTY IND holding 13 yards	
		to the IND43, NO PLAY.	
2-17	IND43	Hines pass complete to Sheffield for 15 yards to the FARR42, out-of-bounds (Collins).	
3-2	FARR42	PENALTY FARR encroachment (Guidish) 5 yards to the FARR37, 1ST DOWN IND.	Е
1-10	FARR37	Hines pass intercepted by I. Gibbs at the FARR0, I. Gibbs return 0 yards to the FARR0, touchback.	
		6 plays, 40 yards, 2:06	
EADDAC	UT drivo	start at 09:28.	
	FARR20	Hardin rush for 5 yards to the FARR25 (J. Huner;Demke).	
2-5	FARR25	Fulton pass complete to Devault for 7 yards to the FARR32, 1ST DOWN FARR (Watson).	Р
1-10	FARR32	Hardin rush for 5 yards to the FARR37 (Dupree).	
2-5	FARR37	Fulton pass complete to Collins for 18 yards to the IND45, 1ST DOWN FARR (Dupree).	Р
1-10	IND45	Fulton pass incomplete to J. Gibbs, QB hurry by Logan.	
		Fulton pass complete to Hardin for 3 yards to the IND42 (Steele).	
3-7	IND42	Fulton pass complete to Collins for 6 yards to the IND36 (J. Huner).	_
4-1	IND36	Hardin rush for 7 yards to the IND29, 1ST DOWN FARR (Pierce).	R
1-10	IND29	Hardin rush for 2 yards to the IND27, fumble forced by Pierce, fumble by Hardin recovered by IND Pierce at IND27.	
		9 plays, 53 yards, 3:20	
		rive start at 06:08.	
	IND27	PENALTY IND unsportsmanlike conduct (Grau) 14 yards to the IND13.	
1st and	10. on IND13.		
	IND13	Guidry rush for 4 yards to the IND17 (Burkey).	
2-6	IND13	Henderson rush for 3 yards to the IND20 (Hardin;Everett).	
3-3	IND20	Hines pass intercepted by Travis at the IND31, Travis return 2 yards to the IND29, out-of-bounds, QB hurry	
		by Burkey.	
		3 plays, 7 yards, 1:27	
		start at 04:41.	
	IND29	Fulton sacked for loss of 7 yards to the IND36 (Logan;Demke).	
	IND36 IND35	Johnson rush for 1 yard to the IND35 (Demke).	Р
	IND35 IND19	Fulton pass complete to Devault for 16 yards to the IND19, 1ST DOWN FARR (Guidry;Watson). Hardin rush for 9 yards to the IND10.	٢
2-1	IND19	Fulton pass incomplete to Collins.	
3-1	IND10	Hardin rush for 4 yards to the IND6, 1ST DOWN FARR (Steele).	R

- 1-0 IND06 Johnson rush for 3 yards to the IND3 (Watson).
- 2-0 IND03 Hardin rush for 3 yards to the IND0, TOUCHDOWN, clock 01:28.
- 1-0 IND03 PENALTY IND encroachment declined.
- 1-0 IND03 Doyle kick attempt failed.

Farragut 27, Independence 35

8 plays, 29 yards, 3:13

Doyle kickoff 60 yards to the IND0, touchback.

INDEPENDENCE drive start at 01:28.

- 1-10 IND20 Hines pass complete to Scurry for 7 yards to the IND27, out-of-bounds (I. Gibbs).
- 2-3 IND27 Henderson rush for no gain to the IND27 (Al. Williams; Everett).
- 3-3 IND27 Hines pass incomplete to Sheffield (Travis).
- 4-3 IND27 Brickall punt 31 yards to the FARR42, Devault return 20 yards to the IND38 (Weathers), PENALTY IND holding declined, PENALTY IND personal foul (A. Copps) 15 yards to the IND23, 1st and 10, FARR ball on IND23.

FARRAGUT drive start at 00:33.

1-10 IND23

Fulton pass incomplete to J. Gibbs (Guidry). Hardin rush for 11 yards to the IND12, 1ST DOWN FARR (C. Huner). 2-10 IND23

Hardin rush for no gain to the IND12 (Demke), PENALTY IND personal foul (Guidry) 6 yards to the IND6. 1-10 IND12

2nd and 4. 2-4

IND06 Hardin rush for loss of 4 yards to the IND10 (Weathers).

END OF 3rd QUARTER: Farragut 27, Independence 35

		Time	1:	1st Downs Conversions							
Quarter Summary	Score	Poss	R	Ρ	Х	т	3rd	4th	Rushing	Passing	Penalties
Farragut	13	07:32	3	4	0	7	2-3	1-1	13-39	6-9-0-124	1-5
Independence	0	04:28	0	2	1	3	0-2	0-0	4-18	5-8-2-49	5-53

Quickie Statistics (3rd Quarter Cumulative) Farragut vs. Independence (12/2/2016 at Cookeville, Tenn.)

	FARR	IND
Score	27	35
FIRST DOWNS	20	17
RUSHES-YARDS (NET)	32-101	20-116
PASSING-YARDS (NET)	270	248
Passes Att-Comp-Int	29-17-1	23-15-3
TOTAL OFFENSE PLAYS-YARDS	61-371	43-364
Fumble Returns-Yards	0-0	2-0
Punt Returns-Yards	1-20	2-36
Kickoff Returns-Yards	6-107	2-35
Interception Returns-Yards	3-22	1-5
Punts (Number-Avg)	2-23	1-31
Fumbles-Lost	6-4	0-0
Penalties-Yards	5-40	6-58
Possession Time	21:26	14:34
Third-Down Conversions	6-10	1-4
Fourth-Down Conversions	1-1	0-1

Farragut

Rushing	No.	Gain	Loss	Net	TD	Lg	Avg	Rushing
Hardin	26	136	-25	111	0	13	4.3	Hender
Johnson	3	6	0	6	0	3	2	Sheffiel
Fulton	1	1	0	1	0	1	1	Hines
								Guidry
Passing		C-A-I	Yds	TD	Lg		Sack	Passing
Fulton		17-29-1	263	0	74		1	Hines
Receiving		No.	Yds	тр)	Tgt	Lg	Receivii
Collins		9	177	C)	13	74	Scurry
Devault		3	35	C)	5	16	Sheffiel
Warren		3	43	C)	3	17	Guidry
J. Gibbs		1	12	C)	4	12	Hender
Punting	No.	Yds	Avg	Lg		In20	тв	Punting
Doyle	1	46	46.0	46		0	0	Brickall
Punt Returns			No.	Yaı	rds	TD	Lg	Punt R
Devault			1	-	20	0	20	C. Hune
Kick Returns			No.	Yaı	rds	TD	Lg	Kick Re
I. Gibbs			5		81	0	24	Sheffiel
Carter			1		26	0	26	Hender
Tackles		UA-A	Tota	I	Sad	cks	TFL	Tackle
Al. Williams		4-2	5.	0		0.0	0.0	Demke
Butler		1-3	2.	5		0.0	0.0	Weathe
Hardin		2-1	2.	5		0.0	0.0	Steele
Collins		5-0	5.	0		0.0	0.0	Logan
Qtr Time Sc	oring F							

Independence

Rushing	No.	Gain	Loss	Net	TD	Lg	Avg
Henderson	10	41	0	41	0	15	4.1
Sheffield	4	38	0	38	0	23	9.5
Hines	2	16	0	16	0	8	8
Guidry	3	25	0	25	0	11	8.3
Passing		C-A-I	Yds	TD	Lg	:	Sack
Hines	15	5-23-3	244	0	76		1
Receiving		No.	Yds	тс	•	Tgt	Lg
Scurry		7	86	()	9	20
Sheffield		4	109	()	5	76
Guidry		1	15	()	2	15
Henderson		1	15	()	1	15
Punting	No.	Yds	Avg	Lg		In20	тв
Brickall	1	31	31.0	31		0	0
Punt Returns		N	lo.	Yar	ds	TD	Lg
C. Huner			1		5	0	5
Kick Returns		N	о.	Yar	ds	TD	Lg
Kick Returns		N	o.		ds 23	TD	Lg 23
		N					-
Sheffield Henderson	UA- <i>4</i>		1		23	0 0	23 12
Sheffield Henderson Tackles	UA-#		1 1		23 12 Sac	0 0	23 12 TFL
Sheffield Henderson Tackles Demke	-	A	1 1 Total		23 12 Sac	0 0 ks	23 12 TFL 0.5
Sheffield	-	4 5-3	1 1 Total 6.5		23 12 Sac (0 0 ks).5	23

Qtr	Time	Scoring Play	V-H
1st	09:02	IND - Sheffield 11 yd TD RUSH (KICK by Landry), 8-85 2:58	0-7
1st	04:37	FARR - Hardin 5 yd TD RUSH (KICK by Doyle), 11-76 4:25	7-7
1st	03:49	IND - Sheffield 76 yd TD PASS from Hines (KICK by Landry), 2-80 0:48	7-14
2nd	09:25	IND - Henderson 1 yd TD RUSH 9-80 2:50	7-20

Qtr	Time	Scoring Play	V-H
2nd	05:55	IND - Scurry 20 yd TD PASS from Hines (PASS by Scurry), 4-35 1:30	7-28
2nd	02:49	IND - Hines 8 yd TD RUSH (KICK by Landry), 3-21 0:49	7-35
2nd	00:00	FARR - Collins 12 yd TD PASS from Fulton (KICK by Doyle), 6-38 1:01	14-35
3rd	11:34	FARR - Collins 74 yd TD PASS from Fulton (KICK by Doyle), 1-74 0:26	21-35
3rd	01:28	FARR - Hardin 3 yd TD RUSH 8-29 3:13	27-35

Quickie Statistics (3rd Quarter only) Farragut vs. Independence (12/2/2016 at Cookeville, Tenn.)

	FARR	IND
Score	13	0
FIRST DOWNS	7	3
RUSHES-YARDS (NET)	13-39	4-18
PASSING-YARDS (NET)	124	49
Passes Att-Comp-Int	9-6-0	8-5-2
TOTAL OFFENSE PLAYS-YARDS	22-163	12-67
Fumble Returns-Yards	0-0	1-0
Punt Returns-Yards	1-20	0-0
Kickoff Returns-Yards	1-24	1-23
Interception Returns-Yards	2-2	0-0
Punts (Number-Avg)	-	1-31.0
Fumbles-Lost	1-1	0-0
Penalties-Yards	1-5	5-53
Possession Time	07:32	04:28
Third-Down Conversions	2-3	0-2
Fourth-Down Conversions	1-1	0-0
		00

Independence

Farragut

Rushing	No.	Gain	Loss	Net	TD	Avg	Lg	Rushing	No.	Gain	Loss	Net	TD	Avg	g Lg
Hardin	10	46	-4	42	1	4.2	11	Henderson	2	3	0	3	0	1.5	53
Johnson	2	4	0	4	0	2	3	Guidry	2	15	0	15	6 0	7.5	5 11
Passing		C-A-I	Yds	TD	Lg	9	Sack	Passing	с	-A-I	Yds	TD	Lg	!	Sack
Fulton		6-9-0	117	1	74		1	Hines	5	-8-2	49	0	16		0
Receiving		No.	Yar	ds	TD	Tgt	Lg	Receiving		No.	Yard	ls ⁻	ГD	Tgt	Lg
Collins		3		98	1	4	74	Scurry		2	Ī	15	0	2	8
Devault		2	:	23	0	2	16	Sheffield		2]	L8	0	3	15
J. Gibbs		0		0	0	2									
Punting	No	Yds	Avg	L	ng	In20	тв	Punting	No.	Yds	Avg	Ln	g	In20	тв
					_			Brickall	1	31	31.0	3	1	0	0
Punt Returns			No.	Y	ards	TD	Lg	Punt Returns			No.	Ya	Yards TD		Lg
Devault			1		20	0	20								
Kick Returns			No.	Y	ards	тр	Lg	Kick Returns			No.	Ya	rds	TD	Lg
I. Gibbs			1		24	0	24	Sheffield			1		23	0	23
Tackles		UA-A	Tot	al	Sa	cks	TFL	Tackles	UA-	A	Total	I	Sac		TFL
Al. Williams		2-1	2	.5		0.0	0.0	Demke		2-2	3.0)		0.5	0.5
Butler		0-1	C).5		0.0	0.0	Weathers		2-0	2.0)	0.0		1.0
Hardin		0-1	C).5		0.0	0.0	Steele		2-0	2.0)		0.0	0.0
Collins		1-0	1	-		0.0	0.0	Logan		0-1	0.5	-		0.5	0.5

Qtr	Time	Scoring Play	V-H
3rd	11:34	FARR - Collins 74 yd TD PASS from Fulton (KICK by Doyle), 1-74 0:26	21-35
3rd	01:28	FARR - Hardin 3 yd TD RUSH 8-29 3:13	27-35

Play-by-Play Summary (4th quarter) Farragut vs. Independence (12/2/2016 at Cookeville, Tenn.)

2 0		Start of the guarter clock 12:00	
3-8	IND10	Start of 4th quarter, clock 12:00.	
3-8	IND10	Fulton pass complete to Warren for 10 yards to the IND0, 1ST DOWN FARR, TOUCHDOWN, clock 11:55.	Р
1-0	IND03	Hardin rush attempt good.	
		Farragut 35, Independence 35	
		5 plays, 23 yards, 0:38	
		Deads bishs (57 yeards to the IND2 Colden astrony 14 yeards to the IND17 (Userseard)	
		Doyle kickoff 57 yards to the IND3, Guidry return 14 yards to the IND17 (Harmon). Jrive start at 11:55.	
	IND17	Hines pass complete to Henderson for 2 yards to the IND19 (Al. Williams).	
2-8	IND19	Hines pass intercepted by Devault at the IND35, Devault return -5 yards to the IND40 (Guidry).	
		2 plays, 2 yards, 0:57	
		start at 10:58.	
2-6	IND40 IND36	Hardin rush for 4 yards to the IND36 (Demke). Fulton pass incomplete to Collins (Robertson).	
2-0 3-6	IND36	Hardin rush for 6 yards to the IND30, 1ST DOWN FARR (Cannon).	R
	IND30	Fulton pass complete to Devault for 4 yards to the IND26 (Dupree).	n
2-6	IND26	Hardin rush for 1 yard to the IND25 (Cannon).	
3-5	IND25	Fulton pass incomplete to J. Gibbs (Logan).	
4-5	IND25	Doyle field goal attempt from 42 GOOD, clock 08:30.	
		Farragut 38, Independence 35	
		7 plays, 15 yards, 2:28	
		Doyle kickoff 59 yards to the IND1, Guidry return 20 yards to the IND21 (Minix).	
INDEP	ENDENCE o	drive start at 08:30.	
1-10	IND21	Sheffield rush for 7 yards to the IND28 (Everett).	
2-3	IND28	Henderson rush for 4 yards to the IND32, 1ST DOWN IND (McSwine).	R
	IND32	Hines pass incomplete to Guidry.	
	IND32	Hines pass incomplete to Sheffield.	
3-10	IND32	Hines pass intercepted by Burkey at the FARR47, Burkey return 0 yards to the FARR47.	
		5 plays, 11 yards, 1:13	
FARRA	GUT drive	start at 07:17.	
	FARR47	Hardin rush for 3 yards to the 50 yardline (Demke;Weathers).	
2-7	FARR50	Fulton pass incomplete to J. Gibbs, QB hurry by Demke.	
3-7	FARR50	Fulton pass complete to J. Gibbs for 6 yards to the IND44 (Steele).	
4-1	IND44	Hardin rush for 11 yards to the IND33, 1ST DOWN FARR (Robertson).	R
1-10	IND33	Johnson rush for 5 yards to the IND28 (Demke), PENALTY IND face mask 4 yards to the IND24.	
1st and	11.		
1-1	IND24	Hardin rush for 4 yards to the IND20, 1ST DOWN FARR (Pierce).	R
	IND20	Hardin rush for 20 yards to the IND0, 1ST DOWN FARR, TOUCHDOWN, clock 05:07.	R
1-0	IND03	Doyle kick attempt good.	
		Farragut 45, Independence 35	
1-0	FARR40	PENALTY IND personal foul 15 yards to the IND45.	
T-0	1 411140	FEINALTI IND PEISONALIOULIS Values IS varde 2:10	

7 plays, 53 yards, 2:10

Doyle kickoff 45 yards to the IND0, touchback.

INDEPENDENCE drive start at 05:07. 1-10 IND20 Hines pass complete to Scurry for 9 yards to the IND29 (Guidish;McSwine). Hines pass incomplete to Henderson (Hardin). 2-1 IND29 IND29 Henderson rush for 7 yards to the IND36, 1ST DOWN IND (Hardin). R 3-1 Hines pass complete to Guidry for 11 yards to the IND47, 1ST DOWN IND, out-of-bounds. Ρ 1-10 IND36 Henderson rush for 3 yards to the 50 yardline, out-of-bounds (Collins). 1-10 IND47 2-7 IND50 PENALTY IND false start (Scurry) 5 yards to the IND45. 2-12 IND45 Guidry rush for loss of 3 yards to the IND42 (Butler), PENALTY IND holding (Z. Katina) 10 yards to the IND32. 2nd and 25. 2-25 IND32 Hines pass intercepted by Collins at the FARR30, Collins return 3 yards to the FARR33 (Sheffield). 7 plays, 12 yards, 1:45

FARRAGUT drive start at 03:22.

- 1-10 FARR33 Hardin rush for 5 yards to the FARR38 (C. Huner).
- 2-5 FARR38 Hardin rush for 1 yard to the FARR39 (Demke).
- 3-4 FARR39 Timeout Independence, clock 02:35.
- 3-4 FARR39 Fulton rush for loss of 1 yard to the FARR38 (Cannon).
- 4-5 FARR38 Timeout Independence, clock 02:26.
- 4-5 FARR38 Doyle punt 57 yards to the IND5, C. Huner return 5 yards to the IND10 (Swicegood).
 - 3 plays, 5 yards, 1:08

INDEPENDENCE drive start at 02:14.

	INDERCE U		
1-10	IND10	Hines pass complete to Henderson for 5 yards to the IND15 (I. Gibbs).	
2-5	IND15	Hines pass complete to Sheffield for 18 yards to the IND33, 1ST DOWN IND (Hardin;Butler).	Ρ
1-10	IND33	Hines pass complete to Guidry for 9 yards to the IND42 (Swicegood).	
2-1	IND42	Hines pass complete to Guidry for 8 yards to the 50 yardline, 1ST DOWN IND (Devault).	Ρ
1-10	IND50	Hines pass incomplete to Scurry.	
2-10	IND50	Hines rush for 9 yards to the FARR41, out-of-bounds.	
3-1	FARR41	Henderson rush for 5 yards to the FARR36, 1ST DOWN IND (Butler).	R
1-10	FARR36	Hines rush for 4 yards to the FARR32, out-of-bounds.	
2-6	FARR32	Hines pass incomplete to Murphy.	
3-6	FARR32	Henderson rush for 5 yards to the FARR27 (Hardin).	
4-1	FARR27	Timeout Independence, clock 00:19.	
4-1	FARR27	Hines pass complete to Scurry for 17 yards to the FARR10, 1ST DOWN IND, out-of-bounds (Swicegood).	Р
1-0	FARR10	Hines pass incomplete to Scurry.	
2-0	FARR10	Hines rush for 8 yards to the FARR2 (Guidish;Everett).	
3-0	FARR02	End of game, clock 00:00.	
		12 plays $00 yards$ $2:14$	

13 plays, 88 yards, 2:14

Farragut 45, Independence 35 Time 1st Downs Conversions **Quarter Summary** Score Poss **R P X T** 3rd 4th Rushing Passing Penalties Farragut 18 05:51 4 1 0 5 2-5 1-1 11-59 3-6-0-20 0-0 Independence 0 06:09 3 4 0 7 2-4 1-1 10-49 8-17-3-79 4-34

Quickie Statistics (4th Quarter only) Farragut vs. Independence (12/2/2016 at Cookeville, Tenn.)

	FARR	IND
Score	18	0
FIRST DOWNS	5	7
RUSHES-YARDS (NET)	11-59	10-49
PASSING-YARDS (NET)	20	79
Passes Att-Comp-Int	6-3-0	17-8-3
TOTAL OFFENSE PLAYS-YARDS	17-79	27-128
Fumble Returns-Yards	0-0	0-0
Punt Returns-Yards	0-0	1-5
Kickoff Returns-Yards	0-0	2-34
Interception Returns-Yards	32	0-0
Punts (Number-Avg)	1-57.0	-
Fumbles-Lost	0-0	0-0
Penalties-Yards	0-0	4-34
Possession Time	05:51	06:09
Third-Down Conversions	2-5	2-4
Fourth-Down Conversions	1-1	1-1

Independence

Farragut

Rushing	No.	Gain	Loss	Net	TD	Avg	Lg	Rushing	No.	Gain	Loss	Net	TD	Avg	
Hardin	9	55	0	55	1	6.1	20	Henderson	5	24	0	24	0	4.8	;
ohnson	1	5	0	5	0	5	5	Sheffield	1	7	0	7	0	7	
Fulton	1	0	-1	-1	0	-1		Hines	3	21	0	21	0	7	
								Guidry	1	0	-3	-3	0	-3	
Passing		C-A-I	Yds	TD	Lg	s	iack	Passing	c	-A-I	Yds	TD	Lg	s	Sacl
Fulton		3-6-0	20	1	10		0	Hines	8-	17-3	79	0	18		(
Receiving		No.	Yar	ds	TD	Tgt	Lg	Receiving	I	No.	Yards	5 TI	5	Tgt	Lg
Collins		0		0	0	1		Scurry		2	26	5	0	4	1
Devault		1		4	0	1	4	Sheffield		1	18	3	0	2	1
Varren		1		10	1	1	10	Guidry		3	28		0	4	1
. Gibbs		1		6	0	3	6	Henderson		2	7	7	0	3	
Punting	No.	Yds	Avg	L	ng	In20	тв	Punting	No.	Yds	Avg	Lng		In20	т
Doyle	1	57	57.0		57	1	0								
							-								
Punt Returns			No.		ards	TD	Lg	Punt Returns			No.	Yar	ds	TD	Lg
Punt Returns								Punt Returns C. Huner			No. 1	Yar	ds 5	TD 0	
Punt Returns Kick Returns				Y								Yar	5		Lg
			No.	Y	ards	TD	Lg	C. Huner			1	Yar	5	0	[
Kick Returns		UA-A	No.	Y	ards	TD TD	Lg	C. Huner Kick Returns		I	1 No.	Yar	5 ds	0 TD 0	Lg 2(
Kick Returns Fackles			No. No.	Y	ards ards Sae	TD TD	Lg Lg	C. Huner Kick Returns Guidry		I	1 No. 2	Yar	5 ds 34 Sac	0 TD 0	Lg 2(TFI
Kick Returns Fackles Al. Williams		UA-A	No. No.	Y Y tal	ards ards Sad	TD TD	Lg Lg TFL	C. Huner Kick Returns Guidry Tackles		I	1 No. 2 Total	Yar	5 ds 34 Sacl	0 TD 0 ks	Lg 20 TFI 0.0
		UA-A 1-0	No. No.	Y tal 1.0 2.5 2.5	ards ards Sae	TD TD cks 0.0 0.0 0.0 0.0	Lg Lg 0.0 1.0 0.0	C. Huner Kick Returns Guidry Tackles Demke		1 1 3-1	1 2 Total 3.5	Yar	5 34 Sacl	0 TD 0 ks	: Lg
Kick Returns Fackles Al. Williams Butler Hardin		UA-A 1-0 2-1	No. No.	Y Y tal 1.0 2.5	ards ards Sae	TD TD cks 0.0 0.0	Lg Lg 0.0 1.0	C. Huner Kick Returns Guidry Tackles Demke Weathers		1 3-1 0-1	1 2 Total 3.5 0.5	Yar	5 34 Sacl	0 TD 0 ks 0.0 0.0	Lg 20 TFI 0.0
Kick Returns Fackles Al. Williams Butler Hardin Collins Qtr Time So	coring	UA-A 1-0 2-1 2-1 1-0 Play	No.	Y Y tal 1.0 2.5 2.5 1.0	ards ards Sad	TD TD cks 0.0 0.0 0.0 0.0 0.0	Lg TFL 0.0 1.0 0.0 0.0	C. Huner Kick Returns Guidry Tackles Demke Weathers Steele		1 3-1 0-1	1 2 Total 3.5 0.5	Yar	5 34 Sacl	0 TD 0 ks 0.0 0.0	Lç 20 TFI 0.0 0.0
Kick Returns Fackles Al. Williams Butler Hardin Collins Qtr Time So 4th 11:55 FA	ARR - W	UA-A 1-0 2-1 2-1 1-0 Play	No. No.	Y Y tal 1.0 2.5 2.5 1.0 ASS f	rom Fu	TD TD cks 0.0 0.0 0.0 0.0 0.0	Lg TFL 0.0 1.0 0.0 0.0	C. Huner Kick Returns Guidry Tackles Demke Weathers		1 3-1 0-1	1 2 Total 3.5 0.5	Yar	5 34 Sacl	0 TD 0 ks 0.0 0.0 0.0 0.0 0.0	Lç 20 TFI 0.0 0.0

2015 Class 5A State Football Playoffs

November 6 - December 5, 2015



Notes:

All times are local time. In the first and second rounds the higher seeded team shall be the host school. In the third round and semifinals in odd-numbered years the top team in each bracket shall be the host team. If two teams from the same region meet in the third round, the team seeded higher in the region standings shall host.

Scoring Summary (Final) The Automated ScoreBook Independence vs Sevier County (Dec 04, 2015 at Cookeville, Tenn.)

Independence (15-0) vs. Sevier County (12-3) Date: Dec 04, 2015 • Site: Cookeville, Tenn. • Stadium: Tucker Stadium Attendance:

Score by Quarters	1	2	3	4	Total
Independence	21	7	21	0	49
Sevier County	0	7	7	0	14

Qtr Time	Scoring Play	V-H
1st 10:24	IND - Andrew Bunch 5 yd run (Grayson Pantrell kick failed), 6-71 1:36	6 - 0
05:16	IND - Nate Johnson 12 yd pass from Andrew Bunch (Daniel Wright pass from Bunch), 9-57 3:08	14 - 0
01:14	IND - Daniel Wright 1 yd run (Grayson Pantrell kick), 8-73 2:33	21 - 0
2nd 10:19	IND - Seth Huner 18 yd pass from Andrew Bunch (Grayson Pantrell kick), 3-74 0:53	28 - 0
00:14	SEV - Devante Matthews 6 yd pass from Deuce Wallace (Anthony Velazquez kick), 9-47 2:22	28 - 7
3rd 05:23	IND - Daniel Wright 10 yd pass from Andrew Bunch (Grayson Pantrell kick), 8-93 2:54	35 - 7
03:40	SEV - Hunter Miniard 17 yd pass from Deuce Wallace (Anthony Velazquez kick), 5-80 1:43	35 - 14
01:50	IND - Daniel Wright 25 yd pass from Andrew Bunch (Grayson Pantrell kick), 6-80 1:50	42 - 14
01:25	IND - Nate Johnson 22 yd pass from Andrew Bunch (Grayson Pantrell kick), 1-22 0:25	49 - 14

Kickoff time: 7 PM • End of Game: 9:46 • Total elapsed time: 2:46

Officials: Referee: Jack Davis; Umpire: Mike Hughes; Linesman: Jeffrey Cagle;

Line judge: David Wootton; Back judge: Rick Logan; Side judge: George White;

Center judge: ECO:P. Sanford;

Temperature: 37 • Wind: Calm • Weather: Cold and Clear

Offensive MVP: Andrew Bunch (Ind.)

Defensive MVP: Hunter Dupree (Ind.)

Team Statistics (Final) The Automated ScoreBook Independence vs Sevier County (Dec 04, 2015 at Cookeville, Tenn.)

	IND	SEV
FIRST DOWNS	26	18
Rushing	8	5
Passing	13	11
Penalty	5	2
NET YARDS RUSHING	197	109
Rushing Attempts	31	23
Average Per Rush	6.4	4.7
Rushing Touchdowns	2	0
Yards Gained Rushing	211	114
Yards Lost Rushing	14	5
NET YARDS PASSING	313	259
Completions-Attempts-Int	20-29-0	27-44-2
Average Per Attempt	10.8	5.9
Average Per Completion	15.6	9.6
Passing Touchdowns	5	2
TOTAL OFFENSE YARDS	510	368
Total offense plays	60	67
Average Gain Per Play	8.5	5.5
Fumbles: Number-Lost	0-0	1-1
Penalties: Number-Yards	7-68	9-97
PUNTS-YARDS	1-21	4-124
Average Yards Per Punt	21.0	31.0
Net Yards Per Punt	21.0	31.0
Inside 20	0	1
50+ Yards	0	0
Touchbacks	0	0
Fair catch	0	0
KICKOFFS-YARDS	8-475	3-136
Average Yards Per Kickoff	59.4	45.3
Net Yards Per Kickoff	39.4	27.3
Touchbacks	8	1
Punt returns: Number-Yards-TD	1-0-0	0-0-0
Average Per Return	0.0	0.0
Kickoff returns: Number-Yds-TD	2-34-0	0-0-0
Average Per Return	17.0	0.0
Interceptions: Number-Yds-TD	2-21-0	0-0-0
Fumble Returns: Number-Yds-TD	0-0-0	0-0-0
Miscellaneous Yards	0	0
Possession Time	25:01	22:59
1st Quarter	7:17	4:43
2nd Quarter	3:35	8:25
3rd Quarter	6:24	5:36
4th Quarter	7:45	4:15
Third-Down Conversions	2 of 8	8 of 16
Fourth-Down Conversions	2 of 4	3 of 4
Red-Zone Scores-Chances	5-6	2-4
Touchdowns	5-6	2-4
Field goals	0-6	0-4
Sacks By: Number-Yards	0-0	2-8
PAT Kicks	5-6	2-2
Field Goals	0-0	0-0
Points off turnovers	7	0

Individual Statistics (Final) The Automated ScoreBook Independence vs Sevier County (Dec 04, 2015 at Cookeville, Tenn.)

Independence

Sevier County

Rushing Daniel Wright Andrew Bunch Logan Guidry Ryan Becker Jesse Newcome Totals	No. Gain Loss Net TD Lg Avg 11 96 0 96 1 38 8.7 15 73 14 59 1 28 3.9 3 31 0 31 0 27 10.3 1 8 0 8 0 8 8.0 1 3 0 3 0 3 3.0 31 211 14 197 2 38 6.4	RushingNo. Gain LossNetTDLgAvgDorian Banks14775720255.1Devante Matthews2150150127.5Deuce Wallace314014094.7J.D. Griffin2505032.5Joe Berger2303031.5Totals2311451090254.7
<u>Passing</u> <u>Andrew Bunch</u> Totals	C-A-IYdsTDLongSack20-29-0313534220-29-03135342	PassingC-A-IYdsTDLongSackDeuce Wallace27-43-22592570Devante Matthews0-1-00000Totals27-44-22592570
Receiving Seth Huner Pierre Watkins Daniel Wright Nate Johnson Adam Swayze Totals	No.YardsTDLong59613455701747123145222223702920313534	$\begin{array}{c c c c c c c c c c c c c c c c c c c $
Punting Jake Brickall Totals	No.YdsAvgLongIn20TB12121.0210012121.02100	PuntingNo.YdsAvgLongIn20TBConnor Rytz412431.04010Totals412431.04010
<u>Returns</u> Nate Johnson Adam Swayze <u>Hunter Dupree</u> Totals	Punt Kickoff Intercept No Yds Lg No Yds Lg No Yds Lg 1 0 0 2 34 25 0 0 0 0 0 0 0 0 1 9 9 0 0 0 0 0 1 12 12 1 0 0 2 34 25 2 21 12	PuntKickoffInterceptReturnsNo YdsLgNo YdsLgTotals00000
Field goals	<u> Otr Time Dist Result</u>	Field goals Otr Time Dist Result
<u>Kickoffs</u> Jacob Stoney	No. Yards Avg TB OB 8 475 59.4 8 0	KickoffsNo.YardsAvgTBOBAnthony Velazquez313645.310
<u>All-purpose</u> Daniel Wright Seth Huner Nate Johnson Andrew Bunch	RunRcvKRPRIRTotal96710001670960009605234008659000059	All-purposeRunRcvKRPRIRTotalDevante Matthews1587000102Dorian Banks722700099Hunter Miniard08300083Connor Rytz0420042

FUMBLES: Independence-None. Sevier County-Joe Berger 1-1.

Defensive Statistics (Final) The Automated ScoreBook Independence vs Sevier County (Dec 04, 2015 at Cookeville, Tenn.)

23 Montray Steele 8 1 9 -
9 Adam Swayze 4 1 5 - - 1-9 1 - 7 Logan Guidry 4 0 4 - - - 1-9 1 - 4 Chris Beavers 4 0 4 - - - - 1 - - 3 Kylan Stribling 3 0 3 - - - - - 1 - 1 33 Jacob Stoney 3 0 3 - - - - - 1
7 Logan Guidry 4 0 4 - 1 - 1 - 1 3 1 3 3 3 - <t< td=""></t<>
4 Chris Beavers 4 0 4 - - - - 1 - 1 3 Kylan Stribling 3 0 3 - - - - - 1 - 1 44 Jordan Pope 3 0 3 - 2.0-5 - - - - 1 33 Jacob Stoney 3 0 3 - - - - - - 1
3 Kylan Stribling 3 0 3 - 1 34 Jordan Pope 3 0 3 - 2.0-5 - - - 1 1 33 Jacob Stoney 3 0 3 - - - - - - 1
44 Jordan Pope 3 0 3 - 2.0-5 - - - 1 33 Jacob Stoney 3 0 3 - - - - 1
33 Jacob Stoney 3 0 3
34 David Demke 2 1 3 1
64 Michael Pierce 1 1 2
15 Alan Watson 1 1 2
13 Cole Huner 0 0 0 1
Totals 39 8 47 0.0-0 2.0-5 1 1-0 2-21 3 0 2
Sevier County Solo Ast Total Sacks-Yds TFL-Yds FF FR-Yds Int-Yds BrUp Blks QBH
8 Connor Rytz 8 0 8
4 Hunter Miniard 7 0 7 1
1 Devante Matthews 5 1 6
46 Izic Jeffes 4 2 6 0.5-2 1.5-7
32 J.D. Griffin 4 1 5 1 - 1
9 Josh Lamb 3 2 5
7 Dorian Banks 3 1 4 1 - 1
71 Luke Ellis 2 2 4 1.5-6 1.5-6
42 Hunter Cates 2 1 3
24 Charlie Brown 2 0 2 1
15 Sean Murphy 1 0 1
72 Desmond Pancotto 1 0 1 - 1.0-1
13 Anthony Velazquez 1 0 1
Totals 43 10 53 2.0-8 4.0-14 0 0-0 0-0 4 0 2

Drive Chart (By Team) (Final) The Automated ScoreBook Independence vs Sevier County (Dec 04, 2015 at Cookeville, Tenn.)

_		la i		Starte		la .		Ended		Consum	
Team	<u>Qtr</u>	Spot	Time	Obta		Spot	Time	How lost		PI - Yds	TOP
IND	1st	129	12:00	Kick		S00	10:24	*TOUCHDOW		6 - 71	1:36.
IND		143	08:24	Punt		S00	05:16	*TOUCHDOW		9 - 57	3:08.
IND	0 1	127	03:47	Punt		S00	01:14	*TOUCHDOW		8 - 73	2:33.
IND	2nd	126	11:12	Punt		S00	10:19	*TOUCHDOW	VIN	3 - 74	0:53.
IND		117	05:04		rception	126	02:36	Punt		6 - 9	2:28
IND	0 1	149	00:14	Kick		145	00:00	End of half	/ N 1	1 - (4)	0:14
IND	3rd	107	08:17	Dow		S00	05:23	*TOUCHDOW		8 - 93	2:54.
IND		120	03:40	Kick		S00	01:50	*TOUCHDOW		6 - 80	1:50
IND		S22	01:50	Fum		S00	01:25	*TOUCHDOW	/N	1 - 22	0:25
IND	4.1	S26	01:15		rception	S20	10:50	Downs		4 - 6	2:25.
IND	4th	112	08:00	Punt		S34	01:25	Downs		8 - 54	6:35
				1st	2nd	3rd	4th	1st	2no	d	
Inde	epende	ence		Qtr	Qtr	Qtr			Hal		
		ssessio	n	07:17	03:35	06:2			14:0		
		onvers		1-3	0-2	1-1	0-2		1-3		
		eld posi		133	130	144	112		138		
		onvers		2-2	0-0	0-0			0-2		
				Starte	d		Drive	e Ended		Consum	ned
Team	Qtr	Spot	Time	Obta	ined	Spot	Time	How lost		PI - Yds	TOP
SEV	1st	S40	12:00		ession	S40	12:00	Kickoff		0 - 0	0:00
SEV		S20	10:24	Kick	off	S38	08:24	Punt		6 - 18	2:00
SEV		S20	05:16	Kick	off	S44	03:47	Punt		4 - 24	1:29
SEV		S20	01:14	Kick	off	S34	11:12	Punt		6 - 14	2:02
SEV	2nd	S20	10:19	Kick	off	107	05:04	Interception		17 - 73	5:15.
SEV		147	02:36	Punt		100	00:14	*TOUCHDOW	/N	9 - 47	2:22.
SEV	3rd	S20	12:00	Kick	off	107	08:17	Downs		12 - 73	3:43.
SEV		S20	05:23	Kick	off	100	03:40	*TOUCHDOW	/N	5 - 80	1:43.
SEV		S20	01:50	Kick	off	S22	01:50	Fumble		2 - 2	0:00
SEV		S20	01:25	Kick	off	S20	01:15	Interception		1 - 0	0:10
SEV	4th	S20	10:50	Dow	ns	148	08:00	Punt		4 - 32	2:50
SEV		S34	01:25	Dow	ns	S35	00:00	End of half		1 - 1	1:25
				. .	_ .				-		
				1st	2nd	3rd	4th	1st	2no	d	

	1st	2nd	3rd	4th	1st	2nd		
Sevier County	Qtr	Qtr	Qtr	Qtr	Half	Half	Total	_
Time of possession	04:43	08:25	05:36	04:15	13:08	09:51	22:59	
3rd down conversions	2-4	4-7	2-4	0-1	6-11	2-5	8-16	
Average field position	S20	S36	S20	S27	S26	S22	S24	
4th down conversions	0-0	2-2	1-2	0-0	2-2	1-2	3-4	

Drive Chart (By Quarter) (Final) The Automated ScoreBook Independence vs Sevier County (Dec 04, 2015 at Cookeville, Tenn.)

	Drive Started				Driv	Consum	ned		
Team	Qtr	Spot	Time	Obtained	Spot	Time	How lost	PI - Yds	TOP
SEV	1st	S40	12:00	Possession	S40	12:00	Kickoff	0 - 0	0:00
IND		129	12:00	Kickoff	S00	10:24	*TOUCHDOWN	6 - 71	1:36.
SEV		S20	10:24	Kickoff	S38	08:24	Punt	6 - 18	2:00
IND		143	08:24	Punt	S00	05:16	*TOUCHDOWN	9 - 57	3:08.
SEV		S20	05:16	Kickoff	S44	03:47	Punt	4 - 24	1:29
IND		127	03:47	Punt	S00	01:14	*TOUCHDOWN	8 - 73	2:33.
SEV		S20	01:14	Kickoff	S34	11:12	Punt	6 - 14	2:02
IND	2nd	126	11:12	Punt	S00	10:19	*TOUCHDOWN	3 - 74	0:53.
SEV		S20	10:19	Kickoff	107	05:04	Interception	17 - 73	5:15.
IND		117	05:04	Interception	126	02:36	Punt	6 - 9	2:28
SEV		147	02:36	Punt	100	00:14	*TOUCHDOWN	9 - 47	2:22 .
IND		149	00:14	Kickoff	145	00:00	End of half	1 - (4)	0:14
SEV	3rd	S20	12:00	Kickoff	107	08:17	Downs	12 - 73	3:43.
IND		107	08:17	Downs	S00	05:23	*TOUCHDOWN	8 - 93	2:54.
SEV		S20	05:23	Kickoff	100	03:40	*TOUCHDOWN	5 - 80	1:43.
IND		120	03:40	Kickoff	S00	01:50	*TOUCHDOWN	6 - 80	1:50
SEV		S20	01:50	Kickoff	S22	01:50	Fumble	2 - 2	0:00
IND		S22	01:50	Fumble	S00	01:25	*TOUCHDOWN	1 - 22	0:25
SEV		S20	01:25	Kickoff	S20	01:15	Interception	1 - 0	0:10
IND		S26	01:15	Interception	S20	10:50	Downs	4 - 6	2:25.
SEV	4th	S20	10:50	Downs	148	08:00	Punt	4 - 32	2:50
IND		112	08:00	Punt	S34	01:25	Downs	8 - 54	6:35
SEV		S34	01:25	Downs	S35	00:00	End of half	1 - 1	1:25

Play-by-Play Summary (1st quarter) Independence vs Sevier County (Dec 04, 2015 at Cookeville, Tenn.)

Cantains for Soular (Country A 22 1 2	
Captains for Sevier C Captains for Indepen		
	won the toss and they will receive the football.	
1-10 IND 40	Change of possession, SEV ball on SEV40, 1st and 10.	
	Velazquez kickoff 40 yards to the IND20, N. Johnson return 9 yards to the IND29,	
INDEPENDENCE dr	out-of-bounds (Griffin). ive start at 12:00	
1-10 IND 29	Wright rush for 7 yards to the IND36 (Rytz).	
2-3 IND 36	Bunch pass complete to Watkins for 10 yards to the IND46, 1ST DOWN IND, out-of-bounds	X2
	(Lamb), PENALTY SEV face mask (Miniard) 15 yards to the SEV39, 1ST DOWN IND.	
1-10 SEV 39	1st and 10.	
1-10 SEV 39	Bunch pass complete to Watkins for 9 yards to the SEV30, out-of-bounds (Matthews).	
2-1 SEV 30	<i>inst Sevier County bench.</i> Bunch pass complete to Swayze for 8 yards to the SEV22, 1ST DOWN IND (Matthews).	P3
1-10 SEV 22	Bunch pass complete to Watkins for 17 yards to the SEV5, 1ST DOWN IND (Miniard).	P4
1-G SEV 05	Bunch rush for 5 yards to the SEV0, TOUCHDOWN, clock 10:24.	
1-G SEV 03	Pantrell kick attempt failed.	
	Independence 6, Sevier County 0	
	<i>6 plays, 71 yards, 1:36</i> Stoney kickoff 60 yards to the SEV0, touchback.	
SEVIER COUNTY dr		
1-10 SEV 20		
2-9 SEV 21		
2-4 SEV 26		
3-1 SEV 29		P1
1-10 SEV 36		
2-12 SEV 34 3-12 SEV 34		
3-12 3LV 34	hurry by Pope, PENALTY SEV holding declined.	
4-8 SEV 38		
	6 plays, 18 yards, 2:00	
INDEPENDENCE dr		
1-10 IND 43	Wright rush for 5 yards to the IND48 (Ellis).	DE
2-5 IND 48 1-10 SEV 45	Wright rush for 7 yards to the SEV45, 1ST DOWN IND (Lamb; Ellis). Bunch pass complete to Watkins for 9 yards to the SEV36 (Miniard).	R5
2-1 SEV 36	Bunch pass complete to Wright for 5 yards to the SEV31, 1ST DOWN IND (Rytz).	P6
1-10 SEV 31	Bunch pass complete to Watkins for 12 yards to the SEV19, 1ST DOWN IND, out-of-bounds	X8
	(Brown), PENALTY SEV face mask (Velazquez) 10 yards to the SEV9, 1ST DOWN IND.	
1-G SEV 09	1st and 9.	
1-G SEV 09	Bunch rush for 1 yard to the SEV8 (Lamb; Cates).	
2-G SEV 08 3-G SEV 08	Bunch pass incomplete to N. Johnson. Bunch sacked for loss of 4 yards to the SEV12 (Ellis).	
Sideline Warning aga		
4-G SEV 12	Bunch pass complete to N. Johnson for 12 yards to the SEV0, TOUCHDOWN, clock 05:16.	
1-G SEV 03	Bunch pass attempt to Wright good.	
	Independence 14, Sevier County 0	
	<i>9 plays, 57 yards, 3:08</i> Stoney kickoff 60 yards to the SEV0, touchback.	
SEVIER COUNTY dr		
1-10 SEV 20		X2
	PENALTY IND personal foul 15 yards to the SEV42, 1ST DOWN SEV.	
1-10 SEV 42		
1-10 SEV 42		
2-4 SEV 48 3-4 SEV 48		
5 4 SEV 40	the SEV31, NO PLAY.	
3-21 SEV 31	D. Wallace pass complete to Rytz for 13 yards to the SEV44 (Steele).	
4-8 SEV 44		
	<i>4 plays, 24 yards, 1:29</i>	
INDEPENDENCE dr 1-10 IND 27	Wright rush for 4 yards to the IND31 (Banks; Matthews).	
2-6 IND 31	Bunch rush for 2 yards to the IND33, out-of-bounds.	
3-4 IND 33	Bunch pass complete to Wright for 31 yards to the SEV36, 1ST DOWN IND, out-of-bounds	P9
	(Rytz).	
1-10 SEV 36	Bunch pass complete to Swayze for 29 yards to the SEV7, 1ST DOWN IND, out-of-bounds	P10
	(Velazquez).	
1-G SEV 07 2-G SEV 03	Bunch rush for 4 yards to the SEV3 (Banks). Bunch rush for 2 yards to the SEV1 (Jeffes).	
3-G SEV 03	Bunch pass incomplete to Watkins.	

Play-by-Play Summary (1st quarter) Independence vs Sevier County (Dec 04, 2015 at Cookeville, Tenn.)

4-G SEV 01 Wright rush for 1 yard to the SEV0, TOUCHDOWN, clock 01:14.

<u>1-G SEV 03 P</u>	antrell kick attempt good.	
	Independence 21, Sevier County 0	
	8 plays, 73 yards, 2:33	
S	stoney kickoff 60 yards to the SEV0, touchback.	
SEVIER COUNTY drive	e start at 01:14.	
1-10 SEV 20	D. Wallace pass complete to Matthews for 6 yards to the SEV26 (Stoney).	
2-4 SEV 26	Banks rush for 3 yards to the SEV29 (Beavers).	
3-1 SEV 29	Griffin rush for 3 yards to the SEV32, 1ST DOWN SEV (Beavers).	R3
1-10 SEV 32	D. Wallace pass complete to Matthews for 5 yards to the SEV37, out-of-bounds (Steele).	
	END OF 1st QUARTER: Independence 21, Sevier County 0	
	Time 1st Downs Conversions	

		nme		ISLD	OVVIII	5	COUVE	ISIONS				
Quarter Summary	Score	Poss	R	Ρ	Х	Т	3rd	4th	Rushing	Passing	Penalties	
Independence	21	07:17	1	7	2	10	1-3	2-2	11-34	10-12-0-142	2-20	
Sevier County	0	04:43	1	1	1	3	1-3	0-0	4-5	8-10-0-51	3-42	

Quickie Statistics (1st quarter) I ndependence vs Sevier County (Dec 04, 2015 at Cookeville, Tenn.)

	IND	SEV
-		JLV
Score	21	0
FIRST DOWNS	10	3
RUSHES-YARDS (NET)	11-34	4-5
PASSING YDS (NET)	142	51
Passes Att-Comp-Int	12-10-0	10-8-0
TOTAL OFFENSE PLAYS-YARDS	23-176	14-56
Fumble Returns-Yards	0-0	0-0
Punt Returns-Yards	0-0	0-0
Kickoff Returns-Yards	1-9	0-0
Interception Returns-Yards	0-0	0-0
Punts (Number-Avg)	0-0.0	2-24.0
Fumbles-Lost	0-0	0-0
Penalties-Yards	2-20	3-42
Possession Time	07:17	04:43
Third-Down Conversions	1 of 3	2 of 4
Fourth-Down Conversions	2 of 2	0 of 0

Independence

Independence		Sevier County
Rushing	No. Gain Loss Net TD Lg Avg	Rushing No. Gain Loss Net TD Lg Avg
Daniel Wright	5 24 0 24 1 7 4.8	J.D. Griffin 1 3 0 3 0 3 3.0
Andrew Bunch	6 14 4 10 1 5 1.7	Dorian Banks 3 4 2 2 0 3 0.7
Passing	C-A-I Yds TD Long Sack	Passing C-A-I Yds TD Long Sack
Andrew Bunch	10-12-0 142 1 31 1	Deuce Wallace 8-10-0 51 0 13 0
Receiving	No. Yards TD Long	Receiving No. Yards TD Long
Pierre Watkins	5 57 0 17	Devante Matthews 4 25 0 7
Adam Swayze	2 37 0 29	Connor Rytz 2 19 0 13
Daniel Wright	2 36 0 31	Dorian Banks 1 4 0 4
Nate Johnson	1 12 1 12	Tristin Tipton 1 3 0 3
Punting	<u>No. Yds Avg Long In20 TB</u>	Punting No. Yds Avg Long In20 TB
		Connor Rytz 2 48 24.0 29 0 0
Dupt Daturna	No Varda TD Lang	Dunt Daturna Na Varda TD Lang
Punt Returns	No. Yards TD Long	Punt Returns No. Yards TD Long
Kick Returns	No. Yards TD Long	Kick Returns No. Yards TD Long
Nate Johnson	1 9 0 9	
Tackles	UA-A Total Sacks TFL	Tackles UA-A Total Sacks TFL
Montray Steele	4-0 4 0.0 0.0	Connor Rytz 3-0 3 0.0 0.0
Jacob Stoney	2-0 2 0.0 0.0	Luke Ellis 2-1 3 1.0 1.0
Chris Beavers	2-0 2 0.0 0.0	Devante Matthews 2-1 3 0.0 0.0
Jordan Pope	2-0 2 0.0 1.0	Josh Lamb 1-2 3 0.0 0.0
<u>Qtr Time</u>	Scoring Play	V-H
1st 10:24	IND - Andrew Bunch 5 yd run (Grayson	
05:16	IND - Nate Johnson 12 yd pass from Andrew Bunch (D	
01:14	IND - Daniel Wright 1 yd run (Grayson	Pantrell kick), 8-73 2:33 21 - 0

Play-by-Play Summary (2nd quarter) Independence vs Sevier County (Dec 04, 2015 at Cookeville, Tenn.)

2-5 SEV 37	Start of 2nd quarter, clock 12:00.	
2-5 SEV 37 3-8 SEV 34	Banks rush for loss of 3 yards to the SEV34 (Pope). D. Wallace pass incomplete to Rytz.	
4-8 SEV 34	Rytz punt 40 yards to the IND26, N. Johnson return 0 yards to the IND26 (Murphy). 6 plays, 14 yards, 2:02	
INDEPENDENCE dr		
1-10 IND 26	Bunch pass complete to S. Huner for 34 yards to the SEV40, 1ST DOWN IND (Miniard).	P11
1-10 SEV 40	Bunch pass complete to S. Huner for 22 yards to the SEV18, 1ST DOWN IND (Miniard).	P12
1-10 SEV 18	Timeout Sevier County, clock 10:29.	
1-10 SEV 18	Bunch pass complete to S. Huner for 18 yards to the SEV0, 1ST DOWN IND, TOUCHDOWN, clock	P13
1.0.051/00	10:19.	
1-G SEV 03	Pantrell kick attempt good. I ndependence 28, Sevier County 0	
	3 plays, 74 yards, 0:53	
	Stoney kickoff 60 yards to the SEVO, touchback.	
SEVIER COUNTY dr		
1-10 SEV 20	D. Wallace pass incomplete to Matthews (Beavers).	
2-10 SEV 20	D. Wallace pass incomplete to Matthews.	
3-10 SEV 20	D. Wallace pass complete to Miniard for 9 yards to the SEV29, out-of-bounds, QB hurry by	
	Beavers.	D 4
4-1 SEV 29 1-10 SEV 33	D. Wallace pass complete to Matthews for 4 yards to the SEV33, 1ST DOWN SEV (Steele). Banks rush for no gain to the SEV33 (Demke; Dupree), PENALTY SEV holding 10 yards to the	P4
1-10 JLV 33	SEV23.	
1-20 SEV 23	1st and 20.	
1-20 SEV 23	D. Wallace pass incomplete to Tipton.	
2-20 SEV 23	D. Wallace pass complete to Banks for 13 yards to the SEV36 (Guidry).	
3-7 SEV 36	D. Wallace pass complete to Matthews for 15 yards to the IND49, 1ST DOWN SEV (Stoney).	P5
1-10 IND 49	Banks rush for 4 yards to the IND45 (Dupree; Pierce).	
2-6 IND 45	D. Wallace pass complete to Banks for 3 yards to the IND42 (Stribling).	
3-3 IND 42	D. Wallace pass complete to Sineath for 6 yards to the IND36, 1ST DOWN SEV (Stribling).	P6
1-10 IND 36	Banks rush for 5 yards to the IND31 (Guidry).	
2-5 IND 31	Banks rush for 2 yards to the IND29 (Dupree).	70
3-3 IND 29 1-10 IND 20	D. Wallace rush for 9 yards to the IND20, 1ST DOWN SEV, out-of-bounds. PENALTY IND encroachment 5 yards to the IND15.	R7
1-5 IND 15	D. Wallace pass complete to Rytz for 4 yards to the IND11 (Steele).	
2-1 IND 11	D. Wallace pass complete to Matthews for 4 yards to the IND7, 1ST DOWN SEV (Swayze).	P8
1-G IND 07	D. Wallace pass intercepted by Dupree at the IND5, Dupree return 12 yards to the IND17	10
	(Banks).	
	17 plays, 73 yards, 5:15	
INDEPENDENCE dr		
1-10 IND 17	Bunch pass complete to S. Huner for 6 yards to the IND23 (Miniard).	
2-4 IND 23	Bunch rush for 2 yards to the IND25 (Griffin).	
3-2 IND 25	Timeout Independence, clock 03:50.	
3-2 IND 25 4-2 IND 25	Bunch pass incomplete to Wright (Griffin). PENALTY SEV IS 5 yards to the IND30, 1ST DOWN IND.	X14
1-10 IND 30	Bunch pass incomplete to Watkins.	A14
2-10 IND 30	Bunch rush for 1 yard to the IND31 (Jeffes).	
3-9 IND 31	PENALTY IND false start (Hudson) 5 yards to the IND26.	
3-14 IND 26	Bunch pass incomplete to N. Johnson (Banks).	
4-14 IND 26	Brickall punt 21 yards to the IND47, downed.	
	6 plays, 9 yards, 2:28	
SEVIER COUNTY dr		
1-10 IND 47	Matthews pass incomplete to Miniard (C. Huner).	
2-10 IND 47	Banks rush for 2 yards to the IND45 (Pierce).	
3-8 IND 45	D. Wallace pass complete to Matthews for 12 yards to the IND33, 1ST DOWN SEV (Steele).	P9
1-10 IND 33	D. Wallace pass complete to Rytz for 10 yards to the IND23, 1ST DOWN SEV, out-of-bounds	P10
1-10 IND 23	(Swayze). D. Wallace pass incomplete to Miniard.	
2-10 IND 23	D. Wallace pass incomplete to Banks for 7 yards to the IND16.	
3-3 IND 16	D. Wallace pass incomplete to Ballis for 7 yards to the hidro.	
4-3 IND 16	D. Wallace pass mechanical to velazquez. D. Wallace pass complete to Matthews for 10 yards to the IND6, 1ST DOWN SEV (Swayze).	P11
1-G IND 06	Timeout Sevier County, clock 00:23.	
1-G IND 06	D. Wallace pass complete to Matthews for 6 yards to the INDO, TOUCHDOWN, clock 00:14.	
1-G IND 03	Velazquez kick attempt good.	
	Independence 28, Sevier County 7	
	9 plays, 47 yards, 2:22	

9 plays, 47 yards, 2:22

Velazquez kickoff 36 yards to the IND24, N. Johnson return 25 yards to the IND49 (Brown).

INDEPENDENCE drive start at 00:14.

1-10 IND 49 Timeout Sevier County, clock 00:04.

Play-by-Play Summary (2nd quarter) Independence vs Sevier County (Dec 04, 2015 at Cookeville, Tenn.)

1-10 IND 49 Bunch sacked for loss of 4 yards to the IND45 (Jeffes; Ellis). End of half, clock 00:00

End of	nair, cioc	к 00:00.									
				1,	olay,	min	us 4 yai	ds, 0:1	4		
	END	OF 2nd	QUA	RTE	R: Ir	ndep	endend	e 28, S	Sevier Coun	ity 7	
		Time		1st D	owns	5	Conve	rsions			
Quarter Summary	Score	Poss	R	Р	Х	Т	3rd	4th	Rushing	Passing	Penalties
								1 61 1	rtaorning	raconig	1 onantioo
Independence	7	03:35	0	3	1	4	0-2	0-0	3-(-1)	4-7-0-80	2-10

Quickie Statistics (Halftime) I ndependence vs Sevier County (Dec 04, 2015 at Cookeville, Tenn.)

	IND SEV
Score	28 7
FIRST DOWNS	14 11
RUSHES-YARDS (NET)	14-33 11-24
PASSING YDS (NET)	222 154
Passes Att-Comp-Int	19-14-0 31-21-1
TOTAL OFFENSE PLAYS-YAP	
Fumble Returns-Yards	0-0 0-0
Punt Returns-Yards	1-0 0-0
Kickoff Returns-Yards	2-34 0-0
Interception Returns-Yards	1-12 0-0
Punts (Number-Avg) Fumbles-Lost	1-21.0 3-29.3 0-0 0-0
Penalties-Yards	4-30 5-57
Possession Time	10:52 13:08
Third-Down Conversions	1 of 5 6 of 11
Fourth-Down Conversions	2 of 2 2 of 2
Independence	Sevier County
Rushing No. Gain Loss Net TD Lg Avg	Rushing No. Gain Loss Net TD Lg Avg
Daniel Wright 5 24 0 24 1 7 4.8	Dorian Banks 9 17 5 12 0 5 1.3
Andrew Bunch 9 17 8 9 1 5 1.0	Deuce Wallace 1 9 0 9 0 9 9.0
	J.D. Griffin 1 3 0 3 0 3 3.0
Passing C-A-I Yds TD Long Sack	Passing C-A-I Yds TD Long Sack
Andrew Bunch 14-19-0 222 2 34 2	Deuce Wallace 21-30-1 154 1 15 0 Devante Matthews 0-1-0 0 0 0 0 0
Receiving No. Yards TD Long	Receiving No. Yards TD Long
Pierre Watkins 5 57 0 17	Devante Matthews 10 76 1 15
Seth Huner 4 80 1 34	Connor Rytz 4 33 0 13
Adam Swayze 2 37 0 29	Dorian Banks 4 27 0 13
Daniel Wright 2 36 0 31	Hunter Miniard 1 9 0 9
Rupting No Yds Avalong In20 TR	Punting No. Yds Avg Long In20 TB
PuntingNo.YdsAvgLongIn20TBJake Brickall12121.02100	PuntingNo.YdsAvgLongIn20TBConnor Rytz38829.34000
Punt Returns No. Yards TD Long	Punt Returns No. Yards TD Long
Nate Johnson 1 0 0 0	
Kick Returns No. Yards TD Long	Kick Returns No. Yards TD Long
Nate Johnson 2 34 0 25	
Tackles UA-A Total Sacks TFL	Tackles UA-A Total Sacks TFL
Montray Steele 7-0 7 0.0 0.0	Hunter Miniard 5-0 5 0.0 0.0
Logan Guidry 4-0 4 0.0 0.0	Luke Ellis 2-2 4 1.5 1.5
Jordan Pope 3-0 3 0.0 2.0	Connor Rytz 3-0 3 0.0 0.0
Jacob Stoney 3-0 3 0.0 0.0	Izic Jeffes 2-1 3 0.5 0.5
Otr Time Scoring Play	V-H
1st 10:24 IND - Andrew Bunch 5 yd run (Grayson 05:16 IND - Nate Johnson 12 yd pass from Andrew Bunch (I	
01:14 IND - Daniel Wright 1 yd run (Grayson	
2nd 10:19 IND - Seth Huner 18 yd pass from Andrew Bunch (Gra	
OO: 14 SEV - Devante Matthews 6 yd pass from Deuce Walla	

Play-by-Play Summary (3rd quarter) Independence vs Sevier County (Dec 04, 2015 at Cookeville, Tenn.)

	Start of 3rd quarter, clock 12:00.	
SEVIER COUNTY dr	Stoney kickoff 55 yards to the SEV0, touchback.	
1-10 SEV 20	Banks rush for 3 yards to the SEV23 (Dupree).	
2-7 SEV 23	D. Wallace pass complete to Tipton for 11 yards to the SEV34, 1ST DOWN SEV (Stribling).	P12
1-10 SEV 34	D. Wallace pass complete to Matthews for 5 yards to the SEV39 (Dupree).	
2-5 SEV 39 3-5 SEV 39	D. Wallace pass incomplete to Miniard.	D12
1-10 IND 37	Banks rush for 24 yards to the IND37, 1ST DOWN SEV (Steele). D. Wallace pass incomplete to Banks.	R13
2-10 IND 37	D. Wallace pass complete to Rytz for 9 yards to the IND28 (Swayze Steele).	
3-1 IND 28	Griffin rush for 2 yards to the IND26, 1ST DOWN SEV (Watson; Dupree).	R14
1-10 IND 26	D. Wallace pass incomplete to Matthews, PENALTY IND roughing passer 13 yards to the	X15
1-10 IND 13	IND13, 1ST DOWN SEV, NO PLAY. PENALTY SEV false start (Britton) 15 yards to the IND28.	
1-25 IND 28	Matthews rush for 12 yards to the IND16 (Demke).	
2-13 IND 16	D. Wallace pass complete to Matthews for 6 yards to the IND10, out-of-bounds (Watson).	
3-7 IND 10	Matthews rush for 3 yards to the IND7, out-of-bounds (Dupree).	
4-4 IND 07	D. Wallace pass incomplete to Rytz (Swayze).	
INDEPENDENCE dri	<i>12 plays, 73 yards, 3:43</i> ive start at 08:17	
1-10 IND 07	Bunch rush for 2 yards to the IND9 (Griffin; Jeffes).	
2-8 IND 09	Bunch rush for 28 yards to the IND37, 1ST DOWN IND (Cates).	R15
1-10 IND 37	Bunch pass incomplete to S. Huner (Miniard).	
2-10 IND 37 3-1 IND 46	Bunch pass complete to N. Johnson for 9 yards to the IND46 (Rytz). PENALTY SEV encroachment 5 yards to the SEV49, 1ST DOWN IND.	X16
1-10 SEV 49	PENALTY SEV personal foul 15 yards to the SEV34, 1ST DOWN IND.	X10 X17
1-10 SEV 34	Bunch pass incomplete to N. Johnson (Brown).	
2-10 SEV 34	Bunch rush for 15 yards to the SEV19, 1ST DOWN IND (Matthews).	R18
1-10 SEV 19	Bunch pass complete to N. Johnson for 9 yards to the SEV10 (Banks).	D10
2-1 SEV 10	Bunch pass complete to Wright for 10 yards to the SEV0, 1ST DOWN IND, TOUCHDOWN, clock 05: 23.	P19
1-G SEV 03	Pantrell kick attempt good.	
	Independence 35, Sevier County 7	
	<i>8 plays, 93 yards, 2:54</i>	
SEVIER COUNTY dr	Stoney kickoff 60 yards to the SEV0, touchback.	
1-10 SEV 20	D. Wallace pass complete to Miniard for 57 yards to the IND23, 1ST DOWN SEV (Swayze).	P16
1-10 IND 23	Banks rush for 1 yard to the IND22 (Dupree).	
2-9 IND 22	D. Wallace rush for 3 yards to the IND19, out-of-bounds.	
3-6 IND 19	D. Wallace rush for 2 yards to the IND17.	D17
4-4 IND 17	D. Wallace pass complete to Miniard for 17 yards to the IND0, 1ST DOWN SEV, TOUCHDOWN, clock 03: 40.	P17
1-G IND 03	Velazquez kick attempt good.	
	Independence 35, Sevier County 14	
	5 plays, 80 yards, 1:43	
INDEPENDENCE dri	Velazquez kickoff 60 yards to the IND0, touchback.	
1-10 IND 20	N. Johnson rush for loss of 1 yard to the IND19, out-of-bounds (Matthews), PENALTY IND	
	holding declined, PENALTY IND illegal block 10 yards to the IND10, NO PLAY.	
1-20 IND 10	Bunch pass complete to S. Huner for 16 yards to the IND26 (Rytz).	
2-4 IND 26	Bunch rush for 11 yards to the IND37, 1ST DOWN IND (Miniard).	R20
1-10 IND 37 1-10 SEV 25	Wright rush for 38 yards to the SEV25, 1ST DOWN IND (Miniard). Bunch pass incomplete to N. Johnson, QB hurry by Griffin.	R21
2-10 SEV 25	Bunch pass incomplete to N. Johnson, QB hurry by Banks.	
3-10 SEV 25	Bunch pass complete to Wright for 25 yards to the SEV0, 1ST DOWN IND, TOUCHDOWN, clock	P22
	01:50.	
1-G SEV 03	Pantrell kick attempt good. I ndependence 42, Sevier County 14	
	6 plays, 80 yards, 1:50	
	Stoney kickoff 60 yards to the SEV0, touchback.	
SEVIER COUNTY dr		
1-10 SEV 20	D. Wallace pass incomplete to Rytz.	
2-10 SEV 20	Berger rush for 3 yards to the SEV23, fumble forced by Demke, fumble by Berger recovered by IND Dupree at SEV22.	
	2 plays, 2 yards, 0:00	
INDEPENDENCE dr	ive start at 01:50.	
1-10 SEV 22	Bunch pass complete to N. Johnson for 22 yards to the SEV0, 1ST DOWN IND, TOUCHDOWN,	P23
1-G SEV 03	clock 01:25. Pantrell kick attempt good.	
	·	

Play-by-Play Summary (3rd quarter) Independence vs Sevier County (Dec 04, 2015 at Cookeville, Tenn.)

Independence 49, Sevier County 14

1 play, 22 yards, 0:25

Stoney kickoff 60 yards to the SEVO, touchback.

SEVIER COUNTY drive start at 01:25.

1-10 SEV 20 D. Wallace pass intercepted by Swayze at the SEV35, Swayze return 9 yards to the SEV26 (Matthews).

1 play, 0 yards, 0:10

INDEPENDENCE drive start at 01:15.

The clock will now run. 1-10 SEV 26 Wi

Wright rush for 5 yards to the SEV21 (Cates).

END OF 3rd QUARTER: Independence 49, Sevier County 14

		Time		1st D	owns	5	Convers	sions			
Quarter Summary	Score	Poss	R	Р	Х	Т	3rd	4th	Rushing	Passing	Penalties
Independence	21	06:24	4	3	2	9	1-1	0-0	6-99	6-10-0-91	2-23
Sevier County	7	05:36	2	3	1	6	2-4	1-2	9-52	6-11-1-105	3-35

Quickie Statistics (3rd quarter) Independence vs Sevier County (Dec 04, 2015 at Cookeville, Tenn.)

	Score	<u>IND</u> 49	<u>SEV</u> 14	
	FIRST DOWNS	23	17	
	RUSHES-YARDS (NET)	20-132	20-76	
	PASSING YDS (NET)	313	259	
		29-20-0	42-27-2	
	Passes Att-Comp-Int TOTAL OFFENSE PLAYS-YARI		62-335	
	Fumble Returns-Yards	0-0	0-0	
	Punt Returns-Yards	1-0	0-0	
	Kickoff Returns-Yards Interception Returns-Yards	2-34 2-21	0-0 0-0	
	Punts (Number-Avg)	1-21.0	3-29.3	
	Fumbles-Lost	0-0	1-1	
	Penalties-Yards	6-53	8-92	
	Possession Time	17:16	18:44	
	Third-Down Conversions	2 of 6	8 of 15	
	Fourth-Down Conversions	2 of 2	3 of 4	
		2012	5014	
Independence		Sevier County		
·		5		
Rushing	No. Gain Loss Net TD Lg Avg	Rushing	No. Gain Loss Net T	
Daniel Wright	7 67 0 67 1 38 9.6 13 73 8 65 1 28 5.0	Dorian Banks		0 24 3.3
Andrew Bunch	13 73 8 65 1 28 5.0	Devante Matthews Deuce Wallace		0 12 7.5 0 9 4.7
		J.D. Griffin		0 3 2.5
		J.D. GHIIII	2 5 0 5	0 3 2.5
Passing	C-A-I Yds TD Long Sack	Passing	C-A-I Yds TD L	ong Sack
Andrew Bunch	20-29-0 313 5 34 2	Deuce Wallace	27-41-2 259 2	57 0
		Devante Matthews	0-1-0 0 0	0 0
Receiving	No. Yards TD Long	Receiving	No. Yards TD Loi	ng
Seth Huner	5 96 1 34	Devante Matthews	12 87 1	15
Pierre Watkins	5 57 0 17	Connor Rytz		13
Daniel Wright	4 71 2 31	Dorian Banks		13
Nate Johnson	4 52 2 22	Hunter Miniard	3 83 1	57
Dunting	No Vda Ava Long In20 TD	Dupting		
Punting Jake Brickall	<u>No. Yds Avg Long In20 TB</u> 1 21 21.0 21 0 0	<u>Punting</u> Connor Rytz	No. Yds Avg Long 3 88 29.3 40	
JAKE DI ICKAII	1 21 21.0 21 0 0	CONTOR RYLZ	5 00 29.5 40	0 0
Punt Returns	No. Yards TD Long	Punt Returns	No. Yards TD Lor	na
Nate Johnson	1 0 0 0			<u>-9</u>
Kick Returns	<u>No. Yards TD Long</u>	Kick Returns	No. Yards TD Lor	ng
Nate Johnson	2 34 0 25			
Tackles	UA-A Total Sacks TFL	Tackles	UA-A Total Sacks	TFL
Montray Steele	8-1 9 0.0 0.0	Hunter Miniard	7-0 7 0.0	0.0
Hunter Dupree	5-3 8 0.0 0.0	Connor Rytz	5-0 5 0.0	0.0
Adam Swayze	4-1 5 0.0 0.0	Devante Matthews	4-1 5 0.0	0.0
Logan Guidry	4-0 4 0.0 0.0	Dorian Banks	3-1 4 0.0	0.0
Otr Time	Seering Diay			V/ 11
<u>Qtr Time</u> 1st 10:24	Scoring Play IND - Andrew Bunch 5 yd run (Grayson	Doptroll kick failed)	6 71 1.26	<u>V-H</u> 6 - 0
1st 10:24 05:16	IND - Nate Johnson 12 yd pass from Andrew Bunch (Da			14 - 0
01:14	IND - Daniel Wright 1 yd run (Grayson F			21 - 0
2nd 10:19	IND - Seth Huner 18 yd pass from Andrew Bunch (Gray			28 - 0
00:14	SEV - Devante Matthews 6 yd pass from Deuce Wallace		9-47 2:22	28 - 7
3rd 05:23	IND - Daniel Wright 10 yd pass from Andrew Bunch (Gra			35 - 7
03:40	SEV - Hunter Miniard 17 yd pass from Deuce Wallace (A			35 - 14
01:50	IND - Daniel Wright 25 yd pass from Andrew Bunch (Gra			42 - 14
01:25	IND - Nate Johnson 22 yd pass from Andrew Bunch (Gr			49 - 14
		-		

Play-by-Play Summary (4th quarter) Independence vs Sevier County (Dec 04, 2015 at Cookeville, Tenn.)

2-5 SEV 21	Start of 4th quarter, clock 12:00.	
2-5 SEV 21	Bunch rush for loss of 5 yards to the SEV26 (Jeffes).	
3-10 SEV 26	Wright rush for 7 yards to the SEV19 (Matthews).	
4-3 SEV 19	Bunch rush for loss of 1 yard to the SEV20 (Pancotto).	
	4 plays, 6 yards, 2:25	
SEVIER COUNTY d	rive start at 10:50.	
1-10 SEV 20	Banks rush for 25 yards to the SEV45, 1ST DOWN SEV, out-of-bounds (Dupree).	R18
1-10 SEV 45	Banks rush for 7 yards to the IND48 (Beavers).	
2-3 IND 48	D. Wallace pass incomplete to Miniard.	
3-3 IND 48	D. Wallace pass incomplete to Matthews.	
4-3 IND 48	Rytz punt 36 yards to the IND12, downed.	
	4 plays, 32 yards, 2:50	
INDEPENDENCE dr	rive start at 08:00.	
1-10 IND 12	Wright rush for 11 yards to the IND23, 1ST DOWN IND (Lamb), PENALTY SEV face mask	R24
	(Matthews) 5 yards to the IND28.	
1-5 IND 28	1st and 10.	
1-10 IND 28	Wright rush for 10 yards to the IND38, 1ST DOWN IND (Griffin).	R25
1-10 IND 38	Guidry rush for 27 yards to the SEV35, 1ST DOWN IND (Rytz).	R26
1-10 SEV 35	Guidry rush for 3 yards to the SEV32 (Lamb).	
2-7 SEV 32	Wright rush for 1 yard to the SEV31 (Griffin).	
3-6 SEV 31	Guidry rush for 1 yard to the SEV30 (Rytz), PENALTY IND illegal block (Hudson) 15 yards	
	to the SEV45.	
3-20 SEV 45	3rd and 20.	
3-20 SEV 45	Je. Newcome rush for 3 yards to the SEV42 (Jeffes).	
4-17 SEV 42	Becker rush for 8 yards to the SEV34 (Rytz).	
	8 plays, 54 yards, 6:35	
	rive start at 01:25.	
1-10 SEV 34	5 5	

End of game, clock 00:00.

1 play, 1 yard, 1:25 FINAL SCORE: Independence 49, Sevier County 14

		Time		1st D	owns	6	Conve	rsions			
Quarter Summary	Score	Poss	R	Ρ	Х	Т	3rd	4th	Rushing	Passing	Penalties
Independence	Ũ	07110	3	0	0	3	0-2	0-2	11-65	0-0-0-0	1-15
Sevier County	0	04:15	1	0	0	1	0-1	0-0	3-33	0-2-0-0	1-5

Quickie Statistics (4th quarter) Independence vs Sevier County (Dec 04, 2015 at Cookeville, Tenn.)

	IND	SEV
Score	49	14
FIRST DOWNS	26	18
RUSHES-YARDS (NET)	31-197	23-109
PASSING YDS (NET)	313	259
Passes Att-Comp-Int	29-20-0	44-27-2
TOTAL OFFENSE PLAYS-YARDS	60-510	67-368
Fumble Returns-Yards	0-0	0-0
Punt Returns-Yards	1-0	0-0
Kickoff Returns-Yards	2-34	0-0
Interception Returns-Yards	2-21	0-0
Punts (Number-Avg)	1-21.0	4-31.0
Fumbles-Lost	0-0	1-1
Penalties-Yards	7-68	9-97
Possession Time	25:01	22:59
Third-Down Conversions	2 of 8	8 of 16
Fourth-Down Conversions	2 of 4	3 of 4

Independence Sevier County Rushing No. Gain Loss Net ΤD Avg Rushing No. Gain Loss Net ΤD Lg Avg Lg Daniel Wright 11 96 0 96 1 38 8.7 Dorian Banks 14 77 5 72 0 25 5.1 Andrew Bunch 73 **Devante Matthews** 2 12 7.5 59 28 3.9 15 0 15 0 15 14 1 Logan Guidry 31 27 10.3 Deuce Wallace 3 9 3 0 31 0 14 0 14 0 4.7 Ryan Becker 1 8 0 8 0 8 8.0 J.D. Griffin 2 5 0 5 0 3 2.5 Yds TD Long Passing C-A-I Yds TD Long Sack Passing C-A-I Sack Andrew Bunch 20-29-0 313 5 Deuce Wallace 27-43-2 259 2 0 34 2 57 **Devante Matthews** 0-1-0 0 0 0 0 Receiving Yards Receiving Yards No. TD Long No. TD Long Seth Huner Devante Matthews 5 96 1 34 12 87 1 15 **Pierre Watkins** 5 57 0 17 Connor Rytz 5 42 0 13 Daniel Wright 4 71 2 Dorian Banks 4 27 0 13 31 2 Hunter Miniard Nate Johnson 4 52 22 3 83 1 57 Yds Punting No. Avg Long In20 ΤВ Punting No. Yds Avg Long In20 ΤВ Jake Brickall 21 21.0 21 Connor Rytz 4 124 31.0 40 1 0 0 0 Punt Returns No. Yards TD Punt Returns No. Yards TD Long Long 0 Nate Johnson 1 0 0 No. Yards TD Long Kick Returns ΤD Kick Returns No. Yards Long Nate Johnson 2 34 0 25 Tackles UA-A Total Sacks TFL Tackles UA-A Total Sacks TFL Montray Steele 8-1 9 0.0 0.0 Connor Rytz 8-0 0.0 0.0 8 Hunter Dupree 6-3 9 0.0 0.0 Hunter Miniard 7-0 7 0.0 0.0 5 Adam Swayze 4-1 0.0 0.0 **Devante Matthews** 5-1 6 0.0 0.0 Logan Guidry 4-0 4 0.0 0.0 Izic Jeffes 4-2 6 0.5 1.5

Qtr	Time	Scoring Play	V-H
1st	10:24	IND - Andrew Bunch 5 yd run (Grayson Pantrell kick failed), 6-71 1:36	6 - 0
	05:16	IND - Nate Johnson 12 yd pass from Andrew Bunch (Daniel Wright pass from Bunch), 9-57 3:08	14 - 0
	01:14	IND - Daniel Wright 1 yd run (Grayson Pantrell kick), 8-73 2:33	21 - 0
2nd	10:19	IND - Seth Huner 18 yd pass from Andrew Bunch (Grayson Pantrell kick), 3-74 0:53	28 - 0
	00:14	SEV - Devante Matthews 6 yd pass from Deuce Wallace (Anthony Velazquez kick), 9-47 2:22	28 - 7
3rd	05:23	IND - Daniel Wright 10 yd pass from Andrew Bunch (Grayson Pantrell kick), 8-93 2:54	35 - 7
	03:40	SEV - Hunter Miniard 17 yd pass from Deuce Wallace (Anthony Velazquez kick), 5-80 1:43	35 - 14
	01:50	IND - Daniel Wright 25 yd pass from Andrew Bunch (Grayson Pantrell kick), 6-80 1:50	42 - 14
	01:25	IND - Nate Johnson 22 yd pass from Andrew Bunch (Grayson Pantrell kick), 1-22 0:25	49 - 14

November 7 - December 6, 2014





November 8 - December 7, 2013






November 2 - December 1, 2012





November 4 - December 3, 2011





November 6 - December 5, 2009





November 9 - December 8, 2007





Scoring Summary (Final) 2007 Blue Cross Bowl Independence vs Smyrna (Dec 8, 2007 at Murfreesboro, TN) Independence (11-4) vs. Smyrna (12-3) Site: Murfreesboro, TN Date: Dec 8, 2007 Stadium: Floyd Attendance: 12784 Score by Quarters 1234 Score _____ __ __ __ __ ____ Independence..... 0 0 13 7 - 20 Smyrna..... 26 7 6 7 - 46 Scoring Summary: 1st 09:23 SHS - Bryson, J. 5 yd run (Woodard, Adam kick failed) 4 plays, 21 yards, TOP 1:30, IHS 0 - SHS 6 05:30 SHS - Wilks, Rod 28 yd pass from Gray, Sonny (Woodard, Adam kick) 4 plays, 41 yards, TOP 1:45, IHS 0 - SHS 13 03:16 SHS - Bryson, J. 1 yd run (Woodard, Adam kick blockd) 6 plays, 23 yards, TOP 2:08, IHS 0 - SHS 19 00:33 SHS - Bryson, J. 42 yd run (Woodard, Adam kick) 2 plays, 51 yards, TOP 0:50, IHS 0 - SHS 26 2nd 06:48 SHS - Wilks, Rod 12 yd pass from Gray, Sonny (Woodard, Adam kick) 11 plays, 64 yards, TOP 4:16, IHS 0 - SHS 33 3rd 07:26 IHS - Reese, Alex 10 yd pass from Heckman, Alex (Veres, Jeff kick failed) 8 plays, 77 yards, TOP 2:58, IHS 6 - SHS 33 07:15 SHS - Cammon, Corey 48 yd kickoff return (Woodard, Adam kick failed) IHS 6 - SHS 39 04:05 IHS - Baugh, Issac 11 yd pass from Heckman, Alex (Veres, Jeff kick) 10 plays, 71 yards, TOP 3:10, IHS 13 - SHS 39 4th 09:42 IHS - Parker, Ben 11 yd pass from Heckman, Alex (Veres, Jeff kick) 9 plays, 80 yards, TOP 2:10, IHS 20 - SHS 39 07:58 SHS - Bryson, J. 16 yd run (Woodard, Adam kick) 3 plays, 29 yards, TOP 1:44, IHS 20 - SHS 46

Kickoff time: 7:07 PM End of Game: 10:03 Total elapsed time: 2:56 Officials: Referee: Bill Malone; Umpire: Lee Bailey; Linesman: Bill Marbet; Line judge: Mike Malone; Back judge: Don Boshers; Field judge: ECO C. Maybrey; Scorer: Layman/Morris; Temperature: 64 Wind: S 7mph Weather: Cloudy

Offensive MVP: Jeremiah Bryson (Smyrna) Defensive MVP: Rod Wilks (Smyrna) New Championship Game Record: Most Pass Completions by Alex Heckman (Independence) with 24 completions

Team Statistics

Team Statistics (Final) 2007 Blue Cross Bowl Independence vs Smyrna (Dec 8, 2007 at Murfreesboro, TN) IHS SHS FIRST DOWNS..... 22 19 Rushing..... 2 11 15 Passing..... 8 0 Penalty.... 5 NET YARDS RUSHING..... 28 182 21 40 Rushing Attempts..... 4.6 Average Per Rush..... 1.3 Rushing Touchdowns..... 0 4 Yards Gained Rushing..... 71 219 Yards Lost Rushing..... 43 37 NET YARDS PASSING..... 227 166 Completions-Attempts-Int.... 24-42-1 11-19-0 Average Per Attempt..... 5.4 8.7 Average Per Completion..... 9.5 15.1 Passing Touchdowns..... 3 2 TOTAL OFFENSE YARDS..... 255 348 Total offense plays..... 63 59 5.9 Average Gain Per Play..... 4.0 Fumbles: Number-Lost..... 1-0 3-2 Penalties: Number-Yards..... 1-5 8-70 PUNTS-YARDS..... 4-165 4-141 35.2 Average Yards Per Punt..... 41.2 Net Yards Per Punt..... 36.2 30.2 Ω Inside 20..... 2 50+ Yards..... 0 0 Touchbacks..... 0 1 Fair catch..... 0 0 KICKOFFS-YARDS..... 1-58 8-453 56.6 Average Yards Per Kickoff... 58.0 Net Yards Per Kickoff..... -34.0 36.6 Touchbacks..... 0 4 Punt returns: Number-Yards-TD. 0 - 0 - 03-20-0 Average Per Return..... 0.0 6.7 Kickoff returns: Number-Yds-TD 4-80-0 3-92-1 Average Per Return..... 20.0 30.7 Interceptions: Number-Yds-TD... 0 - 0 - 01-11-0 Fumble Returns: Number-Yds-TD. 0-0-0 0-0-0 Miscellaneous Yards..... 0 0 27:09 20:51 Possession Time..... 5:47 6:13 1st Quarter.... 2nd Quarter.... 4:20 7:40 3rd Quarter.... 6:08 5:52 4th Quarter.... 4:36 7:24 Third-Down Conversions..... 2 of 11 7 of 12 Fourth-Down Conversions..... 1 of 2 0 of 0 4-5 Red-Zone Scores-Chances..... 3-3 Sacks By: Number-Yards..... 3-17 3-28 PAT Kicks..... 2-3 4-7 Field Goals..... 0-0 0-0

Individual Statistics

Individual Statistics (Final) 2007 Blue Cross Bowl Independence vs Smyrna (Dec 8, 2007 at Murfreesboro, TN)

Independence

1 1 2 21 Att 42 42	5 4 3 26 5 71 - Cmp -2-24 2-24	- Ir -1	0 0 28 15 43 ht Y	-1 2 ds	5 (4 (3 (2 (0 (8 (TD 1) 8) 5) 4) 3) 13) 13) 13) 13	5. 4. 3. -0. -5. 1. Sac	0 0 2 0 3 k
1 8 2 21 Att - 42 42	4 3 26 5 71 2-24 2-24	- Ir - 1	0 28 15 43 ht Y	-1 2 ds	3 (2 (0 (8 (TD I) 3) 13) 5) 13 Long	3. -0. -5. 1. Sac	0 2 0 3 k
1 8 2 21 Att - 42 42	4 3 26 5 71 2-24 2-24	- Ir - 1	0 28 15 43 ht Y	-1 2 ds	3 (2 (0 (8 (TD I) 3) 13) 5) 13 Long	3. -0. -5. 1. Sac	0 2 0 3 k
8 2 21 Att- 42 42	3 26 5 71 - Cmp -2-24 2-24	- Ir 	28 15 43 ht Y	-1 2 ds	2 (0 (8 (TD 1) 13) 5) 13 Cong	-0. -5. 1. Sac	2 0 3 k
21 Att- 42 42	71 - Cmp 2-24 2-24	-Ir 	43 nt Y 2	2 ds 	8 (TD I) 13 Long	1. Sac	3 k
21 Att- 42 42	71 - Cmp 2-24 2-24	-Ir 	43 nt Y 2	2 ds 	8 (TD I) 13 Long	1. Sac	3 k
Att- 42 42	- Cmp 2-24 2-24	-I	nt Y 2	ds 	TD 1	Long	Sac	k
Att- 42 42	- Cmp 2-24 2-24	-I	nt Y 2	ds 	TD 1	Long	Sac	k
42 42	2-24- 2-24-	-1	2					_
42	2-24				3	19		3
No.	v		2					
	, 1,	ls	Т					
				1	18			
6	5 !	51		1	19			
4	1 4	42		1	18			
4	1 :	28		0	10			
3	3 2	28			18			
1	L	2		0	2			
24	1 22	27		3	19			
								тв
4	1 10	55	41	. 2	46	5	0	0
4	1 10	55	41	.2	46	5	0	0
Ρι	ints		Kic	kof	fs	Inte	erce	pt
				Yds	.Lg	No.	rds.	Lg
0	0	0	1	 9	9	0	0	
0	0	0	1	24	24	0	0	0
0	0	0	2	47	30	0	0	0
0	0	0	4	80	30	0	0	0
pts							_	
No.	. Ya	ls	тв	о	в	Avg		
	 0 0 0 0 0 0 0 0 0 0 0 0 0	6 9 4 4 3 2 1 24 2 No. Ya 4 1a 4 1a Punts No.Yds.1 0 0 0 0 0 0 0 0 0 0 0 0	No. Yds 6 76 6 51 4 42 4 28 3 28 1 2 24 227 No. Yds 4 165 4 165 Punts No.Yds.Lg 0 0 0 0 0 0 0	42-24-1 2 No. Yds T 6 76 6 51 4 42 4 28 3 28 1 2 24 227 No. Yds A 4 165 41 4 165 41 4 165 41 9 0 0 1 0 0 0 1 0 0 0 1 0 0 0 4 pts 	42-24-1 227 No. Yds TD L 6 76 1 6 51 1 4 42 1 4 28 0 3 28 0 1 2 0 24 227 3 No. Yds Avg 4 165 41.2 4 165 41.2 4 165 41.2 9 0 0 1 9 0 0 0 1 9 0 0 0 1 24 0 0 0 2 47 0 0 0 4 80 pts	42-24-1 227 3 No. Yds TD Long 6 76 1 18 6 51 1 19 4 42 1 18 4 28 0 10 3 28 0 18 1 2 0 2 24 227 3 19 No. Yds Avg Long 4 165 41.2 46 Punts Kickoffs No.Yds.Lg No.Yds.Lg 0 0 0 1 9 9 0 0 0 1 24 24 0 0 0 2 47 30 0 0 0 4 80 30 pts	42-24-1 227 3 19 No. Yds TD Long 6 76 1 18 6 51 1 19 4 42 1 18 4 28 0 10 3 28 0 18 1 2 0 2 24 227 3 19 No. Yds Avg Long In: 4 165 41.2 46 4 165 41.2 46 Punts Kickoffs Interval 0 0 1 9 9 0 0 1 24 24 0 0 1 24 24 0 0 1 24 24 0 0 2 47 30 0 0 0 4 80 30 0	6 76 1 18 6 51 1 19 4 42 1 18 4 28 0 10 3 28 0 18 1 2 0 2 24 227 3 19 No. Yds Avg Long In20 4 165 41.2 46 0 4 165 41.2 46 0 Punts Kickoffs Intercet No.Yds.Lg No.Yds.Lg No.Yds.I 9 0 0 0 0 1 9 9 0 0 0 1 24 24 0 0 0 1 9 9 0 0 0 1 24 24 0 0 0 1 24 24 0 0 0 0 1 24 24 0 0 0 0 2 47 30 0 0 0

Veres, Jeff 1 58 0 0 58.0

Rushing	No (Gain	Los	5 N	et 1	'D Lg	Avg
Bryson, J.	27	179		91	 70	4 42	6.3 3.8
Sanders, David Gray, Sonny	4	19	4	4	15	0 13	3.8
Gray, Sonny	6	21	1'	7	4	0 11	0.7
TEAM	2	0		3	-3	0 0	-1.5
Wilks, Rod	1	0	4	4	-4	0 0	-4.0
Totals	40	219	3'	7 1	82	4 42	-1.5 -4.0 4.6
Passing				Yds		Long	Sack
						28	3
Gray, Sonny Totals	19	9-11	-0	166	2	28	3
Receiving							
Martin, Will		4 4	 66	0	20	-)	
Hager, Cody	:	3	45	0	21	-	
Wilks, Rod	:	3	44	2 0	28	3	
Hendricks, J.		3 · 1 ·	11	0	11	-	
Totals	1	1 1	66	2	28	3	
Punting						ng In	20
						 1	
Totals						1	
All Returns							ercep Yds.L
 Wilks, Rod		20		1 2			 11 1
Cammon Corey	0	20	· · ·	2 6	, 2, 5 4,9	2 0	
Cammon, Corey Totals	2	20	11 '	2 0	2 IC 2 4 9	, U R 1	11 1
100010	J	20	±± .	ע נ	2 1 0	, <u> </u>	<u>тт</u> т
Field goal atte	mpts						_
Kickoffs					ов	Avg	

FUMBLES: Independence-Baugh, Issac 1-1; Pettigrew, S. 1-1; Veres, Jeff 1-0. Smyrna-Wilks, Rod 1-0.

Smyrna

Drive Chart

								ross Bo			
			Inde	pendeno	ce vs S	Smyrna	(Dec 8	, 2007 a	at Mur	freesboro	, TN)
		1	Drive S	tarted Drive Ended						Consu	umed
Team	Qtr	Spot	Time	Obtain			: Time	How L		Pl-Yds	TOP
IHS	1st	I20		Kickot				Fumble		3-1	1:07
IHS	1st	I20	09:23	Kickot	Ef	I41	07:15	Inter	ception	n 5-21	2:08
IHS	1st	I20	05:30	Kickot	Ef	I23	05:24	Fumble	e	1-3	0:06
IHS	1st	I22	03:16	Kickot	Ef	I22	01:23	Punt		3-0	1:53
IHS	1st	I20	00:33	Kickot	Ef	I22	11:04	Punt		4-2	1:29
IHS	2nd	I26	06:48	Kickot	Ef	I32	05:52	Punt		3-6	0:56
IHS	2nd	I19	03:33	Punt		I21	02:31	Punt		3-2	
IHS	2nd	I02	01:26	Punt		I19	00:00	End of	f half	8-17	1:26
IHS	3rd	I23	10:24	Punt		S00	07:26	*TOUCH	DOWN	8-77	2:58#
IHS	3rd	I29	07:15	Kickot	E£	S00	04:05	*TOUCH	DOWN	10-71	3:10#
IHS	4th	I20	11:52	Punt		S00	09:42	*TOUCH	DOWN	9-80	2:10#
IHS	4th	I30	07:58	Kickot	E£	S45	05:32	Downs		6-25	2:26
SHS	1st	S40	12:00	Posses	ssion	S40	12:00	Kicko	ff	0-0	0:00
SHS	1st	I21	10:53	Fumble	5	I00	09:23	*TOUCH	DOWN	4-21	1:30#
SHS	1st	I41	07:15				05:30	*TOUCHDOWN		4-41	1:45
SHS	1st	I23	05:24	Fumble Punt	9	I00	03:16	*TOUCH	DOWN	6-23	2:08#
SHS	1st	S49	01:23	Punt		I00	00:33	*TOUCHDOWN		2-51	0:50
SHS	2nd	S36	11:04	Punt		I00	06:48	*TOUCH	DOWN	11-64	4:16#
SHS	2nd	S26	05:52	Punt		S49	03:33	Punt		5-23	2:19
SHS	2nd	S47	02:31	Punt		I38	01:26	Punt		4-15	1:05
SHS	3rd	S47	12:00	Kickot	Ef	S45	10:24	Punt		32	1:36
SHS	3rd	IOO	07:15	Kickot	Ef	I00	07:15	Punt *TOUCH Punt	DOWN	0-0	0:00
SHS	3rd	S29	04:05	Kickot	Ef	I41	11:52	Punt		7-30	4:13
SHS				Kickot		I00	07:58	*TOUCH	DOWN		1:44#
SHS	4th	S45	05:32	Downs		I17	00:00	End of	f half	10-38	5:32#
IHS				1st	2nd	3rd	4th	1st	2nd		
				Qtr	Qtr	Qtr	Qtr	Half	Half	Total	
Time of	poss	essio	n					10:07			
3rd Dow	n Con	versi	ons				0/2	1/8			
Avg Fie	ld Po	sitio			I15		I25	I18	I25	I20	
4th Dow	n Con	versi	ons	0/0	0/0	0/0	1/2	0/0	1/2	1/2	
SHS				1st	2nd	3rd	4th	1st	2nd		
				Qtr	Qtr	Qtr	Qtr	Half	Half	Total	
Time of				06:13					13:16	27:09	
3rd Dow				2/2			2/3	4/6		7/12	
Avg Fie					S36			I47		I45	
4th Dow	n Con	versi	ons	0/0	0/0	0/0	0/0	0/0	0/0	0/0	

Drive Chart (Final) 2007 Blue Cross Bowl Independence vs Smyrna (Dec 8, 2007 at Murfreesboro, TM

Drive Chart (By Quarter)

						Inded		med
Team	Qtr Spot	Time	Obtained	Spot	Time	How Lost	Pl-Yds	TOP
SHS	1st S40	12:00	Possession	S40	12:00	Kickoff	0-0	0:00
IHS	1st I20	12:00	Kickoff	I21	10:53	Fumble	3-1	1:07
SHS	1st I21	10:53	Fumble	I00	09:23	*TOUCHDOWN	4-21	1:30#
IHS	1st I20	09:23	Kickoff	I41	07:15	Interception		2:08
SHS	1st I41	07:15	Interception	I00	05:30	*TOUCHDOWN	4-41	1:45
IHS	1st I20	05:30	Kickoff	I23	05:24	Fumble	1-3	0:06
SHS	1st I23	05:24	Fumble	I00	03:16	*TOUCHDOWN	6-23	2:08#
IHS	1st I22	03:16	Kickoff	I22	01:23	Punt	3-0	1:53
SHS	1st S49	01:23	Punt	I00	00:33	*TOUCHDOWN	2-51	0:50
IHS	1st I20	00:33	Kickoff	I22	11:04	Punt	4-2	1:29
SHS	2nd S36	11:04	Punt	I00	06:48	*TOUCHDOWN	11-64	4:16#
IHS	2nd I26	06:48	Kickoff	I32	05:52	Punt	3-6	0:56
SHS	2nd S26	05:52	Punt	S49	03:33	Punt	5-23	2:19
IHS	2nd I19	03:33	Punt	I21	02:31	Punt	3-2	1:02
SHS	2nd S47	02:31	Punt	I38	01:26	Punt	4-15	1:05
IHS	2nd I02	01:26	Punt	I19	00:00	End of half	8-17	1:26
SHS	3rd S47	12:00	Kickoff	S45	10:24	Punt	32	1:36
IHS	3rd I23	10:24	Punt	S00	07:26	*TOUCHDOWN	8-77	2:58#
SHS	3rd I00	07:15	Kickoff	100	07:15	*TOUCHDOWN	0-0	0:00
IHS	3rd I29	07:15	Kickoff	S00	04:05	*TOUCHDOWN	10-71	3:10#
SHS	3rd S29	04:05	Kickoff	I41	11:52	Punt	7-30	4:13
IHS	4th I20	11:52	Punt	S00	09:42	*TOUCHDOWN	9-80	2:10#
SHS	4th I29	09:42	Kickoff	I00	07:58	*TOUCHDOWN	3-29	1:44#
IHS	4th I30	07:58	Kickoff	S45	05:32	Downs	6-25	2:26
SHS	4th S45	05:32	Downs	I17	00:00	End of half	10-38	5:32#

Defensive Statistics

Defensive Statistics (Final) 2007 Blue Cross Bowl Independence vs Smyrna (Dec 8, 2007 at Murfreesboro, TN)

Independence # Player	Solo	Ast	Tot	TFL/Yds	FF	FR-Yd	Intc	BrUp	Blkd	Sack/Yds	QН
.2 Consiglio, Ryan	10	2	12	1.0/2	•					1.0/2	
B Robinson, J.	6	2	8	2.5/14	1				1	1.0/9	
Shepard, Terone	4		4								
51 Berry, Thomas	3	1	4	1.0/4						•	•
2 Pettigrew, S.	2	2	4	2.5/9						1.0/6	
4 Coffey, Rodney	1	3	4	1.0/1				1		•	•
Fowler, Joe	3		3	•				1		•	•
8 Rolon, Chris	2	1	3	•							•
3 Veres, Jeff	2	1	3	•							•
0 Stannard, Ty	2	1	3	1.0/4		•	•	1	•		•
57 Beauman, Zach	1		1	•			•				•
Williams, C.	1		1	•							•
5 Parker, Ben	1		1			•	•		•		•
2 Bailey, Josh	1		1			•	•		•		•
8 Stout, Nate	•	1	1			•	•		•		•
7 Dough Tager								1			
27 Baugh, Issac	•	•	•	·	•	•	•	1	•	•	•
	•	•	·	•	•	•	·	T	•	·	·
myrna	Solo	Ast	Tot	TFL/Yds	FF	FR-Yd	Intc		Blkd	Sack/Yds	QH
myrna # Player	Solo 5	Ast 2		TFL/Yds 	· FF	FR-Yd	Intc		Blkd	Sack/Yds 	QH
myrna # Player 1 Hendricks, J.			Tot 7 6	TFL/Yds 1.0/1	• FF • •	FR-Yd 	•	BrUp	Blkd 	Sack/Yds	QH
myrna # Player 1 Hendricks, J. 8 Meadows, Deon	5	 2 4	 7	·	•	FR-Yd	Intc	BrUp 1	Blkd 	Sack/Yds 	·
myrna # Player 1 Hendricks, J. 8 Meadows, Deon 8 Cammon, Corey	5 2	 2	 7 6	1.0/1	•	FR-Yd		BrUp 1	Blkd	Sack/Yds	·
myrna # Player 1 Hendricks, J. 8 Meadows, Deon 8 Cammon, Corey Hager, Cody	5 2 5	2 4	 7 6 5	1.0/1	•	FR-Yd		BrUp 1 1	Blkd	Sack/Yds	·
myrna # Player 1 Hendricks, J. 8 Meadows, Deon 8 Cammon, Corey Hager, Cody 9 Woods, Dakota	5 2 5 3	2 4 2	 7 6 5 5	1.0/1	•	FR-Yd		BrUp 1 1	 - - - -		·
myrna # Player 1 Hendricks, J. 8 Meadows, Deon 8 Cammon, Corey Hager, Cody 9 Woods, Dakota 1 Garner, Drew	5 2 5 3 4	2 4 · 2	 7 6 5 5 4	1.0/1 1.0/9	•	FR-Yd 		BrUp 1 1 1 1	 - - - -	1.0/9	·
myrna # Player 1 Hendricks, J. 8 Meadows, Deon 8 Cammon, Corey Hager, Cody 9 Woods, Dakota 1 Garner, Drew 0 King, Jeremy	5 2 5 3 4 3 2	2 4 2 1	 7 6 5 5 4 4	i.0/1 i.0/9 i.0/9	•	FR-Yd		BrUp 1 1 1 1	 - - - -	1.0/9	·
myrna # Player 1 Hendricks, J. 8 Meadows, Deon 8 Cammon, Corey 4 Hager, Cody 9 Woods, Dakota 1 Garner, Drew 0 King, Jeremy 3 Jenkins, Andrew	5 2 5 3 4 3 2	2 4 · 2 · 1 2	 7 5 5 4 4 4	1.0/1 1.0/9 1.0/9	•	FR-Yd		BrUp 1 1 1		1.0/9 1.0/9	·
myrna # Player 1 Hendricks, J. 8 Meadows, Deon 8 Cammon, Corey Hager, Cody 9 Woods, Dakota 1 Garner, Drew 0 King, Jeremy 3 Jenkins, Andrew Wilks, Rod	5 2 5 3 4 3 2 3 3	2 4 2 1 2	 7 5 5 4 4 4 3	1.0/1 1.0/9 1.0/9	•	FR-Yd	 - - - - - - - - - - - -	BrUp 1 1 1		1.0/9 1.0/9	·
<pre># Player # Player 1 Hendricks, J. 8 Meadows, Deon 8 Cammon, Corey 9 Hager, Cody 9 Woods, Dakota 1 Garner, Drew 0 King, Jeremy 3 Jenkins, Andrew Wilks, Rod 4 Torres, Jesse</pre>	5 2 5 3 4 3 2 3 3 3	2 4 2 1 2 1 2	 7 5 5 4 4 4 3 3	1.0/1 1.0/9 1.0/9	1	 - - - - - - - - - - - - - - -	 - - - - - - - - - - - -	BrUp 1 1 1		1.0/9 1.0/9	·
<pre># Player # Player 1 Hendricks, J. 8 Meadows, Deon 8 Cammon, Corey 9 Hager, Cody 9 Woods, Dakota 1 Garner, Drew 0 King, Jeremy 3 Jenkins, Andrew Wilks, Rod 4 Torres, Jesse 5 Eady, Tyler</pre>	5 2 5 3 4 3 2 3 3 3 1	2 4 2 1 2 1 2 1	7 6 5 4 4 4 3 3 2	1.0/1 1.0/9 1.0/9 1.0/10	1	 - - - - - - - - - - - - - - -	 - - - - - - - - - - - -	BrUp 1 1 1		1.0/9 1.0/9	·
<pre># Player # Player 1 Hendricks, J. 8 Meadows, Deon 8 Cammon, Corey 9 Hager, Cody 9 Woods, Dakota 1 Garner, Drew 0 King, Jeremy 3 Jenkins, Andrew Wilks, Rod 4 Torres, Jesse 5 Eady, Tyler 9 Cadena, W.</pre>	5 2 5 3 4 3 2 3 3 1 1	2 4 2 1 2 1 2 1	7 6 5 4 4 4 3 3 2 2	1.0/1 1.0/9 1.0/9 1.0/10	1	 - - - - - - - - - - - - - - -	 - - - - - - - - - - - -	BrUp 1 1 1		1.0/9 1.0/9	·
<pre>Smyrna # Player 21 Hendricks, J. 28 Meadows, Deon 28 Cammon, Corey 39 Hager, Cody 39 Woods, Dakota 31 Garner, Drew 30 King, Jeremy 33 Jenkins, Andrew 34 Torres, Jesse 35 Eady, Tyler 39 Cadena, W.</pre>	5 2 5 3 4 3 2 3 3 1 1 1	2 4 2 1 2 1 2 1	7 6 5 4 4 3 3 2 2 1	1.0/1 1.0/9 1.0/9 1.0/10	· 1 · · · · · · ·	 - - - - - - - - - - - - - - -	 - - - - - - - - - - - -	BrUp 1 1 1	 - - - - - - - -	1.0/9 1.0/9	·
<pre># Player # Playe</pre>	5 2 5 3 4 3 2 3 3 1 1 1 1 1	2 4 2 1 2 1 2 1	7 6 5 4 4 4 3 3 2 2 1 1	1.0/1 1.0/9 1.0/9 1.0/10	· 1 · · · · · · ·		 - - - - - - - - - - - -	BrUp 1 1 1	 - - - - - - - -	1.0/9 1.0/9	·

Participation Report

Participation Report (Final) 2007 Blue Cross Bowl Independence vs Smyrna (Dec 8, 2007 at Murfreesboro, TN)

Independence: 1-Shepard, Terone, 2-Williams, C., 3-Robinson, J., 6-Fowler, Joe, 7-Heckman, Alex, 10-Stannard, Ty, 11-Reese, Alex, 12-Consiglio, Ryan, 13-Veres, Jeff, 21-Lealand, Adam, 22-Pettigrew, S., 27-Baugh, Issac, 32-Bailey, Josh, 44-Coffey, Rodney, 51-Berry, Thomas, 57-Beauman, Zach, 78-Stout, Nate, 85-Parker, Ben, 88-Rolon, Chris.

Smyrna: 2-Gray, Sonny, 3-Sanders, David, 5-Wilks, Rod, 8-Hager, Cody, 9-Martin, Will, 13-Jenkins, Andrew, 15-Richardson, N.,

21-Hendricks, J., 22-Bryson, J., 28-Cammon, Corey, 31-Garner, Drew, 38-Meadows, Deon, 41-Woodard, Adam, 42-Thomason, Kelly,

50-King, Jeremy, 52-Yoder, Chris, 59-Woods, Dakota, 65-Eady, Tyler, 69-Cadena, W., 84-Torres, Jesse, 86-Alexander, L..

Box Score

Box Score (Final) Independence vs Smyrna (Dec 8, 2007 at Murfreesboro, TN)
Score by Quarters 1 2 3 4 Score
Independence 0 0 13 7 - 20 Record: (11-4) Smyrna 26 7 6 7 - 46 Record: (12-3)
Scoring Summary:
<pre>1st 09:23 SHS - Bryson, J. 5 yd run (Woodard, Adam kick failed), 4-21 1:30, IHS 0 - SHS 6 05:30 SHS - Wilks, Rod 28 yd pass from Gray, Sonny (Woodard, Adam kick), 4-41 1:45, IHS 0 - SHS 13 03:16 SHS - Bryson, J. 1 yd run (Woodard, Adam kick blockd), 6-23 2:08, IHS 0 - SHS 19 00:33 SHS - Bryson, J. 42 yd run (Woodard, Adam kick), 2-51 0:50, IHS 0 - SHS 26</pre>
2nd 06:48 SHS - Wilks, Rod 12 yd pass from Gray, Sonny (Woodard, Adam kick), 11-64 4:16, IHS 0 - SHS 33
3rd 07:26 IHS - Reese, Alex 10 yd pass from Heckman, Alex (Veres, Jeff kick failed), 8-77 2:58, IHS 6 - SHS 33
07:15 SHS - Cammon, Corey 48 yd kickoff return (Woodard, Adam kick failed), , IHS 6 - SHS 39 04:05 IHS - Baugh, Issac 11 yd pass from Heckman, Alex (Veres, Jeff kick), 10-71 3:10, IHS 13 -
SHS 39 4th 09:42 IHS - Parker, Ben 11 yd pass from Heckman, Alex (Veres, Jeff kick), 9-80 2:10, IHS 20 - SHS 39
07:58 SHS - Bryson, J. 16 yd run (Woodard, Adam kick), 3-29 1:44, IHS 20 - SHS 46

FIRST DOWNS RUSHES-YARDS (NET) PASSING YDS (NET)	IHS 22 21-28 227	SHS 19 40-182 166
Passes Att-Comp-Int	42-24-1	19-11-0
TOTAL OFFENSE PLAYS-YARDS	63-255	59-348
Fumble Returns-Yards	0-0	0-0
Punt Returns-Yards	0-0	3-20
Kickoff Returns-Yards	4-80	3-92
Interception Returns-Yards	0-0	1-11
Punts (Number-Avg)	4-41.2	4-35.2
Fumbles-Lost	3-2	1-0
Penalties-Yards	1-5	8-70
Possession Time	20:51	27:09
Third-Down Conversions	2 of 11	7 of 12
Fourth-Down Conversions	1 of 2	0 of 0
Red-Zone Scores-Chances	3-3	4-5
Sacks By: Number-Yards	3-17	3-28

RUSHING: Independence-Pettigrew, S. 8-28; Parker, Ben 1-5; Stannard, Ty 1-4; Consiglio, Ryan 1-3; Heckman, Alex 8-minus 2; Veres, Jeff 2-minus 10. Smyrna-Bryson, J. 27-170; Sanders, David 4-15; Gray, Sonny 6-4; TEAM 2-minus 3; Wilks, Rod 1-minus 4.

PASSING: Independence-Heckman, Alex 24-42-1-227. Smyrna-Gray, Sonny 11-19-0-166.

RECEIVING: Independence-Reese, Alex 6-76; Baugh, Issac 6-51; Parker, Ben 4-42; Veres, Jeff 4-28; Stannard, Ty 3-28; Pettigrew, S. 1-2. Smyrna-Martin, Will 4-66; Hager, Cody 3-45; Wilks, Rod 3-44; Hendricks, J. 1-11.

INTERCEPTIONS: Independence-None. Smyrna-Wilks, Rod 1-11.

FUMBLES: Independence-Baugh, Issac 1-1; Pettigrew, S. 1-1; Veres, Jeff 1-0. Smyrna-Wilks, Rod 1-0.

Stadium: Floyd Attendance: 12784 Kickoff time: 7:07 PM End of Game: 10:03 Total elapsed time: 2:56 Officials: Referee: Bill Malone; Umpire: Lee Bailey; Linesman: Bill Marbet; Line judge: Mike Malone; Back judge: Don Boshers; Field judge: ECO C. Maybrey; Scorer: Layman/Morris; Temperature: 64 Wind: S 7mph Weather: Cloudy

Offensive MVP: Jeremiah Bryson (Smyrna) Defensive MVP: Rod Wilks (Smyrna) New Championship Game Record: Most Pass Completions by Alex Heckman (Independence) with 24 completions Independence vs Smyrna (Dec 8, 2007 at Murfreesboro, TN)

SACKS (UA-A): Independence-Consiglio, Ryan 1-0; Pettigrew, S. 1-0; Robinson, J. 1-0. Smyrna-Jenkins, Andrew 1-0; Woods, Dakota 1-0; King, Jeremy 1-0.

TACKLES (UA-A): Independence-Consiglio, Ryan 10-2; Robinson, J. 6-2; Shepard, Terone 4-0; Berry, Thomas 3-1; Pettigrew, S. 2-2; Coffey, Rodney 1-3; Fowler, Joe 3-0; Veres, Jeff 2-1; Rolon, Chris 2-1; Stannard, Ty 2-1; Bailey, Josh 1-0; Beauman, Zach 1-0; Williams, C. 1-0; Parker, Ben 1-0; Stout, Nate 0-1. Smyrna-Hendricks, J. 5-2; Meadows, Deon 2-4; Cammon, Corey 5-0; Hager, Cody 3-2; Woods, Dakota 4-0; Garner, Drew 3-1; King, Jeremy 2-2; Wilks, Rod 3-0; Jenkins, Andrew 3-0; Eady, Tyler 1-1; Torres, Jesse 1-1; Sanders, David 1-0; Thomason, Kelly 1-0; Alexander, L. 1-0; Cadena, W. 1-0; Richardson, N. 0-1.

Player participation:

Independence: 1-Shepard, Terone, 2-Williams, C., 3-Robinson, J., 6-Fowler, Joe, 7-Heckman, Alex, 10-Stannard, Ty, 11-Reese, Alex, 12-Consiglio, Ryan, 13-Veres, Jeff, 21-Lealand, Adam, 22-Pettigrew, S., 27-Baugh, Issac, 32-Bailey, Josh, 44-Coffey, Rodney, 51-Berry, Thomas, 57-Beauman, Zach, 78-Stout, Nate, 85-Parker, Ben, 88-Rolon, Chris. Smyrna: 2-Gray, Sonny, 3-Sanders, David, 5-Wilks, Rod, 8-Hager, Cody, 9-Martin, Will, 13-Jenkins, Andrew, 15-Richardson, N., 21-Hendricks, J., 22-Bryson, J., 28-Cammon, Corey, 31-Garner, Drew, 38-Meadows, Deon, 41-Woodard,

Adam, 42-Thomason, Kelly, 50-King, Jeremy, 52-Yoder, Chris, 59-Woods, Dakota, 65-Eady, Tyler, 69-Cadena, W., 84-Torres, Jesse, 86-Alexander, L..

Play-by-Play Summary (1st Quarter)

I 1-10 I40 Change of possession, SHS ball on SHS40, 1st and 10.
Woodard, Adam kickoff 60 yards to the IHSO, touchback. I 1-10 I20 INDEPENDENCE drive start at 12:00. I 1-10 I20 Pettigrew, S. rush for 2 yards to the IHS22 (King, Jeremy;Meadows, Deon). I 2-8 I22 Heckman, Alex pass incomplete to Veres, Jeff. I 3-8 I22 Heckman, Alex pass complete to Baugh, Issac to the IHS21, fumble forced by Meadows, Deon, fumble by Baugh, Issac recovered by SHS Thomason, Kelly at IHS21. 3 plays, 1 yards, TOP 01:07
 S 1-10 I21 SMYRNA drive start at 10:53. S 1-10 I21 Bryson, J. rush for no gain to the IHS21 (Consiglio, Ryan). S 2-10 I21 Wilks, Rod rush for loss of 4 yards to the IHS25 (Robinson, J.;Pettigrew, S.). S 3-14 I25 Gray, Sonny pass complete to Martin, Will for 20 yards to the IHS5, 1ST DOWN SHS (Consiglio, Ryan). S 1-G I05 Timeout Smyrna, clock 09:28. S 1-G I05 Bryson, J. rush for 5 yards to the IHS0, TOUCHDOWN, clock 09:23. Woodard, Adam kick attempt failed.
======================================
INDEPENDENCE 0, SMIRNA 0
4 plays, 21 yards, TOP 01:30
 Woodard, Adam kickoff 60 yards to the IHS0, touchback. I 1-10 I20 INDEPENDENCE drive start at 09:23. I 1-10 I20 Pettigrew, S. rush for 3 yards to the IHS23 (Meadows, Deon;King, Jeremy). I 2-7 I23 Heckman, Alex rush for 2 yards to the IHS25 (Woods, Dakota), PENALTY SHS face mask 15 yards to the IHS40, 1ST DOWN IHS. I 1-10 I40 1st and 10. I 1-10 I40 Heckman, Alex pass complete to Pettigrew, S. for 2 yards to the IHS42 (Cammon, Corey). I 2-8 I42 Heckman, Alex pass complete to Parker, Ben for loss of 1 yard to the IHS41. I 3-9 I41 Heckman, Alex pass intercepted by Wilks, Rod at the SHS48, Wilks, Rod return 11 yards to the IHS41 (Parker, Ben).
S 1-10 I41 SMYRNA drive start at 07:15. S 1-10 I41 Bryson, J. rush for loss of 3 yards to the IHS44 (Robinson, J.). S 2-13 I44 Gray, Sonny pass complete to Hager, Cody for 15 yards to the IHS29, 1ST DOWN SHS (Shepard, Terone). S 1-10 I29 Bryson, J. rush for 1 yard to the IHS28 (Robinson, J.). S 2-9 I28 Gray, Sonny pass complete to Wilks, Rod for 28 yards to the IHS0, 1ST DOWN SHS , TOUCHDOWN, clock 05:30. Woodard, Adam kick attempt good.
INDEPENDENCE 0, SMYRNA 13
4 plays, 41 yards, TOP 01:45
Woodard, Adam kickoff 60 yards to the IHSO, touchback. I 1-10 I20 INDEPENDENCE drive start at 05:30. I 1-10 I20 Pettigrew, S. rush to the IHS18, fumble by Pettigrew, S. recovered by SHS Cadena, W. at IHS23. 1 plays, 3 yards, TOP 00:06
<pre>S 1-10 I23 SMYRNA drive start at 05:24. S 1-10 I23 Gray, Sonny pass incomplete to Martin, Will. S 2-10 I23 Gray, Sonny pass complete to Martin, Will for 11 yards to the IHS12, IST DOWN SHS (Veres, Jeff). S 1-10 I12 Bryson, J. rush for 5 yards to the IHS7 (Consiglio, Ryan). S 2-5 I07 Bryson, J. rush for 3 yards to the IHS4 (Consiglio, Ryan).</pre>

S 3-2 I04 Bryson, J. rush for 3 yards to the IHS1, 1ST DOWN SHS (Berry, Thomas). Bryson, J. rush for 1 yard to the IHSO, TOUCHDOWN, clock 03:16. S 1-G I01 Woodard, Adam kick attempt failed (blocked) (blocked by Robinson, J.). INDEPENDENCE 0, SMYRNA 19 ----------- 6 plays, 23 yards, TOP 02:08 ------Woodard, Adam kickoff 55 yards to the IHS5, Lealand, Adam return 17 yards to the IHS22 (Garner, Drew). I 1-10 I22 INDEPENDENCE drive start at 03:16. I 1-10 I22 Pettigrew, S. rush for 2 yards to the IHS24 (Garner, Drew). I 2-8 I24 Consiglio, Ryan rush for 3 yards to the IHS27 (Cammon, Corey). I 3-5 I27 PENALTY IHS false start 5 yards to the IHS22. I 3-10 I22 Heckman, Alex pass incomplete to Veres, Jeff. I 4-10 I22 Reese, Alex punt 35 yards to the SHS43, Wilks, Rod return 6 yards to the SHS49 (Rolon, Chris). ----- 3 plays, 0 yards, TOP 01:53 ------S 1-10 S49 SMYRNA drive start at 01:23. S 1-10 S49 Gray, Sonny pass complete to Hager, Cody for 9 yards to the IHS42. S 2-1 I42 Bryson, J. rush for 42 yards to the IHSO, 1ST DOWN SHS, TOUCHDOWN, clock 00:33. Woodard, Adam kick attempt good. ------INDEPENDENCE 0, SMYRNA 26 _____ ----- 2 plays, 51 yards, TOP 00:50 ------Woodard, Adam kickoff 60 yards to the IHSO, touchback. INDEPENDENCE drive start at 00:33. I 1-10 I20 I 1-10 I20 Heckman, Alex pass complete to Veres, Jeff for 10 yards to the IHS30, 1ST DOWN IHS (Jenkins, Andrew). I 1-10 I30 Pettigrew, S. rush for 2 yards to the IHS32 (Meadows, Deon; Eady, Tyler). ===END OF 1st QUARTER==== INDEPENDENCE 0, SMYRNA 26

Play-by-Play Summary (2nd quarter)

I 2-8 I32 Start of 2nd quarter, clock 12:00. I 2-8 I32 Heckman, Alex sacked for loss of 10 yards to the IHS22 (Jenkins, Andrew). I 3-18 I22 Heckman, Alex pass incomplete to Pettigrew, S.. I 4-18 I22 $\,$ Reese, Alex punt 42 yards to the SHS36, out-of-bounds. ----- 4 plays, 2 yards, TOP 01:29 ------S 1-10 S36 SMYRNA drive start at 11:04. S 1-10 S36 Gray, Sonny pass complete to Wilks, Rod for 4 yards to the SHS40 (Consiglio, Ryan). S 2-6 S40 Bryson, J. rush for loss of 4 yards to the SHS36 (Berry, Thomas). S 3-10 S36 Timeout Smyrna, clock 09:34. S 3-10 S36 Gray, Sonny pass complete to Hendricks, J. for 11 yards to the SHS47, 1ST DOWN SHS (Consiglio, Ryan). S 1-10 S47 Gray, Sonny rush for 11 yards to the IHS42, 1ST DOWN SHS (Fowler, Joe). S 1-10 I42 Bryson, J. rush for 1 yard to the IHS41 (Berry, Thomas; Coffey, Rodney). S 2-9 I41 Gray, Sonny pass incomplete to Wilks, Rod (Coffey, Rodney). S 3-9 I41 Gray, Sonny pass complete to Martin, Will for 18 yards to the IHS23, 1ST DOWN SHS (Shepard, Terone). S 1-10 I23 Gray, Sonny pass incomplete to Martin, Will (Fowler, Joe). S 2-10 I23 Gray, Sonny pass complete to Martin, Will for 17 yards to the IHS6, 1ST DOWN SHS. Timeout Independence, clock 07:33. S 1-G I06 S 1-G I06 Gray, Sonny sacked for loss of 6 yards to the IHS12 (Pettigrew, S.). S 2-G I12 Gray, Sonny pass complete to Wilks, Rod for 12 yards to the IHSO, TOUCHDOWN, clock 06:48. Woodard, Adam kick attempt good. ------INDEPENDENCE 0, SMYRNA 33 _____ ----- 11 plays, 64 yards, TOP 04:16 -----Woodard, Adam kickoff 58 yards to the IHS2, Stannard, Ty return 24 yards to the IHS26 (Alexander, L.). I 1-10 I26 INDEPENDENCE drive start at 06:48. I 1-10 I26 Pettigrew, S. rush for 6 yards to the IHS32 (Woods, Dakota). I 2-4 I32 Heckman, Alex pass incomplete to Baugh, Issac. I 3-4 I32 Heckman, Alex pass incomplete to Reese, Alex (Hager, Cody). I 4-4 I32 Reese, Alex punt 46 yards to the SHS22, Wilks, Rod return 4 yards to the SHS26 (Stannard, Ty). ----- 3 plays, 6 yards, TOP 00:56 -----S 1-10 S26 SMYRNA drive start at 05:52. S 1-10 S26 Bryson, J. rush for 2 yards to the SHS28 (Pettigrew, S.;Coffey, Rodney). Bryson, J. rush for 28 yards to the IHS44, ${\tt 1ST}\ {\tt DOWN}\ {\tt SHS}$ (Shepard, S 2-8 S28 Terone). S 1-10 I44 Gray, Sonny pass incomplete to Hendricks, J. (Stannard, Ty). S 2-10 I44 PENALTY SHS false start 5 yards to the IHS49. S 2-15 I49 Gray, Sonny pass incomplete to Martin, Will. S 3-15 I49 Gray, Sonny sacked for loss of 2 yards to the SHS49 (Consiglio, Ryan). S 4-17 S49 Gray, Sonny punt 32 yards to the IHS19, downed. ----- 5 plays, 23 yards, TOP 02:19 ------I 1-10 I19 INDEPENDENCE drive start at 03:33. Heckman, Alex pass incomplete to Baugh, Issac (Cammon, Corey). I 1-10 I19 I 2-10 I19 Pettigrew, S. rush for 2 yards to the IHS21 (Woods, Dakota). I 3-8 I21 Heckman, Alex pass incomplete to Parker, Ben. I 4-8 I21 Reese, Alex punt 42 yards to the SHS37, Wilks, Rod return 11 yards to the SHS48, fumble forced by Robinson, J., fumble by Wilks, Rod recovered by SHS Wilks, Rod at SHS47. ----- 3 plays, 2 yards, TOP 01:02 ------SMYRNA drive start at 02:31, SHS ball on SHS47. S 1-10 S47 S 1-10 S47 Gray, Sonny pass complete to Hager, Cody for 21 yards to the IHS32, 1ST DOWN SHS (Shepard, Terone). S 1-10 I32 Gray, Sonny pass incomplete to Hager, Cody.

S 2-10 I32 Bryson, J. rush for 3 yards to the IHS29 (Consiglio, Ryan;Stout, Nate). S 3-7 I29 Timeout Smyrna, clock 01:51. S 3-7 I29 Gray, Sonny sacked for loss of 9 yards to the IHS38 (Robinson, J.). S 4-16 I38 Timeout Independence, clock 01:36. S 4-16 I38 Gray, Sonny punt 36 yards to the IHS2, out-of-bounds. ------ 4 plays, 15 yards, TOP 01:05 ------

I 1-10 I02 INDEPENDENCE drive start at 01:26. I 1-10 I02 Pettigrew, S. rush for 8 yards to the IHS10 (Wilks, Rod). Heckman, Alex rush for 4 yards to the IHS14, 1ST DOWN IHS (Cammon, I 2-2 I10 Corey). I 1-10 I14 Heckman, Alex pass incomplete to Reese, Alex. I 2-10 I14 Heckman, Alex pass incomplete to Baugh, Issac (Hendricks, J.). I 3-10 I14 Timeout Independence, clock 00:55. I 3-10 I14 Heckman, Alex pass complete to Parker, Ben for 14 yards to the IHS28, **1ST** DOWN IHS. I 1-10 I28 Heckman, Alex pass incomplete to Veres, Jeff (Meadows, Deon). I 2-10 I28 Heckman, Alex pass incomplete to Baugh, Issac. I 3-10 I28 Heckman, Alex sacked for loss of 9 yards to the IHS19 (King, Jeremy). I 4-19 I19 End of half, clock 00:00.

===END OF 2nd QUARTER==== INDEPENDENCE 0, SMYRNA 33

Play-by-Play Summary (3rd quarter)

	8 plays, 17 yards, TOP 01:26
	Veres, Jeff kickoff 34 yards to the SHS47, on-side kick, recovered by SHS on SHS47.
S 1-10 S	
S 1-10 S S 2-11 S	
S 3-12 S	
S 4-12 S	
	3 plays, minus 2 yards, TOP 01:36
I 1-10 I23	INDEPENDENCE drive start at 10:24.
I 1-10 I23	Veres, Jeff rush for 5 yards to the IHS28 (Torres, Jesse).
I 2-5 I28	Heckman, Alex rush for 3 yards to the IHS31 (Eady, Tyler).
I 3-2 I31 I 1-10 I36	PENALTY SHS Encroachment 5 yards to the IHS36, 1ST DOWN IHS . Heckman, Alex pass complete to Stannard, Ty for 18 yards to the SHS46,
1 1-10 130	IST DOWN IHS (Hager, Cody).
I 1-10 S46	Heckman, Alex pass complete to Reese, Alex for 15 yards to the SHS31, 1ST DOWN IHS (Garner, Drew).
I 1-10 S31	Heckman, Alex pass complete to Stannard, Ty for 8 yards to the SHS23 (Wilks, Rod).
I 2-2 S23	Heckman, Alex pass complete to Baugh, Issac for 8 yards to the SHS15, 1ST DOWN IHS (Meadows, Deon).
I 1-10 S15 I 2-5 S10	Parker, Ben rush for 5 yards to the SHS10 (Torres, Jesse;Meadows, Deon). Heckman, Alex pass complete to Reese, Alex for 10 yards to the SHS0, 1ST
1 2 3 510	DOWN IHS, TOUCHDOWN, clock 07:26.
	Veres, Jeff kick attempt failed.
	INDEPENDENCE 6, SMYRNA 33
	8 plays, 77 yards, TOP 03:09
	Veres, Jeff kickoff 8 yards to the IHS48, on-side kick, recovered by SHS on IHS48, Cammon, Corey return 48 yards to the IHS0, TOUCHDOWN, clock 07:15. Woodard, Adam kick attempt failed.
	INDEPENDENCE 6, SMYRNA 39
	======================================
I 1-10 I29	Woodard, Adam kickoff 40 yards to the IHS20, Parker, Ben return 9 yards to the IHS29 (Richardson, N.;Hendricks, J.). INDEPENDENCE drive start at 07:15.
I 1-10 I29	Woodard, Adam kickoff 40 yards to the IHS20, Parker, Ben return 9 yards to the IHS29 (Richardson, N.;Hendricks, J.). INDEPENDENCE drive start at 07:15. Timeout Smyrna, clock 07:11.
	Woodard, Adam kickoff 40 yards to the IHS20, Parker, Ben return 9 yards to the IHS29 (Richardson, N.;Hendricks, J.). INDEPENDENCE drive start at 07:15.
I 1-10 I29	 Woodard, Adam kickoff 40 yards to the IHS20, Parker, Ben return 9 yards to the IHS29 (Richardson, N.;Hendricks, J.). INDEPENDENCE drive start at 07:15. Timeout Smyrna, clock 07:11. Heckman, Alex pass complete to Veres, Jeff for 4 yards to the IHS33 (Hendricks, J.). Heckman, Alex pass complete to Baugh, Issac for 8 yards to the IHS41, 1ST DOWN IHS (King, Jeremy).
I 1-10 I29 I 1-10 I29	 Woodard, Adam kickoff 40 yards to the IHS20, Parker, Ben return 9 yards to the IHS29 (Richardson, N.;Hendricks, J.). INDEPENDENCE drive start at 07:15. Timeout Smyrna, clock 07:11. Heckman, Alex pass complete to Veres, Jeff for 4 yards to the IHS33 (Hendricks, J.). Heckman, Alex pass complete to Baugh, Issac for 8 yards to the IHS41, 1ST DOWN IHS (King, Jeremy). Heckman, Alex pass complete to Stannard, Ty for 2 yards to the IHS43
I 1-10 I29 I 1-10 I29 I 2-6 I33 I 1-10 I41	<pre>Woodard, Adam kickoff 40 yards to the IHS20, Parker, Ben return 9 yards to the IHS29 (Richardson, N.;Hendricks, J.). INDEPENDENCE drive start at 07:15. Timeout Smyrna, clock 07:11. Heckman, Alex pass complete to Veres, Jeff for 4 yards to the IHS33 (Hendricks, J.). Heckman, Alex pass complete to Baugh, Issac for 8 yards to the IHS41, 1ST DOWN IHS (King, Jeremy). Heckman, Alex pass complete to Stannard, Ty for 2 yards to the IHS43 (Cammon, Corey).</pre>
I 1-10 I29 I 1-10 I29 I 2-6 I33	 Woodard, Adam kickoff 40 yards to the IHS20, Parker, Ben return 9 yards to the IHS29 (Richardson, N.;Hendricks, J.). INDEPENDENCE drive start at 07:15. Timeout Smyrna, clock 07:11. Heckman, Alex pass complete to Veres, Jeff for 4 yards to the IHS33 (Hendricks, J.). Heckman, Alex pass complete to Baugh, Issac for 8 yards to the IHS41, 1ST DOWN IHS (King, Jeremy). Heckman, Alex pass complete to Stannard, Ty for 2 yards to the IHS43
I 1-10 I29 I 1-10 I29 I 2-6 I33 I 1-10 I41 I 2-8 I43 I 1-10 S47	 Woodard, Adam kickoff 40 yards to the IHS20, Parker, Ben return 9 yards to the IHS29 (Richardson, N.;Hendricks, J.). INDEPENDENCE drive start at 07:15. Timeout Smyrna, clock 07:11. Heckman, Alex pass complete to Veres, Jeff for 4 yards to the IHS33 (Hendricks, J.). Heckman, Alex pass complete to Baugh, Issac for 8 yards to the IHS41, 1ST DOWN IHS (King, Jeremy). Heckman, Alex pass complete to Stannard, Ty for 2 yards to the IHS43 (Cammon, Corey). Heckman, Alex pass complete to Veres, Jeff for 10 yards to the SHS47, 1ST DOWN IHS (Hendricks, J.). Heckman, Alex pass complete to Parker, Ben.
I 1-10 I29 I 1-10 I29 I 2-6 I33 I 1-10 I41 I 2-8 I43	 Woodard, Adam kickoff 40 yards to the IHS20, Parker, Ben return 9 yards to the IHS29 (Richardson, N.;Hendricks, J.). INDEPENDENCE drive start at 07:15. Timeout Smyrna, clock 07:11. Heckman, Alex pass complete to Veres, Jeff for 4 yards to the IHS33 (Hendricks, J.). Heckman, Alex pass complete to Baugh, Issac for 8 yards to the IHS41, 1ST DOWN IHS (King, Jeremy). Heckman, Alex pass complete to Stannard, Ty for 2 yards to the IHS43 (Cammon, Corey). Heckman, Alex pass complete to Veres, Jeff for 10 yards to the SHS47, 1ST DOWN IHS (Hendricks, J.). Heckman, Alex pass incomplete to Parker, Ben. Heckman, Alex pass complete to Baugh, Issac for 19 yards to the SHS28,
I 1-10 I29 I 1-10 I29 I 2-6 I33 I 1-10 I41 I 2-8 I43 I 1-10 S47	<pre>Woodard, Adam kickoff 40 yards to the IHS20, Parker, Ben return 9 yards to the IHS29 (Richardson, N.;Hendricks, J.). INDEPENDENCE drive start at 07:15. Timeout Smyrna, clock 07:11. Heckman, Alex pass complete to Veres, Jeff for 4 yards to the IHS33 (Hendricks, J.). Heckman, Alex pass complete to Baugh, Issac for 8 yards to the IHS41, 1ST DOWN IHS (King, Jeremy). Heckman, Alex pass complete to Stannard, Ty for 2 yards to the IHS43 (Cammon, Corey). Heckman, Alex pass complete to Veres, Jeff for 10 yards to the SHS47, 1ST DOWN IHS (Hendricks, J.). Heckman, Alex pass incomplete to Parker, Ben. Heckman, Alex pass complete to Baugh, Issac for 19 yards to the SHS28, 1ST DOWN IHS (Hager, Cody;Garner, Drew).</pre>
I 1-10 I29 I 1-10 I29 I 2-6 I33 I 1-10 I41 I 2-8 I43 I 1-10 S47 I 2-10 S47	 Woodard, Adam kickoff 40 yards to the IHS20, Parker, Ben return 9 yards to the IHS29 (Richardson, N.;Hendricks, J.). INDEPENDENCE drive start at 07:15. Timeout Smyrna, clock 07:11. Heckman, Alex pass complete to Veres, Jeff for 4 yards to the IHS33 (Hendricks, J.). Heckman, Alex pass complete to Baugh, Issac for 8 yards to the IHS41, 1ST DOWN IHS (King, Jeremy). Heckman, Alex pass complete to Stannard, Ty for 2 yards to the IHS43 (Cammon, Corey). Heckman, Alex pass complete to Veres, Jeff for 10 yards to the SHS47, 1ST DOWN IHS (Hendricks, J.). Heckman, Alex pass incomplete to Parker, Ben. Heckman, Alex pass complete to Baugh, Issac for 19 yards to the SHS28,
I 1-10 I29 I 1-10 I29 I 2-6 I33 I 1-10 I41 I 2-8 I43 I 1-10 S47 I 2-10 S47 I 1-10 S28	 Woodard, Adam kickoff 40 yards to the IHS20, Parker, Ben return 9 yards to the IHS29 (Richardson, N.;Hendricks, J.). INDEPENDENCE drive start at 07:15. Timeout Smyrna, clock 07:11. Heckman, Alex pass complete to Veres, Jeff for 4 yards to the IHS33 (Hendricks, J.). Heckman, Alex pass complete to Baugh, Issac for 8 yards to the IHS41, 1ST DOWN IHS (King, Jeremy). Heckman, Alex pass complete to Stannard, Ty for 2 yards to the IHS43 (Cammon, Corey). Heckman, Alex pass complete to Veres, Jeff for 10 yards to the SHS47, 1ST DOWN IHS (Hendricks, J.). Heckman, Alex pass complete to Parker, Ben. Heckman, Alex pass complete to Baugh, Issac for 19 yards to the SHS28, 1ST DOWN IHS (Hager, Cody;Garner, Drew). Stannard, Ty rush for 4 yards to the SHS24 (Cammon, Corey). Heckman, Alex pass incomplete to Veres, Jeff. Heckman, Alex pass complete to Veres, Jeff.
I 1-10 I29 I 1-10 I29 I 2-6 I33 I 1-10 I41 I 2-8 I43 I 1-10 S47 I 2-10 S47 I 1-10 S28 I 2-6 S24 I 3-6 S24	 Woodard, Adam kickoff 40 yards to the IHS20, Parker, Ben return 9 yards to the IHS29 (Richardson, N.;Hendricks, J.). INDEPENDENCE drive start at 07:15. Timeout Smyrna, clock 07:11. Heckman, Alex pass complete to Veres, Jeff for 4 yards to the IHS33 (Hendricks, J.). Heckman, Alex pass complete to Baugh, Issac for 8 yards to the IHS41, 1ST DOWN IHS (King, Jeremy). Heckman, Alex pass complete to Stannard, Ty for 2 yards to the IHS43 (Cammon, Corey). Heckman, Alex pass complete to Veres, Jeff for 10 yards to the SHS47, 1ST DOWN IHS (Hendricks, J.). Heckman, Alex pass complete to Parker, Ben. Heckman, Alex pass incomplete to Baugh, Issac for 19 yards to the SHS28, 1ST DOWN IHS (Hager, Cody;Garner, Drew). Stannard, Ty rush for 4 yards to the SHS24 (Cammon, Corey). Heckman, Alex pass incomplete to Veres, Jeff. Heckman, Alex pass complete to Reese, Alex for 13 yards to the SHS11, 1ST DOWN IHS (Hager, Cody).
I 1-10 I29 I 1-10 I29 I 2-6 I33 I 1-10 I41 I 2-8 I43 I 1-10 S47 I 2-10 S47 I 1-10 S28 I 2-6 S24	 Woodard, Adam kickoff 40 yards to the IHS20, Parker, Ben return 9 yards to the IHS29 (Richardson, N.;Hendricks, J.). INDEPENDENCE drive start at 07:15. Timeout Smyrna, clock 07:11. Heckman, Alex pass complete to Veres, Jeff for 4 yards to the IHS33 (Hendricks, J.). Heckman, Alex pass complete to Baugh, Issac for 8 yards to the IHS41, 1ST DOWN IHS (King, Jeremy). Heckman, Alex pass complete to Stannard, Ty for 2 yards to the IHS43 (Cammon, Corey). Heckman, Alex pass complete to Veres, Jeff for 10 yards to the SHS47, 1ST DOWN IHS (Hendricks, J.). Heckman, Alex pass complete to Parker, Ben. Heckman, Alex pass incomplete to Baugh, Issac for 19 yards to the SHS28, 1ST DOWN IHS (Hager, Cody;Garner, Drew). Stannard, Ty rush for 4 yards to the SHS24 (Cammon, Corey). Heckman, Alex pass incomplete to Veres, Jeff. Heckman, Alex pass complete to Veres, Jeff.

INDEPENDENCE 13, SMYRNA 39

----- 10 plays, 71 yards, TOP 03:10 -----

Veres, Jeff kickoff 58 yards to the SHS2, Wilks, Rod return 27 yards to the SHS29 (Bailey, Josh).

- S 1-10 S29 SMYRNA drive start at 04:05.
- S 1-10 S29 $\,$ PENALTY SHS false start 5 yards to the SHS24.
- S 1-15 S24 Bryson, J. rush for 16 yards to the SHS40, **1ST DOWN SHS** (Stannard, Ty; Veres, Jeff).
- S 1-10 S40 Bryson, J. rush for 2 yards to the SHS42 (Robinson, J.).
- S 2-8 S42 Bryson, J. rush for 7 yards to the SHS49 (Consiglio, Ryan;Coffey, Rodney).
- S 3-1 S49 Bryson, J. rush for 5 yards to the IHS46, **1ST DOWN SHS** (Berry, Thomas).
- S 1-10 I46 Gray, Sonny pass incomplete to Wilks, Rod (Baugh, Issac).
- S 2-10 I46 $\,$ Bryson, J. rush for 3 yards to the IHS43 (Fowler, Joe).
- S 3-7 I43 Bryson, J. rush for 2 yards to the IHS41 (Rolon, Chris).

====END OF 3rd QUARTER==== INDEPENDENCE 13, SMYRNA 39

Play-by-Play Summary (4th quarter)

S 4-5 I41 Start of 4th quarter, clock 12:00. Gray, Sonny punt 41 yards to the IHSO, touchback. S 4-5 I41 ----- 7 plays, 30 yards, TOP 04:13 ------I 1-10 I20 INDEPENDENCE drive start at 11:52. I 1-10 I20 Heckman, Alex rush for 4 yards to the IHS24 (Thomason, Kelly). I 2-6 I24 Heckman, Alex pass complete to Veres, Jeff for 4 yards to the IHS28 (Hendricks, J.). I 3-2 I28 Heckman, Alex pass incomplete to Stannard, Ty. I 4-2 I28 Heckman, Alex pass complete to Reese, Alex for 4 yards to the IHS32, 1ST DOWN IHS (Sanders, David). I 1-10 I32 Heckman, Alex pass incomplete to Reese, Alex, PENALTY SHS pass interference 15 yards to the IHS47, 1ST DOWN IHS, NO PLAY. Heckman, Alex pass incomplete to Veres, Jeff. I 1-10 I47 Heckman, Alex pass complete to Baugh, Issac for 6 yards to the SHS47 (Wilks, I 2-10 I47 Rod). I 3-4 S47 PENALTY SHS Encroachment 5 yards to the SHS42, 1ST DOWN IHS. I 1-10 S42 Heckman, Alex pass complete to Parker, Ben for 18 yards to the SHS24, 1ST DOWN IHS (Jenkins, Andrew). Heckman, Alex rush for 13 yards to the SHS11, 1ST DOWN IHS (Hager, I 1-10 S24 Codv). I 1-10 S11 Heckman, Alex pass complete to Parker, Ben for 11 yards to the SHS0, 1ST DOWN IHS, TOUCHDOWN, clock 09:42. Veres, Jeff kick attempt good. ------INDEPENDENCE 20, SMYRNA 39 ------------ 9 plays, 80 yards, TOP 02:10 ------Veres, Jeff kickoff 10 yards to the 50 yardline, on-side kick, recovered by SHS on IHS46, Cammon, Corey return 17 yards to the IHS29. S 1-10 I29 SMYRNA drive start at 09:42. S 1-10 I29 Bryson, J. rush for 11 yards to the IHS18, 1ST DOWN SHS (Fowler, Joe). S 1-10 I18 Bryson, J. rush for 7 yards to the IHS11 (Robinson, J.). PENALTY SHS false start 5 yards to the IHS16. S 2-3 I11 S 2-8 I16 Bryson, J. rush for 16 yards to the IHSO, 1ST DOWN SHS, TOUCHDOWN, clock 07:58. Woodard, Adam kick attempt good. INDEPENDENCE 20, SMYRNA 46 ----- 3 plays, 29 yards, TOP 01:44 ------Yoder, Chris kickoff 60 yards to the IHSO, Lealand, Adam return 30 yards to the IHS30 (Hendricks, J.). I 1-10 I30 INDEPENDENCE drive start at 07:58. Veres, Jeff rush to the IHS20, fumble forced by Cadena, W., fumble by Veres, I 1-10 I30 Jeff recovered by IHS Veres, Jeff at IHS15. I 2-25 I15 Heckman, Alex pass incomplete to Reese, Alex (Hendricks, J.), PENALTY SHS pass interference 15 yards to the IHS30, 1ST DOWN IHS, NO PLAY. I 1-10 I30 Heckman, Alex pass complete to Reese, Alex for 16 yards to the IHS46, 1ST DOWN IHS (Hendricks, J.). I 1-10 I46 Heckman, Alex sacked for loss of 9 yards to the IHS37 (Woods, Dakota). I 2-19 I37 Heckman, Alex pass incomplete to Parker, Ben (Wilks, Rod). I 3-19 I37 Heckman, Alex pass incomplete to Reese, Alex. I 4-19 I37 Timeout Independence, clock 05:39. Heckman, Alex pass complete to Reese, Alex for 18 yards to the SHS45 I 4-19 I37 (Hendricks, J.; Hager, Cody). ----- 6 plays, 25 yards, TOP 02:26 -----S 1-10 S45 SMYRNA drive start at 05:32. S 1-10 S45 Bryson, J. rush for 14 yards to the IHS41, 1ST DOWN SHS (Williams, C.).

S 1-10 I41	Bryson, J. rush for 2 yards to the IHS39 (Robinson, J.; Rolon, Chris).
S 2-8 I39	Sanders, David rush for no gain to the IHS39 (Consiglio, Ryan).
S 3-8 I39	Gray, Sonny rush for 8 yards to the IHS31, 1ST DOWN SHS
	(Consiglio, Ryan).
S 1-10 I31	Sanders, David rush for loss of 4 yards to the IHS35 (Stannard, Ty).
S 2-14 I35	Sanders, David rush for 13 yards to the IHS22 (Veres, Jeff).
S 3-1 I22	Gray, Sonny rush for 2 yards to the IHS20, 1ST DOWN SHS (Beauman,
	Zach).
S 1-10 I20	Sanders, David rush for 6 yards to the IHS14 (Consiglio, Ryan).
S 2-4 I14	TEAM rush for loss of 2 yards to the IHS16.
S 3-6 I16	TEAM rush for loss of 1 yard to the IHS17.
S 4-7 I17	End of game, clock 00:00.
10	plays, 38 yards, TOP 05:32
	======FINAL SCORE=======

INDEPENDENCE 20, SMYRNA 46

Play Breakdown Summary

			P	lay Breakdown Summary (Final) 2007 Blue Cross Bowl
		Indep	endence v	s Smyrna (Dec 8, 2007 at Murfreesboro, TN)
Independence				Smyrna
Down	RUN	PASS	Total	Down RUN PASS Total
OVERALL	18	45	63	OVERALL
1ST DOWN	13	17	30	1ST DOWN 18 9 27
2ND DOWN-SHORT	1	1	2	2ND DOWN-SHORT 1 0 1
2ND DOWN-MIDDLE	1	5	6	2ND DOWN-MIDDLE 3 0 3
2ND DOWN-LONG	3	9	12	2ND DOWN-LONG 9 7 16
3RD DOWN-SHORT	0	1	1	3RD DOWN-SHORT 3 0 3
3RD DOWN-MIDDLE	0	1	1	3RD DOWN-MIDDLE 0 0 0
3RD DOWN-LONG	0	9	9	3RD DOWN-LONG 3 6 9
4TH DOWN	0	2	2	4TH DOWN 0 0 0
Independence				Smyrna
Formation R	UN PA	SS T	otal	Formation RUN PASS Total
	18	45	63	

Play Breakdown

Play Breakdown (Final) 2007 Blue Cross Bowl Independence vs Smyrna (Dec 8, 2007 at Murfreesboro, TN)

Independence (Sorted by Play type)

1ST DOWN RUN (13 RUN, 17 PASS)	1ST DOWN PASS	
1-10 S28 #10 4 []	1-10 I41 #7 to #10 2 []	
1-10 I30 #13 -10 []	1-10 I36 #7 to #10 18 []	
1-10 I23 #13 5 []	1-10 S31 #7 to #10 8 []	
1-10 I20 #22 -2 []	1-10 S46 #7 to #11 15 []	
1-10 I22 #22 2 []	1-10 I14 #7 to #11 - []	
1-10 I30 #22 2 []	1-10 I30 #7 to #11 16 []	
1-10 IO2 #22 8 []	1-10 I47 #7 to #13 - []	
1-10 I20 #22 3 []	1-10 I28 #7 to #13 - []	
1–10 I26 #22 6 []	1-10 I20 #7 to #13 10 []	
1-10 I20 #22 2 []	1-10 I29 #7 to #13 4 []	
1-10 S24 #7 13 []	1-10 I40 #7 to #22 2 []	
1-10 I20 #7 4 []	1-10 S11 #7 to #27 11 []	
1–10 S15 #85 5 []	1-10 I19 #7 to #27 - []	
1 10 515 #05 5 []	1-10 S11 #7 to #85 11 []	
	1-10 S42 #7 to #85 18 []	
	1-10 S47 #7 to #85 - []	
	1-10 I46 #7 to # SACK []	
	1-10 140 #7 CO # SACK []	
2ND-SHORT RUN (1 RUN, 1 PASS)	2ND-SHORT PASS	
2-2 T10 #7 4 []	2-2 S23 #7 to #27 8 []	
2-2 I10 #7 4 []	2-2 S23 #7 to #27 8 []	
2-2 I10 #7 4 [] 2ND-MIDDLE RUN (1 RUN, 5 PASS)	2-2 S23 #7 to #27 8 [] 2ND-MIDDLE PASS	
	2ND-MIDDLE PASS	
2ND-MIDDLE RUN (1 RUN, 5 PASS)	2ND-MIDDLE PASS	
2ND-MIDDLE RUN (1 RUN, 5 PASS)	2ND-MIDDLE PASS 2-5 S10 #7 to #11 10 []	
2ND-MIDDLE RUN (1 RUN, 5 PASS)	2ND-MIDDLE PASS 2-5 S10 #7 to #11 10 [] 2-6 S24 #7 to #13 - []	
2ND-MIDDLE RUN (1 RUN, 5 PASS)	2ND-MIDDLE PASS 2-5 S10 #7 to #11 10 [] 2-6 S24 #7 to #13 - [] 2-6 I24 #7 to #13 4 []	
2ND-MIDDLE RUN (1 RUN, 5 PASS)	2ND-MIDDLE PASS 2-5 S10 #7 to #11 10 [] 2-6 S24 #7 to #13 - [] 2-6 I24 #7 to #13 4 [] 2-4 I32 #7 to #27 - []	
2ND-MIDDLE RUN (1 RUN, 5 PASS)	2ND-MIDDLE PASS 2-5 S10 #7 to #11 10 [] 2-6 S24 #7 to #13 - [] 2-6 I24 #7 to #13 4 [] 2-4 I32 #7 to #27 - []	
2ND-MIDDLE RUN (1 RUN, 5 PASS) 2-5 I28 #7 3 []	2ND-MIDDLE PASS 2-5 \$10 #7 to #11 10 [] 2-6 \$24 #7 to #13 - [] 2-6 \$124 #7 to #13 4 [] 2-4 \$132 #7 to #27 - [] 2-6 \$133 #7 to #27 8 []	
2ND-MIDDLE RUN (1 RUN, 5 PASS) 2-5 I28 #7 3 [] 2ND-LONG RUN (3 RUN, 9 PASS)	2ND-MIDDLE PASS 2-5 S10 #7 to #11 10 [] 2-6 S24 #7 to #13 - [] 2-6 I24 #7 to #13 4 [] 2-4 I32 #7 to #27 - [] 2-6 I33 #7 to #27 8 [] 2ND-LONG PASS	
2ND-MIDDLE RUN (1 RUN, 5 PASS) 2-5 I28 #7 3 [] 2ND-LONG RUN (3 RUN, 9 PASS) 2-8 I24 #12 3 []	2ND-MIDDLE PASS 2-5 S10 #7 to #11 10 [] 2-6 S24 #7 to #13 - [] 2-6 I24 #7 to #13 4 [] 2-4 I32 #7 to #27 - [] 2-6 I33 #7 to #27 8 [] 2ND-LONG PASS 2-8 I22 #7 to #13 - []	
2ND-MIDDLE RUN (1 RUN, 5 PASS) 2-5 I28 #7 3 [] 2ND-LONG RUN (3 RUN, 9 PASS) 2-8 I24 #12 3 [] 2-10 I19 #22 2 []	2ND-MIDDLE PASS 2-5 S10 #7 to #11 10 [] 2-6 S24 #7 to #13 - [] 2-6 I24 #7 to #13 4 [] 2-4 I32 #7 to #27 - [] 2-6 I33 #7 to #27 8 [] 2ND-LONG PASS 2-8 I22 #7 to #13 - [] 2-8 I43 #7 to #13 10 []	
2ND-MIDDLE RUN (1 RUN, 5 PASS) 2-5 I28 #7 3 [] 2ND-LONG RUN (3 RUN, 9 PASS) 2-8 I24 #12 3 [] 2-10 I19 #22 2 []	2ND-MIDDLE PASS 2-5 S10 #7 to #11 10 [] 2-6 S24 #7 to #13 - [] 2-6 I24 #7 to #13 4 [] 2-4 I32 #7 to #27 - [] 2-6 I33 #7 to #27 8 [] 2ND-LONG PASS 2-8 I22 #7 to #13 - [] 2-8 I43 #7 to #13 10 [] 2-10 I14 #7 to #27 - []	
2ND-MIDDLE RUN (1 RUN, 5 PASS) 2-5 I28 #7 3 [] 2ND-LONG RUN (3 RUN, 9 PASS) 2-8 I24 #12 3 [] 2-10 I19 #22 2 []	2ND-MIDDLE PASS 2-5 S10 #7 to #11 10 [] 2-6 S24 #7 to #13 - [] 2-6 I24 #7 to #13 4 [] 2-4 I32 #7 to #27 - [] 2-6 I33 #7 to #27 8 [] 2ND-LONG PASS 2-8 I22 #7 to #13 - [] 2-8 I43 #7 to #13 10 [] 2-10 I14 #7 to #27 - [] 2-10 S47 #7 to #27 19 []	
2ND-MIDDLE RUN (1 RUN, 5 PASS) 2-5 I28 #7 3 [] 2ND-LONG RUN (3 RUN, 9 PASS) 2-8 I24 #12 3 [] 2-10 I19 #22 2 []	2ND-MIDDLE PASS 2-5 \$10 #7 to #11 10 [] 2-6 \$24 #7 to #13 - [] 2-6 \$124 #7 to #13 4 [] 2-4 \$132 #7 to #27 - [] 2-6 \$133 #7 to #27 8 [] 2ND-LONG PASS 2-8 \$122 #7 to #13 - [] 2-8 \$122 #7 to #13 10 [] 2-10 \$14 #7 to #27 - [] 2-10 \$14 #7 to #27 - [] 2-10 \$147 #7 to #27 for [] 2-10 \$147 #7 to #27 for [] 2-10 \$147 #7 to #27 for []	
2ND-MIDDLE RUN (1 RUN, 5 PASS) 2-5 I28 #7 3 [] 2ND-LONG RUN (3 RUN, 9 PASS) 2-8 I24 #12 3 [] 2-10 I19 #22 2 []	2ND-MIDDLE PASS 2-5 \$10 #7 to #11 10 [] 2-6 \$24 #7 to #13 - [] 2-6 \$124 #7 to #13 4 [] 2-4 \$132 #7 to #27 - [] 2-6 \$133 #7 to #27 8 [] 2ND-LONG PASS 2-8 \$122 #7 to #13 - [] 2-8 \$122 #7 to #13 10 [] 2-10 \$14 #7 to #27 - [] 2-10 \$14 #7 to #27 19 [] 2-10 \$147 #7 to #27 6 [] 2-10 \$128 #7 to #27 - []	
2ND-MIDDLE RUN (1 RUN, 5 PASS) 2-5 I28 #7 3 [] 2ND-LONG RUN (3 RUN, 9 PASS) 2-8 I24 #12 3 [] 2-10 I19 #22 2 []	2ND-MIDDLE PASS 2-5 \$10 #7 to #11 10 [] 2-6 \$24 #7 to #13 - [] 2-6 \$124 #7 to #13 4 [] 2-4 \$132 #7 to #27 - [] 2-6 \$133 #7 to #27 8 [] 2ND-LONG PASS 2-8 \$122 #7 to #13 - [] 2-8 \$143 #7 to #13 10 [] 2-10 \$14 #7 to #27 - [] 2-10 \$14 #7 to #27 [] 2-10 \$147 #7 to #27 [] 2-10 \$128 #7 to #27 [] 2-10 \$137 #7 to #27 []	

3RD-SHORT RUN (0 RUN, 1 PASS)	3RD-SHORT PASS 3-2 I28 #7 to #10 - []
3RD-MIDDLE RUN (0 RUN, 1 PASS)	3RD-MIDDLE PASS 3-4 I32 #7 to #11 - []
3RD-LONG RUN (0 RUN, 9 PASS)	3RD-LONG PASS 3-19 I37 #7 to #11 - [] 3-6 S24 #7 to #11 13 [] 3-10 I22 #7 to #13 - [] 3-18 I22 #7 to #22 - [] 3-8 I22 #7 to #27 -1 [] 3-9 I41 #7 to #5 INT [] 3-8 I21 #7 to #85 - []
4TH DOWN RUN (0 RUN, 2 PASS)	3-10 I14 #7 to #85 14 [] 3-10 I28 #7 to # SACK [] 4TH DOWN PASS 4-2 I28 #7 to #11 4 [] 4-19 I37 #7 to #11 18 []

Play Breakdown

Play Breakdown (Final) 2007 Blue Cross Bowl Independence vs Smyrna (Dec 8, 2007 at Murfreesboro, TN)

Smyrna (Sorted by Play type)

1ST DOWN RUN (18 RUN, 9 PASS) 1-10 S47 #2 11 [1-10 S40 #22 2 [1-15 S24 #22 16 [1-10 I12 #22 5 [1-1 I01 #22 1 [1-10 I29 #22 1 [1-10 I41 #22 -1 [1-10 I41 #22 -1 [1-10 I41 #22 -3 [1-10 I42 #22 1 [1-10 I41 #22 5 [1-10 I21 #22 0 [1-10 S45 #22 1 [1-10 I41 #22 2 [1-10 I41 #22 2 [1-10 I41 #22 2 [1-10 I31 #3 -4 [1ST DOWN PASS 1-10 I44 #2 to #21 - [1-10 S36 #2 to #5 4 [1-10 I46 #2 to #5 - [1-10 I32 #2 to #8 - [1-10 S49 #2 to #8 9 [1-10 S47 #2 to #8 21 [1-10 I23 #2 to #9 - [1-10 I23 #2 to #9 - [1-10 I23 to #9 - [1-10 I0 I23 #2 to #9 - [1-10 I0 I23 #2 to #9 - [1-10 I0 I0 #2 to # SACK [
1-10 I20 #3 6 [] 2ND-SHORT RUN (1 RUN, 0 PASS) 2-1 I42 #22 42 []	2ND-SHORT PASS
2ND-MIDDLE RUN (3 RUN, 0 PASS) 2-5 I07 #22 3 [] 2-6 S40 #22 -4 [] 2-4 I14 #TM -2 []	2ND-MIDDLE PASS
2ND-LONG RUN (9 RUN, 7 PASS) 2-8 S42 #22 7 [2-10 I46 #22 3 [2-11 S46 #22 -1 [2-10 I32 #22 3 [2-10 I32 #22 3 [2-8 I16 #22 16 [2-8 S28 #22 28 [2-14 I35 #3 13 [2-8 I39 #3 0 [2-10 I21 #5 -4 [2ND-LONG PASS 2-9 I28 #2 to #5 28 [] 2-9 I41 #2 to #5 - [] 2-12 I12 #2 to #5 12 [] 2-13 I44 #2 to #8 15 [] 2-10 I23 #2 to #9 11 [] 2-10 I23 #2 to #9 17 [] 2-15 I49 #2 to #9 - []
3RD-SHORT RUN (3 RUN, 0 PASS) 3-1 I22 #2 2 []	3rd-short pass

3-2 IO4 #22 3 [] 3-1 S49 #22 5 []	
3RD-MIDDLE RUN (0 RUN, 0 PASS)	3RD-MIDDLE PASS
3RD-LONG RUN (3 RUN, 6 PASS) 3-8 I39 #2 8 [] 3-7 I43 #22 2 [] 3-6 I16 #TM -1 []	3RD-LONG PASS 3-10 S36 #2 to #21 11 [] 3-12 S45 #2 to #8 - [] 3-14 I25 #2 to #9 20 [] 3-9 I41 #2 to #9 18 [] 3-15 I49 #2 to # SACK [] 3-7 I29 #2 to # SACK []
4TH DOWN RUN (0 RUN, 0 PASS)	4TH DOWN PASS