

Bartlett High School Boys' Basketball Bartlett, TN



POSTSEASON HISTORY REPORT GENERATED APRIL 25, 2024

Summary

Championship Record: 7-6 Appearances (7): 2024, 2022, 2001, 1999, 1998, 1997, 1960 Finals Appearances/Runners-up (1): 2001 Championships (1): 2001

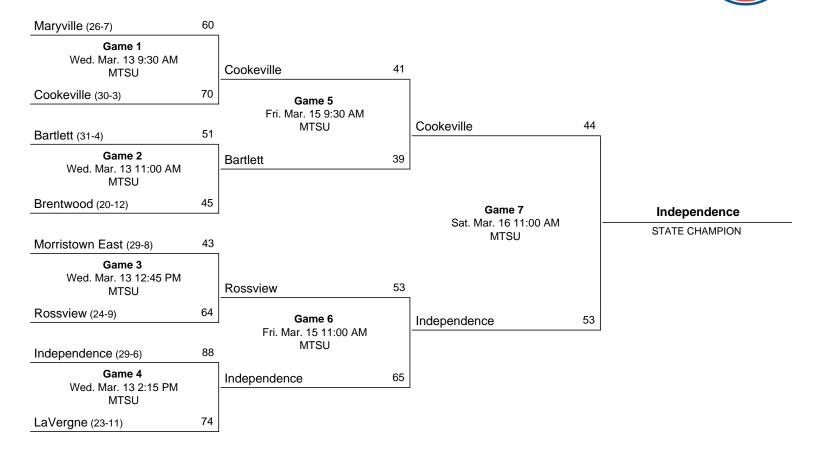
Finals Appearances

Year	Class	Award	Detail
2001	Class AAA	Team Champions	

Awards

Year	Award	Name	Class
2001	Most Valuable Player	Jonathan Loe	Class AAA

2024 Class 4A State Boys' Basketball Tournament March 13 - March 16, 2024 · MTSU - Murphy Center





Official Basketball Box Score -- Game Totals -- Final Statistics Brentwood vs Bartlett 3/13/24 11:00AM at Murphy Center (Murfreesboro, TN)



Brentwood 45 • 20-13

			Total	3-Ptr	Rebounds			ds .							
##	Player		FG-FGA	FG-FGA	FT-FTA	Off I	Def	Tot	PF	TP	Α	ТО	Blk	Stl	Min
01	Purifoy, Jacob	*	1-3	0-0	0-0	0	1	1	3	2	0	2	0	1	32
02	Cochran, Daniel	*	8-13	3-6	2-4	0	3	3	3	21	2	3	0	0	32
04	McKnight, Hudson	*	1-1	1-1	2-2	0	2	2	3	5	4	1	0	1	32
11	Olopade, Daniel	*	0-0	0-0	0-0	0	0	0	5	0	1	3	0	1	15
24	Cochran, Davis	*	6-11	2-4	0-0	1	4	5	4	14	1	3	2	0	31
20	McCutcheon, Jackson		1-2	1-2	0-0	0	1	1	1	3	2	0	0	0	18
	Team					1	0	1							
	Totals		17-30	7-13	4-6	2	11	13	19	45	10	12	2	3	160
1st	- FG %: 4-8 50.0% 2nd: 3FG %: 2-4 50.0% FT %: 0-0 0.0%	4-8 1-1 2-2	50.0% 100.0% 100.0%	3rd: 6-8 2-4 0-0	75.0% 50.0% 0.0%	4th:	3-6 2-4 2-4	50	0.0% 0.0% 0.0%	Game	e: 17- 7-1 4-	13 !	56.7% 53.8% 56.7%		Deadball ebounds 1

Bartlett 51 • 32-4

			Total	3-Ptr		Reb	oun	ds							
##	Player		FG-FGA	FG-FGA	FT-FTA	Off	Def	Tot	PF	ΤP	Α	ТО	Blk	Stl	Min
02	Neville, Kylan	*	3-10	0-3	2-4	0	2	2	0	8	2	0	0	2	30
03	McIntyre, Dereck	*	1-7	1-7	3-4	1	2	3	0	6	0	0	0	0	29
05	Alston, Christian	*	5-12	0-1	3-6	6	4	10	3	13	0	6	0	4	29
25	King, R'chaun	*	1-2	0-0	8-8	3	1	4	2	10	1	2	0	0	28
35	Shackelford, Jackson	*	2-4	0-1	4-4	4	2	6	1	8	0	1	0	0	25
04	Johnson, Bryson		0-0	0-0	0-0	0	0	0	0	0	0	0	0	0	2
12	Thompson, Sydney		0-0	0-0	0-0	0	0	0	1	0	0	0	0	0	3
13	Mitchell, Jayden		0-0	0-0	0-0	0	0	0	1	0	0	0	0	0	3
22	Jones, Dylan		0-0	0-0	2-2	0	0	0	0	2	0	0	0	1	4
30	Howard, Austin		2-2	0-0	0-0	0	0	0	1	4	0	0	0	0	7
	Team					0	1	1							
	Totals		14-37	1-12	22-28	14	12	26	9	51	3	9	0	7	160
1st	- FG %: 4-7 57.1% 2nd: 3FG %: 0-2 0.0% FT %: 5-6 83.3%	5-10 0-3 1-1	50.0% 0.0% 100.0%	3rd: 2-12 0-4 5-6	16.7% 0.0% 83.3%	4th:	3-8 1-3 11-1	33	7.5% 3.3% 3.3%	Game	: 14- 1-1 22-	2	37.8% 8.3% 78.6%		Deadball ebounds 4

Officials: Matthew Queener, Dwayne Turner, Kip Fletcher Technical fouls: Brentwood-None. Bartlett-None. Attendance:

2024 TSSAA D1-AAAA State Tournament (Quarterfinals)

Score by periods	1st	2nd	3rd	4th	Total
Brentwood	10	11	14	10	45
Bartlett	13	11	9	18	51

	In	Off	2nd	Fast	
Points	Paint	T/O	Chance	Break	Bench
BRNTWO	18	8	0	3	3
BARTLE	26	21	16	4	6

Last FG - BRNTWOOD 4th-00:26, BARTLE~1 4th-03:29.

Largest lead - BRNTWOOD by 2 2nd-05:33, BARTLE~1 by 8 4th-01:13. BRNTWOOD led for 02:32. BARTLE~1 led for 22:36. Game was tied for 06:52. Score tied - 8 times. Lead changed - 4 times.



Brentwood vs Bartlett 3/13/24 11:00AM at Murphy Center (Murfreesboro, TN) 1st PERIOD Play-by-Play (Page 1)



		- J - J	- J .	
HOME TEAM: Bartlett				VISITORS: Brentwood
	Jump b	all won by	Brentwo	
	07:26			TURNOVR by Purifoy, Jacob
STEAL by Neville, Kylan	07:25			
MISSED JUMPER by Neville, Kylan	07:11			
REBOUND (OFF) by King, R'chaun	07:11			
GOOD! FT SHOT by King, R'chaun	06:44	1-0	H 1	FOUL by Olopade, Daniel (P1T1)
GOOD! FT SHOT by King, R'chaun	06:44	2-0	H 2	
REBOUND (DEF) by Neville, Kylan	06:27			MISSED JUMPER by Cochran, Daniel
TURNOVR by Alston, Christian	06:17			
Torrito Vic by Alston, on Islan	06:17			STEAL by Olopade, Daniel
	05:49			MISSED 3 PTR by Cochran , Davis
	05:49			REBOUND (OFF) by (TEAM)
	05:40			TURNOVR by Cochran, Davis
MISSED 3 PTR by McIntyre, Dereck	05:12			
REBOUND (OFF) by Shackelford, Jackson	05:12			
GOOD! TIP-IN by Shackelford, Jackson [PNT	05:09	4-0	H 4	
REBOUND (DEF) by McIntyre, Dereck	04:54			MISSED LAYUP by Cochran, Davis
GOOD! LAYUP by King, R'chaun [FB/PNT]	04:47	6-0	Η6	
	04:22			TURNOVR by Olopade, Daniel
STEAL by Alston, Christian	04:21			
MISSED 3 PTR by Neville, Kylan	03:57			REBOUND (DEF) by Cochran, Daniel
	03:18	6-3	Н3	GOOD! 3 PTR by Cochran, Daniel
	03:18			ASSIST by Olopade, Daniel
GOOD! FT SHOT by King, R'chaun	03:05	7-3	H 4	FOUL by Cochran, Davis (P1T2)
GOOD! FT SHOT by King, R'chaun	03:05	8-3	H 5	
SUB IN : Johnson, Bryson	03:05	0-5	11.5	
SUB OUT: Shackelford, Jackson	03:05			
				TURNOVA by Olenada, Daniel
STEAL by Alston, Christian	02:49	10.2		TURNOVR by Olopade, Daniel
GOOD! LAYUP by Alston, Christian [FB/PNT]	02:48	10-3	Η 7	
	02:31	10-6	Η4	GOOD! 3 PTR by Cochran, Daniel
	02:31			ASSIST by McKnight, Hudson
	02:21			FOUL by Olopade, Daniel (P2T3)
	02:21			SUB IN : McCutcheon, Jackson
	02:21			SUB OUT: Olopade, Daniel
TURNOVR by King, R'chaun	02:04			
	01:35	10-8	H 2	GOOD! LAYUP by Cochran, Daniel [PNT]
TURNOVR by King, R'chaun	01:14			
SUB IN : Shackelford, Jackson	01:14			
SUB IN : Jones, Dylan	01:14			
SUB OUT: King, R'chaun	01:14			
SUB OUT: Johnson, Bryson	01:14			
REBOUND (DEF) by McIntyre, Dereck	01:02			MISSED 3 PTR by Cochran, Davis
		12-8	H 4	WISSED STIK BY COOLIAN, DAVIS
GOOD! JUMPER by Neville, Kylan [PNT]	00:52			COODI LAVUD by Coobros Doutin [DNT]
	00:39	12-10	H 2	GOOD! LAYUP by Cochran , Davis [PNT]
	00:39	10.10		ASSIST by McKnight, Hudson
GOOD! FT SHOT by Neville, Kylan	00:04	13-10	H 3	FOUL by Purifoy, Jacob (P1T4)
MISSED FT SHOT by Neville, Kylan	00:04			REBOUND (DEF) by McKnight, Hudson
Bartleti	t 1.3 Bre	ntwood 10		

Bartlett 13, Brentwood 10

	In	Off	2nd	Fast		
1st period-only	Paint	T/O	Chance	Break	Bench	
Brentwood	4	2	0	0	0	Score tied - 0 times.
Bartlett	8	6	4	4	0	Lead changed - 0 times.



Brentwood vs Bartlett 3/13/24 11:00AM at Murphy Center (Murfreesboro, TN) 2nd PERIOD Play-by-Play (Page 1)



		5 5	9	
HOME TEAM: Bartlett	Time	Score	Margin	VISITORS: Brentwood
SUB IN : Thompson, Sydney	08:00			SUB IN : McCutcheon, Jackson
SUB OUT: Neville, Kylan	08:00			SUB OUT: Olopade, Daniel
MISSED 3 PTR by McIntyre, Dereck	07:46			
REBOUND (OFF) by Alston, Christian	07:46			
TURNOVR by Alston, Christian	07:41			
REBOUND (DEF) by Shackelford, Jackson	07:24			MISSED JUMPER by Cochran, Davis
MISSED 3 PTR by Alston, Christian	07:13			REBOUND (DEF) by Cochran, Davis
REBOUND (DEF) by Alston, Christian	06:47			MISSED JUMPER by Purifoy, Jacob
FOUL by Alston, Christian (P1T1)	06:37			
TURNOVR by Alston, Christian	06:37			
SUB IN : Neville, Kylan	06:37			
SUB OUT: McIntyre, Dereck	06:37			
	06:23	13-13	T 1	GOOD! 3 PTR by Cochran, Daniel
	06:23	10 10		ASSIST by McCutcheon, Jackson
MISSED LAYUP by King, R'chaun	05:47			REBOUND (DEF) by Cochran , Davis
FOUL by Shackelford, Jackson (P1T2)	05:46			REBOOND (BEL) by coentain, bavis
SUB IN : Mitchell, Jayden	05:40			
SUB OUT: Alston, Christian	05:40			
	05:33	13-15	V 2	GOOD! LAYUP by Cochran, Daniel [PNT]
COODI JUMPER by Novilla Kylon [DNT]				GOOD! LATOP by Cochran, Danier [PNT]
GOOD! JUMPER by Neville, Kylan [PNT]	05:15	15-15	T 2	
FOUL by Thompson, Sydney (P1T3)	04:54	15-16	V 1	GOOD! FT SHOT by McKnight, Hudson
	04:54	45 47	14.0	
	04:54	15-17	V 2	GOOD! FT SHOT by McKnight, Hudson
SUB IN : Howard, Austin	04:54			
SUB IN : McIntyre, Dereck	04:54			
SUB OUT: Shackelford, Jackson	04:54			
SUB OUT: Thompson, Sydney	04:54			
GOOD! JUMPER by Neville, Kylan [PNT]	04:36	17-17	Т3	
REBOUND (DEF) by King, R'chaun	04:01			MISSED LAYUP by Cochran, Davis
GOOD! LAYUP by Howard, Austin [PNT]	03:53	19-17	H 2	
ASSIST by Neville, Kylan	03:53			
FOUL by Howard, Austin (P1T4)	03:22			
SUB IN : Alston, Christian	03:22			
SUB OUT: Mitchell, Jayden	03:22			
	03:09	19-19	Τ4	GOOD! LAYUP by Cochran , Davis [PNT]
	03:09			ASSIST by McKnight, Hudson
TURNOVR by Alston, Christian	02:48			5
SUB IN : Shackelford, Jackson	02:48			
SUB OUT: King, R'chaun	02:48			
REBOUND (DEF) by Shackelford, Jackson	02:31			MISSED JUMPER by Cochran, Daniel
VISSED 3 PTR by Neville, Kylan	02:22			······································
REBOUND (OFF) by Shackelford, Jackson	02:22			
GOOD! LAYUP by Howard, Austin [PNT]	02:15	21-19	H 2	
ASSIST by Neville, Kylan	02:15	2117		
Nooron by Nevine, Rylan	01:46	21-21	Τ5	GOOD! LAYUP by Cochran, Daniel [PNT]
		2121	15	ASSIST by Cochran , Davis
MISSED JUMPER by Alston, Christian	01:46 01:25			ASSIST BY COGILAIT, DAVIS
REBOUND (OFF) by Alston, Christian	01:25			
		22 21	ЦЭ	
GOOD! LAYUP by Alston, Christian [PNT]	01:23	23-21	H 2	FOUL by Coobros Davia (DOTE)
GOOD! FT SHOT by Alston, Christian	01:23	24-21	H 3	FOUL by Cochran, Davis (P2T5)
SUB IN : King, R'chaun	01:23			SUB IN : Olopade, Daniel
SUB OUT: Howard, Austin	01:23			SUB OUT: Cochran, Davis
	01:17			TIMEOUT 30sec
		possessio	-	

Bartlett 24, Brentwood 21

	In	Off	2nd	Fast		
2nd period-only	Paint	T/O	Chance	Break	Bench	
Brentwood	6	3	0	0	0	Score tied - 5 times.
Bartlett	10	0	5	0	4	Lead changed - 2 times.



Brentwood vs Bartlett 3/13/24 11:00AM at Murphy Center (Murfreesboro, TN) 3rd PERIOD Play-by-Play (Page 1)



SIGTER		5 5	J	
HOME TEAM: Bartlett				VISITORS: Brentwood
	Posses	sion goes	to Bartle	tt
MISSED 3 PTR by Neville, Kylan	07:28			
REBOUND (OFF) by Alston, Christian	07:28			
MISSED FT SHOT by Alston, Christian	07:23			FOUL by Purifoy, Jacob (P2T1)
REBOUND (OFF) by (DEADBALL)	07:23			
GOOD! FT SHOT by Alston, Christian	07:23	25-21	Η4	
	07:20			TURNOVR by Purifoy, Jacob
STEAL by Neville, Kylan	07:17			
GOOD! LAYUP by Shackelford, Jackson [PNT	07:16	27-21	Η6	
REBOUND (DEF) by Neville, Kylan	06:54			MISSED 3 PTR by Cochran, Daniel
	06:50			FOUL by Cochran, Davis (P3T2)
MISSED JUMPER by Alston, Christian	06:35			
REBOUND (OFF) by King, R'chaun	06:35			
MISSED LAYUP by Alston, Christian	06:27			REBOUND (DEF) by Cochran, Daniel
	05:36	27-23	Η4	GOOD! JUMPER by Cochran, Daniel [PNT]
MISSED 3 PTR by McIntyre, Dereck	05:19	27 20		REBOUND (DEF) by Cochran, Daniel
MISSED STIR By Menneyle, Dereck	04:54	27-25	H 2	GOOD! LAYUP by Purifoy, Jacob [PNT]
MISSED LAYUP by Alston, Christian	04:34	27-25	11 2	
REBOUND (OFF) by Shackelford, Jackson	04:41			
MISSED JUMPER by Shackelford, Jackson				BLOCK by Cochran, Davis
WISSED JOWFER by Shackenord, Jackson	04:38			
	04:37	27 27	Τ6	REBOUND (DEF) by Purifoy, Jacob
	04:17	27-27	10	GOOD! LAYUP by Cochran, Davis [PNT]
	04:17	20.07	11.0	ASSIST by Cochran, Daniel
GOOD! LAYUP by Alston, Christian [PNT]	04:03	29-27	H 2	
REBOUND (DEF) by Alston, Christian	03:31			MISSED 3 PTR by Cochran, Daniel
MISSED 3 PTR by Shackelford, Jackson	03:21			REBOUND (DEF) by McKnight, Hudson
	03:08			TIMEOUT TEAM
SUB IN : Howard, Austin	03:08			
SUB IN : Jones, Dylan	03:08			
SUB OUT: Alston, Christian	03:08			
SUB OUT: Shackelford, Jackson	03:08			
	03:04			TURNOVR by Cochran, Davis
STEAL by Jones, Dylan	03:02			
MISSED JUMPER by Neville, Kylan	02:28			
REBOUND (OFF) by King, R'chaun	02:28			
GOOD! FT SHOT by King, R'chaun	02:26	30-27	Н3	FOUL by Olopade, Daniel (P3T3)
GOOD! FT SHOT by King, R'chaun	02:26	31-27	Η4	
	02:12	31-30	H 1	GOOD! 3 PTR by Cochran, Davis
GOOD! FT SHOT by Jones, Dylan	02:00	32-30	H 2	FOUL by Olopade, Daniel (P4T4)
GOOD! FT SHOT by Jones, Dylan	02:00	33-30	Н3	
SUB IN : Alston, Christian	02:00			SUB IN : McCutcheon, Jackson
SUB OUT: King, R'chaun	02:00			SUB OUT: Olopade, Daniel
	01:36	33-33	Τ7	GOOD! 3 PTR by Cochran, Davis
	01:36			ASSIST by Cochran, Daniel
MISSED 3 PTR by McIntyre, Dereck	01:16			REBOUND (DEF) by Cochran , Davis
	00:12	33-35	V 2	GOOD! LAYUP by Cochran, Daniel [PNT]
MISSED JUMPER by Neville, Kylan	00:12	00 00	• 2	REBOUND (DEF) by Cochran , Davis
	50.00			
			_	

Brentwood 35, Bartlett 33

	In	Off	2nd	Fast		
3rd period-only	Paint	T/O	Chance	Break	Bench	
Brentwood	8	0	0	0	0	Score tied - 2 times.
Bartlett	4	4	3	0	2	Lead changed - 1 time.



Brentwood vs Bartlett 3/13/24 11:00AM at Murphy Center (Murfreesboro, TN) 4th PERIOD Play-by-Play (Page 1)



HOME TEAM: Bartlett	Time	Score	Margin	VISITORS: Brentwood
SUB IN : Mitchell, Jayden	08:00			SUB IN : McCutcheon, Jackson
SUB OUT: McIntyre, Dereck	08:00	ion acce to	Drontu	SUB OUT: Olopade, Daniel
FOUL by Mitchell Joyden (D1T1)		'on goes to	I BI EI II W	000
FOUL by Mitchell, Jayden (P1T1)	07:41			
	07:22			TURNOVR by Cochran, Daniel
MISSED FT SHOT by Alston, Christian	07:10			FOUL by Cochran, Daniel (P1T5)
REBOUND (OFF) by (DEADBALL)	07:10			
MISSED FT SHOT by Alston, Christian	07:10			
REBOUND (OFF) by Shackelford, Jackson	07:10			
TURNOVR by Shackelford, Jackson	07:06			STEAL by Purifoy, Jacob
	07:05			
STEAL by Alston, Christian	06:50			TURNOVR by McKnight, Hudson
	06:50			FOUL by Purifoy, Jacob (P3T6)
SUB IN : McIntyre, Dereck	06:36			
SUB OUT: Mitchell, Jayden	06:36			
MISSED 3 PTR by McIntyre, Dereck	06:26			
REBOUND (OFF) by Alston, Christian	06:26			
MISSED LAYUP by Neville, Kylan	06:19			BLOCK by Cochran, Davis
REBOUND (OFF) by Alston, Christian	06:18			
GOOD! LAYUP by Alston, Christian [PNT]	06:16	35-35	Т8	
	05:47			TURNOVR by Cochran, Davis
	05:47			SUB IN : Olopade, Daniel
	05:47			SUB OUT: McCutcheon, Jackson
GOOD! 3 PTR by McIntyre, Dereck	05:29	38-35	Н3	
ASSIST by King, R'chaun	05:29			
TIMEOUT 30sec	05:26			
	05:00	38-37	H 1	GOOD! JUMPER by Cochran , Davis
	05:00			ASSIST by McKnight, Hudson
MISSED LAYUP by Alston, Christian	04:44			
REBOUND (OFF) by Alston, Christian	04:44			
MISSED 3 PTR by McIntyre, Dereck	04:36			
REBOUND (OFF) by McIntyre, Dereck	04:36			
GOOD! FT SHOT by King, R'chaun	04:31	39-37	H 2	FOUL by Cochran, Davis (P4T7)
GOOD! FT SHOT by King, R'chaun	04:31	40-37	H 3	
FOUL by Alston, Christian (P2T2)	04:18			
	04:15			FOUL by Olopade, Daniel (P5T8)
	04:15			TURNOVR by Olopade, Daniel
	04:15			SUB IN : McCutcheon, Jackson
	04:15			SUB OUT: Olopade, Daniel
GOOD! LAYUP by Alston, Christian [PNT]	03:29	42-37	Η 5	
GOOD! FT SHOT by Alston, Christian	03:29	43-37	Η6	FOUL by Cochran, Daniel (P2T9)
FOUL by King, R'chaun (P1T3)	03:12			MISSED FT SHOT by Cochran, Daniel
	03:12			REBOUND (OFF) by (DEADBALL)
	03:12	43-38	Η 5	GOOD! FT SHOT by Cochran, Daniel
MISSED LAYUP by Alston, Christian	02:59			REBOUND (DEF) by McCutcheon, Jackson
	02:39			TURNOVR by Cochran, Daniel
TIMEOUT TEAM	02:39			
MISSED FT SHOT by Neville, Kylan	02:33			FOUL by McKnight, Hudson (P1T10)
REBOUND (OFF) by (DEADBALL)	02:33			
GOOD! FT SHOT by Neville, Kylan	02:33	44-38	Η6	
	02:22			MISSED 3 PTR by McCutcheon, Jackson
	02:22			REBOUND (OFF) by Cochran , Davis
REBOUND (DEF) by Alston, Christian	01:54			MISSED JUMPER by Purifoy, Jacob
FOUL by Alston, Christian (P3T4)	01:32			
TURNOVR by Alston, Christian	01:32			
	01:02			TURNOVR by Cochran, Daniel
STEAL by Alston, Christian	01:17			
GOOD! FT SHOT by Shackelford, Jackson	01:13	45-38	Η 7	FOUL by Cochran, Daniel (P3T11)
GOOD! FT SHOT by Shackelford, Jackson	01:13	46-38	H 8	
FOUL by King, R'chaun (P2T5)	00:57	10 00		
	00.07			



Brentwood vs Bartlett 3/13/24 11:00AM at Murphy Center (Murfreesboro, TN) 4th PERIOD Play-by-Play (Page 2)



HOME TEAM: Bartlett	Time	Score	Margin	VISITORS: Brentwood
	00:57	46-39	Η 7	GOOD! FT SHOT by Cochran, Daniel
REBOUND (DEF) by Alston, Christian	00:57			MISSED FT SHOT by Cochran, Daniel
TURNOVR by Alston, Christian	00:51			-
	00:50			STEAL by McKnight, Hudson
	00:47	46-42	Η4	GOOD! 3 PTR by McKnight, Hudson [FB]
	00:47			ASSIST by McCutcheon, Jackson
GOOD! FT SHOT by Shackelford, Jackson	00:40	47-42	Η 5	FOUL by McKnight, Hudson (P2T12)
GOOD! FT SHOT by Shackelford, Jackson	00:40	48-42	Η6	
-	00:26	48-45	Н3	GOOD! 3 PTR by McCutcheon, Jackson
TIMEOUT TEAM	00:19			
Dela	y of Gan	ne on Brei	ntwood (W	Varning)
MISSED FT SHOT by McIntyre, Dereck	00:18			FOUL by McKnight, Hudson (P3T13)
REBOUND (OFF) by (DEADBALL)	00:18			
GOOD! FT SHOT by McIntyre, Dereck	00:18	49-45	Η4	
TIMEOUT 30sec	00:18			
REBOUND (DEF) by (TEAM)	00:09			MISSED 3 PTR by Cochran, Daniel
GOOD! FT SHOT by McIntyre, Dereck	00:04	50-45	H 5	FOUL by McCutcheon, Jackson (P1T14)
GOOD! FT SHOT by McIntyre, Dereck	00:04	51-45	Η 6	

Bartlett 51, Brentwood 45

	In	Off	2nd	Fast		
4th period-only	Paint	T/O	Chance	Break	Bench	
Brentwood	0	3	0	3	3	Score tied - 1 time.
Bartlett	4	11	4	0	0	Lead changed - 1 time.



Official Basketball Box Score -- 1st Period-Only Brentwood vs Bartlett 3/13/24 11:00AM at Murphy Center (Murfreesboro, TN)



Rebounds

0

Brentwood 10 • 20-13

			Total	3-Ptr		Reb	oun	ds							
##	Player		FG-FGA	FG-FGA	FT-FTA	Off I	Def	Tot	PF	TP	А	ТО	Blk	Stl	Min
01	Purifoy, Jacob	*	0-0	0-0	0-0	0	0	0	1	0	0	1	0	0	8
02	Cochran, Daniel	*	3-4	2-2	0-0	0	1	1	0	8	0	0	0	0	8
04	McKnight, Hudson	*	0-0	0-0	0-0	0	1	1	0	0	2	0	0	0	8
11	Olopade, Daniel	*	0-0	0-0	0-0	0	0	0	2	0	1	2	0	1	5
24	Cochran, Davis	*	1-4	0-2	0-0	0	0	0	1	2	0	1	0	0	8
20	McCutcheon, Jackson		0-0	0-0	0-0	0	0	0	0	0	0	0	0	0	2
	Team					1	0	1							
	Totals		4-8	2-4	0-0	1	2	3	4	10	3	4	0	1	-
	FG %: 4-8 50.0% 3FG %: 2-4 50.0% FT %: 0-0 0.0%														Deadball ebounds 0

Bartlett 13 • 32-4

			Total	3-Ptr		Reb	oun	ds .							
##	Player		FG-FGA	FG-FGA	FT-FTA	Off [Def	Tot	PF	TP	Α	ТО	Blk	Stl	Min
02	Neville, Kylan	*	1-3	0-1	1-2	0	1	1	0	3	0	0	0	1	8
03	McIntyre, Dereck	*	0-1	0-1	0-0	0	2	2	0	0	0	0	0	0	8
05	Alston, Christian	*	1-1	0-0	0-0	0	0	0	0	2	0	1	0	2	8
25	King, R'chaun	*	1-1	0-0	4-4	1	0	1	0	6	0	2	0	0	6
35	Shackelford, Jackson	*	1-1	0-0	0-0	1	0	1	0	2	0	0	0	0	6
04	Johnson, Bryson		0-0	0-0	0-0	0	0	0	0	0	0	0	0	0	1
22	Jones, Dylan		0-0	0-0	0-0	0	0	0	0	0	0	0	0	0	1
	Team					0	0	0							
	Totals		4-7	0-2	5-6	2	3	5	0	13	0	3	0	3	-
	FG %: 4-7 57.1%													Ε	Deadball

FG %:	4-7	57.1%
3FG %:	0-2	0.0%
FT %:	5-6	83.3%

Officials: Matthew Queener, Dwayne Turner, Kip Fletcher Technical fouls: Brentwood-None. Bartlett-None. Attendance:

Score by periods	1st	2nd	3rd	4th	Total
Brentwood	10	0	0	0	10
Bartlett	13	0	0	0	13

	In	Off	2nd	Fast	
Points	Paint	T/O	Chance	Break	Bench
BRNTWO	4	2	0	0	0
BARTLE	8	6	4	4	0

Last FG - BRNTWOOD 1st-00:39, BARTLE~1 1st-00:52. Largest lead - BRNTWOOD None, BARTLE~1 by 7 1st-02:48.

BRNTWOOD led for 00:00. BARTLE~1 led for 30:44. Game was tied for -6:-44.

Score tied - 0 times. Lead changed - 0 times.



Official Basketball Box Score -- 2nd Period-Only Brentwood vs Bartlett 3/13/24 11:00AM at Murphy Center (Murfreesboro, TN)



Brentwood 11

			Total	3-Ptr		Reb	oun	ds							
##	Player		FG-FGA	FG-FGA	FT-FTA	Off [Def	Tot	PF	ΤP	Α	ТО	Blk	Stl	Min
01	Purifoy, Jacob	*	0-1	0-0	0-0	0	0	0	0	0	0	0	0	0	8
02	Cochran, Daniel	*	3-4	1-1	0-0	0	0	0	0	7	0	0	0	0	8
04	McKnight, Hudson	*	0-0	0-0	2-2	0	0	0	0	2	1	0	0	0	8
11	Olopade, Daniel	*	0-0	0-0	0-0	0	0	0	0	0	0	0	0	0	1
24	Cochran, Davis	*	1-3	0-0	0-0	0	2	2	1	2	1	0	0	0	6
20	McCutcheon, Jackson		0-0	0-0	0-0	0	0	0	0	0	1	0	0	0	8
	Team					0	0	0							
	Totals		4-8	1-1	2-2	0	2	2	1	11	3	0	0	0	-
	FG %: 4-8 50.0% 3FG %: 1-1 100.0 FT %: 2-2 100.0														Deadball ebounds 0

FT %: 2-2 100.0

Bartlett 11

			Total	3-Ptr		Reb	oun	ds							
##	Player		FG-FGA	FG-FGA	FT-FTA	Off I	Def	Tot	PF	TP	Α	ТО	Blk	Stl	Min
02	Neville, Kylan	*	2-3	0-1	0-0	0	0	0	0	4	2	0	0	0	6
03	McIntyre, Dereck	*	0-1	0-1	0-0	0	0	0	0	0	0	0	0	0	6
05	Alston, Christian	*	1-3	0-1	1-1	2	1	3	1	3	0	3	0	0	5
25	King, R'chaun	*	0-1	0-0	0-0	0	1	1	0	0	0	0	0	0	6
35	Shackelford, Jackson	*	0-0	0-0	0-0	1	2	3	1	0	0	0	0	0	5
12	Thompson, Sydney		0-0	0-0	0-0	0	0	0	1	0	0	0	0	0	3
13	Mitchell, Jayden		0-0	0-0	0-0	0	0	0	0	0	0	0	0	0	2
30	Howard, Austin		2-2	0-0	0-0	0	0	0	1	4	0	0	0	0	3
	Team					0	0	0							
	Totals		5-10	0-3	1-1	3	4	7	4	11	2	3	0	0	-
	FG %: 5-10 50.0%														Deadball

3FG %: 0-3 0.0%

FT %: 1-1 100.0

Officials: Matthew Queener, Dwayne Turner, Kip Fletcher Technical fouls: Brentwood-None. Bartlett-None. Attendance:

2024 TSSAA D1-AAAA State Tournament (Quarterfinals)

Score by periods	1st	2nd	3rd	4th	Total
Brentwood	0	11	0	0	11
Bartlett	0	11	0	0	11

Last FG - BRNTWOOD 2nd-01:46, BARTLE~1 2nd-01:23.

Largest lead - BRNTWOOD by 2 2nd-05:33, BARTLE~1 by 7 1st-02:48. BRNTWOOD led for 00:36. BARTLE~1 led for 12:13. Game was tied for 03:11.

Ш Rebounds 0

	In	Off	2nd	Fast	
Points	Paint	T/O	Chance	Break	Bench
BRNTWO	6	3	0	0	0
BARTLE	10	0	5	0	4

Score tied - 5 times.

Lead changed - 2 times.



Official Basketball Box Score -- 3rd Period-Only Brentwood vs Bartlett 3/13/24 11:00AM at Murphy Center (Murfreesboro, TN)



Rebounds

1

Brentwood 14 • 20-13

			Total	3-Ptr		Reb	oun	ds							
##	Player		FG-FGA	FG-FGA	FT-FTA	Off I	Def	Tot	PF	TP	Α	ТО	Blk	Stl	Min
01	Purifoy, Jacob	*	1-1	0-0	0-0	0	1	1	1	2	0	1	0	0	8
02	Cochran, Daniel	*	2-4	0-2	0-0	0	2	2	0	4	2	0	0	0	8
04	McKnight, Hudson	*	0-0	0-0	0-0	0	1	1	0	0	0	0	0	0	8
11	Olopade, Daniel	*	0-0	0-0	0-0	0	0	0	2	0	0	0	0	0	6
24	Cochran, Davis	*	3-3	2-2	0-0	0	2	2	1	8	0	1	1	0	8
20	McCutcheon, Jackson		0-0	0-0	0-0	0	0	0	0	0	0	0	0	0	2
	Team					0	0	0							
	Totals		6-8	2-4	0-0	0	6	6	4	14	2	2	1	0	-
	FG %: 6-8 75.0% 3FG %: 2-4 50.0% FT %: 0-0 0.0%													_	Deadball Rebounds 0

FT %: 0-0 0.0%

Bartlett 9 • 32-4

			Total	3-Ptr		Reb	oun	ds							
##	Player		FG-FGA	FG-FGA	FT-FTA	Off [Def	Tot	PF	TP	Α	ТО	Blk	Stl	Min
02	Neville, Kylan	*	0-3	0-1	0-0	0	1	1	0	0	0	0	0	1	8
03	McIntyre, Dereck	*	0-2	0-2	0-0	0	0	0	0	0	0	0	0	0	8
05	Alston, Christian	*	1-4	0-0	1-2	1	1	2	0	3	0	0	0	0	6
25	King, R'chaun	*	0-0	0-0	2-2	2	0	2	0	2	0	0	0	0	6
35	Shackelford, Jackson	*	1-3	0-1	0-0	1	0	1	0	2	0	0	0	0	4
22	Jones, Dylan		0-0	0-0	2-2	0	0	0	0	2	0	0	0	1	3
30	Howard, Austin		0-0	0-0	0-0	0	0	0	0	0	0	0	0	0	3
	Team					0	0	0							
	Totals		2-12	0-4	5-6	4	2	6	0	9	0	0	0	2	-
	FG %: 2-12 16.7%													[Deadball

FG %: 2-12 16.7% 3FG %: 0-4 0.0% FT %: 5-6 83.3%

Officials: Matthew Queener, Dwayne Turner, Kip Fletcher Technical fouls: Brentwood-None. Bartlett-None. Attendance:

2024 TSSAA D1-AAAA State To	urnament (Quarterfinals)
-----------------------------	--------------------------

Score by periods	1st	2nd	3rd	4th	Total
Brentwood	0	0	14	0	14
Bartlett	0	0	9	0	9

	In	Off	2nd	Fast	
Points	Paint	T/O	Chance	Break	Bench
BRNTWO	8	0	0	0	0
BARTLE	4	4	3	0	2

Last FG - BRNTWOOD 3rd-00:12, BARTLE~1 3rd-04:03.

Largest lead - BRNTWOOD by 2 2nd-05:33, BARTLE~1 by 7 1st-02:48. BRNTWOOD led for 08:12. BARTLE~1 led for -1:-50. Game was tied for 01:38. Score tied - 2 times. Lead changed - 1 time.



Official Basketball Box Score -- 4th Period-Only Brentwood vs Bartlett 3/13/24 11:00AM at Murphy Center (Murfreesboro, TN)



Brentwood 10 • 20-13

			Total	3-Ptr		Reb	oun	ds							
##	Player		FG-FGA	FG-FGA	FT-FTA	Off [Def	Tot	PF	ΤP	Α	ТО	Blk	Stl	Min
01	Purifoy, Jacob	*	0-1	0-0	0-0	0	0	0	1	0	0	0	0	1	8
02	Cochran, Daniel	*	0-1	0-1	2-4	0	0	0	3	2	0	3	0	0	8
04	McKnight, Hudson	*	1-1	1-1	0-0	0	0	0	3	3	1	1	0	1	8
11	Olopade, Daniel	*	0-0	0-0	0-0	0	0	0	1	0	0	1	0	0	1
24	Cochran, Davis	*	1-1	0-0	0-0	1	0	1	1	2	0	1	1	0	8
20	McCutcheon, Jackson		1-2	1-2	0-0	0	1	1	1	3	1	0	0	0	6
	Team					0	0	0							
	Totals		3-6	2-4	2-4	1	1	2	10	10	2	6	1	2	-
	FG %: 3-6 50.0% 3FG %: 2-4 50.0% FT %: 2-4 50.0%														Deadball ebounds 1

Bartlett 18 • 32-4

			Total	3-Ptr		Reb	oun	ds							
##	Player		FG-FGA	FG-FGA	FT-FTA	Off I	Def	Tot	PF	TP	Α	ТО	Blk	Stl	Min
02	Neville, Kylan	*	0-1	0-0	1-2	0	0	0	0	1	0	0	0	0	8
03	McIntyre, Dereck	*	1-3	1-3	3-4	1	0	1	0	6	0	0	0	0	6
05	Alston, Christian	*	2-4	0-0	1-3	3	2	5	2	5	0	2	0	2	8
25	King, R'chaun	*	0-0	0-0	2-2	0	0	0	2	2	1	0	0	0	8
35	Shackelford, Jackson	*	0-0	0-0	4-4	1	0	1	0	4	0	1	0	0	8
13	Mitchell, Jayden		0-0	0-0	0-0	0	0	0	1	0	0	0	0	0	1
	Team					0	1	1							
	Totals		3-8	1-3	11-15	5	3	8	5	18	1	3	0	2	-
	FG %: 3-8 37.5% 3FG %: 1-3 33.3% FT %: 11-15 73.3%													_	Deadball ebounds 3

Officials: Matthew Queener, Dwayne Turner, Kip Fletcher Technical fouls: Brentwood-None. Bartlett-None. Attendance:

2024 TSSAA D1-AAAA State Tournament (Quarterfinals)

Score by periods	1st	2nd	3rd	4th	Total		In	Off	2nd	Fast	
Brentwood	0	0	0	10	10	Points	Paint	T/0	Chance	Break	Bench
Bartlett	0	0	0	18	18	BRNTWO BARTLE	4	3 11	0 4	3 0	3 0

Last FG - BRNTWOOD 4th-00:26, BARTLE~1 4th-03:29. Largest lead - BRNTWOOD by 2 2nd-05:33, BARTLE~1 by 8 4th-01:13. BRNTWOOD led for -6:-16. BARTLE~1 led for 05:29. Game was tied for 00:47. Score tied - 1 time. Lead changed - 1 time.



Official Basketball Box Score -- Game Totals -- Final Statistics Bartlett vs Cookeville 3/15/24 9:30AM at Murphy Center (Murfreesboro, TN)



Bartlett 39 • 32-5

			Total	3-Ptr		Reb	oun	ds							
##	Player		FG-FGA	FG-FGA	FT-FTA	Off I	Def	Tot	PF	TP	А	ТО	Blk	Stl	Min
02	Neville, Kylan	*	1-5	0-2	2-3	4	1	5	3	4	1	0	0	1	32
03	McIntyre, Dereck	*	0-7	0-5	0-0	0	1	1	2	0	0	0	0	1	26
05	Alston, Christian	*	7-14	1-3	5-8	4	1	5	3	20	0	3	0	1	23
25	King, R'chaun	*	3-6	0-0	0-0	5	2	7	4	6	0	4	0	0	19
35	Shackelford, Jackson	*	0-1	0-0	0-0	0	1	1	0	0	1	1	0	0	21
04	Johnson, Bryson		0-0	0-0	0-0	0	1	1	2	0	0	0	0	0	5
12	Thompson, Sydney		0-0	0-0	0-0	0	0	0	0	0	0	0	0	0	0+
14	Perry, Axton		1-2	0-0	0-0	3	3	6	0	2	1	0	0	0	9
22	Jones, Dylan		2-5	1-3	0-0	1	1	2	0	5	0	1	0	0	14
30	Howard, Austin		1-2	0-0	0-0	0	1	1	1	2	0	1	0	1	11
	Team					0	0	0							
	Totals		15-42	2-13	7-11	17	12	29	15	39	3	10	0	4	160
1st	- FG %: 6-15 40.0% 2nd: 3FG %: 0-4 0.0% FT %: 4-5 80.0%	5-14 1-5 1-2	35.7% 20.0% 50.0%	3rd: 1-6 0-2 2-2	16.7% 0.0% 100.0%	4th:	3-7 1-2 0-2	50	2.9% 0.0% 0.0%	Game	: 15- 2-1 7-1	13	35.7% 15.4% 63.6%	R	Deadball ebounds 2

Cookeville 41 • 32-3

			Total	3-Ptr		Reb	oun	ds							
##	Player		FG-FGA	FG-FGA	FT-FTA	Off I	Def	Tot	PF	TP	Α	ТО	Blk	Stl	Min
00	Heard, Jalen	*	1-4	0-2	2-2	0	0	0	3	4	0	4	0	1	17
01	Ayers, Colin	*	3-7	0-0	3-6	1	4	5	3	9	3	2	0	3	31
05	Heard, Josh	*	5-6	4-5	4-4	0	2	2	3	18	1	2	0	0	24
10	Oakley, Jack	*	2-3	2-3	0-0	0	0	0	0	6	0	0	0	0	27
11	Reeves, Bennett	*	0-0	0-0	0-2	0	2	2	4	0	1	0	0	0	20
03	Owens, Joseph		1-2	0-0	0-0	1	2	3	0	2	1	0	0	1	16
12	Davis, Jaren		1-3	0-2	0-0	0	0	0	1	2	0	1	0	0	25
	Team					0	2	2							
	Totals		13-25	6-12	9-14	2	12	14	14	41	6	9	0	5	160
1st	- FG %: 5-10 50.0% 3FG %: 3-5 60.0% FT %: 2-2 100.0%	2nd: 2-6 0-3 0-2	33.3% 0.0% 0.0%	3rd: 3-4 2-2 3-4	75.0% 100.0% 75.0%	4th:	3-5 1-2 4-6	5	0.0% 0.0% 6.7%	Game	: 13- 6- 9-	12 !	52.0% 50.0% 64.3%		Deadball ebounds 3

Officials: Kyle Barnes, Dewayne Simpson, Kip Fletcher Technical fouls: Bartlett-None. Cookeville-None. Attendance:

Score by periods	1st	2nd	3rd	4th	Total
Bartlett	16	12	4	7	39
Cookeville	15	4	11	11	41

	In	Off	2nd	Fast	
Points	Paint	T/O	Chance	Break	Bench
BARTLET	22	12	19	2	9
COOKEV	6	11	0	4	4

Last FG - BARTLETT 4th-00:44, COOKEV~1 4th-00:05. Largest lead - BARTLETT by 11 3rd-07:46, COOKEV~1 by 4 1st-05:38. BARTLETT led for 20:20. COOKEV~1 led for 10:46. Game was tied for 00:52.

Score tied - 3 times.

Lead changed - 4 times.



Bartlett vs Cookeville 3/15/24 9:30AM at Murphy Center (Murfreesboro, TN) 1st PERIOD Play-by-Play (Page 1)



HOME TEAM: Cookeville	Time	Score	Mardin	VISITORS: Bartlett
		all won by		
GOOD! 3 PTR by Heard, Josh	07:39	3-0	Н 3	
ASSIST by Ayers, Colin	07:39			
	07:11	3-2	H 1	GOOD! JUMPER by King, R'chaun [PNT]
GOOD! LAYUP by Heard, Jalen [FB/PNT]	07:02	5-2	Н3	
·····	06:39			MISSED JUMPER by Neville, Kylan
	06:39			REBOUND (OFF) by Neville, Kylan
REBOUND (DEF) by Reeves, Bennett	06:34			MISSED 3 PTR by Alston, Christian
MISSED JUMPER by Ayers, Colin	06:26			REBOUND (DEF) by Neville, Kylan
	06:01	5-4	H 1	GOOD! JUMPER by Alston, Christian
	05:43	01		FOUL by King, R'chaun (P1T1)
GOOD! 3 PTR by Oakley, Jack	05:38	8-4	H 4	
ASSIST by Heard, Josh	05:38	01		
	05:18			MISSED 3 PTR by McIntyre, Dereck
	05:18			REBOUND (OFF) by King, R'chaun
	05:06	8-6	H 2	GOOD! LAYUP by Alston, Christian [PNT]
GOOD! FT SHOT by Heard, Jalen	03.00	9-6	H 3	FOUL by King, R'chaun (P2T2)
GOOD! FT SHOT by Heard, Jalen		10-6	H 4	TOOL by King, K chadn (F2T2)
REBOUND (DEF) by Ayers, Colin	04:48	10-0	114	MISSED JUMPER by Shackelford, Jackson
	04:22			WISSED JUWFER BY SHACKEIIULU, JACKSON
MISSED LAYUP by Ayers, Colin	04:13			
REBOUND (OFF) by Ayers, Colin	04:13			DEPOLIND (DEE) by Malatura Darack
MISSED LAYUP by Ayers, Colin	04:11			REBOUND (DEF) by McIntyre, Dereck FOUL by Alston, Christian (P1T3)
	04:02			
	04:02			TURNOVR by Alston, Christian
SUB IN : Davis, Jaren	04:02			
SUB IN : Owens, Joseph	04:02			
SUB OUT: Reeves, Bennett	04:02			
SUB OUT: Oakley, Jack	04:02			
TURNOVR by Heard, Jalen	03:51			
	03:49	10.0		STEAL by Alston, Christian
	03:46	10-8	H 2	GOOD! LAYUP by Alston, Christian [FB/PNT]
GOOD! JUMPER by Davis, Jaren [FB/PNT]	03:36	12-8	Η4	
REBOUND (DEF) by Owens, Joseph	03:21			MISSED 3 PTR by McIntyre, Dereck
TURNOVR by Heard, Jalen	03:11			
	03:08			STEAL by McIntyre, Dereck
	03:06			MISSED LAYUP by McIntyre, Dereck
	03:06			REBOUND (OFF) by King, R'chaun
FOUL by Heard, Josh (P1T1)	03:00	12-9	Н3	GOOD! FT SHOT by Neville, Kylan
REBOUND (DEF) by (TEAM)	03:00			MISSED FT SHOT by Neville, Kylan
SUB IN : Reeves, Bennett	03:00			SUB IN : Johnson, Bryson
SUB OUT: Heard, Jalen	03:00			SUB OUT: King, R'chaun
FOUL by Davis, Jaren (P1T2)	02:46			
TURNOVR by Davis, Jaren	02:46			
	02:04			MISSED LAYUP by Alston, Christian
	02:04			REBOUND (OFF) by Alston, Christian
FOUL by Ayers, Colin (P1T3)	02:04	12-10	H 2	GOOD! FT SHOT by Alston, Christian
	02:04	12-11	H 1	GOOD! FT SHOT by Alston, Christian
GOOD! 3 PTR by Heard, Josh	01:39	15-11	Η4	
ASSIST by Ayers, Colin	01:39			
	01:14			MISSED 3 PTR by Neville, Kylan
	01:14			REBOUND (OFF) by Alston, Christian
	01:09	15-13	H 2	GOOD! LAYUP by Alston, Christian [PNT]
	00:56			FOUL by Alston, Christian (P2T4)
SUB IN : Oakley, Jack	00:56			SUB IN : Howard, Austin
SUB IN : Heard, Jalen	00:56			SUB OUT: Alston, Christian
SUB OUT: Heard, Josh	00:56			
SUB OUT: Ayers, Colin	00:56			
MISSED 3 PTR by Heard, Jalen	00:40			REBOUND (DEF) by Johnson, Bryson
	00:08			MISSED JUMPER by Neville, Kylan
	00:08			REBOUND (OFF) by Neville, Kylan
	20.00			



Bartlett vs Cookeville 3/15/24 9:30AM at Murphy Center (Murfreesboro, TN) 1st PERIOD Play-by-Play (Page 2)



HOME TEAM: Cookeville	Time	Score	Margin	VISITORS: Bartlett
	00:04	15-15	T 1	GOOD! LAYUP by Neville, Kylan [PNT]
FOUL by Heard, Jalen (P1T4)	00:04	15-16	V 1	GOOD! FT SHOT by Neville, Kylan
	00:04			SUB IN : Perry, Axton
	00:04			SUB IN : Thompson, Sydney
	00:04			SUB OUT: Neville, Kylan
	00:04			SUB OUT: Shackelford, Jackson
MISSED 3 PTR by Heard, Jalen	00:01			
REBOUND (OFF) by (DEADBALL)	00:00			

Bartlett 16, Cookeville 15

	In	Off	2nd	Fast		
1st period-only	Paint	T/O	Chance	Break	Bench	
Bartlett	10	5	10	2	0	Score tied - 1 time.
Cookeville	4	0	0	4	2	Lead changed - 1 time.



Bartlett vs Cookeville 3/15/24 9:30AM at Murphy Center (Murfreesboro, TN) 2nd PERIOD Play-by-Play (Page 1)



HOME TEAM: Cookeville	Time	Score	Margin	VISITORS: Bartlett
SUB IN : Davis, Jaren	08:00			SUB IN : Howard, Austin
SUB IN : Owens, Joseph	08:00			SUB IN : Perry, Axton
SUB OUT: Reeves, Bennett	08:00			SUB OUT: Alston, Christian
SUB OUT: Ayers, Colin	08:00			SUB OUT: Shackelford, Jackson
	07:51			SUB IN : Jones, Dylan
	07:51			SUB OUT: Howard, Austin
		sion goes	to Bartle	tt
FOUL by Heard, Josh (P2T5)	07:43			
SUB IN : Ayers, Colin	07:43			
SUB OUT: Heard, Josh	07:43			
	07:17			MISSED JUMPER by Perry, Axton
	07:17			REBOUND (OFF) by King, R'chaun
REBOUND (DEF) by (TEAM)	07:13			MISSED LAYUP by King, R'chaun
TURNOVR by Heard, Jalen	07:06			
SUB IN : Reeves, Bennett	07:06			
SUB OUT: Owens, Joseph	07:06			
	06:54			MISSED 3 PTR by Jones, Dylan
	06:54			REBOUND (OFF) by Perry, Axton
	06:50			MISSED 3 PTR by McIntyre, Dereck
	06:50			REBOUND (OFF) by Jones, Dylan
	06:46			MISSED JUMPER by Jones, Dylan
	06:46			REBOUND (OFF) by Perry, Axton
	06:43	15-18	V 3	GOOD! TIP-IN by Perry, Axton [PNT]
MISSED 3 PTR by Oakley, Jack	06:31			REBOUND (DEF) by Jones, Dylan
STEAL by Heard, Jalen	06:09			TURNOVR by Jones, Dylan
GOOD! JUMPER by Ayers, Colin	05:48	17-18	V 1	
	05:34	17-20	V 3	GOOD! DUNK by Jones, Dylan [PNT]
	05:34	17 20		ASSIST by Perry, Axton
MISSED LAYUP by Heard, Jalen	05:12			REBOUND (DEF) by Perry, Axton
	05:01			MISSED 3 PTR by Neville, Kylan
	05:01			REBOUND (OFF) by Perry, Axton
REBOUND (DEF) by Reeves, Bennett	04:53			MISSED LAYUP by McIntyre, Dereck
SUB IN : Owens, Joseph	04:33			SUB IN : Shackelford, Jackson
SUB OUT: Heard, Jalen	04:49			SUB IN : Alston, Christian
	04:49			SUB OUT: McIntyre, Dereck
	04:49			SUB OUT: Perry, Axton
MISSED FT SHOT by Reeves, Bennett	04:49			FOUL by Neville, Kylan (P1T5)
REBOUND (OFF) by (DEADBALL)				FOUL by Nevine, Kylan (FTTS)
MISSED FT SHOT by Reeves, Bennett	04:35			DEPOLIND (DEE) by King Dichoup
WISSED FT SHOT by Reeves, Bennett	04:35			REBOUND (DEF) by King, R'chaun
	04:23			MISSED LAYUP by King, R'chaun
	04:23	17 00	VE	REBOUND (OFF) by King, R'chaun
MICCED 2 DTD by Davia Jaran	04:19	17-22	V 5	GOOD! LAYUP by King, R'chaun [PNT]
MISSED 3 PTR by Davis, Jaren	03:53			REBOUND (DEF) by Alston, Christian
FOUL by Reeves, Bennett (P1T6)	03:43			
TIMEOUT TEAM	03:34			
SUB IN : Heard, Jalen	03:34			SUB IN : Howard, Austin
SUB IN : Heard, Josh	03:34			SUB OUT: King, R'chaun
SUB OUT: Owens, Joseph	03:34			
SUB OUT: Reeves, Bennett	03:34			
	03:31	17-24	V 7	GOOD! LAYUP by Howard, Austin [PNT]
	03:31			ASSIST by Neville, Kylan
TURNOVR by Heard, Josh	03:09			STEAL by Howard, Austin
	02:54	17-27	V 10	GOOD! 3 PTR by Jones, Dylan
	02:54			ASSIST by Shackelford, Jackson
MISSED 3 PTR by Davis, Jaren	02:30			REBOUND (DEF) by Howard, Austin
FOUL by Heard, Jalen (P2T7)	02:29			
SUB IN : Owens, Joseph	02:29			SUB IN : McIntyre, Dereck
SUB OUT: Heard, Jalen	02:29			SUB OUT: Alston, Christian
SUB IN : Heard, Jalen	02:28			
SUB OUT: Heard, Josh	02:28			



Bartlett vs Cookeville 3/15/24 9:30AM at Murphy Center (Murfreesboro, TN) 2nd PERIOD Play-by-Play (Page 2)



Time	Score	Margin	VISITORS: Bartlett
02:05			
02:05			
02:00			TURNOVR by Howard, Austin
01:45	19-27	V 8	
00:06			MISSED 3 PTR by McIntyre, Dereck
00:06			REBOUND (OFF) by Neville, Kylan
00:03			MISSED FT SHOT by Alston, Christian
00:03			REBOUND (OFF) by (DEADBALL)
00:03	19-28	V 9	GOOD! FT SHOT by Alston, Christian
00:03			SUB IN : Perry, Axton
00:03			SUB IN : Johnson, Bryson
00:03			SUB IN : Alston, Christian
00:03			SUB OUT: Neville, Kylan
00:03			SUB OUT: Shackelford, Jackson
	02:05 02:05 02:00 01:45 00:06 00:03 00:03 00:03 00:03 00:03 00:03 00:03	02:05 02:05 02:00 01:45 19-27 00:06 00:03 00:03 00:03 00:03 19-28 00:03 00:03 00:03 00:03	02:05 02:05 02:00 01:45 19-27 V 8 00:06 00:03 00:03 00:03 19-28 V 9 00:03 00:03 00:03 00:03 00:03 00:03 00:03

Bartlett 28, Cookeville 19

	In	Off	2nd	Fast		
2nd period-only	Paint	T/O	Chance	Break	Bench	
Bartlett	8	5	5	0	9	Score tied - 0 times.
Cookeville	0	4	0	0	0	Lead changed - 0 times.



Bartlett vs Cookeville 3/15/24 9:30AM at Murphy Center (Murfreesboro, TN) 3rd PERIOD Play-by-Play (Page 1)



HOME TEAM: Cookeville	Time	Score	Margin	VISITORS: Bartlett
	Posses	sion goes	to Bartle	tt
FOUL by Reeves, Bennett (P3T1)	07:46	19-29	V 10	GOOD! FT SHOT by Alston, Christian
	07:46	19-30	V 11	GOOD! FT SHOT by Alston, Christian
GOOD! FT SHOT by Ayers, Colin	07:30	20-30	V 10	FOUL by Neville, Kylan (P2T1)
GOOD! FT SHOT by Ayers, Colin	07:30	21-30	V 9	
	07:07			TURNOVR by Shackelford, Jackson
GOOD! JUMPER by Ayers, Colin	06:44	23-30	V 7	-
	06:17			FOUL by Alston, Christian (P3T2)
	06:17			TURNOVR by Alston, Christian
TURNOVR by Heard, Josh	06:04			
	05:40			FOUL by King, R'chaun (P3T3)
	05:40			TURNOVR by King, R'chaun
	05:40			SUB IN : Jones, Dylan
	05:40			SUB OUT: Alston, Christian
MISSED LAYUP by Ayers, Colin	05:26			REBOUND (DEF) by King, R'chaun
	04:44			FOUL by King, R'chaun (P4T4)
	04:44			TURNOVR by King, R'chaun
SUB IN : Davis, Jaren	04:44			SUB IN : Howard, Austin
SUB OUT: Heard, Jalen	04:44			SUB OUT: King, R'chaun
GOOD! 3 PTR by Oakley, Jack	04:27	26-30	V 4	
ASSIST by Reeves, Bennett	04:27			
REBOUND (DEF) by Ayers, Colin	03:52			MISSED JUMPER by Howard, Austin
GOOD! FT SHOT by Ayers, Colin	03:39	27-30	V 3	FOUL by Neville, Kylan (P3T5)
MISSED FT SHOT by Ayers, Colin	03:39			REBOUND (DEF) by Perry, Axton
5 5	03:39			SUB IN : Perry, Axton
	03:39			SUB IN : Alston, Christian
	03:39			SUB OUT: McIntyre, Dereck
	03:39			SUB OUT: Shackelford, Jackson
FOUL by Reeves, Bennett (P4T2)	03:12			
SUB IN : Owens, Joseph	03:12			
SUB OUT: Reeves, Bennett	03:12			
	01:50			MISSED 3 PTR by Jones, Dylan
	01:50			REBOUND (OFF) by Alston, Christian
	01:47			MISSED LAYUP by Alston, Christian
	01:47			REBOUND (OFF) by Alston, Christian
	01:45	27-32	V 5	GOOD! LAYUP by Alston, Christian [PNT]
GOOD! 3 PTR by Heard, Josh	01:22	30-32	V 2	
-	01:14			MISSED JUMPER by Alston, Christian
	01:14			REBOUND (OFF) by Neville, Kylan
REBOUND (DEF) by Owens, Joseph	00:05			MISSED 3 PTR by Alston, Christian
				, ,

Bartlett 32, Cookeville 30

	In	Off	2nd	Fast		
3rd period-only	Paint	T/O	Chance	Break	Bench	
Bartlett	2	0	2	0	0	Score tied - 0 times.
Cookeville	0	5	0	0	0	Lead changed - 0 times.



Bartlett vs Cookeville 3/15/24 9:30AM at Murphy Center (Murfreesboro, TN) 4th PERIOD Play-by-Play (Page 1)



HOME TEAM: Cookeville SUB IN : Owens, Joseph SUB IN : Davis, Jaren SUB OUT: Reeves, Bennett SUB OUT: Heard, Jalen MISSED 3 PTR by Heard, Josh REBOUND (OFF) by Owens, Joseph MISSED LAYUP by Owens, Joseph REBOUND (DEF) by Ayers, Colin FOUL by Ayers, Colin (P2T3) TURNOVR by Ayers, Colin GOOD! 3 PTR by Heard, Josh ASSIST by Owens, Joseph TIMEOUT 30sec	Time 08:00 08:00 08:00 <i>Possess</i> 07:51 07:46 06:41 06:35 06:35 06:35 06:13 05:52 05:52 05:48 05:48	Score fon goes to 30-34 33-34		VISITORS: Bartlett SUB IN : Perry, Axton SUB OUT: Shackelford, Jackson ////////////////////////////////////
SUB IN : Davis, Jaren SUB OUT: Reeves, Bennett SUB OUT: Heard, Jalen MISSED 3 PTR by Heard, Josh REBOUND (OFF) by Owens, Joseph MISSED LAYUP by Owens, Joseph REBOUND (DEF) by Ayers, Colin FOUL by Ayers, Colin (P2T3) TURNOVR by Ayers, Colin GOOD! 3 PTR by Heard, Josh ASSIST by Owens, Joseph TIMEOUT 30sec	08:00 08:00 08:00 <i>Possess</i> , 07:51 07:46 06:41 06:35 06:35 06:35 06:13 05:52 05:52 05:48	30-34	V 4	SUB OUT: Shackelford, Jackson /////e REBOUND (DEF) by Perry, Axton
SUB OUT: Reeves, Bennett SUB OUT: Heard, Jalen MISSED 3 PTR by Heard, Josh REBOUND (OFF) by Owens, Joseph MISSED LAYUP by Owens, Joseph REBOUND (DEF) by Ayers, Colin FOUL by Ayers, Colin (P2T3) TURNOVR by Ayers, Colin GOOD! 3 PTR by Heard, Josh ASSIST by Owens, Joseph TIMEOUT 30sec	08:00 08:00 <i>Possess</i> 07:51 07:46 06:41 06:35 06:35 06:35 06:13 05:52 05:52 05:48	30-34	V 4	Alle REBOUND (DEF) by Perry, Axton
SUB OUT: Heard, Jalen MISSED 3 PTR by Heard, Josh REBOUND (OFF) by Owens, Joseph MISSED LAYUP by Owens, Joseph REBOUND (DEF) by Ayers, Colin FOUL by Ayers, Colin (P2T3) TURNOVR by Ayers, Colin GOOD! 3 PTR by Heard, Josh ASSIST by Owens, Joseph TIMEOUT 30sec	08:00 Possessi 07:51 07:46 06:41 06:35 06:35 06:13 05:52 05:52 05:48	30-34	V 4	REBOUND (DEF) by Perry, Axton
MISSED 3 PTR by Heard, Josh REBOUND (OFF) by Owens, Joseph MISSED LAYUP by Owens, Joseph REBOUND (DEF) by Ayers, Colin FOUL by Ayers, Colin (P2T3) TURNOVR by Ayers, Colin GOOD! 3 PTR by Heard, Josh ASSIST by Owens, Joseph TIMEOUT 30sec	Possessi 07:51 07:51 07:46 06:41 06:35 06:13 05:52 05:52 05:48	30-34	V 4	REBOUND (DEF) by Perry, Axton
REBOUND (OFF) by Owens, Joseph MISSED LAYUP by Owens, Joseph REBOUND (DEF) by Ayers, Colin FOUL by Ayers, Colin (P2T3) TURNOVR by Ayers, Colin GOOD! 3 PTR by Heard, Josh ASSIST by Owens, Joseph TIMEOUT 30sec	07:51 07:51 07:46 06:41 06:35 06:35 06:13 05:52 05:52 05:52	30-34	V 4	REBOUND (DEF) by Perry, Axton
REBOUND (OFF) by Owens, Joseph MISSED LAYUP by Owens, Joseph REBOUND (DEF) by Ayers, Colin FOUL by Ayers, Colin (P2T3) TURNOVR by Ayers, Colin GOOD! 3 PTR by Heard, Josh ASSIST by Owens, Joseph TIMEOUT 30sec	07:51 07:46 06:41 06:35 06:35 06:13 05:52 05:52 05:52			
MISSED LAYUP by Owens, Joseph REBOUND (DEF) by Ayers, Colin FOUL by Ayers, Colin (P2T3) TURNOVR by Ayers, Colin GOOD! 3 PTR by Heard, Josh ASSIST by Owens, Joseph TIMEOUT 30sec	07:46 06:41 06:35 06:35 06:13 05:52 05:52 05:52			
REBOUND (DEF) by Ayers, Colin FOUL by Ayers, Colin (P2T3) TURNOVR by Ayers, Colin GOOD! 3 PTR by Heard, Josh ASSIST by Owens, Joseph TIMEOUT 30sec	06: 41 06: 35 06: 35 06: 13 05: 52 05: 52 05: 48			
FOUL by Ayers, Colin (P2T3) TURNOVR by Ayers, Colin GOOD! 3 PTR by Heard, Josh ASSIST by Owens, Joseph TIMEOUT 30sec	06:35 06:35 06:13 05:52 05:52 05:48			Whoeld solar Erroy King, Rendan
TURNOVR by Ayers, Colin GOOD! 3 PTR by Heard, Josh ASSIST by Owens, Joseph TIMEOUT 30sec	06:35 06:13 05:52 05:52 05:48			
GOOD! 3 PTR by Heard, Josh ASSIST by Owens, Joseph TIMEOUT 30sec	06:13 05:52 05:52 05:48			
ASSIST by Owens, Joseph TIMEOUT 30sec	05:52 05:52 05:48			GOOD! JUMPER by Alston, Christian
ASSIST by Owens, Joseph TIMEOUT 30sec	05:52 05:48	55 54		GOOD! JOINI ER BY MISTON, ON ISTIAN
TIMEOUT 30sec	05:48		VI	
	05.40			SUB IN : Shackelford, Jackson
	05:48			SUB OUT: Perry, Axton
	05:28			TURNOVR by Alston, Christian
SIFAL DV AVERS COUD	05:28			ronnovit by histori, offisitari
STEAL by Ayers, Colin FOUL by Ayers, Colin (P3T4)	05:27			
TURNOVR by Ayers, Colin	05:26			
SUB IN : Heard, Jalen	05:26			
SUB OUT: Owens, Joseph	05:20			
SUB OUT: Owens, Joseph	05:20			TURNOVR by King, R'chaun
STEAL by Avera Calin				TURNOVR by KING, R CHAUN
STEAL by Ayers, Colin	05:04	25.24	11.1	
GOOD! JUMPER by Heard, Josh	04:39	35-34	H 1	MISSED FT SHOT by Alston, Christian
FOUL by Heard, Josh (P3T5)	04:25			
REPOUND (REF) by Lloard Joch	04:25			REBOUND (OFF) by (DEADBALL)
REBOUND (DEF) by Heard, Josh	04:25			MISSED FT SHOT by Alston, Christian
MISSED FT SHOT by Ayers, Colin	04:11			FOUL by McIntyre, Dereck (P1T6)
REBOUND (OFF) by (DEADBALL)	04:11			DEPOLIND (DEE) by Shackalford Jackson
MISSED FT SHOT by Ayers, Colin	04:11			REBOUND (DEF) by Shackelford, Jackson MISSED JUMPER by Alston, Christian
	03:45			
	03:45 03:41	35-36	V 1	REBOUND (OFF) by King, R'chaun
		30-30	VI	GOOD! LAYUP by King, R'chaun [PNT]
	03:40 03:40			TIMEOUT 30sec
				SUB IN : Howard, Austin
	03:40 03:40			SUB IN : Johnson, Bryson
				SUB OUT: King, R'chaun
	03:40			SUB OUT: Shackelford, Jackson
COODLET SHOT by Heard Josh	03:23	26 26	тο	FOUL by Johnson, Bryson (P1T7)
GOOD! FT SHOT by Heard, Josh	02:46	36-36	T 2	FOUL by Johnson, Bryson (P2T8)
GOOD! FT SHOT by Heard, Josh	02:46	37-36	H 1	
SUB IN : Reeves, Bennett	02:46			SUB IN : Shackelford, Jackson
SUB OUT: Oakley, Jack	02:46			SUB IN : King, R'chaun
	02:46			SUB OUT: Howard, Austin
	02:46			SUB OUT: Johnson, Bryson
REBOUND (DEF) by Ayers, Colin	02:31			MISSED 3 PTR by McIntyre, Dereck
TIMEOUT TEAM	02:14			
SUB IN : Oakley, Jack	02:14			SUB IN : Johnson, Bryson
SUB OUT: Reeves, Bennett	02:14			SUB IN : Howard, Austin
	02:14			SUB OUT: Shackelford, Jackson
	02:14			SUB OUT: King, R'chaun
	02:12			FOUL by McIntyre, Dereck (P2T9)
TURNOVR by Heard, Jalen	01:56			STEAL by Neville, Kylan
SUB IN : Reeves, Bennett	01:56			SUB IN : King, R'chaun
SUB OUT: Oakley, Jack	01:56			SUB IN : Shackelford, Jackson
	01:56			SUB OUT: Johnson, Bryson
	01:56			SUB OUT: Howard, Austin
	01:17			MISSED JUMPER by Alston, Christian



Bartlett vs Cookeville 3/15/24 9:30AM at Murphy Center (Murfreesboro, TN) 4th PERIOD Play-by-Play (Page 2)



HOME TEAM: Cookeville	Time	Score	Margin	VISITORS: Bartlett
REBOUND (DEF) by Heard, Josh	01:17			
TIMEOUT 30sec	01:04			
SUB IN : Oakley, Jack	01:04			SUB IN : Johnson, Bryson
SUB IN : Owens, Joseph	01:04			SUB IN : Howard, Austin
SUB OUT: Heard, Jalen	01:04			SUB OUT: King, R'chaun
SUB OUT: Reeves, Bennett	01:04			SUB OUT: Shackelford, Jackson
GOOD! FT SHOT by Heard, Josh	00:56	38-36	H 2	FOUL by Howard, Austin (P1T10)
GOOD! FT SHOT by Heard, Josh	00:56	39-36	Н3	
SUB IN : Reeves, Bennett	00:56			SUB IN : King, R'chaun
SUB OUT: Oakley, Jack	00:56			SUB IN : Shackelford, Jackson
	00:56			SUB OUT: Johnson, Bryson
	00:56			SUB OUT: Howard, Austin
	00:44	39-39	Т З	GOOD! 3 PTR by Alston, Christian
TIMEOUT TEAM	00:13			
SUB IN : Oakley, Jack	00:13			SUB IN : Johnson, Bryson
SUB OUT: Reeves, Bennett	00:13			SUB OUT: Shackelford, Jackson
GOOD! LAYUP by Owens, Joseph [PNT]	00:05	41-39	H 2	
ASSIST by Ayers, Colin	00:05			
	00:03			TIMEOUT TEAM
SUB IN : Reeves, Bennett	00:03			SUB IN : Shackelford, Jackson
SUB OUT: Oakley, Jack	00:03			SUB OUT: Johnson, Bryson
	00:02			TIMEOUT TEAM
STEAL by Ayers, Colin	00:01			TURNOVR by King, R'chaun

Cookeville 41, Bartlett 39

	In	Off	2nd	Fast		
4th period-only	Paint	T/O	Chance	Break	Bench	
Bartlett	2	2	2	0	0	Score tied - 2 times.
Cookeville	2	2	0	0	2	Lead changed - 3 times.



Official Basketball Box Score -- 1st Period-Only Bartlett vs Cookeville 3/15/24 9:30AM at Murphy Center (Murfreesboro, TN)



Bartlett 16 • 32-5

		Total	3-Ptr		Reb	oun	ds							
Player		FG-FGA	FG-FGA	FT-FTA	Off	Def	Tot	PF	TP	А	ТО	Blk	Stl	Min
Neville, Kylan	*	1-4	0-1	2-3	2	1	3	0	4	0	0	0	0	7
McIntyre, Dereck	*	0-3	0-2	0-0	0	1	1	0	0	0	0	0	1	8
Alston, Christian	*	4-6	0-1	2-2	2	0	2	2	10	0	1	0	1	7
King, R'chaun	*	1-1	0-0	0-0		0				0	0	0	0	5
Shackelford, Jackson	*	0-1			0							0	0	7
Johnson, Bryson		0-0	0-0		0	1		0			0	0	0	3
Thompson, Sydney		0-0	0-0	0-0	0	0	0	0	0	0	0	0	0	0+
Perry, Axton		0-0		0-0	0	0		0		0	0	0	0	0+
Howard, Austin		0-0	0-0	0-0	0	0	0	0	0	0	0	0	0	0+
Team					0	0	0							
Totals		6-15	0-4	4-5	6	3	9	4	16	0	1	0	2	-
FG %: 6-15 40.0% 3FG %: 0-4 0.0% FT %: 4-5 80.0%														Deadball ebounds 0
ookeville 15 • 32-3														
		Total	3-Ptr		Reb	oun	ds							
Player		FG-FGA	FG-FGA	FT-FTA	Off	Def	Tot	PF	TP	Α	ΤO	Blk	Stl	Min
Heard, Jalen	*	1-3	0-2	2-2	0	0	0	1	4	0	2	0	0	5
Ayers, Colin	*	0-3	0-0	0-0	1	1	2	1	0	2	0	0	0	7
Heard, Josh	*	2-2	2-2	0-0	0	0	0	1	6	1	0	0	0	7
Oakley, Jack	*	1-1	1-1	0-0	0	0	0	0	3	0	0	0	0	4
Reeves, Bennett		0-0	0-0	0-0	0						0	0		
	Neville, Kylan McIntyre, Dereck Alston, Christian King, R'chaun Shackelford, Jackson Johnson, Bryson Thompson, Sydney Perry, Axton Howard, Austin <u>Team</u> Totals FG %: 6-15 40.0% 3FG %: 0-4 0.0% FT %: 4-5 80.0% Dokeville 15 • 32-3 Player Heard, Jalen Ayers, Colin Heard, Josh Oakley, Jack	Neville, Kylan*McIntyre, Dereck*Alston, Christian*King, R'chaun*Shackelford, Jackson*Johnson, Bryson*Thompson, Sydney*Perry, Axton*Howard, Austin*Team*Totals*FG %:6-1540.0%FT %:4-580.0%Dokeville 15 • 32-3*Player*Heard, Jalen*Ayers, Colin*Heard, Josh*Oakley, Jack*	Player FG-FGA Neville, Kylan * 1-4 McIntyre, Dereck * 0-3 Alston, Christian * 4-6 King, R'chaun * 1-1 Shackelford, Jackson * 0-1 Johnson, Bryson 0-0 0-0 Thompson, Sydney 0-0 0-0 Perry, Axton 0-0 0-0 Howard, Austin 0-0 0-0 Totals 6-15 0.7 FG %: 6-15 40.0% 3FG %: 0-4 SFG %: 0-4 0.0% 56 FT %: 4-5 80.0% 50 50 Dokeville 15 • 32-3 Total 50 50 Player FG-FGA 50.0% 50 Heard, Jalen * 1-3 3 Ayers, Colin * 0-3 50 Heard, Josh * 2-2 3 50	Player FG-FGA FG-FGA Neville, Kylan * 1-4 0-1 McIntyre, Dereck * 0-3 0-2 Alston, Christian * 4-6 0-1 King, R'chaun * 1-1 0-0 Shackelford, Jackson * 0-1 0-0 Johnson, Bryson 0-0 0-0 0-0 Thompson, Sydney 0-0 0-0 0-0 Perry, Axton 0-0 0-0 0-0 Howard, Austin 0-0 0-0 0-0 Totals 6-15 0-4 5 FG %: 6-15 0-4 5 5 Ockeville 15 • 32-3 Total 3-Ptr Player FG-FGA FG-FGA Heard, Jalen * 1-3 0-2 Ayers, Colin * 0-3 0-0 Heard, Josh * 2-2 2-2 Oakley, Jack * 1-1 1-1	Player FG-FGA FG-FGA FT-FTA Neville, Kylan * 1-4 0-1 2-3 McIntyre, Dereck * 0-3 0-2 0-0 Alston, Christian * 4-6 0-1 2-2 King, R'chaun * 1-1 0-0 0-0 Shackelford, Jackson * 0-1 0-0 0-0 Johnson, Bryson 0-0 0-0 0-0 0-0 Thompson, Sydney 0-0 0-0 0-0 0-0 Perry, Axton 0-0 0-0 0-0 0-0 Howard, Austin 0-0 0-0 0-0 0-0 Totals 6-15 0-4 4-5 FG %: 6-15 40.0% 5 5 SG %: 0-4 0.0% 5 5 FG %: 6-15 4.5 5 5 Ockeville 15 • 32-3 Total 3-Ptr 5 Player FG-FGA FG-FGA FT-FTA	PlayerFG-FGAFG-FGAFT-FTAOffNeville, Kylan*1-40-12-32McIntyre, Dereck*0-30-20-00Alston, Christian*4-60-12-22King, R'chaun*1-10-00-02Shackelford, Jackson*0-10-000Johnson, Bryson0-00-00-00Thompson, Sydney0-00-00-00Perry, Axton0-00-00-00Howard, Austin0-00-000Totals6-150-44-56FG %:6-150-44-56FG %:6-150-677Heard, Jalen*1-30-22-2 <t< td=""><td>PlayerFG-FGAFG-FGAFT-FTAOffDefNeville, Kylan*1-40-12-321McIntyre, Dereck*0-30-20-001Alston, Christian*4-60-12-2220King, R'chaun*1-10-00-020Shackelford, Jackson*0-10-00-001Johnson, Bryson0-00-00-001Thompson, Sydney0-00-00-000Perry, Axton0-00-00-000Howard, Austin0-00-00-000Totals6-150-44-563FG %:6-1540.0% FT %:4-580.0%5Dokeville 15 • 32-3Total3-PtrRebounPlayerFG-FGAFG-FGAFT-FTAOffPlayerFG-FGAFG-FGAFT-FTA0Heard, Jalen*1-30-22-200Ayers, Colin*0-30-0000Oakley, Jack*1-11-10-000</td><td>PlayerFG-FGAFG-FGAFT-FTAOffDefTotNeville, Kylan*1-40-12-3213McIntyre, Dereck*0-30-20-0011Alston, Christian*4-60-12-2202King, R'chaun*1-10-00-0202Shackelford, Jackson*0-10-00-0000Johnson, Bryson0-00-00-00000Perry, Axton0-00-00-00000Howard, Austin0-00-00-00000Totals6-150-44-5639FG %:6-1540.0% FT %:4-580.0%55Sockeville 15 • 32-3Total3-PtrReboundsPlayerFG-FGAFT-FTAOffDefTotHeard, Jalen*1-30-22-200Ayers, Colin*0-30-00-000Oakley, Jack*1-11-10-000</td><td>Player FG-FGA FG-FGA FT-FTA Off Def Tot PF Neville, Kylan * 1-4 0-1 2-3 2 1 3 0 McIntyre, Dereck * 0-3 0-2 0-0 0 1 1 0 Alston, Christian * 4-6 0-1 2-2 2 0 2</td><td>Player FG-FGA FG-FGA FT-FTA Off Det Tot PF TP Neville, Kylan * 1-4 0-1 2-3 2 1 3 0 4 McIntyre, Dereck * 0-3 0-2 0-0 0 1 1 0 0 Alston, Christian * 4-6 0-1 2-2 2 0 2 2 2 10 King, R'chaun * 1-1 0-0 0-0 2 0 2 2 2 2 10 Johnson, Bryson 0-0 0-0 0</td><td>Player FG-FGA FG-FGA FT-FTA Off Def Tot PF TP A Neville, Kylan * 1-4 0-1 2-3 2 1 3 0 4 0 McIntyre, Dereck * 0-3 0-2 0-0 0 1 1 0 0 0 Alston, Christian * 4-6 0-1 2-2 2 0 2 2 2 10 0 King, R'chaun * 1-1 0-0 0-0 2 0 2 2 2 0</td><td>Player FG-FGA FG-FGA FT-FTA Off Def Tot PF TP A TO Neville, Kylan * 1-4 0-1 2-3 2 1 3 0 4 0 0 McIntyre, Dereck * 0-3 0-2 0-0 0 1 1 0 <</td><td>Player FG-FGA FG-FGA FT-FTA Off Det TV A TO BIK Neville, Kylan * 1-4 0-1 2-3 2 1 3 0 4 0 0 0 McIntyre, Dereck * 0-3 0-2 0-0 0 1 1 0 <t< td=""><td>Player FG-FGA FG-FGA FT-FTA Off Def Tot PF TP A<to< th=""> BIK Stit Neville, Kylan * 1-4 0-1 2-3 2 1 3 0 4 0 0 0 0 0 0 1 Alston, Christian * 4-6 0-1 2-2 2 0 2 2 0</to<></td></t<></td></t<>	PlayerFG-FGAFG-FGAFT-FTAOffDefNeville, Kylan*1-40-12-321McIntyre, Dereck*0-30-20-001Alston, Christian*4-60-12-2220King, R'chaun*1-10-00-020Shackelford, Jackson*0-10-00-001Johnson, Bryson0-00-00-001Thompson, Sydney0-00-00-000Perry, Axton0-00-00-000Howard, Austin0-00-00-000Totals6-150-44-563FG %:6-1540.0% FT %:4-580.0%5Dokeville 15 • 32-3Total3-PtrRebounPlayerFG-FGAFG-FGAFT-FTAOffPlayerFG-FGAFG-FGAFT-FTA0Heard, Jalen*1-30-22-200Ayers, Colin*0-30-0000Oakley, Jack*1-11-10-000	PlayerFG-FGAFG-FGAFT-FTAOffDefTotNeville, Kylan*1-40-12-3213McIntyre, Dereck*0-30-20-0011Alston, Christian*4-60-12-2202King, R'chaun*1-10-00-0202Shackelford, Jackson*0-10-00-0000Johnson, Bryson0-00-00-00000Perry, Axton0-00-00-00000Howard, Austin0-00-00-00000Totals6-150-44-5639FG %:6-1540.0% FT %:4-580.0%55Sockeville 15 • 32-3Total3-PtrReboundsPlayerFG-FGAFT-FTAOffDefTotHeard, Jalen*1-30-22-200Ayers, Colin*0-30-00-000Oakley, Jack*1-11-10-000	Player FG-FGA FG-FGA FT-FTA Off Def Tot PF Neville, Kylan * 1-4 0-1 2-3 2 1 3 0 McIntyre, Dereck * 0-3 0-2 0-0 0 1 1 0 Alston, Christian * 4-6 0-1 2-2 2 0 2	Player FG-FGA FG-FGA FT-FTA Off Det Tot PF TP Neville, Kylan * 1-4 0-1 2-3 2 1 3 0 4 McIntyre, Dereck * 0-3 0-2 0-0 0 1 1 0 0 Alston, Christian * 4-6 0-1 2-2 2 0 2 2 2 10 King, R'chaun * 1-1 0-0 0-0 2 0 2 2 2 2 10 Johnson, Bryson 0-0 0-0 0	Player FG-FGA FG-FGA FT-FTA Off Def Tot PF TP A Neville, Kylan * 1-4 0-1 2-3 2 1 3 0 4 0 McIntyre, Dereck * 0-3 0-2 0-0 0 1 1 0 0 0 Alston, Christian * 4-6 0-1 2-2 2 0 2 2 2 10 0 King, R'chaun * 1-1 0-0 0-0 2 0 2 2 2 0	Player FG-FGA FG-FGA FT-FTA Off Def Tot PF TP A TO Neville, Kylan * 1-4 0-1 2-3 2 1 3 0 4 0 0 McIntyre, Dereck * 0-3 0-2 0-0 0 1 1 0 <	Player FG-FGA FG-FGA FT-FTA Off Det TV A TO BIK Neville, Kylan * 1-4 0-1 2-3 2 1 3 0 4 0 0 0 McIntyre, Dereck * 0-3 0-2 0-0 0 1 1 0 <t< td=""><td>Player FG-FGA FG-FGA FT-FTA Off Def Tot PF TP A<to< th=""> BIK Stit Neville, Kylan * 1-4 0-1 2-3 2 1 3 0 4 0 0 0 0 0 0 1 Alston, Christian * 4-6 0-1 2-2 2 0 2 2 0</to<></td></t<>	Player FG-FGA FG-FGA FT-FTA Off Def Tot PF TP A <to< th=""> BIK Stit Neville, Kylan * 1-4 0-1 2-3 2 1 3 0 4 0 0 0 0 0 0 1 Alston, Christian * 4-6 0-1 2-2 2 0 2 2 0</to<>

0-0

0-0

3-5

0-0

0-0

2-2

0

0

0

1

1

0

1

4

1 0

0

1

5

1

4

03	Owens, Joseph	0-0
12	Davis, Jaren	1-1
	Team	
	Totals	5-10

FG %:	5-10	50.0%
3FG %:	3-5	60.0%
FT %:	2-2	100.0

Deadball Rebounds 1

4

4

_

Officials: Kyle Barnes, Dewayne Simpson, Kip Fletcher Technical fouls: Bartlett-None. Cookeville-None. Attendance:

Score by periods	1st	2nd	3rd	4th	Total
Bartlett	16	0	0	0	16
Cookeville	15	0	0	0	15

	In	Off	2nd	Fast	
Points	Paint	T/O	Chance	Break	Bench
BARTLET	10	5	10	2	0
COOKEV	4	0	0	4	2

Score tied - 1 time.

Lead changed - 1 time.

0

2

15

0

0

3

0

1

3

0

0

0

0

0

0

Last FG - BARTLETT 1st-00:04, COOKEV~1 1st-01:39. Largest lead - BARTLETT by 1 1st-00:04, COOKEV~1 by 4 1st-05:38. BARTLETT led for 24:04. COOKEV~1 led for 00:-4. Game was tied for 00:00.



Official Basketball Box Score -- 2nd Period-Only Bartlett vs Cookeville 3/15/24 9:30AM at Murphy Center (Murfreesboro, TN)



Bartlett 12 • 32-5

			Total	3-Ptr		Reb	oun	ds							
##	Player		FG-FGA	FG-FGA	FT-FTA	Off I	Def	Tot	PF	TP	А	ТО	Blk	Stl	Min
02	Neville, Kylan	*	0-1	0-1	0-0	1	0	1	1	0	1	0	0	0	7
03	McIntyre, Dereck	*	0-3	0-2	0-0	0	0	0	0	0	0	0	0	0	5
05	Alston, Christian	*	0-0	0-0	1-2	0	1	1	0	1	0	0	0	0	2
25	King, R'chaun	*	1-3	0-0	0-0	2	1	3	0	2	0	0	0	0	4
35	Shackelford, Jackson	*	0-0	0-0	0-0	0	0	0	0	0	1	0	0	0	4
04	Johnson, Bryson		0-0	0-0	0-0	0	0	0	0	0	0	0	0	0	0+
14	Perry, Axton		1-2	0-0	0-0	3	1	4	0	2	1	0	0	0	3
22	Jones, Dylan		2-4	1-2	0-0	1	1	2	0	5	0	1	0	0	7
30	Howard, Austin		1-1	0-0	0-0	0	1	1	0	2	0	1	0	1	3
	Team					0	0	0							
	Totals		5-14	1-5	1-2	7	5	12	1	12	3	2	0	1	-
Со	FG %: 5-14 35.7% 3FG %: 1-5 20.0% FT %: 1-2 50.0% okeville 4 • 32-3														Deadball ebounds 1
			Total	3-Ptr		Reb	oun	ds							
##	Player		FG-FGA	FG-FGA	FT-FTA	Off I	Def	Tot	PF	TP	А	ТО	Blk	Stl	Min
00	Heard, Jalen	*	0-1	0-0	0-0	0	0	0	2	0	0	1	0	1	4
01	Ayers, Colin	*	2-2	0-0	0-0	0	0	0	0	4	0	0	0	0	7
05	Heard, Josh	*	0-0	0-0	0-0	0	0	0	1	0	0	1	0	0	1
10	Oakley, Jack	*	0-1	0-1	0-0	0	0	0	0	0	0	0	0	0	8
11	Reeves, Bennett	*	0-0	0-0	0-2	0	1	1	2	0	0	0	0	0	5
03	Owens, Joseph		0-0	0-0	0-0	0	0	0	0	0	0	0	0	1	4
12	Davis, Jaren		0-2	0-2	0-0	0	0	0	0	0	0	0	0	0	8
	Team					0	1	1							
	Totals		2-6	0-3	0-2	0	2	2	5	4	0	2	0	2	-
	FG %: 2-6 33.3% 3FG %: 0-3 0.0%													-	Deadball ebounds

0-3 FT %: 0-2 0.0%

Ш ls 1

Officials: Kyle Barnes, Dewayne Simpson, Kip Fletcher Technical fouls: Bartlett-None. Cookeville-None. Attendance:

Score by periods	1st	2nd	3rd	4th	Total
Bartlett	0	12	0	0	12
Cookeville	0	4	0	0	4

	In	Off	2nd	Fast	
Points	Paint	T/O	Chance	Break	Bench
BARTLET	8	5	5	0	9
COOKEV	0	4	0	0	0

Last FG - BARTLETT 2nd-02:54, COOKEV~1 2nd-01:45. Largest lead - BARTLETT by 10 2nd-02:54, COOKEV~1 by 4 1st-05:38. BARTLETT led for 16:00. COOKEV~1 led for 00:00. Game was tied for 00:00. Score tied - 0 times. Lead changed - 0 times.



Official Basketball Box Score -- 3rd Period-Only Bartlett vs Cookeville 3/15/24 9:30AM at Murphy Center (Murfreesboro, TN)



Bartlett 4 • 32-5

			Total	3-Ptr		Reb	oun	ds							
##	Player		FG-FGA	FG-FGA	FT-FTA	Off I	Def	Tot	PF	TP	Α	ТО	Blk	Stl	Min
02	Neville, Kylan	*	0-0	0-0	0-0	1	0	1	2	0	0	0	0	0	8
03	McIntyre, Dereck	*	0-0	0-0	0-0	0	0	0	0	0	0	0	0	0	4
05	Alston, Christian	*	1-4	0-1	2-2	2	0	2	1	4	0	1	0	0	5
25	King, R'chaun	*	0-0	0-0	0-0	0	1	1	2	0	0	2	0	0	3
35	Shackelford, Jackson	*	0-0	0-0	0-0	0	0	0	0	0	0	1	0	0	4
14	Perry, Axton		0-0	0-0	0-0	0	1	1	0	0	0	0	0	0	3
22	Jones, Dylan		0-1	0-1	0-0	0	0	0	0	0	0	0	0	0	5
30	Howard, Austin		0-1	0-0	0-0	0	0	0	0	0	0	0	0	0	4
	Team					0	0	0							
	Totals		1-6	0-2	2-2	3	2	5	5	4	0	4	0	0	-
	FG %: 1-6 16.7% 3FG %: 0-2 0.0% FT %: 2-2 100.0													_	Deadball ebounds 0

Cookeville 11 • 32-3

			Total	3-Ptr		Reb	oun	ds							
##	Player		FG-FGA	FG-FGA	FT-FTA	Off I	Def	Tot	PF	TP	Α	ТО	Blk	Stl	Min
00	Heard, Jalen	*	0-0	0-0	0-0	0	0	0	0	0	0	0	0	0	3
01	Ayers, Colin	*	1-2	0-0	3-4	0	1	1	0	5	0	0	0	0	8
05	Heard, Josh	*	1-1	1-1	0-0	0	0	0	0	3	0	1	0	0	8
10	Oakley, Jack	*	1-1	1-1	0-0	0	0	0	0	3	0	0	0	0	8
11	Reeves, Bennett	*	0-0	0-0	0-0	0	0	0	2	0	1	0	0	0	4
03	Owens, Joseph		0-0	0-0	0-0	0	1	1	0	0	0	0	0	0	3
12	Davis, Jaren		0-0	0-0	0-0	0	0	0	0	0	0	0	0	0	4
	Team					0	0	0							
	Totals		3-4	2-2	3-4	0	2	2	2	11	1	1	0	0	-
	FG %: 3-4 75.0% 3FG %: 2-2 100.0 FT %: 3-4 75.0%														Deadball ebounds 0

Officials: Kyle Barnes, Dewayne Simpson, Kip Fletcher Technical fouls: Bartlett-None. Cookeville-None. Attendance:

Score by periods	1st	2nd	3rd	4th	Total
Bartlett	0	0	4	0	4
Cookeville	0	0	11	0	11

Largest lead - BARTLETT by 11 3rd-07:46, COOKEV~1 by 4 1st-05:38.

BARTLETT led for 08:00. COOKEV~1 led for 00:00. Game was tied for 00:00.

Cookeville	0	0		0	COOKEV
Last FG - BARTLETT 3rd-01:45, CO	OKEV~	1 3rd-	01:22		

Score tied - 0 times.

Off

T/O

0

5

In

Paint

2

0

Points

BARTLET

Lead changed - 0 times.

2nd

2

0

Fast

Chance Break Bench

0

0

0

0



Official Basketball Box Score -- 4th Period-Only Bartlett vs Cookeville 3/15/24 9:30AM at Murphy Center (Murfreesboro, TN)



Bartlett 7 • 32-5

			Total	3-Ptr		Reb	oun	ds							
##	Player		FG-FGA	FG-FGA	FT-FTA	Off I	Def	Tot	PF	TP	А	ТО	Blk	Stl	Min
02	Neville, Kylan	*	0-0	0-0	0-0	0	0	0	0	0	0	0	0	1	8
03	McIntyre, Dereck	*	0-1	0-1	0-0	0	0	0	2	0	0	0	0	0	8
05	Alston, Christian	*	2-4	1-1	0-2	0	0	0	0	5	0	1	0	0	8
25	King, R'chaun	*	1-2	0-0	0-0	1	0	1	0	2	0	2	0	0	6
35	Shackelford, Jackson	*	0-0	0-0	0-0	0	1	1	0	0	0	0	0	0	4
04	Johnson, Bryson		0-0	0-0	0-0	0	0	0	2	0	0	0	0	0	1
14	Perry, Axton		0-0	0-0	0-0	0	1	1	0	0	0	0	0	0	2
30	Howard, Austin		0-0	0-0	0-0	0	0	0	1	0	0	0	0	0	1
	Team					0	0	0							
	Totals		3-7	1-2	0-2	1	2	3	5	7	0	3	0	1	-
	FG %: 3-7 42.9% 3FG %: 1-2 50.0% FT %: 0-2 0.0%														Deadball ebounds 1

Cookeville 11 • 32-3

			Total	3-Ptr		Reb	oun	ds							
##	Player		FG-FGA	FG-FGA	FT-FTA	Off [Def	Tot	PF	TP	Α	ТО	Blk	Stl	Min
00	Heard, Jalen	*	0-0	0-0	0-0	0	0	0	0	0	0	1	0	0	4
01	Ayers, Colin	*	0-0	0-0	0-2	0	2	2	2	0	1	2	0	3	8
05	Heard, Josh	*	2-3	1-2	4-4	0	2	2	1	9	0	0	0	0	8
10	Oakley, Jack	*	0-0	0-0	0-0	0	0	0	0	0	0	0	0	0	5
11	Reeves, Bennett	*	0-0	0-0	0-0	0	0	0	0	0	0	0	0	0	2
03	Owens, Joseph		1-2	0-0	0-0	1	0	1	0	2	1	0	0	0	3
12	Davis, Jaren		0-0	0-0	0-0	0	0	0	0	0	0	0	0	0	8
	Team					0	0	0							
	Totals		3-5	1-2	4-6	1	4	5	3	11	2	3	0	3	-
	FG %: 3-5 60.0% 3FG %: 1-2 50.0% FT %: 4-6 66.7%														Deadball ebounds 1

Officials: Kyle Barnes, Dewayne Simpson, Kip Fletcher Technical fouls: Bartlett-None. Cookeville-None. Attendance:

Score by periods	1st	2nd	3rd	4th	Total
Bartlett	0	0	0	7	7
Cookeville	0	0	0	11	11

Last FG - BARTLETT 4th-00): 44, COOKEV~1 4th-00:05.

Largest lead - BARTLETT by 11 3rd-07:46, COOKEV~1 by 4 1st-05:38. BARTLETT led for -3:-44. COOKEV~1 led for 03:11. Game was tied for 00:31.

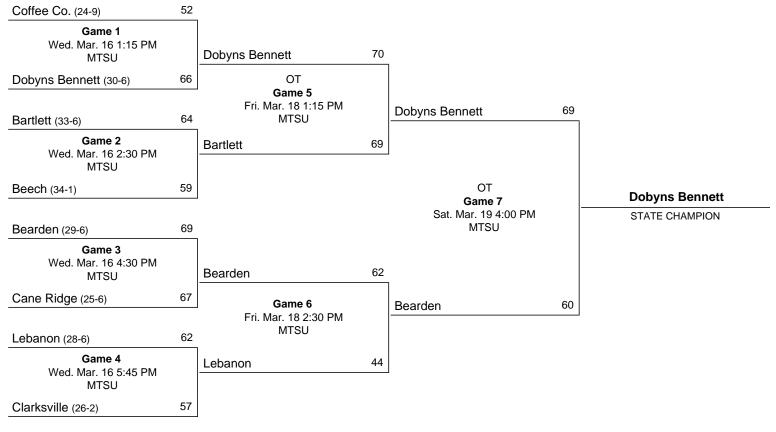
	In	Off	2nd	Fast	
Points	Paint	T/O	Chance	Break	Bench
BARTLET	2	2	2	0	0
COOKEV	2	2	0	0	2

Score tied - 2 times.

Lead changed - 3 times.

2022 Class 4A State Boys' Basketball Tournament March 16 - March 19, 2022 · MTSU - Murphy Center







Official Basketball Box Score -- Game Totals -- Final Statistics Beech vs Bartlett 3/16/22 2:30 PM at Murphy Center (Murfreesboro, TN)



Beech 59 • 34-2

			Total	3-Ptr		Rebounds									
##	Player		FG-FGA	FG-FGA	FT-FTA	Off	Def	Tot	PF	TP	А	ТО	Blk	Stl	Min
00	Brown, Joseph		0-0	0-0	0-0	0	0	0	0	0	0	0	0	0	0+
02	Brinkley, Braden	*	3-4	1-2	1-1	1	1	2	3	8	2	2	0	1	29
03	Moore, Tyler	*	4-6	0-0	2-4	1	1	2	5	10	2	1	0	0	16
04	Shaw, Kristian	*	5-21	1-4	6-7	1	7	8	2	17	0	2	2	3	29
05	Paige, Andrew	*	3-6	0-0	4-9	3	7	10	3	10	2	0	1	0	26
10	Nix, Tyler		0-0	0-0	0-0	0	0	0	1	0	1	0	0	0	1
11	Rice, Eli	*	3-13	0-5	5-8	2	6	8	4	11	1	2	0	1	31
12	Cothron, Caleb		0-0	0-0	0-0	1	0	1	0	0	0	0	0	1	3
23	Courtney, JP		1-2	0-0	1-2	1	2	3	1	3	0	0	0	0	18
24	Long, Jackson		0-0	0-0	0-0	0	0	0	2	0	0	0	0	0	7
	Team					1	1	2							
	Totals		19-52	2-11	19-31	11	25	36	21	59	8	7	3	6	160
1st	- FG %: 7-15 46.7% 3FG %: 0-1 0.0% FT %: 2-3 66.7%	2nd: 5-11 0-1 3-9	45.5% 0.0% 33.3%	3rd: 5-12 2-5 7-9	41.7% 40.0% 77.8%	4th:	2-14 0-4 7-10	. (4.3% 0.0% 0.0%	Game	: 19- 2-1 19-	11 '	36.5% 18.2% 61.3%	R	Deadball ebounds 3

Bartlett 64 • 34-6

			Total	3-Ptr		Rebounds									
##	Player		FG-FGA	FG-FGA	FT-FTA	Off	Def	Tot	PF	TP	А	ТО	Blk	Stl	Min
00	Jacobs, Jr, Terrence	*	6-13	3-6	7-8	1	9	10	3	22	2	3	0	1	26
01	Knox, Amarr	*	4-12	1-4	7-11	1	4	5	4	16	1	3	0	0	24
02	Neville, Kylan		0-1	0-0	0-0	0	0	0	1	0	0	0	0	0	3
03	Crockett, Devin		1-2	0-1	0-0	0	1	1	2	2	1	1	0	0	17
04	Moore, Regale	*	0-3	0-2	2-4	1	2	3	3	2	1	1	0	1	22
05	Alston, Christian		2-5	1-4	2-2	1	4	5	3	7	0	1	0	0	13
10	Ambrose, Charvez	*	0-1	0-1	0-0	0	1	1	2	0	1	0	1	0	10
12	Shackelford, Jackson		2-3	1-1	0-0	3	1	4	0	5	1	0	0	0	10
20	Williams, Rashad		2-5	0-0	0-0	3	4	7	3	4	0	1	2	0	14
21	Stokes, Matthew	*	3-4	0-0	0-1	2	4	6	1	6	0	0	2	0	18
23	Johnson, Noah		0-1	0-1	0-0	0	0	0	0	0	0	0	0	0	1
35	Daniel, Javar		0-1	0-0	0-0	0	0	0	0	0	0	0	0	0	2
	Team					0	1	1	1						
	Totals		20-51	6-20	18-26	12	31	43	23	64	7	10	5	2	160
1st	- FG %: 6-19 31.6% 2nd: 3FG %: 1-6 16.7% FT %: 1-2 50.0%	7-16 3-8 3-4	43.8% 37.5% 75.0%	3rd: 5-11 1-4 0-3	45.5% 25.0% 0.0%	4th:	2-5 1-2 14-1	50	0.0% 0.0% 2.4%	Game:	20- 6-2 18-	20 3	39.2% 30.0% 59.2%		Deadball ebounds 2

Officials:

Technical fouls: Beech-None. Bartlett-TEAM. Attendance:

1st	2nd	3rd	4th	Total
16	13	19	11	59
14	20	11	19	64

Off In 2nd Fast Paint T/O Chance Break Points Bench BEECH 34 13 9 10 3 BARTLET 2 18 28 6 14

Last FG - BEECH 4th-00:28, BARTLETT 4th-04:21.

Largest lead - BEECH by 8 1st-04:22, BARTLETT by 7 3rd-07:49. BEECH led for 16:03. BARTLETT led for 11:42. Game was tied for 04:15. Score tied - 9 times. Lead changed - 7 times.



Beech vs Bartlett 3/16/22 2:30 PM at Murphy Center (Murfreesboro, TN) 1st PERIOD Play-by-Play (Page 1)



HOME TEAM: Partlott	Time	Score	Maraia	VISITORS: Beech
HOME TEAM: Bartlett MISSED LAYUP by Stokes, Matthew	07:23	Score	iviai gin	REBOUND (DEF) by Paige, Andrew
WISSED LATOP by Stokes, Watthew	07:23			MISSED JUMPER by Rice, Eli
	07:07			REBOUND (OFF) by Paige, Andrew
		0-2	V 2	GOOD! LAYUP by Paige, Andrew [PNT]
MISSED 2 DTD by Know Amore	07:00	0-2	VZ	GOOD! LATOP by Palge, And ew [PNT]
MISSED 3 PTR by Knox, Amarr	06:49			
REBOUND (OFF) by Stokes, Matthew	06:49			FOUL by Daiga Androw (P1T1)
	06:45			FOUL by Paige, Andrew (P1T1)
SUB IN : Williams, Rashad	06:45			
SUB OUT: Stokes, Matthew	06:45	2.2	Τ 1	
GOOD! LAYUP by Knox, Amarr [PNT]	06:39	2-2	T 1	MICCED HIMPED by Chavy Kristian
	06:19			MISSED JUMPER by Shaw, Kristian
	06:19			REBOUND (OFF) by Shaw, Kristian
CTEAL by leaster in Tennenge	06:13			TURNOVR by Shaw, Kristian
STEAL by Jacobs, Jr, Terrence	06:12			
MISSED JUMPER by Knox, Amarr	06:06	0 (14.0	REBOUND (DEF) by Moore, Tyler
	06:01	2-4	V 2	GOOD! LAYUP by Paige, Andrew [FB/PNT]
	06:01			ASSIST by Moore, Tyler
FOUL by Ambrose, Charvez (P1T1)	06:01			MISSED FT SHOT by Paige, Andrew
REBOUND (DEF) by Jacobs, Jr, Terrence	06:01			
TURNOVR by Moore, Regale	05:55			
	05:47	2-6	V 4	GOOD! LAYUP by Moore, Tyler [PNT]
MISSED LAYUP by Jacobs, Jr, Terrence	05:37			BLOCK by Paige, Andrew
	05:34			REBOUND (DEF) by Rice, Eli
	05:30	2-8	V 6	GOOD! LAYUP by Shaw, Kristian [FB/PNT]
	05:30			ASSIST by Moore, Tyler
MISSED LAYUP by Knox, Amarr	05:18			
REBOUND (OFF) by Williams, Rashad	05:18			
MISSED JUMPER by Williams, Rashad	05:14			BLOCK by Shaw, Kristian
REBOUND (OFF) by Moore, Regale	05:12			
MISSED 3 PTR by Ambrose, Charvez	05:07			REBOUND (DEF) by Paige, Andrew
BLOCK by Ambrose, Charvez	04:59			MISSED LAYUP by Moore, Tyler
	04:54			REBOUND (OFF) by Rice, Eli
REBOUND (DEF) by Ambrose, Charvez	04:49			MISSED LAYUP by Rice, Eli
MISSED 3 PTR by Jacobs, Jr, Terrence	04:42			REBOUND (DEF) by Shaw, Kristian
	04:25			MISSED LAYUP by Rice, Eli
	04:25			REBOUND (OFF) by Paige, Andrew
	04:22	2-10	V 8	GOOD! TIP-IN by Paige, Andrew [PNT]
GOOD! JUMPER by Williams, Rashad [PNT]	04:08	4-10	V 6	
ASSIST by Ambrose, Charvez	04:08			
FOUL by Ambrose, Charvez (P2T2)	03:52	4-11	V 7	GOOD! FT SHOT by Paige, Andrew
-	03:52	4-12	V 8	GOOD! FT SHOT by Paige, Andrew
SUB IN : Shackelford, Jackson	03:52			SUB IN : Courtney, JP
SUB IN : Stokes, Matthew	03:52			SUB IN : Long, Jackson
SUB IN : Alston, Christian	03:52			SUB OUT: Brinkley, Braden
SUB IN : Crockett, Devin	03:52			SUB OUT: Paige, Andrew
SUB OUT: Moore, Regale	03:52			
SUB OUT: Jacobs, Jr, Terrence	03:52			
SUB OUT: Ambrose, Charvez	03:52			
SUB OUT: Williams, Rashad	03:52			
GOOD! LAYUP by Crockett, Devin [PNT]	03:27	6-12	V 6	
	03:15	6-14	V 8	GOOD! JUMPER by Moore, Tyler [PNT]
MISSED JUMPER by Knox, Amarr	02:56	5 1 1	• 0	REBOUND (DEF) by Shaw, Kristian
REBOUND (DEF) by Shackelford, Jackson	02:30			MISSED LAYUP by Shaw, Kristian
	02:38			FOUL by Moore, Tyler (P1T2)
	02:38			SUB IN : Brinkley, Braden
	02:38			SUB OUT: Moore, Tyler
TURNOVR by Alston, Christian	02:30			
	02:20			STEAL by Cothron, Caleb
REBOUND (DEF) by (TEAM)	02:00			MISSED JUMPER by Shaw, Kristian
	02:01			SUB IN : Brown, Joseph
	02:01			SUB IN : Brown, Joseph SUB OUT: Shaw, Kristian
	02:01			FOUL by Long, Jackson (P1T3)
	01.43			



Beech vs Bartlett 3/16/22 2:30 PM at Murphy Center (Murfreesboro, TN) 1st PERIOD Play-by-Play (Page 2)



HOME TEAM: Bartlett	Time	Score	Margin	VISITORS: Beech
GOOD! FT SHOT by Knox, Amarr	01:43	7-14	V 7	
MISSED FT SHOT by Knox, Amarr	01:43			
REBOUND (OFF) by Shackelford, Jackson	01:43			
	01:43			SUB IN : Cothron, Caleb
	01:43			SUB IN : Moore, Tyler
	01:43			SUB OUT: Courtney, JP
	01:43			SUB OUT: Brown, Joseph
MISSED LAYUP by Shackelford, Jackson	01:37			
REBOUND (OFF) by Shackelford, Jackson	01:37			
	01:37			FOUL by Long, Jackson (P2T4)
SUB IN : Jacobs, Jr, Terrence	01:37			SUB IN : Paige, Andrew
SUB OUT: Knox, Amarr	01:37			SUB OUT: Long, Jackson
MISSED 3 PTR by Alston, Christian	01:34			
REBOUND (OFF) by Shackelford, Jackson	01:34			
GOOD! LAYUP by Shackelford, Jackson [PNT	01:30	9-14	V 5	
REBOUND (DEF) by Jacobs, Jr, Terrence	01:05			MISSED 3 PTR by Rice, Eli
MISSED 3 PTR by Alston, Christian	00:57			
REBOUND (OFF) by Stokes, Matthew	00:57			
GOOD! LAYUP by Stokes, Matthew [PNT]	00:54	11-14	V 3	
	00:37			TURNOVR by Brinkley, Braden
MISSED JUMPER by Jacobs, Jr, Terrence	00:27			REBOUND (DEF) by Paige, Andrew
	00:21	11-16	V 5	GOOD! LAYUP by Brinkley, Braden [PNT]
	00:21			ASSIST by Paige, Andrew
GOOD! 3 PTR by Alston, Christian	00:09	14-16	V 2	
ASSIST by Crockett, Devin	00:09			

Beech 16, Bartlett 14

	In	Off	2nd	Fast		
1st period-only	Paint	T/O	Chance	Break	Bench	
Beech	14	2	4	4	0	Score tied - 1 time.
Bartlett	10	0	6	0	9	Lead changed - 0 times.



Beech vs Bartlett 3/16/22 2:30 PM at Murphy Center (Murfreesboro, TN) 2nd PERIOD Play-by-Play (Page 1) Time Score Margin VISITORS: Beech



		5 5		
HOME TEAM: Bartlett	Time	Score	Margin	VISITORS: Beech
SUB IN : Johnson, Noah	08:00			
SUB IN : Williams, Rashad	08:00			
SUB OUT: Ambrose, Charvez	08:00 08:00			
SUB OUT: Stokes, Matthew	08:00	14-18	V 4	GOOD! LAYUP by Moore, Tyler [PNT]
MISSED 3 PTR by Johnson, Noah	07:24	14-10	V 4	REBOUND (DEF) by Paige, Andrew
BLOCK by Williams, Rashad	07:08			MISSED LAYUP by Shaw, Kristian
REBOUND (DEF) by Williams, Rashad	06:55			WISSED EATOR by Shaw, Kristian
GOOD! 3 PTR by Jacobs, Jr, Terrence	06:49	17-18	V 1	
GOOD: 51 IN by Jacobs, 51, Terrence	06:39	17-20	V 3	GOOD! LAYUP by Shaw, Kristian [FB/PNT]
	06:39	17 20	vJ	ASSIST by Brinkley, Braden
FOUL by Jacobs, Jr, Terrence (P1T3)	06:39			MISSED FT SHOT by Shaw, Kristian
REBOUND (DEF) by Williams, Rashad	06:39			
SUB IN : Ambrose, Charvez	06:39			SUB IN : Courtney, JP
SUB OUT: Johnson, Noah	06:39			SUB OUT: Brinkley, Braden
TURNOVR by Knox, Amarr	06:26			
	06:25			STEAL by Shaw, Kristian
	06:22			MISSED LAYUP by Shaw, Kristian
	06:22			REBOUND (OFF) by Courtney, JP
	06:19	17-22	V 5	GOOD! LAYUP by Courtney, JP [PNT]
	06:11			FOUL by Moore, Tyler (P2T5)
SUB IN : Shackelford, Jackson	06:11			SUB IN : Brinkley, Braden
SUB IN : Crockett, Devin	06:11			SUB OUT: Moore, Tyler
SUB OUT: Knox, Amarr	06:11			
SUB OUT: Ambrose, Charvez	06:11			
MISSED 3 PTR by Moore, Regale	06:09			REBOUND (DEF) by Rice, Eli
FOUL by Moore, Regale (P1T4)	05:56			
STEAL by Moore, Regale	05:45			TURNOVR by Rice, Eli
MISSED 3 PTR by Jacobs, Jr, Terrence	05:22			REBOUND (DEF) by Paige, Andrew
REBOUND (DEF) by Jacobs, Jr, Terrence	05:04			MISSED LAYUP by Shaw, Kristian
	04:58			FOUL by Rice, Eli (P1T6)
SUB IN : Knox, Amarr	04:58			
SUB IN : Stokes, Matthew	04:58			
SUB OUT: Crockett, Devin	04:58			
SUB OUT: Williams, Rashad	04:58			
GOOD! 3 PTR by Shackelford, Jackson	04:54	20-22	V 2	
ASSIST by Jacobs, Jr, Terrence	04:54			
FOUL by Knox, Amarr (P1T5)	04:38			
SUB IN : Crockett, Devin	04:38			
SUB OUT: Knox, Amarr	04:38			
	04:37			TURNOVR by Brinkley, Braden
SUB IN : Knox, Amarr	04:37			
SUB OUT: Jacobs, Jr, Terrence	04:37			REPOUND (DEE) by Show Kristian
MISSED 3 PTR by Moore, Regale	04:22			REBOUND (DEF) by Shaw, Kristian
REBOUND (DEF) by Knox, Amarr	04:13	<u></u>	τэ	MISSED LAYUP by Shaw, Kristian
GOOD! LAYUP by Jacobs, Jr, Terrence [FB/P REBOUND (DEF) by Jacobs, Jr, Terrence	04:07	22-22	Т2	MISSED 3 PTR by Rice, Eli
MISSED 3 PTR by Knox, Amarr	03:58 03:48			WISSED S FTR Dy Rice, Ell
REBOUND (OFF) by Jacobs, Jr, Terrence	03:48			
GOOD! TIP-IN by Jacobs, Jr, Terrence [PNT]	03:48	24-22	H 2	
SUB IN : Jacobs, Jr, Terrence	03:44	27-22	11 2	SUB IN : Moore, Tyler
SUB OUT: Shackelford, Jackson	03:43			SUB IN : Nix, Tyler
	03:43			SUB OUT: Brinkley, Braden
	03:43			SUB OUT: Shaw, Kristian
	03:31	24-24	Т3	GOOD! LAYUP by Rice, Eli [FB/PNT]
	03:31		. 0	ASSIST by Nix, Tyler
FOUL by Moore, Regale (P2T6)	03:31			MISSED FT SHOT by Rice, Eli
REBOUND (DEF) by Alston, Christian	03:31			
SUB IN : Alston, Christian	03:31			
SUB OUT: Moore, Regale	03:31			
Ť	03:02			FOUL by Moore, Tyler (P3T7)



Beech vs Bartlett 3/16/22 2:30 PM at Murphy Center (Murfreesboro, TN) 2nd PERIOD Play-by-Play (Page 2)



HOME TEAM: Bartlett	Time	Score	Margin	VISITORS: Beech
GOOD! FT SHOT by Jacobs, Jr, Terrence	03:02	25-24	H 1	
GOOD! FT SHOT by Jacobs, Jr, Terrence	03:02	26-24	H 2	
SUB IN : Daniel, Javar	03:02			SUB IN : Shaw, Kristian
SUB IN : Neville, Kylan	03:02			SUB OUT: Moore, Tyler
SUB IN : Williams, Rashad	03:02			
SUB OUT: Jacobs, Jr, Terrence	03:02			
SUB OUT: Crockett, Devin	03:02			
SUB OUT: Stokes, Matthew	03:02			
REBOUND (DEF) by Knox, Amarr	02:35			MISSED LAYUP by Rice, Eli
GOOD! FT SHOT by Knox, Amarr	02:29	27-24	H 3	FOUL by Nix, Tyler (P1T8)
MISSED FT SHOT by Knox, Amarr	02:29			
REBOUND (OFF) by Williams, Rashad	02:29			
GOOD! TIP-IN by Williams, Rashad [PNT]	02:26	29-24	H 5	
FOUL by Neville, Kylan (P1T7)	02:18	29-25	Η 4	GOOD! FT SHOT by Rice, Eli
	02:18	29-26	H 3	GOOD! FT SHOT by Rice, Eli
SUB IN : Jacobs, Jr, Terrence	02:18			SUB IN : Brinkley, Braden
SUB OUT: Knox, Amarr	02:18			SUB OUT: Nix, Tyler
MISSED JUMPER by Daniel, Javar	02:05			REBOUND (DEF) by Shaw, Kristian
FOUL by Alston, Christian (P1T8)	01:47			MISSED FT SHOT by Paige, Andrew
	01:47			REBOUND (OFF) by (DEADBALL)
REBOUND (DEF) by Jacobs, Jr, Terrence	01:47			MISSED FT SHOT by Paige, Andrew
MISSED LAYUP by Williams, Rashad	01:28			
REBOUND (OFF) by Williams, Rashad	01:28			
MISSED JUMPER by Williams, Rashad	01:25			REBOUND (DEF) by Paige, Andrew
	01:07	29-28	H 1	GOOD! LAYUP by Rice, Eli [PNT]
FOUL by Alston, Christian (P2T9)	01:07			MISSED FT SHOT by Rice, Eli
REBOUND (DEF) by Stokes, Matthew	01:07			y
SUB IN : Ambrose, Charvez	01:07			SUB IN : Long, Jackson
SUB IN : Stokes, Matthew	01:07			SUB OUT: Paige, Andrew
SUB IN : Knox, Amarr	01:07			5
SUB OUT: Daniel, Javar	01:07			
SUB OUT: Neville, Kylan	01:07			
SUB OUT: Williams, Rashad	01:07			
MISSED JUMPER by Jacobs, Jr, Terrence	00:43			
REBOUND (OFF) by Alston, Christian	00:43			
GOOD! LAYUP by Alston, Christian [PNT]	00:40	31-28	H 3	
FOUL by Knox, Amarr (P2T10)	00:32			MISSED FT SHOT by Courtney, JP
	00:32			REBOUND (OFF) by (DEADBALL)
	00:32	31-29	H 2	GOOD! FT SHOT by Courtney, JP
SUB IN : Moore, Regale	00:32			
SUB OUT: Alston, Christian	00:32			
GOOD! 3 PTR by Jacobs, Jr, Terrence	00:04	34-29	H 5	
ASSIST by Moore, Regale	00:04			
- , · · · · · · · · · · · · · · · · · ·	/			

Bartlett 34, Beech 29

	In	Off	2nd	Fast		
2nd period-only	Paint	T/O	Chance	Break	Bench	
Beech	10	2	2	4	3	Score tied - 2 times.
Bartlett	8	0	6	2	7	Lead changed - 1 time.



Beech vs Bartlett 3/16/22 2:30 PM at Murphy Center (Murfreesboro, TN) 3rd PERIOD Play-by-Play (Page 1)



HOME TEAM: Bartlett	Time	Score	Margin	VISITORS: Beech
GOOD! LAYUP by Stokes, Matthew [PNT]	07:49	36-29	H 7	VISITORS. Beech
ASSIST by Knox, Amarr	07:49	50-27	11 /	
ASSIST BY KIRK, AMAIN	07:49	36-32	H 4	GOOD! 3 PTR by Brinkley, Braden
MISSED FT SHOT by Knox, Amarr	07:30	30-32	11 4	FOUL by Paige, Andrew (P2T1)
REBOUND (OFF) by (DEADBALL)	07:12			FOUL by Faige, And Ew (F211)
MISSED FT SHOT by Knox, Amarr	07:12			REBOUND (DEF) by Rice, Eli
COODI LAVUD by Josepha Jr. Terrenes [DNT]	07:06	20.22		TURNOVR by Rice, Eli
GOOD! LAYUP by Jacobs, Jr, Terrence [PNT]	06:38	38-32	Η6	
	06:17			MISSED LAYUP by Paige, Andrew
	06:17			REBOUND (OFF) by Paige, Andrew
REBOUND (DEF) by Jacobs, Jr, Terrence	06:14			MISSED LAYUP by Paige, Andrew
MISSED 3 PTR by Knox, Amarr	06:07	00.04		REBOUND (DEF) by Shaw, Kristian
	05:48	38-34	H 4	GOOD! JUMPER by Brinkley, Braden [PNT]
FOUL by Stokes, Matthew (P1T1)	05:48	38-35	H 3	GOOD! FT SHOT by Brinkley, Braden
	05:48			SUB IN : Courtney, JP
	05:48			SUB OUT: Moore, Tyler
MISSED LAYUP by Jacobs, Jr, Terrence	05:30			REBOUND (DEF) by Rice, Eli
REBOUND (DEF) by Stokes, Matthew	05:14			MISSED 3 PTR by Rice, Eli
TURNOVR by Knox, Amarr	05:06			
SUB IN : Crockett, Devin	05:06			SUB IN : Long, Jackson
SUB IN : Williams, Rashad	05:06			SUB OUT: Paige, Andrew
SUB OUT: Knox, Amarr	05:06			
SUB OUT: Stokes, Matthew	05:06			
REBOUND (DEF) by Moore, Regale	04:57			MISSED 3 PTR by Brinkley, Braden
MISSED 3 PTR by Jacobs, Jr, Terrence	04:49			REBOUND (DEF) by Courtney, JP
FOUL by Williams, Rashad (P1T2)	04:41			
SUB IN : Shackelford, Jackson	04:41			
SUB OUT: Ambrose, Charvez	04:41			
REBOUND (DEF) by Crockett, Devin	04:38			MISSED JUMPER by Rice, Eli
MISSED LAYUP by Moore, Regale	04:30			REBOUND (DEF) by (TEAM)
SUB IN : Alston, Christian	04:25			SUB IN : Moore, Tyler
SUB OUT: Moore, Regale	04:25			SUB OUT: Courtney, JP
	04:05	38-37	H 1	GOOD! LAYUP by Moore, Tyler [PNT]
MISSED 3 PTR by Alston, Christian	03:59			REBOUND (DEF) by Shaw, Kristian
FOUL by Williams, Rashad (P2T3)	03:50			MISSED FT SHOT by Rice, Eli
	03:50			REBOUND (OFF) by (DEADBALL)
	03:50	38-38	Τ4	GOOD! FT SHOT by Rice, Eli
SUB IN : Knox, Amarr	03:50			SUB IN : Paige, Andrew
SUB OUT: Alston, Christian	03:50			SUB IN : Courtney, JP
	03:50			SUB OUT: Moore, Tyler
	03:50			SUB OUT: Rice, Eli
FOUL by Jacobs, Jr, Terrence (P2T4)	03:38			
TURNOVR by Jacobs, Jr, Terrence	03:38			
	03:00	38-41	V 3	GOOD! 3 PTR by Shaw, Kristian
	03:00			ASSIST by Paige, Andrew
GOOD! 3 PTR by Jacobs, Jr, Terrence	02:35	41-41	Τ5	
FOUL by Crockett, Devin (P1T5)	02:22			
	02:22			SUB IN : Rice, Eli
	02:22			SUB IN : Moore, Tyler
	02:22			SUB OUT: Brinkley, Braden
	02:22			SUB OUT: Long, Jackson
FOUL by Jacobs, Jr, Terrence (P3T6)	02:12	41-42	V 1	GOOD! FT SHOT by Moore, Tyler
-	02:12			MISSED FT SHOT by Moore, Tyler
	02:12			REBOUND (OFF) by Rice, Eli
SUB IN : Stokes, Matthew	02:12			
SUB OUT: Williams, Rashad	02:12			
	01:54			FOUL by Shaw, Kristian (P1T2)
	01:54			TURNOVR by Shaw, Kristian
	01:54			SUB IN : Brinkley, Braden
	01:54			SUB OUT: Moore, Tyler
GOOD! LAYUP by Stokes, Matthew [PNT]	01:27	43-42	H 1	



Beech vs Bartlett 3/16/22 2:30 PM at Murphy Center (Murfreesboro, TN) 3rd PERIOD Play-by-Play (Page 2) Time Score Margin VISITORS: Be



		-) -)	- 5	
HOME TEAM: Bartlett	Time	Score	Margin	VISITORS: Beech
ASSIST by Shackelford, Jackson	01:27			
MISSED FT SHOT by Stokes, Matthew	01:27			FOUL by Paige, Andrew (P3T3)
-	01:27			REBOUND (DEF) by Courtney, JP
SUB IN : Neville, Kylan	01:27			SUB IN : Moore, Tyler
SUB IN : Moore, Regale	01:27			SUB OUT: Paige, Andrew
SUB OUT: Jacobs, Jr, Terrence	01:27			
SUB OUT: Shackelford, Jackson	01:27			
	01:17			MISSED 3 PTR by Shaw, Kristian
	01:17			REBOUND (OFF) by Brinkley, Braden
FOUL by Knox, Amarr (P3T7)	01:16	43-43	Τ6	GOOD! FT SHOT by Shaw, Kristian
	01:16	43-44	V 1	GOOD! FT SHOT by Shaw, Kristian
	01:16			SUB IN : Long, Jackson
	01:16			SUB OUT: Moore, Tyler
MISSED JUMPER by Neville, Kylan	00:57			REBOUND (DEF) by Rice, Eli
FOUL TECHNCL by the bench	00:54			
FOUL by (TEAM) (P1T8)	00:54	43-45	V 2	GOOD! FT SHOT by Shaw, Kristian
	00:54	43-46	V 3	GOOD! FT SHOT by Shaw, Kristian
REBOUND (DEF) by Stokes, Matthew	00:43			MISSED JUMPER by Shaw, Kristian
TURNOVR by Crockett, Devin	00:32			5
	00:31			STEAL by Brinkley, Braden
	00:28	43-48	V 5	GOOD! LAYUP by Shaw, Kristian [FB/PNT]
	00:28			ASSIST by Brinkley, Braden
GOOD! LAYUP by Knox, Amarr [PNT]	00:05	45-48	V 3	5 5 5
В	eech 48, Ba	rtlett 45		

	In	Off	2nd	Fast		
3rd period-only	Paint	T/O	Chance	Break	Bench	
Beech	6	5	2	2	0	Score tied - 3 times.
Bartlett	8	4	0	0	0	Lead changed - 3 times.



Beech vs Bartlett 3/16/22 2:30 PM at Murphy Center (Murfreesboro, TN) 4th PERIOD Play-by-Play (Page 1)



HOME TEAM: Bartlett	Time	Score	Margin	VISITORS: Beech
	07:46			FOUL by Moore, Tyler (P4T4)
	07:46			TURNOVR by Moore, Tyler
	07:46			SUB IN : Courtney, JP
	07:46			SUB OUT: Moore, Tyler
TIMEOUT 30sec	07:28			
MISSED JUMPER by Knox, Amarr	07:20			
REBOUND (OFF) by Knox, Amarr	07:20			
GOOD! FT SHOT by Jacobs, Jr, Terrence	07:14	46-48	V 2	FOUL by Courtney, JP (P1T5)
GOOD! FT SHOT by Jacobs, Jr, Terrence	07:14	47-48	V 1	5 5 4 7
SUB IN : Crockett, Devin	07:14			
SUB OUT: Jacobs, Jr, Terrence	07:14			
	06:54	47-50	V 3	GOOD! LAYUP by Shaw, Kristian [PNT]
	06:54			ASSIST by Rice, Eli
TURNOVR by Knox, Amarr	06:41			, , , , , , , , , , , , , , , , , , ,
SUB IN : Jacobs, Jr, Terrence	06:41			
SUB IN : Shackelford, Jackson	06:41			
SUB OUT: Knox, Amarr	06:41			
SUB OUT: Ambrose, Charvez	06:41			
REBOUND (DEF) by Jacobs, Jr, Terrence	06:17			MISSED LAYUP by Shaw, Kristian
MISSED 3 PTR by Crockett, Devin	06:08			REBOUND (DEF) by Paige, Andrew
REBOUND (DEF) by Stokes, Matthew	05:53			MISSED LAYUP by Courtney, JP
GOOD! FT SHOT by Jacobs, Jr, Terrence	05:53	48-50	V 2	FOUL by Brinkley, Braden (P1T6)
MISSED FT SHOT by Jacobs, Jr, Terrence	05:48	40-50	V Z	REBOUND (DEF) by Rice, Eli
3				REBOUND (DEF) by RICE, EII
SUB IN : Alston, Christian	05:48			
SUB OUT: Shackelford, Jackson	05:48			
BLOCK by Stokes, Matthew	05:28			MISSED JUMPER by Shaw, Kristian
REBOUND (DEF) by Alston, Christian	05:27			
TURNOVR by Jacobs, Jr, Terrence	05:23			
	05:22			STEAL by Rice, Eli
FOUL by Alston, Christian (P3T9)	05:22			
SUB IN : Knox, Amarr	05:22			
SUB IN : Williams, Rashad	05:22			
SUB OUT: Moore, Regale	05:22			
SUB OUT: Stokes, Matthew	05:22			
	05:06	48-51	V 3	GOOD! FT SHOT by Paige, Andrew
REBOUND (DEF) by Alston, Christian	05:06			MISSED FT SHOT by Paige, Andrew
SUB IN : Moore, Regale	05:06			
SUB OUT: Jacobs, Jr, Terrence	05:06			
GOOD! LAYUP by Knox, Amarr [PNT]	05:02	50-51	V 1	
GOOD! FT SHOT by Knox, Amarr	05:02	51-51	Τ7	FOUL by Rice, Eli (P2T7)
BLOCK by Williams, Rashad	04:36			MISSED LAYUP by Shaw, Kristian
	04:35			REBOUND (OFF) by (TEAM)
FOUL by Williams, Rashad (P3T10)	04:30	51-52	V 1	GOOD! FT SHOT by Paige, Andrew
REBOUND (DEF) by Williams, Rashad	04:30			MISSED FT SHOT by Paige, Andrew
SUB IN : Jacobs, Jr, Terrence	04:30			
SUB OUT: Crockett, Devin	04:30			
GOOD! 3 PTR by Knox, Amarr	04:21	54-52	H 2	
ASSIST by Jacobs, Jr, Terrence	04:21			
TIMEOUT TEAM	04:18			
SUB IN : Crockett, Devin	04:16			SUB IN : Moore, Tyler
SUB OUT: Jacobs, Jr, Terrence	04:16			SUB OUT: Courtney, JP
REBOUND (DEF) by Knox, Amarr	04:04			MISSED 3 PTR by Shaw, Kristian
MISSED LAYUP by Knox, Amarr	03:55			BLOCK by Shaw, Kristian
	03:53			REBOUND (DEF) by Brinkley, Braden
	03:50			MISSED LAYUP by Shaw, Kristian
	03:50			REBOUND (OFF) by Moore, Tyler
REBOUND (DEF) by Williams, Rashad	03:46			MISSED LAYUP by Moore, Tyler
TURNOVR by Williams, Rashad	03:40			
	03:41			STEAL by Shaw, Kristian
FOUL by Crockett, Devin (P2T11)	03:29			
1000 by orocally Devin (12111)	00.27			



Beech vs Bartlett 3/16/22 2:30 PM at Murphy Center (Murfreesboro, TN) 4th PERIOD Play-by-Play (Page 2)



			5	(1 4 9 0 2)
HOME TEAM: Bartlett	Time	Score	Margin	VISITORS: Beech
	03:29	54-53	H 1	GOOD! FT SHOT by Moore, Tyler
REBOUND (DEF) by Alston, Christian	03:29			MISSED FT SHOT by Moore, Tyler
SUB IN : Jacobs, Jr, Terrence	03:29			, , , , , , , , , , , , , , , , , , ,
SUB OUT: Crockett, Devin	03:29			
TURNOVR by Jacobs, Jr, Terrence	02:39			
TORNOVIC by Jacobs, JI, Terrence				STEAL by Show Kristian
	02:37	E4 E4	τo	STEAL by Shaw, Kristian
FOUL by Knox, Amarr (P4T12)	02:35	54-54	T 8	GOOD! FT SHOT by Rice, Eli
	02:35	54-55	V 1	GOOD! FT SHOT by Rice, Eli
SUB IN : Stokes, Matthew	02:35			SUB IN : Courtney, JP
SUB OUT: Williams, Rashad	02:35			SUB OUT: Moore, Tyler
GOOD! FT SHOT by Jacobs, Jr, Terrence	02:20	55-55	Τ9	FOUL by Brinkley, Braden (P2T8)
GOOD! FT SHOT by Jacobs, Jr, Terrence	02:20	56-55	H 1	
SUB IN : Crockett, Devin	02:20			SUB IN : Moore, Tyler
SUB OUT: Knox, Amarr	02:20			SUB OUT: Courtney, JP
REBOUND (DEF) by Jacobs, Jr, Terrence	02:03			MISSED JUMPER by Paige, Andrew
GOOD! FT SHOT by Alston, Christian	01:46	57-55	H 2	FOUL by Shaw, Kristian (P2T9)
				TOOL by Shaw, Kristian (F217)
GOOD! FT SHOT by Alston, Christian	01:46	58-55	H 3	
BLOCK by Stokes, Matthew	01:28			MISSED LAYUP by Shaw, Kristian
REBOUND (DEF) by Jacobs, Jr, Terrence	01:26			
GOOD! FT SHOT by Moore, Regale	01:03	59-55	Η4	FOUL by Moore, Tyler (P5T10)
GOOD! FT SHOT by Moore, Regale	01:03	60-55	Η 5	
	01:03			TIMEOUT TEAM
SUB IN : Knox, Amarr	01:03			SUB IN : Cothron, Caleb
SUB OUT: Alston, Christian	01:03			SUB OUT: Moore, Tyler
FOUL by Moore, Regale (P3T13)	00:48	60-56	Η4	GOOD! FT SHOT by Shaw, Kristian
TOOL by moore, regare (19119)	00:48	60-57	H 3	GOOD! FT SHOT by Shaw, Kristian
		00-57	11.5	
SUB IN : Alston, Christian	00:48			SUB IN : Courtney, JP
SUB OUT: Crockett, Devin	00:48	(4 53		SUB OUT: Cothron, Caleb
GOOD! FT SHOT by Knox, Amarr	00:38	61-57	H 4	FOUL by Rice, Eli (P3T11)
GOOD! FT SHOT by Knox, Amarr	00:38	62-57	H 5	
TIMEOUT TEAM	00:38			
	00:38			SUB IN : Cothron, Caleb
	00:38			SUB OUT: Courtney, JP
	00:28	62-59	Н3	GOOD! LAYUP by Rice, Eli [PNT]
	00:27			TIMEOUT 30sec
	00:27			SUB IN : Courtney, JP
	00:27			SUB OUT: Cothron, Caleb
GOOD! FT SHOT by Knox, Amarr	00:27	63-59	H 4	FOUL by Brinkley, Braden (P3T12)
				FOUL by Brinkley, Braden (F3112)
GOOD! FT SHOT by Knox, Amarr	00:24	64-59	H 5	
SUB IN : Shackelford, Jackson	00:24			SUB IN : Cothron, Caleb
SUB OUT: Alston, Christian	00:24			SUB OUT: Courtney, JP
REBOUND (DEF) by Moore, Regale	00:17			MISSED 3 PTR by Shaw, Kristian
MISSED FT SHOT by Moore, Regale	00:15			FOUL by Rice, Eli (P4T13)
REBOUND (OFF) by (DEADBALL)	00:15			
MISSED FT SHOT by Moore, Regale	00:15			REBOUND (DEF) by Shaw, Kristian
	00:08			MISSED 3 PTR by Rice, Eli
	00:08			REBOUND (OFF) by Cothron, Caleb
	00:06			TIMEOUT 30sec
SUP IN Ambrasa, Charvez				
SUB IN : Ambrose, Charvez	00:06			
SUB IN : Daniel, Javar	00:06			
SUB OUT: Shackelford, Jackson	00:06			
SUB OUT: Stokes, Matthew	00:06			
REBOUND (DEF) by Knox, Amarr	00:05			MISSED 3 PTR by Rice, Eli

Bartlett 64, Beech 59

	In	Off	2nd	Fast		
4th period-only	Paint	T/O	Chance	Break	Bench	
Beech	4	4	1	0	0	Score tied - 3 times.
Bartlett	2	2	2	0	2	Lead changed - 3 times.



Official Basketball Box Score -- Thru 1st Period Beech vs Bartlett 3/16/22 2:30 PM at Murphy Center (Murfreesboro, TN)



Beech 16 • 34-2

			Total	3-Ptr		Reb	oun	ids							
##	Player		FG-FGA	FG-FGA	FT-FTA	Off I	Def	Tot	PF	TP	Α	ТО	Blk	Stl	Min
00	Brown, Joseph		0-0	0-0	0-0	0	0	0	0	0	0	0	0	0	0+
02	Brinkley, Braden	*	1-1	0-0	0-0	0	0	0	0	2	0	1	0	0	6
03	Moore, Tyler	*	2-3	0-0	0-0	0	1	1	1	4	2	0	0	0	7
04	Shaw, Kristian	*	1-4	0-0	0-0	1	2	3	0	2	0	1	1	0	5
05	Paige, Andrew	*	3-3	0-0	2-3	2	3	5	1	8	1	0	1	0	5
11	Rice, Eli	*	0-4	0-1	0-0	1	1	2	0	0	0	0	0	0	8
12	Cothron, Caleb		0-0	0-0	0-0	0	0	0	0	0	0	0	0	1	1
23	Courtney, JP		0-0	0-0	0-0	0	0	0	0	0	0	0	0	0	2
24	Long, Jackson		0-0	0-0	0-0	0	0	0	2	0	0	0	0	0	2
	Team					0	0	0							
	Totals		7-15	0-1	2-3	4	7	11	4	16	3	2	2	1	-
1st	3FG %: 0-1 0.0%	-15 0-1 2-3	46.7% 0.0% 66.7%												Deadball ebounds 0

FT %: 2-3 66.7% Bartlett 14 • 34-6

			Total	3-Ptr		Reb	oun	ds							
##	Player		FG-FGA	FG-FGA	FT-FTA	Off [Def	Tot	PF	ΤP	А	ТО	Blk	Stl	Min
00	Jacobs, Jr, Terrence	*	0-3	0-1	0-0	0	2	2	0	0	0	0	0	1	5
01	Knox, Amarr	*	1-5	0-1	1-2	0	0	0	0	3	0	0	0	0	6
03	Crockett, Devin		1-1	0-0	0-0	0	0	0	0	2	1	0	0	0	3
04	Moore, Regale	*	0-0	0-0	0-0	1	0	1	0	0	0	1	0	0	4
05	Alston, Christian		1-3	1-3	0-0	0	0	0	0	3	0	1	0	0	3
10	Ambrose, Charvez	*	0-1	0-1	0-0	0	1	1	2	0	1	0	1	0	4
12	Shackelford, Jackson		1-2	0-0	0-0	3	1	4	0	2	0	0	0	0	3
20	Williams, Rashad		1-2	0-0	0-0	1	0	1	0	2	0	0	0	0	2
21	Stokes, Matthew	*	1-2	0-0	0-0	2	0	2	0	2	0	0	0	0	5
	Team					0	1	1							
	Totals		6-19	1-6	1-2	7	5	12	2	14	2	2	1	1	
1st	- FG %: 6-19 31.6% Game: 3FG %: 1-6 16.7% FT %: 1-2 50.0%	6-19 1-6 1-2	31.6% 16.7% 50.0%												Deadball Rebounds 0

Officials:

Technical fouls: Beech-None. Bartlett-None. Attendance:

Score by periods	1st	2nd	3rd	4th	Total
Beech	16	0	0	0	16
Bartlett	14	0	0	0	14

	In	Off	2nd	Fast	
Points	Paint	T/O	Chance	Break	Bench
BEECH	14	2	4	4	0
BARTLET	10	0	6	0	9

Last FG - BEECH 1st-00:21, BARTLETT 1st-00:09.

Largest lead - BEECH by 8 1st-04:22, BARTLETT None. BEECH led for 30:22. BARTLETT led for 00:00. Game was tied for -6:-22. Score tied - 1 time. Lead changed - 0 times.



Official Basketball Box Score -- Thru 2nd Period Beech vs Bartlett 3/16/22 2:30 PM at Murphy Center (Murfreesboro, TN)



Beech 29 • 34-2

			Total 3-Ptr Rebounds												
##	Player		FG-FGA	FG-FGA	FT-FTA	Off	Def	Tot	PF	TP	Α	ТО	Blk	Stl	Min
00	Brown, Joseph		0-0	0-0	0-0	0	0	0	0	0	0	0	0	0	0+
02	Brinkley, Braden	*	1-1	0-0	0-0	0	0	0	0	2	1	2	0	0	12
03	Moore, Tyler	*	3-4	0-0	0-0	0	1	1	3	6	2	0	0	0	9
04	Shaw, Kristian	*	2-9	0-0	0-1	1	4	5	0	4	0	1	1	1	13
05	Paige, Andrew	*	3-3	0-0	2-5	2	6	8	1	8	1	0	1	0	12
10	Nix, Tyler		0-0	0-0	0-0	0	0	0	1	0	1	0	0	0	1
11	Rice, Eli	*	2-8	0-2	2-4	1	2	3	1	6	0	1	0	0	16
12	Cothron, Caleb		0-0	0-0	0-0	0	0	0	0	0	0	0	0	1	1
23	Courtney, JP		1-1	0-0	1-2	1	0	1	0	3	0	0	0	0	8
24	Long, Jackson		0-0	0-0	0-0	0	0	0	2	0	0	0	0	0	3
	Team					0	0	0							
	Totals		12-26	0-2	5-12	5	13	18	8	29	5	4	2	2	-
1st	- FG %: 7-15 46.7% 2nd 3FG %: 0-1 0.0% FT %: 2-3 66.7%	45.5% G 0.0% 33.3%	ame: 12-26 0-2 5-12	0.0%										Deadball ebounds 2	

Bartlett 34 • 34-6

			Total 3-Ptr Rebound					ids _							
##	Player		FG-FGA	FG-FGA	FT-FTA	Off	Def	Tot	PF	TP	А	ТО	Blk	Stl	Min
00	Jacobs, Jr, Terrence	*	4-9	2-4	2-2	1	5	6	1	12	1	0	0	1	12
01	Knox, Amarr	*	1-6	0-2	2-4	0	2	2	2	4	0	1	0	0	11
02	Neville, Kylan		0-0	0-0	0-0	0	0	0	1	0	0	0	0	0	1
03	Crockett, Devin		1-1	0-0	0-0	0	0	0	0	2	1	0	0	0	6
04	Moore, Regale	*	0-2	0-2	0-0	1	0	1	2	0	1	1	0	1	9
05	Alston, Christian		2-4	1-3	0-0	1	1	2	2	5	0	1	0	0	6
10	Ambrose, Charvez	*	0-1	0-1	0-0	0	1	1	2	0	1	0	1	0	5
12	Shackelford, Jackson		2-3	1-1	0-0	3	1	4	0	5	0	0	0	0	6
20	Williams, Rashad		2-5	0-0	0-0	3	2	5	0	4	0	0	1	0	7
21	Stokes, Matthew	*	1-2	0-0	0-0	2	1	3	0	2	0	0	0	0	8
23	Johnson, Noah		0-1	0-1	0-0	0	0	0	0	0	0	0	0	0	1
35	Daniel, Javar		0-1	0-0	0-0	0	0	0	0	0	0	0	0	0	1
	Team					0	1	1							
	Totals		13-35	4-14	4-6	11	14	25	10	34	4	3	2	2	-
1st	- FG %: 6-19 31.6% 2nd:	7-16		ame: 13-35											Deadball
	3FG %: 1-6 16.7% FT %: 1-2 50.0%	3-8 3-4	37.5% 75.0%	4-14 4-6	28.6% 66.7%									R	ebounds 0

Officials:

Technical fouls: Beech-None. Bartlett-None. Attendance:

1st	2nd	3rd	4th	Total
16	13	0	0	29
14	20	0	0	34
	^{1st} 16 14			

Last FG - BEECH 2nd-01:07, BARTLETT 2nd-00:04.

Largest lead - BEECH by 8 1st-04:22, BARTLETT by 5 2nd-02:26. BEECH led for 10:15. BARTLETT led for 19:15. Game was tied for -5:-30.

	In	Off	2nd	Fast	
Points	Paint	T/O	Chance	Break	Bench
BEECH	24	4	6	8	3
BARTLET	18	0	12	2	16

Score tied - 3 times. Lead changed - 1 time.



Official Basketball Box Score -- Thru 3rd Period Beech vs Bartlett 3/16/22 2:30 PM at Murphy Center (Murfreesboro, TN)



Beech 48 • 34-2

			Total 3-Ptr Rebounds												
##	Player		FG-FGA	FG-FGA	FT-FTA	Off	Def	Tot	PF	TP	А	ТО	Blk	Stl	Min
00	Brown, Joseph		0-0	0-0	0-0	0	0	0	0	0	0	0	0	0	0+
02	Brinkley, Braden	*	3-4	1-2	1-1	1	0	1	0	8	2	2	0	1	20
03	Moore, Tyler	*	4-5	0-0	1-2	0	1	1	3	9	2	0	0	0	13
04	Shaw, Kristian	*	4-13	1-2	4-5	1	6	7	1	13	0	2	1	1	21
05	Paige, Andrew	*	3-5	0-0	2-5	3	6	9	3	8	2	0	1	0	17
10	Nix, Tyler		0-0	0-0	0-0	0	0	0	1	0	1	0	0	0	1
11	Rice, Eli	*	2-10	0-3	3-6	2	5	7	1	7	0	2	0	0	22
12	Cothron, Caleb		0-0	0-0	0-0	0	0	0	0	0	0	0	0	1	1
23	Courtney, JP		1-1	0-0	1-2	1	2	3	0	3	0	0	0	0	14
24	Long, Jackson		0-0	0-0	0-0	0	0	0	2	0	0	0	0	0	7
	Team					0	1	1							
	Totals		17-38	2-7	12-21	8	21	29	11	48	7	6	2	3	-
1st	- FG %: 7-15 46.7% 2 3FG %: 0-1 0.0% FT %: 2-3 66.7%	2nd: 5-11 0-1 3-9	45.5% 0.0% 33.3%	3rd: 5-12 2-5 7-9	41.7% 40.0% 77.8%	Game:	17-3 2-7 12-2	2	4.7% 8.6% 7.1%						Deadball ebounds 3

Bartlett 45 • 34-6

			Total 3-Ptr Rebounds												
##	Player		FG-FGA	FG-FGA	FT-FTA	Off	Def	Tot	PF	TP	А	ТО	Blk	Stl	Min
00	Jacobs, Jr, Terrence	*	6-13	3-6	2-2	1	6	7	3	17	1	1	0	1	18
01	Knox, Amarr	*	2-8	0-3	2-6	0	2	2	3	6	1	2	0	0	18
02	Neville, Kylan		0-1	0-0	0-0	0	0	0	1	0	0	0	0	0	3
03	Crockett, Devin		1-1	0-0	0-0	0	1	1	1	2	1	1	0	0	11
04	Moore, Regale	*	0-3	0-2	0-0	1	1	2	2	0	1	1	0	1	14
05	Alston, Christian		2-5	1-4	0-0	1	1	2	2	5	0	1	0	0	7
10	Ambrose, Charvez	*	0-1	0-1	0-0	0	1	1	2	0	1	0	1	0	9
12	Shackelford, Jackson		2-3	1-1	0-0	3	1	4	0	5	1	0	0	0	9
20	Williams, Rashad		2-5	0-0	0-0	3	2	5	2	4	0	0	1	0	10
21	Stokes, Matthew	*	3-4	0-0	0-1	2	3	5	1	6	0	0	0	0	13
23	Johnson, Noah		0-1	0-1	0-0	0	0	0	0	0	0	0	0	0	1
35	Daniel, Javar		0-1	0-0	0-0	0	0	0	0	0	0	0	0	0	1
	Team					0	1	1	1						
	Totals		18-46	5-18	4-9	11	19	30	18	45	6	6	2	2	-
1st	- FG %: 6-19 31.6% 2nd: 3FG %: 1-6 16.7% FT %: 1-2 50.0%	7-16 3-8 3-4	43.8% 37.5% 75.0%	3rd: 5-11 1-4 0-3	45.5% 25.0% 0.0%	Game:	18-4 5-18 4-9	3 2	9.1% 7.8% 4.4%						Deadball ebounds 1

Officials:

Technical fouls: Beech-None. Bartlett-TEAM. Attendance:

Score by periods	1st	2nd	3rd	4th	Total
Beech	16	13	19	0	48
Bartlett	14	20	11	0	45

	In	Off	2nd	Fast	
Points	Paint	T/O	Chance	Break	Bench
BEECH	30	9	8	10	3
BARTLET	26	4	12	2	16

Last FG - BEECH 3rd-00:28, BARTLETT 3rd-00:05.

Largest lead - BEECH by 8 1st-04:22, BARTLETT by 7 3rd-07:49. BEECH led for 20:41. BARTLETT led for 07:36. Game was tied for -4:-17. Score tied - 6 times. Lead changed - 4 times.



Official Basketball Box Score -- Game Totals -- Final Statistics Bartlett vs Dobyns Bennett 3/18/22 1:15 PM at Murphy Center (Murfreesboro, TN)



Bartlett 69 • 34-7

			Total 3-Ptr Rebounds												
##	Player		FG-FGA	FG-FGA	FT-FTA	Off	Def	Tot	PF	TP	Α	ТО	Blk	Stl	Min
00	Jacobs, JR	*	8-13	2-4	0-0	2	4	6	3	18	3	5	0	2	28
01	Knox, Amarr	*	12-18	2-5	7-7	0	2	2	4	33	1	2	0	0	31
02	Neville, KJ		0-0	0-0	0-0	0	0	0	0	0	0	1	0	0	2
03	Crockett, Devin		0-0	0-0	0-0	0	0	0	1	0	1	0	0	0	14
04	Moore, Regale	*	1-6	0-4	0-0	0	0	0	3	2	1	2	0	0	22
05	Alston, Christian		2-5	0-2	0-0	1	3	4	1	4	0	0	1	1	15
10	Ambrose, Charvez	*	2-7	0-3	0-0	0	1	1	0	4	0	1	0	1	23
11	Hampton, Quaylan		0-0	0-0	0-0	0	0	0	0	0	0	0	0	0	2
12	Shackelford, Jackson		0-1	0-1	2-2	1	1	2	2	2	0	2	0	0	21
20	Williams, Rashad		1-2	0-0	0-2	1	0	1	1	2	0	0	0	0	6
21	Stokes, Matthew	*	1-2	0-0	2-3	2	4	6	2	4	0	0	1	1	15
23	Johnson, Noah		0-0	0-0	0-0	0	1	1	0	0	0	0	0	0	1
	Team					2	1	3							
	Totals		27-54	4-19	11-14	9	17	26	17	69	6	13	2	5	180
1st	: - FG %: 4-12 33.3% 2nd: 3FG %: 0-5 0.0% FT %: 6-6 100.0%	7-15 0-2 4-7	46.7% 0.0% 57.1%	3rd: 6-14 0-7 1-1	42.9% 0.0% 100.0%	4th:	6-9 4-5 0-0	80	6.7% 0.0% 0.0%	Game	: 27- 4-1 11-	19 2	50.0% 21.1% 78.6%		Deadball ebounds 1

Dobyns Bennett 70 • 32-6

			Total												
##	Player		FG-FGA	FG-FGA	FT-FTA	Off	Def	Tot	PF	TP	Α	ТО	Blk	Stl	Min
00	Gillespie, Jonavan	*	9-10	5-5	4-4	1	4	5	2	27	2	4	0	0	36
01	Stump, Brady	*	5-11	1-4	0-0	0	2	2	2	11	3	4	0	0	29
02	Metz, Carter	*	5-9	0-0	1-2	1	2	3	2	11	0	2	1	0	31
10	Tincher, McKinley		1-1	1-1	0-0	0	1	1	2	3	1	0	0	1	14
14	Browder, Jack	*	5-11	1-1	2-2	3	5	8	4	13	3	3	1	1	29
21	Allen, Gregory		0-1	0-0	0-0	0	0	0	1	0	0	1	0	0	7
23	Hale, Malachi	*	2-6	1-3	0-0	1	3	4	1	5	1	3	4	1	34
	Team					0	3	3							
	Totals		27-49	9-14	7-8	6	20	26	14	70	10	17	6	3	180
1st	- FG %: 9-14 64.3% 3FG %: 2-2 100.0% FT %: 2-2 100.0%	2nd: 6-11 2-3 1-2	54.5% 66.7% 50.0%	3rd: 4-10 4-6 0-0	40.0% 66.7% 0.0%	4th:	4-8 0-1 4-4	-	0.0% 0.0% 0.0%	Game	e: 27- 9- 7-	14 (55.1% 64.3% 87.5%	-	Deadball ebounds 0

Officials: Terrence McClain, Corey Herald, Shelico Franklin Technical fouls: Bartlett-None. Dobyns Bennett-None. Attendance:

Score by periods	1st	2nd	3rd	4th	OT	Total	
Bartlett	14	18	13	16	8	69	Points
Dobyns Bennett	22	15	12	12	9	70	BARTLET DB

Last FG - BARTLETT OT-00:15, DB OT-00:02. Largest lead - BARTLETT by 4 1st-05:33, DB by 15 2nd-06:58. BARTLETT led for 07:44. DB led for 26:18. Game was tied for 01:43. Score tied - 3 times. Lead changed - 13 times.

2nd

10

8

Chance Break

Fast

6

8

Bench

8

3

Off

T/O

16

19

In

Paint

44

30



Bartlett vs Dobyns Bennett 3/18/22 1:15 PM at Murphy Center (Murfreesboro, TN) 1st PERIOD Play-by-Play (Page 1) Time Score Margin HOME/VISITOR



Time	Coore	Manain		-	-	• •	-					
07:45	Score	Margin	HOME/VISITOR MISSED LAYUP by Stokes, Matthew	00:07	22-14	Margin H 8	HOME	DI JUMPE	R by Kno	v Amarr		
07:45			BLOCK by Hale, Malachi	00.07	22-14	110	000	D: JOINI L		A, Aman		
07:44			REBOUND (OFF) by Stokes, Matthew					In	Off	2nd	Fast	
07:43			FOUL by Hale, Malachi (P1T1)			1st perio	od-only	Paint	T/O	Chance	Break	Bench
07:43	0-1	V 1	GOOD! FT SHOT by Stokes, Matthew				Bartlett	6	2	6	0	2
07:43	0-2	V 2	GOOD! FT SHOT by Stokes, Matthew			Dobyns E	Bennett	12	9	4	0	0
07:14			MISSED JUMPER by Hale, Malachi									
07:14			REBOUND (DEF) by Stokes, Matthew									
06:45 06:45			MISSED 3 PTR by Ambrose, Charvez REBOUND (DEF) by Gillespie, Jonavan									
06:21			MISSED JUMPER by Metz, Carter									
06:21			REBOUND (DEF) by Stokes, Matthew									
05:57			MISSED LAYUP by Ambrose, Charvez									
05:57			BLOCK by Browder, Jack									
05:57			REBOUND (OFF) by (TEAM)									
05:56			FOUL by Moore, Regale (P1T1)									
05:56 05:47			TURNOVR by Moore, Regale TURNOVR by Gillespie, Jonavan									
05:33	0-4	V 4	GOOD! LAYUP by Knox, Amarr [PNT]									
05:16	3-4	V 1	GOOD! 3 PTR by Gillespie, Jonavan									
04:53			MISSED 3 PTR by Knox, Amarr									
04:53			REBOUND (DEF) by Hale, Malachi									
04:52			FOUL by Stokes, Matthew (P1T2)									
04:45			MISSED JUMPER by Browder, Jack									
04:45 04:43	5-4	H 1	REBOUND (OFF) by Browder, Jack GOOD! TIP-IN by Browder, Jack [PNT]									
04:43	5-6	V 1	GOOD! LAYUP by Jacobs, JR [PNT]									
04:26	00	• •	TURNOVR by Gillespie, Jonavan									
04:17			TURNOVR by Jacobs, JR									
04:16			STEAL by Tincher, McKinley									
04:13			FOUL by Knox, Amarr (P1T3)									
04:13	6-6	T 1	GOOD! FT SHOT by Gillespie, Jonavan									
04:13 04:00	7-6	H 1	GOOD! FT SHOT by Gillespie, Jonavan									
04:00			MISSED JUMPER by Moore, Regale REBOUND (OFF) by Shackelford, Jackson									
03:58			FOUL by Browder, Jack (P1T2)									
03:49	7-8	V 1	GOOD! LAYUP by Jacobs, JR [PNT]									
03:37	9-8	H 1	GOOD! JUMPER by Metz, Carter [PNT]									
03:24			MISSED 3 PTR by Shackelford, Jackson									
03:24	44.0		REBOUND (DEF) by Gillespie, Jonavan									
03:16 02:47	11-8	H 3	GOOD! JUMPER by Gillespie, Jonavan [PNT] MISSED 3 PTR by Jacobs, JR									
02:47			REBOUND (DEF) by Gillespie, Jonavan									
02:40	13-8	H 5	GOOD! JUMPER by Gillespie, Jonavan									
02:27			TURNOVR by Jacobs, JR									
02:27			STEAL by Browder, Jack									
02:21	15-8	Η 7	GOOD! JUMPER by Metz, Carter [PNT]									
02:21			ASSIST by Tincher, McKinley									
01:56 01:56			MISSED 3 PTR by Moore, Regale REBOUND (OFF) by (TEAM)									
01:43			FOUL by Allen, Gregory (P1T3)									
01:43	15-9	H 6	GOOD! FT SHOT by Shackelford, Jackson									
01:43	15-10	H 5	GOOD! FT SHOT by Shackelford, Jackson									
01:35			MISSED JUMPER by Metz, Carter									
01:35			REBOUND (DEF) by Stokes, Matthew									
01:27	15 11	11.4	FOUL by Tincher, McKinley (P1T4)									
01:27 01:27	15-11 15-12	H 4 H 3	GOOD! FT SHOT by Knox, Amarr GOOD! FT SHOT by Knox, Amarr									
01:27	10-12	11.5	MISSED LAYUP by Stump, Brady									
01:12			BLOCK by Stokes, Matthew									
01:10			REBOUND (OFF) by Browder, Jack									
01:08	17-12	H 5	GOOD! LAYUP by Browder, Jack [PNT]									
01:00			TURNOVR by Shackelford, Jackson									
00:42	19-12	Η7	GOOD! LAYUP by Metz, Carter [PNT]									
00:27			TURNOVR by Neville, KJ									
00:26 00:24			STEAL by Hale, Malachi FOUL by Shackelford, Jackson (P1T4)									
00:24	22-12	H 10	GOOD! 3 PTR by Gillespie, Jonavan									
00:20			ASSIST by Stump, Brady									



Bartlett vs Dobyns Bennett 3/18/22 1:15 PM at Murphy Center (Murfreesboro, TN) 2nd PERIOD Play-by-Play (Page 1)



T!	Contra	Morel		T:	Sec	Manada						
07:49	Score 24-14	Margin H 10	HOME/VISITOR GOOD! JUMPER by Browder, Jack [PNT]	Time 01:00	Score	Margin		<u>VISITOR</u> IND (DEF)	by Motz	Carter		
07:49	24-14	пIV	ASSIST by Stump, Brady	01:00				L by Knox,				
07:49			TURNOVR by Knox, Amarr	00:58	37-30	Н7		FT SHOT				
07:25	26-14	H 12	GOOD! JUMPER by Metz, Carter	00:58	57 50	117		D FT SHO				
07:08	2011		MISSED LAYUP by Ambrose, Charvez	00:58						on, Christian		
07:08			BLOCK by Hale, Malachi	00:39						, Christian		
07:07			REBOUND (OFF) by Jacobs, JR	00:39				IND (DEF)				
07:04			MISSED 3 PTR by Knox, Amarr	00:37				VR by Gil				
07:04			REBOUND (DEF) by Stump, Brady	00:29			FOUL	y Tincher,	McKinley	(P2T8)		
06:58	29-14	H 15	GOOD! 3 PTR by Gillespie, Jonavan [FB]	00:29	37-31	H 6		D! FT SH				
06:58			ASSIST by Browder, Jack	00:29	37-32	H 5		D! FT SH				
06:44			MISSED JUMPER by Jacobs, JR	00:03) JUMPER				
06:44	20.17	11 1 2	REBOUND (OFF) by Stokes, Matthew	00:03			REB	JUND (DE	F) by Jon	nson, Noah		
06:42 06:42	29-16	H 13	GOOD! LAYUP by Stokes, Matthew [PNT] FOUL by Browder, Jack (P2T5)					In	Off	2nd	Fast	
06:42			MISSED FT SHOT by Stokes, Matthew			2nd peri	iod-only	Paint	T/0	Chance	Break	Bench
06:42			REBOUND (DEF) by Browder, Jack				Bartlett	14	8	2	4	4
06:30			MISSED LAYUP by Browder, Jack			Dobyns		6	2	0	8	0
06:30			REBOUND (DEF) by Stokes, Matthew									
06:24			FOUL by Browder, Jack (P3T6)									
06:24	29-17	H 12	GOOD! FT SHOT by Knox, Amarr									
06:24	29-18	H 11	GOOD! FT SHOT by Knox, Amarr									
06:19			TURNOVR by Allen, Gregory									
06:19			STEAL by Jacobs, JR									
06:18	29-20	H 9	GOOD! LAYUP by Ambrose, Charvez [FB/PNT]									
06:18			ASSIST by Jacobs, JR									
06:09			TURNOVR by Metz, Carter									
06:09 05:57			TIMEOUT 30sec MISSED JUMPER by Jacobs, JR									
05:56			REBOUND (OFF) by Williams, Rashad									
05:54			FOUL by Stump, Brady (P1T7)									
05:54			MISSED FT SHOT by Williams, Rashad									
05:54			REBOUND (OFF) by (DEADBALL)									
05:54			MISSED FT SHOT by Williams, Rashad									
05:54			REBOUND (DEF) by Metz, Carter									
05:53			FOUL by Moore, Regale (P2T5)									
05:52			TURNOVR by Stump, Brady									
05:40			MISSED JUMPER by Knox, Amarr									
05:40 05:38			BLOCK by Hale, Malachi									
05:38	31-20	H 11	REBOUND (DEF) by Stump, Brady GOOD! LAYUP by Stump, Brady [FB/PNT]									
05:17	31-20		MISSED LAYUP by Alston, Christian									
05:17			BLOCK by Hale, Malachi									
05:16			REBOUND (DEF) by Tincher, McKinley									
05:08	33-20	H 13	GOOD! LAYUP by Stump, Brady [PNT]									
04:47	33-22	H 11	GOOD! LAYUP by Williams, Rashad [PNT]									
04:47			ASSIST by Jacobs, JR									
04:30			MISSED JUMPER by Stump, Brady									
04:30			REBOUND (DEF) by Alston, Christian									
04:13 04:13			TURNOVR by Jacobs, JR TIMEOUT TEAM									
04:13			FOUL by Stokes, Matthew (P2T6)									
03:41			TURNOVR by Hale, Malachi									
03:26	33-24	H 9	GOOD! LAYUP by Knox, Amarr [PNT]									
03:26			ASSIST by Crockett, Devin									
02:54			MISSED LAYUP by Allen, Gregory									
02:54			BLOCK by Alston, Christian									
02:53			REBOUND (DEF) by (TEAM)									
02:32	33-26	Η7	GOOD! LAYUP by Knox, Amarr [PNT]									
02:05			MISSED 3 PTR by Hale, Malachi									
02:05	22.20	115	REBOUND (DEF) by Knox, Amarr									
01:53	33-28	H 5	GOOD! JUMPER by Alston, Christian [PNT]									
01:34 01:33			TURNOVR by Stump, Brady STEAL by Ambrose, Charvez									
01:33	33-30	H 3	GOOD! LAYUP by Ambrose, Charvez [FB/PNT]									
01:17	36-30	H 6	GOOD! 3 PTR by Gillespie, Jonavan [FB]									
01:17	00 00	.15	ASSIST by Hale, Malachi									
01:00			MISSED LAYUP by Knox, Amarr									
01:00			BLOCK by Metz, Carter									



Bartlett vs Dobyns Bennett 3/18/22 1:15 PM at Murphy Center (Murfreesboro, TN) 3rd PERIOD Play-by-Play (Page 1)



Time Score Margin HOME/VISITOR

07:48	37-34	H 3	GOOD! LAYUP by Knox, Amarr [PNT]						
07:34			TURNOVR by Metz, Carter		In	Off	2nd	Fast	
07:16			MISSED 3 PTR by Ambrose, Charvez	3rd period-only	Paint	T/O	Chance	Break	Bench
07:16			REBOUND (DEF) by Hale, Malachi	Bartlett	12	4	0	2	0
07:04			MISSED 3 PTR by Stump, Brady	Dobyns Bennett	0	0	0	0	3
07:04			REBOUND (DEF) by Jacobs, JR	-					

07:04			REBOUND (DEF) by Jacobs, JR	
06:54			MISSED 3 PTR by Moore, Regale	
06:54			REBOUND (OFF) by Jacobs, JR	
06:44			MISSED 3 PTR by Moore, Regale	
06:44			REBOUND (DEF) by Gillespie, Jonavan	
06:35			MISSED JUMPER by Gillespie, Jonavan	
06:35			REBOUND (DEF) by Jacobs, JR	
			MISSED 3 PTR by Knox, Amarr	
06:28			a .	
06:28			REBOUND (DEF) by Browder, Jack	
06:03			TURNOVR by Hale, Malachi	
06:03			STEAL by Stokes, Matthew	
05:52			MISSED 3 PTR by Jacobs, JR	
05:52			REBOUND (DEF) by (TEAM)	
05:37			FOUL by Jacobs, JR (P1T1)	
05:36			MISSED JUMPER by Browder, Jack	
05:36			REBOUND (DEF) by Jacobs, JR	
05:16			MISSED LAYUP by Williams, Rashad	
05:16			REBOUND (DEF) by Browder, Jack	
04:57	40-34	Η6	GOOD! 3 PTR by Tincher, McKinley	
04:57			ASSIST by Gillespie, Jonavan	
04:42	40-36	H 4	GOOD! JUMPER by Jacobs, JR [PNT]	
04:41			TIMEOUT 30sec	
04:25	43-36	Η7	GOOD! 3 PTR by Browder, Jack	
04:25	10 00	,	ASSIST by Stump, Brady	
04:15			MISSED 3 PTR by Ambrose, Charvez	
04:15			REBOUND (DEF) by (TEAM)	
04:06			FOUL by Williams, Rashad (P1T2)	
04:00	46-36	H 10	GOOD! 3 PTR by Gillespie, Jonavan	
	40-30	11 10	ASSIST by Browder, Jack	
04:00				
03:43			FOUL by Moore, Regale (P3T3)	
03:43			TURNOVR by Moore, Regale	
03:25			MISSED JUMPER by Hale, Malachi	
03:25			REBOUND (OFF) by Hale, Malachi	
03:18			TURNOVR by Hale, Malachi	
03:18			STEAL by Alston, Christian	
03:18			FOUL by Gillespie, Jonavan (P1T1)	
02:47	46-38	H 8	GOOD! LAYUP by Moore, Regale [PNT]	
02:30	49-38	H 11	GOOD! 3 PTR by Hale, Malachi	
02:30			ASSIST by Gillespie, Jonavan	
02:16			MISSED 3 PTR by Moore, Regale	
02:16			REBOUND (DEF) by Browder, Jack	
02:06			FOUL by Crockett, Devin (P1T4)	
01:47			TURNOVR by Browder, Jack	
01:38	49-40	Η9	GOOD! LAYUP by Knox, Amarr [PNT]	
01:28			MISSED 3 PTR by Hale, Malachi	
01:28			REBOUND (DEF) by Knox, Amarr	
01:20	49-42	Η7	GOOD! LAYUP by Knox, Amarr [FB/PNT]	
00:59			MISSED JUMPER by Browder, Jack	
00:59			REBOUND (DEF) by Alston, Christian	
00:34	49-44	H 5	GOOD! LAYUP by Knox, Amarr [PNT]	
00:34	17 77	115	FOUL by Browder, Jack (P4T2)	
00:34	49-45	H 4	GOOD! FT SHOT by Knox, Amarr	
00:04	47-40	114	TURNOVR by Gillespie, Jonavan	
00:02				
00.01			STEAL by Jacobs, JR	



Bartlett vs Dobyns Bennett 3/18/22 1:15 PM at Murphy Center (Murfreesboro, TN) 4th PERIOD Play-by-Play (Page 1)



Time Sco	re Margin HOME/VISITOR	Time	Score	Margin HOME	VISITOR				
07:56	TURNOVR by Browder, Jack								
07:40	MISSED 3 PTR by Alston, Christian				In	Off	2nd	Fast	
07:40	REBOUND (DEF) by Hale, Malachi			4th period-only	Paint	T/O	Chance	Break	Bench
07:30	FOUL by Knox, Amarr (P3T5)			Bartlett	4	2	2	0	2
07:24	MISSED 3 PTR by Stump, Brady			Dobyns Bennett	6	6	2	0	0
07:24	REBOUND (DEF) by Shackelford, Jackson								
07:15	MISSED LAYUP by Jacobs, JR								
07:15	REBOUND (OFF) by Alston, Christian								

07:15			REBOUND (OFF) by Alston, Christian
06:51	49-47	H 2	GOOD! JUMPER by Alston, Christian [PNT]
06:15	51-47	H 4	GOOD! LAYUP by Stump, Brady [PNT]
05:43	51-50	H 1	GOOD! 3 PTR by Knox, Amarr
05:17	53-50	H 3	GOOD! LAYUP by Stump, Brady [PNT]
04:43	53-53	T 2	GOOD! 3 PTR by Jacobs, JR
04:43			ASSIST by Knox, Amarr
04:38			TIMEOUT TEAM
04:24			MISSED JUMPER by Metz, Carter
04:24			REBOUND (OFF) by Browder, Jack
04:23			FOUL by Jacobs, JR (P2T6)
03:42			MISSED LAYUP by Browder, Jack
03:42			REBOUND (OFF) by Gillespie, Jonavan
03:40	55-53	H 2	GOOD! JUMPER by Gillespie, Jonavan
03:40			FOUL by Shackelford, Jackson (P2T7)
03:40			TURNOVR by Shackelford, Jackson
03:40	56-53	H 3	GOOD! FT SHOT by Browder, Jack
03:40	57-53	Η4	GOOD! FT SHOT by Browder, Jack
03:25	57-56	H 1	GOOD! 3 PTR by Knox, Amarr
02:44			MISSED LAYUP by Browder, Jack
02:44			REBOUND (DEF) by Ambrose, Charvez
02:20			FOUL by Knox, Amarr (P4T8)
02:20			TURNOVR by Knox, Amarr
02:20			TIMEOUT TEAM
02:09			TURNOVR by Stump, Brady
01:41	57-58	V 1	GOOD! LAYUP by Jacobs, JR [PNT]
01:35			TURNOVR by Stump, Brady
01:13			FOUL by Metz, Carter (P1T3)
01:12			FOUL by Stump, Brady (P2T4)
01:07			TURNOVR by Jacobs, JR
00:44	59-58	H 1	GOOD! JUMPER by Browder, Jack [PNT]
00:34			TIMEOUT TEAM
00:24			MISSED LAYUP by Knox, Amarr
00:24			REBOUND (DEF) by Browder, Jack
00:22			TURNOVR by Browder, Jack
00:21			TURNOVR by Ambrose, Charvez
00:21			TIMEOUT TEAM
00:17			FOUL by Alston, Christian (P1T9)
00:12	60-58	H 2	GOOD! FT SHOT by Gillespie, Jonavan
00:12	61-58	H 3	GOOD! FT SHOT by Gillespie, Jonavan
00:12			TIMEOUT TEAM
00:10			FOUL by Metz, Carter (P2T5)
80:00			FOUL by Gillespie, Jonavan (P2T6)
80:00			TIMEOUT 30sec
00:06	61-61	T 3	GOOD! 3 PTR by Jacobs, JR
00:06			ASSIST by Moore, Regale



00:56

00:14

00:46 66-67 00:46

00:31 68-67

00:15 68-69

TIMEOUT TEAM

ASSIST by Jacobs, JR

TIMEOUT TEAM 00:02 70-69 H 1 GOOD! JUMPER by Hale, Malachi [PNT]

GOOD! LAYUP by Knox, Amarr [PNT]

GOOD! LAYUP by Gillespie, Jonavan [PNT]

GOOD! LAYUP by Knox, Amarr [PNT]

V 1

H 1

V 1

Bartlett vs Dobyns Bennett 3/18/22 1:15 PM at Murphy Center (Murfreesboro, TN) OT PERIOD Play-by-Play (Page 1)



Time Score Margin HOME/VISITOR

03:43	61-63	V 2	GOOD! JUMPER by Jacobs, JR [PNT]						
03:08			MISSED JUMPER by Metz, Carter		In	Off	2nd	Fast	
03:08			REBOUND (DEF) by Jacobs, JR	OT period-only	Paint	T/O	Chance	Break	Ber
01:50	61-65	V 4	GOOD! LAYUP by Jacobs, JR [PNT]	Bartlett	8	0	0	0	(
01:34	64-65	V 1	GOOD! 3 PTR by Stump, Brady	Dobyns Bennett	6	2	2	0	(
01:34			ASSIST by Browder, Jack						
01:14			FOUL by Jacobs, JR (P3T10)						
01:14			TURNOVR by Jacobs, JR						
01:01			MISSED 3 PTR by Stump, Brady						
01:01			REBOUND (OFF) by Metz, Carter						
00:58	66-65	H 1	GOOD! LAYUP by Metz, Carter [PNT]						



Official Basketball Box Score -- Thru 1st Period Bartlett vs Dobyns Bennett 3/18/22 1:15 PM at Murphy Center (Murfreesboro, TN)



Bartlett 14 • 34-7

			Total	3-Ptr		Re	bound	S							
##	Player		FG-FGA	FG-FGA	FT-FTA	Off	Def	Tot	PF	TP	Α	TO	Blk	Stl	Min
00	Jacobs, JR	*	2-3	0-1	0-0	0	0	0	0	4	0	2	0	0	6
01	Knox, Amarr	*	2-3	0-1	2-2	0	0	0	1	6	0	0	0	0	5
02	Neville, KJ		0-0	0-0	0-0	0	0	0	0	0	0	1	0	0	1
03	Crockett, Devin		0-0	0-0	0-0	0	0	0	0	0	0	0	0	0	2
04	Moore, Regale	*	0-2	0-1	0-0	0	0	0	1	0	0	1	0	0	6
05	Alston, Christian		0-0	0-0	0-0	0	0	0	0	0	0	0	0	0	1
10	Ambrose, Charvez	*	0-2	0-1	0-0	0	0	0	0	0	0	0	0	0	3
12	Shackelford, Jackson		0-1	0-1	2-2	1	0	1	1	2	0	1	0	0	4
20	Williams, Rashad		0-0	0-0	0-0	0	0	0	0	0	0	0	0	0	2
21	Stokes, Matthew	*	0-1	0-0	2-2	1	3	4	1	2	0	0	1	0	5
	Team					2	0	2							
	Totals		4-12	0-5	6-6	4	3	7	4	14	0	5	1	0	-
	1st - FG %: 4-12 33.3% 3FG %: 0-5 0.0% FT %: 6-6 100.0%	Game: 4-12 0-5 6-6	33.3% 0.0% 100.0%												Deadball Rebounds 0

Dobyns Bennett 22 • 32-6

			Total	3-Ptr		Re	bound	ls							
##	Player		FG-FGA	FG-FGA	FT-FTA	Off	Def	Tot	PF	TP	А	TO	Blk	Stl	Min
00	Gillespie, Jonavan	*	4-4	2-2	2-2	0	3	3	0	12	0	2	0	0	7
01	Stump, Brady	*	0-1	0-0	0-0	0	0	0	0	0	1	0	0	0	5
02	Metz, Carter	*	3-5	0-0	0-0	0	0	0	0	6	0	0	0	0	6
10	Tincher, McKinley		0-0	0-0	0-0	0	0	0	1	0	1	0	0	1	4
14	Browder, Jack	*	2-3	0-0	0-0	2	0	2	1	4	0	0	1	1	7
21	Allen, Gregory		0-0	0-0	0-0	0	0	0	1	0	0	0	0	0	2
23	Hale, Malachi	*	0-1	0-0	0-0	0	1	1	1	0	0	0	1	1	5
	Team					0	0	0							
	Totals		9-14	2-2	2-2	2	4	6	4	22	2	2	2	3	-
	1st - FG %: 9-14 64.3% 3FG %: 2-2 100.0% FT %: 2-2 100.0%	Game: 9-14 2-2 2-2	64.3% 100.0% 100.0%												Deadball Rebounds 0

Officials: Terrence McClain, Corey Herald, Shelico Franklin Technical fouls: Bartlett-None. Dobyns Bennett-None. Attendance:

Score by periods	1st	2nd	3rd	4th	OT	Total		In	Off	2nd	Fast	
Bartlett	14	0	0	0	0	14	Points	Paint	T/O	Chance	Break	Bench
Dobyns Bennett	22	0	0	0	0	22	BARTLETT DB	6 12	2 9	6 4	0	2

Last FG - BARTLETT 1st-00:07, DB 1st-00:20. Largest lead - BARTLETT by 4 1st-05:33, DB by 10 1st-00:20. BARTLETT led for 03:36. DB led for 32:07. Game was tied for -7:-43. Score tied - 1 time.

Lead changed - 5 times.



Official Basketball Box Score -- Thru 2nd Period Bartlett vs Dobyns Bennett 3/18/22 1:15 PM at Murphy Center (Murfreesboro, TN)



Bartlett 32 • 34-7

			Total	3-Ptr		Re	bound	s.							
##	Player		FG-FGA	FG-FGA	FT-FTA	Off	Def	Tot	PF	TP	Α	TO	Blk	Stl	Min
00	Jacobs, JR	*	2-5	0-1	0-0	1	0	1	0	4	2	3	0	1	10
01	Knox, Amarr	*	4-8	0-2	6-6	0	1	1	2	14	0	1	0	0	13
02	Neville, KJ		0-0	0-0	0-0	0	0	0	0	0	0	1	0	0	1
03	Crockett, Devin		0-0	0-0	0-0	0	0	0	0	0	1	0	0	0	7
04	Moore, Regale	*	0-2	0-1	0-0	0	0	0	2	0	0	1	0	0	8
05	Alston, Christian		1-3	0-1	0-0	0	2	2	0	2	0	0	1	0	7
10	Ambrose, Charvez	*	2-5	0-1	0-0	0	0	0	0	4	0	0	0	1	8
12	Shackelford, Jackson		0-1	0-1	2-2	1	0	1	1	2	0	1	0	0	9
20	Williams, Rashad		1-1	0-0	0-2	1	0	1	0	2	0	0	0	0	4
21	Stokes, Matthew	*	1-2	0-0	2-3	2	4	6	2	4	0	0	1	0	7
23	Johnson, Noah		0-0	0-0	0-0	0	1	1	0	0	0	0	0	0	0+
	Team					2	1	3							
	Totals		11-27	0-7	10-13	7	9	16	7	32	3	7	2	2	-
	1st - FG %: 4-12 33.3% 3FG %: 0-5 0.0%	2nd: 7-15 0-2	46.7% 0.0%	Game: 11-27 0-7	40.7% 0.0%										Deadball Rebounds
	FT %: 6-6 100.0%	4-7	57.1%	10-13	76.9%									r	1

Dobyns Bennett 37 • 32-6

			Total	3-Ptr		Re	bound	ls .							
##	Player		FG-FGA	FG-FGA	FT-FTA	Off	Def	Tot	PF	TP	А	TO	Blk	Stl	Min
00	Gillespie, Jonavan	*	6-6	4-4	2-2	0	3	3	0	18	0	3	0	0	15
01	Stump, Brady	*	2-5	0-0	0-0	0	2	2	1	4	2	2	0	0	12
02	Metz, Carter	*	4-6	0-0	1-2	0	2	2	0	9	0	1	1	0	14
10	Tincher, McKinley		0-0	0-0	0-0	0	1	1	2	0	1	0	0	1	8
14	Browder, Jack	*	3-5	0-0	0-0	2	1	3	3	6	1	0	1	1	9
21	Allen, Gregory		0-1	0-0	0-0	0	0	0	1	0	0	1	0	0	6
23	Hale, Malachi	*	0-2	0-1	0-0	0	1	1	1	0	1	1	4	1	13
	Team					0	1	1							
	Totals		15-25	4-5	3-4	2	11	13	8	37	5	8	6	3	-
	1st - FG %: 9-14 64.3% 3FG %: 2-2 100.0% FT %: 2-2 100.0%	2nd: 6-11 2-3 1-2	54.5% 66.7% 50.0%	Game: 15-25 4-5 3-4	60.0% 80.0% 75.0%										Deadball ebounds 0

Officials: Terrence McClain, Corey Herald, Shelico Franklin Technical fouls: Bartlett-None. Dobyns Bennett-None. Attendance:

Score by periods	1st	2nd	3rd	4th	OT	Total]	In	Off	2nd	Fast	
Bartlett	14	18	0	0	0	32	Points	Paint	T/O	Chance	Break	Bench
Dobyns Bennett	22	15	0	0	0	37	BARTLETT DB	20 18	10 11	8 4	4 8	6 0

Last FG - BARTLETT 2nd-01:30, DB 2nd-01:17. Largest lead - BARTLETT by 4 1st-05:33, DB by 15 2nd-06:58. BARTLETT led for 03:36. DB led for 32:07. Game was tied for -7:-43.

Score tied - 1 time. Lead changed - 5 times.



Official Basketball Box Score -- Thru 3rd Period Bartlett vs Dobyns Bennett 3/18/22 1:15 PM at Murphy Center (Murfreesboro, TN)



Bartlett 45 · 34-7

			Total	3-Ptr	Rebounds										
##	Player		FG-FGA	FG-FGA	FT-FTA	Off	Def	Tot	PF	TP	Α	TO	Blk	Stl	Min
00	Jacobs, JR	*	3-7	0-2	0-0	2	3	5	1	6	2	3	0	2	16
01	Knox, Amarr	*	8-13	0-3	7-7	0	2	2	2	23	0	1	0	0	19
02	Neville, KJ		0-0	0-0	0-0	0	0	0	0	0	0	1	0	0	2
03	Crockett, Devin		0-0	0-0	0-0	0	0	0	1	0	1	0	0	0	11
04	Moore, Regale	*	1-6	0-4	0-0	0	0	0	3	2	0	2	0	0	14
05	Alston, Christian		1-3	0-1	0-0	0	3	3	0	2	0	0	1	1	11
10	Ambrose, Charvez	*	2-7	0-3	0-0	0	0	0	0	4	0	0	0	1	12
12	Shackelford, Jackson		0-1	0-1	2-2	1	0	1	1	2	0	1	0	0	13
20	Williams, Rashad		1-2	0-0	0-2	1	0	1	1	2	0	0	0	0	6
21	Stokes, Matthew	*	1-2	0-0	2-3	2	4	6	2	4	0	0	1	1	11
23	Johnson, Noah		0-0	0-0	0-0	0	1	1	0	0	0	0	0	0	0+
	Team					2	1	3							
	Totals		17-41	0-14	11-14	8	14	22	11	45	3	8	2	5	-
	1st - FG %: 4-12 33.3% 3FG %: 0-5 0.0% FT %: 6-6 100.0%	2nd: 7-15 0-2 4-7	46.7% 0.0% 57.1%	3rd: 6-14 0-7 1-1	42.9% 0.0% 100.0%	Game	: 17-41 0-14 11-14		41.5% 0.0% 78.6%						Deadball Rebounds 1

Dobyns Bennett 49 • 32-6

			Total	3-Ptr		Rebounds									
##	Player		FG-FGA	FG-FGA	FT-FTA	Off	Def	Tot	PF	TP	Α	TO	Blk	Stl	Min
00	Gillespie, Jonavan	*	7-8	5-5	2-2	0	4	4	1	21	2	4	0	0	23
01	Stump, Brady	*	2-6	0-1	0-0	0	2	2	1	4	3	2	0	0	19
02	Metz, Carter	*	4-6	0-0	1-2	0	2	2	0	9	0	2	1	0	18
10	Tincher, McKinley		1-1	1-1	0-0	0	1	1	2	3	1	0	0	1	14
14	Browder, Jack	*	4-8	1-1	0-0	2	4	6	4	9	2	1	1	1	16
21	Allen, Gregory		0-1	0-0	0-0	0	0	0	1	0	0	1	0	0	6
23	Hale, Malachi	*	1-5	1-3	0-0	1	2	3	1	3	1	3	4	1	21
	Team					0	3	3							
	Totals		19-35	8-11	3-4	3	18	21	10	49	9	13	6	3	-
	1st - FG %: 9-14 64.3% 3FG %: 2-2 100.0% FT %: 2-2 100.0%	2nd: 6-11 2-3 1-2	54.5% 66.7% 50.0%	3rd: 4-10 4-6 0-0	40.0% 66.7% 0.0%	Game:	19-35 8-11 3-4		54.3% 72.7% 75.0%						Deadball Rebounds 0

Officials: Terrence McClain, Corey Herald, Shelico Franklin Technical fouls: Bartlett-None. Dobyns Bennett-None. Attendance:

Score by periods	1st	2nd	3rd	4th	OT	Total]	In	Off	2nd	Fast	
Bartlett	14	18	13	0	0	45	Points	Paint	T/O	Chance	Break	Bench
Dobyns Bennett	22	15	12	0	0	49	BARTLETT DB	32 18	14 11	8 4	6 8	6

Last FG - BARTLETT 3rd-00:34, DB 3rd-02:30.

Largest lead - BARTLETT by 4 1st-05:33, DB by 15 2nd-06:58.

BARTLETT led for 03:36. DB led for 32:06. Game was tied for -7:-43.

Score tied - 1 time. Lead changed - 5 times.



Official Basketball Box Score -- Thru 4th Period Bartlett vs Dobyns Bennett 3/18/22 1:15 PM at Murphy Center (Murfreesboro, TN)



Bartlett 61

			Total	3-Ptr		Re	bound	ls .							
##	Player		FG-FGA	FG-FGA	FT-FTA	Off	Def	Tot	PF	TP	Α	TO	Blk	Stl	Min
00	Jacobs, JR	*	6-11	2-4	0-0	2	3	5	2	14	2	4	0	2	24
01	Knox, Amarr	*	10-16	2-5	7-7	0	2	2	4	29	1	2	0	0	26
02	Neville, KJ		0-0	0-0	0-0	0	0	0	0	0	0	1	0	0	2
03	Crockett, Devin		0-0	0-0	0-0	0	0	0	1	0	1	0	0	0	12
04	Moore, Regale	*	1-6	0-4	0-0	0	0	0	3	2	1	2	0	0	18
05	Alston, Christian		2-5	0-2	0-0	1	3	4	1	4	0	0	1	1	15
10	Ambrose, Charvez	*	2-7	0-3	0-0	0	1	1	0	4	0	1	0	1	18
11	Hampton, Quaylan		0-0	0-0	0-0	0	0	0	0	0	0	0	0	0	1
12	Shackelford, Jackson		0-1	0-1	2-2	1	1	2	2	2	0	2	0	0	21
20	Williams, Rashad		1-2	0-0	0-2	1	0	1	1	2	0	0	0	0	6
21	Stokes, Matthew	*	1-2	0-0	2-3	2	4	6	2	4	0	0	1	1	11
23	Johnson, Noah		0-0	0-0	0-0	0	1	1	0	0	0	0	0	0	0+
	Team					2	1	3							
	Totals		23-50	4-19	11-14	9	16	25	16	61	5	12	2	5	-
	1st - FG %: 4-12 33.3%	2nd: 7-15	46.7%	3rd: 6-14	42.9%	4th:			66.7%	Game			46.0%		Deadball
	3FG %: 0-5 0.0% FT %: 6-6 100.0%	0-2 4-7	0.0% 57.1%	0-7 1-1	0.0% 100.0%		4-5 0-0		80.0% 0.0%		4-1 11-1		21.1% 78.6%	F	Rebounds 1

Dobyns Bennett 61

			Total	3-Ptr	Reboun				Rebounds						
##	Player		FG-FGA	FG-FGA	FT-FTA	Off	Def	Tot	PF	TP	Α	TO	Blk	Stl	Min
00	Gillespie, Jonavan	*	8-9	5-5	4-4	1	4	5	2	25	2	4	0	0	31
01	Stump, Brady	*	4-9	0-2	0-0	0	2	2	2	8	3	4	0	0	26
02	Metz, Carter	*	4-7	0-0	1-2	0	2	2	2	9	0	2	1	0	26
10	Tincher, McKinley		1-1	1-1	0-0	0	1	1	2	3	1	0	0	1	14
14	Browder, Jack	*	5-11	1-1	2-2	3	5	8	4	13	2	3	1	1	24
21	Allen, Gregory		0-1	0-0	0-0	0	0	0	1	0	0	1	0	0	6
23	Hale, Malachi	*	1-5	1-3	0-0	1	3	4	1	3	1	3	4	1	29
	Team					0	3	3							
	Totals		23-43	8-12	7-8	5	20	25	14	61	9	17	6	3	-
	1st - FG %: 9-14 64.3% 3FG %: 2-2 100.0% FT %: 2-2 100.0%	2nd: 6-11 2-3 1-2	54.5% 66.7% 50.0%	3rd: 4-10 4-6 0-0	40.0% 66.7% 0.0%	4th:	: 4-8 0-1 4-4		50.0% 0.0% 100.0%	Gam	e: 23 8-1 7-1	2	53.5% 66.7% 87.5%		Deadball Rebounds 0

Officials: Terrence McClain, Corey Herald, Shelico Franklin Technical fouls: Bartlett-None. Dobyns Bennett-None. Attendance:

Score by periods	1st	2nd	3rd	4th	OT	Total		In	Off	2nd	Fast	
Bartlett	14	18	13	16	0	61	Points	Paint	T/0	Chance	Break	Bench
Dobyns Bennett	22	15	12	12	0	61	BARTLETT DB	36 24	16 17	10 6	6 8	8


Last FG - BARTLETT 4th-00:06, DB 4th-00:44. Largest lead - BARTLETT by 4 1st-05:33, DB by 15 2nd-06:58.

BARTLETT led for 04:33. DB led for 25:58. Game was tied for -2:-34.

Score tied - 3 times. Lead changed - 7 times.

2001 Class AAA State Boys' Basketball Tournament March 14 - March 17, 2001 · Murphy Center - MTSU - Murfreesboro, TN





Official Basketball Box Score -- GAME TOTALS -- FINAL STATISTICS Hamilton Wildcats vs Bartlett Panthers 03/15/01 5:30 PM at Murphy Athletic Center _____ VISITORS: Hamilton Wildcats 23-12 TOT-FG 3-PT REBOUNDS
 ## Player Name
 FG-FGA FG-FGA FT-FTA OF DE TOT PF
 TP
 A TO BLK S MIN

 03 Myers, Marquez.....
 * 4-9
 0-1
 0-0
 2
 0
 2
 8
 2
 1
 0
 1
 23
 1 1 2 TEAM..... Totals..... 15-51 5-19 6-9 8 17 25 23 41 6 13 1 8 160 TOTAL FG% 1st Half:6-2425.0%2nd Half:9-2733.3%Game:29.4%DEADB3-Pt. FG% 1st Half:2-728.6%2nd Half:3-1225.0%Game:26.3%REBS F Throw % 1st Half: 3-4 75.0% 2nd Half: 3-5 60.0% Game: 66.7% 2 _____ HOME TEAM: Bartlett Panthers 31-5 # # Player NameFG-FGA FG-FGA FT-FTA OF DE TOT PFTPA TO BLK S MIN10 Hardin, Chase......*1-31-20-0011032202214 Loe, Jonathan......*4-90-07-1004421525012121 Jones, Adrian......*4-62-30-01563100103044 Jenkins, Troy.....*4-101-38-1014511723032950 Duggin, Keith.....*1-30-02-22000001005 Smith, Adam.....0-00-00-20000001123 Herring, Jaycen....0-10-11-20000011332 Adams, Daniel.....0-00-00-0000000110434 Allen, Chad.....0-00-00-000000011255 Frederick, Ben....1-10-03-6281005111210110-03-62810</ TOT-FG 3-PT REBOUNDS 66 TEAM..... 1 Totals..... 15-33 4-9 23-34 6 29 35 14 57 10 17 1 8 160 TOTAL FG% 1st Half: 6-19 31.6% 2nd Half: 9-14 64.3% Game: 45.5% DEADB 3-Pt. FG% 1st Half: 1-3 33.3% 2nd Half: 3-6 50.0% Game: 44.4% REBS F Throw % 1st Half: 8-10 80.0% 2nd Half: 15-24 62.5% Game: 67.6% 6 _____ Officials: Technical fouls: Hamilton Wildcats-None. Bartlett Panthers-None. Attendance: Score by Periods1st2nd3rd4thTotalHamilton Wildcats.....9815941Bartlett Panthers....10111422-57

1st PERIOD Play-by-Play (Page 1) HOME TEAM: Bartlett Panthers	TIME	SCORE	MAR	VISITORS: Hamilton Wildcats
	07:38 07:38			GOOD! 3 PTR by Burchett, Dee ASSIST by Myers, Marquez
MISSED JUMPER by Loe, Jonathan REBOUND (OFF) by Duggin, Keith	07:07 07:07			
MISSED JUMPER by Duggin, Keith	07:04			
REBOUND (OFF) by Duggin, Keith	07:04			
GOOD! FT SHOT by Duggin, Keith	07:00 07:00		V 2	FOUL by Wilson, Reginald
GOOD! FT SHOT by Duggin, Keith	07:00			
	06:47			TURNOVR by Wilson, Reginald
STEAL by Jenkins, Troy	06:44			
TURNOVR by Loe, Jonathan	06:40 06:39			STEAL by Burchett, Dee
	06:34			GOOD! 3 PTR by Bess, Antwon
MISSED JUMPER by Loe, Jonathan	06:05			
	06:05			REBOUND (DEF) by Burchett, Dee
	05:54 05:54			MISSED 3 PTR by Dotson, Robert REBOUND (OFF) by Dotson, Robert
	05:45			MISSED 3 PTR by Burchett, Dee
REBOUND (DEF) by (TEAM)	05:45			
GOOD! LAYUP by Loe, Jonathan	05:35			
MISSED 3 PTR by Jenkins, Troy	05:12 04:46	4-8	V 4	GOOD! JUMPER by Myers, Marquez
REBOUND (OFF) by Jones, Adrian	04:46			
GOOD! JUMPER by Jones, Adrian	04:37	6-8	V 2	
REPOIND (REE) by Lee Terether	04:11			MISSED JUMPER by Burchett, Dee
REBOUND (DEF) by Loe, Jonathan	04:11 04:08			FOUL by Burchett, Dee
TURNOVR by Wallace, Brandon	03:56			Tool of Datonecc, Dec
	03:55			STEAL by Dotson, Robert
FOUL by Wallace, Brandon	03:55			MICCED TUNDED by Door Antwor
	03:50 03:50			MISSED JUMPER by Bess, Antwon REBOUND (OFF) by (TEAM)
FOUL by Wallace, Brandon	03:44			
	03:44			MISSED FT SHOT by Bess, Antwon
	03:44	6 0	57.2	REBOUND (OFF) by (DEADBALL)
TURNOVR by Jenkins, Troy	03:44 03:29	6-9	V S	GOOD! FT SHOT by Bess, Antwon
	03:26			STEAL by Bess, Antwon
	03:21			MISSED JUMPER by Burchett, Dee
REBOUND (DEF) by Frederick, Ben	03:21 03:13			FOUL by Wilson, Reginald
GOOD! FT SHOT by Loe, Jonathan	03:13		V 2	rool by wrison, Reginard
GOOD! FT SHOT by Loe, Jonathan	03:13	8-9	V 1	
	03:08			TURNOVR by Myers, Marquez
STEAL by Hardin, Chase MISSED JUMPER by Loe, Jonathan	03:07 02:48			
	02:48			BLOCK by Wilson, Reginald
	02:46			REBOUND (DEF) by Wilson, Reginald
	02:35			TURNOVR by Dotson, Robert
STEAL by Jenkins, Troy GOOD! JUMPER by Loe, Jonathan	02:34	10-9	н 1	
ASSIST by Jenkins, Troy	02:09	10 5	11 1	
	01:58			MISSED 3 PTR by Bess, Antwon
REBOUND (DEF) by (TEAM) TURNOVR by (TEAM)	01:58 01:50			
1st PERIOD Play-by-Play (Page 2) HOME TEAM: Bartlett Panthers	TIME	SCORE	MAR	VISITORS: Hamilton Wildcats
REBOUND (DEF) by Frederick, Ben	01:46 01:46			MISSED 3 PTR by Burchett, Dee
TURNOVR by Hardin, Chase	01:40 01:41 01:40			STEAL by Bohannon, Courtney

REBOUND (OFF) by Jenkins, Troy	01:38 01:38 01:38 00:18 00:01 00:01 00:00 00:00			MISSED JUMPER by Richmond, Dustin TURNOVR by Bohannon, Courtney
Bartlett	Panther	rs 10, H	amilt	on Wildcats 9
2nd PERIOD Play-by-Play (Page 1) HOME TEAM: Bartlett Panthers				VISITORS: Hamilton Wildcats
MISSED 3 PTR by Hardin, Chase	07:31 07:31 07:23			REBOUND (DEF) by Burchett, Dee GOOD! LAYUP by Dotson, Robert
GOOD! 3 PTR by Jones, Adrian ASSIST by Loe, Jonathan	06:58 06:54		Н 2	MISSED JUMPER by Burchett, Dee
- · -	06:50 06:39			TURNOVR by Richmond, Dustin
STEAL by Hardin, Chase MISSED FT SHOT by Loe, Jonathan REBOUND (OFF) by (DEADBALL)	06:38 06:35 06:35 06:35			FOUL by Richmond, Dustin
GOOD! FT SHOT by Loe, Jonathan REBOUND (DEF) by Jones, Adrian	06:35 06:19	14-11	Н З	MISSED JUMPER by Myers, Marquez
FOUL by Adams, Daniel TURNOVR by Adams, Daniel	06:04 06:04 05:51			MISSED JUMPER by Scales, Robert
REBOUND (DEF) by Adams, Daniel	05:51 05:49			FOUL by Bohannon, Courtney
TURNOVR by Loe, Jonathan TIMEOUT 30sec	05:47 05:47 05:35			TURNOVR by Bohannon, Courtney
STEAL by Frederick, Ben MISSED JUMPER by Jones, Adrian REBOUND (OFF) by Frederick, Ben	05:34 05:08 05:08			
GOOD! FT SHOT by Frederick, Ben MISSED FT SHOT by Frederick, Ben	05:06 05:06 05:06 05:06	15-11	Н 4	FOUL by Myers, Marquez REBOUND (DEF) by Bess, Antwon
BLOCK by Frederick, Ben REBOUND (DEF) by (TEAM)	04:50 04:50 04:48 04:24			MISSED JUMPER by Dotson, Robert
MISSED JUMPER by Jenkins, Troy REBOUND (DEF) by (TEAM)	04:24 04:24 04:07 04:07			REBOUND (DEF) by Reed, Morris MISSED JUMPER by Burchett, Dee
TURNOVR by Rix, Chris	03:50 03:40 03:40 03:37 03:37			MISSED JUMPER by Myers, Marquez REBOUND (OFF) by Randle, Carlos MISSED JUMPER by Bess, Antwon REBOUND (OFF) by Myers, Marquez
FOUL by Loe, Jonathan	03:35 03:35 03:33			TIMEOUT 30sec MISSED JUMPER by Williams, Shawne
REBOUND (DEF) by Jenkins, Troy MISSED JUMPER by Hardin, Chase	03:33 03:18 03:18 03:04	15-13	н 2	REBOUND (DEF) by Williams, Shawne GOOD! JUMPER by Myers, Marquez
GOOD! JUMPER by Frederick, Ben	02:32 02:10	17-13		TURNOVR by Williams, Shawne

GOOD! JUMPER by Loe, Jonathan		19-13	Н 6	
ASSIST by Jenkins, Troy FOUL by Jones, Adrian	01:57 01:33			
roon by Jones, Adrian		19-14	Н 5	GOOD! FT SHOT by Burchett, Dee
2nd PERIOD Play-by-Play (Page 2)				
HOME TEAM: Bartlett Panthers	TIME	SCORE	MAR	VISITORS: Hamilton Wildcats
TURNOVR by Loe, Jonathan	01:33 01:20	19-15	Н 4	GOOD! FT SHOT by Burchett, Dee
Torriovit by Loc, contactian	01:19			STEAL by Williams, Shawne
	01:15			MISSED JUMPER by Williams, Shawne
	01:15			REBOUND (OFF) by Bess, Antwon
REBOUND (DEF) by Jones, Adrian	01:02 01:02			MISSED 3 PTR by Richmond, Dustin
MISSED JUMPER by Loe, Jonathan	01:02			
	00:45			REBOUND (DEF) by Williams, Shawne
	00:40			TURNOVR by Burchett, Dee
				FOUL by Richmond, Dustin
GOOD! FT SHOT by Jenkins, Troy		20-15		
GOOD! FT SHOT by Jenkins, Troy		21-15		GOOD! JUMPER by Bess, Antwon
	00:13	21 17	11 4	ASSIST by Myers, Marquez
MISSED JUMPER by Jenkins, Troy	00:00			
	00:00			REBOUND (DEF) by Richmond, Dustin
Bartlett	Panther	s 21. F	lamilt	on Wildcats 17
	1 41101101			
<pre>3rd PERIOD Play-by-Play (Page 1) HOME TEAM: Bartlett Panthers</pre>	TIME	SCORE	MAR	VISITORS: Hamilton Wildcats
TURNOVR by Loe, Jonathan	07:48	21-17	Н 4	
	07:27			MISSED JUMPER by Burchett, Dee
REBOUND (DEF) by Jones, Adrian	07:27			
TURNOVR by Loe, Jonathan	07:05 07:04			STEAL by Wilson, Reginald
	06:56			MISSED JUMPER by Bess, Antwon
REBOUND (DEF) by Loe, Jonathan	06:56			2 ,
	06:56			FOUL by Burchett, Dee
GOOD! 3 PTR by Jones, Adrian	06:34	24-17	Н 7	
ASSIST by Wallace, Brandon	06:34 06:25	21-19	ц 5	GOOD! JUMPER by Myers, Marquez
MISSED JUMPER by Duggin, Keith	06:13	24 19	11 5	GOOD: DOMIER BY Myers, Marquez
	06:13			REBOUND (DEF) by Burchett, Dee
	06:05	24-22	Н 2	GOOD! 3 PTR by Dotson, Robert
	06:05			ASSIST by Burchett, Dee
MISSED 3 PTR by Jones, Adrian	05:40			
FOUL by Wallace, Brandon	05:40 05:35			REBOUND (DEF) by Burchett, Dee
Fool by Wallace, Blandon	05:33	24-25	V 1	GOOD! 3 PTR by Dotson, Robert
	05:11		. –	FOUL by Burchett, Dee
MISSED FT SHOT by Frederick, Ben	05:07			-
REBOUND (OFF) by (DEADBALL)	05:07			
MISSED FT SHOT by Frederick, Ben	05:07			
	05:07 04:56			REBOUND (DEF) by Wilson, Reginald MISSED 3 PTR by Scales, Robert
REBOUND (DEF) by Frederick, Ben	04:56			MISSED 5 FIR by Scales, Robert
	04:53			FOUL by Bess, Antwon
TURNOVR by Jones, Adrian	04:40			_
	04:40			STEAL by Myers, Marquez
	04:26			MISSED 3 PTR by Bess, Antwon
	04:26 04:19			REBOUND (OFF) by Dotson, Robert
	04:19			MISSED JUMPER by Myers, Marquez REBOUND (OFF) by Myers, Marquez
	04:08			MISSED JUMPER by Scales, Robert
REBOUND (DEF) by Jenkins, Troy	04:08			- ·
GOOD! JUMPER by Jenkins, Troy		26-25	H 1	
ASSIST by Loe, Jonathan	03:50			

03:42 TIMEOUT 30sec 03:30 26-27 V 1 GOOD! JUMPER by Scales, Robert 03:30 ASSIST by Bess, Antwon 03:18 FOUL by Bess, Antwon MISSED FT SHOT by Loe, Jonathan 03:18 REBOUND (OFF) by (DEADBALL)03:18GOOD! FT SHOT by Loe, Jonathan03:1827-27T 03:07 MISSED JUMPER by Bess, Antwon REBOUND (DEF) by Loe, Jonathan 03:07 MISSED 3 PTR by Jenkins, Troy 02:36 REBOUND (DEF) by Bess, Antwon 02:36 FOUL by Wallace, Brandon 02:33 02:33 MISSED FT SHOT by Dotson, Robert 02:33 REBOUND (OFF) by (DEADBALL) 02:33 27-28 V 1 GOOD! FT SHOT by Dotson, Robert GOOD! 3 PTR by Hardin, Chase02:1430-28H 2ASSIST by Rix, Chris02:14 ASSIST by Rix, Chris 02:01 MISSED 3 PTR by Myers, Marquez REBOUND (DEF) by Frederick, Ben 02:01 3rd PERIOD Play-by-Play (Page 2) HOME TEAM: Bartlett Panthers TIME SCORE MAR VISITORS: Hamilton Wildcats _____ GOOD! 3 PTR by Jenkins, Troy 01:44 33-28 H 5 ASSIST by Rix, Chris 01:44 01:28 33-30 H 3 GOOD! JUMPER by Myers, Marquez ASSIST by Bess, Antwon 01:28 TURNOVR by Hardin, Chase 01:18 01**:**17 FOUL by Loe, Jonathan FOUL by Duggin, Keith 01:15 01:13 FOUL by Burchett, Dee TURNOVR by Burchett, Dee 01:13 TIMEOUT 30sec 00:56 GOOD! JUMPER by Duggin, Keith 00:46 35-30 H 5 ASSIST by Hardin, Chase 00:46 FOUL by Duggin, Keith 00:32 00:32 35-31 H 4 GOOD! FT SHOT by Scales, Robert 00:32 35-32 H 3 GOOD! FT SHOT by Scales, Robert 00:29 FOUL by Dotson, Robert TURNOVR by Rix, Chris 00:20 00:11 TURNOVR by Dotson, Robert STEAL by Adams, Daniel 00:10 MISSED 3 PTR by Rix, Chris 00:00 00:00 REBOUND (DEF) by (TEAM) Bartlett Panthers 35, Hamilton Wildcats 32 4th PERIOD Play-by-Play (Page 1) HOME TEAM: Bartlett Panthers TIME SCORE MAR VISITORS: Hamilton Wildcats _____ GOOD! JUMPER by Jones, Adrian 07:50 37-32 H 5 FOUL by Jones, Adrian 07:38 07:34 MISSED 3 PTR by Burchett, Dee REBOUND (DEF) by (TEAM) 07:34 07:10 FOUL by Myers, Marquez GOOD! FT SHOT by Frederick, Ben07:1038-32H6GOOD! FT SHOT by Frederick, Ben07:1039-32H7 06:59 MISSED 3 PTR by Dotson, Robert REBOUND (DEF) by Frederick, Ben 06:59 FOUL by Smith, Devin 06:30 MISSED FT SHOT by Jenkins, Troy06:30REBOUND (OFF) by (DEADBALL)06:30GOOD! FT SHOT by Jenkins, Troy06:3040-32H 8 06:21 TURNOVR by Bess, Antwon 06:20 STEAL by Jenkins, Troy 05:43 FOUL by Smith, Devin 05:43 TIMEOUT TEAM MISSED FT SHOT by Rix, Chris 05:43 41-32 H 9 05:43

05:43 REBOUND (DEF) by Smith, Devin REBOUND (DEF) by Frederick, Ben 05:40 GOOD! JUMPER by Jenkins, Troy 04:50 43-32 H 11 05:40 MISSED JUMPER by Burchett, Dee 04:42 MISSED JUMPER by Myers, Marquez REBOUND (DEF) by Jones, Adrian 04:42 04:09 FOUL by Bess, Antwon 04:09 TIMEOUT TEAM
 GOOD!
 FT SHOT by Jenkins, Troy
 04:09
 44-32
 H 12

 GOOD!
 FT SHOT by Jenkins, Troy
 04:09
 45-32
 H 13
 04:00 MISSED JUMPER by Burchett, Dee REBOUND (DEF) by Jenkins, Troy04:00GOOD! JUMPER by Loe, Jonathan03:5247-32H 15 03:39 47-34 H 13 GOOD! JUMPER by Burchett, Dee 03:11 MISSED JUMPER by Loe, Jonathan 03:11 REBOUND (DEF) by Scales, Robert 02:57 MISSED 3 PTR by Richmond, Dustin REBOUND (DEF) by Frederick, Ben 02:57 TURNOVR by Rix, Chris 02:38 STEAL by Dotson, Robert 02:35 02:33 47-36 H 11 GOOD! LAYUP by Richmond, Dustin 02:33 ASSIST by Dotson, Robert TURNOVR by Jenkins, Troy 01:51 FOUL by Jones, Adrian 01:46 01:46 MISSED FT SHOT by Burchett, Dee REBOUND (DEF) by Jenkins, Troy 01:46 01:40 FOUL by Wilson, Reginald MISSED FT SHOT by Loe, Jonathan01:40REBOUND (OFF) by (DEADBALL)01:40GOOD! FT SHOT by Loe, Jonathan01:4048-36H 120120 01:32 TURNOVR by Richmond, Dustin STEAL by Loe, Jonathan 01:30 01:29 FOUL by Burchett, Dee
 GOOD! FT SHOT by Loe, Jonathan
 01:29
 49-36
 H 13

 GOOD! FT SHOT by Loe, Jonathan
 01:29
 50-36
 H 14
 01:12 MISSED 3 PTR by Dotson, Robert 4th PERIOD Play-by-Play (Page 2)HOME TEAM: Bartlett PanthersTIMESCOREMARVISITORS: Hamilton Wildcats _____ REBOUND (DEF) by Jones, Adrian01:12GOOD! LAYUP by Jenkins, Troy01:02ASSIST by Hardin, Chase01:02 ASSIST by Hardin, Chase 00:54 MISSED 3 PTR by Bess, Antwon REBOUND (DEF) by Frederick, Ben 00:54 00:49 FOUL by Dotson, Robert GOOD! FT SHOT by Jenkins, Troy00:4953-36H17MISSED FT SHOT by Jenkins, Troy00:49 00:49 REBOUND (DEF) by Bohannon, Courtney 00:41 53-38 H 15 GOOD! JUMPER by Dotson, Robert 00:34 FOUL by Dotson, Robert
 GOOD! FT SHOT by Jenkins, Troy
 00:34
 54-38
 H
 16

 GOOD! FT SHOT by Jenkins, Troy
 00:34
 55-38
 H
 17
 00:23 TURNOVR by Bess, Antwon 00:20 FOUL by Dotson, Robert 00:20 MISSED FT SHOT by Smith, Adam REBOUND (OFF) by (DEADBALL) 00:20 00:20 MISSED FT SHOT by Smith, Adam REBOUND (DEF) by Wilson, Reginald 00:20 00:15 55-41 H 14 GOOD! 3 PTR by Dotson, Robert 00:07 FOUL by Randle, Carlos GOOD! FT SHOT by Martin, Mark 00:07 56-41 н 15 GOOD! FT SHOT by Martin, Mark 00:07 57-41 н 16 MISSED 3 PTR by Dotson, Robert 00:03 REBOUND (OFF) by Bess, Antwon MISSED JUMPER by Bess, Antwon 00:03 00:00 REBOUND (DEF) by (TEAM) 00:00

Bartlett Panthers 57, Hamilton Wildcats 41

Official Basketball Box Score -- GAME TOTALS -- FINAL STATISTICS Bartlett Panthers vs Maplewood Panthers 03/16/01 7:00 PM at Murphy Athletic Center _____ VISITORS: Bartlett Panthers 32-5 TOT-FG 3-PT REBOUNDS
 ## Player Name
 FG-FGA FG-FGA FT-FTA OF DE TOT PF
 TP
 A TO BLK S MIN

 10 Hardin, Chase......
 *
 0-1
 0-0
 2
 2
 4
 0
 5
 1
 0
 18

 10
 Hardin, Chase......
 *
 0-1
 0-1
 0-0
 2
 2
 4
 0
 0
 5
 1
 0
 0
 18

 14
 Loe, Jonathan......
 *
 10-16
 0-1
 1-1
 1
 8
 9
 3
 21
 7
 4
 1
 3
 23

 21
 Jones, Adrian......
 *
 1-3
 1-2
 0-0
 0
 4
 4
 0
 3
 2
 0
 0
 21

 44
 Jenkins, Troy......
 *
 6-15
 5-11
 0-0
 1
 6
 7
 1
 17
 2
 1
 0
 0
 25
 50
 Duggin, Keith......
 *
 4-4
 0-0
 0-0
 1
 0
 1
 0
 0
 0
 0
 0
 0
 0
 0
 0
 15
 55
 50
 Duggin, Keith......
 0-0
 0-0
 0
 0
 0
 0
 0
 0
 0
 0
 1
 11

 23
 Herring, Jaycen.....
 1-2
 1-2
 0
 0
 0</ TEAM..... 32-53 7-18 2-3 7 28 35 13 73 21 12 2 6 160 Totals..... TOTAL FG% 1st Half: 17-30 56.7% 2nd Half: 15-23 65.2% Game: 60.4% DEADB 3-Pt. FG% 1st Half: 3-9 33.3% 2nd Half: 4-9 44.4% Game: 38.9% REBS F Throw % 1st Half: 1-1 100 % 2nd Half: 1-2 50.0% Game: 66.7% 1 _____ HOME TEAM: Maplewood Panthers 21-11 TOT-FG 3-PTREBOUNDS## Player NameFG-FGA FG-FGA FT-FTA OF DE TOT PF TP A TO BLK S MIN10 Lee, Darius......* 1-30-00-0032200102514 Richardson, Spencer.* 3-150-50-000064102920 Taylor, Ronald.....* 5-104-91-313431512022934 Kennedy, Terrance...* 5-90-00-01232100012844 Smith, Brian.....* 2-80-02-2022160202712 Reed, E.J....1-20-11-2011030101322 Bunton, Brandon...0-00-000010200624 Griffey, Ricardo...0-00-02-2001201732 Dement, Alex...1-11-10-000000101TEAM...134341515811111111111111111111111111111<td TOT-FG 3-PT REBOUNDS Totals..... 18-49 5-16 6-9 4 14 18 9 47 7 8 1 5 158 TOTAL FG% 1st Half: 12-29 41.4% 2nd Half: 6-20 30.0% Game: 36.7% DEADB 3-Pt. FG% 1st Half: 2-7 28.6% 2nd Half: 3-9 33.3% Game: 31.3% REBS F Throw % 1st Half: 0-0 0.0% 2nd Half: 6-9 66.7% Game: 66.7% 2 _____ Officials: Technical fouls: Bartlett Panthers-None. Maplewood Panthers-None. Attendance: Score by Periods1st2nd3rd4thTotalBartlett Panthers.....22162114-73 Maplewood Panthers..... 22 4 9 12 - 47

1st PERIOD Play-by-Play (Page 1) HOME TEAM: Maplewood Panthers TIME SCORE MAR VISITORS: Bartlett Panthers _____ 07:53 0-2 V 2 GOOD! JUMPER by Loe, Jonathan MISSED 3 PTR by Richardson, Spencer 07:31 07:31 REBOUND (DEF) by Jenkins, Troy 07:18 0-5 V 5 GOOD! 3 PTR by Jenkins, Troy 07:18 ASSIST by Loe, Jonathan MISSED JUMPER by Smith, Brian 07:01 07:01 REBOUND (DEF) by Loe, Jonathan 06:53 MISSED JUMPER by Jones, Adrian 06:53 REBOUND (OFF) by Loe, Jonathan 06:50 0-7 V 7 GOOD! JUMPER by Loe, Jonathan FOUL by Kennedy, Terrance 06:50 06:49 0-8 V 8 GOOD! FT SHOT by Loe, Jonathan GOOD! JUMPER by Smith, Brian 06:35 2-8 V 6 06:31 FOUL by Loe, Jonathan 06:22 TURNOVR by Loe, Jonathan GOOD! 3 PTR by Taylor, Ronald 06:18 5-8 V 3 FOUL by Lee, Darius 06:10 05:54 5-11 V 6 GOOD! 3 PTR by Jenkins, Troy GOOD! JUMPER by Richardson, Spencer 05:38 7-11 V 4 05:21 MISSED 3 PTR by Jenkins, Troy REBOUND (DEF) by Lee, Darius 05:21 05:14 9-11 V 2 GOOD! JUMPER by Lee, Darius 05:09 TURNOVR by Hardin, Chase STEAL by Taylor, Ronald 05:05 GOOD! JUMPER by Kennedy, Terrance 05:03 11-11 T 1 05:00 TIMEOUT 30sec 04:53 11-13 V 2 GOOD! JUMPER by Duggin, Keith 04:53 ASSIST by Loe, Jonathan 04:46 13-13 T 2 GOOD! JUMPER by Kennedy, Terrance 04:19 04:19MISSED 3 PTR by Loe, Jonathan04:19REBOUND (OFF) by Jenkins, Troy MISSED 3 PTR by Loe, Jonathan 04:11 13-15 V 2 GOOD! JUMPER by Loe, Jonathan 04:11 ASSIST by Duggin, Keith GOOD! JUMPER by Kennedy, Terrance 03:51 15-15 T 3 ASSIST by Richardson, Spencer 03:51 FOUL by Lee, Darius 03:42 03:24 MISSED JUMPER by Wallace, Brandon REBOUND (OFF) by Frederick, Ben 03:24 03:22 15-17 V 2 GOOD! JUMPER by Frederick, Ben MISSED JUMPER by Smith, Brian 03:05 03:05 REBOUND (DEF) by Frederick, Ben TURNOVR by Loe, Jonathan 02:57 STEAL by Kennedy, Terrance 02:52 MISSED JUMPER by Kennedy, Terrance 02:51 02:51 REBOUND (DEF) by Loe, Jonathan 02:45 TURNOVR by Loe, Jonathan GOOD! 3 PTR by Taylor, Ronald 02:14 18-17 H 1 ASSIST by Richardson, Spencer 02:14 02:02 18-19 V 1 GOOD! JUMPER by Loe, Jonathan 01:45 FOUL by Rix, Chris MISSED 3 PTR by Richardson, Spencer 01:26 01:26 REBOUND (DEF) by Jenkins, Troy 01:12 TURNOVR by Adams, Daniel 00:54 20-19 H 1 GOOD! JUMPER by Taylor, Ronald 00:34 MISSED JUMPER by Jenkins, Troy REBOUND (DEF) by Kennedy, Terrance 00:34 1st PERIOD Play-by-Play (Page 2) HOME TEAM: Maplewood Panthers TIME SCORE MAR VISITORS: Bartlett Panthers _____ _____ 00:28 FOUL by Rix, Chris GOOD! JUMPER by Kennedy, Terrance 00:28 22-19 H 3 ASSIST by Taylor, Ronald 00:28 00:18 MISSED JUMPER by Loe, Jonathan

00:18REBOUND (OFF) by Hardin, Chase00:1422-22T 4GOOD! 3PTR by Jenkins, Troy00:14ASSIST by Hardin, Chase

Maplewood Panthers 22, Bartlett Panthers 22

ISSED JUMPER by Richardson, Spencer				DEDOUND (DEE) by Lee Terether
		22 24		REBOUND (DEF) by Loe, Jonathan GOOD! JUMPER by Duggin, Keith
	07:19	22-24	VZ	ASSIST by Loe, Jonathan
SED 3 PTR by Taylor, Ronald	07:19			ASSISI by LOE, Jonathan
SED 5 FIR Dy Taylor, Ronald	07:00			REBOUND (DEF) by Hardin, Chase
			νA	GOOD! JUMPER by Loe, Jonathan
	06:54	22 20	v 1	ASSIST by Hardin, Chase
EOUT 30sec	06:49			nooror by nararny onabe
DD! JUMPER by Kennedy, Terrance		24-26	V 2	
IST by Richardson, Spencer	06:37			
	06:23			MISSED 3 PTR by Jenkins, Troy
OUND (DEF) by (TEAM)	06:23			_ · _
SED JUMPER by Smith, Brian	06:08			
OUND (OFF) by Kennedy, Terrance	06:08			
SED JUMPER by Kennedy, Terrance	06:04			
	06:04			REBOUND (DEF) by Loe, Jonathan
	06:00	24-28	V 4	GOOD! JUMPER by Jenkins, Troy
	06:00			ASSIST by Loe, Jonathan
NOVR by Taylor, Ronald	05:26			
	05:26			STEAL by Loe, Jonathan
			V 6	GOOD! LAYUP by Frederick, Ben
	05:14			ASSIST by Loe, Jonathan
SED JUMPER by Lee, Darius	04:57			
				REBOUND (DEF) by Loe, Jonathan
		24-32	V 8	GOOD! JUMPER by Loe, Jonathan
COUT 30sec	04:43			
ED JUMPER by Richardson, Spencer				
	04:25			REBOUND (DEF) by Jones, Adrian
	04:03			MISSED 3 PTR by Jenkins, Troy
	04:03			
SED 3 PTR by Taylor, Ronald	03:40			
	03:40		TT 10	REBOUND (DEF) by Frederick, Ben
		24-34	V IU	GOOD! JUMPER by Frederick, Ben
	03:32			ASSIST by Jones, Adrian
	03:19			FOUL by Wallace, Brandon
D! JUMPER by Richardson, Spencer		26-34	V 8	
L by Kennedy, Terrance	02:58 02:13			MICCED TUMPED by Jonking Trout
OUND (DEF) by Smith, Brian	02:13			MISSED JUMPER by Jenkins, Troy
SED JUMPER by Lee, Darius	02:13			
SED COMPER BY LEE, Dallus	02:01			BLOCK by Loe, Jonathan
	02:01			REBOUND (DEF) by Loe, Jonathan
	01:51			MISSED JUMPER by Loe, Jonathan
	01:51			REBOUND (OFF) by Duggin, Keith
	01:48			MISSED JUMPER by Loe, Jonathan
OUND (DEF) by Lee, Darius	01:48			
ED JUMPER by Smith, Brian	01:38			
in contract of owner, brian	01:38			REBOUND (DEF) by Loe, Jonathan
	01:30	26-36	V 10	GOOD! JUMPER by Duggin, Keith
	01:32	20 00	. 10	ASSIST by Loe, Jonathan
SED 3 PTR by Taylor, Ronald	01:02			
o fin al faltor, nonata	01:09			REBOUND (DEF) by Jenkins, Troy
	01:03			TURNOVR by Jenkins, Troy
RNOVR by Richardson, Spencer	00:54			

HOME TEAM: Maplewood Panthers TIME SCORE MAR VISITORS: Bartlett Panthers _____ MISSED JUMPER by Richardson, Spencer 00:36 00:36 REBOUND (DEF) by Jenkins, Troy 00:27 MISSED 3 PTR by Jones, Adrian REBOUND (DEF) by (TEAM) 00:27 MISSED JUMPER by Richardson, Spencer 00:02 REBOUND (DEF) by Jones, Adrian 00:02 00:00 MISSED 3 PTR by Jenkins, Troy REBOUND (DEF) by (TEAM) 00:00 Bartlett Panthers 38, Maplewood Panthers 26 3rd PERIOD Play-by-Play (Page 1) HOME TEAM: Maplewood Panthers TIME SCORE MAR VISITORS: Bartlett Panthers _____ 07:54 26-41 V 15 GOOD! 3 PTR by Jones, Adrian MISSED JUMPER by Kennedy, Terrance 07:07 REBOUND (OFF) by Taylor, Ronald 07:07 07:04 FOUL by Taylor, Ronald 06:56 26-44 V 18 GOOD! 3 PTR by Jenkins, Troy 06:56 ASSIST by Hardin, Chase TURNOVR by Smith, Brian 06:41 06:24 26-47 V 21 GOOD! 3 PTR by Jenkins, Troy 06:24 ASSIST by Jones, Adrian TIMEOUT 30sec 06:20 GOOD! JUMPER by Richardson, Spencer 06:06 28-47 V 19 05:46 28-49 V 21 GOOD! JUMPER by Loe, Jonathan GOOD! JUMPER by Smith, Brian 05:31 30-49 V 19 ASSIST by Bunton, Brandon 05:25 05:08 MISSED 3 PTR by Hardin, Chase REBOUND (DEF) by Lee, Darius 05:08 MISSED 3 PTR by Richardson, Spencer 05:02 05:02 REBOUND (DEF) by Hardin, Chase 04:52 30-51 V 21 GOOD! JUMPER by Loe, Jonathan 04:52 ASSIST by Hardin, Chase MISSED JUMPER by Smith, Brian 04:18 04:18 REBOUND (DEF) by Jenkins, Troy 04:04 MISSED JUMPER by Loe, Jonathan BLOCK by Lee, Darius 04:04 REBOUND (OFF) by Hardin, Chase 04:03 MISSED 3 PTR by Jenkins, Troy 03:34 REBOUND (DEF) by Taylor, Ronald 03:34 MISSED JUMPER by Richardson, Spencer 03:26 03:26 REBOUND (DEF) by Jenkins, Troy 02:54 30-53 V 23 GOOD! JUMPER by Loe, Jonathan 02:54 ASSIST by Jenkins, Troy MISSED JUMPER by Kennedy, Terrance 02:34 02:34 REBOUND (DEF) by Jones, Adrian 02:27 30-55 V 25 GOOD! JUMPER by Duggin, Keith 02:27 ASSIST by Hardin, Chase MISSED JUMPER by Richardson, Spencer 02:07 02:07 REBOUND (DEF) by Jones, Adrian FOUL by Taylor, Ronald 01:52 01:36 30-57 V 27 GOOD! JUMPER by Frederick, Ben 01:36 ASSIST by Jenkins, Troy GOOD! 3 PTR by Taylor, Ronald 00:58 33-57 V 24 ASSIST by Bunton, Brandon 00:58 00:29 MISSED 3 PTR by Jenkins, Troy REBOUND (DEF) by Taylor, Ronald 00:29 00:22 FOUL by Jenkins, Troy GOOD! FT SHOT by Griffey, Ricardo 00:22 34-57 V 23 00:22 35-57 V 22 GOOD! FT SHOT by Griffey, Ricardo 00:12 35-59 V 24 GOOD! DUNK by Frederick, Ben 00:12 ASSIST by Loe, Jonathan MISSED 3 PTR by Taylor, Ronald 00:00 00:00 REBOUND (DEF) by Wallace, Brandon

Ath PERIOD Play-by-Play (Page 1) HOME TEAM: Maplewood Panthers			MAR	VISITORS: Bartlett Panthers
MISSED JUMPER by Richardson, Spencer			V 24	
	07:56			BLOCK by Frederick, Ben
REBOUND (OFF) by Bunton, Brandon	07:54			
	07:51			FOUL by Rix, Chris
				FOUL by Loe, Jonathan
GOOD! FT SHOT by Smith, Brian		36-59		
1 .		37-59	V 22	
YOUL by Smith, Brian	07:13			
	07:13			MISSED FT SHOT by Frederick, Ben
	07:13		11 00	REBOUND (OFF) by (DEADBALL)
UIDNOVD her Cmith Drian	07:13	37-60	V 23	GOOD! FT SHOT by Frederick, Ben
URNOVR by Smith, Brian	06:55			STEAL by Loe, Jonathan
	06:53			TURNOVR by Loe, Jonathan
TEAL by Taylor, Ronald	06:53			TORNOVE Dy LOE, JOHACHAH
IISSED 3 PTR by Taylor, Ronald	06:48			
IISSED 5 FIR DY TAYIOL, ROHALO	06:39			REBOUND (DEF) by Wallace, Brandon
	06:39			TURNOVR by Wallace, Brandon
	06:39			FOUL by Loe, Jonathan
URNOVR by Taylor, Ronald	06:24			rool by Loe, Jonathan
OKNOVK DY TAYIOL, KONALU	06:24			STEAL by Loe, Jonathan
	06:19			MISSED JUMPER by Loe, Jonathan
EBOUND (DEF) by Kennedy, Terrance	06:19			MISSED COMPER by LOE, Conachan
EBOOND (DEF) by Reinledy, Terrance	06:19			FOUL by Adams, Daniel
IISSED 3 PTR by Richardson, Spencer				rool by Adams, Daniel
issed 5 fir by richardson, spencer	06:05			REBOUND (DEF) by Loe, Jonathan
OUL by Taylor, Ronald	06:05			KEDOOND (DEF) by LOE, Conachan
ool by laylor, Ronald	05:51			FOUL by Frederick, Ben
	05:51			TURNOVR by Frederick, Ben
	05:41			FOUL by Adams, Daniel
ISSED FT SHOT by Taylor, Ronald	05:41			roon by Adams, Danier
EBOUND (OFF) by (DEADBALL)	05:41			
HISSED FT SHOT by Taylor, Ronald	05:41			
EBOUND (OFF) by (DEADBALL)	05:41			
COD! FT SHOT by Taylor, Ronald		38-60	V 22	
	04:57	00 00		MISSED JUMPER by Jenkins, Troy
EBOUND (DEF) by Taylor, Ronald	04:57			
ISSED JUMPER by Smith, Brian	04:48			
	04:48			REBOUND (DEF) by Wallace, Brandon
		38-62	V 24	GOOD! JUMPER by Frederick, Ben
	04:10	00 02		ASSIST by Adams, Daniel
OOD! 3 PTR by Taylor, Ronald	03:50	41-62	V 21	
SSIST by Richardson, Spencer	03:50	12 02		
	03:25	41-64	V 23	GOOD! JUMPER by Wallace, Brandon
IISSED 3 PTR by Richardson, Spencer	03:06		. 20	
	03:06			REBOUND (DEF) by Adams, Daniel
	02:56			TIMEOUT TEAM
		41-66	V 25	GOOD! JUMPER by Adams, Daniel
	02:35	12 00	. 20	ASSIST by Wallace, Brandon
URNOVR by Reed, E.J.	02:24			
	02:23			STEAL by Rix, Chris
	02:13			MISSED 3 PTR by Smith, Adam
	02:13			REBOUND (OFF) by Allen, Chad
OUL by Chandler, Ahmad	02:11			
_ , _	01:54			TURNOVR by Adams, Daniel
OOD! 3 PTR by Dement, Alex		44-66	V 22	· · · · · ·
·,				
th PERIOD Play-by-Play (Page 2)				
IOME TEAM: Maplewood Panthers				VISITORS: Bartlett Panthers
	01:27			MISSED 3 PTR by Herring, Jaycen

	01:21			FOUL by Herring, Jaycen
MISSED FT SHOT by Reed, E.J.	01:21			1 5. 1
REBOUND (OFF) by (TEAM)	01:21			
MISSED 3 PTR by Reed, E.J.	01:13			
-	01:13			REBOUND (DEF) by Adams, Daniel
	01:00	44-69	V 25	GOOD! 3 PTR by Herring, Jaycen
	01:00			ASSIST by Adams, Daniel
MISSED JUMPER by McAlmont, Peabo	00:48			-
	00:48			REBOUND (DEF) by Martin, Mark
	00:40			TURNOVR by Martin, Mark
STEAL by Griffey, Ricardo	00:38			
TURNOVR by Griffey, Ricardo	00:36			
	00:34			STEAL by Martin, Mark
	00:33	44-71	V 27	GOOD! JUMPER by Adams, Daniel
TURNOVR by McAlmont, Peabo	00:21			
	00:21			STEAL by Adams, Daniel
FOUL by Griffey, Ricardo	00:18			
	00:12			TURNOVR by Herring, Jaycen
STEAL by Reed, E.J.	00:10			
GOOD! JUMPER by Reed, E.J.	00:09	46-71	V 25	
	00:09			FOUL by Herring, Jaycen
GOOD! FT SHOT by Reed, E.J.	00:09	47-71	V 24	
	00:04	47-73	V 26	GOOD! DUNK by Adams, Daniel
	00:04			ASSIST by Herring, Jaycen

Bartlett Panthers 73, Maplewood Panthers 47

Official Basketball Box Score -- GAME TOTALS -- FINAL STATISTICS Gallatin Green Wave vs Bartlett Panthers 03/17/01 7:00 PM at Murphy Athletic Center _____ VISITORS: Gallatin Green Wave 26-9 TOT-FG 3-PT REBOUNDS ## Player Name FG-FGA FG-FGA FT-FTA OF DE TOT PF TP A TO BLK S MIN 03 Hollerman, Leslie... * 7-11 3-5 0-0 0 3 3 2 17 2 2 0 1 26

 03 Hollerman, Leslie... *
 7-11
 3-5
 0-0
 0
 3
 3
 2
 17
 2
 2
 0
 1
 26

 22 Fitts, William..... *
 0-1
 0-0
 0-1
 0
 1
 1
 3
 0
 3
 0
 0
 2
 27

 33 Wetherington, Kyler. *
 0-4
 0-1
 0-0
 0
 1
 1
 3
 0
 1
 0
 0
 0
 17

 34 Morgan, Wesley..... *
 6-11
 0-0
 5-5
 2
 5
 7
 4
 17
 0
 3
 2
 1
 24

 44 Murphy, Eddie...... *
 2-5
 0-2
 0-1
 0
 3
 3
 4
 2
 1
 0
 2
 26

 20 Rice, Jacoby......
 1-4
 0-3
 1-2
 0
 5
 5
 3
 3
 1
 4
 0
 22
 26

 23 Williams, Jacques...
 0-0
 0-0
 0-0
 0
 1
 1
 0
 0
 0
 0
 0
 0
 8

 45
 Jac 1 1 2 TEAM..... Totals..... 16-38 3-12 6-9 4 20 24 20 41 9 11 2 6 160 TOTAL FG% 1st Half: 5-18 27.8% 2nd Half: 11-20 55.0% Game: 42.1% DEADB 3-Pt. FG% 1st Half: 1-6 16.7% 2nd Half: 2-6 33.3% Game: 25.0% REBS F Throw % 1st Half: 2-2 100 % 2nd Half: 4-7 57.1% Game: 66.7% 0 _____ HOME TEAM: Bartlett Panthers 33-5 TOT-FG 3-PT REBOUNDS ##Player NameFG-FGAFG-FGAFT-FTAOFDETOTPFTPATOBLKSMIN10Hardin, Chase......*1-30-22-20440421022414Loe, Jonathan.....*1-141-34-723511323122821Jones, Adrian.....*1-71-76-61562901202944Jenkins, Troy.....*4-93-81-21451120403055Frederick, Ben.....*2-30-00-02134410111912Rix, Chris.....0-00-00-0001000333Wallace, Brandon....0-10-00-0112200013TEAMTEAM1231231231111 1 2 3 TEAM..... Totals..... 12-38 5-20 16-21 8 21 29 12 45 6 10 4 6 160 TOTAL FG% 1st Half: 6-24 25.0% 2nd Half: 6-14 42.9% Game: 31.6% DEADB 3-Pt. FG% 1st Half: 3-12 25.0% 2nd Half: 2-8 25.0% Game: 25.0% REBS F Throw % 1st Half: 3-4 75.0% 2nd Half: 13-17 76.5% Game: 76.2% 3 _____ Officials: Technical fouls: Gallatin Green Wave-None. Bartlett Panthers-None. Attendance: 1st 2nd 3rd 4th Total Score by Periods Gallatin Green Wave..... 2 11 17 11 - 41 Bartlett Panthers.... 12 6 11 16 - 45 All Tourney Team: Troy Jenkins, Gabe Story, Ronald Taylor, Eddie Murphy, Leslie Hollerman, Adam Morgan, Broderick Gillespie, Wesley Morgan, Ben Frederick and MVP Jonathan Loe.

1st PERIOD Play-by-Play (Page 1) HOME TEAM: Bartlett Panthers	TIME	SCORE	MAR	VISITORS: Gallatin Green Wave
	07:15			MISSED JUMPER by Murphy, Eddie
BLOCK by Jones, Adrian	07:15			hitoolo comin of harphy, laare
-	07:15			REBOUND (OFF) by (TEAM)
	07:13			TURNOVR by Murphy, Eddie
STEAL by Hardin, Chase	07:10			
GOOD! JUMPER by Hardin, Chase	07:09	2-0	Н 2	
	06:49 06:49			MISSED JUMPER by Morgan, Wesley REBOUND (OFF) by Morgan, Wesley
FOUL by Jones, Adrian	06:49			REBOUND (OFF) by Molgan, westey
roon by cones, narran	06:46	2-1	н 1	GOOD! FT SHOT by Morgan, Wesley
	06:46			GOOD! FT SHOT by Morgan, Wesley
MISSED JUMPER by Loe, Jonathan	06:26			
	06:26			REBOUND (DEF) by Murphy, Eddie
	06:15			MISSED JUMPER by Morgan, Wesley
REBOUND (DEF) by Loe, Jonathan	06:15			
TURNOVR by Loe, Jonathan	06:09			
	05:53			MISSED JUMPER by Wetherington, Kyler
REBOUND (DEF) by Frederick, Ben GOOD! 3 PTR by Jones, Adrian	05:53 05:37		ц 3	
ASSIST by Hardin, Chase	05:37	5=2	пэ	
ASSIST By naturn, chase	05:08			MISSED JUMPER by Hollerman, Leslie
REBOUND (DEF) by Jenkins, Troy	05:08			110022 001121 21 101201.man, 200210
MISSED 3 PTR by Jenkins, Troy	04:59			
REBOUND (OFF) by Jenkins, Troy	04:59			
MISSED JUMPER by Loe, Jonathan	04:54			
	04:54			BLOCK by Morgan, Wesley
REBOUND (OFF) by Frederick, Ben	04:52			
MISSED JUMPER by Frederick, Ben	04:50			
REBOUND (OFF) by Loe, Jonathan	04:50			FOUL by Margan Maalay
MISSED 3 PTR by Jenkins, Troy	04:46 04:42			FOUL by Morgan, Wesley
hibble o fin by conking, frog	04:42			REBOUND (DEF) by (TEAM)
	04:28			FOUL by Morgan, Wesley
	04:28			TURNOVR by Morgan, Wesley
MISSED 3 PTR by Jones, Adrian	04:13			
	04:13			REBOUND (DEF) by Rice, Jacoby
FOUL by Rix, Chris	04:04			
	03:42			MISSED 3 PTR by Rice, Jacoby
REBOUND (DEF) by (TEAM)	03:42 03:22			FOUL by Hollerman, Leslie
MISSED JUMPER by Loe, Jonathan	03:22			root by notierman, Lesire
REBOUND (OFF) by Jones, Adrian	03:20			
MISSED 3 PTR by Jones, Adrian	03:07			
	03:07			REBOUND (DEF) by Rice, Jacoby
	02:39			MISSED 3 PTR by Jackson, Jaron
REBOUND (DEF) by (TEAM)	02:39			
MISSED JUMPER by Adams, Daniel	02:12			
REBOUND (OFF) by Frederick, Ben	02:12	7 0	TT E	
GOOD! JUMPER by Frederick, Ben	02:09 01:47	7-2	пЭ	MISSED 3 PTR by Hollerman, Leslie
REBOUND (DEF) by Adams, Daniel	01:47			MISSED 5 FIR by notterman, hesite
GOOD! 3 PTR by Loe, Jonathan		10-2	н 8	
ASSIST by Hardin, Chase	01:37			
	01:32			TIMEOUT 30sec
	01:06			MISSED 3 PTR by Rice, Jacoby
REBOUND (DEF) by Jenkins, Troy	01:06			
1st PERIOD Play-by-Play (Page 2)				
HOME TEAM: Bartlett Panthers	TIME	SCORE		VISITORS: Gallatin Green Wave
				FOUL by Fitts, William
GOOD! JUMPER by Jenkins, Troy		12-2	H 10	
ASSIST by Frederick, Ben	00:49			
	00:25			MISSED JUMPER by Jackson, Jaron

BLOCK by Loe, Jonathan	00:25	
	00:21	REBOUND (OFF) by Jackson, Jaron
	00:17	TURNOVR by Jackson, Jaron
MISSED 3 PTR by Loe, Jonathan	00:00	
	00:00	REBOUND (DEF) by Rice, Jacoby

Bartlett Panthers 12, Gallatin Green Wave 2

2nd PERIOD Play-by-Play (Page 1) HOME TEAM: Bartlett Panthers				VISITORS: Gallatin Green Wave
MISSED 3 PTR by Jenkins, Troy REBOUND (OFF) by Duggin, Keith MISSED JUMPER by Duggin, Keith	07:36 07:36 07:34			
MISSED 3 PTR by Jones, Adrian	07:34 07:10 06:44	12-4	Н 8	REBOUND (DEF) by Morgan, Wesley GOOD! JUMPER by Hollerman, Leslie
-	06:44 06:34 06:33			REBOUND (DEF) by Wetherington, Kyler TURNOVR by Rice, Jacoby
STEAL by Wallace, Brandon MISSED FT SHOT by Wallace, Brandon	06:33 06:31 06:31			FOUL by Rice, Jacoby
REBOUND (OFF) by (DEADBALL) GOOD! FT SHOT by Wallace, Brandon FOUL by Frederick, Ben	06:31 06:31 06:28	13-4	Н 9	
	06:23 06:23	13-6	Н 7	GOOD! JUMPER by Morgan, Wesley ASSIST by Hollerman, Leslie
MISSED JUMPER by Loe, Jonathan	05:54 05:54 05:37			REBOUND (DEF) by Morgan, Wesley MISSED JUMPER by Wetherington, Kyler
BLOCK by Frederick, Ben REBOUND (DEF) by Hardin, Chase MISSED 3 PTR by Loe, Jonathan	05:37 05:35 05:31			
	05:31 05:11 05:11	13-9	н 4	REBOUND (DEF) by Hollerman, Leslie GOOD! 3 PTR by Hollerman, Leslie ASSIST by Fitts, William
TIMEOUT 30sec TURNOVR by Loe, Jonathan	05:06 04:58			
TURNOVR by Jenkins, Troy	04:56 04:54 04:25	13-11	Н 2	STEAL by Hollerman, Leslie GOOD! JUMPER by Hollerman, Leslie
FOUL by Duggin, Keith	04:23 03:58 03:45			STEAL by Fitts, William MISSED JUMPER by Morgan, Wesley
REBOUND (DEF) by Jones, Adrian GOOD! 3 PTR by Jenkins, Troy	03:45 03:36	16-11	Н 5	······
ASSIST by Rix, Chris STEAL by Hardin, Chase	03:36 03:16 03:16			TURNOVR by Morgan, Wesley
TURNOVR by Hardin, Chase REBOUND (DEF) by Hardin, Chase	03:16 03:11 03:11			MISSED 3 PTR by Rice, Jacoby
MISSED JUMPER by Loe, Jonathan	02:57 02:40 02:40			FOUL by Wetherington, Kyler REBOUND (DEF) by Morgan, Wesley
TURNOVR by Jenkins, Troy	02:23 02:10			TURNOVR by Rice, Jacoby
STEAL by Frederick, Ben MISSED 3 PTR by Jones, Adrian	01:35 01:34 01:26			TURNOVR by Hollerman, Leslie
STEAL by Loe, Jonathan	01:26 01:16 01:15			REBOUND (DEF) by Rice, Jacoby TURNOVR by Rice, Jacoby
GOOD! FT SHOT by Loe, Jonathan	01:12 01:12	17-11		FOUL by Rice, Jacoby
GOOD! FT SHOT by Loe, Jonathan		18-11 18-13		GOOD! JUMPER by Murphy, Eddie

2nd PERIOD Play-by-Play (Page 2) HOME TEAM: Bartlett Panthers TIME SCORE MAR VISITORS: Gallatin Green Wave _____ MISSED JUMPER by Loe, Jonathan 00:03 00:03 REBOUND (DEF) by Williams, Jacques Bartlett Panthers 18, Gallatin Green Wave 13 3rd PERIOD Play-by-Play (Page 1) HOME TEAM: Bartlett Panthers TIME SCORE MAR VISITORS: Gallatin Green Wave _____ 07:41 18-13 H 5 TURNOVR by Morgan, Wesley 07:19 TURNOVR by Jenkins, Troy 07:17 STEAL by Fitts, William 07:04 18-15 H 3 GOOD! JUMPER by Murphy, Eddie MISSED 3 PTR by Hardin, Chase 06:49 06:49 REBOUND (DEF) by Hollerman, Leslie 06:35 18-17 H 1 GOOD! JUMPER by Morgan, Wesley 06:35 ASSIST by Murphy, Eddie FOUL by Frederick, Ben 06:35 06:34 18-18 T 1 GOOD! FT SHOT by Morgan, Wesley MISSED JUMPER by Loe, Jonathan 06:24 06:24 BLOCK by Morgan, Wesley REBOUND (OFF) by Loe, Jonathan 06:21 GOOD! JUMPER by Loe, Jonathan 06:19 20-18 Н 2 06:10 20-20 T 2 GOOD! JUMPER by Morgan, Wesley 06:06 ASSIST by Wetherington, Kyler 05:58 FOUL by Murphy, Eddie 05:57 MISSED JUMPER by Loe, Jonathan 05:57 REBOUND (DEF) by Murphy, Eddie 05:51 FOUL by Jones, Adrian MISSED JUMPER by Morgan, Wesley 05:47 REBOUND (DEF) by Loe, Jonathan 05:47 05:44 FOUL by Murphy, Eddie MISSED 3 PTR by Hardin, Chase 05:21 05:21 REBOUND (DEF) by Murphy, Eddie 05:07 MISSED 3 PTR by Wetherington, Kyler REBOUND (DEF) by Hardin, Chase 05:07 MISSED 3 PTR by Jenkins, Troy 04:51 04:51 REBOUND (DEF) by Fitts, William FOUL by Frederick, Ben 04:42 04:39 20-23 V 3 GOOD! 3 PTR by Hollerman, Leslie 04:39 ASSIST by Fitts, William 04:28 FOUL by Morgan, Wesley GOOD! FT SHOT by Wallace, Brandon 04:28 21-23 V 2 GOOD! FT SHOT by Wallace, Brandon 04:28 22-23 V 1 04:04 22-26 V 4 GOOD! 3 PTR by Hollerman, Leslie ASSIST by Murphy, Eddie 04:04 MISSED 3 PTR by Jones, Adrian 03:24 03:24 REBOUND (DEF) by Hollerman, Leslie 03:02 MISSED JUMPER by Fitts, William 03:02 BLOCK by Jones, Adrian BLOCK by Jones, Adrian03:02REBOUND (DEF) by Duggin, Keith03:00GOOD! 3 PTR by Jenkins, Troy02:55 25-26 V 1 ASSIST by Loe, Jonathan 02:55 02:30 MISSED 3 PTR by Hollerman, Leslie REBOUND (DEF) by Jones, Adrian 02:30 02:28 FOUL by Wetherington, Kyler 02:08 FOUL by Fitts, William TURNOVR by Jenkins, Troy 02:04 02:02 STEAL by Morgan, Wesley 01:56 25-28 V 3 GOOD! JUMPER by Rice, Jacoby GOOD! JUMPER by Frederick, Ben 01:35 27-28 V 1 01:19 MISSED JUMPER by Hollerman, Leslie REBOUND (DEF) by Loe, Jonathan 01:19 01:12 29-28 н 1 GOOD! LAYUP by Loe, Jonathan 00:52 MISSED JUMPER by Wetherington, Kyler

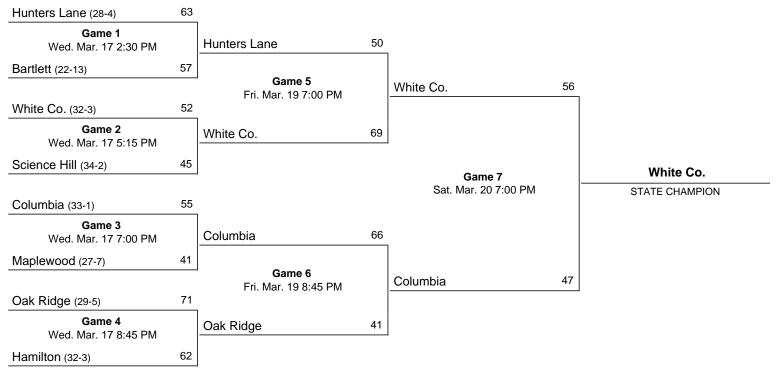
3rd PERIOD Play-by-Play (Page 2)				
HOME TEAM: Bartlett Panthers	TIME	SCORE	MAR	VISITORS: Gallatin Green Wave
	00:52			REBOUND (OFF) by Morgan, Wesley
FOUL by Frederick, Ben	00:50			
				GOOD! FT SHOT by Morgan, Wesley
		29-30	V 1	GOOD! FT SHOT by Morgan, Wesley
FOUL by Wallace, Brandon	00:04			
TURNOVR by Wallace, Brandon	00:04 00:00			MISSED 3 PTR by Murphy, Eddie
REBOUND (DEF) by Jenkins, Troy				MISSED 5 FIR by Mulphy, Edule
			_	
Gallatin G	Green Wa	ave 30,	Bartl	ett Panthers 29
4th PERIOD Play-by-Play (Page 1) HOME TEAM: Bartlett Panthers				VISITORS: Gallatin Green Wave
MISSED 3 PTR by Jones, Adrian	07:43	29-30		REBOUND (DEF) by Rice, Jacoby
	07:43			MISSED JUMPER by Morgan, Wesley
REBOUND (DEF) by Jenkins, Troy	07:22			hibble comence, horgan, hore
	06:58			FOUL by Jackson, Jaron
MISSED FT SHOT by Loe, Jonathan	06:58			<u> </u>
REBOUND (OFF) by (DEADBALL)	06:58			
GOOD! FT SHOT by Loe, Jonathan	06:58	30-30	т 1	
				GOOD! JUMPER by Hollerman, Leslie
GOOD! JUMPER by Loe, Jonathan		32-32	т 2	
	05:37		0	TIMEOUT 30sec
			V 2	GOOD! JUMPER by Morgan, Wesley
MICCED 2 DED by Jonking Eror	04:44 04:30			ASSIST by Rice, Jacoby
MISSED 3 PTR by Jenkins, Troy REBOUND (OFF) by (TEAM)	04:30			
GOOD! 3 PTR by Jenkins, Troy		35-34	н 1	
ASSIST by Loe, Jonathan	04:24	00 01		
FOUL by Duggin, Keith	03:53			
	03:53	35-35	т З	GOOD! FT SHOT by Rice, Jacoby
	03:53			MISSED FT SHOT by Rice, Jacoby
REBOUND (DEF) by Jones, Adrian	03:53			
	03:38			FOUL by Morgan, Wesley
GOOD! FT SHOT by Loe, Jonathan	03:38	36-35	н 1	
MISSED FT SHOT by Loe, Jonathan	03:38 03:38			REBOUND (DEF) by Morgan, Wesley
		36-37	TZ 1	GOOD! JUMPER by Morgan, Wesley
	03:20	50 57	vт	ASSIST by Fitts, William
TURNOVR by Jones, Adrian	03:05			100101 %, 11000, 11111am
	03:04			STEAL by Murphy, Eddie
FOUL by Jenkins, Troy	03:04			
	03:04			MISSED FT SHOT by Murphy, Eddie
REBOUND (DEF) by Jones, Adrian	03:04			
	03:04			FOUL by Rice, Jacoby
GOOD! FT SHOT by Jones, Adrian	03:04			
GOOD! FT SHOT by Jones, Adrian	03:04			
	02:49	38-39	V 1	GOOD! JUMPER by Hollerman, Leslie
TURNOVR by Loe, Jonathan	02:07 02:06			
	02:08			STEAL by Murphy, Eddie TIMEOUT TEAM
	01:33			TIMEOUT TEAM
	01:19			TURNOVR by Hollerman, Leslie
STEAL by Loe, Jonathan	01:18			4
-	01:18			FOUL by Fitts, William
MISSED FT SHOT by Loe, Jonathan	01:18			
	01:18			REBOUND (DEF) by Morgan, Wesley
FOUL by Loe, Jonathan	00 : 57			
	00:57			MISSED FT SHOT by Fitts, William
REBOUND (DEF) by Jones, Adrian	00:57			
COODI ET CHOT by Taxas Adrias	00:56		m c	FOUL by Morgan, Wesley
GOOD! FT SHOT by Jones, Adrian GOOD! FT SHOT by Jones, Adrian		39-39 40-39		
GOOD: IT SHOT DY DOHES, AULTAN	00.00	70-39	11 1	

REBOUND (DEF) by Hardin, Chase	00:28 00:25			MISSED 3 PTR by Murphy, Eddie
GOOD! FT SHOT by Hardin, Chase	00:25 00:25		Н 2	FOUL by Hollerman, Leslie
GOOD! FT SHOT by Hardin, Chase 4th PERIOD Play-by-Play (Page 2)	00:25	42-39	пэ	
HOME TEAM: Bartlett Panthers	TIME	SCORE	MAR	VISITORS: Gallatin Green Wave
TIMEOUT TEAM MISSED FT SHOT by Jenkins, Troy	00:25 00:12 00:12 00:10 00:08 00:08		H 1	GOOD! JUMPER by Morgan, Wesley ASSIST by Hollerman, Leslie TIMEOUT TEAM FOUL by Wetherington, Kyler
REBOUND (OFF) by (DEADBALL) GOOD! FT SHOT by Jenkins, Troy GOOD! FT SHOT by Jones, Adrian	00:08 00:08 00:03 00:03 00:03	43-41 44-41 45-41	н З	TURNOVR by Rice, Jacoby FOUL by Murphy, Eddie
GOOD! FT SHOT by Jones, Adrian				

Bartlett Panthers 45, Gallatin Green Wave 41

1999 Class AAA State Boys' Basketball Tournament March 16 - March 20, 1999 · Murphy Center - MTSU - Murfreesboro, TN





OFFICIAL NCAA BASKETBALL BOX SCORE BARLETT HIGH SCHOOL (22-14)

Site: MURFREESBORO, TENNESSEE Date: March 17, 1999

BARLETT HIGH SCHOOL (22-14)		-							-		Dat	ce	: Ma	arch	n 11	7, 3	1999
BART (VISITORS)	-Tot FG							DF			TP		A	то	BK	ST	MIN
42 JENKINS, TROY f 44 TUCKER, GREG f 40 HOOVER, DUSTIN c 23 O'BRIEN, JOHN g 33 WALLACE, BRANDON g 32 SLATE, JORDAN 20 COLLINS, BRETT 22 HOPSON, BRIAN 34 MURPHY, BRANDON 24 LOCKETT, DONALD 15 STUART, CHRIS 50 DUGGIN, KEITH	8 2 0 2 1 0 0 1 	12 14 4 0 5 2 1 3 1 1 1 	3 4 0 0 0 0 0 0 1 	7 6 0 2 0 0 0 1 1 	0 0 1 0 4 0 0	2 2 0 0 2 0 4 0 0 	1 0 0 	0 5 5 0 2 3 1 2 1 	0 6 5 1 2 3 2 2 1 	5 2 1 3 1 4 1 2 1	15 21 0 5 2 4 0 3 		0 0 2 4 0 4 0 4 0 1 	2 2 4 1 0 1 2 0 0 	0 2 0 0 0 0 0 0 0 0 0	0 1 0 0 0 0 0 0 0 	30 26 23 21 15 10 14 12 8 1 DNP DNP
Team Totals							0	2	2					0			
TOTALS	21	44	9	18	6	10	4	26	30	20	57	7	11	12	2	2	160
Tot FG %: 1st Half: 11-22 3-Pt FG %: 1st Half: 5- 7 FT % : 1st Half: 5- 8 HUNTERS LANE HIGH SCHOOL (29	.7	00 14 25		2r	nd H	Half	E:	I LO-2 4-3 1-	22 L1	.45 .36	55 54			ame : ame :	: . : .	2, (477 50(60()
HUNT (HOME)	-Tot FG		-3 - I	ets	יחים			our			TTD		٨	то	BK	CTT	MINT
34 SPRINGER, ORLANDO f 40 WADE, JOHN f 50 ANDERSON, JEFF c 10 GUTHRIE, ANTHONY g 32 JENKINS, STERLING g 20 JOLLEY, VANDY g 42 WHITESIDE, RAMON 12 12 DOWELL, FRED 14 8 UCHANAN, DASHAUN 22 WADE, JONATHON 24 BLACKMAN, DARYL 44 WHITESIDE, SEAN	6 4 5 1 8 0 1 	11 8 9 5 14 3 3 	0 1 0 0	2	4 0 3 1 3 0	7 2 5 4	1 2 5 0 1 0	6 0 4 3 4 3 0 	7 2 9 3	1 1 3 4 1 2	16 9 13 3 20 0		2 3 1 3 0 0 0 	0 0 1 0 1 0 	0 0 1 0 0 0 0 	0 0 1 5	32 30 28 23 30 12 5 DNP DNP DNP DNP DNP
Team Totals							0	1	1			_		1			
TOTALS	25	53	2	13	11	23	10	21	31	13	63	3	9	4	1	8	160
Tot FG %: 1st Half: 11-31 3-Pt FG %: 1st Half: 1-9 FT % : 1st Half: 0-2 OFFICIALS: Technical Fouls: none Attendance:	.1	55 11 00		21 21	nd I	Halt	E:	I 14-2 1- 11-2	22 4	. 63 . 29 . 52 BI	36 50		Ga Ga	ame : ame : ame :	: . : .	472	1

OFFICIAL NCAA BASKETBALL BOX SCORE - FIRST HALF BARLETT HIGH SCHOOL

Date: March 17, 1999

[TOT	tal	T3-I	Pts _T			Rel	oour	1ds1		<u> </u>	Г					
BART (VISITORS)	FG	AT	FG	AT	FT	AT	OF	DF	То	PF	TP		A	то	вк	ST	MN
42 JENKINS, TROY 44 TUCKER, GREG 40 HOOVER, DUSTIN 23 O'BRIEN, JOHN 33 WALLACE, BRANDON 32 SLATE, JORDAN 20 COLLINS, BRETT 22 HOPSON, BRIAN 34 MURPHY, BRANDON 24 LOCKETT, DONALD 15 STUART, CHRIS 50 DUGGIN, KEITH	4	6 7 2 0 3 1 0 3 0 0 0 0	3 2 0 0 0 0 0 0 0 0 0 0 0	3 0 0 1 0 0 0 0 0 0 0	0 1 0 0 0 0 4 0 0 0 0	2 2 0 0 0 0 0 4 0 0 0 0	1 0 0 0 1 0	0 4 3 0 2 2 0 0 0 0 0	0 5 4 3 0 2 2 1 0 0 0 0		0 2 0 4 0 0		0 0 2 1 0 0 2 0 0 0 0 0	1 0 3 0 1 1 0 0 0	0 0 2 0 0 0 0 0 0 0 0 0 0 0 0 0 0 0 0 0	010010000000000000000000000000000000000	14 12 10 11 6 7 8 5
Team Totals							0	2	2					0			
TOTALS	11	22	5	7	5	8	3	16	19	5	32		5	7	2	2	80
								I	Dead	lbal	l R	eb	our	nds :	: 2	2, (): 2

Tot FG %: 1st Half: 11-22 .500 3-Pt FG %: 1st Half: 5-7 .714 FT %: 1st Half: 5-8 .625

HINTERS LANE HIGH SCHOOL

HUNTERS LANE HIGH SCHOOL	<u></u> то	tal	-3-1				-Rot	oour	าปุธา								
HUNT (HOME)		AT									TP		A	то	вк	ST	MN
<pre>34 SPRINGER, ORLANDO 40 WADE, JOHN 50 ANDERSON, JEFF 10 GUTHRIE, ANTHONY 32 JENKINS, STERLING 20 JOLLEY, VANDY 42 WHITESIDE, RAMON 12 DOWELL, FRED 14 BUCHANAN, DASHAUN 22 WADE, JONATHON 24 BLACKMAN, DARYL 44 WHITESIDE, SEAN</pre>	f 2 f 2 g 1 g 2 0 1 0 0 0 0 0	4 4 7 3 3 0 0 0 0	0 0 0 0 0 0 0 0 0	1 2 3 1 0 0 0 0 0 0	0 0 0 0 0 0 0 0 0	0 1 1 0 0 0 0 0 0 0 0 0	1 2 2 0 0 0 1 0 0 0 0 0	3 0 2 1 2 1 0 0 0 0 0 0	4 2 4 1 2 1 1 0 0 0 0 0	2 1 1 2 0 0 0	6 2 4 0 2 0 0 0 0		2 2 0 1 0 0 0 0 0 0 0 0	0 0 0 1 1 0 0 0 0 0		0 0 1 2 0 1 0 0 0 0 0 0 0	16 14 13 12 14 6 5
Team Totals							0	0	0					1			
TOTALS	11	31	1	9	0	2	6	9	15	9	2:	3	5	3	0	4	80
Tot FG %: 1st Half: 11 3-Pt FG %: 1st Half: 1 FT % : 1st Half: 0	- 9	.1	11					I	Dead	dba:	11 1					·	0: (-Tot


.

Technical Fouls: Attendance: ALLEMUALLE.

[-1st-	-2nd-	-OT-	-TO	Tot
BART	32				32
HUNT	23				23

1998 Class AAA State Boys' Basketball Tournament March 18 - March 21, 1998 · Murphy Center - MTSU - Murfreesboro, TN

CHAMPIONSHIPS



OFFICIAL NCAA BASKETBALL BOX SCORE Pearl-Cohn High School (32-2) Site: Murfreesboro, Tenn Date: March 19, 1998

1

22

9

43

1

2 160

PC	(VISITORS)		Lar	T3-1	ts-	FT	AT	OF	IDE	nds- To	DE	TP		3	70	ΒN	ST	MN
34	Warren, Booker f Slay, Ron f	3	9	0	0	23	27	1	26	3	04	8 21		0 0	1 5	0	1 0	27 32
45 24	Caldwell, Arvid C Starling, Andrae g Young, McKinley g	2	26	00	0 4 0	0 0 0	2 0 4	0	3 3 2	4 3 6	2 4 2	2 6		1 0 3	2 1 2	2 0 0	0 6 1	18 32 22 22
50 32	Henderson, John Pratt, James	3			0	8 0	9 0 	6 2	3 0 	9 2 	1 0 	14 0 		1 0 	1 3 	1 0 	1 0 	8 DNI
14	Johnson, Le'Marrque Harris, Damien Morris, Lincoln									 		 						DNI DNI DNI
22 33	Hodison, Donovan Hall, Bryant Franklin, Chris	 				 	 	 	 	 					 	 	 	DNI DNI DNI
	4																	
	Team Totals			,				3	1	4		r	-		0			
	TOTALS	21	56	0	6	13	24	23	20	43	13	53	5	5	15	3		16
												11 F	ter	Juu	14.5			
FT	FG %: 1st Half: 7-21 t FG %: 1st Half: 0-5 % : 1st Half: 2-6 lett High School (31-4)		333 000 333		2n 2n	nd H nd H	Iali Iali	f: 1	14-3 0- 11-1	35 1 18	.40.00	00 00	tet	Ga Ga Ga	ame ame ame	:	. 37; . 00(. 54;) 2
3-P T irt	t FG %: 1st Half: 0- 5 % : 1st Half: 2- 6	TO	000 333	-3-F	2n 2n	nd H nd H	Iali Iali	f :	14-3 0- 11-1	35 1 18 nds ₁	. 4()0)0 11		Ga Ga Ga	ame ame ame	:	. 37; . 00(. 54;	5) 2 MN

Team Totals

TOTALS

0, 0: 0 Deadball Rebounds: .341 Game: 9-23 .391 2nd Half: Tot FG %: 1st Half: 3-Pt FG %: 1st Half: 5-18 .278 .353 Game: .625 5-8 2nd Half: .111 1- 9 Game: 1.000 9- 9 1.000 2nd Half: 0-0 .000 -1st_T2nd_TOT_TOT_TTot_T FT % : 1st Half: 55 OFFICIALS: Darnell Spann, Jeb Hartness, Ted Kessler Technical Fouls: none $\frac{DC}{BH5} \left| \frac{7}{6} \right| \frac{9}{5} \left| \frac{14}{10} \right| \frac{25}{35} \right| 5 \cos 2$ by quarter final Comments: TSSAA Boys' AAA State Tournament Quarter final 39 PC 16 43 32 11 Bart

6 17

14 41

0

7

9

9

1

19

1

26

17

OFFICIAL NCAA BASKETBALL BOX SCORE - FIRST HALF Pearl-Cohn High School

OFFICIAL NCAA BASKETBALL BOZ Pearl-Cohn High School									1 -		Date	e:	Ма	rch	n 19), 1	998
PC (VISITORS)	FG	tal- AT	FG FG	Pts- AT	FT	AT	OF	DF	nds- To	PF	TP		A	TO	BK	ST	MN
<pre>34 warren, Bcoker f 35 Slay, Ron f 45 Caldwell, Arvid c 24 Starling, Andrae g 30 Young, McKinley g 50 Henderson, John 32 Pratt, James 10 Johnson, Le'Marrque 14 Harris, Damien 20 Morris, Lincoln 22 Hodison, Donovan 33 Hall, Bryant 42 Franklin, Chris</pre>	$ \begin{array}{c} 1\\ 2\\ 1\\ 0\\ 1\\ 2\\ 0\\ 0\\ 0\\ 0\\ 0\\ 0\\ 0\\ 0\\ 0\\ 0\\ 0\\ 0\\ 0\\$	$\begin{array}{c} 4\\ 5\\ 1\\ 4\\ 2\\ 4\\ 1\\ 0\\ 0\\ 0\\ 0\\ 0\\ 0\\ 0\\ 0\\ 0\\ 0\\ 0\\ 0\\ 0\\$	0 0 0 0 0 0 0 0 0	0 2 0 3 0 0 0 0 0 0 0 0 0 0	0 1 0 0 1 0 0 0 0 0 0 0 0	0 1 2 0 2 1 0 0 0 0 0 0 0	$\begin{array}{c} 0 \\ 2 \\ 1 \\ 0 \\ 2 \\ 0 \\ 0 \\ 0 \\ 0 \\ 0 \\ 0 \\ 0 \\ 0$	$\begin{array}{c} 0 \\ 3 \\ 2 \\ 1 \\ 0 \\ 0 \\ 0 \\ 0 \\ 0 \\ 0 \\ 0 \\ 0 \\ 0$	0 5 4 2 1 2 0 0 0 0 0 0 0 0 0 0	0 1 1 1 0 0 0 0 0 0 0 0 0 0 0	5 0 0 0 0		0 0 0 0 0 0 0 0 0 0 0 0 0 0 0		0 0 1 0 0 0 0 0 0 0 0 0 0 0 0	0 0 4 1 0 0 0 0 0 0 0 0 0 0	14 16 11 16 11 10 2
Team Totals							1	0	1					0			
TOTALS	7	21	0	5	2	6	6	9	15	3	16		0	9	1	5	80
Tot FG %: 1st Half: 7-2	21	. 3	33					Ι	Dead	lba.	11 Re	ebo	our	nds	: 2	2, (): 2

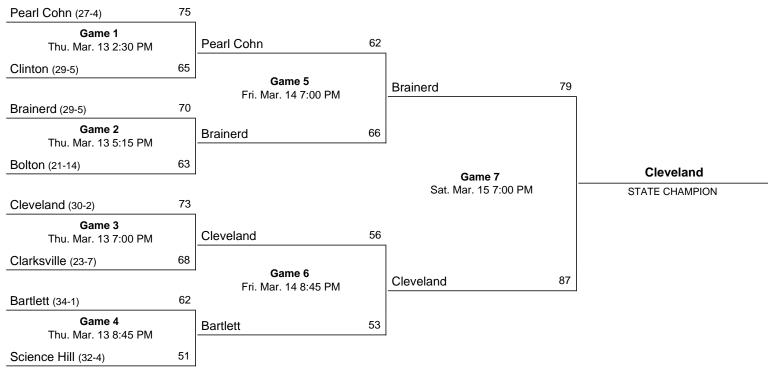
Tot FG %: 1st Half: 7-21 .333 3-Pt FG %: 1st Half: 0-5 .000 FT % : 1st Half: 2-6 .333

Bartlett High School

Bartlett High School	Ta	+ 0]	2 1	Pts-			Ret	our	nds-			-					
Bart (HOME)	FG	AT	FG	AT	FT						TP		A	то	BK	ST	MN
24Scobey, Chrisf33Cheek, Davidf44Weaver, Danielc22Burton, Justing23Oswalt, Johng10Martin, Jason20Collins, Brett50Boswell, Rico21Simpson, Mike15Stuart, Chris32Slate, Jordan34Jones, Jason40Hoover, Dustin42Jenkins, Troy	$ \begin{array}{c} 2 \\ 1 \\ 0 \\ 1 \\ 1 \\ 0 \\ 0 \\ 0 \\ 0 \\ 0 \\ 0 \\ 0 \\ 0 \\ 0 \\ 0$	3 2 3 8 0 0 0 0 0 0 0 0 0 0 0 0	$ \begin{array}{c} 1\\ 0\\ 0\\ 0\\ 0\\ 0\\ 0\\ 0\\ 0\\ 0\\ 0\\ 0\\ 0\\ 0\\$	2 0 2 5 0 0 0 0 0 0 0 0 0 0 0	0 0 0 0 0 0 0 0 0 0 0 0 0 0	0 0 0 0 0 0 0 0 0 0 0 0 0 0 0	0 2 1 0 1 0 0 0 0 0 0 0 0 0 0 0 0	2 1 3 0 0 2 0 1 0 0 0 0 0 0 0	2 3 4 0 1 0 2 0 1 0 0 0 0 0 0	0 0 1 1 2 0 0 0 0 0 0 0 0 0 0 0 0 0	5 2 0 2 2 0 0 0 0 0 0 0 0 0 0 0 0 0		0 0 0 1 0 0 0 0 0 0 0 0 0 0 0 0	3 1 2 0 4 1 0 0 1 0 0 0 0 0 0	0 0 0 0 0 0 0 0 0 0 0 0 0 0	$ \begin{array}{c} 1 \\ 0 \\ 0 \\ 0 \\ 0 \\ 0 \\ 0 \\ 0 \\ 0 \\ 0 \\ 0$	16 13 12 14 13 2 4 4 4
Team Totals							0	1	1					1			
TOTALS	5	18	1	9	0	0	4	10	14	5	11		1	13	0	2	80
Tot FG %: 1st Half: 5-1 3-Pt FG %: 1st Half: 1- FT % : 1st Half: 0- OFFICIALS: Darnell Spann, Je Technical Fouls: Attendance: TBA Comments: TSSAA Boys' AAA St	9 0 eb F		1)0 :nes	ss,	Ted	l Ke	essl	er	5	C 0/ PC Ba	e	by	(var	tere	5): 0 -Tot- 16 11

1997 Class AAA State Boys' Basketball Tournament March 12 - March 15, 1997 · Murphy Center - MTSU - Murfreesboro, TN





OFFICIAL NCAA BASKETBALL BOX SCORE Science Hill High School (32-5)

Site: Murfreesboro, Tenn. Date: March 13, 1997

Science Hill High School (32			о т				D - 1				Dat	e:	Ма	rch	n 13	3, 1	997
SHHS (VISITORS)	FG FG	AT	FG	AT	FT			DOUI DF		PF	TP		A	то	BK	ST	MN
<pre>40 Jackson, Roy f 44 Sterbenz, Danny f 52 Talford, T.J. c 22 Goulds, Gabe g 34 Fields, Brad g 12 Dillahunt, Jermaine 10 Hairston, B.J. 30 Miller, Brian 50 Stevens, Demetric 21 Lewis, Michael 32 Rader, Mike 14 Love, Jamar 24 Lawrence, Wes 41 McConnell, Garrett 54 Lyton, Ryan</pre>	$\begin{array}{c} 0\\ 3\\ 5\\ 1\\ 7\\ 2\\ 0\\ 0\\ 0\\ 1\\ 0\\ 0\\ 0\\ 0\\ 0\\ 0\\ 0\\ 0\\ 0\\ 0\\ 0\\ 0\\ 0\\$	$\begin{array}{c} 0 \\ 6 \\ 7 \\ 5 \\ 13 \\ 3 \\ 0 \\ 0 \\ 0 \\ 2 \\ 1 \\ 0 \\ 0 \\ 0 \\ 0 \\ 0 \\ 0 \\ 0 \\ 0 \\ 0$	$\begin{array}{c} 0 \\ 0 \\ 5 \\ 0 \\ 0 \\ 1 \\ 0 \\ 0 \\ 0 \\ 0 \\ 0 \\ 0 \\ 0$	$\begin{array}{c} 0 \\ 1 \\ 6 \\ 2 \\ 1 \\ 2 \\ 0 \\ 0 \\ 0 \\ 0 \\ 0 \\ 0 \\ 0 \\ 0 \\ 0$	$\begin{array}{c} 0 \\ 1 \\ 0 \\ 0 \\ 3 \\ 0 \\ 0 \\ 0 \\ 0 \\ 0 \\ 0 \\ 0$	$\begin{array}{c} 0 \\ 4 \\ 0 \\ 0 \\ 4 \\ 0 \\ 0 \\ 0 \\ 0 \\ 0 \\$	$ \begin{array}{c} 1\\2\\0\\0\\0\\0\\0\\2\\1\\0\\0\\0\\0\\0\\0\\0\\0\end{array} $	$ \begin{array}{c} 1 \\ 2 \\ 3 \\ 2 \\ 4 \\ 0 \\ 0 \\ 1 \\ 0 \\ 0 \\ 0 \\ 0 \\ 0 \\ 0 \\ 0 \\ 1 \\ 1 \end{array} $	$2 \\ 4 \\ 5 \\ 2 \\ 4 \\ 0 \\ 0 \\ 1 \\ 0 \\ 2 \\ 1 \\ 0 \\ 0 \\ 0 \\ 1$	$ 3 \\ 3 \\ 1 \\ 4 \\ 2 \\ 2 \\ 0 \\ 1 \\ 0 \\ 0 \\ 1 \\ 0 \\ $	$\begin{array}{c} 0 \\ 7 \\ 15 \\ 2 \\ 17 \\ 5 \\ 0 \\ 0 \\ 0 \\ 2 \\ 3 \\ 0 \\ 0 \\ 0 \\ 0 \\ 0 \\ 0 \\ 0 \\ 0 \\ 0$		$\begin{array}{c} 0 \\ 2 \\ 1 \\ 2 \\ 1 \\ 0 \\ 0 \\ 0 \\ 0 \\ 0 \\ 0 \\ 0 \\ 0 \\ 0$	$\begin{array}{c} 4\\ 2\\ 0\\ 3\\ 1\\ 0\\ 1\\ 2\\ 0\\ 0\\ 0\\ 0\\ 0\\ 0\\ 0\\ 0\\ 0\\ 0\\ 0\\ 0\\ 0\\$	0 0 0 0 0 0 0 0 0 0 0 0 0 0 0 0	$ 1 \\ 0 \\ 1 \\ 0 \\ 1 \\ 0 \\ 0 \\ 0 \\ 0 \\ 0 \\ 1 \\ 0 \\ $	$ \begin{array}{r} 19\\ 27\\ 27\\ 30\\ 24\\ 15\\ 1\\ 4\\ 2\\ 7\\ 1\\ 1\\ 1\\ 0+ \end{array} $
Team Totals							1	0	1					1			
TOTALS	19	37	6	12	7	12	9	14	23	17	51		6	14	0	4	160
Tot FG %: 1st Half: 12-21 3-Pt FG %: 1st Half: 4-8 FT % : 1st Half: 0-1 Bartlett High School (35-1)	. 5	571 500 000	0.1	21 21	nd H nd H	Half Half Half	f: f:	7 - 1 2 - 7 - 1	4 4 1	.43 .50 .63	0		Ga Ga	ds: me: me: me:		2, 0 514 500 583)
Bar (HOME)				Pts-		AT		DF			TP		A	то	BK	ST	MN
23 Dees, Kevin f 35 Houston, Rick f 40 Longo, Jimmy c 21 Baldridge, Adam g 22 Sanders, Amory g 12 Boyd, Stuart 24 Scobey, Chris 42 Isaac, Nathan 44 Weaver, Daniel 10 O'Brien, John 50 Boswell, Rico 32 Swords, Blake	2 6 0 1 7 1 0 2 0 0 0 0 0 0	12	$ \begin{array}{c} 1\\ 0\\ 1\\ 5\\ 1\\ 0\\ 0\\ 0\\ 0\\ 0\\ 0\\ 0\\ 0\\ 0\\ 0\\ 0\\ 0\\ 0\\$	$ \begin{array}{c} 1\\ 0\\ 1\\ 4\\ 10\\ 1\\ 3\\ 0\\ 0\\ 0\\ 0\\ 0\\ 0\\ 0\\ 0\\ 0\\ 0\\ 0\\ 0\\ 0\\$	2	0 10 2 4 2 4 2 0 3 0 0 0 0 0	0 1 6 0 3 0 0 1 0 0 0 0 0	$ 1 \\ 5 \\ 3 \\ 1 \\ 0 \\ 1 \\ 0 \\ $	$ 1 \\ 6 \\ 9 \\ 1 \\ 3 \\ 1 \\ 0 \\ 1 \\ 0 \\ $	2 1 2 0 2 1 0 1	$5\\18\\1\\4\\23\\5\\0\\6\\0\\0\\0\\0\\0\\0$		$\begin{array}{c} 4\\ 2\\ 1\\ 0\\ 2\\ 1\\ 0\\ 0\\ 0\\ 0\\ 0\\ 0\\ 0\\ 0\\ 0\\ 0\\ 0\\ 0\\ 0\\$	1 1 1 1 1 0 0 0 1 0 0 0	0 0 0 0 0 0 0 0 0 0 0	$ \begin{array}{c} 3 \\ 0 \\ 1 \\ 2 \\ 0 \\ 1 \\ 0 \\ $	24 25 14 16 29 19 14 14 4 1 1 0+
Team Totals							1	1	2					0			
TOTALS	19	42	8	20	16	23	12	12	24	15	62	ľ	0	7	0	7	160
Tot FG %: 1st Half: 12-25 3-Pt FG %: 1st Half: 7-14 FT % : 1st Half: 3- 4 OFFICIALS: Sam Northcutt,Ste	.5	180 500 750 Lor	ng,I	21 21	nd H nd H	Half Half Half Masc	f: f: 1	7-1 1-	17 6	. 41 . 16 . 68	57 84 IHS	1st 28	Gai Gai Gai	me: me: me: nd 23		452 400 696	Tot- 51
Technical Fouls: none Attendance: TBA Comments: 1997 TSSAA Class A						A.				-	ir H: Ar		14		13		62 017 17

Science Hill High School

T TICOT TRATES

Date: March 13, 1997

Science Hill High School		-			~ .			Dek		ada		Dai	.c.	. 110	II CI	1 1.	, .	100
SHHS (VISITORS)			tal- AT				AT	OF	oour DF	To	PF	TP		А	TO	BK	ST	MN
<pre>40 Jackson, Roy 44 Sterbenz, Danny 52 Talford, T.J. 22 Goulds, Gabe 34 Fields, Brad 12 Dillahunt, Jermaine 10 Hairston, B.J. 30 Miller, Brian 50 Stevens, Demetric 21 Lewis, Michael 14 Love, Jamar 24 Lawrence, Wes 32 Rader, Mike 41 McConnell, Garrett 54 Lyton, Ryan</pre>	f f C g0 gg	$\begin{array}{c} 0 \\ 2 \\ 3 \\ 1 \\ 4 \\ 2 \\ 0 \\ 0 \\ 0 \\ 0 \\ 0 \\ 0 \\ 0 \\ 0 \\ 0$	0 2 5 4 8 2 0 0 0 0 0 0 0 0 0 0 0 0 0 0 0 0 0 0	$ \begin{array}{c} 0 \\ 0 \\ 3 \\ 0 \\ 0 \\ 1 \\ 0 \\ 0 \\ 0 \\ 0 \\ 0 \\ 0 \\ 0 \\ 0 \\ 0 \\ 0$	$\begin{array}{c} 0 \\ 0 \\ 4 \\ 2 \\ 1 \\ 1 \\ 0 \\ 0 \\ 0 \\ 0 \\ 0 \\ 0 \\ 0 \\ 0$	0 0 0 0 0 0 0 0 0 0 0 0 0 0 0 0 0	0 0 0 1 0 0 0 0 0 0 0 0 0 0 0 0	$ \begin{array}{c} 0\\2\\0\\0\\0\\0\\0\\0\\0\\0\\0\\0\\0\\0\\0\\0\\0\\0\\0\\0$	$\begin{array}{c} 0 \\ 1 \\ 3 \\ 0 \\ 2 \\ 0 \\ 0 \\ 1 \\ 0 \\ 0 \\ 0 \\ 0 \\ 0 \\ 0 \\ 0$	$\begin{array}{c} 0 \\ 3 \\ 5 \\ 0 \\ 2 \\ 0 \\ 0 \\ 1 \\ 0 \\ 0 \\ 0 \\ 0 \\ 0 \\ 0 \\ 0$	$ 1 \\ 1 \\ 0 \\ 1 \\ 1 \\ 0 \\ $	$\begin{array}{c} 0 \\ 4 \\ 9 \\ 2 \\ 8 \\ 5 \\ 0 \\ 0 \\ 0 \\ 0 \\ 0 \\ 0 \\ 0 \\ 0 \\ 0$		$\begin{array}{c} 0 \\ 0 \\ 2 \\ 0 \\ 0 \\ 0 \\ 0 \\ 0 \\ 0 \\ 0 \\$	$2 \\ 1 \\ 0 \\ 1 \\ 1 \\ 0 \\ 1 \\ 1 \\ 0 \\ 0 \\ 0$		1 0 1 0 0 0 0 0 0 0 0 0 0 0 0 0	15 3 11 16 6 17 10 1 1 1
Team Totals								0	0	0					1			
TOTALS		12	21	4	8	0	1	4	7	11	4	28	3	2	8	0	3	80
	4 -	21 8 1	.50	00				Del			lba]	Ll F	leb	our	nd s :	(), (): (
Dartiett nigh School		-	7	0 T	16-													
Bartlett High School Bar (HOME)			tal AT	-3-E FG	Pts- AT	FT		Ret OF	DF		PF	TP		A	TO	BK	ST	MN

Tot	FG	%:	1st	Half:	12-25	.480	
3-Pt	FG	%:	1st	Half:	7 - 14	.500	
FT %	:		1st	Half:	3-4	.750	

OFFICIALS: Technical Fouls: Attendance:

44 Weaver, Daniel

Swords, Blake

10 O'Brien, John

50 Boswell, Rico

Team Totals

TOTALS

1, 0: 1 Deadball Rebounds: 15 13 SHHS 1st_2nd_OT_OT_Tot-SHHS Bar

--

--

Comments: CourtSide(tm) software by CompuSTATS / San Diego, CA (619)296-7834

6 12

OFFICIAL NCAA BASKETBALL BOX SCORE Bartlett High School (35-2)

Site: Murfreesboro, Tenn. Date: March 14, 1997

Bartlett High School (35-2)	m		0. T						1		Dat	e:	Ma	arch	n 14	1, 1	997
Bar (VISITORS)			-3-H FG						nds To	PF	TP		А	ТО	BK	ST	MN
23 Dees, Kevin f 35 Houston, Rick f 40 Longo, Jimmy c 21 Baldridge, Adam g 22 Sanders, Amory g 12 Boyd, Stuart 42 Isaac, Nathan 24 Scobey, Chris 44 Weaver, Daniel 10 O'Brien, John 32 Swords, Blake 50 Boswell, Rico	13 2 2	4 19 3 10 9 5 1 0 2 	0 0 1 0 0	0 0 6 5 1 0 0 0 	0 3 0 3 0 0 0 0 0 0 0 	0 5 0 3 0 0 0 0 	0 2 5 1 0 1 0 0 0 	5 6 0 2 1 1 1 	5 7 11 1 0 3 1 1 1 1 	3 2 5 3 0 0 1 0 	4 29 4 4 8 2 0 0 		1 0 3 1 2 1 0 4 0 	2 1 1 1 1 4 1 1 0 		0 0 1 4 1 1 0 1 0 	14 27 21 22 31 16 7 19 2 DNP DNP DNP
Team Totals							1	0	1					0			
TOTALS	23	53	1	12	6	8	10	21	31	17	53		12	12	0	8	160
Tot FG %: 1st Half: 10-29 3-Pt FG %: 1st Half: 0- 7 FT % : 1st Half: 6- 6 Cleveland High School (32-2	.(1.(000		21	nd H	Hali Hali Hali	f :	13-2	24 5	.54	00		Ga Ga	nds: ime: ime: ime:		, 1 , 434 , 083 , 750	3
Clev (HOME)	TOT	tal- AT	FG	Pts-	FT				nds- To		TP	ſ	A	TO	BK	ST	MN
32 Baker, Del f 34 Woods, Stepfon f 42 Ware, Russell c 11 Brown, Shaneta g 22 Yarbrough, Vincent g 20 Bayne, Tim 30 Cox, Terrell 10 Jenkins, John 12 Zimmerman, Joel 14 Henley, Gene 15 Johnson, Logan 52 Cooper, Randy	4 6 6	13 9 8 0	1 1 0 1	3 2 6 1 1 0 0 	1 2 5 2 0 1 0 	4 2 6 3 0 2 0 	1 0 0 0 	2 4 10 0 0 	3 4 3 5 10 0 0 	0 3 3 1 0	3 11 18 14 9 1 0 		4 2 4 1 0 0 0 	4 3 3 0 0 0 0 	0 0 1 5 0 0 	0 1 2 1 4 0 2 	32 31 32 28 30 5 1 DNP DNP DNP DNP DNP
Team Totals							0	0	0			-1 7		0			
TOTALS	21	43	3	13	11	17	4	21	25	10	56		11	13	7	10	160
Tot FG %: 1st Half: 10-22 3-Pt FG %: 1st Half: 2-8 FT % : 1st Half: 6-9 OFFICIALS: Steve Long, John Technical Fouls: none Attendance: TBA Comments: 1997 TSSAA Boys S	.: .6 ny 1			21 21 1, 5	nd H nd H Sam	7	f: f: rtho ¢	1-2 1- 5-	21 5 8 t	. 52 . 20 . 62 Ba	00 25 ar lev emif	-1s 2 2	Ga Ga Ga t - 2 6 8 8 1 8	ume: ume: ume:	-OT-	488 231 647	-Tot 53 56

OFFICIAL NCAA BASKETBALL BOX SCORE - FIRST HALF Bartlett High School Total 2-Ptc Pabounds

Date: March 14, 1997

	-10	tal	-3-1	?ts _T	1		Ret	our	las	1						r	
Bar (VISITORS)					FT	AT	OF	DF	То	PF	TP		A	ТО	BK	ST	MN
23 Dees, Kevin f 35 Houston, Rick f 40 Longo, Jimmy c 21 Baldridge, Adam g 22 Sanders, Amory g 12 Boyd, Stuart 42 Isaac, Nathan 24 Scobey, Chris 44 Weaver, Daniel 10 O'Brien, John 32 Swords, Blake 50 Boswell, Rico	$\begin{array}{c} 0 \\ 7 \\ 1 \\ 1 \\ 0 \\ 0 \\ 0 \\ 0 \\ 0 \\ 0 \\ 0 \\ 0$	$ \begin{array}{c} 0 \\ 12 \\ 1 \\ 5 \\ 4 \\ 0 \\ 2 \\ 0 \\ 0 \\ 0 \\ 0 \\ 0 \end{array} $		$\begin{array}{c} 0 \\ 0 \\ 4 \\ 2 \\ 1 \\ 0 \\ 0 \\ 0 \\ 0 \\ 0 \\ 0 \\ 0 \end{array}$	0 3 0 0 3 0 0 0 0 0 0 0		$\begin{array}{c} 0 \\ 1 \\ 1 \\ 0 \\ 1 \\ 0 \\ 0 \\ 0 \\ 0 \\ 0 \\$	$2 \\ 2 \\ 3 \\ 0 \\ 2 \\ 0 \\ 1 \\ 1 \\ 0 \\ 0 \\ 0 \\ 0$	$2 \\ 3 \\ 4 \\ 1 \\ 0 \\ 3 \\ 0 \\ 1 \\ 1 \\ 0 \\ 0 \\ 0 \\ 0$	2 2 2 0 1 0 0 0 0 0 0 0 0	$ \begin{array}{c} 0 \\ 17 \\ 2 \\ 5 \\ 0 \\ 0 \\ 0 \\ 0 \\ 0 \\ 0 \\ 0 \\ 0 \\ 0 \\ 0$		$\begin{array}{c} 0 \\ 0 \\ 1 \\ 1 \\ 2 \\ 0 \\ 0 \\ 2 \\ 0 \\ 0 \\ 0 \\ 0 \\ 0 \\ 0$	$ \begin{array}{c} 1\\ 1\\ 0\\ 0\\ 0\\ 0\\ 0\\ 0\\ 0\\ 0\\ 0\\ 0\\ 0\\ 0\\ 0\\$	0 0 0 0 0 0 0 0 0 0 0	$ \begin{array}{c} 0 \\ 0 \\ 1 \\ 2 \\ 1 \\ 0 \\ $	7 12 10 12 15 8 4 10 2
Team Totals							0	0	0					0			
TOTALS	10	29	0	7	6	6	4	11	15	7	26		6	5	0	4	80
								Ι	Dead	lba	Ll R	lebo	our	nds:	: (), 1	: 1

Tot FG %: 1st Half: 10-29 .345 3-Pt FG %: 1st Half: 0-7 .000 FT % : 1st Half: 6-6 1.000

Cleveland High School

 $\bar{k}=\bar{k}_{1}$

cieveland nigh School	_To	tal	_3_1	Dtc-			Ret	זווחר	nds-								
Clev (HOME)		AT					OF				TP		А	то	BK	ST	MN
32 Baker, Del f 34 Woods, Stepfon f 42 Ware, Russell c 11 Brown, Shaneta g 22 Yarbrough, Vincent g 20 Bayne, Tim 10 Jenkins, John 12 Zimmerman, Joel 14 Henley, Gene 15 Johnson, Logan 30 Cox, Terrell 52 Cooper, Randy	$ \begin{array}{c} 0\\2\\4\\2\\2\\0\\0\\0\\0\\0\\0\\0\\0\\0\\0\end{array} $	4 3 8 5 2 0 0 0 0 0 0 0 0 0 0	0 1 0 0 1 0 0 0 0 0 0 0 0	2 1 3 1 1 0 0 0 0 0 0 0 0	0 1 3 2 0 0 0 0 0 0 0 0 0 0		0 0 1 1 0 0 0 0 0 0 0 0 0 0	$ \begin{array}{c} 1 \\ 4 \\ 1 \\ 1 \\ 8 \\ 0 \\ 0 \\ 0 \\ 0 \\ 0 \\ 0 \\ 0 \\ 0 \\ 0 \\ 0$	$ \begin{array}{c} 1 \\ 4 \\ 2 \\ 8 \\ 0 \\ 0 \\ 0 \\ 0 \\ 0 \\ 0 \\ 0 \\ 0 \\ 0 \\ 0$	2 0 2 2 0 0 0 0 0 0 0 0	$ \begin{array}{c} 0 \\ 6 \\ 11 \\ 6 \\ 5 \\ 0 \\ 0 \\ 0 \\ 0 \\ 0 \\ 0 \\ 0 \\ 0 \\ 0 \\ 0$		0 1 2 1 0 0 0 0 0 0 0 0 0 0	$ \begin{array}{c} 1\\ 1\\ 3\\ 2\\ 0\\ 0\\ 0\\ 0\\ 0\\ 0\\ 0\\ 0\\ 0\\ 0\\ 0\\ 0\\ 0\\$	0 0 1 1 3 0 0 0 0 0 0 0 0 0 0	0 0 1 1 1 0 0 0 0 0 0 0 0 0 0	16 16 15 16 1
Team Totals					(0	0	0					0			
TOTALS	10	22	2	8	6	9	2	15	17	6	28	3	4	7	5	3	80
Tot FG %: 1st Half: 10- 3-Pt FG %: 1st Half: 2- FT % : 1st Half: 6- OFFICIALS: Steve Long, John Technical Fouls:	8 9	.45 .25 .66 Pear	50 57	n, S	Sam	Noi	the			BH CH Ba		-1s	15	nds: l 2nd-	1): 1 -Tot 26 28
Attendance: TBA Comments: 1997 TSSAA Boys S	tate	e To	ouri	name	ent		Cla	iss	AA	A Se	emif	fir	nal				C D Horr

1960 State Boys' Basketball Tournament

March 14 - March 19, 1960



Consolation Contests

Mar. 19 7:00 PM Game 31 Third Place Murfreesboro 73, Nashville West 41 Stats

Bartlett Davis Farley Clark Thomas Pleasant Maxey	6202540	F 67 657 0	T 67 27 64 10 0	Tllahoma Ransom Alsup Williams Artman Spry McDaniel	G.++***	F.4.9.2.5.4.6	17 9600
Totals	23	17-31	63	Martin Totals	0 20	0-1	0 61
Bartlett Tullahom				22 16	2	1 1	-63

Union Ci Bartlett	lty.		****	14 1	5 19 2 9	17-	-63
	28	7-13	63	Totals	21	5-13	47
C. City Grasfe'er Spencer Graham Miller Forrest Ransom	6541-0040	F 1-1 1-2 3-7 0-0 1-1 1-2	T 11 9 17 16 9 1	Bartlet Farley Pleasan Davis Maxey Thomas	11 t 2 1	F 4-8 1-2 0-2 0-0 0-1	T 26 5222 12