

Davidson Academy Football Nashville, TN



POSTSEASON HISTORY REPORT GENERATED APRIL 24, 2024

# Summary

### Championship Record: 30-24

Appearances (30): 2023, 2022, 2021, 2020, 2019, 2018, 2017, 2016, 2015, 2014, 2013, 2012, 2011, 2010, 2009, 2008, 2007, 2006, 2005, 2004, 2003, 2000, 1999, 1998, 1997, 1996, 1995, 1994, 1992, 1991 Finals Appearances/Runners-up (6): 2005, 2006, 2008, 2018, 2019, 2020 Championships (6): 2020, 2019, 2018, 2008, 2006, 2005

# **Finals Appearances**

Year	Class	Award	Detail
2005	Division II A	Team Champions	(10-2)
2006	Division II A	Team Champions	(11-1)
2008	Division II A	Team Champions	(10-2)
2018	Division II A	Team Champions	(13-0)
2019	Division II A	Team Champions	(11-2)
2020	Division II-A	Team Champions	(13-0)

# Awards

Year	Award	Name	Class
2006 American General Mr	. Football Lineman of the Year	Eric Davis	Div II A/AA
2008 Tennessee Titans Mr	. Football Lineman of the Year	Blair Arringtor	Division II A
2018 Tennessee Titans Mr	. Football	Stone Norton	Division II A
2020 Tennessee Titans Mr	. Football	Griffin Swinea	Division II A

# 2023 Division II Class AA State Football Playoffs

### November 3 - November 30, 2023



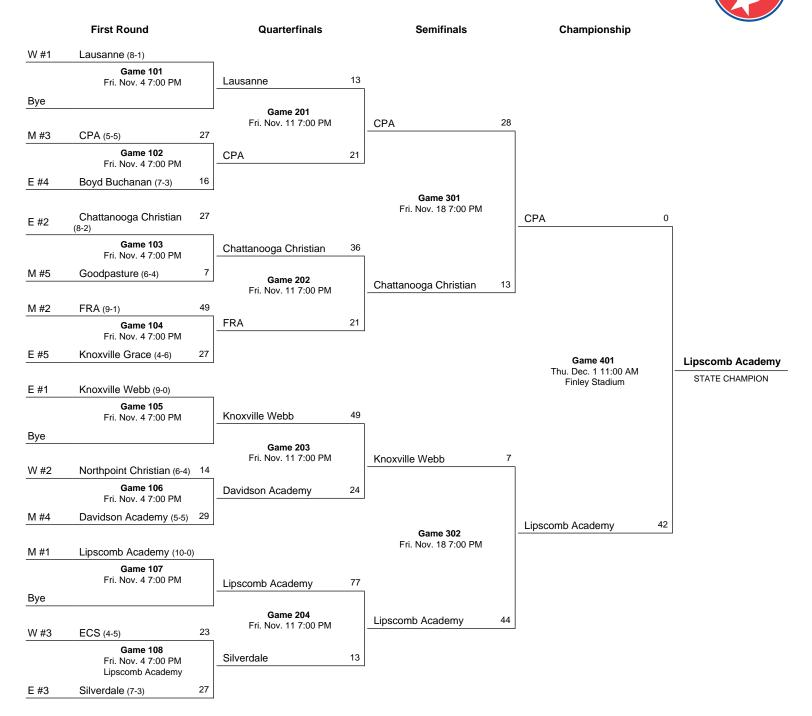
#### Notes:

All times are local time. The higher seeded team will host through the Semifinal Round. If two teams are the same seed, the top team will host.



# 2022 Division II Class AA State Football Playoffs

### November 4 - December 1, 2022

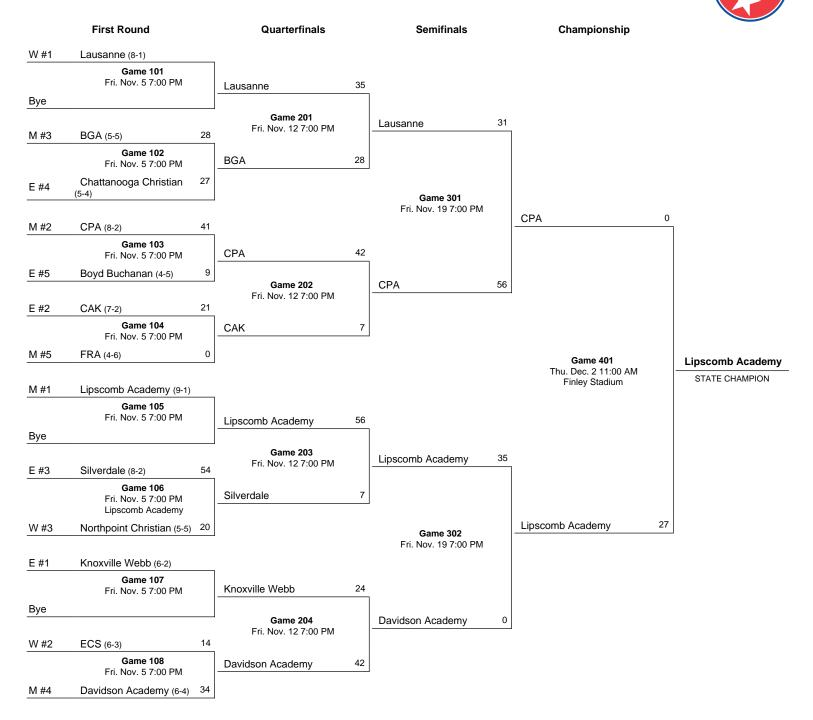


#### Notes:

All times are local time. The higher seeded team will host through the Semifinal Round. In the First Round, the neutral site for the #3 East team vs. #3 West team will be determined prior to the start of the season. If the #2 Middle and #2 East teams meet in the Quarterfinals, the #2 East team will host. If the #1 Middle and #1 East teams meet in the Semifinals, the #1 East team will host.

# 2021 Division II Class AA State Football Playoffs

### November 5 - December 2, 2021

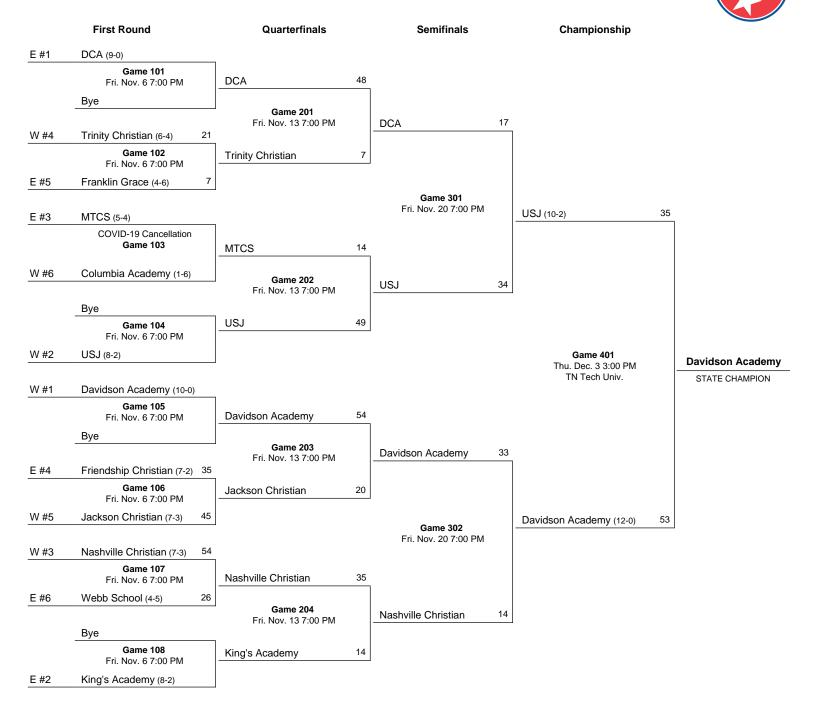


#### Notes:

All times are local time. In the First Round, the neutral site for the #3 East team vs. #3 West team will be determined prior to the start of the season. If the #2 Middle and #2 East teams meet in the Quarterfinals, the #2 Middle team will host. If the #1 Middle and #1 East teams meet in the Semifinals, the #1 Middle team will host.

# 2020 Division II Class A State Football Playoffs

### November 6 - December 3, 2020



#### Notes:

All times are local time. In the semifinal round the higher seeded team in each bracket shall host. If the two teams are the same seed, in even-numbered years the bottom team in each bracket shall be the host team.

### Scoring Summary (Final) USJ vs Davidson Academy (Dec 3, 2020 at Cookeville, Tenn.)

USJ (10-3) vs. Davidson Academy (13-0)

Date: Dec 3, 2020 • Site: Cookeville, Tenn. • Stadium: Tucker Stadium Attendance: 1613

Score by Quarters	1	2	3	4	Total
USJ	7	14	8	6	35
Davidson Academy	0	19	20	14	53

Qtr	Time	Scoring Play	V-H
1st	10:09	USJ - Haynes, Steele 11 yd run (Pledger, Ben kick), 5-73 1:51	7 - 0
2nd	10:10	DAVIDAC - Swinea, Griffin 5 yd run (Laird, Cole kick blockd), 2-10 0:36	7 - 6
	06:52	USJ - Tabor, Tyke 33 yd pass from Smith, Andrew (Pledger, Ben kick), 6-56 3:17	14 - 6
	03:44	USJ - Mayo, Myles 6 yd run (Pledger, Ben kick), 3-36 0:45	21 - 6
	02:44	DAVIDAC - Swinea, Griffin 38 yd run (Swinea, Griffin pass failed), 4-80 1:00	21 - 12
	00:06	DAVIDAC - Orr, Julius 28 yd pass from Vetetoe, Jared (Laird, Cole kick), 6-47 1:15	21 - 19
3rd	06:36	DAVIDAC - Swinea, Griffin 8 yd run (Laird, Cole kick), 8-68 2:57	21 - 26
	05:14	USJ - Tabor, Tyke 61 yd pass from Smith, Andrew (Haynes, Steele rush), 3-56 1:13	29 - 26
	03:52	DAVIDAC - Rice, Kelvi 43 yd pass from Vetetoe, Jared (Laird, Cole kick blockd), 4-80 1:22	29 - 32
	00:58	DAVIDAC - Swinea, Griffin 1 yd run (Laird, Cole kick), 5-29 1:38	29 - 39
4th	10:44	DAVIDAC - Rice, Kelvi 20 yd pass from Vetetoe, Jared (Laird, Cole kick), 3-67 1:16	29 - 46
	07:37	DAVIDAC - Vetetoe, Jared 5 yd run (Laird, Cole kick), 4-44 1:07	29 - 53
	01:30	USJ - Tabor, Tyke 22 yd pass from Smith, Andrew (Morris, Drew pass failed), 6-44 0:40	35 - 53

Kickoff time: 3:07 pm • End of Game: 5:58 pm • Total elapsed time: 2:51 Officials: Referee: Timothy Sharp; Umpire: Michael Petsuck; Linesman: Jordan Scarbro; Line judge: Brandon Green; Back judge: Michael Gilbert; Field judge: Titus Phillips;

Side judge: Joshua Orrick; Center judge: Yost/Berger;

Temperature: 55 • Wind: S 6 mph • Weather: Partly Cloudy

Most Outstanding Player: Griffin Swinea, Davidson Academy

# Team Statistics (Final)

USJ vs Davidson Academy (Dec 3, 2020 at Cookeville, Tenn.)	
--	--

	USJ	DAVIDAC
FIRST DOWNS	14	23
Rushing	6	12
Passing	7	7
Penalty	1	4
NET YARDS RUSHING	87	263
Rushing Attempts	28	46
Average Per Rush	3.1	5.7
Rushing Touchdowns	2	5
Yards Gained Rushing	135	335
Yards Lost Rushing	48	72
NET YARDS PASSING	226	182
Completions-Attempts-Int	16-30-1	14-19-0
Average Per Attempt	7.5	9.6
Average Per Completion	14.1	13.0
Passing Touchdowns	3	3
TOTAL OFFENSE YARDS	313	445
Total offense plays	58	65
Average Gain Per Play	5.4	6.8
Fumbles: Number-Lost	5-3	2-1
Penalties: Number-Yards	9-76	9-51
PUNTS-YARDS	5-193	6-168
Average Yards Per Punt	38.6	28.0
Net Yards Per Punt	34.0	27.2
Inside 20	3	1
50+ Yards	0	0
Touchbacks	0	0
Fair catch	1	1
KICKOFFS-YARDS	6-332	9-272
Average Yards Per Kickoff	55.3	30.2
Net Yards Per Kickoff	38.5	26.7
Touchbacks	5	0
Fair Catch Yards	0	0
Punt returns: Number-Yards-TD	3-5-0	3-23-0
Average Per Return	1.7	7.7
Kickoff returns: Number-Yds-TD	4-32-0	1-1-0
Average Per Return	8.0	1.0
Interceptions: Number-Yds-TD	0-0-0	1-10-0
Fumble Returns: Number-Yds-TD	0-0-0	1-16-0
Miscellaneous Yards	0	0
Possession Time	21:23	25:19
1st Quarter	5:34	6:26
2nd Quarter	6:46	5:14
3rd Quarter	4:45	5:57
4th Quarter	4:18	7:42
Third-Down Conversions	4 of 12	3 of 11
Fourth-Down Conversions	0 of 2	1 of 2
Red-Zone Scores-Chances	2-3	5-5
Touchdowns	2-3	5-5
Field goals	0-3	0-5
Sacks By: Number-Yards	5-45	3-28
PAT Kicks	3-3	5-7
Field Goals	0-0	0-0
Points off turnovers	0	20

# Individual Statistics (Final) USJ vs Davidson Academy (Dec 3, 2020 at Cookeville, Tenn.)

### USJ

### Davidson Academy

Rushing Haynes, Steele Mayo, Myles TEAM Smith, Andrew Totals	No. Gain LossNetTDLgAvg10738651226.5834034164.2105-500-5.092835-7016-0.82813548872223.1	Swinea, Griffin Quinn, AJ Orr, Julius Laird, Cole TEAM Vetetoe, Jared	Io. Gain LossNetTDLgAvg26288428445310.92606053.01303033.0204-400-2.03013-1300-4.3123851-13117-1.146335722635535.7
Passing	C-A-I Yds TD Long Sack	Passing	C-A-I Yds TD Long Sack
<u>Smith, Andrew</u> Totals	<u>16-30-1 226 3 61 3</u> 16-30-1 226 3 61 3		14-19-0         182         3         43         5           14-19-0         182         3         43         5
Receiving	No. Yards TD Long	Receiving	No. Yards TD Long
Tabor, Tyke	6 140 3 61 6 56 0 28	Rice, Kelvi	6 94 2 43 4 47 0 33
Haynes, Steele Seals, Raleigh	6 56 0 28 2 24 0 17	Quinn, AJ Orr, Julius	4 47 0 33 1 28 1 28
Coy, Andrew	1 5 0 5	Cruse, Hunter	1 12 0 12
Mayo, Myles	1 1 0 1	Oliphant, P.	1 3 0 3
Totals	16 226 3 61	Swinea, Griffin	1 -2 0 0
Punting	No. Yds Avg Long In20 TB	Totals Punting N	14 182 3 43 lo. Yds Avg Long In20 TB
Pledger, Ben	5 193 38.6 48 3 0	Vetetoe, Jared	5 168 33.6 43 1 0
Totals	5 193 38.6 48 3 0	TEAM	1 0 0.0 0 0 0
		Totals	6 168 28.0 43 1 0
Returns	Punt Kickoff Intercept No Yds LgNo Yds LgNo Yds Lg	Returns N	Punt Kickoff Intercept o Yds Lg No Yds Lg No Yds Lg
Tabor, Tyke			3 23 13 0 0 0 0 0 0
Verdung, Blaine			
Barksdale, J.	0 0 0 1 0 0 0 0	Cruse, Hunter	0 0 0 0 0 0 1 10 10
Pettigrew, B.	0 0 0 1 5 5 0 0 0	Totals	3 23 13 1 1 1 1 10 10
Haynes, Steele	0 0 0 2 27 27 0 0 0		
Totals	3 5 1 4 32 27 0 0 0		
Field goals	Qtr Time Dist Result	Field goals Q	tr Time Dist Result
Kickoffs	No. Yards Avg TB OB	Kickoffs N	lo. Yards Avg TB OB
Pledger, Ben	6 332 55.3 5 0	Rice, Kelvi	1 21 21.0 0 0
		Mathis, Roman	5 147 29.4 0 3
		Laird, Cole	3 104 34.7 0 0
	Run Rcv KR PR IR Total		Run Rcv KR PR IR Total
<u>All-purpose</u> Haynes, Steele	Run         Rcv         KR         PR         IR         Total           65         56         27         0         0         148		Run         Rcv         KR         PR         IR         Total           284         -2         0         0         0         282
Tabor, Tyke	0 140 0 1 0 141	Rice, Kelvi	0 94 0 23 0 117
Mayo, Myles	34 1 0 0 0 35	Quinn, AJ	6 47 0 0 0 53
Seals, Raleigh	0 24 0 0 0 24	Orr, Julius	3 28 1 0 0 32
5			

FUMBLES: USJ-Haynes, Steele 2-0; Tabor, Tyke 1-1; Seals, Raleigh 1-1; Smith, Andrew 1-1. Davidson Academy-Rice, Kelvi 1-1; TEAM 1-0.

## Defensive Statistics (Final) USJ vs Davidson Academy (Dec 3, 2020 at Cookeville, Tenn.)

# USJ	Solo	Ast	Total	Sacks-Yds	TFL-Yds	FF	FR-Yds	Int-Yds	BrUp	Blks	QBH
25 Haynes, Steele	7	6	10.0	-	4.0-14	-	-	-	1	-	-
28 Antwine, Logan	7	3	8.5	-	2.0-5	-	-	-	1	-	-
50 Jones, Josh	5	7	8.5	3.0-28	3.0-28	-	-	-	-	-	-
36 Coy, Andrew	5	3	6.5	-	-	-	-	-	-	-	-
64 Verdung, Blaine	2	6	5.0	2.0-17	2.0-17	-	-	-	-	1	-
16 Barnes, Parker	2	2	3.0	-	-	-	-	-	-	-	-
1 Tabor, Tyke	2	1	2.5	-	-	-	-	-	-	2	-
17 Phipps, Sawyer	2	0	2.0	-	1.0-9	-	-	-	-	-	-
45 Stamper, Nick	1	1	1.5	-	-	-	-	-	-	-	-
4 Hamm, Hudson	1	1	1.5	-	-	-	-	-	-	-	-
19 Morris, Drew	1	0	1.0	-	-	-	-	-	-	-	-
5 Mayo, Myles	0	2	1.0	-	-	-	-	-	-	-	-
70 Williams, Gabe	0	1	0.5	-	-	-	-	-	-	-	-
31 Finch, Kevin	0	1	0.5	-	-	-	-	-	-	-	-
<u>13 Jones, Brooks</u>	0	0	0.0	-	-	-	1-0	-	-	-	-
		~ .				-			-	-	~
Totals	35	34	52.0	5.0-45	12.0-73	0	1-0	0-0	2	3	0
lotals	35					0			_	-	0
# Davidson Academy	35 Solo		Total	Sacks-Yds	TFL-Yds	0	1-0 <u>FR-Yds</u>	0-0 Int-Yds	_	3 Blks	0 <u>QBH</u>
<ul><li># Davidson Academy</li><li>7 Ball, Kendyle</li></ul>	Solo 6		<u>Total</u> 8.0		TFL-Yds 2.0-5	0	FR-Yds -		_	-	0
<ul><li># Davidson Academy</li><li>7 Ball, Kendyle</li><li>34 Quinn, AJ</li></ul>	Solo	Ast 4 4	Total	<u>Sacks-Yds</u> 1.0-3 -	TFL-Yds 2.0-5 0.5-2	0			BrUp	-	0
<ul> <li># Davidson Academy</li> <li>7 Ball, Kendyle</li> <li>34 Quinn, AJ</li> <li>57 Brockman, Jalen</li> </ul>	Solo 6	Ast 4	<u>Total</u> 8.0 5.0 4.5	<u>Sacks-Yds</u> 1.0-3	TFL-Yds 2.0-5	FF - -	FR-Yds -		BrUp	-	0
<ul><li># Davidson Academy</li><li>7 Ball, Kendyle</li><li>34 Quinn, AJ</li></ul>	Solo 6 3	Ast 4 4	<u>Total</u> 8.0 5.0	<u>Sacks-Yds</u> 1.0-3 - 1.5-21 -	TFL-Yds 2.0-5 0.5-2	FF -	FR-Yds - 1-0 - -		BrUp	-	0
<ul> <li># Davidson Academy</li> <li>7 Ball, Kendyle</li> <li>34 Quinn, AJ</li> <li>57 Brockman, Jalen</li> </ul>	Solo 6 3 3	Ast 4 4 3	<u>Total</u> 8.0 5.0 4.5	<u>Sacks-Yds</u> 1.0-3 - 1.5-21	TFL-Yds 2.0-5 0.5-2 2.0-22	FF - -	<u>FR-Yds</u> - 1-0 -		BrUp	-	0
<ul> <li># Davidson Academy</li> <li>7 Ball, Kendyle</li> <li>34 Quinn, AJ</li> <li>57 Brockman, Jalen</li> <li>5 Orr, Julius</li> </ul>	Solo 6 3 3 4	Ast 4 3 0	Total 8.0 5.0 4.5 4.0	<u>Sacks-Yds</u> 1.0-3 - 1.5-21 -	TFL-Yds 2.0-5 0.5-2 2.0-22	FF - -	FR-Yds - 1-0 - -		BrUp	-	0
<ul> <li># Davidson Academy</li> <li>7 Ball, Kendyle</li> <li>34 Quinn, AJ</li> <li>57 Brockman, Jalen</li> <li>5 Orr, Julius</li> <li>6 Rice, Kelvi</li> </ul>	Solo 6 3 3 4 3	Ast 4 3 0 1	Total 8.0 5.0 4.5 4.0 3.5	<u>Sacks-Yds</u> 1.0-3 - 1.5-21 -	TFL-Yds 2.0-5 0.5-2 2.0-22 - 0.5-4	FF - - 2 -	FR-Yds - 1-0 - -	Int-Yds - - - - -	BrUp	-	0
<ul> <li># Davidson Academy</li> <li>7 Ball, Kendyle</li> <li>34 Quinn, AJ</li> <li>57 Brockman, Jalen</li> <li>5 Orr, Julius</li> <li>6 Rice, Kelvi</li> <li>13 Cruse, Hunter</li> </ul>	Solo 6 3 3 4 3 3 3 3	Ast 4 3 0 1 1	Total 8.0 5.0 4.5 4.0 3.5 3.5	Sacks-Yds 1.0-3 - 1.5-21 - 0.5-4 -	TFL-Yds 2.0-5 0.5-2 2.0-22 - 0.5-4 1.0-5	FF - - 2 -	FR-Yds - 1-0 - -	Int-Yds - - - - -	BrUp	-	0
<ul> <li># Davidson Academy</li> <li>7 Ball, Kendyle</li> <li>34 Quinn, AJ</li> <li>57 Brockman, Jalen</li> <li>5 Orr, Julius</li> <li>6 Rice, Kelvi</li> <li>13 Cruse, Hunter</li> <li>11 Walker, Darrell</li> </ul>	Solo 6 3 3 4 4 3 3 3 2	Ast 4 3 0 1 1 1	Total 8.0 5.0 4.5 4.0 3.5 3.5 2.5	Sacks-Yds 1.0-3 - 1.5-21 - 0.5-4 -	TFL-Yds 2.0-5 0.5-2 2.0-22 - 0.5-4 1.0-5 1.0-5	FF - - 2 -	FR-Yds - 1-0 - -	Int-Yds - - - - -	BrUp	-	0
<ul> <li># Davidson Academy</li> <li>7 Ball, Kendyle</li> <li>34 Quinn, AJ</li> <li>57 Brockman, Jalen</li> <li>5 Orr, Julius</li> <li>6 Rice, Kelvi</li> <li>13 Cruse, Hunter</li> <li>11 Walker, Darrell</li> <li>16 Owens, Rashad</li> </ul>	Solo 6 3 3 4 3 3 3 2 2 2	Ast 4 3 0 1 1 1 1 0	Total 8.0 5.0 4.5 4.0 3.5 3.5 2.5 2.0	Sacks-Yds 1.0-3 - 1.5-21 - 0.5-4 -	TFL-Yds 2.0-5 0.5-2 2.0-22 - 0.5-4 1.0-5 1.0-5	FF - - 2 -	FR-Yds - 1-0 - -	Int-Yds - - - - -	BrUp	-	0
<ul> <li><i>#</i> Davidson Academy</li> <li>7 Ball, Kendyle</li> <li>34 Quinn, AJ</li> <li>57 Brockman, Jalen</li> <li>5 Orr, Julius</li> <li>6 Rice, Kelvi</li> <li>13 Cruse, Hunter</li> <li>11 Walker, Darrell</li> <li>16 Owens, Rashad</li> <li>3 Roberts, Knox</li> </ul>	Solo 6 3 4 3 2 2 2 1	Ast 4 3 0 1 1 1 1 0 2	Total 8.0 5.0 4.5 4.0 3.5 3.5 2.5 2.0 2.0	Sacks-Yds 1.0-3 - 1.5-21 - 0.5-4 -	TFL-Yds 2.0-5 0.5-2 2.0-22 - 0.5-4 1.0-5 1.0-5	FF - - 2 -	FR-Yds - 1-0 - -	Int-Yds - - - - -	BrUp	-	0
<ul> <li><i>#</i> Davidson Academy</li> <li>7 Ball, Kendyle</li> <li>34 Quinn, AJ</li> <li>57 Brockman, Jalen</li> <li>5 Orr, Julius</li> <li>6 Rice, Kelvi</li> <li>13 Cruse, Hunter</li> <li>11 Walker, Darrell</li> <li>16 Owens, Rashad</li> <li>3 Roberts, Knox</li> <li>30 Mathews, Lance</li> </ul>	Solo 6 3 3 4 3 3 2 2 2 2 1 1	Ast 4 3 0 1 1 1 1 0 2 0	Total 8.0 5.0 4.5 4.0 3.5 3.5 2.5 2.0 2.0 1.0	Sacks-Yds 1.0-3 - 1.5-21 - 0.5-4 -	TFL-Yds 2.0-5 0.5-2 2.0-22 - 0.5-4 1.0-5 1.0-5	FF - - 2 -	FR-Yds - 1-0 - -	Int-Yds - - - - -	BrUp 1 - - - - - - - - - - - - - - - - - -	-	<u>OBH</u> - - 1 - - - - - - - - - - - - - - - -
<ul> <li><i>#</i> Davidson Academy</li> <li>7 Ball, Kendyle</li> <li>34 Quinn, AJ</li> <li>57 Brockman, Jalen</li> <li>5 Orr, Julius</li> <li>6 Rice, Kelvi</li> <li>13 Cruse, Hunter</li> <li>11 Walker, Darrell</li> <li>16 Owens, Rashad</li> <li>3 Roberts, Knox</li> <li>30 Mathews, Lance</li> <li>88 Moss, Jaxson</li> </ul>	Solo 6 3 3 4 3 3 2 2 2 1 1 1 1	Ast 4 3 0 1 1 1 1 0 2 0 0 0	Total 8.0 5.0 4.5 4.0 3.5 3.5 2.5 2.0 2.0 1.0 1.0	Sacks-Yds 1.0-3 - 1.5-21 - 0.5-4 -	TFL-Yds 2.0-5 0.5-2 2.0-22 - 0.5-4 1.0-5 1.0-5	FF - - 2 -	FR-Yds - 1-0 - -	<u>Int-Yds</u>	BrUp 1 - - - - - - - - - - - - - - - - - -	-	<u>OBH</u> - - - - - - - - - - - - - - - - - - -
<ul> <li><i>#</i> Davidson Academy</li> <li>7 Ball, Kendyle</li> <li>34 Quinn, AJ</li> <li>57 Brockman, Jalen</li> <li>5 Orr, Julius</li> <li>6 Rice, Kelvi</li> <li>13 Cruse, Hunter</li> <li>11 Walker, Darrell</li> <li>16 Owens, Rashad</li> <li>3 Roberts, Knox</li> <li>30 Mathews, Lance</li> <li>88 Moss, Jaxson</li> <li>52 Muirhead, I.</li> </ul>	Solo 6 3 3 4 3 2 2 2 1 1 1 1 1 1 1	Ast 4 3 0 1 1 1 0 2 0 0 0 0 0	Total           8.0           5.0           4.5           4.0           3.5           2.5           2.0           2.0           1.0           1.0	Sacks-Yds 1.0-3 - 1.5-21 - 0.5-4 -	TFL-Yds 2.0-5 0.5-2 2.0-22 - 0.5-4 1.0-5 1.0-5	FF - - 2 -	FR-Yds - 1-0 - 1-16 - - - - - - - - - - - - - - - -	Int-Yds - - - - -	BrUp 1 - - - - - - - - - - - - - - - - - -	-	<u>OBH</u> - - 1 - - - - - - - - - - - - - - -

# Drive Chart (By Team) (Final) USJ vs Davidson Academy (Dec 3, 2020 at Cookeville, Tenn.)

	Drive Started					Driv	Consumed		
Team	Qtr	Spot	Time	Obtained	Spot	Time	How lost	PI - Yds	TOP
USJ	1st	U27	12:00	Kickoff	D00	10:09	*TOUCHDOWN	5 - 73	1:51.
USJ		D49	08:42	Punt	U49	06:32	Punt	3 - (2)	2:10
USJ		D47	05:01	Punt	D32	03:28	Punt	4 - 15	1:33
USJ		D41	00:00	Punt	D41	01:58	Fumble	0 - 0	0:00
USJ	2nd	U03	12:00	Punt	U10	10:46	Fumble	3 - 7	1:14
USJ		U44	10:09	Kickoff	D00	06:52	*TOUCHDOWN	6 - 56	3:17
USJ		D36	04:29	Punt	D00	03:44	<b>*TOUCHDOWN</b>	3 - 36	0:45.
USJ		U27	02:41	Kickoff	D37	01:21	Fumble	5 - 36	1:20
USJ		U32	00:06	Kickoff	U27	00:00	End of half	1 - (5)	0:06
USJ	3rd	U47	10:42	Punt	U30	09:33	Punt	2 - (17)	1:09
USJ		U44	06:27	Kickoff	D00	05:14	*TOUCHDOWN	3 - 56	1:13
USJ		U31	03:52	Kickoff	U32	02:36	Interception	3 - 1	1:16
USJ		U45	00:58	Kickoff	U45	00:00	Punt	3 - 0	0:58
USJ	4th	U35	10:44	Kickoff	U44	08:44	Downs	4 - 9	2:00
USJ		U35	07:37	Kickoff	U40	06:48	Punt	3 - 5	0:49
USJ		D19	06:48	Fumble	D25	05:59	Downs	4 - (6)	0:49.
USJ		D44	02:10	Downs	D00	01:30	*TOUCHDOWN	6 - 44	0:40

	1st	2nd	3rd	4th	1st	2nd	
USJ	Qtr	Qtr	Qtr	Qtr	Half	Half	Total
Time of possession	05:34	06:46	04:45	04:18	12:20	09:03	21:23
3rd down conversions	0-2	2-3	1-3	1-4	2-5	2-7	4-12
Average field position	U43	U34	U41	D49	U37	U46	U42
4th down conversions	0-0	0-0	0-0	0-2	0-0	0-2	0-2

Drive Started							Drive Ended				С	onsum	ed		
Team	Qtr	Spot	Time		Obtai	ned	Spot	Tir	ne	How	lost		PI -	Yds	TOP
DAVIDA	1st	D20	10:09		Kickc	off	D26	08:	42	Punt			3 -	6	1:27
DAVIDA		D13	06:32		Punt		D04	05:	01	Punt			3 -	(9)	1:31
DAVIDA		D01	03:28		Punt		D06	01:	58	Punt			3 -	5	1:30
DAVIDA		D41	01:58		Fumb	ble	U43	00:	00	Punt			4 -	16	1:58
DAVIDA	2nd	U10	10:46		Fumb	ble	U00	10:	10	*TOL	ICHDO\	ΝN	2 -	10	0:36.
DAVIDA		D20	06:52		Kickc	off	D10	04:		Punt			3 -	(10)	2:23
DAVIDA		D20	03:44		Kickc	off	U00	02:	44		ICHDO\		4 -	80	1:00
DAVIDA		U47	01:21		Fumb	ble	U00	00:	06	*TOL	ICHDO\	ΝN	6 -	47	1:15
DAVIDA	3rd	D20	12:00	)	Kickc	off	U43	10:	42	Punt			5 -	37	1:18
DAVIDA		D32	09:33		Punt		U00	06:		*TOL	ICHDO\	ΝN	8 -	68	2:57.
DAVIDA		D20	05:14		Kickc	off	U00	03:			ICHDO\		4 -	00	1:22
DAVIDA		U29	02:36		Inter	ception	U00	00:		*TOL	ICHDO\	ΝN		29	1:38.
DAVIDA	4th	D33	12:00		Punt		U00	10:	44	*TOL	ICHDO\	ΝN	3 -	67	1:16 .
DAVIDA		U44	08:44		Dowr	าร	U00	07:	37	*TOL	ICHDO\	ΝN	4 -	44	1:07.
DAVIDA		D19	00:00	)	Punt		D19	06:		Fum	ble		0 -	0	0:00
DAVIDA		D25	05:59		Dowr	าร	D44	02:	10	Dow	ns		6 -	19	3:49
DAVIDA		D29	01:29		Kicko	off	D25	00:	00	End	of half		2 -	(4)	1:29
				15	+	2nd	3rd	I	4th		1st	2nc	4		
Davi	dson	Acadei	$m_{\lambda}$	Qt		Qtr	Qtr		Qtr	1	Half	Hal		Total	
		sessio		06:		05:14	05:5		07:42		1:40	13:3		25:19	_
	•	onversi		0-		0-2	3-4		07.42		0-6	3-5		3-11	
		Id posi		D1	•	0=2 D45	D41		D35		D32	D38		D34	
	•	onversi		0-		1-1	0-0		0-1		1-1	0-1		1-2	
1110		0.100.0	0110	0	0	• •	00							. ~	

# Drive Chart (By Quarter) (Final) USJ vs Davidson Academy (Dec 3, 2020 at Cookeville, Tenn.)

Drive Started						Drive	Consum	ned	
Team	Qtr	Spot	Time	Obtained	Spot	Time	How lost	PI - Yds	TOP
USJ	1st	U27	12:00	Kickoff	D00	10:09	*TOUCHDOWN	5 - 73	1:51.
DAVIDA		D20	10:09	Kickoff	D26	08:42	Punt	3 - 6	1:27
USJ		D49	08:42	Punt	U49	06:32	Punt	3 - (2)	2:10
DAVIDA		D13	06:32	Punt	D04	05:01	Punt	3 - (9)	1:31
USJ		D47	05:01	Punt	D32	03:28	Punt	4 - 15	1:33
DAVIDA		D01	03:28	Punt	D06	01:58	Punt	3 - 5	1:30
USJ		D41	00:00	Punt	D41	01:58	Fumble	0 - 0	0:00
DAVIDA		D41	01:58	Fumble	U43	00:00	Punt	4 - 16	1:58
USJ	2nd	U03	12:00	Punt	U10	10:46	Fumble	3 - 7	1:14
DAVIDA		U10	10:46	Fumble	U00	10:10	*TOUCHDOWN	2 - 10	0:36.
USJ		U44	10:09	Kickoff	D00	06:52	*TOUCHDOWN	6 - 56	3:17
DAVIDA		D20	06:52	Kickoff	D10	04:29	Punt	3 - (10)	2:23
USJ		D36	04:29	Punt	D00	03:44	*TOUCHDOWN	3 - 36	0:45.
DAVIDA		D20	03:44	Kickoff	U00	02:44	*TOUCHDOWN	4 - 80	1:00
USJ		U27	02:41	Kickoff	D37	01:21	Fumble	5 - 36	1:20
DAVIDA		U47	01:21	Fumble	U00	00:06	*TOUCHDOWN	6 - 47	1:15
USJ		U32	00:06	Kickoff	U27	00:00	End of half	1 - (5)	0:06
DAVIDA	3rd	D20	12:00	Kickoff	U43	10:42	Punt	5 - 37	1:18
USJ		U47	10:42	Punt	U30	09:33	Punt	2 - (17)	1:09
DAVIDA		D32	09:33	Punt	U00	06:36	*TOUCHDOWN	8 - 68	2:57.
USJ		U44	06:27	Kickoff	D00	05:14	*TOUCHDOWN	3 - 56	1:13
DAVIDA		D20	05:14	Kickoff	U00	03:52	*TOUCHDOWN	4 - 80	1:22
USJ		U31	03:52	Kickoff	U32	02:36	Interception	3 - 1	1:16
DAVIDA		U29	02:36	Interception	U00	00:58	*TOUCHDOWN	5 - 29	1:38.
USJ		U45	00:58	Kickoff	U45	00:00	Punt	3 - 0	0:58
DAVIDA	4th	D33	12:00	Punt	U00	10:44	*TOUCHDOWN	3 - 67	1:16.
USJ		U35	10:44	Kickoff	U44	08:44	Downs	4 - 9	2:00
DAVIDA		U44	08:44	Downs	U00	07:37	*TOUCHDOWN	4 - 44	1:07.
USJ		U35	07:37	Kickoff	U40	06:48	Punt	3 - 5	0:49
DAVIDA		D19	00:00	Punt	D19	06:48	Fumble	0 - 0	0:00
USJ		D19	06:48	Fumble	D25	05:59	Downs	4 - (6)	0:49.
DAVIDA		D25	05:59	Downs	D44	02:10	Downs	6 - 19	3:49
USJ		D44	02:10	Downs	D00	01:30	<b>*TOUCHDOWN</b>	6 - 44	0:40
DAVIDA		D29	01:29	Kickoff	D25	00:00	End of half	2 - (4)	1:29

# Play-by-Play Summary (1st quarter) USJ vs Davidson Academy (Dec 3, 2020 at Cookeville, Tenn.)

Captains: Davidson Academy, AJ Quinn; USJ, Andrew Smith Blaine Verdung Davidson Academy wins toss & defers; USJ to receive, defend north goal
1-10 USJ 40 DAVIDAC ball on DAVIDAC40. Mathis, Roman kickoff 33 yards to the USJ27, fair catch by Horton, William.
1-10USJ 27Mayo, Myles rush for 5 yards to the USJ32 (Muirhead, I.).2-5USJ 32Smith, Andrew pass complete to Tabor, Tyke for 18 yards to the 50 yardline, 1ST DOWN USJP1
(Rice, Kelvi).
1-10 USJ 50 Smith, Andrew pass complete to Haynes, Steele for 26 yards to the DAVIDAC24, 1ST DOWN USJ P2 (Orr, Julius).
1-10 Davidac 24 Smith, Andrew pass complete to Haynes, Steele for 13 yards to the DAVIDAC11, 1ST DOWN P3 USJ, out-of-bounds (Orr, Julius).
1-10 Davidac 11 Haynes, Steele rush for 11 yards to the DAVIDACO, 1ST DOWN USJ, TOUCHDOWN, clock 10:09. R4 1-G Davidac 03 Pledger, Ben kick attempt good.
USJ 7, Davidson Academy 0
<i>5 plays, 73 yards, 1:51</i> Pledger, Ben kickoff 60 yards to the DAVIDAC0, touchback.
DAVIDSON ACADEMY drive start at 10:09.
<ul> <li>1-10 Davidac 20 Swinea, Griffin rush for loss of 2 yards to the DAVIDAC18 (Antwine, Logan).</li> <li>2-12 Davidac 18 Vetetoe, Jared pass complete to Quinn, AJ for 5 yards to the DAVIDAC23 (Haynes, Steele).</li> <li>3-7 Davidac 23 Vetetoe, Jared pass complete to Oliphant, P. for 3 yards to the DAVIDAC26 (Antwine,</li> </ul>
Logan). 4-4 Davidac 26 Vetetoe, Jared punt 23 yards to the DAVIDAC49, downed.
3 plays, 6 yards, 1:27
USJ drive start at 08:42. 1-10 Davidac 49 Smith, Andrew pass complete to Tabor, Tyke for 2 yards to the DAVIDAC47 (Quinn, AJ).
<ul> <li>2-8 Davidac 47 Smith, Andrew sacked for loss of 8 yards to the USJ45 (Rice, Kelvi; Brockman, Jalen).</li> <li>3-16 USJ 45 Mayo, Myles rush for 4 yards to the USJ49 (Rice, Kelvi).</li> </ul>
4-12 USJ 49 Pledger, Ben punt 38 yards to the DAVIDAC13, fair catch by Rice, Kelvi.
<i>3 plays, minus 2 yards, 2:10</i> DAVI DSON ACADEMY drive start at 06:32.
1-10 Davidac 13 Vetetoe, Jared pass incomplete to Quinn, AJ (Haynes, Steele).
2-10 Davidac 13 Vetetoe, Jared pass complete to Rice, Kelvi for loss of 3 yards to the DAVIDAC10 (Antwine, Logan).
<ul> <li>3-13 Davidac 10 Vetetoe, Jared sacked for loss of 6 yards to the DAVIDAC4 (Verdung, Blaine).</li> <li>4-19 Davidac 04 Vetetoe, Jared punt 43 yards to the DAVIDAC47, fair catch by Tabor, Tyke.</li> <li>3 plays, minus 9 yards, 1:31</li> </ul>
USJ drive start at 05:01.
1-10 Davidac 47 Haynes, Steele rush for 22 yards to the DAVIDAC25, 1ST DOWN USJ (Ball, Kendyle). R5 1-10 Davidac 25 Smith, Andrew pass incomplete to Coy, Andrew, QB hurry by Brockman, Jalen.
2-10 Davidac 25 Smith, Andrew pass incomplete to Haynes, Steele (Ball, Kendyle).
3-10 Davidac 25 Smith, Andrew pass complete to Haynes, Steele for loss of 7 yards to the DAVIDAC32 (Owens, Rashad).
4-17 Davidac 32 Pledger, Ben punt 31 yards to the DAVIDAC1, downed.
<i>4 plays, 15 yards, 1:33</i> DAVIDSON ACADEMY drive start at 03:28.
1-10 Davidac 01 Timeout Davidson Academy, clock 03:28.
1-10 Davidac 01 PENALTY DAVIDAC false start 0 yards to the DAVIDAC1. 1-10 Davidac 01 PENALTY DAVIDAC false start 0 yards to the DAVIDAC1.
1-10 Davidac 01 Swinea, Griffin rush for 3 yards to the DAVIDAC4 (Jones, Josh).
<ul> <li>2-7 Davidac 04 Swinea, Griffin rush for 2 yards to the DAVIDAC6 (Barnes, Parker).</li> <li>3-5 Davidac 06 Vetetoe, Jared pass incomplete to Quinn, AJ (Antwine, Logan).</li> </ul>
4-5 Davidac 06 Vetetoe, Jared punt 35 yards to the DAVIDAC41, Tabor, Tyke return 0 yards to the
DAVIDAC41, fumble by Tabor, Tyke recovered by DAVIDAC Castle, Caleb at DAVIDAC41. <i>3 plays, 5 yards, 1:30</i>
DAVIDSON ACADEMY drive start at 01:58.
1-10 Davidac 41 Vetetoe, Jared pass complete to Rice, Kelvi for 16 yards to the USJ43, 1ST DOWN DAVIDAC, P1 out-of-bounds (Phipps, Sawyer).
1-10 USJ 43 Swinea, Griffin rush for 2 yards to the USJ41 (Haynes, Steele; Jones, Josh).
<ul> <li>2-8 USJ 41 Vetetoe, Jared pass incomplete to Rice, Kelvi.</li> <li>3-8 USJ 41 Swinea, Griffin rush for loss of 2 yards to the USJ43 (Haynes, Steele).</li> </ul>
4-10 USJ 43 Vetetoe, Jared punt 41 yards to the USJ2, Tabor, Tyke return 1 yards to the USJ3 (Cruse, Hunter).
USJ drive start at 00:00.

END OF 1st QUARTER: USJ 7, Davidson Academy 0

# Play-by-Play Summary (1st quarter) USJ vs Davidson Academy (Dec 3, 2020 at Cookeville, Tenn.)

		Time		1st D	owns	5	Convers	sions			
Quarter Summary	Score	Poss	R	Р	Х	Т	3rd	4th	Rushing	Passing	Penalties
USJ	7	05:34	2	3	0	5	0-2	0-0	5-34	5-7-0-52	0-0
Davidson Academy	0	06:26	0	1	0	1	0-4	0-0	6-(-3)	4-7-0-21	2-0

## Quickie Statistics (1st quarter) USJ vs Davidson Academy (Dec 3, 2020 at Cookeville, Tenn.)

	USJ	DAVIDAC
Score	7	0
FIRST DOWNS	5	1
RUSHES-YARDS (NET)	5-34	63
PASSING YDS (NET)	52	21
Passes Att-Comp-Int	7-5-0	7-4-0
TOTAL OFFENSE PLAYS-YARDS	12-86	13-18
Fumble Returns-Yards	0-0	0-0
Punt Returns-Yards	2-1	0-0
Kickoff Returns-Yards	0-0	0-0
Interception Returns-Yards	0-0	0-0
Punts (Number-Avg)	2-34.5	4-35.5
Fumbles-Lost	1-1	0-0
Penalties-Yards	0-0	2-0
Possession Time	05:34	06:26
Third-Down Conversions	0 of 2	0 of 4
Fourth-Down Conversions	0 of 0	0 of 0

Davidson Academy

### USJ

Rushing Haynes, Steele Mayo, Myles Smith, Andrew	No. Gain Loss         Net         TD         Lg         Avg           2         33         0         33         1         22         16.5           2         9         0         9         0         5         4.5           1         0         8         -8         0         0         -8.0	<u>Rushing</u> Swinea, Griffin Vetetoe, Jared	No. Gain Loss         Net         TD         Lg         Avg           5         7         4         3         0         3         0.6           1         0         6         -6         0         0         -6.0
Passing Smith, Andrew	C-A-I         Yds         TD         Long         Sack           5-7-0         52         0         26         1	Passing Vetetoe, Jared	C-A-I Yds TD Long Sack 4-7-0 21 0 16 1
<u>Receiving</u> Haynes, Steele Tabor, Tyke	<u>No. Yards TD Long</u> 3 32 0 26 2 20 0 18	<u>Receiving</u> Rice, Kelvi Quinn, AJ Oliphant, P.	No.         Yards         TD         Long           2         13         0         16           1         5         0         5           1         3         0         3
<u>Punting</u> Pledger, Ben	No.         Yds         Avg         Long         In20         TB           2         69         34.5         38         2         0	Punting Vetetoe, Jared	No.YdsAvgLongIn20TB414235.54310
<u>Punt Returns</u> Tabor, Tyke	No. Yards TD Long 2 1 0 1	Punt Returns	No. Yards TD Long
Kick Returns	No. Yards TD Long	Kick Returns	No. Yards TD Long
Tackles Antwine, Logan Haynes, Steele Jones, Josh Phipps, Sawyer	UA-ATotalSacksTFL3-03.00.02.02-12.50.01.01-11.50.00.01-01.00.00.0	Tackles Rice, Kelvi Orr, Julius Cruse, Hunter Quinn, AJ	UA-ATotalSacksTFL2-12.50.50.52-02.00.00.01-01.00.00.01-01.00.00.0
<u>Qtr Time</u> 1st 10:09	Scoring Play USJ - Haynes, Steele 11 yd run (Pledge	r, Ben kick), 5-73 1:	<u>V-H</u> :51 7-0

# Play-by-Play Summary (2nd quarter) USJ vs Davidson Academy (Dec 3, 2020 at Cookeville, Tenn.)

	USU 0	03	Start of 2nd quarter, clock 12:00. Haynes, Steele rush for 8 yards to the USJ11 (Roberts, Knox).	
2-2	USJ	11	Smith, Andrew pass complete to Mayo, Myles for 1 yard to the USJ12 (Walker, Darrell; Quinn, AJ).	
3-1	USJ	12	Smith, Andrew rush for loss of 1 yard to the USJ11, fumble by Smith, Andrew recovered by DAVIDAC Quinn, AJ at USJ10.	
			<i>3 plays, 7 yards, 1:14</i>	
DAVII		USJ 10	VY drive start at 10:46. Timeout USJ, clock 10:46.	
		USJ 10	Quinn, AJ rush for 5 yards to the USJ5 (Jones, Josh).	
		USJ 05	Swinea, Griffin rush for 5 yards to the USJO, TOUCHDOWN, clock 10:10.	
	1-G	USJ 03	Laird, Cole kick attempt failed (blocked) (blocked by Tabor, Tyke).	
			USJ 7, Davidson Academy 6 2 plays, 10 yards, 0:37	
			Rice, Kelvi kickoff 21 yards to the USJ39, Pettigrew, B. return 5 yards to the USJ44.	
		tart at 1	0:09.	
	0 USJ		Mayo, Myles rush for 4 yards to the USJ48 (Ball, Kendyle; Quinn, AJ).	
	USJ 1 USJ		PENALTY USJ false start 5 yards to the USJ43. Smith, Andrew rush for loss of 3 yards to the USJ40 (Quinn, AJ;Brockman, Jalen).	
	4 USJ		Smith, Andrew rush for 16 yards to the DAVIDAC44, 1ST DOWN USJ.	R6
		vidac 44	Haynes, Steele rush for 11 yards to the DAVIDAC33, fumble forced by Orr, Julius, fumble	R7
			by Haynes, Steele recovered by USJ Haynes, Steele at DAVIDAC28, 1ST DOWN USJ.	
			PENALTY USJ false start (Tabor, Tyke) 5 yards to the DAVIDAC33.	
			Smith, Andrew pass incomplete to Haynes, Steele.	DO
		vidac 33	Smith, Andrew pass complete to Tabor, Tyke for 33 yards to the DAVIDACO, 1ST DOWN USJ, TOUCHDOWN, clock 06:52.	P8
1-G	Dav	ndac 03	Pledger, Ben kick attempt good. USJ 14, Davidson Academy 6	
			6 plays, 56 yards, 3:17	
			Pledger, Ben kickoff 60 yards to the DAVIDACO, touchback.	
DAVI			MY drive start at 06:52.	
			20 Vetetoe, Jared sacked for loss of 8 yards to the DAVIDAC12 (Jones, Josh).	
			<ul> <li>12 Orr, Julius rush for 3 yards to the DAVIDAC15 (Coy, Andrew; Haynes, Steele).</li> <li>15 Vetetoe, Jared sacked for loss of 5 yards to the DAVIDAC10 (Jones, Josh; Verdung, Blaine).</li> </ul>	
			10 Vetetoe, Jared punt 26 yards to the DAVIDAC36, downed.	
	7 20	Davidad	3 plays, minus 10 yards, 2:23	
		tart at C	)4:29.	
	0 Dav	vidac 36	Haynes, Steele rush for 2 yards to the DAVIDAC34 (Roberts, Knox; Ball, Kendyle).	
2-8	Dav	vidac 34	Smith, Andrew pass complete to Haynes, Steele for 28 yards to the DAVIDAC6, 1ST DOWN USJ,	P9
1-G	Day	idae 04	out-of-bounds (Brockman, Jalen). Mayo, Myles rush for 6 yards to the DAVIDACO, TOUCHDOWN, clock 03:44.	
1-G			Pledger, Ben kick attempt good.	
	Bui	1000 00	USJ 21, Davidson Academy 6	
			3 plays, 36 yards, 0:45	
			Pledger, Ben kickoff 60 yards to the DAVIDACO, touchback.	
DAVII			MY drive start at 03:44.	50
		Davidac USJ 48	20 Swinea, Griffin rush for 32 yards to the USJ48, 1ST DOWN DAVIDAC (Coy, Andrew). Vetetoe, Jared pass complete to Swinea, Griffin for loss of 2 yards to the 50 yardline	R2
	1-10	055 40	(Haynes, Steele).	
	2-12	Davidac		Р3
	1-10	USJ 38	Swinea, Griffin rush for 38 yards to the USJO, 1ST DOWN DAVIDAC, TOUCHDOWN, clock 02:44.	R4
	1-G	USJ 03	Swinea, Griffin pass attempt failed.	
			USJ 21, Davidson Academy 12	
			<i>4 plays, 80 yards, 1:03</i>	
USId	rive s	tart at C	Laird, Cole kickoff 33 yards to the USJ27, Haynes, Steele return 0 yards to the USJ27.	
	0 USJ		Smith, Andrew pass complete to Seals, Raleigh for 6 yards to the USJ33 (Quinn, AJ).	
2-4	USJ	33	Smith, Andrew pass incomplete to Seals, Raleigh.	
3-4			Haynes, Steele rush for 8 yards to the USJ41, 1ST DOWN USJ (Ball, Kendyle).	R10
1-1	0 USJ	41	Smith, Andrew pass complete to Tabor, Tyke for 4 yards to the USJ45, out-of-bounds	
∩ 4	1101	15	(Walker, Darrell).	
2-6	USJ	40	Smith, Andrew pass complete to Seals, Raleigh for 17 yards to the DAVIDAC38, fumble forced by Orr, Julius, fumble by Seals, Raleigh recovered by DAVIDAC Rice, Kelvi at	
			DAVIDAC37, Rice, Kelvi for 16 yards to the USJ47 (Coy, Andrew).	
			5 plays, 36 yards, 1:20	
DAVI			MY drive start at 01:21, DAVI DAC ball on USJ47.	
		USJ 47	Vetetoe, Jared pass complete to Quinn, AJ for 6 yards to the USJ41 (Haynes, Steele).	
	2-4	USJ 41	Vetetoe, Jared sacked for loss of 8 yards to the USJ49 (Jones, Josh).	

# Play-by-Play Summary (2nd quarter) USJ vs Davidson Academy (Dec 3, 2020 at Cookeville, Tenn.)

3-12 USJ 49 Vetetoe, Jared pass complete to Rice, Kelvi for 11 yards to the USJ38 (Coy, Andrew: Stamper, Nick).	
4-1 USJ 38 Vetetoe, Jared pass complete to Rice, Kelvi for 7 yards to the USJ31, 1ST DOWN DAVIDAC, PS out-of-bounds (Coy, Andrew).	5
1-10 USJ 31 Vetetoe, Jared rush for 3 yards to the USJ28, out-of-bounds (Antwine, Logan).	
2-7 USJ 28 Vetetoe, Jared pass complete to Orr, Julius for 28 yards to the USJ0, 1ST DOWN DAVIDAC, Pet TOUCHDOWN, clock 00:06.	6
1-G USJ 03 Laird, Cole kick attempt good.	
USJ 21, Davidson Academy 19	
6 plays, 47 yards, 1:15	

Laird, Cole kickoff 28 yards to the USJ32, Barksdale, J. return 0 yards to the USJ32.

USJ drive start at 00:06.

1-10 USJ 32 TEAM rush for loss of 5 yards to the USJ27.

LIIG		00.00	•								
				1	olay,	min	us 5 yar	ds, 0:0	16		
2-15 USJ 27 USJ	ball on USJ	140.			-		-				
	E۱	VD OF 2	nd Q	UAR	TER:	USJ	21, Da	vidsor	Academy 1	9	
		Time		1st D	owns	5	Conver	sions			
Quarter Summary	Score	Poss	R	Ρ	Х	Т	3rd	4th	Rushing	Passing	Penalties
USJ	14	06:42	3	2	0	5	2-3	0-0	10-50	6-8-0-90	2-10
Davidson Acaden	iy 19	05:18	2	3	0	5	0-2	1-1	9-65	6-6-0-62	0-0
	2										

# Quickie Statistics (Halftime) USJ vs Davidson Academy (Dec 3, 2020 at Cookeville, Tenn.)

	USJ	DAVIDAC
Score	21	19
FIRST DOWNS	10	6
RUSHES-YARDS (NET)	15-84	15-62
PASSING YDS (NET)	142	83
Passes Att-Comp-Int	15-11-0	13-10-0
TOTAL OFFENSE PLAYS-YARDS	30-226	28-145
Fumble Returns-Yards	0-0	1-16
Punt Returns-Yards	2-1	0-0
Kickoff Returns-Yards	3-5	0-0
Interception Returns-Yards	0-0	0-0
Punts (Number-Avg)	2-34.5	5-33.6
Fumbles-Lost	4-3	0-0
Penalties-Yards	2-10	2-0
Possession Time	12:16	11:44
Third-Down Conversions	2 of 5	0 of 6
Fourth-Down Conversions	0 of 0	1 of 1

Davidson Academy

#### USJ

000		Davideonniteadonny	
Rushing	No. Gain Loss Net TD Lg Avg	Rushing No. Gain Loss Net T	
Haynes, Steele	6 67 0 67 1 22 11.2		2 38 9.8
Mayo, Myles	4 19 0 19 1 6 4.8	Quinn, AJ 1 5 0 5	0 5 5.0
Smith, Andrew	4 16 13 3 0 16 0.8	Orr, Julius 1 3 0 3	0 3 3.0
TEAM	1 0 5 -5 0 0 -5.0		0 3 -4.8
Passing	C-A-I Yds TD Long Sack	Passing C-A-I Yds TD I	Long Sack
Smith, Andrew	11-15-0 142 1 33 1	Vetetoe, Jared 10-13-0 83 1	28 4
			20
Receiving	No. Yards TD Long	Receiving No. Yards TD Lo	ng
Haynes, Steele	4 60 0 28	Rice, Kelvi 4 31 0	16
Tabor, Tyke	4 57 1 33	Quinn, AJ 2 11 0	6
Seals, Raleigh	2 24 0 17		28
Mayo, Myles	1 1 0 1		12
mayor myroo			
Punting	<u>No. Yds Avg Long In20 TB</u>	Punting No. Yds Avg Long	<u>g In20 TB</u>
Pledger, Ben	2 69 34.5 38 2 0	Vetetoe, Jared 5 168 33.6 43	
-			
Punt Returns	No. Yards TD Long	Punt Returns No. Yards TD Lo	ng
Tabor, Tyke	2 1 0 1		
Kick Returns	No. Yards TD Long	Kick Returns No. Yards TD Loi	na
Haynes, Steele	1 0 0 0		<u>ig</u>
Barksdale, J.	1 0 0 0		
Dai KSuale, J.			
Tackles	UA-A Total Sacks TFL	Tackles UA-A Total Sacks	TFL
Haynes, Steele	4-2 5.0 0.0 2.0	Orr, Julius 4-0 4.0 0.0	0.0
Jones, Josh	4-2 5.0 2.5 2.5	Quinn, AJ 2-3 3.5 0.0	0.5
Antwine, Logan	4-0 4.0 0.0 2.0	Ball, Kendyle 2-2 3.0 0.0	0.0
Coy, Andrew	3-2 4.0 0.0 0.0	Rice, Kelvi 2-1 2.5 0.5	0.5
	32 1.0 0.0 0.0		0.0
Qtr Time	Scoring Play		V-H
1st 10:09	USJ - Haynes, Steele 11 yd run (Pledge	r, Ben kick), 5-73 1:51	7 - 0
2nd 10:10	DAVIDAC - Swinea, Griffin 5 yd run (Lai		7 - 6
06:52	USJ - Tabor, Tyke 33 yd pass from Smith, Andrew (Ple		14 - 6
03:44	USJ - Mayo, Myles 6 yd run (Pledger, Be		21 - 6
02:44	DAVIDAC - Swinea, Griffin 38 yd run (S		21 - 12
00:06	DAVIDAC - Orr, Julius 28 yd pass from Vetetoe, Jared		21 - 12
00.00	Draibito Off, Julius 20 yu puss nom veletoe, Juleu		21 1/

# Play-by-Play Summary (3rd quarter) USJ vs Davidson Academy (Dec 3, 2020 at Cookeville, Tenn.)

1-10	Davidac	Tyke), PENALTY USJ illegal block 10 yards to the USJ28, 1ST DOWN DAVIDAC.	R7 X9
1-10	USJ 28 USJ 28 USJ 25	1st and 10. Swinea, Griffin rush for 3 yards to the USJ25 (Haynes, Steele; Jones, Josh). Vetetoe, Jared sacked for loss of 18 yards to the USJ43 (Verdung, Blaine; Jones, Josh), PENALTY DAVIDAC intentional grounding (Vetetoe, Jared) 0 yards to the USJ43.	
3-25	USJ 43 USJ 43 USJ 43	3rd and 25. Vetetoe, Jared pass incomplete to Quinn, AJ. TEAM punt BLOCKED, recovered by USJ TEAM at USJ47 (blocked by Verdung, Blaine), out-of-bounds.	
		5 plays, 37 yards, 2:27	
1-10 USJ 1-10 USJ 1-10 USJ 1-10 USJ 1-15 USJ	47 47	USJ ball on USJ47. Clock 10:42. PENALTY USJ false start 5 yards to the USJ42. Smith, Andrew sacked for loss of 17 yards to the USJ25 (Brockman, Jalen), PENALTY USJ	
	05	intentional grounding (Smith, Andrew) 0 yards to the USJ25.	
2-32 USJ 2-32 USJ 3-27 USJ	25	2nd and 32. Smith, Andrew pass complete to Coy, Andrew for 5 yards to the USJ30 (Quinn, AJ). Pledger, Ben punt 48 yards to the DAVIDAC22, Rice, Kelvi return 10 yards to the DAVIDAC32, out-of-bounds (Hamm, Hudson; Finch, Kevin). <i>2 plays, minus 17 yards, 0:00</i>	
DAVIDSON	ACADEN	AY drive start at 09:33.	
1-10 2-8		32 Swinea, Griffin rush for 2 yards to the DAVIDAC34 (Jones, Josh; Verdung, Blaine).	R10 X11
	USJ 36 USJ 36	1st and 10. Swinea, Griffin rush for 12 yards to the USJ24, 1ST DOWN DAVIDAC (Antwine, Logan; Verdung, Blaine).	R12
1-10	USJ 24	Swinea, Griffin rush for 7 yards to the USJ17 (Stamper, Nick).	
	USJ 17	Swinea, Griffin rush for 2 yards to the USJ15 (Barnes, Parker).	
3-1 1-G	USJ 15 USJ 08	Vetetoe, Jared rush for 7 yards to the USJ8, 1ST DOWN DAVIDAC, out-of-bounds. Swinea, Griffin rush for 8 yards to the USJ0, TOUCHDOWN, clock 06:36.	R13
1-G	USJ 03	Laird, Cole kick attempt good.	
		Davidson Academy 26, USJ 21 8 plays, 68 yards, 3:06	
		Laird, Cole kickoff 43 yards to the USJ17, Haynes, Steele return 27 yards to the USJ44 (Moss, Jaxson).	
USJ drive s		Laird, Cole kickoff 43 yards to the USJ17, Haynes, Steele return 27 yards to the USJ44 (Moss, Jaxson). 6:27.	
USJ drive s 1-10 USJ 2-10 USJ	44	Laird, Cole kickoff 43 yards to the USJ17, Haynes, Steele return 27 yards to the USJ44 (Moss, Jaxson). 6:27. Haynes, Steele rush for no gain to the USJ44 (Ball, Kendyle; Quinn, AJ). Smith, Andrew pass complete to Haynes, Steele for loss of 5 yards to the USJ39,	
1-10 USJ 2-10 USJ 3-15 USJ	44 44 39	<ul> <li>Laird, Cole kickoff 43 yards to the USJ17, Haynes, Steele return 27 yards to the USJ44 (Moss, Jaxson).</li> <li>6:27.</li> <li>Haynes, Steele rush for no gain to the USJ44 (Ball, Kendyle; Quinn, AJ).</li> <li>Smith, Andrew pass complete to Haynes, Steele for loss of 5 yards to the USJ39, out-of-bounds (Walker, Darrell).</li> <li>Smith, Andrew pass complete to Tabor, Tyke for 61 yards to the DAVIDACO, 1ST DOWN USJ, TOUCHDOWN, clock 05:14.</li> </ul>	P11
1-10 USJ 2-10 USJ 3-15 USJ	44 44	<ul> <li>Laird, Cole kickoff 43 yards to the USJ17, Haynes, Steele return 27 yards to the USJ44 (Moss, Jaxson).</li> <li>6:27.</li> <li>Haynes, Steele rush for no gain to the USJ44 (Ball, Kendyle; Quinn, AJ).</li> <li>Smith, Andrew pass complete to Haynes, Steele for loss of 5 yards to the USJ39, out-of-bounds (Walker, Darrell).</li> <li>Smith, Andrew pass complete to Tabor, Tyke for 61 yards to the DAVIDACO, 1ST DOWN USJ, TOUCHDOWN, clock 05:14.</li> <li>Haynes, Steele rush attempt good.</li> </ul>	P11
1-10 USJ 2-10 USJ 3-15 USJ	44 44 39	<ul> <li>Laird, Cole kickoff 43 yards to the USJ17, Haynes, Steele return 27 yards to the USJ44 (Moss, Jaxson).</li> <li>6:27.</li> <li>Haynes, Steele rush for no gain to the USJ44 (Ball, Kendyle; Quinn, AJ).</li> <li>Smith, Andrew pass complete to Haynes, Steele for loss of 5 yards to the USJ39, out-of-bounds (Walker, Darrell).</li> <li>Smith, Andrew pass complete to Tabor, Tyke for 61 yards to the DAVIDACO, 1ST DOWN USJ, TOUCHDOWN, clock 05:14.</li> </ul>	P11
1-10 USJ 2-10 USJ 3-15 USJ 1-G Dav	44 44 39 <u>vidac 03</u>	Laird, Cole kickoff 43 yards to the USJ17, Haynes, Steele return 27 yards to the USJ44 (Moss, Jaxson). 6:27. Haynes, Steele rush for no gain to the USJ44 (Ball, Kendyle; Quinn, AJ). Smith, Andrew pass complete to Haynes, Steele for loss of 5 yards to the USJ39, out-of-bounds (Walker, Darrell). Smith, Andrew pass complete to Tabor, Tyke for 61 yards to the DAVIDACO, 1ST DOWN USJ, TOUCHDOWN, clock 05:14. Haynes, Steele rush attempt good. USJ 29, Davidson Academy 26 3 plays, 56 yards, 1:13 Pledger, Ben kickoff 60 yards to the DAVIDACO, touchback.	P11
1-10 USJ 2-10 USJ 3-15 USJ 1-G Dav DAVIDSON	44 44 39 <u>vidac 03</u>	Laird, Cole kickoff 43 yards to the USJ17, Haynes, Steele return 27 yards to the USJ44 (Moss, Jaxson). 6:27. Haynes, Steele rush for no gain to the USJ44 (Ball, Kendyle; Quinn, AJ). Smith, Andrew pass complete to Haynes, Steele for loss of 5 yards to the USJ39, out-of-bounds (Walker, Darrell). Smith, Andrew pass complete to Tabor, Tyke for 61 yards to the DAVIDACO, 1ST DOWN USJ, TOUCHDOWN, clock 05:14. Haynes, Steele rush attempt good. USJ 29, Davidson Academy 26 3 plays, 56 yards, 1:13 Pledger, Ben kickoff 60 yards to the DAVIDACO, touchback. AY drive start at 05:14. 20 Vetetoe, Jared pass complete to Quinn, AJ for 33 yards to the USJ47, 1ST DOWN DAVIDAC	P11
1-10 USJ 2-10 USJ 3-15 USJ <u>1-G Dav</u> DAVIDSON 1-10	44 44 39 <u>vidac 03</u>	Laird, Cole kickoff 43 yards to the USJ17, Haynes, Steele return 27 yards to the USJ44 (Moss, Jaxson). 6:27. Haynes, Steele rush for no gain to the USJ44 (Ball, Kendyle; Quinn, AJ). Smith, Andrew pass complete to Haynes, Steele for loss of 5 yards to the USJ39, out-of-bounds (Walker, Darrell). Smith, Andrew pass complete to Tabor, Tyke for 61 yards to the DAVIDACO, 1ST DOWN USJ, TOUCHDOWN, clock 05:14. Haynes, Steele rush attempt good. USJ 29, Davidson Academy 26 3 plays, 56 yards, 1:13 Pledger, Ben kickoff 60 yards to the DAVIDACO, touchback. AY drive start at 05:14.	
1-10 USJ 2-10 USJ 3-15 USJ 1-G Dav DAVIDSON 1-10 1-10 2-7	44 44 39 <u>vidac 03</u> ACADEN Davidac USJ 47 USJ 44	Laird, Cole kickoff 43 yards to the USJ17, Haynes, Steele return 27 yards to the USJ44 (Moss, Jaxson). 6:27. Haynes, Steele rush for no gain to the USJ44 (Ball, Kendyle; Quinn, AJ). Smith, Andrew pass complete to Haynes, Steele for loss of 5 yards to the USJ39, out-of-bounds (Walker, Darrell). Smith, Andrew pass complete to Tabor, Tyke for 61 yards to the DAVIDACO, 1ST DOWN USJ, TOUCHDOWN, clock 05:14. Haynes, Steele rush attempt good. USJ 29, Davidson Academy 26 3 plays, 56 yards, 1:13 Pledger, Ben kickoff 60 yards to the DAVIDACO, touchback. /Y drive start at 05:14. 20 Vetetoe, Jared pass complete to Quinn, AJ for 33 yards to the USJ47, 1ST DOWN DAVIDAC (Mayo, Myles; Haynes, Steele). Vetetoe, Jared pass complete to Quinn, AJ for 3 yards to the USJ44 (Antwine, Logan). Vetetoe, Jared rush for 1 yard to the USJ43 (Antwine, Logan).	P14
1-10 USJ 2-10 USJ 3-15 USJ 1-G Dav DAVIDSON 1-10 1-10	44 44 39 <u>vidac 03</u> ACADEN Davidac USJ 47	Laird, Cole kickoff 43 yards to the USJ17, Haynes, Steele return 27 yards to the USJ44 (Moss, Jaxson). 6:27. Haynes, Steele rush for no gain to the USJ44 (Ball, Kendyle; Quinn, AJ). Smith, Andrew pass complete to Haynes, Steele for loss of 5 yards to the USJ39, out-of-bounds (Walker, Darrell). Smith, Andrew pass complete to Tabor, Tyke for 61 yards to the DAVIDACO, 1ST DOWN USJ, TOUCHDOWN, clock 05:14. Haynes, Steele rush attempt good. USJ 29, Davidson Academy 26 <i>3 plays, 56 yards, 1:13</i> Pledger, Ben kickoff 60 yards to the DAVIDACO, touchback. /Y drive start at 05:14. 20 Vetetoe, Jared pass complete to Quinn, AJ for 33 yards to the USJ47, 1ST DOWN DAVIDAC (Mayo, Myles; Haynes, Steele). Vetetoe, Jared pass complete to Quinn, AJ for 3 yards to the USJ44 (Antwine, Logan).	
1-10 USJ 2-10 USJ 3-15 USJ 1-G Dav DAVIDSON 1-10 1-10 2-7	44 44 39 <u>vidac 03</u> ACADEN Davidac USJ 47 USJ 44	Laird, Cole kickoff 43 yards to the USJ17, Haynes, Steele return 27 yards to the USJ44 (Moss, Jaxson). 6:27. Haynes, Steele rush for no gain to the USJ44 (Ball, Kendyle; Quinn, AJ). Smith, Andrew pass complete to Haynes, Steele for loss of 5 yards to the USJ39, out-of-bounds (Walker, Darrell). Smith, Andrew pass complete to Tabor, Tyke for 61 yards to the DAVIDACO, 1ST DOWN USJ, TOUCHDOWN, clock 05:14. Haynes, Steele rush attempt good. USJ 29, Davidson Academy 26 3 plays, 56 yards, 1:13 Pledger, Ben kickoff 60 yards to the DAVIDACO, touchback. /Y drive start at 05:14. 20 Vetetoe, Jared pass complete to Quinn, AJ for 33 yards to the USJ47, 1ST DOWN DAVIDAC (Mayo, Myles; Haynes, Steele). Vetetoe, Jared pass complete to Quinn, AJ for 3 yards to the USJ44 (Antwine, Logan). Vetetoe, Jared pass complete to Rice, Kelvi for 43 yards to the USJ0, 1ST DOWN DAVIDAC, TOUCHDOWN, clock 03:52. PENALTY DAVIDAC unsportsmanlike conduct 15 yards to the USJ18.	P14
1-10 USJ 2-10 USJ 3-15 USJ <u>1-G Dav</u> DAVIDSON 1-10 2-7 3-6 1-G	44 44 39 ACADEN Davidac USJ 47 USJ 44 USJ 43 USJ 03	Laird, Cole kickoff 43 yards to the USJ17, Haynes, Steele return 27 yards to the USJ44 (Moss, Jaxson). 6:27. Haynes, Steele rush for no gain to the USJ44 (Ball, Kendyle; Quinn, AJ). Smith, Andrew pass complete to Haynes, Steele for loss of 5 yards to the USJ39, out-of-bounds (Walker, Darrell). Smith, Andrew pass complete to Tabor, Tyke for 61 yards to the DAVIDACO, 1ST DOWN USJ, TOUCHDOWN, clock 05:14. Haynes, Steele rush attempt good. USJ 29, Davidson Academy 26 3 plays, 56 yards, 1:13 Pledger, Ben kickoff 60 yards to the DAVIDACO, touchback. AY drive start at 05:14. 20 Vetetoe, Jared pass complete to Quinn, AJ for 33 yards to the USJ47, 1ST DOWN DAVIDAC (Mayo, Myles; Haynes, Steele). Vetetoe, Jared pass complete to Quinn, AJ for 3 yards to the USJ44 (Antwine, Logan). Vetetoe, Jared pass complete to Rice, Kelvi for 43 yards to the USJ0, 1ST DOWN DAVIDAC, TOUCHDOWN, clock 03:52. PENALTY DAVIDAC unsportsmanlike conduct 15 yards to the USJ18. Laird, Cole kick attempt failed (blocked) (blocked by Tabor, Tyke). Davidson Academy 32, USJ 29	P14
1-10 USJ 2-10 USJ 3-15 USJ <u>1-G Dav</u> DAVIDSON 1-10 2-7 3-6 1-G	44 44 39 ACADEN Davidac USJ 47 USJ 44 USJ 43 USJ 03	Laird, Cole kickoff 43 yards to the USJ17, Haynes, Steele return 27 yards to the USJ44 (Moss, Jaxson). 6:27. Haynes, Steele rush for no gain to the USJ44 (Ball, Kendyle; Quinn, AJ). Smith, Andrew pass complete to Haynes, Steele for loss of 5 yards to the USJ39, out-of-bounds (Walker, Darrell). Smith, Andrew pass complete to Tabor, Tyke for 61 yards to the DAVIDACO, 1ST DOWN USJ, TOUCHDOWN, clock 05:14. Haynes, Steele rush attempt good. USJ 29, Davidson Academy 26 <i>3 plays, 56 yards, 1:13</i> Pledger, Ben kickoff 60 yards to the DAVIDACO, touchback. AY drive start at 05:14. 20 Vetetoe, Jared pass complete to Quinn, AJ for 33 yards to the USJ47, 1ST DOWN DAVIDAC (Mayo, Myles; Haynes, Steele). Vetetoe, Jared pass complete to Quinn, AJ for 3 yards to the USJ44 (Antwine, Logan). Vetetoe, Jared pass complete to Rice, Kelvi for 43 yards to the USJ0, 1ST DOWN DAVIDAC, TOUCHDOWN, clock 03:52. PENALTY DAVIDAC unsportsmanlike conduct 15 yards to the USJ18. Laird, Cole kick attempt failed (blocked) (blocked by Tabor, Tyke). Davidson Academy 32, USJ 29 <i>4 plays, 80 yards, 1:22</i>	P14
1-10 USJ 2-10 USJ 3-15 USJ <u>1-G Dav</u> DAVIDSON 1-10 2-7 3-6 1-G	44 44 39 ACADEN Davidac USJ 47 USJ 44 USJ 43 USJ 03 USJ 18	Laird, Cole kickoff 43 yards to the USJ17, Haynes, Steele return 27 yards to the USJ44 (Moss, Jaxson). 6:27. Haynes, Steele rush for no gain to the USJ44 (Ball, Kendyle; Quinn, AJ). Smith, Andrew pass complete to Haynes, Steele for loss of 5 yards to the USJ39, out-of-bounds (Walker, Darrell). Smith, Andrew pass complete to Tabor, Tyke for 61 yards to the DAVIDACO, 1ST DOWN USJ, TOUCHDOWN, clock 05:14. Haynes, Steele rush attempt good. USJ 29, Davidson Academy 26 <i>3 plays, 56 yards, 1:13</i> Pledger, Ben kickoff 60 yards to the DAVIDACO, touchback. MY drive start at 05:14. 20 Vetetoe, Jared pass complete to Quinn, AJ for 33 yards to the USJ47, 1ST DOWN DAVIDAC (Mayo, Myles; Haynes, Steele). Vetetoe, Jared pass complete to Quinn, AJ for 3 yards to the USJ44 (Antwine, Logan). Vetetoe, Jared pass complete to Rice, Kelvi for 43 yards to the USJ0, 1ST DOWN DAVIDAC, TOUCHDOWN, clock 03:52. PENALTY DAVIDAC unsportsmanlike conduct 15 yards to the USJ18. Laird, Cole kick attempt failed (blocked) (blocked by Tabor, Tyke). Davidson Academy 32, USJ 29 <i>4 plays, 80 yards, 1:22</i> Mathis, Roman kickoff 29 yards to the USJ31, fair catch by Walker, Will.	P14
1-10 USJ 2-10 USJ 3-15 USJ <u>1-G Dav</u> DAVI DSON 1-10 2-7 3-6 1-G 1-G USJ drive s 1-10 USJ	44 44 39 ACADEN Davidac USJ 47 USJ 44 USJ 43 USJ 03 USJ 18 tart at 0	Laird, Cole kickoff 43 yards to the USJ17, Haynes, Steele return 27 yards to the USJ44 (Moss, Jaxson). 6:27. Haynes, Steele rush for no gain to the USJ44 (Ball, Kendyle; Quinn, AJ). Smith, Andrew pass complete to Haynes, Steele for loss of 5 yards to the USJ39, out-of-bounds (Walker, Darrell). Smith, Andrew pass complete to Tabor, Tyke for 61 yards to the DAVIDACO, 1ST DOWN USJ, TOUCHDOWN, clock 05:14. Haynes, Steele rush attempt good. USJ 29, Davidson Academy 26 3 plays, 56 yards, 1:13 Pledger, Ben kickoff 60 yards to the DAVIDACO, touchback. AY drive start at 05:14. 20 Vetetoe, Jared pass complete to Quinn, AJ for 33 yards to the USJ47, 1ST DOWN DAVIDAC (Mayo, Myles; Haynes, Steele). Vetetoe, Jared pass complete to Quinn, AJ for 3 yards to the USJ44 (Antwine, Logan). Vetetoe, Jared pass complete to Rice, Kelvi for 43 yards to the USJ0, 1ST DOWN DAVIDAC, TOUCHDOWN, clock 03:52. PENALTY DAVIDAC unsportsmanlike conduct 15 yards to the USJ18. Laird, Cole kick attempt failed (blocked) (blocked by Tabor, Tyke). Davidson Academy 32, USJ 29 4 plays, 80 yards, 1:22 Mathis, Roman kickoff 29 yards to the USJ31, fair catch by Walker, Will. 3:52.	P14
1-10 USJ 2-10 USJ 3-15 USJ <u>1-G Dav</u> DAVI DSON 1-10 2-7 3-6 1-G 1-G USJ drive s	44 44 39 ACADEN Davidac USJ 47 USJ 44 USJ 43 USJ 03 USJ 18 USJ 18 tart at 0 31 31	Laird, Cole kickoff 43 yards to the USJ17, Haynes, Steele return 27 yards to the USJ44 (Moss, Jaxson). 6:27. Haynes, Steele rush for no gain to the USJ44 (Ball, Kendyle; Quinn, AJ). Smith, Andrew pass complete to Haynes, Steele for loss of 5 yards to the USJ39, out-of-bounds (Walker, Darrell). Smith, Andrew pass complete to Tabor, Tyke for 61 yards to the DAVIDACO, 1ST DOWN USJ, TOUCHDOWN, clock 05:14. Haynes, Steele rush attempt good. USJ 29, Davidson Academy 26 <i>3 plays, 56 yards, 1:13</i> Pledger, Ben kickoff 60 yards to the DAVIDACO, touchback. MY drive start at 05:14. 20 Vetetoe, Jared pass complete to Quinn, AJ for 33 yards to the USJ47, 1ST DOWN DAVIDAC (Mayo, Myles; Haynes, Steele). Vetetoe, Jared pass complete to Quinn, AJ for 3 yards to the USJ44 (Antwine, Logan). Vetetoe, Jared pass complete to Rice, Kelvi for 43 yards to the USJ0, 1ST DOWN DAVIDAC, TOUCHDOWN, clock 03:52. PENALTY DAVIDAC unsportsmanlike conduct 15 yards to the USJ18. Laird, Cole kick attempt failed (blocked) (blocked by Tabor, Tyke). Davidson Academy 32, USJ 29 <i>4 plays, 80 yards, 1:22</i> Mathis, Roman kickoff 29 yards to the USJ1, fair catch by Walker, Will. 3:52.	P14

3 plays, 1 yard, 1:16

# Play-by-Play Summary (3rd quarter) USJ vs Davidson Academy (Dec 3, 2020 at Cookeville, Tenn.)

DAVIDSON	ACADEMY	drive start at 02:36.					
1-10	USJ 29	Timeout Davidson Academy, clock 02:36.					
1-10	USJ 29	Swinea, Griffin rush for 16 yards to the USJ13, 1ST DOWN DAVIDAC (Coy, Andrew).	R16				
1-10	USJ 13	Quinn, AJ rush for 1 yard to the USJ12 (Antwine, Logan; Verdung, Blaine).					
2-9	USJ 12	Swinea, Griffin rush for 7 yards to the USJ5 (Verdung, Blaine; Jones, Josh).					
3-2	USJ 05	Swinea, Griffin rush for 4 yards to the USJ1, 1ST DOWN DAVIDAC (Haynes, Steele; Jones, Josh).	R17				
1-G	USJ 01	Swinea, Griffin rush for 1 yard to the USJ0, TOUCHDOWN, clock 00:58.					
1-G	USJ 03	Laird, Cole kick attempt good.					
		Davidson Academy 39, USJ 29					
	5 plays, 29 yards, 1:38						

Mathis, Roman kickoff 20 yards to the USJ40, out-of-bounds, USJ ball on USJ40, PENALTY DAVIDAC illegal procedure 5 yards to the USJ45, 1st and 10, USJ ball on USJ45.

USJ drive start at 00:58.

1-10 USJ 45	Smith, Andrew rush	for no gain to the USJ45	Owens, Rashad)
1 10 000 10		for the gain to the bos to	

2-10 USJ 45 Smith, Andrew pass incomplete to Coy, Andrew.

3-10 USJ 45 Smith, Andrew pass incomplete to Seals, Raleigh.

4-10 USJ 45 Pledger, Ben punt 35 yards to the DAVIDAC20, Rice, Kelvi return 13 yards to the DAVIDAC33 (Hamm, Hudson).

DAVIDSON ACADEMY drive start at 00:00.

END OF 3rd QUARTER: Davidson Academy 39, USJ 29											
		Time		1st D	own	S	Conve	rsions			
Quarter Summary	Score	Poss	R	Р	Х	Т	3rd	4th	Rushing	Passing	Penalties
USJ	8	03:27	0	1	0	1	1-3	0-0	4-(-17)	4-7-1-62	4-20
Davidson Academy	20	06:06	7	2	2	11	3-4	0-0	18-120	3-4-0-79	3-20

3 plays, 0 yards, 0:58

## Quickie Statistics (3rd quarter) USJ vs Davidson Academy (Dec 3, 2020 at Cookeville, Tenn.)

	USJ	DAVIDAC
Score	29	39
FIRST DOWNS	11	17
RUSHES-YARDS (NET)	19-67	33-182
PASSING YDS (NET)	204	162
Passes Att-Comp-Int	22-15-1	17-13-0
TOTAL OFFENSE PLAYS-YARDS	41-271	50-344
Fumble Returns-Yards	0-0	1-16
Punt Returns-Yards	3-5	2-23
Kickoff Returns-Yards	4-32	0-0
Interception Returns-Yards	0-0	1-10
Punts (Number-Avg)	4-38.0	6-28.0
Fumbles-Lost	4-3	0-0
Penalties-Yards	6-30	5-20
Possession Time	15:43	17:50
Third-Down Conversions	3 of 8	3 of 10
Fourth-Down Conversions	0 of 0	1 of 1

Davidson Academy

#### USJ

Rushing	No. Gain Loss Net TD Lg Avg	Rushing No. Gain Loss Net TD Lg Avg
Haynes, Steele	7 67 0 67 1 22 9.6	Swinea, Griffin 21 194 4 190 4 38 9.0
Mayo, Myles	5 19 0 19 1 6 3.8	Quinn, AJ         2         6         0         6         0         5         3.0
TEAM	1 0 5 -5 0 0 -5.0	Orr, Julius 1 3 0 3 0 3 3.0
Smith, Andrew	6 16 30 -14 0 16 -2.3	Vetetoe, Jared 9 28 45 -17 0 17 -1.9
Passing	C-A-I Yds TD Long Sack	Passing C-A-I Yds TD Long Sack
Smith, Andrew	15-22-1 204 2 61 2	Vetetoe, Jared 13-17-0 162 2 43 5
Receiving	No. Yards TD Long	Receiving No. Yards TD Long
Haynes, Steele	6 56 0 28	Rice, Kelvi 5 74 1 43
Tabor, Tyke	5 118 2 61	Quinn, AJ 4 47 0 33
Seals, Raleigh	2 24 0 17	Orr, Julius 1 28 1 28
Coy, Andrew	1 5 0 5	Cruse, Hunter 1 12 0 12
, , , , , , , , , , , , , , , , , , ,		
Punting	<u>No. Yds Avg Long In20 TB</u>	Punting No. Yds Avg Long In20 TB
Pledger, Ben	4 152 38.0 48 2 0	Vetetoe, Jared 5 168 33.6 43 1 0
		TEAM 1 0 0.0 0 0
Punt Returns	No. Yards TD Long	Punt Returns No. Yards TD Long
Tabor, Tyke	2 1 0 1	Rice, Kelvi 2 23 0 13
Verdung, Blaine	1 4 0 0	
Kick Doturno		Kiele Determine Man Versile TD Large
Kick Returns	No. Yards TD Long	Kick Returns No. Yards TD Long
Haynes, Steele	2 27 0 27	KICK RETURNS NO. Yards ID Long
		KICK RETURNS INO. Yards ID Long
Haynes, Steele Barksdale, J.	2 27 0 27 1 0 0 0	
Haynes, Steele Barksdale, J. Tackles	2 27 0 27 1 0 0 0 UA-A Total Sacks TFL	Tackles UA-A Total Sacks TFL
Haynes, Steele Barksdale, J. <u>Tackles</u> Antwine, Logan	2 27 0 27 1 0 0 0 <u>UA-A Total Sacks TFL</u> 7-2 8.0 0.0 2.0	Tackles UA-A Total Sacks TFL Quinn, AJ 3-4 5.0 0.0 0.5
Haynes, Steele Barksdale, J. <u>Tackles</u> Antwine, Logan Jones, Josh	2         27         0         27           1         0         0         0           UA-A         Total         Sacks         TFL           7-2         8.0         0.0         2.0           4-7         7.5         3.0         3.0	Tackles         UA-A         Total         Sacks         TFL           Quinn, AJ         3-4         5.0         0.0         0.5           Ball, Kendyle         3-3         4.5         0.0         0.0
Haynes, Steele Barksdale, J. <u>Tackles</u> Antwine, Logan Jones, Josh Haynes, Steele	2         27         0         27           1         0         0         0           UA-A         Total         Sacks         TFL           7-2         8.0         0.0         2.0           4-7         7.5         3.0         3.0           4-6         7.0         0.0         2.0	Tackles         UA-A         Total         Sacks         TFL           Quinn, AJ         3-4         5.0         0.0         0.5           Ball, Kendyle         3-3         4.5         0.0         0.0           Orr, Julius         4-0         4.0         0.0         0.0
Haynes, Steele Barksdale, J. <u>Tackles</u> Antwine, Logan Jones, Josh	2         27         0         27           1         0         0         0           UA-A         Total         Sacks         TFL           7-2         8.0         0.0         2.0           4-7         7.5         3.0         3.0	Tackles         UA-A         Total         Sacks         TFL           Quinn, AJ         3-4         5.0         0.0         0.5           Ball, Kendyle         3-3         4.5         0.0         0.0
Haynes, Steele Barksdale, J. <u>Tackles</u> Antwine, Logan Jones, Josh Haynes, Steele	2         27         0         27           1         0         0         0           UA-A         Total         Sacks         TFL           7-2         8.0         0.0         2.0           4-7         7.5         3.0         3.0           4-6         7.0         0.0         2.0           5-2         6.0         0.0         0.0           Scoring Play         5         5         5	Tackles         UA-A         Total         Sacks         TFL           Quinn, AJ         3-4         5.0         0.0         0.5           Ball, Kendyle         3-3         4.5         0.0         0.0           Orr, Julius         4-0         4.0         0.0         0.0           Rice, Kelvi         3-1         3.5         0.5         0.5
Haynes, Steele Barksdale, J. <u>Tackles</u> Antwine, Logan Jones, Josh Haynes, Steele Coy, Andrew	2         27         0         27           1         0         0         0           UA-A         Total         Sacks         TFL           7-2         8.0         0.0         2.0           4-7         7.5         3.0         3.0           4-6         7.0         0.0         2.0           5-2         6.0         0.0         0.0           Scoring Play         5         5         5	Tackles         UA-A         Total         Sacks         TFL           Quinn, AJ         3-4         5.0         0.0         0.5           Ball, Kendyle         3-3         4.5         0.0         0.0           Orr, Julius         4-0         4.0         0.0         0.0           Rice, Kelvi         3-1         3.5         0.5         0.5
Haynes, Steele Barksdale, J. <u>Tackles</u> Antwine, Logan Jones, Josh Haynes, Steele Coy, Andrew <u>Otr Time</u>	2         27         0         27           1         0         0         0           UA-A         Total         Sacks         TFL           7-2         8.0         0.0         2.0           4-7         7.5         3.0         3.0           4-6         7.0         0.0         2.0           5-2         6.0         0.0         0.0           Scoring Play         USJ - Haynes, Steele 11 yd run (Pledgel	Tackles         UA-A         Total         Sacks         TFL           Quinn, AJ         3-4         5.0         0.0         0.5           Ball, Kendyle         3-3         4.5         0.0         0.0           Orr, Julius         4-0         4.0         0.0         0.0           Rice, Kelvi         3-1         3.5         0.5         0.5           V-H
Haynes, Steele Barksdale, J. <u>Tackles</u> Antwine, Logan Jones, Josh Haynes, Steele Coy, Andrew <u>Qtr Time</u> 1st 10:09	2         27         0         27           1         0         0         0           UA-A         Total         Sacks         TFL           7-2         8.0         0.0         2.0           4-7         7.5         3.0         3.0           4-6         7.0         0.0         2.0           5-2         6.0         0.0         0.0           Scoring Play         USJ - Haynes, Steele 11 yd run (Pledge           DAVIDAC - Swinea, Griffin 5 yd run (Lai	Tackles         UA-A         Total         Sacks         TFL           Quinn, AJ         3-4         5.0         0.0         0.5           Ball, Kendyle         3-3         4.5         0.0         0.0           Orr, Julius         4-0         4.0         0.0         0.0           Rice, Kelvi         3-1         3.5         0.5         0.5           V-H           r, Ben kick), 5-73 1:51         7 - 0           rd, Cole kick blockd), 2-10 0:37         7 - 6
Haynes, Steele Barksdale, J. <u>Tackles</u> Antwine, Logan Jones, Josh Haynes, Steele Coy, Andrew <u>Otr Time</u> 1st 10:09 2nd 10:10 06:52	2         27         0         27           1         0         0         0           UA-A         Total         Sacks         TFL           7-2         8.0         0.0         2.0           4-7         7.5         3.0         3.0           4-6         7.0         0.0         2.0           5-2         6.0         0.0         0.0           Scoring Play         USJ - Haynes, Steele 11 yd run (Pledgel DAVIDAC - Swinea, Griffin 5 yd run (Lai USJ - Tabor, Tyke 33 yd pass from Smith, Andrew (Pledgel DAVIDAC - Swinea, Griffin 5 yd run (Lai USJ - Tabor, Tyke 33 yd pass from Smith, Andrew (Pledgel DAVIDAC - Swinea, Griffin 5 yd run (Lai USJ - Tabor, Tyke 33 yd pass from Smith, Andrew (Pledgel DAVIDAC - Swinea, Griffin 5 yd run (Lai USJ - Tabor, Tyke 33 yd pass from Smith, Andrew (Pledgel DAVIDAC - Swinea, Griffin 5 yd run (Lai USJ - Tabor, Tyke 33 yd pass from Smith, Andrew (Pledgel DAVIDAC - Swinea, Griffin 5 yd run (Lai USJ - Tabor, Tyke 33 yd pass from Smith, Andrew (Pledgel DAVIDAC - Swinea, Griffin 5 yd run (Lai USJ - Tabor, Tyke 33 yd pass from Smith, Andrew (Pledgel DAVIDAC - Swinea, Griffin 5 yd run (Lai USJ - Tabor, Tyke 33 yd pass from Smith, Andrew (Pledgel DAVIDAC - Swinea, Griffin 5 yd run (Lai USJ - Tabor, Tyke 33 yd pass from Smith, Andrew (Pledgel DAVIDAC - Swinea, Griffin 5 yd run (Lai USJ - Tabor, Tyke 33 yd pass from Smith (Lai USJ - Tabor, Tyke 33 yd pass from Smith (Lai USJ - Tabor, Tyke 33 yd pass from Smith (Lai USJ - Tabor, Tyke 33 yd pass from Smith (Lai USJ - Tabor, Tyke 33 yd pass from Smith (Lai USJ - Tabor, Tyke 33 yd pass from Smith (Lai USJ - Tabor, Tyke 33 yd pass from Smith (Lai USJ - Tabor,	Tackles         UA-A         Total         Sacks         TFL           Quinn, AJ         3-4         5.0         0.0         0.5           Ball, Kendyle         3-3         4.5         0.0         0.0           Orr, Julius         4-0         4.0         0.0         0.0           Rice, Kelvi         3-1         3.5         0.5         0.5           V-H           r, Ben kick), 5-73 1:51         7 - 0           rd, Cole kick blockd), 2-10 0:37         7 - 6           Idger, Ben kick), 6-56 3:17         14 - 6
Haynes, Steele Barksdale, J. <u>Tackles</u> Antwine, Logan Jones, Josh Haynes, Steele Coy, Andrew <u>Otr Time</u> 1st 10:09 2nd 10:10 06:52 03:44	2         27         0         27           1         0         0         0           UA-A         Total         Sacks         TFL           7-2         8.0         0.0         2.0           4-7         7.5         3.0         3.0           4-6         7.0         0.0         2.0           5-2         6.0         0.0         0.0           Scoring Play         USJ - Haynes, Steele 11 yd run (Pledger           DAVIDAC - Swinea, Griffin 5 yd run (Lai         USJ - Tabor, Tyke 33 yd pass from Smith, Andrew (Pledger, Berger, Be	$\begin{array}{c c c c c c c c c c c c c c c c c c c $
Haynes, Steele Barksdale, J. <u>Tackles</u> Antwine, Logan Jones, Josh Haynes, Steele Coy, Andrew <u>Otr Time</u> 1st 10:09 2nd 10:10 06:52 03:44 02:44	2         27         0         27           1         0         0         0           UA-A         Total         Sacks         TFL           7-2         8.0         0.0         2.0           4-7         7.5         3.0         3.0           4-6         7.0         0.0         2.0           5-2         6.0         0.0         0.0           Scoring Play         USJ - Haynes, Steele 11 yd run (Pledger           DAVIDAC - Swinea, Griffin 5 yd run (Lai         USJ - Tabor, Tyke 33 yd pass from Smith, Andrew (Pledger, Berger, Be	TacklesUA-ATotalSacksTFLQuinn, AJ $3-4$ $5.0$ $0.0$ $0.5$ Ball, Kendyle $3-3$ $4.5$ $0.0$ $0.0$ Orr, Julius $4-0$ $4.0$ $0.0$ $0.0$ Rice, Kelvi $3-1$ $3.5$ $0.5$ $0.5$ V-Hr, Ben kick), $5-731:51$ $7-0$ rd, Cole kick blockd), $2-100:37$ $7-6$ dger, Ben kick), $6-563:17$ $14-6$ en kick), $3-360:45$ $21-6$ winea, Griffin pass failed), $4-801:03$ $21-12$
Haynes, Steele Barksdale, J. <u>Tackles</u> Antwine, Logan Jones, Josh Haynes, Steele Coy, Andrew <u>Otr Time</u> 1st 10:09 2nd 10:10 06:52 03:44 02:44	2         27         0         27           1         0         0         0           UA-A         Total         Sacks         TFL           7-2         8.0         0.0         2.0           4-7         7.5         3.0         3.0           4-6         7.0         0.0         2.0           5-2         6.0         0.0         0.0           Scoring Play         USJ - Haynes, Steele 11 yd run (Pledger           DAVIDAC - Swinea, Griffin 5 yd run (Lai         USJ - Tabor, Tyke 33 yd pass from Smith, Andrew (Pledger, Ber           USJ - Mayo, Myles 6 yd run (Pledger, Ber         DAVIDAC - Swinea, Griffin 38 yd run (S           DAVIDAC - Orr, Julius 28 yd pass from Vetetoe, Jared	TacklesUA-ATotalSacksTFLQuinn, AJ $3-4$ $5.0$ $0.0$ $0.5$ Ball, Kendyle $3-3$ $4.5$ $0.0$ $0.0$ Orr, Julius $4-0$ $4.0$ $0.0$ $0.0$ Rice, Kelvi $3-1$ $3.5$ $0.5$ $0.5$ V-Hr, Ben kick), $5-731:51$ $7-0$ rd, Cole kick blockd), $2-100:37$ $7-6$ dger, Ben kick), $6-563:17$ $14-6$ en kick), $3-360:45$ $21-6$ winea, Griffin pass failed), $4-801:03$ $21-12$ Laird, Cole kick), $6-471:15$ $21-19$
Haynes, Steele Barksdale, J. <u>Tackles</u> Antwine, Logan Jones, Josh Haynes, Steele Coy, Andrew <u>Otr Time</u> 1st 10:09 2nd 10:10 06:52 03:44 02:44 00:06 3rd 06:36	2         27         0         27           1         0         0         0           UA-A         Total         Sacks         TFL           7-2         8.0         0.0         2.0           4-7         7.5         3.0         3.0           4-6         7.0         0.0         2.0           5-2         6.0         0.0         0.0           Scoring Play         USJ - Haynes, Steele 11 yd run (Pledger           DAVIDAC - Swinea, Griffin 5 yd run (Lai           USJ - Tabor, Tyke 33 yd pass from Smith, Andrew (Pledger, Ber           DAVIDAC - Swinea, Griffin 38 yd run (S           DAVIDAC - Swinea, Griffin 38 yd run (S           DAVIDAC - Swinea, Griffin 38 yd run (S           DAVIDAC - Swinea, Griffin 8 yd run (Lai	TacklesUA-ATotalSacksTFLQuinn, AJ $3-4$ $5.0$ $0.0$ $0.5$ Ball, Kendyle $3-3$ $4.5$ $0.0$ $0.0$ Orr, Julius $4-0$ $4.0$ $0.0$ $0.0$ Rice, Kelvi $3-1$ $3.5$ $0.5$ $0.5$ V-Hr, Ben kick), $5-731:51$ $7-0$ rd, Cole kick blockd), $2-100:37$ $7-6$ dger, Ben kick), $6-563:17$ $14-6$ en kick), $3-360:45$ $21-6$ winea, Griffin pass failed), $4-801:03$ $21-12$ Laird, Cole kick), $8-683:06$ $21-26$
Haynes, Steele Barksdale, J. <u>Tackles</u> Antwine, Logan Jones, Josh Haynes, Steele Coy, Andrew <u>Otr Time</u> 1st 10:09 2nd 10:10 06:52 03:44 02:44 00:06 3rd 06:36 05:14	2         27         0         27           1         0         0         0           UA-A Total Sacks TFL           7-2         8.0         0.0         2.0           4-7         7.5         3.0         3.0           4-6         7.0         0.0         2.0           5-2         6.0         0.0         0.0           Scoring Play           USJ - Haynes, Steele 11 yd run (Pledger           DAVIDAC - Swinea, Griffin 5 yd run (Lai           USJ - Tabor, Tyke 33 yd pass from Smith, Andrew (Pledger, Ber           DAVIDAC - Swinea, Griffin 38 yd run (S           DAVIDAC - Swinea, Griffin 38 yd run (S           DAVIDAC - Swinea, Griffin 38 yd run (S           DAVIDAC - Swinea, Griffin 8 yd run (Lai           USJ - Tabor, Tyke 61 yd pass from Smith, Andrew (Hay	TacklesUA-ATotalSacksTFLQuinn, AJ $3-4$ $5.0$ $0.0$ $0.5$ Ball, Kendyle $3-3$ $4.5$ $0.0$ $0.0$ Orr, Julius $4-0$ $4.0$ $0.0$ $0.0$ Rice, Kelvi $3-1$ $3.5$ $0.5$ $0.5$ V-Hr, Ben kick), $5-731:51$ $7-0$ rd, Cole kick blockd), $2-100:37$ $7-6$ dger, Ben kick), $6-563:17$ $14-6$ en kick), $3-360:45$ $21-12$ Laird, Cole kick), $6-471:15$ $21-12$ Laird, Cole kick), $8-683:06$ $21-26$ nes, Steele rush), $3-561:13$ $29-26$
Haynes, Steele Barksdale, J. <u>Tackles</u> Antwine, Logan Jones, Josh Haynes, Steele Coy, Andrew <u>Otr Time</u> 1st 10:09 2nd 10:10 06:52 03:44 02:44 00:06 3rd 06:36	2         27         0         27           1         0         0         0           UA-A         Total         Sacks         TFL           7-2         8.0         0.0         2.0           4-7         7.5         3.0         3.0           4-6         7.0         0.0         2.0           5-2         6.0         0.0         0.0           Scoring Play         USJ - Haynes, Steele 11 yd run (Pledger           DAVIDAC - Swinea, Griffin 5 yd run (Lai           USJ - Tabor, Tyke 33 yd pass from Smith, Andrew (Pledger, Ber           DAVIDAC - Swinea, Griffin 38 yd run (S           DAVIDAC - Swinea, Griffin 38 yd run (S           DAVIDAC - Swinea, Griffin 38 yd run (S           DAVIDAC - Swinea, Griffin 8 yd run (Lai	TacklesUA-ATotalSacksTFLQuinn, AJ $3-4$ $5.0$ $0.0$ $0.5$ Ball, Kendyle $3-3$ $4.5$ $0.0$ $0.0$ Orr, Julius $4-0$ $4.0$ $0.0$ $0.0$ Rice, Kelvi $3-1$ $3.5$ $0.5$ $0.5$ V-Hr, Ben kick), $5-731:51$ $7-0$ rd, Cole kick blockd), $2-100:37$ $7-6$ dger, Ben kick), $6-563:17$ $14-6$ en kick), $3-360:45$ $21-12$ Laird, Cole kick), $6-471:15$ $21-12$ Laird, Cole kick), $8-683:06$ $21-26$ nes, Steele rush), $3-561:13$ $29-26$ (Laird, Cole kick blockd), $4-801:22$ $29-32$

# Play-by-Play Summary (4th quarter) USJ vs Davidson Academy (Dec 3, 2020 at Cookeville, Tenn.)

1-10 Davidac 33 Start of 4th quarter, clock 12:00. 1-10 Davidac 33 Swinea, Griffin rush for 53 yards to the USJ14, 1ST DOWN DAVIDAC (Mayo, Myles;Coy,	R18
Andrew). 1-10 USJ 14 Vetetoe, Jared rush for loss of 6 yards to the USJ20 (Haynes, Steele). 2-16 USJ 20 Vetetoe, Jared pass complete to Rice, Kelvi for 20 yards to the USJ0, 1ST DOWN DAVIDAC,	P19
TOUCHDOWN, clock 10:44.	
1-G USJ 03 Laird, Cole kick attempt good.	
Davidson Academy 46, USJ 29 3 plays, 67 yards, 1:16	
Mathis, Roman kickoff 31 yards to the USJ29, out-of-bounds, USJ ball on USJ35.	
USJ drive start at 10:44.	
1-10 USJ 35 Mayo, Myles rush for 5 yards to the USJ40 (Ball, Kendyle; Cruse, Hunter).	
<ul> <li>2-5 USJ 40 Haynes, Steele rush for 1 yard to the USJ41 (Ball, Kendyle).</li> <li>3-4 USJ 41 Smith, Andrew rush for loss of 2 yards to the USJ39 (Ball, Kendyle).</li> </ul>	
4-6 USJ 39 Mayo, Myles rush for 5 yards to the USJ44 (Brockman, Jalen).	
4 plays, 9 yards, 2:00	
DAVIDSON ACADEMY drive start at 08:44.	020
1-10 USJ 44 Swinea, Griffin rush for 16 yards to the USJ28, 1ST DOWN DAVIDAC (Tabor, Tyke; Barnes, Parker).	R20
1-10 USJ 28 Vetetoe, Jared pass incomplete to Orr, Julius.	
2-10 USJ 28 Swinea, Griffin rush for 23 yards to the USJ5, 1ST DOWN DAVIDAC (Verdung, Blaine).	R21
1-G USJ 05 Vetetoe, Jared rush for 5 yards to the USJ0, TOUCHDOWN, clock 07:37.	
1-G USJ 03 Laird, Cole kick attempt good. Davidson Academy 53, USJ 29	
4 plays, 44 yards, 1:07	
Mathis, Roman kickoff 34 yards to the USJ26, out-of-bounds, USJ ball on USJ35.	
USJ drive start at 07:37. 1-10 USJ 35 Mayo, Myles rush for 5 yards to the USJ40 (Cruse, Hunter).	
2-5 USJ 40 Smith, Andrew pass incomplete to Tabor, Tyke.	
3-5 USJ 40 Smith, Andrew pass incomplete to Tabor, Tyke.	
4-5 USJ 40 Pledger, Ben punt 41 yards to the DAVIDAC19, Rice, Kelvi return 0 yards to the DAVIDAC19,	
fumble by Rice, Kelvi recovered by USJ Jones, Brooks at DAVIDAC19.	
<i>3 plays, 5 yards, 0:49</i> USJ drive start at 06:48.	
1-10 Davidac 19 Haynes, Steele rush for 5 yards to the DAVIDAC14 (Roberts, Knox; Brockman, Jalen).	
2-5 Davidac 14 Haynes, Steele rush for loss of 5 yards to the DAVIDAC19, fumble forced by Cruse, Hunter,	
fumble by Haynes, Steele recovered by USJ TEAM at DAVIDAC22, out-of-bounds.	
3-13 Davidac 22 Smith, Andrew pass incomplete to Coy, Andrew.	
4-13 Davidac 22 Smith, Andrew sacked for loss of 3 yards to the DAVIDAC25 (Ball, Kendyle), PENALTY USJ illegal block declined.	
4 plays, minus 6 yards, 0:49	
DAVIDSON ACADEMY drive start at 05:59.	
1-10 Davidac 25 Swinea, Griffin rush for 1 yard to the DAVIDAC26 (Haynes, Steele), PENALTY USJ illegal block (Phipps, Sawyer) 15 yards to the DAVIDAC41, 1ST DOWN DAVIDAC.	X22
1-10 Davidac 41 1st and 10.	
1-10 Davidac 41 Timeout USJ, clock 05:55. 1-10 Davidac 41 Swinea, Griffin rush for 1 yard to the DAVIDAC42 (Antwine, Logan; Williams, Gabe).	
2-9 Davidac 42 PENALTY DAVIDAC false start (Swinea, Griffin) 5 yards to the DAVIDAC37.	
2-14 Davidac 37 PENALTY USJ unsportsmanlike conduct 16 yards to the USJ47, 1ST DOWN DAVIDAC.	X23
1-10 USJ 47 Laird, Cole rush for loss of 1 yard to the USJ48 (Antwine, Logan), PENALTY DAVIDAC	
holding (Mathews, Lance) 11 yards to the DAVIDAC42, NO PLAY.	
1-21 Davidac 42 Vetetoe, Jared rush for 5 yards to the DAVIDAC47, out-of-bounds. 2-16 Davidac 47 Laird, Cole rush for no gain to the DAVIDAC47 (Jones, Josh).	
3-16 Davidac 47 Laird, Cole rush for loss of 4 yards to the DAVIDAC43 (Haynes, Steele).	
4-20 Davidac 43 PENALTY USJ personal foul 15 yards to the USJ42.	
4-5 USJ 42 PENALTY DAVIDAC false start 5 yards to the USJ47.	
4-10 USJ 47 TEAM rush for loss of 8 yards to the DAVIDAC45, fumble by TEAM recovered by DAVIDAC	
Phillips, Chris at DAVIDAC44, Phillips, Chris for no gain to the DAVIDAC44 (Phipps, Sawyer).	
6 plays, 19 yards, 3:49	
USJ drive start at 02:10.	
1-10 Davidac 44 Smith, Andrew pass incomplete to Haynes, Steele.	V10
2-10 Davidac 44 Smith, Andrew pass incomplete to Seals, Raleigh, PENALTY DAVIDAC holding (Mathews, Lance) 10 yards to the DAVIDAC34, 1ST DOWN USJ, NO PLAY.	X12
1-10 Davidac 34 Smith, Andrew pass incomplete to Haynes, Steele (Moss, Jaxson).	
2-10 Davidac 34 Smith, Andrew pass incomplete to Seals, Raleigh.	
3-10 Davidac 34 Smith, Andrew rush for 12 yards to the DAVIDAC22, 1ST DOWN USJ, out-of-bounds (Mathews,	R13

Lance). 1-10 Davidac 22 Smith, Andrew pass incomplete to Seals, Raleigh, QB hurry by Moss, Jaxson.

# Play-by-Play Summary (4th quarter) USJ vs Davidson Academy (Dec 3, 2020 at Cookeville, Tenn.)

2-10 Davidac 22 Smith, Andrew pass complete to Tabor, Tyke for 22 yards to the DAVIDACO, 1ST DOWN USJ, P TOUCHDOWN, clock 01:30.	14
1-G Davidac 03 Morris, Drew pass attempt failed.	
Davidson Academy 53, USJ 35	
6 plays, 44 yards, 0:41	
Pledger, Ben kickoff 32 yards to the DAVIDAC28, Orr, Julius return 1 yards to the	
DAVĪDAC29.	
DAVI DSON ACADEMY drive start at 01:29.	
1-10 Davidac 29 TEAM rush for loss of 2 yards to the DAVIDAC27.	
2-12 Davidac 27 TEAM rush for loss of 2 yards to the DAVIDAC25.	
End of game, clock 00:00.	
2 plays, minus 4 yards, 1:29	
FINAL SCORE: Davidson Academy 53, USJ 35	
Time 1st Downs Conversions	
Quarter Summary Score Poss R P X T 3rd 4th Rushing Passing Penalties	
USJ 6 04:19 1 1 1 3 1-4 0-2 9-20 1-8-0-22 3-46	
Davidson Academy 14 07:41 3 1 2 6 0-1 0-1 13-81 1-2-0-20 4-31	

## Quickie Statistics (4th quarter) USJ vs Davidson Academy (Dec 3, 2020 at Cookeville, Tenn.)

	USJ	DAVIDAC
Score	35	53
FIRST DOWNS	14	23
RUSHES-YARDS (NET)	28-87	46-263
PASSING YDS (NET)	226	182
Passes Att-Comp-Int	30-16-1	19-14-0
TOTAL OFFENSE PLAYS-YARDS	58-313	65-445
Fumble Returns-Yards	0-0	1-16
Punt Returns-Yards	3-5	3-23
Kickoff Returns-Yards	4-32	1-1
Interception Returns-Yards	0-0	1-10
Punts (Number-Avg)	5-38.6	6-28.0
Fumbles-Lost	5-3	2-1
Penalties-Yards	9-76	9-51
Possession Time	20:02	25:31
Third-Down Conversions	4 of 12	3 of 11
Fourth-Down Conversions	0 of 2	1 of 2

Davidson Academy

#### USJ

035		Davidson Academy	
Rushing	No. Gain Loss Net TD Lg Avg	Rushing No. Gain Loss Net TE	D Lg Avg
Haynes, Steele	10 73 8 65 1 22 6.5		4 53 10.9
Mayo, Myles	8 34 0 34 1 6 4.2	Quinn, AJ 2 6 0 6 (	0 5 3.0
TEĂM	1 0 5 -5 0 0 -5.0		0 3 3.0
Smith, Andrew	9 28 35 -7 0 16 -0.8	Laird, Cole 2 0 4 -4 (	0 -2.0
Passing	C-A-I Yds TD Long Sack	Passing C-A-I Yds TD L	ong Sack
Smith, Andrew	16-30-1 226 3 61 3	Vetetoe, Jared 14-19-0 182 3	43 5
Receiving	No. Yards TD Long	Receiving No. Yards TD Lor	ng
Tabor, Tyke	6 140 3 61	Rice, Kelvi 6 94 2	43
Haynes, Steele	6 56 0 28	Quinn, AJ 4 47 0 3	33
Seals, Raleigh	2 24 0 17	Orr, Julius 1 28 1 2	28
Coy, Andrew	1 5 0 5	Cruse, Hunter 1 12 0	12
Punting	<u>No. Yds Avg Long In20 TB</u>	Punting No. Yds Avg Long	
Pledger, Ben	5 193 38.6 48 3 0	Vetetoe, Jared 5 168 33.6 43	
		TEAM 1 0 0.0 0	0 0
Punt Returns	No. Yards TD Long	Punt Returns No. Yards TD Lon	
Tabor, Tyke	2 1 0 1	Rice, Kelvi 3 23 0 1	3
Verdung, Blaine	1 4 0 0		
Kiel, Detune			
Kick Returns	No. Yards TD Long	Kick Returns No. Yards TD Lon	<u>10</u>
Haynes, Steele	2 27 0 27	Orr, Julius 1 1 0	I
Pettigrew, B.	1 5 0 5		
Tackles	UA-A Total Sacks TFL	Tackles UA-A Total Sacks	TFL
Haynes, Steele	7-6 10.0 0.0 4.0	Ball, Kendyle 6-4 8.0 1.0	2.0
Antwine, Logan	7-3 8.5 0.0 2.0	Quinn, AJ 3-4 5.0 0.0	0.5
Antwine, Logan	7-5 0.5 0.0 2.0	Quini, AS 5-4 5.0 0.0	0.5
Qtr Time	Scoring Play		V-H
1st 10:09	USJ - Haynes, Steele 11 yd run (Pledge	r. Ben kick). 5-73 1:51	7 - 0
2nd 10:10	DAVIDAC - Swinea, Griffin 5 yd run (La		7 - 6
06:52	USJ - Tabor, Tyke 33 yd pass from Smith, Andrew (Ple		14 - 6
03:44	USJ - Mayo, Myles 6 yd run (Pledger, Be		21 - 6
02:44	DAVIDAC - Swinea, Griffin 38 yd run (S		21 - 12
00:06	DAVIDAC - Orr, Julius 28 yd pass from Vetetoe, Jared		21 - 19
3rd 06:36	DAVIDAC - Swinea, Griffin 8 yd run (Lai		21 - 26
05:14	USJ - Tabor, Tyke 61 yd pass from Smith, Andrew (Hay		29 - 26
03:52	DAVIDAC - Rice, Kelvi 43 yd pass from Vetetoe, Jared		29 - 32
00:58	DAVIDAC - Swinea, Griffin 1 yd run (Lai		29 - 39
4th 10:44	DAVIDAC - Rice, Kelvi 20 yd pass from Vetetoe, Jared		29 - 46
07:37	DAVIDAC - Vetetoe, Jared 5 yd run (Lai		29 - 53
01:30	USJ - Tabor, Tyke 22 yd pass from Smith, Andrew (Mor		35 - 53
2.100		· · · · · · · · · · · · · · · · · · ·	

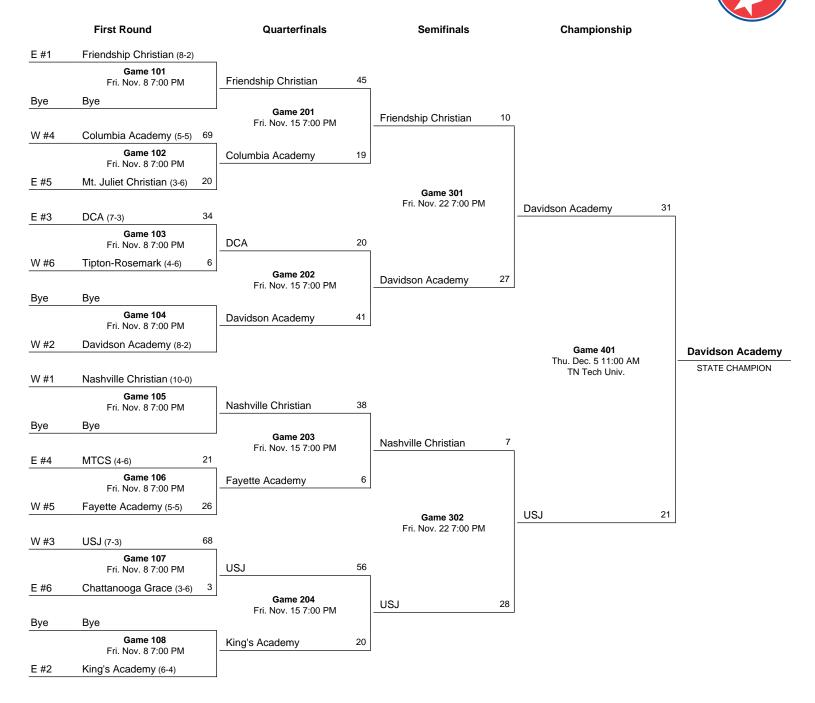
# Quickie Statistics (Final) USJ vs Davidson Academy (Dec 3, 2020 at Cookeville, Tenn.)

	3 、		
		USJ	DAVIDAC
	Score	35	53
	FIRST DOWNS	14	23
	RUSHES-YARDS (NET)	28-87	46-263
	PASSING YDS (NET)	226	182
	Passes Att-Comp-Int	30-16-1	19-14-0
	TOTAL OFFENSE PLAYS-YAR	DS 58-313	65-445
	Fumble Returns-Yards	0-0	1-16
	Punt Returns-Yards	3-5	3-23
	Kickoff Returns-Yards	4-32	1-1
	Interception Returns-Yards	0-0	1-10
	Punts (Number-Avg)	5-38.6	6-28.0
	Fumbles-Lost	5-3	2-1
	Penalties-Yards	9-76	9-51
	Possession Time	21:23	25:19
	Third-Down Conversions	4 of 12	3 of 11
	Fourth-Down Conversions	0 of 2	1 of 2
	Red-Zone Scores-Chances	2-3	5-5
USJ		Davidson Acad	lemy
Rushing	No. Gain Loss Net TD Lg Avg	Rushing	No. Gain Loss Net TD Lg Avg
Haynes, Steele	10 73 8 65 1 22 6.5	Swinea, Griffin	26 288 4 284 4 53 10.9
Mayo, Myles	8 34 0 34 1 6 4.2	Quinn, AJ	2 6 0 6 0 5 3.0
TEAM	1 0 5 -5 0 0 -5.0	Orr, Julius	1 3 0 3 0 3 3.0
Smith, Andrew	9 28 35 -7 0 16 -0.8	Laird, Cole	2 0 4 -4 0 0 -2.0
Passing	C-A-I Yds TD Long Sack	Passing	C-A-I Yds TD Long Sack
Smith, Andrew	16-30-1 226 3 61 3	Vetetoe, Jared	14-19-0 182 3 43 5
Deceiving	No. Yards TD Long	Deceiving	No Varda TD Long
Receiving		<u>Receiving</u> Rice, Kelvi	No. Yards TD Long 6 94 2 43
Tabor, Tyke Haynes, Steele	6 140 3 61 6 56 0 28	Quinn, AJ	6 94 2 43 4 47 0 33
Seals, Raleigh	2 24 0 17	Orr, Julius	1 28 1 28
Coy, Andrew	1 5 0 5	Cruse, Hunter	1 12 0 12
COy, Andrew	1 5 6 5	cruse, nunter	1 12 0 12
Punting	No. Yds Avg Long In20 TB	Punting	No. Yds Avg Long In20 TB
Pledger, Ben	5 193 38.6 48 3 0	Vetetoe, Jared	5 168 33.6 43 1 0
5		TEAM	1 0 0.0 0 0 0
Punt Returns	<u>No. Yards TD Long</u>	Punt Returns	<u>No. Yards TD Long</u>
Tabor, Tyke	2 1 0 1	Rice, Kelvi	3 23 0 13
Verdung, Blaine	1 4 0 0		
Kick Returns	No. Yards TD Long	Kick Returns	No. Yards TD Long
Haynes, Steele	2 27 0 27	Orr, Julius	
Pettigrew, B.	1 5 0 5		
Tackles	UA-A Total Sacks TFL	Tackles	UA-A Total Sacks TFL
Haynes, Steele	7-6 10.0 0.0 4.0	Ball, Kendyle	6-4 8.0 1.0 2.0
Antwine, Logan	7-3 8.5 0.0 2.0	Quinn, AJ	3-4 5.0 0.0 0.5
, antimito, Logan	, 6 6.6 6.6 2.6	canning 7 is	
Qtr Time	Scoring Play		V-H
1st 10:09	USJ - Haynes, Steele 11 yd run (Pledge	r, Ben kick), 5-73 1	
2nd 10:10	DAVIDAC - Swinea, Griffin 5 yd run (Lai		
06:52	USJ - Tabor, Tyke 33 yd pass from Smith, Andrew (Ple	dger, Ben kick), 6-56 3:17	14 - 6
03:44	USJ - Mayo, Myles 6 yd run (Pledger, Be		21 - 6
02:44	DAVIDAC - Swinea, Griffin 38 yd run (S		
00:06	DAVIDAC - Orr, Julius 28 yd pass from Vetetoe, Jared		
3rd 06:36	DAVIDAC - Swinea, Griffin 8 yd run (Lai		

3rd 05:14 USJ - Tabor, Tyke 61 yd pass from Smith, Andrew (Haynes, Steele rush), 3-56 1:13 29 - 26 29 - 32 29 - 39 29 - 46 03:52 DAVIDAC - Rice, Kelvi 43 yd pass from Vetetoe, Jared (Laird, Cole kick blockd), 4-80 1:22 DAVIDAC - Swinea, Griffin 1 yd run (Laird, Cole kick), 5-29 1:38 00:58 10:44 DAVIDAC - Rice, Kelvi 20 yd pass from Vetetoe, Jared (Laird, Cole kick), 3-67 1:16 4th 07:37 29 - 53 DAVIDAC - Vetetoe, Jared 5 yd run (Laird, Cole kick), 4-44 1:07 01:30 USJ - Tabor, Tyke 22 yd pass from Smith, Andrew (Morris, Drew pass failed), 6-44 0:40 35 - 53

# 2019 Division II Class A State Football Playoffs

### November 8 - December 5, 2019



#### Notes:

All times are local time. In the semifinal round the higher seeded team in each bracket shall host. If the two teams are the same seed, in odd-numbered years the top team in each bracket shall be the host team.

### Scoring Summary (Final) USJ vs Davidson Academy (Dec. 5, 2019 at Cookeville, Tenn.)

USJ (10-4) vs. Davidson Academy (11-2)

Date: Dec. 5, 2019 • Site: Cookeville, Tenn. • Stadium: Tucker Stadium Attendance:

Score by Quarters	1	2	3	4	Total
USJ	6	15	0	0	21
Davidson Academy	7	6	6	12	31

Qtr Time	Scoring Play	V-H
1st 11:44	DAVIDAC - Swinea, Griffin 64 yd run (Sweeten, Kyle kick), 1-64 0:16	0 - 7
01:34	USJ - Craig, Carter 41 yd pass from Smith, Cody (Pledger, Ben kick blockd), 8-56 3:47	6 - 7
2nd 05:00	USJ - Carlock, Wesley 50 yd pass from Smith, Cody (Haynes, Steele pass from Pledger, Ben), 6-95 1:17	14 - 7
03:39	DAVIDAC - Swinea, Griffin 36 yd run (Sweeten, Kyle kick blockd), 4-84 1:21	14 - 13
01:58	USJ - Haynes, Steele 1 yd run (Pledger, Ben kick), 2-1 0:41	21 - 13
3rd 05:39	DAVIDAC - Swinea, Griffin 8 yd run (Rawls, Bryce pass intcpt), 8-39 3:48	21 - 19
4th 11:56	DAVIDAC - Rawls, Bryce 5 yd run (Sweeten, Kyle kick failed), 7-80 2:47	21 - 25
03:02	DAVIDAC - Swinea, Griffin 3 yd run (Rawls, Bryce rush failed), 4-93 2:05	21 - 31

Kickoff time: 11:00 AM • End of Game: 1:49 PM • Total elapsed time: 2:49 Officials: Referee: Shane Wortman; Umpire: Alton Coleman; Linesman: Rick Hammond; Line judge: William Jelks; Back judge: Ricky Wade; Field judge: Jessie Ashley; Side judge: Monte Belew; Temperature: 52 deg. • Wind: S 5 mph • Weather: sunny, cool

Game MVP: Davidson Academy's Griffin Swinea

# Team Statistics (Final) USJ vs Davidson Academy (Dec. 5, 2019 at Cookeville, Tenn.)

	USJ	DAVIDAC
FIRST DOWNS	12	18
Rushing	3	11
Passing	9	5
Penalty	0	2
NET YARDS RUSHING	28	330
Rushing Attempts	24	47
Average Per Rush	1.2	7.0
Rushing Touchdowns	1	5
Yards Gained Rushing	55	377
Yards Lost Rushing	27	47
NET YARDS PASSING	242	107
Completions-Attempts-Int	16-27-0	7-9-0
Average Per Attempt	9.0	11.9
Average Per Completion	15.1	15.3
Passing Touchdowns	2	0
TOTAL OFFENSE YARDS	270	437
Total offense plays	51	56
Average Gain Per Play	5.3	7.8
Fumbles: Number-Lost	2-2	4-3
Penalties: Number-Yards	9-90	9-49
PUNTS-YARDS	3-84	2-81
Average Yards Per Punt	28.0	40.5
Net Yards Per Punt	28.0	39.0
Inside 20	1	1
50+ Yards	0	0
Touchbacks	0	0
Fair catch	1	0
KICKOFFS-YARDS	4-178	6-156
Average Yards Per Kickoff	44.5	26.0
Net Yards Per Kickoff	31.8	14.8
Touchbacks	1	0
Fair Catch Yards	0	0
Punt returns: Number-Yards-TD	1-3-0	1-0-0
Average Per Return	3.0	0.0
Kickoff returns: Number-Yds-TD	6-67-0	3-31-0
Average Per Return	11.2	10.3
Interceptions: Number-Yds-TD	0-0-0	0-0-0
Fumble Returns: Number-Yds-TD	2-29-0	0-0-0
Miscellaneous Yards	0	0
Possession Time	21:28	26:32
1st Quarter	6:21	5:39
2nd Quarter	2:45	9:15
3rd Quarter	5:29	6:31
4th Quarter	6:53	5:07
Third-Down Conversions	4 of 11	5 of 10
Fourth-Down Conversions	1 of 3	2 of 2
Red-Zone Scores-Chances	1-3	3-4
Touchdowns	1-3	3-4
Field goals	0-3	0-4
Sacks By: Number-Yards	1-1	3-17
PAT Kicks	1-2	1-3
Field Goals	0-1	0-0
Points off turnovers	7	0

# Individual Statistics (Final) USJ vs Davidson Academy (Dec. 5, 2019 at Cookeville, Tenn.)

### USJ

### Davidson Academy

Wallace, Tyler12Willis, Caleb6Haynes, Steele7Carlock, Wesley2	6       18       1       17       0       9       2.8         1       1       0       1       1       1       1.0         2       2       9       -7       0       2       -3.5         3       0       13       -13       0       0       -4.3	Rushing Swinea, Griffin Rawls, Bryce Rice, Jaiden McAdoo, Jaidyn Orr, Julius <u>TEAM</u> Totals	No. Gain Loss         Net         TD         Lg         Avg           24         296         11         285         4         69         11.9           13         78         1         77         1         16         5.9           2         0         1         -1         0         0         -0.5           1         0         2         -2         0         0         -2.0           3         3         10         -7         0         3         -2.3           4         0         22         -22         0         0         -5.5           47         377         47         330         5         69         7.0
Smith, Cody 15 Smith, Andrew	C-A-IYdsTDLongSack5-26-024725031-1-0-50006-27-02422503	Passing <u>Rawls, Bryce</u> Totals	C-A-IYdsTDLongSack7-9-010703517-9-01070351
ReceivingNoCarlock, WesleyCraig, CarterMcGrath, JosephLong, BrendanWallace, TylerTotals	o.         Yards         TD         Long           8         156         1         50           4         74         1         41           2         9         0         5           1         8         0         8           1         -5         0         0           16         242         2         50	<u>Receiving</u> Quinn, Aj Swinea, Griffin Russell, Canaan <u>Oliphant, P.</u> Totals	No.YardsTDLong34202022101313503519097107035
	YdsAvgLongIn20TB38428.0301038428.03010	<u>Punting</u> <u>Rawls, Bryce</u> Totals	No.YdsAvgLongIn20TB28140.5451028140.54510
	Punt       Kickoff       Intercept         Yds       Lg       No       Yds       Lg       No       Yds       Lg         3       3       0       0       0       0       0       0       0         0       0       2       4       4       0       0       0       0         0       0       1       0       0       0       0       0       0         0       0       1       0       0       0       0       0       0         0       0       1       23       23       0       0       0       0         0       0       1       40       40       0       0       0       0         1       40       40       0       0       0       0       0       0         0       0       1       40       40       0       0       0       0         3       6       67       40       0       0       0       0	Returns Rice, Kelvi <u>Rice, Jaiden</u> Totals	Punt       Kickoff       Intercept         No       Yds       Lg       No       Yds       Lg       No       Yds       Lg         1       0       0       1       14       14       0       0       0         0       0       0       2       17       12       0       0       0         1       0       0       3       31       14       0       0       0
Field goalsOtrPledger, Ben3rd		Field goals	Qtr Time Dist Result
Kickoffs No Pledger, Ben 4	<u>b. Yards Avg TB OB</u> 4 178 44.5 1 0	<u>Kickoffs</u> Rice, Kelvi Laird, Cole	No. YardsAvgTBOB11313.000514328.600
Craig, Carter Haynes, Steele	un Rcv KR PR IR Total -7 156 0 3 0 152 0 74 0 0 0 74 1 0 40 0 0 41 30 -5 0 0 0 25	<u>All-purpose</u> Swinea, Griffin Rawls, Bryce Quinn, Aj Russell, Canaan	RunRcvKRPRIRTotal28521000306770000770420004203500035

FUMBLES: USJ-Morris, Drew 1-1; Smith, Cody 1-1. Davidson Academy-Swinea, Griffin 1-1; Rawls, Bryce 1-1; TEAM 1-0; Rice, Kelvi 1-1.

## Defensive Statistics (Final) USJ vs Davidson Academy (Dec. 5, 2019 at Cookeville, Tenn.)

# USJ	Solo	Ast	Total	Sacks-Yds	TFL-Yds	FF	FR-Yds	Int-Yds	BrUp	Blks	QBH
41 Wallace, Tyler	8	3	9.5	-	2.0-5	1	-	-	-	1	-
64 Verdung, Blaine	6	1	6.5	1.0-1	2.0-2	-	-	-	-	-	1
24 Craig, Carter	5	3	6.5	-	-	-	-	-	-	-	-
4 Willis, Caleb	4	1	4.5	-	-	-	-	-	-	-	-
8 Carlock, Wesley	4	0	4.0	-	-	-	1-15	-	-	-	-
5 Long, Brendan	2	4	4.0	-	1.0-2	-	-	-	-	-	-
22 McGrath, Joseph	3	0	3.0	-	-	-	-	-	-	-	-
1 Tabor, Tyke	2	2	3.0	-	-	-	-	-	-	-	-
50 Jones, Josh	1	4	3.0	-	0.5-0	-	-	-	-	-	-
25 Haynes, Steele	1	2	2.0	-	1.5-8	-	1-14	-	-	-	-
79 Seals, Raleigh	1	0	1.0	-	1.0-2	-	-	-	-	-	1
16 Barnes, Parker	0	0	0.0	-	-	-	1-0	-	-	-	-
Totals	37	20	47.0	1.0-1	8.0-19	1	3-29	0-0	0	1	2
# Davidson Academy	Solo			Sacks-Yds	TFL-Yds	FF		Int-Yds	BrUp	Blks	QBH
33 Rawls, Bryce	6	3	7.5	1.0-5	2.5-11	-	1-0	-	-	-	-
44 Russell, Canaan	4	5	6.5	-	-	-	-	-	-	-	-
32 Ball, Kendyle	5	2	6.0	1.0-7	2.0-9	-	-	-	-	-	2
34 Quinn, Aj	4	2	5.0	1.0-5	2.5-7	1	-	-	-	-	3
17 Rice, Jaiden	4	0	4.0	-	2.0-14	-	-	-	2	1	-
15 Oliphant, P.	2	1	2.5	-	-	-	-	-	1	-	-
52 Litton, Eli	2	0	2.0	-	-	-	-	-	-	-	-
6 Rice, Kelvi	1	1	1.5	-	-	-	-	-	-	-	-
57 Brockman, Jalen	1	1	1.5	-	-	-	-	-	-	-	-
10 Orr, Julius	1	1	1.5	-	-	-	1-0	-	-	-	-
64 Pillow, Chris	0	3	1.5	-	-	-	-	-	-	-	-
26 Laird, Cole	1	0	1.0	-	-	-	-	-	-	-	-
1 Swinea, Griffin	1	0	1.0	-	-	-	-	-	1	-	-
2 Smithson, W.	0	1	0.5	-	-	-	-	-	-	-	-
Totals	32	20	42.0	3.0-17	9.0-41	1	2-0	0-0	4	1	5

### Participation Report (Final) USJ vs Davidson Academy (Dec. 5, 2019 at Cookeville, Tenn.)

USJ: 1-Tabor, Tyke, 4-Willis, Caleb, 5-Long, Brendan, 8-Carlock, Wesley, 12-Smith, Cody, 14-Smith, Andrew, 16-Barnes, Parker, 17-Phipps, Sawyer, 19-Morris, Drew, 22-McGrath, Joseph, 24-Craig, Carter, 25-Haynes, Steele, 27-Pledger, Ben, 41-Wallace, Tyler, 44-Rabun, Maddox, 50-Jones, Josh, 52-New, Jack, 64-Verdung, Blaine, 79-Seals, Raleigh.

Davidson Academy: 1-Swinea, Griffin, 2-Smithson, W., 6-Rice, Kelvi, 8-McAdoo, Jaidyn, 10-Orr, Julius, 14-Sweeten, Kyle, 15-Oliphant, P., 17-Rice, Jaiden, 26-Laird, Cole, 32-Ball, Kendyle, 33-Rawls, Bryce, 34-Quinn, Aj, 44-Russell, Canaan, 52-Litton, Eli, 57-Brockman, Jalen, 64-Pillow, Chris.

# Drive Chart (By Team) (Final) USJ vs Davidson Academy (Dec. 5, 2019 at Cookeville, Tenn.)

			Drive	Started	ł			Drive	Ended		С	onsum	ned
Team	Qtr	Spot	Time	Obta		Spot	Tim		How lost		PI -	Yds	TOP
USJ	1st	U30	11:44	Kick	off	D45	09:		Punt			25	2:34
USJ		U44	05:21	Punt		D00	01:	34	*TOUCHDO\	ΝN	8 -	56	3:47
USJ	2nd	U05	06:17	Punt		D00	05:	00	*TOUCHDO\	ΝN	6 -	95	1:17
USJ		D25	03:39	Kick	off	D24	02:	52	Downs		4 -	1	0:47
USJ		D01	02:39	Fum	ble	D00	01:	58	*TOUCHDO\	ΝN	2 -	1	0:41.
USJ	3rd	U26	12:00	Kick	off	U15	09:	27	Punt		3 -	(11)	2:33
USJ		U47	05:39	Kick	off	D06	02:	43	Missed FG		7 -	47	2:56.
USJ	4th	U21	11:56	Kick	off	U12	09:	55	Punt		3 -	(9)	2:01
USJ		U42	09:55	Fum	ble	D07	05:	07	Downs		12 -		4:48.
USJ		U32	03:02	Kick	off	U32	03:		Fumble		0 -	0	0:00
USJ		U44	02:03	Fum	ble	U43	01:	59	Fumble		1 -	(1)	0:04
		•									•	.,	
				1st	2nd	3rc	k	4th	1st	2no	d		
USJ				Qtr	Qtr	Qtr	ſ	Qtr	Half	Ha	lf	Total	
Time	e of pos	ssessio	n (	06:21	02:45	05:2	29	06:53	3 09:06	12:2	22	21:28	
3rd o	down c	onvers	ions	3-4	0-1	1-3	3	0-3	3-5	1-6	5	4-11	
Aver	age fie	eld posi	tion	U37	D41	U36	5	U35	U50	U30	6	U43	
4th d	down c	onvers	ions	0-0	0-1	0-0	)	1-2	0-1	1-2	2	1-3	
			Drive	Started	k			Drive	Ended		C	onsum	ned
Team	Qtr	Spot	Time	Obta		Spot	Tin		How lost			Yds	TOP
DAVIDA		D36	12:00	Kick	off	U00	11:		*TOUCHDO\	ΝN		64	0:16
DAVIDA		D15	09:10	Punt		D23	05:		Punt		6 -	8	3:49
DAVIDA		D20	01:34	Kicko	off	D50	06:		Punt		11 -		7:17
DAVIDA	2nd	D16	05:00	Kicko	off	U00	03:		*TOUCHDO\	ΝN		84	1:21
DAVIDA		D24	02:52	Dow		D16	02:		Fumble			(8)	0:13
DAVIDA		D41	01:58	Kicko	off	U13	00:		End of half			46	1:58.
DAVIDA		U39	09:27	Punt		U00	05:		*TOUCHDO\			39	3:48.
DAVIDA		D20	02:43		ed FG	U00	11:		*TOUCHDO\	ΝN		80	2:47.
DAVIDA		U42	00:00	Punt		U42	09:		Fumble		0 -		0:00
DAVIDA		D07	05:07	Dow	ns	U00	03:		*TOUCHDO\	ΝN		93	2:05.
DAVIDA		U32	03:02	Fum	ble	U30	02:	03	Fumble		2 -		0:59
DAVIDA													1. 50
		U43	01:59	Fum	ble	D42	00:	00	End of half		3 -	(15)	1:59
		U43	01:59			•						(15)	1:59
				1st	2nd	3rc	k	4th	1st	2nd	d		1:59
	idson	Acade	my	1st Qtr	2nd Qtr	3rc Qtr	k r	4th Qtr	1st Half	Ha	d If	Total	1:59
Time	idson e of pos	<u>Acade</u> ssessio	my n (	1st <u>Otr</u> 05:39	2nd Qtr 09: 15	3rc <u>Qtr</u> 06:3	d r 31	4th <u>Qtr</u> 05:07	1st Half ' 14:54	Ha 11:3	d I <u>f</u> 38	<u>Total</u> 26:32	1:59
Time 3rd o	<u>idson</u> e of pos down c	<u>Acade</u> ssessio onvers	my n ( ions	1st <u>Qtr</u> 05:39 1-2	2nd Qtr 09:15 2-4	3rc <u>Qtr</u> 06: 3 1-2	d r 31 2	4th <u>Qtr</u> 05:07 1-2	1st Half 7 14:54 3-6	Ha 11:3 2-4	d I <u>f</u> 38 4	<u>Total</u> 26:32 5-10	_
Time 3rd o Aver	<u>idson</u> e of pos down c age fie	<u>Acade</u> ssessio	my n ( ions tion	1st <u>Otr</u> 05:39	2nd Qtr 09: 15	3rc <u>Qtr</u> 06:3	d r 31 2 0	4th <u>Qtr</u> 05:07	1st Half ' 14:54	Ha 11:3	d I <u>f</u> 38 4 2	<u>Total</u> 26:32	— —

# Drive Chart (By Quarter) (Final) USJ vs Davidson Academy (Dec. 5, 2019 at Cookeville, Tenn.)

		Drive Started				Drive	Consum	ned	
Team	Qtr	Spot	Time	Obtained	Spot	Time	How lost	PI - Yds	TOP
DAVIDA	1st	D36	12:00	Kickoff	U00	11:44	*TOUCHDOWN	1 - 64	0:16
USJ		U30	11:44	Kickoff	D45	09:10	Punt	6 - 25	2:34
DAVIDA		D15	09:10	Punt	D23	05:21	Punt	6 - 8	3:49
USJ		U44	05:21	Punt	D00	01:34	*TOUCHDOWN	8 - 56	3:47
DAVIDA		D20	01:34	Kickoff	D50	06:17	Punt	11 - 30	7:17
USJ	2nd	U05	06:17	Punt	D00	05:00	*TOUCHDOWN	6 - 95	1:17
DAVIDA		D16	05:00	Kickoff	U00	03:39	*TOUCHDOWN	4 - 84	1:21
USJ		D25	03:39	Kickoff	D24	02:52	Downs	4 - 1	0:47
DAVIDA		D24	02:52	Downs	D16	02:39	Fumble	1 - (8)	0:13
USJ		D01	02:39	Fumble	D00	01:58	*TOUCHDOWN	2 - 1	0:41.
DAVIDA		D41	01:58	Kickoff	U13	00:00	End of half	9 - 46	1:58.
USJ	3rd	U26	12:00	Kickoff	U15	09:27	Punt	3 - (11)	2:33
DAVIDA		U39	09:27	Punt	U00	05:39	*TOUCHDOWN	8 - 39	3:48.
USJ		U47	05:39	Kickoff	D06	02:43	Missed FG	7 - 47	2:56.
DAVIDA		D20	02:43	Missed FG	U00	11:56	*TOUCHDOWN	7 - 80	2:47.
USJ	4th	U21	11:56	Kickoff	U12	09:55	Punt	3 - (9)	2:01
DAVIDA		U42	00:00	Punt	U42	09:55	Fumble	0 - 0	0:00
USJ		U42	09:55	Fumble	D07	05:07	Downs	12 - 51	4:48.
DAVIDA		D07	05:07	Downs	U00	03:02	*TOUCHDOWN	4 - 93	2:05 .
USJ		U32	03:02	Kickoff	U32	03:02	Fumble	0 - 0	0:00
DAVIDA		U32	03:02	Fumble	U30	02:03	Fumble	2 - 2	0:59
USJ		U44	02:03	Fumble	U43	01:59	Fumble	1 - (1)	0:04
DAVIDA		U43	01:59	Fumble	D42	00:00	End of half	3 - (15)	1:59

# Play-by-Play Summary (1st quarter) USJ vs Davidson Academy (Dec. 5, 2019 at Cookeville, Tenn.)

DCA captains: Ouinn, Rawls, Castle, Pillow USJ captains: Taylor, Verdung, Carlock, Smith USJ wins toss and defers, will defend south end zone 1-10 USJ 40 USJ ball on USJ40. Pledger, Ben kickoff 29 yards to the DAVIDAC31, Rice, Jaiden return 5 yards to the	
DAVIDAC36 (Wallace, Tyler). 1-10 Davidac 36 Swinea, Griffin rush for 64 yards to the USJ0, 1ST DOWN DAVIDAC, TOUCHDOWN, clock 11:44. 1-G USJ 03 Sweeten, Kyle kick attempt good.	R1
Davidson Academy 7, USJ 0	
1 play, 64 yards, 0:16	
Laird, Cole kickoff 30 yards to the USJ30, McGrath, Joseph return 0 yards to the USJ30.	
USJ drive start at 11:44. 1-10 USJ 30 PENALTY DAVIDAC offside (Orr, Julius) 5 yards to the USJ35. 1-5 USJ 35 Smith, Cody pass complete to Carlock, Wesley for loss of 5 yards to the USJ30 (Rice, Jaiden).	
<ul> <li>2-10 USJ 30</li> <li>3-9 USJ 31</li> <li>Willis, Caleb rush for 1 yard to the USJ31 (Ball, Kendyle; Pillow, Chris).</li> <li>Smith, Cody pass complete to Craig, Carter for 19 yards to the 50 yardline, 1ST DOWN USJ (Oliphant, P.).</li> </ul>	P1
<ul> <li>1-10 USJ 50 Wallace, Tyler rush for 5 yards to the DAVIDAC45 (Ball, Kendyle; Russell, Canaan).</li> <li>2-5 Davidac 45 Smith, Cody pass incomplete to McGrath, Joseph, QB hurry by Quinn, Aj.</li> </ul>	
<ul> <li>3-5 Davidac 45 Smith, Cody pass incomplete to Craig, Carter.</li> <li>4-5 Davidac 45 Pledger, Ben punt 30 yards to the DAVIDAC15, fair catch by Rice, Kelvi, PENALTY USJ holding declined.</li> </ul>	
6 plays, 25 yards, 2:34	
DAVIDSON ACADEMY drive start at 09:10. 1-10 Davidac 15 Swinea, Griffin rush for loss of 2 yards to the DAVIDAC13 (Seals, Raleigh). 2-12 Davidac 13 Swinea, Griffin rush for 4 yards to the DAVIDAC17 (Craig, Carter).	
3-8 Davidac 17 Rawls, Bryce pass complete to Quinn, Aj for 13 yards to the DAVIDAC30, 1ST DOWN DAVIDAC (Willis, Caleb).	P2
<ul> <li>1-10 Davidac 30 Rice, Jaiden rush for loss of 1 yard to the DAVIDAC29 (Wallace, Tyler; Jones, Josh).</li> <li>2-11 Davidac 29 Orr, Julius rush for loss of 6 yards to the DAVIDAC23 (Haynes, Steele).</li> <li>3-17 Davidac 23 Rawls, Bryce rush for no gain to the DAVIDAC23 (Wallace, Tyler).</li> </ul>	
4-17 Davidac 23 Rawls, Bryce punt 36 yards to the USJ41, Carlock, Wesley return 3 yards to the USJ44 (Oliphant, P.).	
6 plays, 8 yards, 3:49	
USJ drive start at 05:21. 1-10 USJ 44 Willis, Caleb rush for 9 yards to the DAVIDAC47 (Rawls, Bryce).	
2-1 Davidac 47 Willis, Caleb rush for 1 yard to the DAVIDAC46, 1ST DOWN USJ (Russell, Canaan).	R2
1-10 Davidac 46 Smith, Cody pass complete to Long, Brendan for 8 yards to the DAVIDAC38 (Rice, Jaiden), QB hurry by Ball, Kendyle.	
<ul> <li>2-2 Davidac 38 Wallace, Tyler rush for loss of 2 yards to the DAVIDAC40 (Ball, Kendyle).</li> <li>3-4 Davidac 40 Wallace, Tyler rush for 6 yards to the DAVIDAC34, 1ST DOWN USJ (Russell, Canaan; Brockman, Johan)</li> </ul>	R3
Jalen). 1-10 Davidac 34 Willis, Caleb rush for 2 yards to the DAVIDAC32 (Brockman, Jalen).	
2-8 Davidac 32 Carlock, Wesley rush for loss of 9 yards to the DAVIDAC41 (Rice, Jaiden).	
3-17 Davidac 41 Smith, Cody pass complete to Craig, Carter for 41 yards to the DAVIDACO, 1ST DOWN USJ,	P4
TOUCHDOWN, clock 01:34. <u>1-G Davidac 03</u> Pledger, Ben kick attempt failed (blocked) (blocked by Rice, Jaiden).	
Davidson Academy 7, USJ 6	
8 plays, 56 yards, 3:47	
Pledger, Ben kickoff 60 yards to the DAVIDACO, touchback.	
DAVIDSON ACADEMY drive start at 01:34. 1-10 Davidac 20 Swinea, Griffin rush for 7 yards to the DAVIDAC27 (Carlock, Wesley; Haynes, Steele),	
PENALTY DAVIDAC illegal block (Litton, Eli) 10 yards to the DAVIDAC27 (Callock, Wesley, Haynes, Steele),	
1-20 Davidac 10 Rice, Jaiden rush for no gain to the DAVIDAC10 (Tabor, Tyke;Long, Brendan).	
2-20 Davidac 10 Rawls, Bryce pass complete to Swinea, Griffin for 8 yards to the DAVIDAC18 (Tabor,	
Tyke; Willis, Caleb). END OF 1st QUARTER: Davidson Academy 7, USJ 6	
Time 1st Downs Conversions	
Quarter Summary Score Poss R P X T 3rd 4th Rushing Passing Penalties	
USJ606:2122043-40-08-134-6-0-630-0Davidson Academy705:3911021-20-07-592-2-0-212-15	

# Quickie Statistics (1st quarter) USJ vs Davidson Academy (Dec. 5, 2019 at Cookeville, Tenn.)

		USJ	DAVIDAC	
	Score	6	7	
	FIRST DOWNS	4	2	
	RUSHES-YARDS (NET)	8-13	7-59	
	PASSING YDS (NET)	63	21	
	Passes Att-Comp-Int	6-4-0	2-2-0	
	TOTAL OFFENSE PLAYS-YAR		9-80	
	Fumble Returns-Yards	0-0	0-0	
	Punt Returns-Yards	1-3	0-0	
	Kickoff Returns-Yards	1-0	1-5	
	Interception Returns-Yards	0-0	0-0	
	Punts (Number-Avg)	1-30.0	1-36.0	
	Fumbles-Lost	0-0	0-0	
	Penalties-Yards	0-0	2-15	
	Possession Time	06:21	05:39	
	Third-Down Conversions	3 of 4	1 of 2	
	Fourth-Down Conversions	0 of 0	0 of 0	
USJ		Davidson Acad	lemy	
Rushing	No. Gain Loss Net TD Lg Avg	Rushing	No. Gain Loss Net TD	Lg Avg
Willis, Caleb	4 13 0 13 0 9 3.2	Swinea, Griffin	3 68 2 66 1	64 22.0
Wallace, Tyler	3 11 2 9 0 6 3.0	Rawls, Bryce	1 0 0 0 0	0 0.0
Carlock, Wesley	1 0 9 -9 0 0 -9.0	Rice, Jaiden	2 0 1 -1 0	0 -0.5
		Orr, Julius	1 0 6 -6 0	0 -6.0
Passing	CAL Vds TD Long Sack	Passing		ng Sack
Smith, Cody	<u>C-A-I Yds TD Long Sack</u> 4-6-0 63 1 41 0	Rawls, Bryce	<u>C-A-I Yds TD Lo</u> 2-2-0 21 0	13 0
Simili, Obdy		Rawis, Digee		10 0
Receiving	No. Yards TD Long	Receiving	No. Yards TD Long	2
Craig, Carter	2 60 1 41	Quinn, Aj	1 13 0 13	3
Long, Brendan	1 8 0 8	Swinea, Griffin	1 8 0 8	3
Carlock, Wesley	1 -5 0 0			
Dupting	No Vda Ava Long Long TD	Dupting		
<u>Punting</u> Pledger, Ben	No.         Yds         Avg         Long         In20         TB           1         30         30.0         30         1         0	Punting Rawls, Bryce	<u>No. Yds Avg Long</u> 1 36 36.0 36	<u>In20 TB</u> 0 0
Fleugel, Bell	1 30 30.0 30 1 0	Rawis, Di yce	1 30 30.0 30	0 0
Punt Returns	No. Yards TD Long	Punt Returns	No. Yards TD Long	1
Carlock, Wesley	1 3 0 3			<u>,                                     </u>
j				
Kick Returns	No. Yards TD Long	Kick Returns	No. Yards TD Long	1
McGrath, Joseph	1 0 0 0	Rice, Jaiden	1 5 0 5	5
Tackles	UA-A Total Sacks TFL	Tackles	UA-A Total Sacks	TFL
Wallace, Tyler	2-1 2.5 0.0 0.5	Rice, Jaiden	3-0 3.0 0.0	2.0
Willis, Caleb	1-1 1.5 0.0 0.0	Oliphant, P.	2-0 2.0 0.0	0.0
Seals, Raleigh	1-0 1.0 0.0 1.0	Russell, Canaan	1-2 2.0 0.0	0.0
Craig, Carter	1-0 1.0 0.0 0.0	Ball, Kendyle	1-2 2.0 0.0	1.0
<u>Otr</u> Time	Scoring Play			V-H
1st 11:44	DAVIDAC - Swinea, Griffin 64 yd run (S	weeten, Kyle kick).	1-64 0:16	0 - 7
01:34	USJ - Craig, Carter 41 yd pass from Smith, Cody (Plede			6 - 7

# Play-by-Play Summary (2nd quarter) USJ vs Davidson Academy (Dec. 5, 2019 at Cookeville, Tenn.)

	Davidac Davidac		Start of 2nd quarter, clock 12:00. Rawls, Bryce pass complete to Quinn, Aj for 20 yards to the DAVIDAC38, 1ST DOWN DAVIDAC	P3
	Davidac Davidac		(Carlock, Wesley), QB hurry by Seals, Raleigh. PENALTY DAVIDAC substitution infraction (Rice, Jaiden) 5 yards to the DAVIDAC33. Swinea, Griffin rush for 4 yards to the DAVIDAC37 (Willis, Caleb).	
2-11	Davidac Davidac Davidac	37	Swinea, Griffin rush for 1 yard to the DAVIDAC38 (Verdung, Blaine). Rawls, Bryce pass incomplete to McAdoo, Jaidyn, PENALTY USJ roughing passer 15 yards to	X4
	USJ 47 USJ 49		the USJ47, 1ST DOWN DAVIDAC, NO PLAY. McAdoo, Jaidyn rush for loss of 2 yards to the USJ49 (Long, Brendan). Swinea, Griffin rush for 3 yards to the USJ46 (Long, Brendan; Wallace, Tyler).	
	USJ 46 USJ 37		Rawls, Bryce pass complete to Oliphant, P. for 9 yards to the USJ37, 1ST DOWN DAVIDAC (Willis, Caleb). Orr, Julius rush for loss of 4 yards to the USJ41 (Wallace, Tyler; Haynes, Steele).	P5
	USJ 41		Orr, Julius rush for 3 yards to the USJ38 (Tabor, Tyke).	
	USJ 38 USJ 38		Timeout Davidson Academy, clock 07:17. TEAM rush for loss of 7 yards to the USJ45, fumble by TEAM recovered by DAVIDAC Rawls, Bryce at USJ45.	
	USJ 45 Davidac	50	PENALTY DAVIDAC DE (Rawls, Bryce) 5 yards to the 50 yardline. Rawls, Bryce punt 45 yards to the USJ5, downed.	
USJ drive s	start at O	)6:1 <sup>-</sup>	<i>11 plays, 30 yards, 7:17</i> 1.	
1-10 US	J 05	Will	is, Caleb rush for loss of 1 yard to the USJ4 (Quinn, Aj).	
2-11 US	J 04	Sm Kelv	ith, Cody pass complete to Craig, Carter for 13 yards to the USJ17, 1ST DOWN USJ (Rice, vi).	P5
1-10 US		Sm	ith, Cody pass complete to McGrath, Joseph for 4 yards to the USJ21 (Orr, Julius).	
2-6 US	J 21		ith, Cody pass complete to Carlock, Wesley for 19 yards to the USJ40, 1ST DOWN USJ vinea, Griffin).	P6
1-10 US	J 40	•	llace, Tyler rush for 10 yards to the 50 yardline, 1ST DOWN USJ (Rawls, Bryce).	R7
1-10 US	J 50		ith, Cody pass complete to Carlock, Wesley for 50 yards to the DAVIDACO, 1ST DOWN USJ,	P8
1-G Da	vidac 03		JCHDOWN, clock 05:00. dger, Ben pass attempt to Haynes, Steele good.	
			USJ 14, Davidson Academy 7	
		DIO	<i>6 plays, 95 yards, 1:17</i> dger, Ben kickoff 58 yards to the DAVIDAC2, Rice, Kelvi return 14 yards to the	
			/IDAC16 (Craig, Carter; Haynes, Steele).	
			rive start at 05:00.	
1-10 2-3	Davidac Davidac		Swinea, Griffin rush for 7 yards to the DAVIDAC23 (Craig, Carter). Swinea, Griffin rush for 6 yards to the DAVIDAC29, 1ST DOWN DAVIDAC (Verdung, Blaine).	R6
	Davidac		Rawls, Bryce pass complete to Russell, Canaan for 35 yards to the USJ36, 1ST DOWN DAVIDAC	P7
1 10	USJ 36		(Tabor, Tyke). Swinea, Griffin rush for 36 yards to the USJ0, 1ST DOWN DAVIDAC, TOUCHDOWN, clock 03:39.	R8
	USJ 38		Sweeten, Kyle kick attempt failed (blocked) (blocked by Wallace, Tyler).	ко
			USJ 14, Davidson Academy 13	
			<i>4 plays, 84 yards, 1:21</i> Laird, Cole kickoff 25 yards to the USJ35, Haynes, Steele return 40 yards to the	
			DAVIDAC25 (Ball, Kendyle).	
USJ drive s				
1-10 Da 2-10 Da			ith, Cody pass incomplete to Carlock, Wesley (Oliphant, P.). ith, Cody pass complete to Craig, Carter for 1 yard to the DAVIDAC24 (Rice,	
		Kelv	vi;Rawls, Bryce).	
			eout USJ, clock 03:01.	
			ith, Cody pass incomplete to Craig, Carter. ith, Cody pass incomplete to Carlock, Wesley, QB hurry by Quinn, Aj.	
			4 plays, 1 yard, 0:47	
			rive start at 02:52. Swinea, Griffin rush for loss of 2 yards to the DAVIDAC22, fumble forced by Wallace,	
1-10	Davidad	27	Tyler, fumble by Swinea, Griffin recovered by USJ Carlock, Wesley at DAVIDAC16, Carlock,	
			Wesley for 15 yards to the DAVIDAC1 (Litton, Eli).	
USJ drive s	start at O	2:39	<i>1 play, minus 8 yards, 0:13</i> 9, USJ ball on DAVIDAC1.	
1-G Da	vidac 01	Wal	llace, Tyler rush for no gain to the DAVIDAC1 (Oliphant, P.;Pillow, Chris).	
	vidac 01 vidac 03		nes, Steele rush for 1 yard to the DAVIDACO, TOUCHDOWN, clock 01:58. dger, Ben kick attempt good.	
	1000 00		USJ 21, Davidson Academy 13	
			2 plays, 1 yard, 0:41	
			dger, Ben kickoff 31 yards to the DAVIDAC29, Rice, Jaiden return 12 yards to the /IDAC41 (Wallace, Tyler).	
		ЛYd	rive start at 01:58.	
1-10	Davidac	41	Swinea, Griffin rush for 3 yards to the DAVIDAC44 (Verdung, Blaine).	

### Play-by-Play Summary (2nd quarter) USJ vs Davidson Academy (Dec. 5, 2019 at Cookeville, Tenn.)

2-7	Davidac 44	Rawls, Bryce pass complete to Swinea, Griffin for 13 yards to the USJ43, 1ST DOWN DAVIDAC	P9
		(Carlock, Wesley).	
1-10	USJ 43	Swinea, Griffin rush for 7 yards to the USJ36 (Verdung, Blaine).	
2-3	USJ 36	Rawls, Bryce pass incomplete to Rice, Kelvi.	
3-3	USJ 36	Rawls, Bryce pass incomplete to Rice, Jaiden, QB hurry by Verdung, Blaine.	
4-3	USJ 36	PENALTY DAVIDAC false start (Webb, Jerrett) 5 yards to the USJ41.	
4-8	USJ 41	Rawls, Bryce rush for 9 yards to the USJ32, 1ST DOWN DAVIDAC (Craig, Carter).	R10
1-10	USJ 32	Timeout Davidson Academy, clock 00:40.	
1-10	USJ 32	Rawls, Bryce pass complete to Quinn, Aj for 9 yards to the USJ23 (Wallace, Tyler).	
2-1	USJ 23	Rawls, Bryce rush for 16 yards to the USJ7, 1ST DOWN DAVIDAC (Carlock, Wesley).	R11
1-G	USJ 07	Timeout Davidson Academy, clock 00:07.	
1-G	USJ 07	PENALTY DAVIDAC false start 5 yards to the USJ12.	
1-G	USJ 12	Rawls, Bryce sacked for loss of 1 yard to the USJ13 (Verdung, Blaine).	
		End of half, clock 00:00.	
		9 plays, 46 yards, 1:58	
		END OF 2nd OUARTER: US 21 Davidson Academy 13	

END OF 2nd QUARTER: USJ 21, Davidson Academy 13											
		Time		1st D	owns	5	Conve	ersions			
Quarter Summary	Score	Poss	R	Ρ	Х	Т	3rd	4th	Rushing	Passing	Penalties
USJ	15	02:45	1	3	0	4	0-1	0-1	4-10	5-8-0-87	1-15
Davidson Academy	6	09:15	4	4	1	9	2-4	1-1	16-73	5-7-0-86	4-20

#### Quickie Statistics (Halftime) USJ vs Davidson Academy (Dec. 5, 2019 at Cookeville, Tenn.)

	USJ	DAVIDAC
Score	21	13
FIRST DOWNS	8	11
RUSHES-YARDS (NET)	12-23	23-132
PASSING YDS (NET)	150	107
Passes Att-Comp-Int	14-9-0	9-7-0
TOTAL OFFENSE PLAYS-YARDS	26-173	32-239
Fumble Returns-Yards	1-15	0-0
Punt Returns-Yards	1-3	0-0
Kickoff Returns-Yards	2-40	3-31
Interception Returns-Yards	0-0	0-0
Punts (Number-Avg)	1-30.0	2-40.5
Fumbles-Lost	0-0	2-1
Penalties-Yards	1-15	6-35
Possession Time	09:06	14:54
Third-Down Conversions	3 of 5	3 of 6
Fourth-Down Conversions	0 of 1	1 of 1

Davidson Academy

#### USJ

Rushing	No. Gain Loss Net TD Lg Avg	Rushing No. Gain Loss Net TD Lg Avg
Wallace, Tyler	5 21 2 19 0 10 3.8	Swinea, Griffin 12 135 10 125 2 64 10.4
Willis, Caleb	5 13 1 12 0 9 2.4	Rawls, Bryce 4 25 1 24 0 16 6.0
Haynes, Steele	1 1 0 1 1 1 1.0	Rice, Jaiden 2 0 1 -1 0 0 -0.5
Carlock, Wesley	1 0 9 -9 0 0 -9.0	McAdoo, Jaidyn 1 0 2 -2 0 0 -2.0
Dessing		
Passing Smith Cody	<u>C-A-I Yds TD Long Sack</u> 9-14-0 150 2 50 0	PassingC-A-IYdsTDLongSackRawls, Bryce7-9-01070351
Smith, Cody	9-14-0 150 2 50 0	Rawis, Bryce 7-9-0 107 0 35 1
Receiving	No. Yards TD Long	Receiving No. Yards TD Long
Craig, Carter	4 74 1 41	Quinn, Aj 3 42 0 20
Carlock, Wesley	3 64 1 50	Swinea, Griffin 2 21 0 13
Long, Brendan	1 8 0 8	Russell, Canaan 1 35 0 35
McGrath, Joseph	1 4 0 4	Oliphant, P. 1 9 0 9
D. us the s		
Punting	No. Yds Avg Long In20 TB	Punting No. Yds Avg Long In20 TB
Pledger, Ben	1 30 30.0 30 1 0	Rawls, Bryce         2         81         40.5         45         1         0
Punt Returns	No. Yards TD Long	Punt Returns No. Yards TD Long
Carlock, Wesley	1 3 0 3	
Kick Returns	No. Yards TD Long	Kick Returns No. Yards TD Long
Haynes, Steele	<u>1 40 0 40</u>	Rice, Jaiden 2 17 0 12
McGrath, Joseph	1 0 0 0	Rice, Kelvi 1 14 0 14
mooraan, sosopri		
Tackles	UA-A Total Sacks TFL	Tackles UA-A Total Sacks TFL
Wallace, Tyler	5-3 6.5 0.0 2.0	Rice, Jaiden 3-0 3.0 0.0 2.0
Verdung, Blaine	5-0 5.0 1.0 1.0	Ball, Kendyle 2-2 3.0 0.0 1.0
Craig, Carter	3-1 3.5 0.0 0.0	Oliphant, P. 2-1 2.5 0.0 0.0
Willis, Caleb	3-1 3.5 0.0 0.0	Rawls, Bryce 2-1 2.5 0.0 0.0
<u>Qtr Time</u>	Scoring Play	
1st 11:44	DAVIDAC - Swinea, Griffin 64 yd run (S	
01:34	USJ - Craig, Carter 41 yd pass from Smith, Cody (Pled	
2nd 05:00	USJ - Carlock, Wesley 50 yd pass from Smith, Cody (H	
03:39	DAVIDAC - Swinea, Griffin 36 yd run (S	
01.28	USL - Havnes Steele 1 vd run (Pledger	Ben kick) $2 \cdot 1 \cap 41$ $21 \cdot 13$

01:58 USJ - Haynes, Steele 1 yd run (Pledger, Ben kick), 2-1 0:41

21 - 13

### Play-by-Play Summary (3rd quarter) USJ vs Davidson Academy (Dec. 5, 2019 at Cookeville, Tenn.)

2-G USJ 13	Start of 3rd quarter, clock 12:00. DAVIDAC ball on DAVIDAC40. Laird, Cole kickoff 42 yards to the USJ18, Tabor, Tyke return 23 yards to the USJ41 (Ball, Kendyle), PENALTY USJ illegal block 15 yards to the USJ26, 1st and 10, USJ ball on	
	USJ26.	
USJ drive start at 1		
1-10 USJ 26 1-15 USJ 21	PENALTY USJ false start (Taylor, Cade) 5 yards to the USJ21. Smith, Cody pass complete to Carlock, Wesley for 9 yards to the USJ30 (Quinn, Ai).	
2-6 USJ 30	Smith, Cody pass complete to Carlock, Wesley for 6 yards to the USJ36 (Rice, Kelvi),	
2-0 03130	PENALTY USJ ineligible downfield on pass (Jones, Josh) 5 yards to the USJ25, NO PLAY.	
2-11 USJ 25	Smith, Cody sacked for loss of 5 yards to the USJ20 (Rawls, Bryce).	
3-16 USJ 20	Timeout USJ, clock 10:16.	
3-16 USJ 20	Smith, Andrew pass complete to Wallace, Tyler for loss of 5 yards to the USJ15 (Rawls,	
3 10 003 20	Bryce), QB hurry by Ball, Kendyle.	
4-21 USJ 15	Pledger, Ben punt 24 yards to the USJ39, downed.	
121 000 10	<i>3 plays, minus 11 yards, 2:33</i>	
DAVIDSON ACADEN	MY drive start at 09:27.	
1-10 USJ 39	Swinea, Griffin rush for 3 yards to the USJ36 (Jones, Josh).	
2-7 USJ 36	Swinea, Griffin rush for 5 yards to the USJ31 (Wallace, Tyler).	
3-2 USJ 31	Swinea, Griffin rush for 1 yard to the USJ30 (Long, Brendan; Jones, Josh).	
4-1 USJ 30	Rawls, Bryce rush for 10 yards to the USJ20, 1ST DOWN DAVIDAC (Carlock, Wesley).	R12
1-10 USJ 20	Rawls, Bryce rush for 3 yards to the USJ17 (Craig, Carter).	
2-7 USJ 17	PENALTY DAVIDAC false start (Pillow, Chris) 5 yards to the USJ22.	
2-12 USJ 22	PENALTY DAVIDAC false start (Norton, Brown) 5 yards to the USJ27.	
2-17 USJ 27	Rawls, Bryce rush for 16 yards to the USJ11 (Long, Brendan; Craig, Carter).	
3-1 USJ 11	Rawls, Bryce rush for 3 yards to the USJ8, 1ST DOWN DAVIDAC (Willis, Caleb).	R13
1-G USJ 08	Swinea, Griffin rush for 8 yards to the USJ0, TOUCHDOWN, clock 05:39.	
1-G USJ 03	Rawls, Bryce pass attempt failed (intercepted), PENALTY DAVIDAC illegal motion declined.	
	USJ 21, Davidson Academy 19	
	8 plays, 39 yards, 3:48	
	Laird, Cole kickoff 13 yards to the USJ47, Phipps, Sawyer return 0 yards to the USJ47.	
USJ drive start at C		
1-10 USJ 47	Smith, Cody pass incomplete to Long, Brendan.	
2-10 USJ 47	Smith, Cody pass incomplete to Craig, Carter, QB hurry by Quinn, Aj.	DO
3-10 USJ 47	Smith, Cody pass complete to Carlock, Wesley for 44 yards to the DAVIDAC9, 1ST DOWN USJ	P9
1-G Davidac 09	(Rice, Jaiden). Wallace, Tyler rush for no gain to the DAVIDAC9 (Rawls, Bryce;Orr, Julius).	
	Wallace, Tyler rush for 1 yard to the DAVIDAC8 (Russell, Canaan; Pillow, Chris).	
	Carlock, Wesley rush for 2 yards to the DAVIDAC6 (Quinn, Aj; Russell, Canaan).	
	Pledger, Ben field goal attempt from 23 MISSED - wide left, spot at DAVIDAC20, clock	
	02:43.	
	7 plays, 47 yards, 2:56	
DAVIDSON ACADEN	MY drive start at 02:43.	
1-10 Davidac		
2-11 Davidac		R14
1-10 USJ 22	Swinea, Griffin rush for 2 yards to the USJ20 (Long, Brendan).	
2-8 USJ 20	Rawls, Bryce rush for 8 yards to the USJ12, 1ST DOWN DAVIDAC (Craig, Carter).	R15
1-10 USJ 12	Rawls, Bryce rush for no gain to the USJ12 (Wallace, Tyler).	
2-10 USJ 12	Swinea, Griffin rush for 7 yards to the USJ5 (McGrath, Joseph).	
	END OF 3rd QUARTER: USJ 21, Davidson Academy 19	
	Time 1st Downs Conversions	

		Time		1st D	owns	5	Conve	ersions			
Quarter Summary	Score	Poss	R	Р	Х	Т	3rd	4th	Rushing	Passing	Penalties
USJ	0	05:29	0	1	0	1	1-3	0-0	4-(-2)	3-5-0-48	3-25
Davidson Academy	6	06:31	4	0	0	4	1-2	1-1	14-124	0-0-0-0	2-10

## Quickie Statistics (3rd quarter) USJ vs Davidson Academy (Dec. 5, 2019 at Cookeville, Tenn.)

	USJ	DAVIDAC
Score	21	19
FIRST DOWNS	9	15
RUSHES-YARDS (NET)	16-21	37-256
PASSING YDS (NET)	198	107
Passes Att-Comp-Int	19-12-0	9-7-0
TOTAL OFFENSE PLAYS-YARDS	35-219	46-363
Fumble Returns-Yards	1-15	0-0
Punt Returns-Yards	1-3	0-0
Kickoff Returns-Yards	4-63	3-31
Interception Returns-Yards	0-0	0-0
Punts (Number-Avg)	2-27.0	2-40.5
Fumbles-Lost	0-0	2-1
Penalties-Yards	4-40	8-45
Possession Time	14:35	21:25
Third-Down Conversions	4 of 8	4 of 8
Fourth-Down Conversions	0 of 1	2 of 2

Davidson Academy

#### USJ

000		Daviason Academy	
Rushing	No. Gain Loss Net TD Lg Avg	Rushing No. Gain Loss Net 1	TD Lg Avg
Wallace, Tyler	7 22 2 20 0 10 2.9	Swinea, Griffin 20 220 11 209	3 64 10.4
Willis, Caleb	5 13 1 12 0 9 2.4	Rawls, Bryce 10 65 1 64	0 16 6.4
Haynes, Steele	1 1 0 1 1 1 1.0	Rice, Jaiden 2 0 1 -1	0 0 -0.5
Smith, Cody	1 0 5 -5 0 0 -5.0	McAdoo, Jaidyn 1 0 2 -2	0 0 -2.0
5		,	
Passing	C-A-I Yds TD Long Sack	Passing C-A-I Yds TD	Long Sack
Smith, Cody	11-18-0 203 2 50 1	Rawls, Bryce 7-9-0 107 0	35 1
Smith, Andrew	1-1-0 -5 0 0 0	·	
Receiving	<u>No. Yards TD Long</u>	Receiving No. Yards TD Lo	ong
Carlock, Wesley	5 117 1 50	Quinn, Aj 3 42 0	20
Craig, Carter	4 74 1 41	Swinea, Griffin 2 21 0	13
Long, Brendan	1 8 0 8	Russell, Canaan 1 35 0	35
McGrath, Joseph	1 4 0 4	Oliphant, P. 1 9 0	9
Punting	No. Yds Avg Long In20 TB	Punting No. Yds Avg Long	g In20 TB
Pledger, Ben	2 54 27.0 30 1 0	Rawls, Bryce 2 81 40.5 4	5 1 0
Punt Returns	No. Yards TD Long	Punt Returns No. Yards TD Lo	ong
Carlock, Wesley	1 3 0 3		
Kick Returns	<u>No. Yards TD Long</u>		ong
Haynes, Steele	1 40 0 40	Rice, Jaiden 2 17 0	12
Tabor, Tyke	1 23 0 23	Rice, Kelvi 1 14 0	14
Tackles	UA-A Total Sacks TFL	Tackles UA-A Total Sacks	
Wallace, Tyler	7-3 8.5 0.0 2.0	Rawls, Bryce 4-2 5.0 1.0	2.0
Verdung, Blaine	6-0 6.0 1.0 2.0	Rice, Jaiden 4-0 4.0 0.0	2.0
Craig, Carter	5-2 6.0 0.0 0.0	Ball, Kendyle 3-2 4.0 0.0	
Willis, Caleb	4-1 4.5 0.0 0.0	Russell, Canaan 1-4 3.0 0.0	0.0
<u>Qtr Time</u>	Scoring Play		V-H
1st 11:44	DAVIDAC - Swinea, Griffin 64 yd run (S		0 - 7
01:34	USJ - Craig, Carter 41 yd pass from Smith, Cody (Plede		6 - 7
2nd 05:00	USJ - Carlock, Wesley 50 yd pass from Smith, Cody (H		14 - 7
03:39	DAVIDAC - Swinea, Griffin 36 yd run (S		14 - 13
01:58	USJ - Haynes, Steele 1 yd run (Pledger,		21 - 13
3rd 05:39	DAVIDAC - Swinea, Griffin 8 yd run (Ra	wls, Bryce pass intcpt), 8-39 3:48	21 - 19

### Play-by-Play Summary (4th quarter) USJ vs Davidson Academy (Dec. 5, 2019 at Cookeville, Tenn.)

3-3 USJ 05 3-3 USJ 05	Start of 4th quarter, clock 12:00. Rawls, Bryce rush for 5 yards to the USJ0, 1ST DOWN DAVIDAC, TOUCHDOWN, clock 11:56.	R16
1-G USJ 03	Sweeten, Kyle kick attempt failed.	
	Davidson Academy 25, USJ 21	
	<i>7 plays, 80 yards, 2:47</i> Laird, Cole kickoff 33 yards to the USJ27, McGrath, Joseph return 4 yards to the USJ31 (Laird, Cole), PENALTY USJ illegal block (Coy, Andrew) 10 yards to the USJ21, 1st and 10, USJ ball on USJ21.	
USJ drive start at 1		
1-10 USJ 21	Wallace, Tyler rush for 1 yard to the USJ22 (Ball, Kendyle).	
2-9 USJ 22	Wallace, Tyler rush for 2 yards to the USJ24 (Rawls, Bryce).	
3-7 USJ 24 4-14 USJ 17	Smith, Cody sacked for loss of 7 yards to the USJ17 (Ball, Kendyle). PENALTY USJ false start (Stamper, Nick) 5 yards to the USJ12.	
4-19 USJ 12	Pledger, Ben punt 30 yards to the USJ42, Rice, Kelvi return 0 yards to the USJ42, fumble	
	by Rice, Kelvi recovered by USJ Barnes, Parker at USJ42.	
	3 plays, minus 9 yards, 2:01	
USJ drive start at C		
1-10 USJ 42 2-5 USJ 47	Willis, Caleb rush for 5 yards to the USJ47 (Rawls, Bryce). Timeout USJ, clock 09:19.	
2-5 USJ 47	Smith, Cody pass complete to Carlock, Wesley for 17 yards to the DAVIDAC36, 1ST DOWN USJ	P10
	(Smithson, W.; Russell, Canaan).	
1-10 Davidac 36		
2-5 Davidac 31	Smith, Cody pass complete to Carlock, Wesley for 1 yard to the DAVIDAC30 (Rice, Jaiden), PENALTY USJ IB off-setting, PENALTY DAVIDAC face mask off-setting, NO PLAY.	
2-5 Davidac 31	Smith, Cody pass incomplete to Long, Brendan (Rice, Jaiden), QB hurry by Quinn, Aj,	
	PENALTY USJ ineligible downfield on pass (Seals, Raleigh) 5 yards to the DAVIDAC36, NO	
	PLAY.	
2-10 Davidac 36 3-7 Davidac 33		
4-7 Davidac 33		
	Smith, Cody pass complete to Carlock, Wesley for 8 yards to the DAVIDAC25, 1ST DOWN USJ	P11
	(Quinn, Aj).	
1-10 Davidac 25		010
2-4 Davidac 19	Smith, Cody pass complete to Carlock, Wesley for 14 yards to the DAVIDAC5, 1ST DOWN USJ (Russell, Canaan).	P12
1-G Davidac 05		
	Wallace, Tyler rush for loss of 2 yards to the DAVIDAC7 (Rawls, Bryce; Quinn, Aj).	
	Smith, Cody pass incomplete to Craig, Carter (Swinea, Griffin).	
	Timeout Davidson Academy, clock 05:11. Smith, Cody pass incomplete to Carlock, Wesley (Rice, Jaiden).	
	12 plays, 51 yards, 4:48	
DAVIDSON ACADEM	MY drive start at 05:07.	
	507 Swinea, Griffin rush for 2 yards to the DAVIDAC9 (Craig, Carter; Jones, Josh).	
	PENALTY DAVIDAC false start (Brockman, Jalen) 4 yards to the DAVIDAC5.	
3-4 Davidac	<ul> <li>Rawls, Bryce rush for 8 yards to the DAVIDAC13 (Wallace, Tyler).</li> <li>Rawls, Bryce pass incomplete to Quinn, Aj, PENALTY USJ personal foul (Seals, Raleigh) 15</li> </ul>	X17
e i Danade	yards to the DAVIDAC28, 1ST DOWN DAVIDAC, NO PLAY.	
1-10 Davidac		R18
1-G USJ 03	Swinea, Griffin rush for 3 yards to the USJ0, TOUCHDOWN, clock 03:02.	
1-G USJ 03	Rawls, Bryce rush attempt failed. Davidson Academy 31, USJ 21	
1-G Davidac		
1-G Davidac	PENALTY USJ personal foul (Verdung, Blaine) 15 yards to the USJ45.	
1-G USJ 45	Timeout Davidson Academy, clock 03:02.	
	<i>4 plays, 93 yards, 2:05</i> Rice, Kelvi kickoff 13 yards to the USJ32, Morris, Drew return 0 yards to the USJ32,	
	fumble by Morris, Drew recovered by DAVIDAC Orr, Julius at USJ32.	
DAVIDSON ACADEM	MY drive start at 03:02.	
1-10 USJ 32	Swinea, Griffin rush for 2 yards to the USJ30 (Verdung, Blaine; Jones, Josh).	
2-8 USJ 30	Rawls, Bryce rush for 1 yard to the USJ29, fumble by Rawls, Bryce recovered by USJ	
	Haynes, Steele at USJ30, Haynes, Steele for 14 yards to the USJ44 (Litton, Eli). 2 plays, 2 yards, 0:59	
USJ drive start at C	)2:03, USJ ball on USJ44.	
1-10 USJ 44	Smith, Cody sacked for loss of 5 yards to the USJ39 (Quinn, Aj), fumble by Smith, Cody	
	recovered by DAVIDAC Rawls, Bryce at USJ43.	
	<i>1 play, minus 1 yard, 0:04</i> MY drive start at 01:59.	
1-10 USJ 43	TEAM rush for loss of 5 yards to the USJ48.	
2-15 USJ 48	TEAM rush for loss of 5 yards to the DAVIDAC47.	

### Play-by-Play Summary (4th quarter) USJ vs Davidson Academy (Dec. 5, 2019 at Cookeville, Tenn.)

3-20 Davidac 47 TEAM rush for loss of 5 yards to the DAVIDAC42.

End of	game,	clock	00:00.

		FINAL	SCC					<i>ards, 1::</i> lemy 31	<i>59</i> I, USJ 21		
Quarter Summary	Score	Time Poss	R	1st D P	owns X	; Т	Conve 3rd	rsions 4th	Rushing	Passing	Penalties
USJ	0	06:53	0	3	0	3	0-3	1-2	8-7	4-8-0-44	5-50
Davidson Academy	12	05:07	2	0	1	3	1-2	0-0	10-74	0-0-0-0	1-4

## Quickie Statistics (4th quarter) USJ vs Davidson Academy (Dec. 5, 2019 at Cookeville, Tenn.)

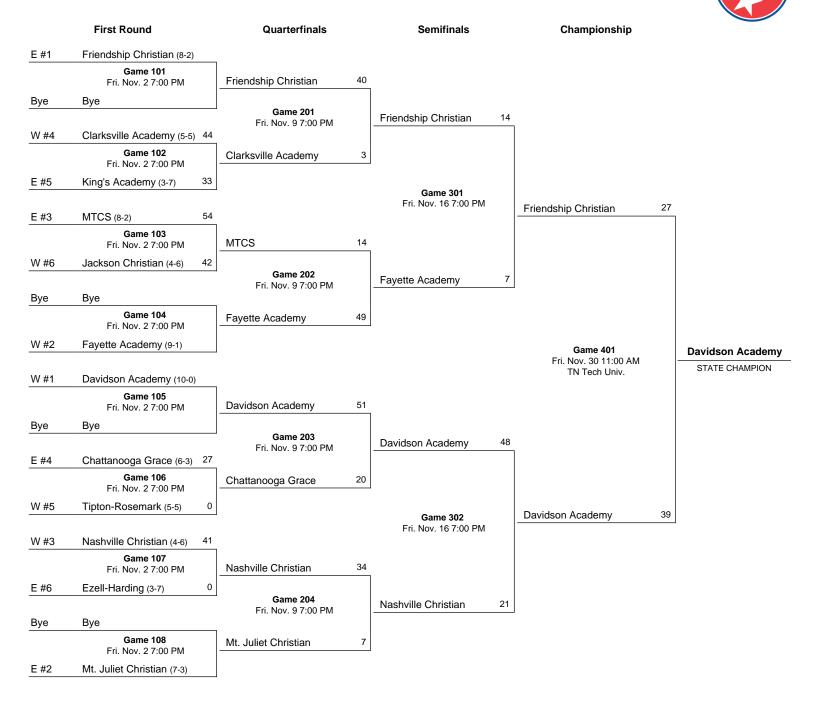
	USJ	DAVIDAC
Score	21	31
FIRST DOWNS	12	18
RUSHES-YARDS (NET)	24-28	47-330
PASSING YDS (NET)	242	107
Passes Att-Comp-Int	27-16-0	9-7-0
TOTAL OFFENSE PLAYS-YARDS	51-270	56-437
Fumble Returns-Yards	2-29	0-0
Punt Returns-Yards	1-3	1-0
Kickoff Returns-Yards	6-67	3-31
Interception Returns-Yards	0-0	0-0
Punts (Number-Avg)	3-28.0	2-40.5
Fumbles-Lost	2-2	4-3
Penalties-Yards	9-90	9-49
Possession Time	21:28	26:32
Third-Down Conversions	4 of 11	5 of 10
Fourth-Down Conversions	1 of 3	2 of 2

Davidson Academy

#### USJ

000		Daviason Academy	
Rushing	No. Gain Loss Net TD Lg Avg	Rushing No. Gain Loss	Net TD Lg Avg
Wallace, Tyler	12 34 4 30 0 10 2.5	Swinea, Griffin 24 296 11	285 4 69 11.9
Willis, Caleb	6 18 1 17 0 9 2.8	Rawls, Bryce 13 78 1	77 1 16 5.9
Haynes, Steele	1 1 0 1 1 1 1.0	Rice, Jaiden 2 0 1	-1 0 0 -0.5
Carlock, Wesley	2 2 9 -7 0 2 -3.5	McAdoo, Jaidyn 1 0 2	
ourious, westey			2 0 0 2.0
Passing	C-A-I Yds TD Long Sack	Passing C-A-I Yo	ds TD Long Sack
Smith, Cody	15-26-0 247 2 50 3		07 0 35 1
Smith, Andrew	1-1-0 -5 0 0 0		57 6 35 1
Smith, Andrew	1-1-0 -3 0 0 0		
Receiving	No. Yards TD Long	Receiving No. Yards	TD Long
Carlock, Wesley	8 156 1 50	Quinn, Aj 3 42	0 20
Craig, Carter	4 74 1 41	Swinea, Griffin 2 21	0 13
McGrath, Joseph		Russell, Canaan 1 35 Oliphant, P. 1 9	
Long, Brendan	1 8 0 8	Oliphant, P. 1 9	0 9
Dunting	No Vda Ava Long In20 TR	Dupting No Vdc A	a long looo TD
<u>Punting</u> Pledger, Ben	No.         Yds         Avg         Long         In20         TB           3         84         28.0         30         1         0	PuntingNo.YdsAvRawls, Bryce28140	<u>/g Long In20 TB</u> 5 45 1 0
Pleugel, bell	5 64 26.0 50 I U	Rawis, bijute 2 of 40	.5 45 1 0
Punt Returns	No. Yards TD Long	Punt Returns No. Yards	TD Long
Carlock, Wesley	<u>1 3 0 3</u>	Rice, Kelvi 1 0	
Callock, wesley	1 5 0 5	RICE, REIVI I U	0 0
Kick Returns	No. Yards TD Long	Kick Returns No. Yards	TD Long
McGrath, Joseph	2 4 0 4	Rice, Jaiden 2 17	0 12
Phipps, Sawyer	1 0 0 0	Rice, Kelvi 1 14	0 14
Thipps, Sawyer			0 14
Tackles	UA-A Total Sacks TFL	Tackles UA-A Total	Sacks TFL
Wallace, Tyler	8-3 9.5 0.0 2.0	Rawls, Bryce 6-3 7.5	1.0 2.5
Verdung, Blaine	6-1 6.5 1.0 2.0	Russell, Canaan 4-5 6.5	0.0 0.0
Craig, Carter	5-3 6.5 0.0 0.0	Ball, Kendyle 5-2 6.0	1.0 2.0
Willis, Caleb	4-1 4.5 0.0 0.0	Quinn, Aj 4-2 5.0	1.0 2.5
Qtr Time	Scoring Play		V-H
1st 11:44	DAVIDAC - Swinea, Griffin 64 yd run (S	weeten, Kyle kick), 1-64 0:16	0 - 7
01:34	USJ - Craig, Carter 41 yd pass from Smith, Cody (Pled		6 - 7
2nd 05:00	USJ - Carlock, Wesley 50 yd pass from Smith, Cody (H		14 - 7
03:39	DAVIDAC - Swinea, Griffin 36 yd run (S		14 - 13
01:58	USJ - Haynes, Steele 1 yd run (Pledger,		21 - 13
3rd 05:39	DAVIDAC - Swinea, Griffin 8 yd run (Ra		21 - 19
4th 11:56	DAVIDAC - Rawls, Bryce 5 yd run (Swe		21 - 25
03:02	DAVIDAC - Swinea, Griffin 3 yd run (Ra		21 - 23
03.02	DAVIDAG - SWITEA, GHITHITS YUTUH (Ka	wis, Dryce rush falled), $4-75$ 2.05	21 - 31

#### November 2 - November 30, 2018



#### Notes:

All times are local time. In the semifinal round the higher seeded team in each bracket shall host. If the two teams are the same seed, in even-numbered years the bottom team in each bracket shall be the host team.

#### Scoring Summary (Final) 2018 TSSAA Blue Cross Bowl Friendship Christian vs Davidson Academy (Nov 30, 2018 at Cookeville, Tenn.)

Friendship Christian (10-3) vs. Davidson Academy (13-0) Date: Nov 30, 2018 • Site: Cookeville, Tenn. • Stadium: Tucker Stadium Attendance:

Score by Quarters	1	2	3	4	Total
Friendship Christian	0	14	7	6	27
Davidson Academy	0	13	19	7	39

<u>Qtr Time Scoring Play</u>	V-H
2nd 07:18 FCS - Holcombe, Cade 80 yd pass from Seagraves, J. (Kane, Neill kick), 1-80 0:14	7 - 0
04:31 DAVIDAC - Hewitt, Da'joun 5 yd run (Brooks, Lauren kick failed), 7-67 2:47	7 - 6
O2: 28 DAVIDAC - Swann, Wilson 5 yd pass from Norton, Stone (Brooks, Lauren kick), 5-23 2:03	7 - 13
00:25 FCS - Seagraves, J. 14 yd run (Kane, Neill kick), 6-50 2:03	14 - 13
3rd O9:57 DAVIDAC - Vetetoe, Jared 38 yd pass from Norton, Stone (Hewitt, Da'joun rush failed), 5-63 2:03	14 - 19
07:11 FCS - Seagraves, J. 4 yd run (Kane, Neill kick), 5-60 2:41	21 - 19
O2: 49 DAVIDAC - Rice, Jaiden 33 yd pass from Norton, Stone (Brooks, Lauren kick), 10-70 4:22	21 - 26
01:16 DAVIDAC - Hewitt, Da'joun 2 yd run (Brooks, Lauren kick failed), 4-44 0:45	21 - 32
4th O6: 31 DAVIDAC - Rice, Jaiden 93 yd pass from Norton, Stone (Brooks, Lauren kick), 1-93 0:17	21 - 39
O2: 49 FCS - Eskew, Jackson 24 yd pass from Reece, Braden (Kane, Neill kick failed), 12-64 3:42	27 - 39

Kickoff time: 11:07 am • End of Game: 1:58 PM • Total elapsed time: 2:51 Officials: Referee: Mich.Hollowell; Umpire: Eric Bradford; Linesman: Maverick Mosley; Line judge: Bronson Reaves; Back judge: James Davis; Field judge: James Wiseman; Side judge: Mike Northcutt; Center judge: Pack/Pack C/P; Temperature: 59 • Wind: 5-10SW • Weather: Warm with Showers Davidson Academy's Stone Norton was named MVP.

### Team Statistics (Final) 2018 TSSAA Blue Cross Bowl Friendship Christian vs Davidson Academy (Nov 30, 2018 at Cookeville, Tenn.)

FI RST DOWNS         11         12           Rushing         4         9           Passing         5         12           Penalty         2         1           NET YARDS RUSHI NG         92         167           Rushing Attempts         30         36           Average Per Rush         3.1         4.6           Rushing Touchdowns         2         2           Yards Gained Rushing         116         195           Yards Lost Rushing         24         28           NET YARDS PASSI NG         222         377           Completions-Attempts-Int         7-19-1         19-30-1           Average Per Completion         31.7         19.8           Passing Touchdowns         2         4           TOTAL OFFENSE YARDS         314         544           Total offense plays         49         66           Average Gain Per Play         6.4         8.2           Fumbles: Number-Lost         3-2         1-0           Penaltities: Number-Yards         10-73         12-103           Inside 20         1         0         0           S0 + Yards         0         0         1           Pair		FCS	DAVIDAC
Passing         5         12           Penalty         2         1           NET YARDS RUSHI NG         92         167           Rushing Attempts         30         36           Average Per Rush         3.1         4.6           Rushing Touchdowns         2         2           Yards Gained Rushing         116         195           Yards Lost Rushing         24         28           NET YARDS PASSI NG         222         377           Completions-Attempts-Int         7-19-1         19-30-1           Average Per Completion         31.7         19.8           Passing Touchdowns         2         4           TOTAL OFFENSE YARDS         314         544           Total offense plays         49         66           Average Gain Per Play         6.4         8.2           Fumbles: Number-Lost         3-2         1-0           Penalties: Number-Vards         10-73         12-103           PUNTS-YARDS         4-164         3-102           Average Yards Per Punt         41.0         34.0           Net Yards Per Punt         40.5         27.3           Inside 20         1         0         0 <t< td=""><td>FIRST DOWNS</td><td></td><td></td></t<>	FIRST DOWNS		
Passing         5         12           Penalty         2         1           NET YARDS RUSHI NG         92         167           Rushing Attempts         30         36           Average Per Rush         3.1         4.6           Rushing Touchdowns         2         2           Yards Gained Rushing         116         195           Yards Lost Rushing         24         28           NET YARDS PASSI NG         222         377           Completions-Attempts-Int         7-19-1         19-30-1           Average Per Completion         31.7         19.8           Passing Touchdowns         2         4           TOTAL OFFENSE YARDS         314         544           Total offense plays         49         66           Average Gain Per Play         6.4         8.2           Fumbles: Number-Lost         3-2         1-0           Penalties: Number-Vards         10-73         12-103           PUNTS-YARDS         4-164         3-102           Average Yards Per Punt         41.0         34.0           Met Yards Per Punt         40.5         27.3           Inside 20         1         0         0 <t< td=""><td></td><td>4</td><td></td></t<>		4	
NET YARDS RUSHING         92         167           Rushing Attempts         30         36           Average Per Rush         3.1         4.6           Rushing Touchdowns         2         2           Yards Gained Rushing         116         195           Yards Lost Rushing         24         28           NET YARDS PASSING         222         377           Completions-Attempts-Int         7-19-1         19-30-1           Average Per Attempt         11.7         12.6           Average Per Completion         31.7         19.8           Passing Touchdowns         2         4           TOTAL OFFENSE YARDS         314         544           Total offense plays         49         66           Average Gain Per Play         6.4         8.2           Fumbles: Number-Lost         3-2         1-0           Penalties: Number-Yards         10-73         12-103           PUNTS-YARDS         4-164         3-102           Average Yards Per Punt         40.5         27.3           Inside 20         1         0         0           Touchbacks         0         10         10           Fair catch         0 <t< td=""><td></td><td>5</td><td>12</td></t<>		5	12
Rushing Attempts         30         36           Average Per Rush         3.1         4.6           Rushing Touchdowns         2         2           Yards Gained Rushing         116         195           Yards Lost Rushing         24         28           NET YARDS PASSI NG         222         377           Completions-Attempts-Int         7-19-1         19-30-1           Average Per Attempt         11.7         12.6           Average Per Completion         31.7         19.8           Passing Touchdowns         2         4           TOTAL OFFENSE YARDS         314         544           Total offense plays         49         66           Average Gain Per Play         6.4         8.2           Fumbles: Number-Lost         3-2         1-0           Penalties: Number-Yards         10-73         12-103           PUNTS-VARDS         4-164         3-102           Average Yards Per Punt         40.5         27.3           Inside 20         1         0         0           Touchbacks         0         19         0           Average Yards Per Kickoff         34.2         33.7           Net Yards Per Kickoff	Penalty	2	1
Average Per Rush         3.1         4.6           Rushing Touchdowns         2         2           Yards Gained Rushing         116         195           Yards Lost Rushing         24         28           NET YARDS PASSI NG         222         377           Completions-Attempts-Int         7-19-1         19-30-1           Average Per Completion         31.7         19.8           Passing Touchdowns         2         4           TOTAL OFFENSE YARDS         314         544           Total offense plays         49         66           Average Gain Per Play         6.4         8.2           Fumbles: Number-Lost         3-2         1-0           Penalties: Number-Vards         10-73         12-103           PUNTS-YARDS         4-164         3-102           Average Yards Per Punt         40.5         27.3           Inside 20         1         0         0           Touchbacks         0         1         1           Raverage Yards Per Kickoff         34.2         33.7           Net Yards Per Kickoff         34.2         33.7           Net Yards Per Kickoff         34.2         34.4           Touchbacks	NET YARDS RUSHING	92	167
Rushing Touchdowns         2         2           Yards Gained Rushing         116         195           Yards Lost Rushing         24         28           NET YARDS PASSI NG         222         377           Completions-Attempts-Int         7-19-1         19-30-1           Average Per Attempt         11.7         12.6           Average Per Completion         31.7         19.8           Passing Touchdowns         2         4           TOTAL OFFENSE YARDS         314         544           Total offense plays         49         66           Average Gain Per Play         6.4         8.2           Fumbles: Number-Lost         3-2         1-0           Penatlies: Number-Yards         10-73         12-103           PUNTS-YARDS         4-164         3-102           Average Yards Per Punt         41.0         34.0           Net Yards Per Punt         40.5         27.3           Inside 20         1         0         0           Touchbacks         0         11         7-236           Average Yards Per Kickoff         34.2         33.7           Net Yards Per Kickoff         26.8         24.4           Touchbacks	Rushing Attempts	30	36
Yards Gained Rushing       116       195         Yards Lost Rushing       24       28         NET YARDS PASSI NG       222       377         Completions-Attempts-Int       7-19-1       19-30-1         Average Per Attempt       11.7       12.6         Average Per Completion       31.7       19.8         Passing Touchdowns       2       4         TOTAL OFFENSE YARDS       314       544         Total offense plays       49       66         Average Gain Per Play       6.4       8.2         Fumbles: Number-Lost       3-2       1-0         Penalties: Number-Yards       10-73       12-103         PUNTS-YARDS       4-164       3-102         Average Yards Per Punt       40.5       27.3         Inside 20       1       0       50+         So+ Yards       0       0       1         Fair catch       0       0       0         Average Yards Per Kickoff       26.8       24.4         Touchbacks       0       0       0         Patr Ards Per Kickoff       26.8       24.44       10         Touchbacks       0       0       0       0	Average Per Rush		4.6
Yards Lost Rushing         24         28           NET YARDS PASSI NG         222         377           Completions-Attempts-Int         7-19-1         19-30-1           Average Per Completion         31.7         19.8           Passing Touchdowns         2         4           TOTAL OFFENSE YARDS         314         544           Total offense plays         49         66           Average Gain Per Play         6.4         8.2           Fumbles: Number-Lost         3-2         1-0           Penalties: Number-Yards         10-73         12-103           PUNTS-YARDS         4-164         3-102           Average Yards Per Punt         41.0         34.0           Net Yards Per Punt         40.5         27.3           Inside 20         1         0         0           Touchbacks         0         1         0           S0+ Yards         0         0         0           Fair catch         0         0         0           KICKOFFS-YARDS         4-137         7-236           Average Yards Per Kickoff         34.2         33.7           Net Yards Per Kickoff         26.8         24.4           Touchbacks			
NET YARDS PASSING         222         377           Completions-Attempts-Int         7-19-1         19-30-1           Average Per Attempt         11.7         12.6           Average Per Completion         31.7         19.8           Passing Touchdowns         2         4           TOTAL OFFENSE YARDS         314         544           Total offense plays         49         6.6           Average Gain Per Play         6.4         8.2           Fumbles: Number-Lost         3-2         1-0           Penalties: Number-Yards         10-73         12-103           PUNTS-YARDS         4-164         3-102           Average Yards Per Punt         40.5         27.3           Inside 20         1         0           50+ Yards         0         1           Fair catch         0         0           KICKOFFS-YARDS         4-137         7-236           Average Yards Per Kickoff         34.2         33.7           Net Yards Per Kickoff         34.2         33.7           Net Yards Per Kickoff         26.8         24.4           Touchbacks         0         0           Punt returns: Number-Yards-TD         0-00         1-2-0 <td></td> <td></td> <td></td>			
Completions-Attempts-Int         7-19-1         19-30-1           Average Per Attempt         11.7         12.6           Average Per Completion         31.7         19.8           Passing Touchdowns         2         4           TOTAL OFFENSE YARDS         314         544           Total offense plays         49         66           Average Gain Per Play         6.4         8.2           Fumbles: Number-Lost         3-2         1-0           Penalties: Number-Yards         10-73         12-103           PuNTS-YARDS         4-164         3-102           Average Yards Per Punt         41.0         34.0           Net Yards Per Punt         40.5         27.3           Inside 20         1         0         0           Touchbacks         0         1         1           Fair catch         0         0         1           Fair catch         0         0         1           Touchbacks         0         0         0           Fair catch Yards         0         0         0           Fair catch Yards         0         0         0           Fair catch Yards         0         0         0			
Average Per Attempt       11.7       12.6         Average Per Completion       31.7       19.8         Passing Touchdowns       2       4         TOTAL OFFENSE YARDS       314       544         Total offense plays       49       66         Average Gain Per Play       6.4       8.2         Fumbles: Number-Lost       3-2       1-0         Penalties: Number-Yards       10-73       12-103         PUNTS-YARDS       4-164       3-102         Average Yards Per Punt       41.0       34.0         Net Yards Per Punt       40.5       27.3         Inside 20       1       0       50+         Sof+ Yards       0       0       1         Fair catch       0       0       0         KICKOFFS-YARDS       4-137       7-236         Average Yards Per Kickoff       34.2       33.7         Net Yards Per Kickoff       34.2       33.7         Net Yards Per Kickoff       34.2       3.7         Net Yards Per Kickoff       34.2       3.7         Net Yards Per Return       0.0       0         Punt returns: Number-Yards-TD       0-0-0       1-2-0         Average Per Return			
Average Per Completion         31.7         19.8           Passing Touchdowns         2         4           TOTAL OFFENSE YARDS         314         544           Total offense plays         49         66           Average Gain Per Play         6.4         8.2           Fumbles: Number-Lost         3-2         1-0           Penalties: Number-Yards         10-73         12-103           PUNTS-YARDS         4-164         3-102           Average Yards Per Punt         40.5         27.3           Inside 20         1         0           50+ Yards         0         0           Touchbacks         0         1           64         23.7         1           Fair catch         0         0           CKOFFS-YARDS         4-137         7-236           Average Yards Per Kickoff         34.2         33.7           Net Yards Per Kickoff         26.8         24.4           Touchbacks         0         0         0           Punt returns: Number-Yards-TD         0-00         1-20           Average Per Return         0.0         20           Kickoff returns: Number-Yds-TD         0-00         0-00      M	· ·		
Passing Touchdowns         2         4           TOTAL OFFENSE YARDS         314         544           Total offense plays         49         66           Average Gain Per Play         6.4         8.2           Fumbles: Number-Lost         3-2         1-0           Penalties: Number-Yards         10-73         12-103           PUNTS-YARDS         4-164         3-102           Average Yards Per Punt         41.0         34.0           Net Yards Per Punt         40.5         27.3           Inside 20         1         0           50+ Yards         0         1           Fair catch         0         0           Touchbacks         0         1           Fair catch         0         0           KICKOFFS-YARDS         4-137         7-236           Average Yards Per Kickoff         34.2         33.7           Net Yards Per Kickoff         26.8         24.4           Touchbacks         0         0           Fair Catch Yards         0         0           Punt returns: Number-Yds-TD         6-65-0         4-30-0           Average Per Return         10.8         7.5           Interceptions: Numbe			
TOTAL OFFENSE YARDS         314         544           Total offense plays         49         66           Average Gain Per Play         6.4         8.2           Fumbles: Number-Lost         3-2         1-0           Penalties: Number-Yards         10-73         12-103           PUNTS-YARDS         4-164         3-102           Average Yards Per Punt         41.0         34.0           Net Yards Per Punt         40.5         27.3           Inside 20         1         0           50+ Yards         0         0           Touchbacks         0         1           Fair catch         0         0           VCKOFFS-YARDS         4-137         7-236           Average Yards Per Kickoff         34.2         33.7           Net Yards Per Kickoff         26.8         24.4           Touchbacks         0         0         0           Punt returns: Number-Yards-TD         0-0-0         1-2-0           Average Per Return         0.0         2.0           Kickoff returns: Number-Yds-TD         6-65-0         4-30-0           Average Per Return         10.8         7.5           Interceptions: Number-Yds-TD         1-0-0			
Total offense plays       49       66         Average Gain Per Play       6.4       8.2         Fumbles: Number-Lost       3-2       1-0         Penalties: Number-Yards       10-73       12-103         PUNTS-YARDS       4-164       3-102         Average Yards Per Punt       41.0       34.0         Net Yards Per Punt       40.5       27.3         Inside 20       1       0         50+ Yards       0       0         Touchbacks       0       1         Fair catch       0       0         KICKOFFS-YARDS       4-137       7-236         Average Yards Per Kickoff       34.2       33.7         Net Yards Per Kickoff       26.8       24.4         Touchbacks       0       0         Average Pards Per Kickoff       26.8       24.4         Touchbacks       0       0         Punt returns: Number-Yards-TD       0-0-0       1-2-0         Average Per Return       0.0       2.0         Kickoff returns: Number-Yds-TD       0-0-0       0         Average Per Return       10.8       7.5         Interceptions: Number-Yds-TD       0-0-0       0         Fumble			•
Average Gain Per Play         6.4         8.2           Fumbles: Number-Lost         3-2         1-0           Penalties: Number-Yards         10-73         12-103           PUNTS-YARDS         4-164         3-102           Average Yards Per Punt         41.0         34.0           Net Yards Per Punt         40.5         27.3           Inside 20         1         0           50+ Yards         0         0           Touchbacks         0         1           Fair catch         0         0           KICKOFFS-YARDS         4-137         7-236           Average Yards Per Kickoff         34.2         33.7           Net Yards Per Kickoff         34.2         33.7           Net Yards Per Kickoff         26.8         24.4           Touchbacks         0         0           Punt returns: Number-Yards-TD         0-00         1-20           Average Per Return         0.0         2.0           Kickoff returns: Number-Yds-TD         6-65-0         4-30-0           Average Per Return         10.8         7.5           Interceptions: Number-Yds-TD         0-0-0         0-0-0           Fumble Returns: Number-Yds-TD         0-0-0			
Fumbles: Number-Lost         3-2         1-0           Penalties: Number-Yards         10-73         12-103           PUNTS-YARDS         4-164         3-102           Average Yards Per Punt         41.0         34.0           Net Yards Per Punt         40.5         27.3           Inside 20         1         0           50+ Yards         0         0           Touchbacks         0         1           Fair catch         0         0           KICKOFFS-YARDS         4-137         7-236           Average Yards Per Kickoff         34.2         33.7           Net Yards Per Kickoff         34.2         33.7           Net Yards Per Kickoff         26.8         24.4           Touchbacks         0         0           Pair Catch Yards         0         0           Punt returns: Number-Yards-TD         0-0-0         1-20           Average Per Return         0.0         2.0           Kickoff returns: Number-Yds-TD         6-65-0         4-30-0           Average Per Return         10.8         7.5           Interceptions: Number-Yds-TD         0-0-0         0-0-0           Fumble Returns: Number-Yds-TD         0-0-0 <t< td=""><td></td><td></td><td></td></t<>			
Penalties: Number-Yards         10-73         12-103           PUNTS-YARDS         4-164         3-102           Average Yards Per Punt         41.0         34.0           Net Yards Per Punt         40.5         27.3           Inside 20         1         0           50+ Yards         0         0           Touchbacks         0         1           Fair catch         0         0           KICKOFFS-YARDS         4-137         7-236           Average Yards Per Kickoff         34.2         33.7           Net Yards Per Kickoff         26.8         24.4           Touchbacks         0         0           Average Yards Per Kickoff         26.8         24.4           Touchbacks         0         0           Punt returns: Number-Yards-TD         0-0-0         1-2-0           Average Per Return         0.0         2.0           Kickoff returns: Number-Yds-TD         6-65-0         4-30-0           Average Per Return         10.8         7.5           Interceptions: Number-Yds-TD         1-0-0         1-18-0           Fumble Returns: Number-Yds-TD         0         0         0           Possession Time         21:27	e j		
PUNTS-YARDS         4-164         3-102           Average Yards Per Punt         41.0         34.0           Net Yards Per Punt         40.5         27.3           Inside 20         1         0           50+ Yards         0         0           Touchbacks         0         1           Fair catch         0         0           KICKOFFS-YARDS         4-137         7-236           Average Yards Per Kickoff         34.2         33.7           Net Yards Per Kickoff         26.8         24.4           Touchbacks         0         0           Fair Catch Yards Per Kickoff         26.8         24.4           Touchbacks         0         0           Fair Catch Yards         0         0           Punt returns: Number-Yads-TD         0-0-0         1-2-0           Average Per Return         0.0         2.0           Kickoff returns: Number-Yds-TD         6-65-0         4-30-0           Average Per Return         10.8         7.5           Interceptions: Number-Yds-TD         0-0-0         0           Fumble Returns: Number-Yds-TD         0-0-0         0           Possession Time         21:27         26:33			
Average Yards Per Punt         41.0         34.0           Net Yards Per Punt         40.5         27.3           Inside 20         1         0           50+ Yards         0         0           Touchbacks         0         1           Fair catch         0         0           KICKOFFS-YARDS         4-137         7-236           Average Yards Per Kickoff         34.2         33.7           Net Yards Per Kickoff         26.8         24.4           Touchbacks         0         0           Pair Catch Yards Per Kickoff         26.8         24.4           Touchbacks         0         0           Per Ketwords         0         0           Punt returns: Number-Yards-TD         0-0-0         1-2-0           Average Per Return         0.0         2.0           Kickoff returns: Number-Yds-TD         6-65-0         4-30-0           Average Per Return         10.8         7.5           Interceptions: Number-Yds-TD         1-0-0         1-18-0           Fumble Returns: Number-Yds-TD         0-0-0         0           Possession Time         21:27         26:33           1st Quarter         4:55         7:05			
Net Yards Per Punt         40.5         27.3           Inside 20         1         0           50+ Yards         0         0           Touchbacks         0         1           Fair catch         0         0           KICKOFFS-YARDS         4-137         7-236           Average Yards Per Kickoff         34.2         33.7           Net Yards Per Kickoff         26.8         24.4           Touchbacks         0         0           Pair Catch Yards Per Kickoff         26.8         24.4           Touchbacks         0         0           Pair Catch Yards         0         0           Punt returns: Number-Yards-TD         0-0-0         1-2-0           Average Per Return         0.0         2.0           Kickoff returns: Number-Yds-TD         6-65-0         4-30-0           Average Per Return         10.8         7.5           Interceptions: Number-Yds-TD         1-0-0         1-18-0           Fumble Returns: Number-Yds-TD         0-0-0         0           Mourter         5:33         6:27           2nd Quarter         4:55         7:05           3rd Quarter         4:50         7:10           <			
Inside 20         1         0           50+ Yards         0         0           Touchbacks         0         1           Fair catch         0         0           KICKOFFS-YARDS         4-137         7-236           Average Yards Per Kickoff         34.2         33.7           Net Yards Per Kickoff         26.8         24.4           Touchbacks         0         0           Fair Catch Yards         0         0           Punt returns: Number-Yards-TD         0-0-0         1-2-0           Average Per Return         0.0         2.0           Kickoff returns: Number-Yds-TD         6-65-0         4-30-0           Average Per Return         10.8         7.5           Interceptions: Number-Yds-TD         1-0-0         1-18-0           Fumble Returns: Number-Yds-TD         0-0-0         0           Possession Time         21:27         26:33           1st Quarter         5:33         6:27           2nd Quarter         4:55         <			
50+ Yards         0         0           Touchbacks         0         1           Fair catch         0         0           KICKOFFS-YARDS         4-137         7-236           Average Yards Per Kickoff         34.2         33.7           Net Yards Per Kickoff         26.8         24.4           Touchbacks         0         0           Fair Catch Yards         0         0           Punt returns: Number-Yards-TD         0-0-0         1-2-0           Average Per Return         0.0         2.0           Kickoff returns: Number-Yds-TD         6-65-0         4-30-0           Average Per Return         10.8         7.5           Interceptions: Number-Yds-TD         1-0-0         1-18-0           Fumble Returns: Number-Yds-TD         0-0-0         0           Fumble Returns: Number-Yds-TD         0-0-0         0 <t< td=""><td></td><td></td><td></td></t<>			
Touchbacks         0         1           Fair catch         0         0           KICKOFFS-YARDS         4-137         7-236           Average Yards Per Kickoff         34.2         33.7           Net Yards Per Kickoff         26.8         24.4           Touchbacks         0         0           Fair Catch Yards         0         0           Punt returns: Number-Yards-TD         0-0-0         1-2-0           Average Per Return         0.0         2.0           Kickoff returns: Number-Yds-TD         6-65-0         4-30-0           Average Per Return         10.8         7.5           Interceptions: Number-Yds-TD         1-0-0         1-18-0           Fumble Returns: Number-Yds-TD         0-0-0         0           Fumble Returns: Number-Yds-TD         0-0-0         0           Miscellaneous Yards         0         0         0           Possession Time         21:27         26:33         1st Quarter         4:55         7:05           3rd Quarter         4:50         7:10         4th Quarter         5:51         Third-Down Conversions         4 of 11         8 of 12           Fourth-Down Conversions         1 of 2         0 of 1         1         <			
Fair catch       0       0         KICKOFFS-YARDS       4-137       7-236         Average Yards Per Kickoff       34.2       33.7         Net Yards Per Kickoff       26.8       24.4         Touchbacks       0       0         Fair Catch Yards       0       0         Punt returns: Number-Yards-TD       0-0-0       1-2-0         Average Per Return       0.0       2.0         Kickoff returns: Number-Yds-TD       6-65-0       4-30-0         Average Per Return       10.8       7.5         Interceptions: Number-Yds-TD       1-0-0       1-18-0         Fumble Returns: Number-Yds-TD       0-0-0       0         Miscellaneous Yards       0       0         Possession Time       21:27       26:33         1st Quarter       5:33       6:27         2nd Quarter       4:55       7:05         3rd Quarter       4:50       7:10         4th Quarter       6:09       5:51         Third-Down Conversions       1 of 1       8 of 12         Fourth-Down Conversions       1 of 2       0 of 1         Red-Zone Scores-Chances       2-2       4-6         Touchdowns       2-2       4-6			
KICKOFFS-YARDS       4-137       7-236         Average Yards Per Kickoff       34.2       33.7         Net Yards Per Kickoff       26.8       24.4         Touchbacks       0       0         Fair Catch Yards       0       0         Punt returns: Number-Yards-TD       0-0-0       1-2-0         Average Per Return       0.0       2.0         Kickoff returns: Number-Yds-TD       6-65-0       4-30-0         Average Per Return       10.8       7.5         Interceptions: Number-Yds-TD       1-0-0       1-18-0         Fumble Returns: Number-Yds-TD       0-0-0       0         Miscellaneous Yards       0       0       0         Possession Time       21:27       26:33       1st Quarter       5:33       6:27         2nd Quarter       4:55       7:05       3rd Quarter       4:50       7:10         4th Quarter       6:09       5:51       1hird-Down Conversions       1 of 2       0 of 1         Red-Zone Scores-Chances       2-2       4-6       4-6       1       8 of 12         Fourth-Down Conversions       1 of 2       0 of 1       1       Red-Zone Scores-Chances       2-2       4-6       4-6       4-6       4-6			
Average Yards Per Kickoff       34.2       33.7         Net Yards Per Kickoff       26.8       24.4         Touchbacks       0       0         Fair Catch Yards       0       0         Punt returns: Number-Yards-TD       0-0-0       1-2-0         Average Per Return       0.0       2.0         Kickoff returns: Number-Yds-TD       6-65-0       4-30-0         Average Per Return       10.8       7.5         Interceptions: Number-Yds-TD       1-0-0       1-18-0         Fumble Returns: Number-Yds-TD       0-0-0       0         Fumble Returns: Number-Yds-TD       0-0-0       0         Miscellaneous Yards       0       0       0         Possession Time       21:27       26:33       1st Quarter       5:33       6:27         2nd Quarter       4:55       7:05       3rd Quarter       4:50       7:10         4th Quarter       6:09       5:51       1hird-Down Conversions       4 of 11       8 of 12         Fourth-Down Conversions       1 of 2       0 of 1       1       Red-Zone Scores-Chances       2-2       4-6         Touchdowns       2-2       4-6       10       10       2-2       4-6         Field g		-	-
Net Yards Per Kickoff         26.8         24.4           Touchbacks         0         0           Fair Catch Yards         0         0           Punt returns: Number-Yards-TD         0-0-0         1-2-0           Average Per Return         0.0         2.0           Kickoff returns: Number-Yds-TD         6-65-0         4-30-0           Average Per Return         10.8         7.5           Interceptions: Number-Yds-TD         1-0-0         1-18-0           Fumble Returns: Number-Yds-TD         0-0-0         0-0-0           Miscellaneous Yards         0         0         0           Possession Time         21:27         26:33         1st Quarter         5:33         6:27           2nd Quarter         4:55         7:05         3rd Quarter         4:50         7:10           4th Quarter         5:33         6:27         20         1         4th Ouarter         5:51           Third-Down Conversions         4 of 11         8 of 12         5         1         1         2         1         1         2         0 of 1         1         Red-Zone Scores-Chances         2-2         4-6         1         8 of 12         0         1         1         3-4         <			
Touchbacks         0         0           Fair Catch Yards         0         0           Punt returns: Number-Yards-TD         0-0-0         1-2-0           Average Per Return         0.0         2.0           Kickoff returns: Number-Yds-TD         6-65-0         4-30-0           Average Per Return         10.8         7.5           Interceptions: Number-Yds-TD         1-0-0         1-18-0           Fumble Returns: Number-Yds-TD         0-0-0         0-0-0           Miscellaneous Yards         0         0         0           Possession Time         21:27         26:33         1st Quarter         5:33         6:27           2nd Quarter         4:55         7:05         3rd Quarter         4:50         7:10           4th Quarter         6:09         5:51         5         5         10           4th Quarter         6:09         5:51         5         1         1         8 of 12           Fourth-Down Conversions         1 of 2         0 of 1         1         Red-Zone Scores-Chances         2-2         4-6           Touchdowns         2-2         4-6         1         3-4         3-5           Field goals         0-2         0-6         <			
Fair Catch Yards       0       0         Punt returns: Number-Yards-TD       0-0-0       1-2-0         Average Per Return       0.0       2.0         Kickoff returns: Number-Yds-TD       6-65-0       4-30-0         Average Per Return       10.8       7.5         Interceptions: Number-Yds-TD       1-0-0       1-18-0         Fumble Returns: Number-Yds-TD       0-0-0       0-0-0         Miscellaneous Yards       0       0         Possession Time       21:27       26:33         1st Quarter       5:33       6:27         2nd Quarter       4:55       7:05         3rd Quarter       4:50       7:10         4th Quarter       6:09       5:51         Third-Down Conversions       4 of 11       8 of 12         Fourth-Down Conversions       1 of 2       0 of 1         Red-Zone Scores-Chances       2-2       4-6         Touchdowns       2-2       4-6         Field goals       0-2       0-6         Sacks By: Number-Yards       2-21       0-0         PAT Kicks       3-4       3-5         Field Goals       0-0       0-0			
Punt returns: Number-Yards-TD         0-0-0         1-2-0           Average Per Return         0.0         2.0           Kickoff returns: Number-Yds-TD         6-65-0         4-30-0           Average Per Return         10.8         7.5           Interceptions: Number-Yds-TD         1-0-0         1-18-0           Fumble Returns: Number-Yds-TD         0-0-0         0-0-0           Miscellaneous Yards         0         0           Possession Time         21:27         26:33           1st Quarter         5:33         6:27           2nd Quarter         4:55         7:05           3rd Quarter         4:50         7:10           4th Quarter         6:09         5:51           Third-Down Conversions         4 of 11         8 of 12           Fourth-Down Conversions         1 of 2         0 of 1           Red-Zone Scores-Chances         2-2         4-6           Touchdowns         2-2         4-6           Field goals         0-2         0-6           Sacks By: Number-Yards         2-21         0-0           PAT Kicks         3-4         3-5           Field Goals         0-0         0-0			
Average Per Return       0.0       2.0         Kickoff returns: Number-Yds-TD       6-65-0       4-30-0         Average Per Return       10.8       7.5         Interceptions: Number-Yds-TD       1-0-0       1-18-0         Fumble Returns: Number-Yds-TD       0-0-0       0-0-0         Miscellaneous Yards       0       0         Possession Time       21:27       26:33         1st Quarter       5:33       6:27         2nd Quarter       4:55       7:05         3rd Quarter       4:50       7:10         4th Quarter       6:09       5:51         Third-Down Conversions       4 of 11       8 of 12         Fourth-Down Conversions       1 of 2       0 of 1         Red-Zone Scores-Chances       2-2       4-6         Touchdowns       2-2       4-6         Field goals       0-2       0-6         Sacks By: Number-Yards       2-21       0-0         PAT Kicks       3-4       3-5         Field Goals       0-0       0-0		-	
Kickoff returns: Number-Yds-TD       6-65-0       4-30-0         Average Per Return       10.8       7.5         Interceptions: Number-Yds-TD       1-0-0       1-18-0         Fumble Returns: Number-Yds-TD       0-0-0       0-0-0         Miscellaneous Yards       0       0         Possession Time       21:27       26:33         1st Quarter       5:33       6:27         2nd Quarter       4:55       7:05         3rd Quarter       4:50       7:10         4th Quarter       6:09       5:51         Third-Down Conversions       4 of 11       8 of 12         Fourth-Down Conversions       1 of 2       0 of 1         Red-Zone Scores-Chances       2-2       4-6         Touchdowns       2-2       4-6         Field goals       0-2       0-6         Sacks By: Number-Yards       2-21       0-0         PAT Kicks       3-4       3-5         Field Goals       0-0       0-0			
Average Per Return       10.8       7.5         Interceptions: Number-Yds-TD       1-0-0       1-18-0         Fumble Returns: Number-Yds-TD       0-0-0       0-0-0         Miscellaneous Yards       0       0         Possession Time       21:27       26:33         1st Quarter       5:33       6:27         2nd Quarter       4:55       7:05         3rd Quarter       4:50       7:10         4th Quarter       6:09       5:51         Third-Down Conversions       4 of 11       8 of 12         Fourth-Down Conversions       1 of 2       0 of 1         Red-Zone Scores-Chances       2-2       4-6         Touchdowns       2-2       4-6         Field goals       0-2       0-6         Sacks By: Number-Yards       2-21       0-0         PAT Kicks       3-4       3-5         Field Goals       0-0       0-0	5		
Interceptions: Number-Yds-TD1-0-01-18-0Fumble Returns: Number-Yds-TD0-0-00-0-0Miscellaneous Yards00Possession Time21:2726:331st Quarter5:336:272nd Quarter4:557:053rd Quarter4:507:104th Quarter6:095:51Third-Down Conversions4 of 118 of 12Fourth-Down Conversions1 of 20 of 1Red-Zone Scores-Chances2-24-6Touchdowns2-24-6Field goals0-20-6Sacks By: Number-Yards2-210-0PAT Kicks3-43-5Field Goals0-00-0			
Fumble Returns: Number-Yds-TD         0-0-0         0-0-0           Miscellaneous Yards         0         0           Possession Time         21:27         26:33           1st Quarter         5:33         6:27           2nd Quarter         4:55         7:05           3rd Quarter         4:50         7:10           4th Quarter         6:09         5:51           Third-Down Conversions         4 of 11         8 of 12           Fourth-Down Conversions         1 of 2         0 of 1           Red-Zone Scores-Chances         2-2         4-6           Touchdowns         2-2         4-6           Field goals         0-2         0-6           Sacks By: Number-Yards         2-21         0-0           PAT Kicks         3-4         3-5           Field Goals         0-0         0-0		1-0-0	1-18-0
Possession Time         21:27         26:33           1st Quarter         5:33         6:27           2nd Quarter         4:55         7:05           3rd Quarter         4:50         7:10           4th Quarter         6:09         5:51           Third-Down Conversions         4 of 11         8 of 12           Fourth-Down Conversions         1 of 2         0 of 1           Red-Zone Scores-Chances         2-2         4-6           Touchdowns         2-2         4-6           Field goals         0-2         0-6           Sacks By: Number-Yards         2-21         0-0           PAT Kicks         3-4         3-5           Field Goals         0-0         0-0	•	0-0-0	0-0-0
1st Quarter       5:33       6:27         2nd Quarter       4:55       7:05         3rd Quarter       4:50       7:10         4th Quarter       6:09       5:51         Third-Down Conversions       4 of 11       8 of 12         Fourth-Down Conversions       1 of 2       0 of 1         Red-Zone Scores-Chances       2-2       4-6         Touchdowns       2-2       4-6         Field goals       0-2       0-6         Sacks By: Number-Yards       2-21       0-0         PAT Kicks       3-4       3-5         Field Goals       0-0       0-0	Miscellaneous Yards	0	0
2nd Quarter       4:55       7:05         3rd Quarter       4:50       7:10         4th Quarter       6:09       5:51         Third-Down Conversions       4 of 11       8 of 12         Fourth-Down Conversions       1 of 2       0 of 1         Red-Zone Scores-Chances       2-2       4-6         Touchdowns       2-2       4-6         Field goals       0-2       0-6         Sacks By: Number-Yards       2-21       0-0         PAT Kicks       3-4       3-5         Field Goals       0-0       0-0	Possession Time	21:27	26:33
3rd Quarter       4:50       7:10         4th Quarter       6:09       5:51         Third-Down Conversions       4 of 11       8 of 12         Fourth-Down Conversions       1 of 2       0 of 1         Red-Zone Scores-Chances       2-2       4-6         Touchdowns       2-2       4-6         Field goals       0-2       0-6         Sacks By: Number-Yards       2-21       0-0         PAT Kicks       3-4       3-5         Field Goals       0-0       0-0	1st Quarter	5:33	6:27
4th Quarter6:095:51Third-Down Conversions4 of 118 of 12Fourth-Down Conversions1 of 20 of 1Red-Zone Scores-Chances2-24-6Touchdowns2-24-6Field goals0-20-6Sacks By: Number-Yards2-210-0PAT Kicks3-43-5Field Goals0-00-0	2nd Quarter	4:55	
Third-Down Conversions4 of 118 of 12Fourth-Down Conversions1 of 20 of 1Red-Zone Scores-Chances2-24-6Touchdowns2-24-6Field goals0-20-6Sacks By: Number-Yards2-210-0PAT Kicks3-43-5Field Goals0-00-0	3rd Quarter	4:50	7:10
Fourth-Down Conversions1 of 20 of 1Red-Zone Scores-Chances2-24-6Touchdowns2-24-6Field goals0-20-6Sacks By: Number-Yards2-210-0PAT Kicks3-43-5Field Goals0-00-0		6:09	5:51
Red-Zone Scores-Chances2-24-6Touchdowns2-24-6Field goals0-20-6Sacks By: Number-Yards2-210-0PAT Kicks3-43-5Field Goals0-00-0			8 of 12
Touchdowns         2-2         4-6           Field goals         0-2         0-6           Sacks By: Number-Yards         2-21         0-0           PAT Kicks         3-4         3-5           Field Goals         0-0         0-0		1 of 2	0 of 1
Field goals         0-2         0-6           Sacks By: Number-Yards         2-21         0-0           PAT Kicks         3-4         3-5           Field Goals         0-0         0-0			4-6
Sacks By: Number-Yards2-210-0PAT Kicks3-43-5Field Goals0-00-0			4-6
PAT Kicks         3-4         3-5           Field Goals         0-0         0-0			0-6
Field Goals 0-0 0-0			
Points off turnovers 0 13		-	
	Points off turnovers	0	13

#### Individual Statistics (Final) 2018 TSSAA Blue Cross Bowl Friendship Christian vs Davidson Academy (Nov 30, 2018 at Cookeville, Tenn.)

#### Friendship Christian

#### Davidson Academy

Reece, Braden8<3	59       4       55       2       14       3.7         38       5       33       0       15       4.1         19       0       19       0       5       3.2         0       15       -15       0       0-15.0         16       24       92       2       15       3.1         1       142       1       49       0         0       0       0       0       0       0	Rushing Hewitt, Da'joun Norton, Stone Rice, Jaiden Swinea, Griffin <u>TEAM</u> Totals <u>Passing</u> <u>Norton, Stone</u> Totals	No. Gain Loss       Net       TD       Lg       Avg         26       127       4       123       2       32       4.7         6       53       21       32       0       25       5.3         1       13       0       13       0       13       13.0         2       2       2       0       0       2       0.0         1       0       1       -1       0       0       -1.0         36       195       28       167       2       32       4.6         C-A-I       Yds       TD       Long       Sack         19-30-1       377       4       93       2         19-30-1       377       4       93       2
Seagraves, J.1-1-0TEAM0-1-0Totals7-19-0	0 0 0 0		
ReceivingNo. YEskew, Jackson4Holcombe, Cade1Hayslip, Camden1Champion, D.1Totals7	TD         Long           85         1         49           80         1         80           45         0         45           12         0         12           222         2         80	Receiving Rice, Jaiden Vetetoe, Jared Cruse, Hunter Rawls, Bryce Swann, Wilson <u>Hewitt, Da'joun</u> Totals	No.YardsTDLong718129371201382480361190191515140419377493
Reece, Braden 4 1	'dsAvgLongIn20TB6441.049106441.04910	Punting Norton, Stone Totals	No.YdsAvgLongIn20TB310234.04701310234.04701
ReturnsNo YdsHayslip, Camden0Champion, D.0Chaeder, Mac0Graves, Daniel0Seagraves, J.0Eskew, Jackson0Totals0	Kickoff       Intercept         Lg       No       Yds       Lg       No       Yds       Lg         0       1       0       0       0       0       0       0         0       1       32       32       0       0       0       0         0       2       8       6       0       0       0       0         0       1       5       5       0       0       0       0         0       1       20       20       0       0       0       0         0       0       0       1       0       0       0       0         0       6       65       32       1       0       0	Returns Oliphant, P. Vetetoe, Jared Cruse, Hunter Swinea, Griffin Totals	Punt       Kickoff       Intercept         No Yds       Lg       No Yds       Lg       No Yds       Lg         1       2       2       0       0       0       0       0         0       0       0       0       0       0       0       0       0         0       0       0       1       18       18         0       0       0       3       28       14       0       0       0         1       2       2       4       30       14       1       18       18
Field goals Qtr Tir	ne Dist Result	Field goals	Qtr Time Dist Result
KickoffsNo. YaKane, Neill4	ards Avg TB OB 137 34.2 0 0	<u>Kickoffs</u> Izuchukwu, Ani	No.         Yards         Avg         TB         OB           7         236         33.7         0         1
All-purposeRunEskew, Jackson0Holcombe, Cade0Seagraves, J.55Hayslip, Camden0	RCVKRPRIRTotal8500085800008002000754500045	<u>All-purpose</u> Rice, Jaiden Vetetoe, Jared Hewitt, Da'joun Cruse, Hunter	RunRcvKRPRIRTotal1318100019401200018138123400012704820050

FUMBLES: Friendship Christian-TEAM 1-0; Reeder, Mac 1-1; Seagraves, J. 1-1. Davidson Academy-Cruse, Hunter 1-0.

#### Defensive Statistics (Final) 2018 TSSAA Blue Cross Bowl Friendship Christian vs Davidson Academy (Nov 30, 2018 at Cookeville, Tenn.)

# Friendship Christia	Solo	Ast	Total	Sacks-Yds	TFL-Yds	FF	FR-Yds	Int-Yds	BrUp	Blks	QBH
18 Holcombe, Cade	5	4	7.0	1.0-11	1.5-12	-	-	-	-	-	-
32 Owen, Robert	4	6	7.0	-	-	-	-	-	-	-	1
34 Gallatin, Ernie	3	7	6.5	1.0-10	2.0-12	-	-	-	-	-	2
66 Smith, Luke	4	4	6.0	-	1.0-2	-	-	-	-	-	1
5 Eskew, Jackson	5	1	5.5	-	-	-	-	1-0	-	-	-
21 Champion, D.	5	1	5.5	-	-	-	-	-	2	-	-
44 Alexander, H.	3	1	3.5	-	0.5-1	-	-	-	-	-	-
24 Robinson, J.	2	0	2.0	-	-	-	-	-	-	-	-
72 Jackson, Ryan	1	1	1.5	-	-	-	-	-	-	-	-
8 Seagraves, J.	1	1	1.5	-	-	-	-	-	-	-	-
22 Reeder, Mac	0	3	1.5	-	-	-	-	-	-	-	1
11 Hayslip, Camden	1	0	1.0	-	-	-	-	-	-	-	-
79 Tidwell, Noah	1	0	1.0	-	-	-	-	-	-	-	-
58 Bridges, Lee	1	0	1.0	-	-	-	-	-	-	-	-
75 Bridges, Caleb	0	1	0.5	-	-	-	-	-	-	-	-
3 McGregor, M.	0	1	0.5	-	-	-	-	-	-	-	-
51 Ball, Elijah	0	1	0.5	-	-	-	-	-	-	-	-
23 Goolsby, Dylan	0	0	0.0	-	-	-	-	-	-	-	1
Totals	36	32	52.0	2.0-21	5.0-27	0	0-0	1-0	2	0	6
# Davidson Academy	Solo	Ast		Sacks-Yds	TFL-Yds	FF	FR-Yds	Int-Yds	BrUp	Blks	QBH
9 Swann, Wilson	5	1	5.5	-	-	-	-	-	-	-	-
64 Pillow, Chris	4	2	5.0	-	-	-	-	-	-	-	-
7 Izuchukwu, Ani	3	4	5.0	-	1.0-1	-	-	-	-	-	-
2 Vetetoe, Jared	4	0	4.0	-	-	-	1-0	1-18	-	-	-
34 Quinn, Aj	3	1	3.5	-	1.0-1	-	-	-	-	-	-
15 Oliphant, P.	2	2	3.0	-	1.0-3	-	-	-	-	-	-
44 Russell, Canaan	1	2	2.0	-	-	1	-	-	-	-	-
33 Rawls, Bryce	0	4	2.0	-	-	-	-	-	-	-	1
23 Trotter, Mj	1	0	1.0	-	-	-	1-0	-	-	-	-
4 Duncan, Mikyan	1	0	1.0	-	-	-	-	-	1	-	-
22 Swinea, Griffin	1	0	1.0	-	1.0-4	-	-	-	-	-	1
57 Brockman, Jalen	0	1	0.5	-	-	-	-	-	-	-	-
17 Rice, Jaiden	0	1	0.5	-	-	-	-	-	-	-	_
Totals	25	18	34.0	0.0-0	4.0-9	1	2-0	1-18	1	0	2

#### Participation Report (Final) 2018 TSSAA Blue Cross Bowl Friendship Christian vs Davidson Academy (Nov 30, 2018 at Cookeville, Tenn.)

Friendship Christian: 2-Reece, Braden, 3-McGregor, M., 5-Eskew, Jackson, 8-Seagraves, J., 10-Kane, Neill, 11-Hayslip, Camden, 13-Graves, Daniel, 18-Holcombe, Cade, 21-Champion, D., 22-Reeder, Mac, 23-Goolsby, Dylan, 24-Robinson, J., 32-Owen, Robert, 34-Gallatin, Ernie, 44-Alexander, H., 51-Ball, Elijah, 58-Bridges, Lee, 66-Smith, Luke, 72-Jackson, Ryan, 75-Bridges, Caleb, 79-Tidwell, Noah.

Davidson Academy: 2-Vetetoe, Jared, 3-Norton, Stone, 4-Duncan, Mikyan, 5-Hewitt, Da'joun, 7-Izuchukwu, Ani, 9-Swann, Wilson, 13-Cruse, Hunter, 15-Oliphant, P., 17-Rice, Jaiden, 21-Brooks, Lauren, 22-Swinea, Griffin, 23-Trotter, Mj, 33-Rawls, Bryce, 34-Quinn, Aj, 44-Russell, Canaan, 57-Brockman, Jalen, 64-Pillow, Chris.

### Drive Chart (By Team) (Final) 2018 TSSAA Blue Cross Bowl Friendship Christian vs Davidson Academy (Nov 30, 2018 at Cookeville, Tenn.)

		Drive Started				Driv	e Ended	Consumed	
Team	Qtr	Spot	Time	Obtained	Spot	Time	How lost	PI - Yds	TOP
FCS	1st	F43	12:00	Kickoff	F35	10:49	Interception	3 - (8)	1:11
FCS		F11	07:53	Downs	F20	05:43	Punt	3 - 9	2:10
FCS		F25	03:46	Punt	F19	02:07	Punt	3 - (6)	1:39
FCS		F16	00:33	Interception	F21	09:47	Punt	5 - 5	2:46
FCS	2nd	F20	07:32	Punt	D00	07:18	*TOUCHDOWN	1 - 80	0:14
FCS		F21	04:31	Kickoff	F23	04:31	Fumble	0 - 2	0:00
FCS		F50	02:28	Kickoff	D00	00:25	*TOUCHDOWN	6 - 50	2:03 .
FCS		F40	00:25	Kickoff	F40	00:00	End of half	3 - 0	0:25
FCS	3rd	F40	09:52	Kickoff	D00	07:11	*TOUCHDOWN	5 - 60	2:41.
FCS		F35	02:49	Kickoff	F44	02:01	Fumble	2 - 9	0:48
FCS		F23	01:16	Kickoff	D24	10:36	Downs	6 - 53	2:40
FCS	4th	D47	07:51	Punt	F49	06:48	Punt	3 - (4)	1:03
FCS		F36	06:31	Kickoff	D00	02:49	*TOUCHDOWN	12 - 64	3:42

	1st	2nd	3rd	4th	1st	2nd	
Friendship Christian	Qtr	Qtr	Qtr	Qtr	Half	Half	Total
Time of possession	05:33	04:55	04:50	06:09	10:28	10:59	21:27
3rd down conversions	0-3	1-2	1-1	2-5	1-5	3-6	4-11
Average field position	F23	F36	F32	F44	F29	F37	F32
4th down conversions	0-0	0-0	0-0	1-2	0-0	1-2	1-2

			Drive St	tarted		Drive	e Ended	Consumed	
Team	Qtr	Spot	Time	Obtained	Spot	Time	How lost	PI - Yds	TOP
DAVIDA	1st	D49	10:49	Interception	F11	07:53	Downs	8 - 40	2:56.
DAVIDA		D47	05:43	Punt	F48	03:46	Punt	5 - 5	1:57
DAVIDA		D45	02:07	Punt	F41	00:33	Interception	4 - 14	1:34
DAVIDA	2nd	D30	09:47	Punt	F47	07:32	Punt	6 - 23	2:15
DAVIDA		D33	07:18	Kickoff	FOO	04:31	*TOUCHDOWN	7 - 67	2:47.
DAVIDA		F23	04:31	Fumble	FOO	02:28	*TOUCHDOWN	5 - 23	2:03.
DAVIDA	3rd	D37	12:00	Kickoff	FOO	09:57	*TOUCHDOWN	5 - 63	2:03
DAVIDA		D30	07:11	Kickoff	FOO	02:49	*TOUCHDOWN	10 - 70	4:22.
DAVIDA		F44	02:01	Fumble	FOO	01:16	*TOUCHDOWN	4 - 44	0:45.
DAVIDA	4th	D24	10:36	Downs	D15	07:51	Punt	4 - (9)	2:45
DAVIDA		D07	06:48	Punt	FOO	06:31	*TOUCHDOWN	1 - 93	0:17
DAVIDA		D47	02:49	Kickoff	F18	00:00	End of half	4 - 35	2:49.

	1st	2nd	3rd	4th	1st	2nd	
Davidson Academy	Qtr	Qtr	Qtr	Qtr	Half	Half	Total
Time of possession	06:27	07:05	07:10	05:51	13:32	13:01	26:33
3rd down conversions	1-3	3-4	3-3	1-2	4-7	4-5	8-12
Average field position	D47	D46	D41	D26	D46	D33	D40
4th down conversions	0-1	0-0	0-0	0-0	0-1	0-0	0-1

### Drive Chart (By Quarter) (Final) 2018 TSSAA Blue Cross Bowl Friendship Christian vs Davidson Academy (Nov 30, 2018 at Cookeville, Tenn.)

			Drive St	arted		Drive	e Ended	Consum	ned
Team	Qtr	Spot	Time	Obtained	Spot	Time	How lost	PI - Yds	TOP
FCS	1st	F43	12:00	Kickoff	F35	10:49	Interception	3 - (8)	1:11
DAVIDA		D49	10:49	Interception	F11	07:53	Downs	8 - 40	2:56.
FCS		F11	07:53	Downs	F20	05:43	Punt	3 - 9	2:10
DAVIDA		D47	05:43	Punt	F48	03:46	Punt	5 - 5	1:57
FCS		F25	03:46	Punt	F19	02:07	Punt	3 - (6)	1:39
DAVIDA		D45	02:07	Punt	F41	00:33	Interception	4 - 14	1:34
FCS		F16	00:33	Interception	F21	09:47	Punt	5 - 5	2:46
DAVIDA	2nd	D30	09:47	Punt	F47	07:32	Punt	6 - 23	2:15
FCS		F20	07:32	Punt	D00	07:18	*TOUCHDOWN	1 - 80	0:14
DAVIDA		D33	07:18	Kickoff	F00	04:31	*TOUCHDOWN	7 - 67	2:47.
FCS		F21	04:31	Kickoff	F23	04:31	Fumble	0 - 2	0:00
DAVIDA		F23	04:31	Fumble	F00	02:28	*TOUCHDOWN	5 - 23	2:03.
FCS		F50	02:28	Kickoff	D00	00:25	*TOUCHDOWN	6 - 50	2:03 .
FCS		F40	00:25	Kickoff	F40	00:00	End of half	3 - 0	0:25
DAVIDA	3rd	D37	12:00	Kickoff	FOO	09:57	*TOUCHDOWN	5 - 63	2:03
FCS		F40	09:52	Kickoff	D00	07:11	*TOUCHDOWN	5 - 60	2:41.
DAVIDA		D30	07:11	Kickoff	FOO	02:49	*TOUCHDOWN	10 - 70	4:22 .
FCS		F35	02:49	Kickoff	F44	02:01	Fumble	2 - 9	0:48
DAVIDA		F44	02:01	Fumble	FOO	01:16	*TOUCHDOWN	4 - 44	0:45.
FCS		F23	01:16	Kickoff	D24	10:36	Downs	6 - 53	2:40
DAVIDA	4th	D24	10:36	Downs	D15	07:51	Punt	4 - (9)	2:45
FCS		D47	07:51	Punt	F49	06:48	Punt	3 - (4)	1:03
DAVIDA		D07	06:48	Punt	FOO	06:31	*TOUCHDOWN	1 - 93	0:17
FCS		F36	06:31	Kickoff	D00	02:49	*TOUCHDOWN	12 - 64	3:42
DAVIDA		D47	02:49	Kickoff	F18	00:00	End of half	4 - 35	2:49.

# Play-by-Play Summary (1st quarter) Friendship Christian vs Davidson Academy (Nov 30, 2018 at Cookeville, Tenn.)

FCS captains: 2, 51,	59, 66	
	aptains: 34, 58, 3, 5	
	eceive and defend south end zone	
1-10 FCS 40	DAVIDAC ball on DAVIDAC40.	
	Izuchukwu, Ani kickoff 22 yards to the FCS38, Graves, Daniel return 5 yards to the FCS43	
1 10 505 42	(Duncan, Mikyan).	
1-10 FCS 43	PENALTY FCS false start (Hayslip, Camden) 5 yards to the FCS38.	
1-15 FCS 38 2-16 FCS 37	Seagraves, J. rush for loss of 1 yard to the FCS37 (Quinn, Aj).	
3-13 FCS 40	Robinson, J. rush for 3 yards to the FCS40 (Vetetoe, Jared). PENALTY FCS false start (Hayslip, Camden) 5 yards to the FCS35.	
3-18 FCS 35	Reece, Braden pass intercepted by Vetetoe, Jared at the DAVIDAC41, Vetetoe, Jared return	
3 10 103 33	18 yards to the FCS41 (Bridges, Lee), PENALTY DAVIDAC illegal block (Duncan, Mikyan) 10	
	yards to the DAVIDAC49, 1st and 10, DAVIDAC ball on DAVIDAC49.	
	3 plays, minus 8 yards, 1:11	
DAVIDSON ACADE	MY drive start at 10:49.	
1-10 Davidad		
2-7 FCS 48	Norton, Stone pass complete to Rice, Jaiden for 22 yards to the FCS26, 1ST DOWN DAVIDAC	P1
	(Champion, D.).	
1-10 FCS 26	Norton, Stone pass complete to Hewitt, Da joun for 4 yards to the FCS22 (Eskew, Jackson).	
2-6 FCS 22	Hewitt, Da'joun rush for 10 yards to the FCS12, 1ST DOWN DAVIDAC (Holcombe, Cade).	R2
1-10 FCS 12	Norton, Stone pass incomplete to Vetetoe, Jared (Champion, D.).	
2-10 FCS 12	Hewitt, Da'joun rush for 6 yards to the FCS6 (Gallatin, Ernie).	
3-4 FCS 06	PENALTY DAVIDAC false start 5 yards to the FCS11.	
3-9 FCS 11	Norton, Stone pass incomplete to Rice, Jaiden, QB hurry by Goolsby, Dylan, QB hurry by	
	Gallatin, Ernie.	
4-9 FCS 11	Norton, Stone pass incomplete to Rice, Jaiden.	
	8 plays, 40 yards, 2:56	
	STIAN drive start at 07:53.	
1-10 FCS 11	Seagraves, J. rush for 4 yards to the FCS15 (Pillow, Chris).	
2-6 FCS 15	PENALTY FCS false start (Gaines, Kaylor) 5 yards to the FCS10.	
2-11 FCS 10	Seagraves, J. rush for 7 yards to the FCS17 (Swann, Wilson).	
3-4 FCS 17	Seagraves, J. rush for 3 yards to the FCS20 (Pillow, Chris).	
4-1 FCS 20	Reece, Braden punt 33 yards to the DAVIDAC47, downed.	
	<i>3 plays, 9 yards, 2:10</i>	
	MY drive start at 05:43.	
1-10 Davidad		
2-10 Davidad		Х3
1 10 500 40	Ernie), PENALTY FCS face mask 15 yards to the FCS40, 1ST DOWN DAVIDAC.	
1-10 FCS 40 1-10 FCS 40	1st and 10. Swipper Criffin rush for 2 yards to the ECS28 (Owen, Debert: Callatin, Ernic)	
2-8 FCS 38	Swinea, Griffin rush for 2 yards to the FCS38 (Owen, Robert; Gallatin, Ernie).	
3-8 FCS 38	Norton, Stone pass incomplete to Rice, Jaiden. Norton, Stone sacked for loss of 10 yards to the FCS48 (Gallatin, Ernie).	
4-18 FCS 48	Norton, Stone punt 23 yards to the FCS25, downed.	
4-10 103 40	5 plays, 5 yards, 1:57	
	STIAN drive start at 03:46.	
1-10 FCS 25	Robinson, J. rush for 2 yards to the FCS27 (Vetetoe, Jared).	
2-8 FCS 27	Seagraves, J. rush for loss of 3 yards to the FCS24 (Oliphant, P.).	
3-11 FCS 24	Timeout Friendship Christian, clock 02:21.	
3-11 FCS 24	PENALTY FCS false start (Bare, Mitchell) 5 yards to the FCS19.	
3-16 FCS 19	Reece, Braden pass incomplete to Hayslip, Camden.	
4-16 FCS 19	Reece, Braden punt 38 yards to the DAVIDAC43, Oliphant, P. return 2 yards to the	
	DAVIDAC45 (McGregor, M.; Seagraves, J.).	
	3 plays, minus 6 yards, 1:39	
DAVIDSON ACADE	MY drive start at 02:07.	
1-10 Davidad	: 45 Swinea, Griffin rush for loss of 2 yards to the DAVIDAC43 (Smith, Luke).	
2-12 Davidad	: 43 Norton, Stone pass complete to Vetetoe, Jared for 4 yards to the DAVIDAC47 (Alexander,	
	Н.).	
3-8 Davidad	: 47 Norton, Stone pass complete to Cruse, Hunter for 12 yards to the FCS41, 1ST DOWN DAVIDAC	Ρ4
	(Eskew, Jackson).	
1-10 FCS 41	Norton, Stone pass intercepted by Eskew, Jackson at the FCS16, Eskew, Jackson return 0	
	yards to the FCS16, QB hurry by Owen, Robert.	
	<i>4 plays, 14 yards, 1:34</i>	
	STIAN drive start at 00:33.	
1-10 FCS 16	Robinson, J. rush for 5 yards to the FCS21 (Izuchukwu, Ani; Rawls, Bryce).	
	END OF 1st QUARTER: Davidson Academy 0, Friendship Christian 0	

### Play-by-Play Summary (1st quarter) Friendship Christian vs Davidson Academy (Nov 30, 2018 at Cookeville, Tenn.)

		Time		1st D	owns	5	Conver	sions			
Quarter Summary	Score	Poss	R	Р	Х	Т	3rd	4th	Rushing	Passing	Penalties
Friendship Christian	0	05:00	0	0	0	0	0-3	0-0	8-20	0-2-1-0	5-35
Davidson Academy	0	06:27	1	2	1	4	1-3	0-1	7-7	4-10-1-42	2-15

## Quickie Statistics (1st quarter) Friendship Christian vs Davidson Academy (Nov 30, 2018 at Cookeville, Tenn.)

	FCS	DAVIDAC
Score	0	0
FIRST DOWNS	0	4
RUSHES-YARDS (NET)	8-20	7-7
PASSING YDS (NET)	0	42
Passes Att-Comp-Int	2-0-1	10-4-1
TOTAL OFFENSE PLAYS-YARDS	10-20	17-49
Fumble Returns-Yards	0-0	0-0
Punt Returns-Yards	0-0	1-2
Kickoff Returns-Yards	1-5	0-0
Interception Returns-Yards	1-0	1-18
Punts (Number-Avg)	2-35.5	1-23.0
Fumbles-Lost	0-0	0-0
Penalties-Yards	5-35	2-15
Possession Time	05:00	06:27
Third-Down Conversions	0 of 3	1 of 3
Fourth-Down Conversions	0 of 0	0 of 1

#### Friendship Christian

Friendship Christian	Davidson Academy
RushingNo. Gain LossNetTDLgAvgRobinson, J.310010053.3Seagraves, J.514410072.0	RushingNo. Gain LossNetTDLgAvgHewitt, Da'joun4192170104.2Swinea, Griffin2220020.0Norton, Stone1010-1000-10.0
PassingC-A-IYdsTDLongSackReece, Braden0-2-1000	PassingC-A-IYdsTDLongSackNorton, Stone4-10-1420221
Receiving No. Yards TD Long	ReceivingNo.YardsTDLongRice, Jaiden122022Cruse, Hunter112012Vetetoe, Jared1404Hewitt, Da'joun1404
PuntingNo.YdsAvgLongIn20TBReece, Braden27135.53800	PuntingNo.YdsAvgLongIn20TBNorton, Stone12323.02300
Reece, Braden 2 71 35.5 38 0 0	Norton, Stone12323.02300Punt ReturnsNo.YardsTDLong

## Play-by-Play Summary (2nd quarter) Friendship Christian vs Davidson Academy (Nov 30, 2018 at Cookeville, Tenn.)

2-5 FCS		Start of 2nd quarter, clock 15:00.	<b>D</b> 1
2-5 FCS 1-10 FCS		Reece, Braden rush for 11 yards to the FCS32, 1ST DOWN FCS (Vetetoe, Jared). Robinson, J. rush for 3 yards to the FCS35 (Pillow, Chris).	R1
2-7 FCS		Reece, Braden rush for 1 yard to the FCS36 (Pillow, Chris).	
3-6 FCS		TEAM rush for loss of 6 yards to the FCS30, fumble by TEAM recovered by FCS Reece, Braden	
		at FCS21.	
snap over C	)B's head d	n 3rd down play	
4-21 FCS	5 21	Reece, Braden punt 49 yards to the DAVIDAC30, downed.	
		5 plays, 5 yards, 2:46	
		Y drive start at 09:47.	
		PENALTY DAVIDAC false start (Brockman, Jalen) 5 yards to the DAVIDAC25.	
		Hewitt, Da'joun rush for loss of 2 yards to the DAVIDAC23 (Gallatin, Ernie; Alexander, H.).	
2-17	Davidac .	Norton, Stone pass complete to Vetetoe, Jared for 12 yards to the DAVIDAC35 (Reeder,	
2 5	Dovidoo	Mac; Holcombe, Cade).	DE
3-5	Davidac 3	Norton, Stone pass complete to Rawls, Bryce for 19 yards to the FCS46, 1ST DOWN DAVIDAC (Champion, D.).	P5
1 10	FCS 46	PENALTY DAVIDAC substitution infraction 5 yards to the DAVIDAC49.	
	Davidac 4		
	Davidac -		
2-15	Davidac ·	Luke).	
3-11	FCS 47	Norton, Stone pass incomplete to Rice, Jaiden.	
	FCS 47	Norton, Stone punt 47 yards to the FCSO, touchback.	
		6 plays, 23 yards, 2:15	
RIENDSHI	P CHRIS	FIAN drive start at 07:32.	
1-10 FCS	5 20	Seagraves, J. pass complete to Holcombe, Cade for 80 yards to the DAVIDACO, 1ST DOWN FCS,	P2
		TOUCHDOWN, clock 07:18.	
1-G Dav	vidac 03	Kane, Neill kick attempt good.	
		Friendship Christian 7, Davidson Academy 0	
		<i>1 play, 80 yards, 0:14</i>	
		Kane, Neill kickoff 33 yards to the DAVIDAC27, Swinea, Griffin return 6 yards to the DAVIDAC33 (Eskew, Jackson;Ball, Elijah).	
		Y drive start at 07:18.	
		PENALTY DAVIDAC substitution infraction 5 yards to the DAVIDAC28.	
1-15	Davidac 1	Hewitt, Da'joun rush for 3 yards to the DAVIDAC31 (Smith, Luke).	
	Davidac 3		
	Davidac 3		
3-7	Davidac 3		P6
		(Champion, D.; Gallatin, Ernie).	
1-10	FCS 34	Norton, Stone pass incomplete to Swann, Wilson, QB hurry by Reeder, Mac, QB hurry by	
		Smith, Luke.	
2-10	FCS 34	Norton, Stone pass complete to Rice, Jaiden for 16 yards to the FCS18, 1ST DOWN DAVIDAC	Ρ7
		(Eskew, Jackson).	
1-10	FCS 18	Hewitt, Da'joun rush for 13 yards to the FCS5, 1ST DOWN DAVIDAC (Reeder, Mac; Gallatin,	R8
4 0	F00 65	Ernie). Time aut Erlandshin Chaistian shada 04,25	
	FCS 05	Timeout Friendship Christian, clock 04:35.	
	FCS 05	Hewitt, Da'joun rush for 5 yards to the FCS0, TOUCHDOWN, clock 04:31.	
I-G	FCS 03	Brooks, Lauren kick attempt failed.	
1-G	Davidac 4	Friendship Christian 7, Davidson Academy 6 40 PENALTY FCS personal foul 15 yards to the FCS45.	
1-0	Davidac ·	7 plays, 67 yards, 2:47	
		Izuchukwu, Ani kickoff 24 yards to the FCS21, Reeder, Mac return 0 yards to the FCS21,	
		fumble by Reeder, Mac recovered by DAVIDAC Trotter, Mj at FCS23.	
DAVIDSON	ACADEM	Y drive start at 04:31.	
	FCS 23	Hewitt, Da'joun rush for 4 yards to the FCS19 (Owen, Robert).	
2-6	FCS 19	Hewitt, Da'joun rush for no gain to the FCS19 (Smith, Luke).	
3-6	FCS 19	Norton, Stone pass complete to Vetetoe, Jared for 13 yards to the FCS6, 1ST DOWN DAVIDAC	P9
		(Owen, Robert).	
1-G	FCS 06	Hewitt, Da'joun rush for 1 yard to the FCS5 (Owen, Robert).	
2-G	FCS 05	Norton, Stone pass complete to Swann, Wilson for 5 yards to the FCS0, TOUCHDOWN, clock	
	F00 6 -	02:28.	
1-G	FCS 03	Brooks, Lauren kick attempt good.	
		Davidson Academy 13, Friendship Christian 7	
		<i>5 plays, 23 yards, 2:03</i> Jzuchukwu, Ani kickoff 42 yards to the ECS18, Champion, D. roturn 22 yards to the EC	
		Izuchukwu, Ani kickoff 42 yards to the FCS18, Champion, D. return 32 yards to the 50 yardline (Trotter, Mi)	
BIENIDOUI	р Сныс.	yardline (Trotter, Mj). FI AN drive start at 02:28.	
1-10 FCS		Seagraves, J. rush for 2 yards to the DAVIDAC48 (Swann, Wilson).	
		Seagraves, J. rush for 3 yards to the DAVIDAC45 (Swann, Wilson; Quinn, Aj).	

2-8 Davidac 48 Seagraves, J. rush for 3 yards to the DAVIDAC45 (Swann, Wilson; Quinn, Aj).
3-5 Davidac 45 Reece, Braden rush for 15 yards to the DAVIDAC30, 1ST DOWN FCS (Vetetoe, Jared).

### Play-by-Play Summary (2nd quarter) Friendship Christian vs Davidson Academy (Nov 30, 2018 at Cookeville, Tenn.)

1-10 Davidac 30 Seagraves, J. rush for 2 yards to the DAVIDAC28 (Quinn, Aj). 2-8 Davidac 28 TEAM pass incomplete.	
3-8 Davidac 28 Reece, Braden pass incomplete to Hayslip, Camden (Rice, Jaiden), PENALTY DAVIDAC pass interference (Rice, Jaiden) 14 yards to the DAVIDAC14, 1ST DOWN FCS, NO PLAY.	X4
1-10 Davidac 14 Seagraves, J. rush for 14 yards to the DAVIDACI4, 131 DOWN FCS, TOUCHDOWN, clock 00:25.	R5
1-G Davidac 03 Kane, Neill kick attempt good.	
Friendship Christian 14, Davidson Academy 13	
6 plays, 50 yards, 2:03	
Kane, Neill kickoff 35 yards to the DAVIDAC25, Swinea, Griffin return 8 yards to the	
DAVIDAC33 (Robinson, J.).	
DAVIDSON ACADEMY drive start at 00:25.	
1-10 Davidac 33 Timeout Friendship Christian, clock 00:19.	
1-10 Davidac 33 Norton, Stone rush for 8 yards to the DAVIDAC41 (Gallatin, Ernie).	
2-2 Davidac 41 Norton, Stone pass complete to Vetetoe, Jared for 12 yards to the FCS47, 1ST DOWN DAVIDAC	P10
(Hayslip, Camden).	
1-10 FCS 47 Timeout Davidson Academy, clock 00:04.	
1-10 FCS 47 Norton, Stone rush for 17 yards to the FCS30, 1ST DOWN DAVIDAC.	R11
End of half, clock 00:00.	
3 plays, 37 yards, 0:25	
END OF 2nd QUARTER: Friendship Christian 14, Davidson Academy 13	
Time 1st Downs Conversions	
Quarter Summary Score Poss R P X T 3rd 4th Rushing Passing Penalties	
Friendship Christian 14 04:30 3 1 1 5 1-2 0-0 9-36 1-2-0-80 2-20	
Davidson Academy 13 07:30 2 5 0 7 3-4 0-0 10-49 8-11-0-111 4-29	

#### Quickie Statistics (Halftime) Friendship Christian vs Davidson Academy (Nov 30, 2018 at Cookeville, Tenn.)

	FCS	DAVIDAC
Score	14	13
FIRST DOWNS	5	11
RUSHES-YARDS (NET)	17-56	17-56
PASSING YDS (NET)	80	153
Passes Att-Comp-Int	4-1-1	21-12-1
TOTAL OFFENSE PLAYS-YARDS	21-136	38-209
Fumble Returns-Yards	0-0	0-0
Punt Returns-Yards	0-0	1-2
Kickoff Returns-Yards	3-39	2-14
Interception Returns-Yards	1-0	1-18
Punts (Number-Avg)	3-40.0	2-35.0
Fumbles-Lost	2-1	0-0
Penalties-Yards	7-55	6-44
Possession Time	10:03	13:57
Third-Down Conversions	1 of 5	4 of 7
Fourth-Down Conversions	0 of 0	0 of 1

Davidson Academy

#### Friendship Christian

r nendsnip en	1311011	Davidson Academy	
Rushing Seagraves, J. Reece, Braden Robinson, J. TEAM	No. Gain Loss         Net         TD         Lg         Avg           9         35         4         31         1         14         3.4           3         27         0         27         0         15         9.0           4         13         0         13         0         5         3.2           1         0         15         -15         0         0-15.0	RushingNo. Gain LossNet THewitt, Da'joun1245441Norton, Stone3251015Swinea, Griffin220	D         Lg         Avg           1         13         3.4           0         17         5.0           0         2         0.0
<u>Passing</u> Reece, Braden TEAM	C-A-I         Yds         TD         Long         Sack           0-2-1         0         0         0         0           0-1-0         0         0         0         0	PassingC-A-IYdsTDNorton, Stone12-21-11531	Long Sack 30 1
Receiving Holcombe, Cade	No. Yards TD Long 1 80 1 80	ReceivingNo.YardsTDLoVetetoe, Jared5710Rice, Jaiden3420Rawls, Bryce1190Cruse, Hunter1120	90 <u>9</u> 30 22 19 12
<u>Punting</u> Reece, Braden	No.         Yds         Avg         Long         In20         TB           3         120         40.0         49         0         0	PuntingNo.YdsAvgLongNorton, Stone27035.04	
Punt Returns	No. Yards TD Long	Punt ReturnsNo. YardsTDLoOliphant, P.120	<u>ng</u> 2
<u>Kick Returns</u> Champion, D. Graves, Daniel	<u>No. Yards TD Long</u> 1 32 0 32 1 5 0 5	<u>Kick Returns No. Yards TD Lo</u> Swinea, Griffin 2 14 0	<u>ng</u> 8
Tackles Gallatin, Ernie Smith, Luke Owen, Robert Eskew, Jackson	UA-ATotalSacksTFL3-66.01.02.03-24.00.01.03-13.50.00.03-13.50.00.0	TacklesUA-ATotalSacksPillow, Chris4-04.00.0Vetetoe, Jared4-04.00.0Swann, Wilson2-12.50.0Quinn, Aj2-12.50.0	TFL 0.0 0.0 0.0 1.0
OtrTime2nd07:1804:3102:2800:25	Scoring Play FCS - Holcombe, Cade 80 yd pass from Seagraves, J. DAVIDAC - Hewitt, Da'joun 5 yd run (Bi DAVIDAC - Swann, Wilson 5 yd pass from Norton, Stor FCS - Seagraves, J. 14 yd run (Kane, N	rooks, Lauren kick failed), 7-67 2:47 ne (Brooks, Lauren kick), 5-23 2:03	V-H 7 - 0 7 - 6 7 - 13 14 - 13

## Play-by-Play Summary (3rd quarter) Friendship Christian vs Davidson Academy (Nov 30, 2018 at Cookeville, Tenn.)

FRIENDSHIP CHRISTIAN drive start at 01:16.

1-10 FCS 23 Robinson, J. rush for 2 yards to the FCS25 (Izuchukwu, Ani; Pillow, Chris).

#### Play-by-Play Summary (3rd quarter) Friendship Christian vs Davidson Academy (Nov 30, 2018 at Cookeville, Tenn.)

2-8 FCS 25 Reece, Braden pass complete to Eskew, Jackson for 49 yards to the DAVIDAC26, 1ST DOWN FCS P7 (Swann, Wilson).

1-10 Davidac 26 Reece,	Braden rush	n for 2 ya	rds to	the D	AVI	IDAC24 (C	Dlipha	nt, P.).			
END OF 3rd QUARTER: Davidson Academy 32, Friendship Christian 21											
	Ti	me	1st Do	owns		Conversi	ons				
Quarter Summary	Score Po	oss R	Р	Х	Т	3rd 4	4th	Rushing	Passing	Penalties	

Quarter Summary	Score	Poss	R	Р	Х		3rd	4th	Rushing	Passing	Penalties	
Friendship Christian	7	04:45	0	2	0	2	1-1	0-0	8-28	2-2-0-94	1-2	
Davidson Academy	19	07:15	4	4	0	8	3-3	0-0	11-66	6-8-0-131	3-20	

## Quickie Statistics (3rd quarter) Friendship Christian vs Davidson Academy (Nov 30, 2018 at Cookeville, Tenn.)

	FCS	DAVIDAC
Score	21	32
FIRST DOWNS	7	19
RUSHES-YARDS (NET)	25-84	28-122
PASSING YDS (NET)	174	284
Passes Att-Comp-Int	6-3-1	29-18-1
TOTAL OFFENSE PLAYS-YARDS	31-258	57-406
Fumble Returns-Yards	0-0	0-0
Punt Returns-Yards	0-0	1-2
Kickoff Returns-Yards	5-59	4-30
Interception Returns-Yards	1-0	1-18
Punts (Number-Avg)	3-40.0	2-35.0
Fumbles-Lost	3-2	1-0
Penalties-Yards	8-57	9-64
Possession Time	15:13	20:47
Third-Down Conversions	2 of 6	7 of 10
Fourth-Down Conversions	0 of 0	0 of 1

Davidson Academy

#### Friendship Christian

r nenusinp chi	Istiali	Davidson Academy						
Rushing Seagraves, J.	No. Gain Loss Net TD Lg Avg 14 57 4 53 2 14 3.8	Rushing No. Gain Los Hewitt, Da'joun 20 70	<u>s Net TD Lg Avg</u> 4 66 2 13 3.3					
Reece, Braden	5 31 0 31 0 15 6.2	Norton, Stone 5 53 1						
Robinson, J.	5 15 0 15 0 5 3.0		0 13 0 13 13.0					
TEAM	1 0 15 -15 0 0-15.0		2 0 0 2 0.0					
Passing	C-A-I Yds TD Long Sack	Passing C-A-I	<u>Yds TD Long Sack</u>					
Reece, Braden	2-4-1 94 0 49 0	Norton, Stone 18-29-1	284 3 38 1					
TEAM	0-1-0 0 0 0 0							
Receiving	No. Yards TD Long	Receiving No. Yards	TD Long					
Holcombe, Cade	1 80 1 80	Vetetoe, Jared 7 120	1 38					
Eskew, Jackson	1 49 0 49	Rice, Jaiden 6 88	1 33					
Hayslip, Camden	1 45 0 45	Cruse, Hunter 2 48	0 36					
5.		Rawls, Bryce 1 19	0 19					
Punting	No. Yds Avg Long In20 TB	Punting No. Yds A	Avg Long In20 TB					
Reece, Braden	3 120 40.0 49 0 0	Norton, Stone 2 70 3	5.0 47 0 1					
Punt Returns	No. Yards TD Long	Punt Returns No. Yards	TD Long					
	<u></u>	Oliphant, P. 1 2	0 2					
Kick Returns	No. Yards TD Long	Kick Returns No. Yards	TD Long					
Hayslip, Camden	1 0 0 0	Swinea, Griffin 3 28	0 14					
Graves, Daniel	1 5 0 5	Cruse, Hunter 1 2	0 0					
Tackles	UA-A Total Sacks TFL	Tackles UA-A Total	Sacks TFL					
Gallatin, Ernie	3-7 6.5 1.0 2.0	Pillow, Chris 4-2 5.0						
Owen, Robert	4-4 6.0 0.0 0.0	Swann, Wilson 4-1 4.5	0.0 0.0					
Eskew, Jackson	5-1 5.5 0.0 0.0	Vetetoe, Jared 4-0 4.0	0.0 0.0					
Smith, Luke	4-2 5.0 0.0 1.0	Izuchukwu, Ani 1-4 3.0	0.0 0.0					
Qtr Time	Scoring Play		V-H					
2nd 07:18	FCS - Holcombe, Cade 80 yd pass from Seagraves, J.	(Kane, Neill kick), 1-80 0:14	7 - 0					
04:31	DAVIDAC - Hewitt, Da'joun 5 yd run (Br		7 7 - 6					
02:28	DAVIDAC - Swann, Wilson 5 yd pass from Norton, Stor		7 - 13					
00:25	FCS - Seagraves, J. 14 yd run (Kane, N		14 - 13					
3rd 09:57	DAVIDAC - Vetetoe, Jared 38 yd pass from Norton, Sto		14 - 19					
07:11	FCS - Seagraves, J. 4 yd run (Kane, Ne		21 - 19					
02:49	DAVIDAC - Rice, Jaiden 33 yd pass from Norton, Stone		21 - 26					
01:16	DAVIDAC - Hewitt, Da'joun 2 yd run (Br	ooks, Lauren kick failed), 4-44 0:45	5 21 - 32					

# Play-by-Play Summary (4th quarter) Friendship Christian vs Davidson Academy (Nov 30, 2018 at Cookeville, Tenn.)

2-8 Davidac 24		
2-8 Davidac 24		
3-6 Davidac 22		
3-17 Davidac 33	yards to the DAVIDAC33, NO PLAY. Reece, Braden pass complete to Eskew, Jackson for 9 yards to the DAVIDAC24 (Swann,	
J-17 Davidae JJ	Wilson).	
4-8 Davidac 24	Timeout Friendship Christian, clock 10:44.	
4-8 Davidac 24	Timeout Friendship Christian, clock 10:44.	
4-8 Davidac 24	Hayslip, Camden pass incomplete to Holcombe, Cade (Duncan, Mikyan).	
	6 plays, 53 yards, 2:40	
	/IY drive start at 10:36.	
	24 PENALTY FCS substitution infraction 5 yards to the DAVIDAC29.	
	Hewitt, Da'joun rush for 12 yards to the DAVIDAC41, 1ST DOWN DAVIDAC (Holcombe, Cade).	R20
1-10 Davidac		
2-8 Davidac 3-6 Davidac	<ul> <li>Hewitt, Da'joun rush for 2 yards to the DAVIDAC45 (Holcombe, Cade).</li> <li>Norton, Stone rush for 13 yards to the FCS42, out-of-bounds, PENALTY DAVIDAC holding</li> </ul>	
3-0 Davidac	(Muirhead, I.) 19 yards to the DAVIDAC26, NO PLAY.	
3-25 Davidac	26 Norton, Stone sacked for loss of 11 yards to the DAVIDAC15 (Holcombe, Cade).	
	15 Norton, Stone punt 32 yards to the DAVIDAC47, downed.	
	4 plays, minus 9 yards, 2:45	
FRIENDSHIP CHRIS	STIAN drive start at 07:51.	
1-10 Davidac 47	Reece, Braden rush for loss of 4 yards to the FCS49 (Swinea, Griffin).	
2-14 FCS 49	Reece, Braden pass incomplete to Hayslip, Camden, QB hurry by Swinea, Griffin.	
3-14 FCS 49	Reece, Braden pass incomplete to Hayslip, Camden.	
4-14 FCS 49	Reece, Braden punt 44 yards to the DAVIDAC7, out-of-bounds.	
	3 plays, minus 4 yards, 1:03	
	/Y drive start at 06:48.	504
1-10 Davidac	07 Norton, Stone pass complete to Rice, Jaiden for 93 yards to the FCS0, 1ST DOWN DAVIDAC,	P21
1-G FCS 03	TOUCHDOWN, clock 06:31. Brooks, Lauren kick attempt good.	
1-G FCS 03	Davidson Academy 39, Friendship Christian 21	
	1 play, 93 yards, 0:17	
	Izuchukwu, Ani kickoff 30 yards to the FCS30, Reeder, Mac return 6 yards to the FCS36.	
FRIENDSHIP CHRIS	STIAN drive start at 06:31.	
1-10 FCS 36	Reece, Braden pass incomplete to Porter, Andrew.	
2-10 FCS 36	Reece, Braden rush for loss of 1 yard to the FCS35 (Izuchukwu, Ani), PENALTY DAVIDAC face	X8
	mask (Izuchukwu, Ani) 15 yards to the 50 yardline, 1ST DOWN FCS.	
1-10 FCS 50	1st and 10.	
1-10 FCS 50	Reece, Braden pass incomplete to Hayslip, Camden.	
2-10 FCS 50 3-6 Davidac 46	Robinson, J. rush for 4 yards to the DAVIDAC46 (Izuchukwu, Ani). Reece, Braden rush for 7 yards to the DAVIDAC39, 1ST DOWN FCS (Oliphant, P.; Russell,	R9
3-0 Davidac 40	Canaan).	Κ7
1-10 Davidac 39	Reece, Braden pass incomplete to Hayslip, Camden, QB hurry by Rawls, Bryce.	
2-10 Davidac 39	Reece, Braden pass incomplete to Seagraves, J.	
3-10 Davidac 39	Timeout Friendship Christian, clock 04:28.	
	Reece, Braden pass incomplete to Champion, D	
	Reece, Braden pass complete to Champion, D. for 12 yards to the DAVIDAC27, 1ST DOWN FCS.	P10
1-10 Davidac 27	Reece, Braden pass incomplete to Eskew, Jackson.	
2-10 Davidac 27	Reece, Braden pass complete to Eskew, Jackson for 3 yards to the DAVIDAC24 (Quinn, Aj).	
3-7 Davidac 24	Reece, Braden pass complete to Eskew, Jackson for 24 yards to the DAVIDACO, 1ST DOWN FCS,	P11
	TOUCHDOWN, clock 02:49.	
1-G Davidac 03	Kane, Neill kick attempt failed. Davidson Academy 39, Friendship Christian 27	
	12 plays, 64 yards, 3:42	
	Kane, Neill kickoff 13 yards to the DAVIDAC47, on-side kick, recovered by DAVIDAC	
	Puckett, David on DAVIDAC47.	
DAVIDSON ACADEM	/Y drive start at 02:49.	
	47 Hewitt, Da'joun rush for 2 yards to the DAVIDAC49 (Seagraves, J.).	
	49 PENALTY DAVIDAC substitution infraction (Izuchukwu, Ani) 5 yards to the DAVIDAC44.	
2-13 Davidac		
3-6 FCS 49	Hewitt, Da'joun rush for 32 yards to the FCS17, 1ST DOWN DAVIDAC (Champion, D.).	R22
1-10 FCS 17	TEAM rush for loss of 1 yard to the FCS18.	
	End of game, clock 00:00.	
	<i>4 plays, 35 yards, 2:49</i> ELNAL SCOPE: Davidson Academy 20, Eriondobin Christian 27	1
	FINAL SCORE: Davidson Academy 39, Friendship Christian 27	

### Play-by-Play Summary (4th quarter) Friendship Christian vs Davidson Academy (Nov 30, 2018 at Cookeville, Tenn.)

		Time		1st D	owns	5	Convers	ions			
Quarter Summary	Score	Poss	R	Р	Х	Т	3rd	4th	Rushing	Passing	Penalties
Friendship Christian	6	06:09	1	2	1	4	2-5	1-2	5-8	4-13-0-48	2-16
Davidson Academy	7	05:51	2	1	0	3	1-2	0-0	8-45	1-1-0-93	3-39

## Quickie Statistics (4th quarter) Friendship Christian vs Davidson Academy (Nov 30, 2018 at Cookeville, Tenn.)

	FCS	DAVIDAC
Score	27	39
FIRST DOWNS	11	22
RUSHES-YARDS (NET)	30-92	36-167
PASSING YDS (NET)	222	377
Passes Att-Comp-Int	19-7-1	30-19-1
TOTAL OFFENSE PLAYS-YARDS	49-314	66-544
Fumble Returns-Yards	0-0	0-0
Punt Returns-Yards	0-0	1-2
Kickoff Returns-Yards	6-65	4-30
Interception Returns-Yards	1-0	1-18
Punts (Number-Avg)	4-41.0	3-34.0
Fumbles-Lost	3-2	1-0
Penalties-Yards	10-73	12-103
Possession Time	21:22	26:38
Third-Down Conversions	4 of 11	8 of 12
Fourth-Down Conversions	1 of 2	0 of 1

Davidson Academy

#### Friendship Christian

Theriaship on	15(1011	Davidson neddenny			
Rushing	No. Gain Loss Net TD Lg Avg	Rushing No.	Gain Loss Net TI	D Lg Avg	
Seagraves, J.	15 59 4 55 2 14 3.7	Hewitt, Da'joun 26		2 32 4.7	
Reece, Braden	8 38 5 33 0 15 4.1	Norton, Stone 6		0 25 5.3	
Robinson, J.	6 19 0 19 0 5 3.2	Rice, Jaiden 1		0 13 13.0	
TEAM	1 0 15 -15 0 0-15.0	Swinea, Griffin 2		0 2 0.0	
Passing	C-A-I Yds TD Long Sack	Passing C	A-I Yds TD L	ong Sack	
Reece, Braden	6-16-1 142 1 49 0		P-30-1 377 4	93 2	
Hayslip, Camden	0-1-0 0 0 0 0			,0 L	
nayshp, oanach					
Receiving	No. Yards TD Long	Receiving No	. Yards TD Lor	na	
Eskew, Jackson	4 85 1 49			73	
Holcombe, Cade	1 80 1 80			38	
Hayslip, Camden	1 45 0 45			36	
	1 12 0 12			19	
Champion, D.	1 12 0 12	Rawls, Bryce	1 19 0	19	
Punting	No. Yds Avg Long In20 TB	Punting No.	Yds Ava Lona	In20 TB	
Reece, Braden	4 164 41.0 49 1 0	Norton, Stone 3	Yds Avg Long 102 34.0 47	0 1	
Punt Returns	No. Yards TD Long	Punt Returns No	. Yards TD Lor	q	
		Oliphant, P.	1 2 0	2	
Kick Returns	No. Yards TD Long	Kick Returns No	. Yards TD Lor	a	
Reeder, Mac	2 8 0 6			4	
Champion, D.	1 32 0 32		1 2 0	0	
· · · · · · · · · · · · · · · · · · ·		<b>,</b>			
Tackles	UA-A Total Sacks TFL	Tackles UA	-A Total Sacks	TFL	
Holcombe, Cade	5-4 7.0 1.0 1.5	Swann, Wilson 5-	1 5.5 0.0	0.0	
Owen, Robert	4-6 7.0 0.0 0.0	Pillow, Chris 4-	2 5.0 0.0	0.0	
Gallatin, Ernie	3-7 6.5 1.0 2.0	Izuchukwu, Ani 3-		1.0	
Smith, Luke	4-4 6.0 0.0 1.0	Vetetoe, Jared 4-		0.0	
<u>Qtr</u> Time	Scoring Play			V-H	
2nd 07:18	FCS - Holcombe, Cade 80 yd pass from Seagraves, J.	(Kane, Neill kick), 1-80 0:14		7 - 0	
04:31	DAVIDAC - Hewitt, Da'joun 5 yd run (Br		7-67 2:47	7 - 6	
02:28	DAVIDAC - Swann, Wilson 5 yd pass from Norton, Stor			7 - 13	
00:25	FCS - Seagraves, J. 14 yd run (Kane, N			14 - 13	
3rd 09:57	DAVIDAC - Vetetoe, Jared 38 yd pass from Norton, Sto		3 2.08	14 - 19	
07:11			0 2.00	21 - 19	
02:49	FCS - Seagraves, J. 4 yd run (Kane, Neill kick), 5-60 2:41       21 - 19         DAVIDAC - Rice, Jaiden 33 yd pass from Norton, Stone (Brooks, Lauren kick), 10-70 4:22       21 - 26				
01:16	DAVIDAC - Hewitt, Da'joun 2 yd run (Br		1 11 0.15	21 - 20	
	DAVIDAC - Newritt, Da Jour 2 yu run (Br DAVIDAC - Rice, Jaiden 93 yd pass from Norton, Stone		4-44 0.40	21 - 32	
02:49	FCS - Eskew, Jackson 24 yd pass from Reece, Braden	(Natie, Nelli Kick Talleu), 12-64 3:42		27 - 39	

## Quickie Statistics (Final) Friendship Christian vs Davidson Academy (Nov 30, 2018 at Cookeville, Tenn.)

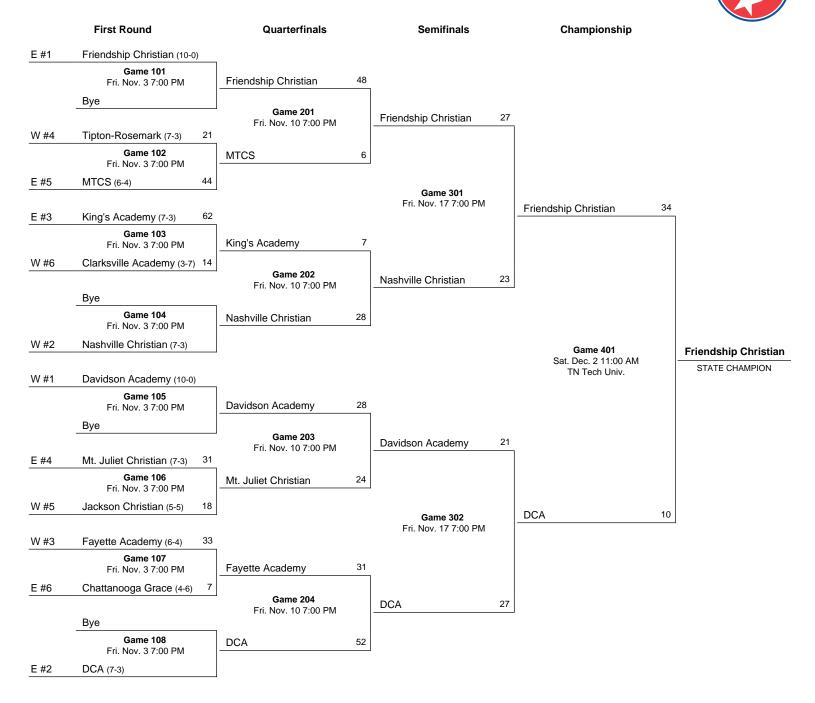
	FCS	DAVIDAC
Score	27	39
FIRST DOWNS	11	22
RUSHES-YARDS (NET)	30-92	36-167
PASSING YDS (NET)	222	377
Passes Att-Comp-Int	19-7-1	30-19-1
TOTAL OFFENSE PLAYS-YARDS	49-314	66-544
Fumble Returns-Yards	0-0	0-0
Punt Returns-Yards	0-0	1-2
Kickoff Returns-Yards	6-65	4-30
Interception Returns-Yards	1-0	1-18
Punts (Number-Avg)	4-41.0	3-34.0
Fumbles-Lost	3-2	1-0
Penalties-Yards	10-73	12-103
Possession Time	21:27	26:33
Third-Down Conversions	4 of 11	8 of 12
Fourth-Down Conversions	1 of 2	0 of 1
Red-Zone Scores-Chances	2-2	4-6

Davidson Academy

#### Friendship Christian

r nenusinp ch	1311411	Daviuson Academy	
Rushing Seagraves, J. Reece, Braden Robinson, J. TEAM	No. Gain Loss         Net         TD         Lg         Avg           15         59         4         55         2         14         3.7           8         38         5         33         0         15         4.1           6         19         0         19         5         3.2           1         0         15         -115         0         0-15.0	RushingNo. Gain LossHewitt, Da'joun261274Norton, Stone65321Rice, Jaiden1130Swinea, Griffin222	123         2         32         4.7           32         0         25         5.3           13         0         13         13.0
<u>Passing</u> Reece, Braden Hayslip, Camden	C-A-IYdsTDLongSack6-16-114214900-1-00000		ds TD Long Sack 77 4 93 2
<u>Receiving</u> Eskew, Jackson Holcombe, Cade Hayslip, Camden Champion, D.	No.YardsTDLong485149180180145045112012	ReceivingNo. YardsRice, Jaiden7Vetetoe, Jared7Cruse, Hunter2Rawls, Bryce1	TD         Long           2         93           1         38           0         36           0         19
<u>Punting</u> Reece, Braden	No.         Yds         Avg         Long         In20         TB           4         164         41.0         49         1         0	PuntingNo.YdsAvNorton, Stone310234	vg Long In20 TB 1.0 47 0 1
Punt Returns	No. Yards TD Long	Punt ReturnsNo.YardsOliphant, P.12	TD Long 0 2
Kick Returns Reeder, Mac Champion, D.	No.         Yards         TD         Long           2         8         0         6           1         32         0         32	Kick ReturnsNo.YardsSwinea, Griffin328Cruse, Hunter12	<u>TD Long</u> 0 14 0 0
<u>Tackles</u> Holcombe, Cade Owen, Robert Gallatin, Ernie Smith, Luke	UA-ATotalSacksTFL5-47.01.01.54-67.00.00.03-76.51.02.04-46.00.01.0	TacklesUA-ATotalSwann, Wilson5-15.5Pillow, Chris4-25.0Izuchukwu, Ani3-45.0Vetetoe, Jared4-04.0	SacksTFL0.00.00.00.00.01.00.00.0
Otr         Time           2nd         07:18           04:31         02:28           00:25	Scoring Play FCS - Holcombe, Cade 80 yd pass from Seagraves, J. DAVIDAC - Hewitt, Da'joun 5 yd run (Br DAVIDAC - Swann, Wilson 5 yd pass from Norton, Stor FCS - Seagraves, J. 14 yd run (Kane, N	rooks, Lauren kick failed), 7-67 2:47 ne (Brooks, Lauren kick), 5-23 2:03 eill kick), 6-50 2:03	V-H 7 - 0 7 - 6 7 - 13 14 - 13
3rd         09:57           07:11         02:49           01:16         06:31           4th         02:49	DAVIDAC - Vetetoe, Jared 38 yd pass from Norton, Stor FCS - Seagraves, J. 4 yd run (Kane, Ne DAVIDAC - Rice, Jaiden 33 yd pass from Norton, Store DAVIDAC - Hewitt, Da'joun 2 yd run (Bi DAVIDAC - Rice, Jaiden 93 yd pass from Norton, Store FCS - Eskew, Jackson 24 yd pass from Reece, Braden	ill kick), 5-60 2:41 e (Brooks, Lauren kick), 10-70 4:22 rooks, Lauren kick failed), 4-44 0:45 e (Brooks, Lauren kick), 1-93 0:17	14 - 19 21 - 19 21 - 26 21 - 32 21 - 39 27 - 39

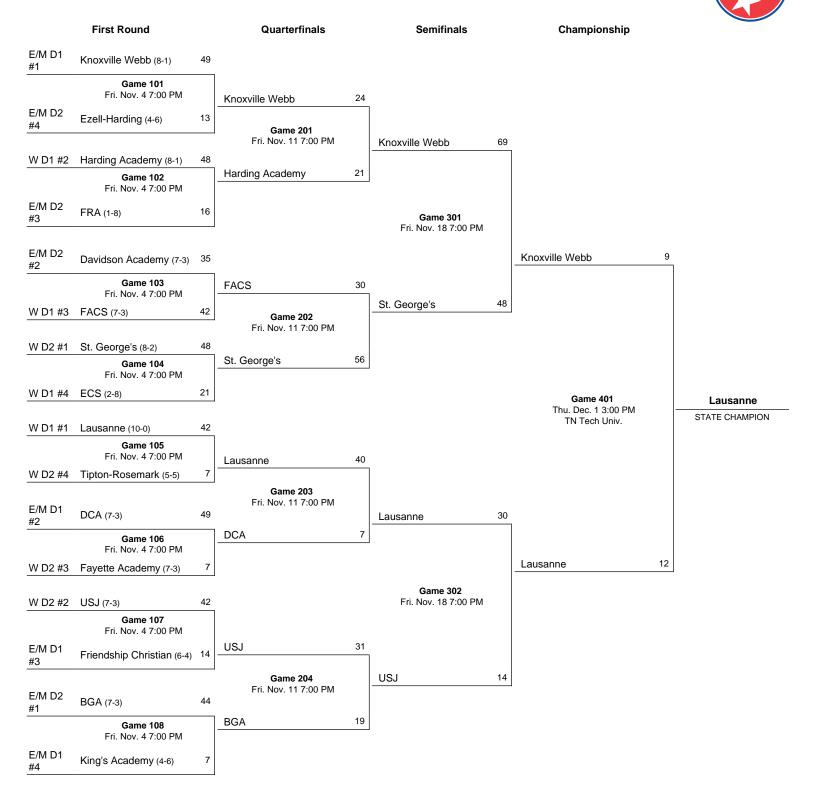
#### November 3 - December 2, 2017



#### Notes:

All times are local time. In the semifinal round the higher seeded team in each bracket shall host. If the two teams are the same seed, in odd-numbered years the top team in each bracket shall be the host team.

#### November 4 - December 3, 2016



#### Notes:

All times are local time. In the semifinal round the higher seeded team in each bracket shall host. If the two teams are the same seed, in even-numbered years the bottom team in each bracket shall be the host team.

#### November 6 - December 5, 2015



#### Notes:

All times are local time. In the semifinal round the higher seeded team in each bracket shall host. If the two teams are the same seed, in odd-numbered years the top team in each bracket shall be the host team.

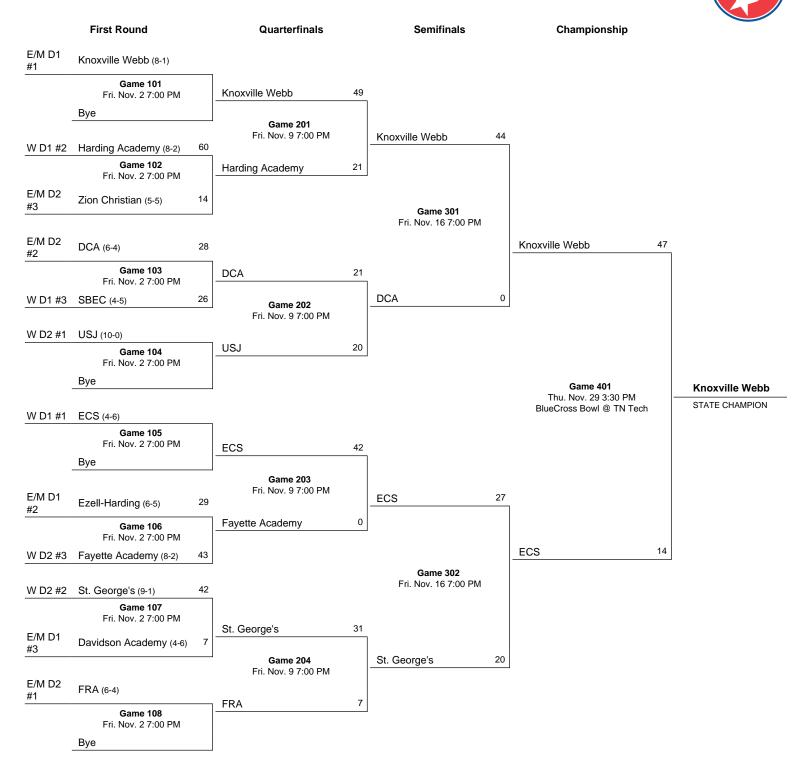
#### November 7 - December 4, 2014



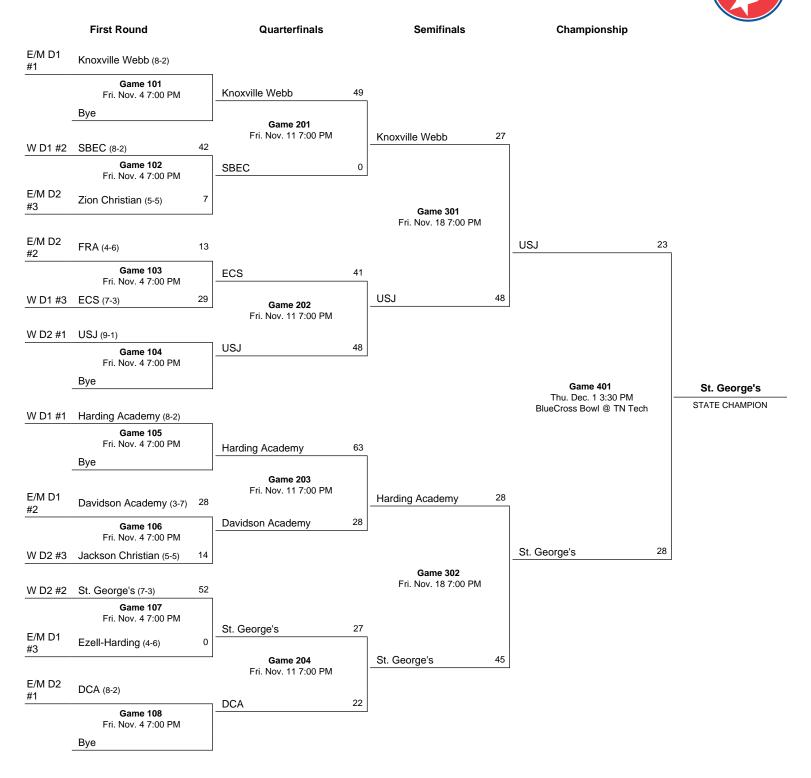
#### November 8 - December 5, 2013



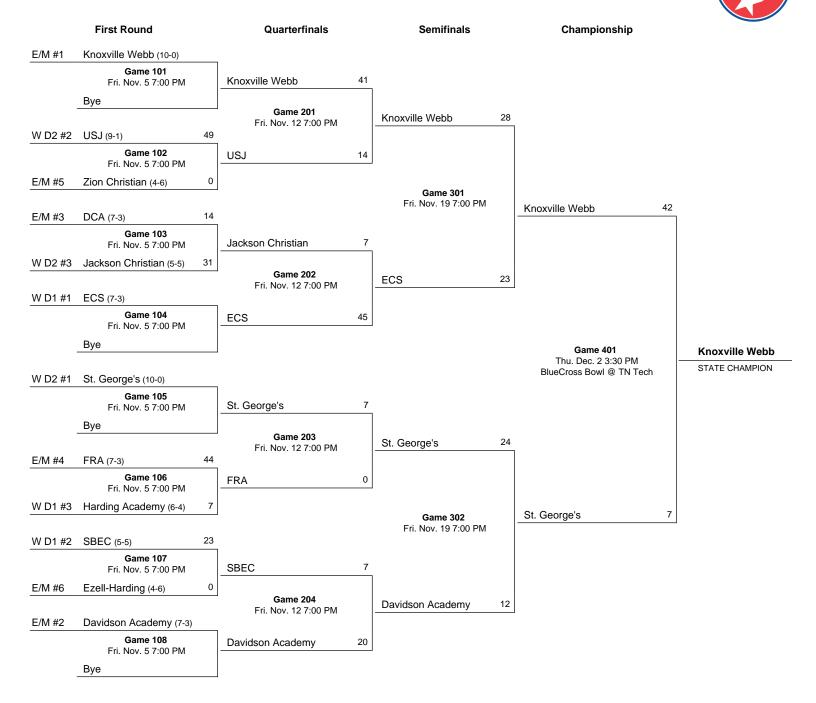
#### November 2 - November 29, 2012



#### November 4 - December 1, 2011

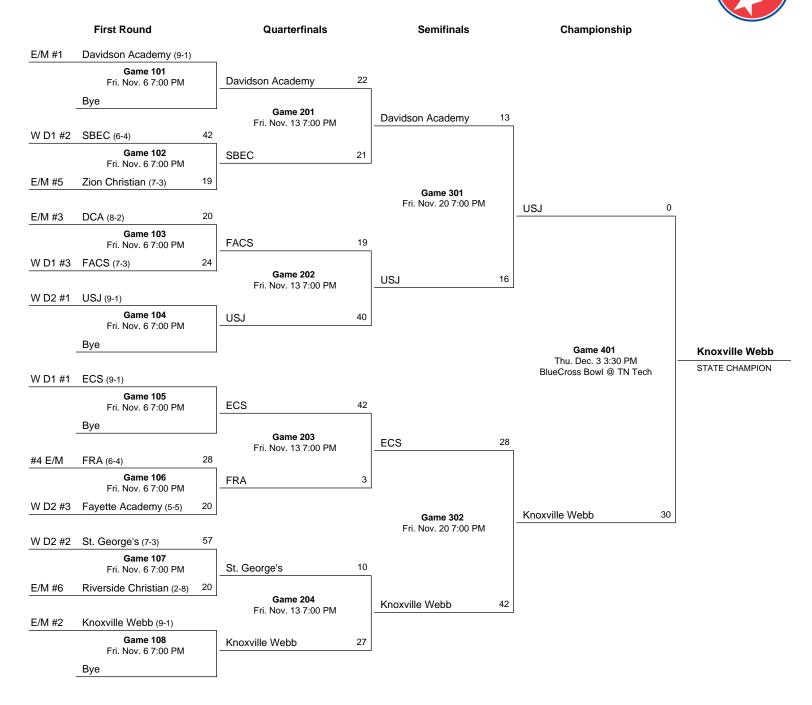


#### November 5 - December 2, 2010



# 2009 Division II Class A Football Playoffs

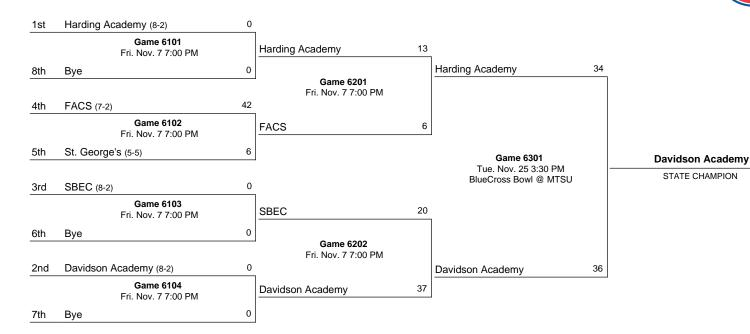
# November 6 - December 3, 2009



Notes:

# 2008 Division II Class A Football Playoffs

November 7 - November 25, 2008 -



Notes:

# Scoring Summary

### Scoring Summary (Final)

2008 Blue Cross Bowl

#### Davidson Academy vs Harding Academy (Nov 25, 2008 at Murfreesboro, TN)

Davidson Academy (10-2) vs. Harding Academy (9-3)

Date: Nov 25, 2008 • Site: Murfreesboro, TN • Stadium: Floyd • Attendance:

Score by Quarters	1	2	3	4	Score
Davidson Academy	7	12	7	10	36
Harding Academy	7	7	7	13	34

sco	RINGS	SUMMARY		DAVID - HARDING
1st	05:45	DAVID	Goodwin, S. 13 yd pass from Williams, J. (Sandlin, Cody kick)	
			12 plays, 61 yards, TOP 6:15	7 - 0
	02:44	HARDING	Branch, Phillip 1 yd run (Ragin, Conor kick)	
			7 plays, 80 yards, TOP 3:01	7 - 7
2nd	04:43	DAVID	Williams, J. 6 yd run (Sandlin, Cody kick failed)	
			8 plays, 59 yards, TOP 4:44	13 - 7
	03:07	HARDING	Brown, Marlon 73 yd run (Ragin, Conor kick)	
			3 plays, 80 yards, TOP 1:36	13 - 14
	00:35	DAVID	Sandlin, Cody 13 yd run (Sandlin, Cody kick failed)	
<u> </u>		<b>D A J (D</b>	7 plays, 77 yards, TOP 2:32	19 - 14
3rd	07:30	DAVID	Sandlin, Cody 38 yd pass from Hood, Jordan (Sandlin, Cody kick)	0/ 1/
	04.40		6 plays, 60 yards, TOP 2:31	26 - 14
	04:49	HARDING	Brown, Marlon 23 yd run (Ragin, Conor kick)	24 21
1th	11:12	סועאס	6 plays, 80 yards, TOP 2:41 Sandlin, Cody 28 yd field goal	26 - 21
411	11.12	DAVID	11 plays, 57 yards, TOP 5:37	29 - 21
	08:17	HARDING	Brown, Marlon 67 yd pass from Branch, Phillip (Brown, Marlon rush failed)	27-21
			6 plays, 80 yards, TOP 2:55	29 - 27
	03:44	DAVID	Sandlin, Cody 31 yd pass from Hood, Jordan (Sandlin, Cody kick)	
			7 plays, 50 yards, TOP 4:33	36 - 27
	02:49	HARDING	Brown, Marlon 55 yd pass from Branch, Phillip (Ragin, Conor kick)	
			6 plays, 72 yards, TOP 0:55	36 - 34
		Referee: Northcut Tempera Offensiv	time: 1:00 PM • End of Game: 3:35 • Total elapsed time: 2:25 John Todd • Umpire: Dick Pack • Linesman: Tony Beyer • Line judge: Mike t • Back judge: Barry Wood • Scorer: Layman/Morris • ture: 46 • Wind: West 14 • Weather: Clear e MVP: Marlon Brown (#22) Harding Academy re MVP: Scotty Hamilton (#21) Davidson Academy	

Defensive MVP: Scotty Hamilton (#21) Davidson Academy

# **Team Statistics**

#### Team Statistics (Final) 2008 Blue Cross Bowl

Davidson Academy vs Harding Academy (Nov 25, 2008 at Murfreesboro, TN)

emy vs Harding Academy (No		
Team Totals	DAVID	HARDING
FIRST DOWNS	19	13
Rushing	10	7
Passing	8	6
Penalty	1	0
NET YARDS RUSHING	215	191
Rushing Attempts	46	22
Average Per Rush	4.7	8.7
Rushing Touchdowns	2	3
Yards Gained Rushing	233	213
Yards Lost Rushing	18	22
NET YARDS PASSING	164	280
Completions-Attempts-Int	9-12-0	14-18-0
Average Per Attempt	13.7	15.6
Average Per Completion	18.2	20.0
Passing Touchdowns	3	2
TOTAL OFFENSE YARDS	379	471
Total offense plays	58	40
Average Gain Per Play	6.5	11.8
Fumbles: Number-Lost	1-0	1-0
Penalties: Number-Yards	5-40	8-35
PUNTS-YARDS	1-56	2-68
Average Yards Per Punt	56.0	34.0
Net Yards Per Punt	56.0	34.0
Inside 20	1	0
50+ Yards	1	0
Touchbacks	0	0
Fair catch	0	0
KICKOFFS-YARDS	7-390	4-216
Average Yards Per Kickoff	55.7	54.0
Net Yards Per Kickoff	35.9	26.2
Touchbacks	5	0
Punt returns: Number-Yards-TD	0-0-0	0-0-0
Average Per Return	0.0	0.0
Kickoff returns: Number-Yds-TD	5-111-0	2-39-0
Average Per Return	22.2	19.5
Interceptions: Number-Yds-TD	0-0-0	0-0-0
Fumble Returns: Number-Yds-TD	0-0-0	0-0-0
Miscellaneous Yards	0	0
Possession Time	31:07	16:53
1st Quarter	8:21	3:39
2nd Quarter	7:16	4:44
3rd Quarter	7:20	4:40
4th Quarter	8:10	3:50
Third-Down Conversions	5 of 10	6 of 9
Fourth-Down Conversions	3 of 3	1 of 1
Red-Zone Scores-Chances	4-4	2-2
Sacks By: Number-Yards	1-7	1-4
PAT Kicks	3-5	4-4
Field Goals	1-1	0-0

# **Individual Statistics**

**Individual Statistics (Final)** 2008 Blue Cross Bowl

Davidson Academy vs Harding Academy (Nov 25, 2008 at Murfreesboro, TN)

RUSHING	No.	Gain	Loss	Net	TD	Lg	Avg.
Williams, J.	37	189	10	179	1	40	4.8
Sandlin, Cody	2	25	0	25	1	13	12.5
Hood, Jordan	5	19	5	14	0	11	2.8
TEAM	2	0	3	-3	0	0	-1.5
Totals	46	233	18	215	2	40	4.7

PASSING	Cmp-Att-Int		Yds	TD	Long	Sack	
Hood, Jordan	8-11-0		151	2	38	1	
Williams, J.	1-1-0		13	1	13	0	
Totals	9-12-0		164	3	38	1	
RECEIVING	No.	Yds	TD	Lg			
Sandlin, Cody	6	136	2	38			
Goodwin, S.	2	25	1	13			
Arrington, B.	1	3	0	3			
Totals	9	164	3	38			

PUNTING	No.	Yds	Avg	Lo	ong	In20	) TE	3	
Sandlin, Cody	1	56	56.0		56	1	0	)	
Totals	1	56	56.0		56	1	0	)	
	F	Punts	5	Ki	cko	ffs	Int	terce	p
ALL RETURNS	No	Yds	La	No	Yds	La	No	Yds	L

								-
0	0	0	1	1	1	0	0	0
0	0	0	3	81	33	0	0	0
0	0	0	1	29	29	0	0	0
0	0	0	5	111	33	0	0	0
	0	0 0 0	0 0 0 0 0 0	0 0 0 3 0 0 0 1	0 0 0 3 81 0 0 0 1 29	0 0 0 3 81 33 0 0 0 1 29 29	0 0 0 3 81 33 0 0 0 0 1 29 29 0	0       0       0       3       81       33       0         0       0       0       1       29       29       0       0

ALL PURPOSE	Rush	Rcv	KR	PR	IR	Total
Williams, J.	179	0	29	0	0	208
Sandlin, Cody	25	136	0	0	0	161
Woodis, Colby	0	0	81	0	0	81
Goodwin, S.	0	25	0	0	0	25
Hood, Jordan	14	0	0	0	0	14
Arrington, B.	0	3	0	0	0	3
Allison, J.	0	0	1	0	0	1
TEAM	-3	0	0	0	0	-3
Totals	215	164	111	0	0	490

#### FIELD GOAL ATTEMPTS

Sandlin, Cody 4th 11:12 28 yards Good

KICKOFFS	No.	Yds	ΤВ	OB	Avg.
Sandlin, Cody	7	390	5	0	55.7

Harding Academy											
RUSHING	No.	Gain	Loss	Net	TD	Lg	Avg.				
Brown, Marlon	8	143	4	139	2	73	17.4				
Chick, Drew	3	38	4	34	0	35	11.3				
Branch, Phillip	9	30	9	21	1	15	2.3				
Adkins, James	1	2	0	2	0	2	2.0				
Stittiams, K.	1	0	5	-5	0	0	-5.0				
Totals	22	213	22	191	3	73	8.7				
PASSING	Cmp-Att-Int		nt Yd	s TD	Lo	ng	Sack				

PASSING	Cmp-Att-Int	Yds	TD	Long	Sack	
Branch, Phillip	14-18-0	280	2	67	1	
Totals	14-18-0	280	2	67	1	

RECEIVING	No.	Yds	TD	Lg
Stittiams, K.	8	60	0	12
Brown, Marlon	4	199	2	67
Adkins, James	1	12	0	12
Brown, Matt	1	9	0	9
Totals	14	280	2	67

PUNTING	No.	Yds	Avg	Long	In20	тв	
Hannah, Stephen	2	68	34.0	39	0	0	
Totals	2	68	34.0	39	0	0	

	F	Punts		Ki	ckoff	ſs	Intercept		
ALL RETURNS	No	Yds	Lg	No	Yds	Lg	No	Yds	Lg
Brown, Marlon	0	0	0	1	38	38	0	0	0
Adkins, James	0	0	0	1	1	1	0	0	0
Totals	0	0	0	2	39	38	0	0	0

#### ALL PURPOSE Rush Rcv KR PR IR Total

139	199	38	0	0	376
-5	60	0	0	0	55
34	0	0	0	0	34
21	0	0	0	0	21
2	12	1	0	0	15
0	9	0	0	0	9
191	280	39	0	0	510
	-5 34 21 2 0	-5 60 34 0 21 0 2 12 0 9	$\begin{array}{cccc} -5 & 60 & 0 \\ 34 & 0 & 0 \\ 21 & 0 & 0 \\ 2 & 12 & 1 \\ 0 & 9 & 0 \end{array}$	$\begin{array}{cccccccccccccccccccccccccccccccccccc$	$\begin{array}{cccccccccccccccccccccccccccccccccccc$

#### FIELD GOAL ATTEMPTS

KICKOFFS	No.	Yds	ΤВ	ОВ	Avg.
Ragin, Conor	4	216	0	0	54.0

FUMBLES: Davidson Academy-Hood, Jordan 1-0. Harding Academy-Chick, Drew 1-0.

Lq

# **Drive Chart**

Drive Chart (Final) 2008 Blue Cross Bowl

Davidson Academy vs Harding Academy (Nov 25, 2008 at Murfreesboro, T											TN)
		Dri	ve Stai	rted		Driv	e E	Ended	Consu	med	
Team	Qtr	Spot	Time	Obtained	Spot	Time		How Lost	PI-Yds	ТОР	RZ
DAVID	1st	D39	12:00	Kickoff	H00	05:45	*	TOUCHDOWN	12-61	6:15	#
DAVID	1st	D39	02:44	Kickoff	D41	00:38		Punt	3-2	2:06	
DAVID	2nd	D41	09:27	Punt	H00	04:43	*	TOUCHDOWN	8-59	4:44	#
DAVID	2nd	D23	03:07	Kickoff	H00	00:35	*	TOUCHDOWN	7-77	2:32	#
DAVID	3rd	D40	12:00	Possession	D40	12:00		Kickoff	0-0	0:00	
DAVID	3rd	D40	10:01	Punt	H00	07:30	*	TOUCHDOWN	6-60	2:31	
DAVID	3rd	D33	04:49	Kickoff	H10	11:12	*	FIELD GOAL	11-57	5:37	#
DAVID	4th	D50	08:17	Kickoff	H00	03:44	*	TOUCHDOWN	7-50	4:33	
DAVID	4th	D38	02:49	Kickoff	D41	00:00		End of half	5-3	2:49	
HARDING	1st	H40	12:00	Possession	H40	12:00		Kickoff	0-0	0:00	
HARDING	1st	H20	05:45	Kickoff	D00	02:44	*	TOUCHDOWN	7-80	3:01	#
HARDING	1st	H03	00:38	Punt	H30	09:27		Punt	6-27	3:11	
HARDING	2nd	H20	04:43	Kickoff	D00	03:07	*	TOUCHDOWN	3-80	1:36	
HARDING	2nd	H41	00:35	Kickoff	D23	00:00		End of half	3-36	0:35	
HARDING	3rd	H20	12:00	Kickoff	H21	10:01		Punt	3-1	1:59	
HARDING	3rd	H20	07:30	Kickoff	D00	04:49	*	TOUCHDOWN	6-80	2:41	#
HARDING	4th	H20	11:12	Kickoff	D00	08:17	*	TOUCHDOWN	6-80	2:55	
HARDING	4th	H28		Kickoff	D00			TOUCHDOWN	6-72	0:55	

	1st	2nd	3rd	4th	1st	2nd	
Davidson Academy	Qtr	Qtr	Qtr	Qtr	Half	Half	Total
Time of possession	08:21	07:16	07:20	08:10	15:37	15:30	31:07
3rd Down Conversions	1/3	0/1	2/2	2/4	1/4	4/6	5/10
Average field position	D39	D32	D36	D44	D35	D40	D37
4th Down Conversions	1/1	1/1	0/0	1/1	2/2	1/1	3/3

	1st	2nd	3rd	4th	1st	2nd	
Harding Academy	Qtr	Qtr	Qtr	Qtr	Half	Half	Total
Time of possession	03:39	04:44	04:40	03:50	08:23	08:30	16:53
3rd Down Conversions	0/0	3/4	1/2	2/3	3/4	3/5	6/9
Average field position	H11	H30	H20	H24	H21	H22	H21
4th Down Conversions	0/0	0/0	0/0	1/1	0/0	1/1	1/1

	Drive Chart (By Quarter)										
		Dri	ve Sta	rted		Driv	e I	Ended	Consu	med	
Team	Qtr	Spot	Time	Obtained	Spot	Time		How Lost	PI-Yds	TOP	RZ
HARDING	1st	H40	12:00	Possession	H40	12:00		Kickoff	0-0	0:00	
DAVID	1st	D39	12:00	Kickoff	H00	05:45	*	TOUCHDOWN	12-61	6:15	#
HARDING	1st	H20	05:45	Kickoff	D00	02:44	*	TOUCHDOWN	7-80	3:01	#
DAVID	1st	D39	02:44	Kickoff	D41	00:38		Punt	3-2	2:06	
HARDING	1st	H03	00:38	Punt	H30	09:27		Punt	6-27	3:11	
DAVID	2nd	D41	09:27	Punt	H00	04:43	*	TOUCHDOWN	8-59	4:44	#
HARDING	2nd	H20	04:43	Kickoff	D00	03:07	*	TOUCHDOWN	3-80	1:36	
DAVID	2nd	D23	03:07	Kickoff	H00	00:35	*	TOUCHDOWN	7-77	2:32	#
HARDING	2nd	H41	00:35	Kickoff	D23	00:00		End of half	3-36	0:35	
DAVID	3rd	D40	12:00	Possession	D40	12:00		Kickoff	0-0	0:00	
HARDING	3rd	H20	12:00	Kickoff	H21	10:01		Punt	3-1	1:59	
DAVID	3rd	D40	10:01	Punt	H00	07:30	*	TOUCHDOWN	6-60	2:31	
HARDING	3rd	H20	07:30	Kickoff	D00	04:49	*	TOUCHDOWN	6-80	2:41	#
DAVID	3rd	D33	04:49	Kickoff	H10	11:12	*	FIELD GOAL	11-57	5:37	#
HARDING	4th	H20	11:12	Kickoff	D00	08:17	*	TOUCHDOWN	6-80	2:55	
DAVID	4th	D50	08:17	Kickoff	H00	03:44	*	TOUCHDOWN	7-50	4:33	
HARDING	4th	H28	03:44	Kickoff	D00	02:49	*	TOUCHDOWN	6-72	0:55	
DAVID	4th	D38	02:49	Kickoff	D41	00:00		End of half	5-3	2:49	

## **Defensive Statistics**

	Defensive Statistics (Final) 2008 Blue Cross Bowl											
	Davidson Acade	w w	s Ha					2008 at	Murf	reesh	oro TN)	
##	Davidson Academy			•			-					QBH
30	Hopper, Will	3	3	6								
21	Hamilton, S.	3	2	5	1.0/5							
20	Goodwin, S.	3	1	4								
55	Parker, A.J.	3		3								
15	Gifford, Austin	3		3								
10	Stewart, Nathan	3		3	2.0/11						1.0/7	
8	Arrington, B.	2	1	3								
3	Hardaway, Brett	2		2								
64	Vaughn, Derek	2		2	1.0/2							
24	Potter, Dylan	2		2								
4	Sandlin, Cody	1		1								
1	Woodis, Colby		1	1								
##	Harding Academy	Solo	Ast	Total	TFL/Yds	FF	FR-Yds	Int-Yds	BrUp	Blkd	Sack/Yds	QBH
2	Stanford, Tyler	7	2	9	1.0/4		•		1		1.0/4	
23	Stittiams, K.	5	2	7	•							
45	Rogers, Ben	4	2	-								
		4	3	7	1.0/1							
74		4	3	6	1.0/1							
74 7		•	3 1	-	1.0/1		• • •	• • •			• • •	
	Wilhite, Nathan Mitchell, A.	6		6	1.0/1 · 1.0/4							• • •
7	Wilhite, Nathan Mitchell, A. Lemmons, C.	6 5	1	6 6		• • • •	• • •					• • •
7 77	Wilhite, Nathan Mitchell, A. Lemmons, C.	6 5 2	1	6 6 5	1.0/4							
7 77 64	Wilhite, Nathan Mitchell, A. Lemmons, C. Pilgreen, Alex Chick, Drew	6 5 2 3	1 3	6 6 5 3	1.0/4					· · · ·		
7 77 64 3	Wilhite, Nathan Mitchell, A. Lemmons, C. Pilgreen, Alex Chick, Drew Rikard, Will Grafton, Chris	6 5 2 3 2	1 3 1	6 6 5 3 3	1.0/4	· · · ·	· · · ·		· · · · ·			
7 77 64 3 66 55 50	Wilhite, Nathan Mitchell, A. Lemmons, C. Pilgreen, Alex Chick, Drew Rikard, Will Grafton, Chris White, Glenn	6 5 2 3 2 1	1 3 1	6 6 5 3 3 3	1.0/4	· · · ·	· · · · ·		· · · ·			
7 77 64 3 66 55	Wilhite, Nathan Mitchell, A. Lemmons, C. Pilgreen, Alex Chick, Drew Rikard, Will Grafton, Chris White, Glenn Shansky, Sam	6 5 2 3 2 1 2	1 3 1	6 6 5 3 3 3 2	1.0/4 1.0/3	· · · ·	· · · · ·		· · · ·	· · · · ·		· · · · ·
7 77 64 3 66 55 50 53 33	Wilhite, Nathan Mitchell, A. Lemmons, C. Pilgreen, Alex Chick, Drew Rikard, Will Grafton, Chris White, Glenn Shansky, Sam	6 5 2 3 2 1 2 2	1 3 1	6 6 5 3 3 3 2 2	1.0/4	· · · ·			· · · · ·	· · · · ·		

#### **Participation Report**

Participation Report (Final) 2008 Blue Cross Bowl

#### Davidson Academy vs Harding Academy (Nov 25, 2008 at Murfreesboro, TN)

**Davidson Academy**: 1-Woodis, Colby, 3-Hardaway, Brett, 4-Sandlin, Cody, 8-Arrington, B., 10-Stewart, Nathan, 14-Hood, Jordan, 15-Gifford, Austin, 16-Allison, J., 20-Goodwin, S., 21-Hamilton, S., 24-Potter, Dylan, 30-Hopper, Will, 40-Williams, J., 55-Parker, A.J., 64-Vaughn, Derek.

Harding Academy: 2-Stanford, Tyler, 3-Chick, Drew, 7-Mitchell, A., 9-Brown, Matt, 10-Branch, Phillip, 14-Ragin, Conor, 22-Brown, Marlon, 23-Stittiams, K., 32-Adkins, James, 33-Taylor, Terence, 34-Hannah, Stephen, 45-Rogers, Ben, 50-White, Glenn, 53-Shansky, Sam, 55-Grafton, Chris, 64-Pilgreen, Alex, 66-Rikard, Will, 74-Wilhite, Nathan, 77-Lemmons, C..

#### **Box Score**

Box Score (Final) Davidson Academy vs Harding Academy (Nov 25, 2008 at Murfreesboro, TN)

Score by	Quarters	1	2	3	4	Score		
Davidson	Academy	7	12	7	10	- 36	Record:	(10 - 2)
Harding A	cademy	7	7	7	13	- 34	Record:	(9-3)

#### Scoring Summary:

1st 05:45 DAVID - Goodwin, S. 13 yd pass from Williams, J. (Sandlin, Cody kick), 12-61 6:15, DAVID 7 - HARDING 0 02:44 HARDING - Branch, Phillip 1 yd run (Ragin, Conor kick), 7-80 3:01, DAVID 7 - HARDING 7 2nd 04:43 DAVID - Williams, J. 6 yd run (Sandlin, Cody kick failed), 8-59 4:44, DAVID 13 - HARDING 7 03:07 HARDING - Brown, Marlon 73 yd run (Ragin, Conor kick), 3-80 1:36, DAVID 13 - HARDING 14 00:35 DAVID - Sandlin, Cody 13 yd run (Sandlin, Cody kick failed), 7-77 2:32, DAVID 19 - HARDING 14 3rd 07:30 DAVID - Sandlin, Cody 38 yd pass from Hood, Jordan (Sandlin, Cody kick), 6-60 2:31, DAVID 26 - HARDING 14 04:49 HARDING - Brown, Marlon 23 yd run (Ragin, Conor kick), 6-80 2:41, DAVID 26 - HARDING 21 4th 11:12 DAVID - Sandlin, Cody 28 yd field goal, 11-57 5:37, DAVID 29 - HARDING 21 08:17 HARDING - Brown, Marlon 67 yd pass from Branch, Phillip (Brown, Marlon rush failed), 6-80 2:55, DAVID 29 - HARDING 27 03:44 DAVID - Sandlin, Cody 31 yd pass from Hood, Jordan (Sandlin, Cody kick), 7-50 4:33, DAVID 36 - HARDING 27 02:49 HARDING - Brown, Marlon 55 yd pass from Branch, Phillip (Ragin, Conor kick), 6-72 0:55, DAVID 36 -

02:49 HARDING - Brown, Marlon 55 yd pass from Branch, Phillip (Ragin, Conor kick), 6-72 0:55, DAVID 36 -HARDING 34

	DAVID	HARDING
FIRST DOWNS	19	13
RUSHES-YARDS (NET)	46-215	22-191
PASSING YDS (NET)	164	280
Passes Att-Comp-Int	12-9-0	18-14-0
TOTAL OFFENSE PLAYS-YARDS	58-379	40-471
Fumble Returns-Yards	0-0	0-0
Punt Returns-Yards	0-0	0-0
Kickoff Returns-Yards	5-111	2-39
Interception Returns-Yards	0-0	0-0
Punts (Number-Avg)	1-56.0	2-34.0
Fumbles-Lost	1-0	1-0
Penalties-Yards	5-40	8-35
Possession Time	31:07	16:53
Third-Down Conversions	5 of 10	6 of 9
Fourth-Down Conversions	3 of 3	1 of 1
Red-Zone Scores-Chances	4-4	2-2
Sacks By: Number-Yards	1-7	1-4

RUSHING: Davidson Academy-Williams, J. 37-179; Sandlin, Cody 2-25; Hood, Jordan 5-14; TEAM 2-minus 3. Harding Academy-Brown, Marlon 8-139; Chick, Drew 3-34; Branch, Phillip 9-21; Adkins, James 1-2; Stittiams, K. 1-minus 5.

**PASSING:** Davidson Academy-Hood, Jordan 8-11-0-151; Williams, J. 1-1-0-13. Harding Academy-Branch, Phillip 14-18-0-280.

**RECEIVING:** Davidson Academy-Sandlin, Cody 6-136; Goodwin, S. 2-25; Arrington, B. 1-3. Harding Academy-Stittiams, K. 8-60; Brown, Marlon 4-199; Adkins, James 1-12; Brown, Matt 1-9.

INTERCEPTIONS: Davidson Academy-None. Harding Academy-None.

FUMBLES: Davidson Academy-Hood, Jordan 1-0. Harding Academy-Chick, Drew 1-0.

Stadium: Floyd Attendance: 0 Kickoff time: 1:00 PM End of Game: 3:35 Total elapsed time: 2:25 Officials: Referee: John Todd; Umpire: Dick Pack; Linesman: Tony Beyer; Line judge: Mike Northcutt; Back judge: Barry Wood; Scorer: Layman/Morris; Temperature: 46 Wind: West 14 Weather: Clear

Offensive MVP: Marlon Brown (#22) Harding Academy Defensive MVP: Scotty Hamilton (#21) Davidson Academy SACKS (UA-A): Davidson Academy-Stewart, Nathan 1-0. Harding Academy-Stanford, Tyler 1-0. TACKLES (UA-A): Davidson Academy-Hopper, Will 3-3; Hamilton, S. 3-2; Goodwin, S. 3-1; Stewart, Nathan 3-0; Gifford, Austin 3-0; Parker, A.J. 3-0; Arrington, B. 2-1; Vaughn, Derek 2-0; Hardaway, Brett 2-0; Potter, Dylan 2-0; Sandlin, Cody 1-0; Woodis, Colby 0-1. Harding Academy-Stanford, Tyler 7-2; Stittiams, K. 5-2; Rogers, Ben 4-3; Wilhite, Nathan 6-0; Mitchell, A. 5-1; Lemmons, C. 2-3; Pilgreen, Alex 3-0; Chick, Drew 2-1; Rikard, Will 1-2; Shansky, Sam 2-0; Grafton, Chris 2-0; White, Glenn 2-0; Brown, Marlon 1-0; Taylor, Terence 1-0.

Davidson Academy vs Harding Academy (Nov 25, 2008 at Murfreesboro, TN)

#### Player participation:

Davidson Academy: 1-Woodis, Colby, 3-Hardaway, Brett, 4-Sandlin, Cody, 8-Arrington, B., 10-Stewart, Nathan, 14-Hood, Jordan, 15-Gifford, Austin, 16-Allison, J., 20-Goodwin, S., 21-Hamilton, S., 24-Potter, Dylan, 30-Hopper, Will, 40-Williams, J., 55-Parker, A.J., 64-Vaughn, Derek.

Harding Academy: 2-Stanford, Tyler, 3-Chick, Drew, 7-Mitchell, A., 9-Brown, Matt, 10-Branch, Phillip, 14-Ragin, Conor, 22-Brown, Marlon, 23-Stittiams, K., 32-Adkins, James, 33-Taylor, Terence, 34-Hannah, Stephen, 45-Rogers, Ben, 50-White, Glenn, 53-Shansky, Sam, 55-Grafton, Chris, 64-Pilgreen, Alex, 66-Rikard, Will, 74-Wilhite, Nathan, 77-Lemmons, C..

# Play-by-Play Summary

# Play-by-Play Summary

#### 2008 Blue Cross Bowl

Davidson Academy vs Harding Academy (Nov 25, 2008 at Murfreesboro, TN)

**1st Quarter** 

David	1-10	at David40	Change of possession, HARDING ball on HARDING40, 1st and 10. Ragin, Conor kickoff 50 yards to the DAVID10, Williams, J. return 29 yards to the DAVID39
(Mitchel	I, A.).		
		at David39	DAVIDSON ACADEMY drive start at 12:00.
			Williams, J. rush for 2 yards to the DAVID41 (Wilhite, Nathan).
David			Hood, Jordan pass complete to Sandlin, Cody for 15 yards to the HARDING44, <b>1ST DOWN</b>
		ams, K.;Roger	
David			Williams, J. rush for 6 yards to the HARDING38 (Stanford, Tyler; Chick, Drew).
David			Williams, J. rush for no gain to the HARDING38 (Wilhite, Nathan).
David			Hood, Jordan pass complete to Goodwin, S. for 12 yards to the HARDING26, <b>1ST DOWN</b>
		f-bounds (Chi	
David			Williams, J. rush for loss of 3 yards to the HARDING29 (Pilgreen, Alex).
David			PENALTY HARDING Encroachment 5 yards to the HARDING24.
David			Williams, J. rush for 7 yards to the HARDING17 (Stittiams, K.).
David	3-1		PENALTY HARDING Encroachment 5 yards to the HARDING12, <b>1ST DOWN DAVID</b> .
David			Hood, Jordan pass incomplete to Sandlin, Cody.
David			Williams, J. rush for 3 yards to the HARDING9 (Stanford, Tyler), <i>PENALTY DAVID IL 10 yards</i>
to the H			
		at Harding19	2nd and 17
David			Williams, J. rush for 1 yard to the HARDING18 (Pilgreen, Alex).
David			Hood, Jordan pass incomplete to Sandlin, Cody (Stanford, Tyler).
David			PENALTY HARDING Encroachment 5 yards to the HARDING13.
David			Timeout Davidson Academy, clock 05:50.
David			Williams, J. pass complete to Goodwin, S. for 13 yards to the HARDINGO, <b>1ST DOWN</b>
		CHDOWN, cloc	
DAVID,	1000		Sandlin, Cody kick attempt good.
			Davidson Academy 7, Harding Academy 0
			Drive: 12 plays, 61 yards, TOP 06:15
			Sandlin, Cody kickoff 60 yards to the HARDINGO, touchback.
Harding	1 10	at Harding20	HARDING ACADEMY drive start at 05:45.
			Branch, Phillip rush for 5 yards to the HARDING25 (Arrington, B.).
			Brown, Marlon rush for 13 yards to the HARDING28 (Arrington, B.).
-	1-10	at Hardingso	Branch, Phillip pass complete to Stittiams, K. for 6 yards to the HARDING44 (Gifford,
Austin).	2 4	at Llandina 44	Chiefe Draw much for 25 words to the DAVID21 ACT DOWN HADDING (Hemilton, C)
Harding			Chick, Drew rush for 35 yards to the DAVID21, <b>1ST DOWN HARDING</b> (Hamilton, S.).
0		at David21	Brown, Marlon rush for 4 yards to the DAVID17 (Potter, Dylan).
Harding			Brown, Marlon rush for 16 yards to the DAVID1, <b>1ST DOWN HARDING</b> (Hardaway, Brett).
Harding	I-G	at David01	Branch, Phillip rush for 1 yard to the DAVIDO, TOUCHDOWN, clock 02:44.
			Ragin, Conor kick attempt good.
			Davidson Academy 7, Harding Academy 7
			Drive: 7 plays, 80 yards, TOP 03:01
(01)11)	14.)		Ragin, Conor kickoff 54 yards to the DAVID6, Woodis, Colby return 33 yards to the DAVID39
(Stittian	•		
		at David39	DAVIDSON ACADEMY drive start at 02:44.
David			Williams, J. rush for 2 yards to the DAVID41 (Stanford, Tyler).
			Williams, J. rush for no gain to the DAVID41 (White, Glenn).
David			Hood, Jordan pass incomplete to Sandlin, Cody.
David	4-8	at David41	Sandlin, Cody punt 56 yards to the HARDING3, downed.
			Drive: 3 plays, 2 yards, TOP 02:06
			HARDING ACADEMY drive start at 00:38.
-		-	PENALTY HARDING false start 1 yards to the HARDING2.
Harding	1-11	at Harding02	Branch, Phillip rush for 2 yards to the HARDING4 (Hopper, Will).
			Drive: 1 plays, 1 yards, TOP 03:11
			Davidson Academy 7, Harding Academy 7

#### 2nd Quarter

Harding 2-9 at Harding04 Start of 2nd guarter, clock 12:00. at Harding04 Brown, Marlon rush for 7 yards to the HARDING11 (Arrington, B.; Hopper, Will). Harding 2-9 Harding 3-2 at Harding11 Branch, Phillip rush for 15 yards to the HARDING26, **1ST DOWN HARDING** (Hopper, Will). Harding 1-10 at Harding26 Chick, Drew rush for loss of 3 yards to the HARDING23, fumble by Chick, Drew recovered by HARDING Chick, Drew at HARDING22. Harding 2-14 at Harding22 Branch, Phillip pass complete to Stittiams, K. for 6 yards to the HARDING28 (Goodwin, S.). Harding 3-8 at Harding28 Timeout Harding Academy, clock 10:02. Harding 3-8 at Harding28 Adkins, James rush for 2 yards to the HARDING30 (Parker, A.J.). at Harding30 Hannah, Stephen punt 29 yards to the DAVID41, downed. Harding 4-6 Drive: 6 plays, 27 yards, TOP 03:11 1-10 at David41 DAVIDSON ACADEMY drive start at 09:27. David David 1-10 at David41 Williams, J. rush for 1 yard to the DAVID42 (Pilgreen, Alex). David 2-9 at David42 Hood, Jordan pass complete to Sandlin, Cody for 17 yards to the HARDING41, 1ST DOWN **DAVID** (Stittiams, K.). David 1-10 at Harding41 Williams, J. rush for 4 yards to the HARDING37 (Stanford, Tyler; Lemmons, C.). David 2-6 at Harding37 Williams, J. rush for loss of 2 yards to the HARDING39 (Taylor, Terence). 3-8 at Harding39 Hood, Jordan pass complete to Arrington, B. for 3 yards to the HARDING36 (Mitchell, David A.; Rogers, Ben). David 4-5 at Harding36 Timeout Davidson Academy, clock 05:56. David at Harding36 Hood, Jordan pass complete to Sandlin, Cody for 25 yards to the HARDING11, 1ST DOWN 4-5 DAVID. David 1-10 at Harding11 Williams, J. rush for 5 yards to the HARDING6 (Mitchell, A.). David 2-5 at Harding06 Williams, J. rush for 6 yards to the HARDING0, **1ST DOWN DAVID**, TOUCHDOWN, clock 04:43. Sandlin, Cody kick attempt failed. Davidson Academy 13, Harding Academy 7 Drive: 8 plays, 59 yards, TOP 04:44 Sandlin, Cody kickoff 60 yards to the HARDINGO, touchback. Harding 1-10 at Harding20 HARDING ACADEMY drive start at 04:43. Harding 1-10 at Harding20 Branch, Phillip rush for 2 yards to the HARDING22 (Hopper, Will; Goodwin, S.). Harding 2-8 at Harding22 Branch, Phillip pass complete to Stittiams, K. for 5 yards to the HARDING27 (Gifford, Austin). Harding 3-3 at Harding27 Brown, Marlon rush for 73 yards to the DAVIDO, **1ST DOWN HARDING**, TOUCHDOWN, clock 03:07. Ragin, Conor kick attempt good. Harding Academy 14, Davidson Academy 13 Drive: 3 plays, 80 yards, TOP 01:36 Ragin, Conor kickoff 56 yards to the DAVID4, Woodis, Colby return 19 yards to the DAVID23 (Rogers, Ben). David 1-10 at David23 DAVIDSON ACADEMY drive start at 03:07. David 1-10 at David23 Williams, J. rush for 1 yard to the DAVID24 (Wilhite, Nathan). 2-9 at David24 David Williams, J. rush for 40 yards to the HARDING36, **1ST DOWN DAVID** (Mitchell, A.). David 1-10 at Harding36 Williams, J. rush for 5 yards to the HARDING31 (White, Glenn). David 2-5 at Harding31 Williams, J. rush for 9 yards to the HARDING22, **1ST DOWN DAVID** (Chick, Drew). 1-10 at Harding22 Williams, J. rush for 13 yards to the HARDING9, **1ST DOWN DAVID** (Grafton, Chris). David David 1-G at Harding09 Hood, Jordan sacked for loss of 4 yards to the HARDING13 (Stanford, Tyler). David 2-G at Harding13 Timeout Davidson Academy, clock 00:45. David 2-G at Harding13 Sandlin, Cody rush for 13 yards to the HARDINGO, TOUCHDOWN, clock 00:35. Sandlin, Cody kick attempt failed. Davidson Academy 19, Harding Academy 14 Drive: 7 plays, 77 yards, TOP 02:32 Sandlin, Cody kickoff 57 yards to the HARDING3, Brown, Marlon return 38 yards to the HARDING41 (Sandlin, Cody). Harding 1-10 at Harding41 HARDING ACADEMY drive start at 00:35. Harding 1-10 at Harding41 Branch, Phillip pass complete to Stittiams, K. for 7 yards to the HARDING48 (Arrington, B.). Harding 2-3 at Harding48 Timeout Harding Academy, clock 00:10. at Harding48 Branch, Phillip sacked for loss of 7 yards to the HARDING41 (Stewart, Nathan). Harding 2-3 Harding 3-10 at Harding41 Timeout Harding Academy, clock 00:03. Harding 3-10 at Harding41 Branch, Phillip pass complete to Brown, Marlon for 36 yards to the DAVID23, 1ST DOWN HARDING (Potter, Dylan). Harding 1-10 at David23 End of half, clock 00:00. Drive: 3 plays, 36 yards, TOP 00:35 Davidson Academy 19, Harding Academy 14

### 3rd Quarter

Harding 1-10 at David23 Harding 1-10 at David23	Start of 3rd quarter, clock 12:00. Change of possession, DAVID ball on DAVID40, 1st and 10.
David 1-10 at David40	Drive: 3 plays, 36 yards, TOP 00:35 DAVIDSON ACADEMY drive start at 12:00.
	Sandlin, Cody kickoff 60 yards to the HARDING0, touchback. HARDING ACADEMY drive start at 12:00.
	Brown, Marlon rush for 7 yards to the HARDING27 (Hamilton, S.; Hopper, Will).
	Brown, Marlon rush for loss of 4 yards to the HARDING23 (Stewart, Nathan). Branch, Phillip rush for loss of 2 yards to the HARDING21 (Vaughn, Derek).
	Hannah, Stephen punt 39 yards to the DAVID40, out-of-bounds.
5 5	Drive: 3 plays, 1 yards, TOP 01:59
David 1-10 at David40	DAVIDSON ACADEMY drive start at 10:01.
David 1-10 at David40	Williams, J. rush for 1 yard to the DAVID41.
David 2-9 at David41	Hood, Jordan pass complete to Sandlin, Cody for 10 yards to the HARDING49, <b>1ST DOWN</b>
DAVID (Stittiams, K.). David 1-10 at Harding49	Hood, Jordan rush for 4 yards to the HARDING45 (Wilhite, Nathan).
	Williams, J. rush for 4 yards to the HARDING41 (Stittiams, K.).
	Williams, J. rush for 3 yards to the HARDING38, <b>1ST DOWN DAVID</b> (Stittiams, K.;Rogers,
Ben).	
David 1-10 at Harding38 DAVID, TOUCHDOWN, cloc	Hood, Jordan pass complete to Sandlin, Cody for 38 yards to the HARDINGO, <b>1ST DOWN</b> k 07:30.
	Sandlin, Cody kick attempt good.
	Davidson Academy 26, Harding Academy 14 Drive: 6 plays, 60 yards, TOP 02:31
	Sandlin, Cody kickoff 60 yards to the HARDINGO, touchback.
Harding 1-10 at Harding20	HARDING ACADEMY drive start at 07:30.
Harding 1-10 at Harding20	Branch, Phillip rush for 3 yards to the HARDING23 (Parker, A.J.).
	Branch, Phillip pass incomplete to Betts, Kevin.
	Branch, Phillip pass complete to Brown, Marlon for 41 yards to the DAVID36, <b>1ST DOWN</b>
HARDING (Hamilton, S.). Harding 1-10 at David36	Branch, Phillip pass complete to Stittiams, K. for 9 yards to the DAVID27 (Stewart, Nathan).
Harding 2-1 at David27	Branch, Phillip pass complete to Brown, Matt for 9 yards to the DAVID18, <b>1ST DOWN</b>
HARDING (Goodwin, S.).	
Harding 1-10 at David18	Brown, Marlon rush for 4 yards to the DAVID14 (Sandlin, Cody), PENALTY HARDING IF 5
yards to the DAVID23, NO F	
Harding 1-15 at David23 clock 04:49.	Brown, Marlon rush for 23 yards to the DAVIDO, <b>1ST DOWN HARDING</b> , TOUCHDOWN,
	Ragin, Conor kick attempt good.
	Davidson Academy 26, Harding Academy 21
	Drive: 6 plays, 80 yards, TOP 02:41
	Ragin, Conor kickoff 56 yards to the DAVID4, Woodis, Colby return 29 yards to the DAVID33
(Mitchell, A.). David 1-10 at David33	DAVIDSON ACADEMY drive start at 04:49.
David 1-10 at David33	Williams, J. rush for 2 yards to the DAVID35 (Wilhite, Nathan).
David 2-8 at David35	Williams, J. rush for 14 yards to the DAVID49, <b>1ST DOWN DAVID</b> (Stanford, Tyler).
David 1-10 at David49	Williams, J. rush for 2 yards to the HARDING49 (Grafton, Chris).
	Williams, J. rush for no gain to the HARDING49 (Wilhite, Nathan).
	Timeout Davidson Academy, clock 02:16. Hood, Jordan rush for 11 yards to the HARDING38, <b>1ST DOWN DAVID</b> (Mitchell, A.).
	Hood, Jordan rush for 2 yards to the HARDING36 (Rogers, Ben).
8	Williams, J. rush for 22 yards to the HARDING14, <b>1ST DOWN DAVID</b> (Brown, Marlon).
David 1-10 at Harding14	PENALTY DAVID false start 5 yards to the HARDING19.
	Williams, J. rush for 8 yards to the HARDING11 (Rogers, Ben).
David 2-7 at Harding11	Williams, J. rush for 1 yard to the HARDING10 (Lemmons, C.; Rikard, Will). Drive: 9 plays, 57 yards, TOP 05:37
	Davidson Academy 26, Harding Academy 21
	· · · · · · · · · · · · · · · · · · ·

#### 4th Quarter

David 3-6 at Harding10 Start of 4th quarter, clock 12:00.

David 3-6 at Harding10 Williams, J. rush for no gain to the HARDING10 (Shansky, Sam).

David 4-6 at Harding10 Sandlin, Cody field goal attempt from 28 GOOD, clock 11:12.

#### Davidson Academy 29, Harding Academy 21

Drive: 11 plays, 57 yards, TOP 05:37

Sandlin, Cody kickoff 60 yards to the HARDINGO, touchback.

Harding 1-10 at Harding20 HARDING ACADEMY drive start at 11:12.

Harding 1-10 at Harding20 Branch, Phillip pass complete to Stittiams, K. for 6 yards to the HARDING26 (Hopper, Will).

Harding 2-4 at Harding26 Chick, Drew rush for 3 yards to the HARDING29 (Vaughn, Derek).

Harding 3-1 at Harding29 Branch, Phillip rush for 2 yards to the HARDING31, **1ST DOWN HARDING** (Parker, A.J.).

Harding 1-10 at Harding31 Stittiams, K. rush for loss of 5 yards to the HARDING26 (Hamilton, S.).

Harding 2-15 at Harding26 Branch, Phillip pass complete to Stittiams, K. for 12 yards to the HARDING38 (Hardaway, Brett).

Harding 3-3 at Harding38 Brown, Marlon rush for 5 yards to the HARDING43 (Hopper, Will), *PENALTY HARDING IF 5 yards to the HARDING33*, NO PLAY.

Harding 3-8 at Harding33 Branch, Phillip pass complete to Brown, Marlon for 67 yards to the DAVIDO, **1ST DOWN HARDING**, TOUCHDOWN, clock 08:17.

Harding 1-G at David03 Timeout Harding Academy, clock 08:17.

Brown, Marlon rush attempt failed.

#### Davidson Academy 29, Harding Academy 27

Drive: 6 plays, 80 yards, TOP 02:55

Ragin, Conor kickoff 10 yards to the 50 yardline, on-side kick, recovered by DAVID on 50

yardline.

David 1-10 at David50 DAVIDSON ACADEMY drive start at 08:17.

David 1-10 at David50 Hood, Jordan rush for loss of 1 yard to the DAVID49, fumble by Hood, Jordan recovered by DAVID Hood, Jordan at DAVID49, Hood, Jordan for 2 yards to the HARDING49 (Lemmons, C.).

David 2-9 at Harding49 Williams, J. rush for 8 yards to the HARDING41 (Rikard, Will).

David 3-1 at Harding41 Williams, J. rush for 7 yards to the HARDING34, **1ST DOWN DAVID** (Stanford, Tyler).

David 1-10 at Harding34 PENALTY DAVID false start 5 yards to the HARDING39.

David 1-15 at Harding39 Williams, J. rush for 10 yards to the HARDING29 (Stanford, Tyler).

David 2-5 at Harding29 Williams, J. rush for 2 yards to the HARDING27 (Lemmons, C.; Rikard, Will).

David 3-3 at Harding27 Williams, J. rush for loss of 4 yards to the HARDING31 (Lemmons, C.).

David 4-7 at Harding31 Timeout Davidson Academy, clock 03:51.

David 4-7 at Harding31 Hood, Jordan pass complete to Sandlin, Cody for 31 yards to the HARDINGO, **1ST DOWN DAVID**, TOUCHDOWN, clock 03:44.

David 1-G at Harding03 Timeout Harding Academy, clock 03:44.

Sandlin, Cody kick attempt good.

#### Davidson Academy 36, Harding Academy 27

Drive: 7 plays, 50 yards, TOP 04:33

Sandlin, Cody kickoff 33 yards to the HARDING27, Adkins, James return 1 yards to the

HARDING28 (Woodis, Colby; Hamilton, S.).

Harding 1-10 at Harding28 HARDING ACADEMY drive start at 03:44.

Harding 1-10 at Harding28 Branch, Phillip pass incomplete to Brown, Matt.

Harding 2-10 at Harding28 Branch, Phillip pass incomplete to Stittiams, K..

Harding 3-10 at Harding28 Branch, Phillip pass incomplete to Brown, Marlon.

Harding 4-10 at Harding28 Branch, Phillip pass complete to Adkins, James for 12 yards to the HARDING40, **1ST DOWN HARDING** (Gifford, Austin).

Harding 1-10 at Harding40 Branch, Phillip pass complete to Stittiams, K. for 9 yards to the HARDING49, out-of-bounds.

Harding 2-1 at Harding49 PENALTY HARDING false start 4 yards to the HARDING45.

Harding 2-5 at Harding45 Branch, Phillip pass complete to Brown, Marlon for 55 yards to the DAVIDO, **1ST DOWN HARDING**, TOUCHDOWN, clock 02:49.

Ragin, Conor kick attempt good, PENALTY DAVID 12 men on the field 15 yards to the

DAVID45.	
	Davidson Academy 36, Harding Academy 34
Harding 1-G at David45	1st and 10.
Harding 1-10 at David45	PENALTY HARDING delay of game 5 yards to the 50 yardline.
	Drive: 6 plays, 72 yards, TOP 00:55
	Ragin, Conor kickoff 13 yards to the DAVID37, on-side kick, recovered by DAVID on
DAVID37, Allison, J. return	1 yards to the DAVID38.
David 1-10 at David38	DAVIDSON ACADEMY drive start at 02:49.
David 1-10 at David38	Williams, J. rush for loss of 1 yard to the DAVID37 (Rogers, Ben).
David 2-11 at David37	Williams, J. rush for no gain to the DAVID37 (Shansky, Sam).
David 3-11 at David37	Timeout Harding Academy, clock 01:46.
David 3-11 at David37	Sandlin, Cody rush for 12 yards to the DAVID49, <b>1ST DOWN DAVID</b> (Stanford, Tyler).

David	1-10 at David49	Timeout Davidson Academy, clock 01:13.
David	1-10 at David49	PENALTY DAVID illegal procedure 5 yards to the DAVID44.
David	1-15 at David44	TEAM rush for loss of 1 yard to the DAVID43.
David	2-16 at David43	TEAM rush for loss of 2 yards to the DAVID41.
David	3-18 at David41	End of game, clock 00:00.
		Drive: 5 plays, 3 yards, TOP 02:49
		FINAL SCORE
		Davidson Academy 36, Harding Academy 34

# Play Breakdown Summary

# Play Breakdown Summary (Final)

2008 Blue Cross Bowl

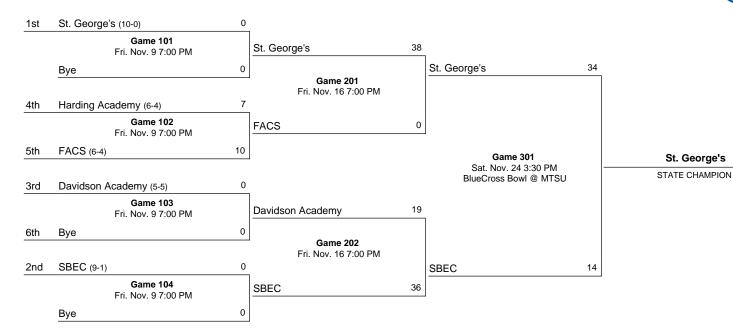
Davidson Academy vs Harding Academy (Nov 25, 2008 at Murfreesboro, TN)

Davidson A		ademy vs nardi	Harding Academy	20, 200	o at marn		,	
	icaaciiy		nararing Academy					
1ST DOWN 2ND DOWN-S 2ND DOWN-N 2ND DOWN-I 3RD DOWN-S 3RD DOWN-N 3RD DOWN-I		3     23       0     0       5     0       6     3       16       2     0       1     2       3     3       6	Down OVERALL 1ST DOWN-SHORT 2ND DOWN-SHORT 2ND DOWN-MIDDLE 3RD DOWN-LONG 3RD DOWN-SHORT 3RD DOWN-LONG 4TH DOWN Harding Academy	10 1 4 1 2 1 2	19     40       6     16       2     3       1     5       5     6       0     2       0     1			
Formation	-	PASS Total 13 58		RUN PASS 21 19	Total 40			
Davidson A	Academy (Sort	ted by Play type)						
1-10 H38 # 1-10 D50 # 1-10 H49 # 1-10 D38 # 1-10 H26 # 1-15 H39 # 1-15 H19 # 1-10 D49 # 1-10 D49 # 1-10 D41 # 1-10 H41 # 1-10 H41 # 1-10 H44 # 1-10 H41 # 1-10 D40 # 1-10 H11 # 1-10 D23 # 1-10 H36 # 1-10 H22 # 1-10 D39 #	$\begin{array}{cccccccccccccccccccccccccccccccccccc$				1-10 H38	PASS #14 to #4 #14 to #4 #14 to #	38 [	] ] ]
1-15 D44 ‡ 2ND-SHORT	RUN (ORUN,	] , 0 pass)			2ND-SHORT	PASS		
2ND-MIDDLH 2-4 H38 # 2-5 H29 # 2-6 H37 # 2-6 H45 # 2-5 H06 # 2-5 H31 #	#40 0 [ #40 2 [ #40 -2 [ #40 4 [ #40 6 [	N, O PASS) ] ] ] ] ] ]			2nd-middl:	E PASS		
2ND-LONG F 2-13 H13 # 2-11 D37 # 2-8 H24 # 2-10 H12 # 2-9 H49 # 2-9 H49 # 2-8 D41 # 2-7 H11 # 2-8 H36 # 2-8 H49 # 2-8 H49 # 2-8 D35 # 2-9 D24 # 2-16 D43 #	$\begin{array}{cccccccccccccccccccccccccccccccccccc$	, 3 PASS) ] ] ] ] ] ] ] ] ] ] ] ] ] ] ] ] ] ]					17 [ 10 [ 15 [	] ] ]

3RD-SHORT RUN (2 RUN, 0 PASS)         3-1 H41 #40       7 [         3-2 H41 #40       3 [	3rd-short pass
3RD-MIDDLE RUN (1 RUN, 1 PASS) 3-3 H27 #40 -4 [ ]	3RD-MIDDLE PASS 3-4 H38 #14 to #20 12 [ ]
3RD-LONG RUN       (3 RUN, 3 PASS)         3-8       H49 #14       11 [         3-11       D37 #4       12 [         3-6       H10 #40       0 [	3RD-LONG PASS         3-8       D41 #14 to #4       -       []         3-16       H18 #14 to #4       -       []         3-8       H39 #14 to #8       3       []
4TH DOWN RUN (0 RUN, 3 PASS)	4TH DOWN PASS         4-11 H13 #40 to #20       13 [         4-7 H31 #14 to #4       31 [         4-5 H36 #14 to #4       25 [
Harding Academy (Sorted by Play type)	
1ST DOWN RUN       (10 RUN, 6 PASS)         1-10 H20 #10       5 [         1-10 H20 #10       2 [         1-1 D01 #10       1 [         1-10 H20 #10       3 [         1-11 H02 #10       2 [         1-10 D21 #22       4 [         1-10 H20 #22       7 [         1-15 D23 #22       23 [         1-10 H31 #23       -5 [         1-10 H26 #3       -3 [	1ST DOWN PASS         1-10 H41 #10 to #23       7 [         1-10 H38 #10 to #23       6 [         1-10 D36 #10 to #23       9 [         1-10 H40 #10 to #23       9 [         1-10 H20 #10 to #23       6 [         1-10 H28 #10 to #9       - [
2ND-SHORT RUN (1 RUN, 2 PASS) 2-3 H27 #22 -4 [ ]	2ND-SHORT PASS 2-1 D27 #10 to #9 9 [ ] 2-3 H48 #10 to # SACK [ ]
2ND-MIDDLE RUN       (4 RUN, 1 PASS)         2-5       H25 #22       13 [         2-6       D17 #22       16 [         2-4       H44 #3       35 [         2-4       H26 #3       3 [	2ND-MIDDLE PASS 2-5 H45 #10 to #22 55 [ ]
2ND-LONG RUN (1 RUN, 5 PASS) 2-9 H04 #22 7 [ ]	2ND-LONG PASS         2-7       H23 #10 to #1       - [ ]         2-15       H26 #10 to #23       12 [ ]         2-14       H22 #10 to #23       6 [ ]         2-10       H28 #10 to #23       - [ ]         2-8       H22 #10 to #23       5 [ ]
3RD-SHORT RUN (2 RUN, 0 PASS)         3-1 H29 #10       2 [         3-2 H11 #10       15 [	3rd-short pass
3RD-MIDDLE RUN (1 RUN, 0 PASS) 3-3 H27 #22 73 [ ]	3RD-MIDDLE PASS
3RD-LONG RUN (2 RUN, 4 PASS) 3-7 H23 #10 -2 [ ] 3-8 H28 #32 2 [ ]	3RD-LONG PASS         3-7       H23 #10 to #22       41 [       ]         3-10       H28 #10 to #22       - [       ]         3-8       H33 #10 to #22       67 [       ]         3-10       H41 #10 to #22       36 [       ]
4TH DOWN RUN (0 RUN, 1 PASS)	4TH DOWN PASS 4-10 H28 #10 to #32 12 [ ]

# 2007 Division II Class A Football Playoffs

November 9 - November 24, 2007 ·



Notes:



# 2006 Division II Class A Football Playoffs

November 3 - November 18, 2006 -



Notes:



Scoring Summary (Final) 2006 DII Blue Cross Bowl Davidson Academy vs St. George's (Nov 18, 2006 at Murfreesboro, TN) Davidson Academy (11-1) vs. St. George's (9-2) Date: Nov 18, 2006 Site: Murfreesboro, TN Stadium: Floyd Attendance: 1131 1234 Score by Quarters Score \_\_\_\_\_ \_\_ \_\_ \_\_ \_\_ \_\_\_\_ Davidson Academy.... 7 0 0 7 - 14 St. George's..... 5 0 0 0 - 5 Scoring Summary: 1st 11:26 SGHS - Jessen, Grant safety DAHS 0 - SGHS 2 06:59 DAHS - Williams, Josh 34 yd run (Sandlin, Cody kick) 3 plays, 68 yards, TOP 0:57, DAHS 7 - SGHS 2 00:55 SGHS - Lewis, Taylor 44 yd field goal 12 plays, 34 yards, TOP 2:39, DAHS 7 - SGHS 5 4th 05:34 DAHS - Williams, Josh 11 yd run (Sandlin, Cody kick) 4 plays, 29 yards, TOP 1:16, DAHS 14 - SGHS 5

Kickoff time: 12:00 End of Game: 2:10 Total elapsed time: 2:10
Officials: Referee: Bill Wilson; Umpire: Bob Matthews; Linesman: Steve Griffin;
Line judge: Greg Ladd; Back judge: Shane Mynatt; Field judge: ECO:Gene Mynatt;
Scorer: Janet Layman;
Temperature: 55 Wind: W 8 MPH Weather: Fair

Offensive MVP: Josh William (Davidson) Defensive MVP: Chase Kemp (Davidson)

# Team Statistics

Team Statistics (Final) 2006 DII Blue Cross Bowl Davidson Academy vs St. George's (Nov 18, 2006 at Murfreesboro, TN)

	DAHS	SGHS
FIRST DOWNS	14	14
Rushing	12	12
Passing	2	1
Penalty	0	1
NET YARDS RUSHING	169	170
Rushing Attempts	38	48
Average Per Rush	4.4	3.5
Yards Gained Rushing	212	188
Yards Lost Rushing	43	18
NET YARDS PASSING	64	42
Completions-Attempts-Int	4-7-1	5-10-2
Average Per Attempt	9.1	4.2
Average Per Completion	16.0	8.4
TOTAL OFFENSE YARDS	233	212
Total offense plays	45	58
Average Gain Per Play	5.2	3.7
Fumbles: Number-Lost	4-1	3-1
Penalties: Number-Yards	7-50	3-20
PUNTS-YARDS	1-38 38.0	2-78
Average Yards Per Punt Net Yards Per Punt	38.0 43.0	39.0 39.5
Inside 20	43.0 1	39.5 1
50+ Yards	1 0	1 0
Touchbacks	0	0
Fair catch	0	0
KICKOFFS-YARDS	4-161	2-119
Average Yards Per Kickoff	40.2	59.5
Net Yards Per Kickoff	35.8	49.5
Touchbacks	0	1
Punt returns: Number-Yards-TD.	11-0	15-0
Average Per Return	-1.0	-5.0
Kickoff returns: Number-Yds-TD	1-0-0	3-18-0
Average Per Return	0.0	6.0
Interceptions: Number-Yds-TD	2-59-0	1-0-0
Fumble Returns: Number-Yds-TD.	0 - 0 - 0	0 - 0 - 0
Miscellaneous Yards	0	0
Possession Time	20:00	28:00
lst Quarter	2:26	9:34
2nd Quarter	7:32	4:28
3rd Quarter	4:56	7:04
4th Quarter	5:06	6:54
Third-Down Conversions	3 of 8	4 of 11
Fourth-Down Conversions	1 of 2	1 of 3
Red-Zone Scores-Chances	1-2	0-1 2-22
Sacks By: Number-Yards	4-9 2-2	2-22
PAT Kicks Field Goals	2-2 0-1	0-0 1-1
FIELU GUALS	0-1	Τ-Τ

## Individual Statistics

Individual Statistics (Final) 2006 DII Blue Cross Bowl Davidson Academy vs St. George's (Nov 18, 2006 at Murfreesboro, TN)

### Davidson Academy

Rushing	No	Gain	Loss	Net	TD	Гâ	Avg
Williams, Josh	29	194	14	180	2	34	6.2
Hancock, Hunter	1	3	0	3	0	3	3.0
TEAM	1	0	1	-1	0	0	-1.0
Overstreet, J.	7	15	28	-13	0	13	-1.9
Totals	38	212	43	169	2	34	4.4

Passing	Att-Cmp-Int	Yds	TD	Long	Sack
Overstreet, J	. 7-4-1	64	0	35	2
Totals	7-4-1	64	0	35	2

Receiving	No.	Yds	TD L	ong
Russell, B.	2	20	0	13
Hancock, Hunter	1	35	0	35
Draper, M.	1	9	0	9
Totals	4	64	0	35

Punting	No.	Yds	Avg	Long	In20	тв
Hancock, Hunter	1	38	38.0	38	1	0
Totals	1	38	38.0	38	1	0

All Returns								ercept Yds.Lg
Draper, M.	0	0	0	0	0	0	1	57 57

Arrington, B.	0	0	0	0	0	0	1	2	2
Williams, Josh	0	0	0	1	0	0	0	0	0
Overstreet, J.	1	-1	0	0	0	0	0	0	0
Totals	1	-1	0	1	0	0	2	59	57

#### Field goal attempts

Sandlin, Cody 3rd 00:32 38 yds - Missed

Kickoffs		No.	Yds	TB	ОВ 	Avg
Sandlin,	Cody	3	101	0	1	33.7
Stewart,	Nathan	1	60	0	0	60.0

#### St. George's

Rushing	No	Gain	Loss	s Ne	et T	D Lg	Avg
Cowan, Hunter	17	70		)	51	0 20	3.6
Yandell, W.	11	57	(	) !	57	0 26	5.2
Jessen, Grant	16	50	2	2 4	48	0 7	3.0
Deaton, Blake							3.7
TEAM		0					-7.0
Totals	48	188	18	3 1'	70	0 26	3.5
Passing	Att	-Cmp	-Int	Yds	TD	Long	Sack
Cowan, Hunter		9-4-2	2	29	0	14	4
Jessen, Grant		1-1-0	C	13	0	13	0
Totals	1	0-5-2	2	42	0	14	4
Receiving	Nc	). Ya	ls	TD 1	Long		
Jessen, Grant		2	7	0	5		
Greenwell, Trey		1 1	14	0	14		
Cowan, Hunter		1 1	13	0	13		
Harris, Forbes		1	8	0	8		
Totals		5 4	42	0	14		
Punting	Nc	<b>.</b> Yo	ls	Avg	Lon	g In	20 1
McAlister, J.		2 7	78 3			8	1
Totals		2 7	78 3	39.0	4	8	1

All Returns	-	unts Yds.					Inte No.Y		-
Jessen, Grant Cowan, Hunter Harris, Forbes Totals	0 0	-5 0 0 -5	0 0	0 2	0 2	0 2	0	0 0 0 0	0 0 0 0

#### Field goal attempts

Lewis,	Taylor	lst	00:55	44	yds	- Good
Kickofi	Es	No.	Yds	тв	ОВ	Avg
Lewis,	Taylor	2	2 119	1	0	59.5

**FUMBLES:** Davidson Academy-Overstreet, J. 2-0; Williams, Josh 1-0; Draper, M. 1-1. St. George's-Cowan, Hunter 1-1; Jessen, Grant 1-0; TEAM 1-0.

Team

Drive Chart (Final) 2006 DII Blue Cross Bowl Davidson Academy vs St. George's (Nov 18, 2006 at Murfreesboro, TN) Drive Started Drive Ended Consumed Qtr Spot Time Obtained Spot Time How Lost Pl-Yds TOP \_\_\_\_\_ 

 DAHS
 1st D01
 12:00
 Kickoff
 D00
 11:26 \*SAFETY
 2--1
 0:34

 DAHS
 1st D32
 07:56
 Interception
 S00
 06:59 \*TOUCHDOWN
 3-68
 0:57

 DAHS
 1st DII0
 00:55
 Kickoff
 D31
 11:49
 Fumble
 3-11
 1:06

 DAHS
 2nd DII2
 09:43
 Downs
 S30
 05:52
 Interception
 9-48
 3:51

 DAHS
 2nd S23
 05:08
 Fumble
 S45
 03:23
 Punt
 4--22
 1:45

DAHS	2nd D11 01:45	Punt	DII6 00:	00 End of half	3-15	1:45	
DAHS	3rd D36 05:28	Downs	S21 00:3	2 Missed FG	11-43	4:56#	
DAHS	4th S29 06:50	Interception	S00 05:3	4 *TOUCHDOWN	4-29	1:16#	
DAHS	4th DII8 03:5	0 Punt	D50 00:	00 End of half	7-22	3:50	
SGHS	1st S40 12:00	Possession	S40 12:0	) Kickoff	0-0	0:00	
SGHS	1st S36 11:26	Kickoff	D37 07:5	6 Interception	7-27	3:30	
SGHS	1st S39 03:34	Kickoff	DII7 00:	55 *FIELD GOAL	12-34	2:39	
SGHS	2nd D31 11:49	Fumble	DII2 09:	43 Downs	4-9	2:06	
SGHS	2nd S22 05:52	Interception	S23 05:0	8 Fumble	2-1	0:44	
SGHS	2nd S02 03:23	Punt	D42 01:4	5 Punt	7-56	1:38	
SGHS	3rd S30 12:00	Kickoff	D36 05:2	8 Downs	12-34	6:32	
SGHS	3rd S20 00:32	Missed FG	D13 06:5	) Interception	12-67	5:42#	
SGHS	4th S35 05:34	Kickoff	S24 03:5	) Punt	311	1:44	

DAHS	1st Qtr	2nd Qtr	3rd Qtr	4th Qtr	lst Half	2nd Half	Total	
Time of possession 3rd Down Conversions Avg Field Position 4th Down Conversions	02:26 0/0 D17 0/0	07:32 2/5 D36 0/1	04:56 0/1 D36 0/0	05:06 1/2 D49 1/1	09:58 2/5 DII7 0/1		3/8	
SGHS	1st Qtr	2nd Qtr	3rd Qtr	4th Qtr	lst Half	2nd Half	Total	

#### Drive Chart (By Quarter)

		Drive S	tarted	1	Drive E	nded	Consu	med
Team	Qtr Spot	Time	Obtained	-	Time	How Lost	Pl-Yds	TOP
SGHS	1st S40	12:00	Possession			Kickoff		0:00
DAHS	1st D01	12:00	Kickoff	D00	11:26	*SAFETY	21	0:34
SGHS	1st S36	11:26	Kickoff	D37	07:56	Interception	7-27	3:30
DAHS	1st D32	07:56	Interception	S00	06:59	*TOUCHDOWN	3-68	0:57
SGHS	1st S39	03:34	Kickoff	DII7	00:55	*FIELD GOAL	12-34	2:39
DAHS	lst DIIO	00:55	Kickoff	D31	11:49	Fumble	3-11	1:06
~ ~ ~ ~	0 1 - 01	11.40				_		0.05
SGHS	2nd D31	11:49	Fumble	DII2			4-9	2:06
DAHS	2nd DII2			S30		-		
SGHS	2nd S22	05:52	Interception	S23	05:08	Fumble	2-1	0:44
DAHS	2nd S23	05:08	Fumble	S45	03:23	Punt	422	1:45
SGHS	2nd S02	03:23	Punt	D42	01:45	Punt	7-56	1:38
DAHS	2nd D11	01:45	Punt	DII6	00:00	End of half	3-15	1:45
aaua	2] 020	10.00	w	526	05.00	Decement	10 04	<
SGHS	3rd S30	12:00	Kickoff	D36	05:28	Downs	12-34	6:32
DAHS	3rd D36	05:28	Downs	S21	00:32	Missed FG	11-43	
SGHS	3rd S20	00:32	Missed FG	D13	06:50	Interception	12-67	5:42#
DAHS	4th S29	06:50	Interception	S00	05:34	*TOUCHDOWN	4-29	1:16#
SGHS	4th S35	05:34	Kickoff	S24	03:50	Punt	311	1:44
DAHS	4th DII8							3:50

# Defensive Statistics (Final) 2006 DII Blue Cross Bowl

Davidson Academy vs St. George's (Nov 18, 2006 at Murfreesboro, TN)

## Player	Solo	Ast	Tot	TFL/Yds	FF	FR-Yd	Intc	BrUp	Blkd	Sack/Yds	QН
60 Kemp, Chase	10	4	14	1.0/2	1	•				1/2	
32 Russell, B.	9	2	11	1.0/3		1-0				1/3	
2 Davis, Eric	4	3	7								
74 Stewart, Nathan	. 5	1	б	1.0/4						1/4	
8 Arrington, B.	2	3	5				1-2				
9 Draper, M.	2	2	4				1-57				
27 Vaughn, Duane	2	1	3	1.0/2							
56 Burton, Ben	1	1	2								
42 Goodwin, Josh	1	1	2								
52 Reed, Matthew	1		1								
3 Sanford, Dylan	1		1								
55 Bible, Thomas	1		1								
22 Wood, Cory	1		1								
TM TEAM	1		1							1/0	
11 Overstreet, J.	1		1	•			•	•	•	•	•
St. George's											
## Player	Solo	Ast	Tot	TFL/Yds	FF	FR-Yd	Intc	BrUp	Blkd	Sack/Yds	QH
9 Jessen, Grant											
J UCDOCII, GLAIIL	6	5	11	2.0/2	1	1-0					
	6 5	5 3	11 8	2.0/2 0.5/7	1	1-0	1-0	•	· ·	· · ·	·
7 Cowan, Hunter				0.5/7	1 •	1-0	1-0		· ·	· · ·	
7 Cowan, Hunter 62 Popeck, Ben	5	3	8		1 • •	1-0	1-0	•	•	· · · 1/6	
7 Cowan, Hunter 62 Popeck, Ben 77 Haring, Craig	5 4	3 3	8 7	0.5/7	1 • •	1-0	1-0			1/6 1/16	
7 Cowan, Hunter 62 Popeck, Ben 77 Haring, Craig 86 Hepner, Ross	5 4 3	3 3 1	8 7 4	0.5/7 1.0/6		1-0	•				
7 Cowan, Hunter 62 Popeck, Ben 77 Haring, Craig 86 Hepner, Ross 8 Schaefer, T.	5 4 3 1	3 3 1	8 7 4 3	0.5/7 1.0/6 1.0/16		1-0	•				· · · · · · · · · · · · · · · · · · ·
7 Cowan, Hunter 62 Popeck, Ben 77 Haring, Craig 86 Hepner, Ross 8 Schaefer, T. 12 Hyde, Rob	5 4 3 1 2	3 3 1	8 7 4 3 2	0.5/7 1.0/6 1.0/16		1-0	•				
7 Cowan, Hunter 62 Popeck, Ben 77 Haring, Craig 86 Hepner, Ross 8 Schaefer, T. 12 Hyde, Rob 63 Lewis, Taylor	5 4 3 1 2 2	3 3 1	8 7 4 3 2 2	0.5/7 1.0/6 1.0/16		1-0	•	1			· · · · · · · · · · · · · · · · · · ·
7 Cowan, Hunter 62 Popeck, Ben 77 Haring, Craig 86 Hepner, Ross 8 Schaefer, T. 12 Hyde, Rob 63 Lewis, Taylor 30 Clyburn, Chase	5 4 3 1 2 2 2	3 3 1 2 ·	8 7 4 3 2 2 2	0.5/7 1.0/6 1.0/16		1-0	•	•			· · · · · · · · · · · · · · · · · · ·
7 Cowan, Hunter 62 Popeck, Ben 77 Haring, Craig 86 Hepner, Ross 8 Schaefer, T. 12 Hyde, Rob 63 Lewis, Taylor 30 Clyburn, Chase 3 Folk, Eric	5 4 3 1 2 2 2 1	3 3 1 2 · ·	8 7 4 3 2 2 2 2 2	0.5/7 1.0/6 1.0/16		1-0	•	•	· · · · · ·		· · · · · · · · · · · · · · · · · · ·
<pre>7 Cowan, Hunter 62 Popeck, Ben 77 Haring, Craig 86 Hepner, Ross 8 Schaefer, T. 12 Hyde, Rob 63 Lewis, Taylor 30 Clyburn, Chase 3 Folk, Eric 65 Gore, Michael</pre>	5 4 3 1 2 2 2 1 1	3 3 1 2 1	8 7 4 3 2 2 2 2 2 2 2	0.5/7 1.0/6 1.0/16		1-0	•	•	· · · · · · · ·		
7 Cowan, Hunter 62 Popeck, Ben 77 Haring, Craig 86 Hepner, Ross 8 Schaefer, T. 12 Hyde, Rob 63 Lewis, Taylor 30 Clyburn, Chase 3 Folk, Eric 65 Gore, Michael 24 Greenwell, Trey	5 4 3 1 2 2 2 1 1	3 3 1 2 1 1 2	8 7 4 3 2 2 2 2 2 2 2 2	0.5/7 1.0/6 1.0/16		1-0	•	•	· · · · · · · · · · · · · · · · · · ·		
<pre>7 Cowan, Hunter 62 Popeck, Ben 77 Haring, Craig 86 Hepner, Ross 8 Schaefer, T. 12 Hyde, Rob 63 Lewis, Taylor 30 Clyburn, Chase 3 Folk, Eric 65 Gore, Michael 24 Greenwell, Trey 22 Scheinblum, C.</pre>	5 4 3 1 2 2 2 1 1 1	3 3 1 2 1 1 2	8 7 4 3 2 2 2 2 2 2 2 2 1	0.5/7 1.0/6 1.0/16		1-0	•	•	· · · · · · · · · · · · · · · · · · ·		
7 Cowan, Hunter 62 Popeck, Ben 77 Haring, Craig 86 Hepner, Ross	5 4 3 1 2 2 2 1 1 1	3 3 1 2 1 1 2	8 7 4 3 2 2 2 2 2 2 2 1 1	0.5/7 1.0/6 1.0/16		1-0	•	•			

# Play-by-Play Summary (1st Quarter)

D 1-10 D40 Change of possession, SGHS ball on SGHS40, 1st and 10.
Lewis, Taylor kickoff 59 yards to the DAHS1, Williams, Josh return 0 yards to the DAHS1, out-of-bounds. D 1-10 D01 DAVIDSON ACADEMY drive start at 12:00 (1st). D 1-10 D01 Williams, Josh rush for no gain to the DAHS1 (Lewis, Taylor). D 2-10 D01 Williams, Josh rush for loss of 1 yard to the DAHS0 (Jessen, Grant), Jessen, Grant safety, clock 11:26.
DAVIDSON ACADEMY 0, ST. GEORGE'S 2
2 plays, minus 1 yards, TOP 00:34
Stewart, Nathan kickoff 60 yards to the SGHS20, Jessen, Grant return 16
yards to the SGHS36 (Sanford, Dylan). S 1-10 S36 ST. GEORGE'S drive start at 11:26 (1st).
S 1-10 S36 ST. GEORGE'S drive start at 11:26 (1st). S 1-10 S36 Yandell, W. rush for 3 yards to the SGHS39 (Kemp, Chase).
S 2-7 S39 PENALTY DAHS offside 5 yards to the SGHS44.
S 2-2 S44 Yandell, W. rush for 5 yards to the SGHS49, <b>1ST DOWN SGHS</b> (Davis, Eric).
S 1-10 S49 Jessen, Grant rush for 3 yards to the DAHS48 (Russell, B.). S 2-7 D48 Yandell, W. rush for 8 yards to the DAHS40, <b>1ST DOWN SGHS</b>
(Stewart, Nathan).
S 1-10 D40 Cowan, Hunter rush for 1 yard to the DAHS39 (Kemp, Chase; Davis, Eric).
S 2-9 D39 Yandell, W. rush for 2 yards to the DAHS37 (Kemp, Chase). S 3-7 D37 Cowan, Hunter pass intercepted by Arrington, B. at the DAHS30,
Arrington, B. return 2 yards to the DAHS32 (Carpenter, J.).
7 plays, 27 yards, TOP 03:30
D 1-10 D32 DAVIDSON ACADEMY drive start at 07:56 (1st).
D 1-10 D32 Overstreet, J. rush for loss of 1 yard to the DAHS31 (Jessen, Grant).
D 2-11 D31 Overstreet, J. pass complete to Hancock, Hunter for 35 yards to the SGHS34, 1ST DOWN DAHS (Folk, Eric).
D 1-10 S34 Williams, Josh rush for 34 yards to the SGHS0, <b>1ST DOWN DAHS</b> ,
TOUCHDOWN, clock 06:59.
Sandlin, Cody kick attempt good, Sandlin, Cody kickoff 26 yards to the SGHS34, Harris, Forbes return 0 yards to the SGHS34.
3 plays, 68 yards, TOP 07:01
DAVIDSON ACADEMY 7, ST. GEORGE'S 2
======================================
S 1-10 S34 ST. GEORGE'S drive start at 06:59 (1st), PENALTY DAHS offside 5 yards
to the SGHS39, NO PLAY.
S 1-5 S39 SGHS ball on SGHS39. S 1-5 S39 Deaton, Blake rush for 3 yards to the SGHS42 (Kemp, Chase).
S 2-2 S42 Cowan, Hunter rush for 6 yards to the SGHS48, <b>1ST DOWN SGHS</b>
(Davis, Eric).
S 1-10 S48 Jessen, Grant rush for 3 yards to the DAHS49 (Kemp, Chase). S 2-7 D49 Yandell, W. rush for 3 yards to the DAHS46 (Burton, Ben).
S 3-4 D46 Cowan, Hunter rush for 4 yards to the DAHS42, <b>1ST DOWN SGHS</b>
(Stewart, Nathan). S 1-10 D42 Jessen, Grant rush for 4 yards to the DAHS38 (Davis, Eric;Kemp, Chase).
S 1-10 D42 Jessen, Grant rush for 4 yards to the DAHSSS (Davis, Frickemp, Chase). S 2-6 D38 Yandell, W. rush for 5 yards to the DAHS33 (Arrington, B.).
S 3-1 D33 Timeout Davidson Academy, clock 03:34.
S 3-1 D33 Jessen, Grant rush for 5 yards to the DAHS28, <b>1ST DOWN SGHS</b>
(Russell, B.; Arrington, B.).
S 1-10 DII8 Deaton, Blake rush for 2 yards to the DAHS26 (Arrington, B.). S 2-8 DII6 Jessen, Grant rush for 1 yard to the DAHS25 (Davis, Eric;Kemp, Chase).
S 2-8 DII6 Jessen, Grant rush for 1 yard to the DAHS25 (Davis, Eric; Kemp, Chase). S 3-7 DII5 Jessen, Grant rush for loss of 2 yards to the DAHS27 (Vaughn, Duane).

S 4-9 DII7 Lewis, Taylor field goal attempt from 44 GOOD, clock 00:55.

DAVIDSON ACADEMY 7, ST. GEORGE'S 5

----- 12 plays, 34 yards, TOP 06:04 -----

Lewis, Taylor kickoff 60 yards to the DAHSO, touchback. D 1-10 DII0 DAVIDSON ACADEMY drive start at 00:55 (1st). D 1-10 DII0 Overstreet, J. sacked for loss of 6 yards to the DAHS14 (Haring, Craig), *PENALTY DAHS intentional grounding 5 yards to the DAHS9*. D 2-21 D09 2nd and 21. D 2-21 D09 Williams, Josh rush to the DAHS25, fumble forced by Hyde, Rob, fumble by Williams, Josh recovered by DAHS Draper, M. at DAHS22.

> ======END OF 1st QUARTER====== DAVIDSON ACADEMY 7, ST. GEORGE'S 5

# Play-by-Play Summary (2nd quarter)

D 3-8 DII2 Start of 2nd quarter, clock 12:00. D 3-8 DII2 Overstreet, J. pass complete to Draper, M. to the DAHS31, fumble forced by Jessen, Grant, fumble by Draper, M. recovered by SGHS Jessen, Grant at DAHS31.
3 plays, 11 yards, TOP 01:06
<pre>S 1-10 D31 ST. GEORGE'S drive start at 11:49 (2nd). S 1-10 D31 Cowan, Hunter rush for 3 yards to the DAHS28 (Goodwin, Josh;Draper, M.). S 2-7 DI18 Yandell, W. rush for no gain to the DAHS28 (Draper, M.;Burton, Ben). S 3-7 DI18 Cowan, Hunter rush for 5 yards to the DAHS23 (Davis, Eric). S 4-2 DI13 Timeout St. George's, clock 10:04. S 4-2 DI13 Jessen, Grant rush for 1 yard to the DAHS22 (Vaughn, Duane;Russell, B.).  4 plays, 9 yards, TOP 02:06</pre>
D 1-10 DII2 DAVIDSON ACADEMY drive start at 09:43 (2nd). D 1-10 DII2 Williams, Josh rush for 1 yard to the DAHS23 (Popeck, Ben;Jessen, Grant). D 2-9 DII3 Williams, Josh rush for 3 yards to the DAHS26 (Haring, Craig).
D 3-6 DII6 Overstreet, J. pass complete to Russell, B. for 13 yards to the DAHS39, <b>1ST DOWN DAHS</b> (Clyburn, Chase;Cowan, Hunter).
D 1-10 D39 Williams, Josh rush for 14 yards to the SGHS47, <b>1ST DOWN DAHS</b> (Greenwell, Trey).
D 1-10 S47 Timeout St. George's, clock 07:46.
D 1-10 S47 Williams, Josh rush for 14 yards to the SGHS33, <b>1ST DOWN DAHS</b> (Hyde, Rob).
D 1-10 S33 Overstreet, J. rush to the SGHS33, fumble by Overstreet, J. recovered by DAHS Overstreet, J. at SGHS33.
D 2-10 S33 Overstreet, J. rush to the SGHS40, fumble by Overstreet, J. recovered by DAHS TEAM at SGHS38, out-of-bounds.
D 3-15 S38 Overstreet, J. rush for 13 yards to the SGHS25 (Clyburn, Chase).
D 4-2 S25 <i>PENALTY DAHS delay of game 5 yards to the SGHS30</i> . D 4-7 S30 Overstreet, J. pass intercepted by Cowan, Hunter at the SGHS22, Cowan,
Hunter return 0 yards to the SGHS22.
9 plays, 48 yards, TOP 03:51
<pre>S 1-10 S22 ST. GEORGE'S drive start at 05:52 (2nd). S 1-10 S22 Yandell, W. rush for 1 yard to the SGHS23 (Kemp, Chase). S 2-9 S23 Cowan, Hunter rush to the SGHS25, fumble forced by Kemp, Chase, fumble by Cowan, Hunter recovered by DAHS Russell, B. at SGHS23 2 plays, 1 yards, TOP 00:44</pre>
2 plays, 1 yards, for 00.44
<ul> <li>D 1-10 S23 DAVIDSON ACADEMY drive start at 05:08 (2nd).</li> <li>D 1-10 S23 Williams, Josh rush for 1 yard to the SGHS22 (Lewis, Taylor).</li> <li>D 2-9 S22 Williams, Josh rush for no gain to the SGHS22 (Jessen, Grant;Hepner, Ross), PENALTY DAHS holding 10 yards to the SGHS32.</li> <li>D 2-19 S32 2nd and 19.</li> </ul>
D 2-19 S32 Hancock, Hunter rush for 3 yards to the SGHS29 (Haring, Craig).
D 3-16 S29 Overstreet, J. sacked for loss of 16 yards to the SGHS45 (Hepner, Ross). D 4-32 S45 Timeout St. George's, clock 03:35.
D 4-32 S45 Hancock, Hunter punt 38 yards to the SGHS7, Jessen, Grant return 0 yards to the SGHS7, fumble by Jessen, Grant recovered by SGHS Jessen, Grant at SGHS2. 4 plays, minus 22 yards, TOP 01:45
S 1-10 S02 ST. GEORGE'S drive start at 03:23 (2nd), SGHS ball on SGHS2. S 1-10 S02 Jessen, Grant rush for 2 yards to the SGHS4 (Stewart, Nathan). S 2-8 S04 Cowan, Hunter rush for 20 yards to the SGHS24, <b>1ST DOWN SGHS</b>
(Wood, Cory). S 1-10 S24 Cowan, Hunter pass complete to Greenwell, Trey for 14 yards to the SGHS38, <b>1ST DOWN SGHS</b> (Russell, B.).
Solisso, ISI Down Solis (Russell, B.). S 1-10 S38 Cowan, Hunter pass complete to Harris, Forbes for 8 yards to the SGHS46, PENALTY DAHS personal foul 15 yards to the DAHS39, <b>IST DOWN</b>
SGHS.
<i>SGHS</i> . S 1-10 D39 lst and 10.
S 1-10 D39 lst and 10. S 1-10 D39 Cowan, Hunter rush for 2 yards to the DAHS37.
S 1-10 D39 lst and 10. S 1-10 D39 Cowan, Hunter rush for 2 yards to the DAHS37. S 2-8 D37 Cowan, Hunter pass incomplete to Harris, Forbes.
S 1-10 D39 lst and 10. S 1-10 D39 Cowan, Hunter rush for 2 yards to the DAHS37.

S 4-13 D42 McAlister, J. punt 30 yards to the DAHS12, Overstreet, J. return -1 yards to the DAHS11 (Popeck, Ben). ------ 7 plays, 56 yards, TOP 01:38 ------D 1-10 D11 DAVIDSON ACADEMY drive start at 01:45 (2nd). D 1-10 D11 Williams, Josh rush for 2 yards to the DAHS13 (Cowan, Hunter). D 2-8 D13 Williams, Josh rush for 3 yards to the DAHS16 (Popeck, Ben;Hepner, Ross). D 3-5 D16 Williams, Josh rush for 10 yards to the DAHS26, 1ST DOWN DAHS (Cowan,

Hunter; Folk, Eric). D 1-10 DII6 End of half, clock 00:00.

> ======END OF 2nd QUARTER====== DAVIDSON ACADEMY 7, ST. GEORGE'S 5

# Play-by-Play Summary (3rd quarter)

	t of 3rd quarter, clock 12:00.
3 pl	ays, 15 yards, TOP 01:45
	in, Cody kickoff 46 yards to the SGHS28, Harris, Forbes return 2 yards e SGHS30 (Bible, Thomas).
S 1-10 S30 S	T. GEORGE'S drive start at 12:00 (3rd).
	essen, Grant rush for 7 yards to the SGHS37 (Goodwin, Josh).
S 2-3 S37 J	essen, Grant rush for 5 yards to the SGHS42, <b>1ST DOWN SGHS</b>
(	Russell, B.).
S 1-10 S42 C	owan, Hunter pass complete to Jessen, Grant for 5 yards to the SGHS47 Davis, Eric).
	essen, Grant rush for 2 yards to the SGHS49 (Kemp, Chase).
	owan, Hunter pass complete to Jessen, Grant for 2 yards to the DAHS49 Stewart, Nathan).
	owan, Hunter rush for 4 yards to the DAHS45, <b>1ST DOWN SGHS</b> Russell, B.).
	essen, Grant rush for 6 yards to the DAHS39 (Russell, B.).
S 2-4 D39 C	Nowan, Hunter rush for 2 yards to the DAHS37 (Draper, M.), PENALTY GHS holding 10 yards to the DAHS47.
	nd and 12.
	owan, Hunter sacked for loss of 3 yards to the 50 yardline (Russell,
В	.), PENALTY DAHS face mask 5 yards to the DAHS45.
	nd and 10.
	EAM rush to the SGHS45, fumble by TEAM recovered by SGHS Cowan, Hunter t SGHS48.
	essen, Grant pass complete to Cowan, Hunter for 13 yards to the DAHS39.
	essen, Grant rush for 3 yards to the DAHS36 (Vaughn, Duane).
12 p	lays, 34 yards, TOP 06:32
D 1-10 D36 DAVID	SON ACADEMY drive start at 05:28 (3rd).
	ams, Josh rush for 15 yards to the SGHS49, <b>1ST DOWN DAHS</b>
	es, Jake;Jessen, Grant).
	ams, Josh rush for 8 yards to the SGHS41 (Jessen, Grant).
	ams, Josh rush for 2 yards to the SGHS39, <b>1ST DOWN DAHS</b> (Popeck,
Ben). D 1-10 S39 Willi	ams, Josh rush for 4 yards to the SGHS35 (Cowan, Hunter).
	ams, Josh rush for 7 yards to the SGHS28, 1ST DOWN DAHS
(Sche	inblum, C.).
	ams, Josh rush for 5 yards to the SGHS23 (Gore, Michael;Carlson, Todd).
D 2-5 S23 Willi Hunte	ams, Josh rush for 8 yards to the SGHS15, <b>1ST DOWN DAHS</b> (Cowan, mr).
D 1-10 S15 Willi Micha	ams, Josh rush for loss of 13 yards to the SGHS28 (Cowan, Hunter;Gore, el).
D 2-23 S28 Willi	ams, Josh rush for 7 yards to the SGHS21 (Cowan, Hunter).
D 3-16 S21 Overs	treet, J. pass incomplete to Russell, B
	in, Cody field goal attempt from 38 MISSED - short, spot at SGHS20,
	00:32.
11 p	lays, 43 yards, TOP 10:38
S 1-10 S20 Y	andell, W. rush for 2 yards to the SGHS22 (Kemp, Chase).
	======END OF 3rd QUARTER=======

DAVIDSON ACADEMY 7, ST. GEORGE'S 5

# Play-by-Play Summary (4th quarter)

S 2-8 S	22 Start of 4th quarter, clock 12:00.
S 2-8 S	22 Cowan, Hunter rush for 10 yards to the SGHS32, <b>1ST DOWN SGHS</b>
	(Russell, B.).
S 1-10 S	
S 2-8 S	
S 3-2 S	
S 1-10 S	(Draper, M.).
S 1-10 S S 2-4 D	
S 3-4 D	
	is cowait, halicer rubit for , yarab co che bimb 12, 151 bonn banb
	(Russell, B.).
S 1-10 D	42 Jessen, Grant rush for no gain to the DAHS42 (Reed, Matthew).
S 2-10 D	42 Yandell, W. rush for 26 yards to the DAHS16, <b>1ST DOWN SGHS</b>
	(Overstreet, J.).
S 1-10 D	16 Jessen, Grant rush for 3 yards to the DAHS13 (Arrington, B.;Kemp,
	Chase).
S 2-7 D	
	return 57 yards to the SGHS29 (Jessen, Grant).
	- 12 plays, 67 yards, TOP 05:10
D 1-10 S29	DAVIDSON ACADEMY drive start at 06:50 (4th).
D 1-10 S29	Overstreet, J. pass incomplete to Hancock, Hunter (Clyburn, Chase).
D 2-10 S29	Williams, Josh rush for 5 yards to the SGHS24 (Jessen, Grant).
D 3-5 S24	Williams, Josh rush for 13 yards to the SGHS11, <b>1ST DOWN DAHS</b>
	(Schaefer, T.).
D 1-10 S11	Williams, Josh rush for 11 yards to the SGHS0, <b>1ST DOWN DAHS</b> ,
	TOUCHDOWN, clock 05:34.
	Sandlin, Cody kick attempt good.
	======================================
	======================================
	- 4 plays, 29 yards, TOP 01:16
	Sandlin, Cody kickoff 29 yards to the SGHS31, out-of-bounds, SGHS ball on SGHS35.
S 1-10 S	35 ST. GEORGE'S drive start at 05:34 (4th).
S 1-10 S	35 PENALTY SGHS false start 5 yards to the SGHS30.
S 1-15 S	
	Nathan).
S 2-19 S	
S 3-19 S	
S 4-21 S	24 McAlister, J. punt 48 yards to the DAHS28, out-of-bounds 3 plays, minus 11 yards, TOP 01:44
	5 plays, minus il yalds, lor ol.44
D 1-10 DII8	DAVIDSON ACADEMY drive start at 03:50 (4th).
D 1-10 DII8	Williams, Josh rush for 10 yards to the DAHS38, 1ST DOWN DAHS (Cowan,
	Hunter).
D 1-10 D38	Williams, Josh rush for 2 yards to the DAHS40 (Popeck, Ben).
D 2-8 D40	Williams, Josh rush for no gain to the DAHS40 (Popeck, Ben;Jessen, Grant).
D 3-8 D40	Timeout St. George's, clock 02:23.
D 3-8 D40	Overstreet, J. pass complete to Russell, B. for 7 yards to the DAHS47
D 4 1 - 45	(Schaefer, T.).
D 4-1 D47	Timeout Davidson Academy, clock 01:35.
D 4-1 D47	Overstreet, J. rush for 2 yards to the DAHS49, <b>1ST DOWN DAHS</b> (Haring,
	Craig; Jessen, Grant).
D 1-10 D49	Williams, Josh rush for 2 yards to the SGHS49 (Popeck, Ben).
D 2-8 S49 D 3-9 D50	TEAM rush for loss of 1 yard to the 50 yardline. End of game, clock 00:00.
	- 7 plays, 22 yards, TOP 03:50
	· Frain, an Interior of the
	=======FINAL SCORE============

DAVIDSON ACADEMY 14, ST. GEORGE'S 5

# Play Breakdown Summary

				Play Breakdown Summary (Final) 2006 DII Blue Cross Bowl
	David	son A	cademy	vs St. George's (Nov 18, 2006 at Murfreesboro, TN)
Davidson Academy				St. George's
Down	RUN	PASS	Total	Down RUN PASS Total
OVERALL	36	9	45	OVERALL
1ST DOWN	18	2	20	1ST DOWN 18 4 22
2ND DOWN-SHORT	1	0	1	2ND DOWN-SHORT 3 0 3
2ND DOWN-MIDDLE	2	0	2	2ND DOWN-MIDDLE 3 1 4
2ND DOWN-LONG	11	1	12	2ND DOWN-LONG 11 4 15
3RD DOWN-SHORT	0	0	0	3RD DOWN-SHORT 2 0 2
3RD DOWN-MIDDLE	0	0	0	3RD DOWN-MIDDLE 2 1 3
3RD DOWN-LONG	3	5	8	3RD DOWN-LONG 2 4 6
4TH DOWN	1	1	2	4TH DOWN 3 0 3
Davidson Academy				St. George's
Formation I	RUN PA	SS T	'otal	Formation RUN PASS Total
	36	9	45	44 14 58

# Play Breakdown

Play Breakdown (Final) 2006 DII Blue Cross Bowl Davidson Academy vs St. George's (Nov 18, 2006 at Murfreesboro, TN)

Davidson Academy (Sorted by Play type)

1ST DOWN RUN (18 RUN, 2 PASS)         1-10 S33 #11 0 [         1-10 D32 #11 -1 [         1-10 S11 #25 11 [         1-10 D11 #25 2 [         1-10 S34 #25 34 [         1-10 S15 #25 -13 [         1-10 S15 #25 -13 [         1-10 S39 #25 4 [         1-10 S49 #25 8 [         1-10 D11 #25 0 [         1-10 D1 #25 0 [         1-10 D1 #25 15 [         1-10 D36 #25 15 [         1-10 D38 #25 2 [         1-10 D18 #25 10 [         1-10 D38 #25 1 [         1-10 D38 #25 1 [         1-10 D38 #25 1 [         1-10 D39 #25 14 [         1-10 D112 #25 14 [         1-10 D39 #25 2 [	1ST DOWN PASS 1-10 S29 #11 to #1 - [ ] 1-10 DIIO #11 to # SACK [ ]
2ND-SHORT RUN (1 RUN, 0 PASS) 2-2 S41 #25 2 [ ]	2ND-SHORT PASS
2ND-MIDDLE RUN (2 RUN, 0 PASS) 2-5 S23 #25 8 [ ] 2-6 S35 #25 7 [ ]	2ND-MIDDLE PASS
2ND-LONG RUN       (11 RUN, 1 PASS)         2-19 S32 #1       3 [         2-10 S33 #11       -7 [         2-21 D09 #25       16 [         2-10 S29 #25       5 [         2-10 S29 #25       5 [         2-8 D13 #25       3 [         2-9 S22 #25       0 [         2-8 D40 #25       0 [         2-10 D01 #25       -1 [         2-9 DII3 #25       3 [	2ND-LONG PASS 2-11 D31 #11 to #1 35 [ ]

3RD-SHORT RUN (0 RUN, 0 PASS)	3rd-short pass
3RD-MIDDLE RUN (0 RUN, 0 PASS)	3RD-MIDDLE PASS
3RD-LONG RUN       (3 RUN, 5 PASS)         3-15 S38 #11       13 [         3-5 S24 #25       13 [         3-5 D16 #25       10 [	3RD-LONG PASS         3-6       DII6 #11 to #32       13 [ ]         3-16       S21 #11 to #32       - [ ]         3-8       D40 #11 to #32       7 [ ]         3-8       DII2 #11 to #9       9 [ ]         3-16       S29 #11 to #       SACK [ ]
4TH DOWN RUN (1 RUN, 1 PASS) 4-1 D47 #11 2 [ ]	4TH DOWN PASS 4-7 S30 #11 to #7 INT [ ]

# Play Breakdown

#### Play Breakdown (Final) 2006 DII Blue Cross Bowl Davidson Academy vs St. George's (Nov 18, 2006 at Murfreesboro, TN)

St. George's (Sorted by Play type)

1ST DOWN RUN       (18 RUN, 4 PASS)         1-10 DII8 #23       2 [         1-10 S45 #23       6 [         1-5 S39 #23       3 [         1-5 S39 #23       3 [         1-10 S32 #25       2 [         1-10 S20 #25       2 [         1-10 S20 #25       2 [         1-10 S22 #25       1 [         1-10 S36 #25       3 [         1-10 D40 #7       1 [         1-10 D31 #7       3 [         1-10 S02 #9       2 [         1-10 D31 #7       3 [         1-10 D42 #9       1         1-10 D42 #9       2 [         1-10 D42 #9       1         1-10 D42 #9       1         1-10 D42 #9       1         1-10 D43 #9       1         1-10 S30 #9       7         1-10 D42 #9       6         1-10 D45 #9       6         1-10 S48 #9       3	<pre>1ST DOWN PASS 1-10 S24 #7 to #24 14 [ ] 1-10 S38 #7 to #34 8 [ ] 1-10 S42 #7 to #9 5 [ ] 1-15 S30 #7 to # SACK [ ]</pre>
2ND-SHORT RUN (3 RUN, 0 PASS) 2-2 S44 #25 5 [ ] 2-2 S42 #7 6 [ ]	2ND-SHORT PASS
2-3 S37 #9 5 [ ]	
2ND-MIDDLE RUN (3 RUN, 1 PASS) 2-6 D38 #25 5 [ ] 2-4 D39 #7 2 [ ] 2-5 S47 #9 2 [ ]	2ND-MIDDLE PASS 2-4 D49 #7 to #23 - [ ]
2ND-LONG RUN       (11 RUN, 4 PASS)         2-7       D48 #25       8 [         2-9       D39 #25       2 [         2-10       D42 #25       26 [         2-7       D49 #25       3 [         2-7       D18 #25       0 [         2-7       DII8 #25       0 [         2-8       S04 #7       20 [         2-8       S24 #7       6 [         2-8       S22 #7       10 [	2ND-LONG PASS 2-19 S26 #7 to #24 - [ ] 2-8 D37 #7 to #34 - [ ] 2-7 D13 #7 to #9 INT [ ] 2-12 D47 #7 to # SACK [ ]
2-8 S22 #7 10 [ ] 2-9 S23 #7 2 [ ] 2-8 DII6 #9 1 [ ] 2-10 D45 #TM -10 [ ]	
3RD-SHORT RUN (2 RUN, 0 PASS) 3-1 D33 #9 5 [ ] 3-2 S40 #9 5 [ ]	3rd-short pass
3RD-MIDDLE RUN (2 RUN, 1 PASS) 3-4 D49 #7 7 [ ]	3RD-MIDDLE PASS 3-3 S49 #7 to #9 2 [ ]

3-4 D46 #7	4 [	]		
3RD-LONG RUN 3-7 DII8 #7 3-7 DII5 #9	(2 RUN, 5 [ -2 [	4 PASS) ] ]	3RD-LONG PASS         3-17 S48 #9 to #7       13 [ ]         3-7 D37 #7 to #8 INT [ ]         3-19 S26 #7 to # SACK [ ]         3-8 D37 #7 to # SACK [ ]	
4TH DOWN RUN 4-1 D49 #7 4-2 DII3 #9 4-4 D39 #9	(3 RUN, 4 [ 1 [ 3 [	0 PASS) ] ] ]	4TH DOWN PASS	

# 2005 Division II Class A Football Playoffs

November 4 - November 19, 2005 ·





## **Box Score**

Box Score (Final) Bishop Byrne vs Davidson Academy (11/19/05 at Murfreesboro, TN)

Score by Quarters	1	2	3	4	Score	
Bishop Byrne	0	6	0	0	– б	Record: (9-3)

Davidson Academy.... 7 7 0 13 - 27

Scoring Summary:
1st 08:59 DA - Hopper, Matt 26 yd pass from Overstreet, J. (Hopper, Matt kick), 3-32 1:19, BBHS 0 - DA 7
2nd 05:31 BBHS - Johnson, Greg 24 yd run (Izquierdo, M. kick failed), 12-72 6:48, BBHS 6 - DA 7
00:47 DA - Williams, Josh 11 yd run (Hopper, Matt kick), 9-46 4:44, BBHS 6 - DA 14
4th 09:52 DA - Yarbrough, A. 24 yd pass from Overstreet, J. (Hopper, Matt kick), 1-24 0:09, BBHS 6 - DA 21
04:11 DA - Yarbrough, A. 11 yd pass from Overstreet, J. (Hopper, Matt kick failed), 8-45 3:47, BBHS 6 - DA 27

Record: (10-2)

	BBHS	DA
FIRST DOWNS	5	12
RUSHES-YARDS (NET)	31-85	40-109
PASSING YDS (NET)	4	85
Passes Att-Comp-Int	12-2-1	10-5-0
TOTAL OFFENSE PLAYS-YARDS	43-89	50-194
Fumble Returns-Yards	0-0	0-0
Punt Returns-Yards	36	2-1
Kickoff Returns-Yards	2-18	2-48
Interception Returns-Yards	0-0	1-0
Punts (Number-Avg)	4-32.8	4-27.5
Fumbles-Lost	2-1	2-0
Penalties-Yards	6-55	4-32
Possession Time	21:26	26:34
Third-Down Conversions	2 of 10	6 of 13
Fourth-Down Conversions	0 of 4	0 of 2
Red-Zone Scores-Chances	0-1	2-2
Sacks By: Number-Yards	0-0	1-11

**RUSHING:** Bishop Byrne-Moore, Charlie 13-43; Johnson, Greg 3-34; Freeman, A. 9-24; Bruce, Marvin 3-10; Clayton, Robert 1-minus 3; Izquierdo, M. 1-minus 11; Duckett, S. 1-minus 11; Woodard, B. 0-minus 1. Davidson Academy-Williams, Josh 32-96; Overstreet, J. 4-8; Vaughn, Duane 3-7; TEAM 1-minus 2.

**PASSING:** Bishop Byrne-Duckett, S. 1-9-0-minus 1; Freeman, A. 1-2-0-5; Johnson, Greg 0-1-1-0. Davidson Academy-Overstreet, J. 5-9-0-85; Hopper, Matt 0-1-0-0.

**RECEIVING:** Bishop Byrne-Woodard, B. 1-5; Johnson, Greg 1-minus 1. Davidson Academy-Yarbrough, A. 4-59; Hopper, Matt 1-26.

**INTERCEPTIONS:** Bishop Byrne-None. Davidson Academy-Sneed, Chase 1-0.

**FUMBLES:** Bishop Byrne-Woodard, B. 1-1; Freeman, A. 1-0. Davidson Academy-Williams, Josh 1-0; Overstreet, J. 1-0.

Stadium: FloydAttendance: 1147Kickoff time: 12:00End of Game: 2:14Total elapsed time: 2:14Officials: Referee: David Harris; Umpire: Jake Weaver; Linesman: Ray Morris;Line judge: Scott Broadway; Back judge: Joe Melearo; Field judge: L. Lewis (eco);Scorer: Morris/Layman;Temperature: 55Wind: S 5 mphWeather: Partly Cloudy

Offensive MVP: #11 Justin Overstreet (DA) Defensive MVP: #88 Marvin Bruce (BB) Bishop Byrne vs Davidson Academy (11/19/05 at Murfreesboro, TN)

**SACKS (UA-A):** Bishop Byrne-None. Davidson Academy-Shrum, Caleb 0-1; Goodwin, Josh 0-1.

TACKLES (UA-A): Bishop Byrne-Bruce, Marvin 5-3; Moore, Charlie 5-3; Ross, Ed 3-5; Washington, J. 5-2; Clayton, Robert 2-5; Frazier, N. 5-1; Woodard, B. 3-2; Brown, Kennard 1-4; Freeman, A. 2-0; Nelson, T. 0-1. Davidson Academy-Davis, Eric 6-1; Parker, Allen 5-1; Sneed, Chase 3-3; Lovell, Sam 4-1; Hermann, Aaron 2-1; Vaughn, Duane 2-0; Yarbrough, A. 2-0; Goodwin, Josh 1-1; Shrum, Caleb 0-2; Hopper, Matt 1-0; Burton, Ben 1-0.

#### Player participation:

Bishop Byrne: 7-Freeman, A., 11-Johnson, Greg, 12-Duckett, S., 15-Clayton, Julius, 30-Moore, Charlie, 35-Ross, Ed, 40-Frazier, N., 44-Washington, J., 53-Brown, Kennard, 55-Nelson, T., 62-Izquierdo, M., 83-Woodard, B., 87-Clayton, Robert, 88-Bruce, Marvin.

Davidson Academy: 1-Hancock, Hunter, 2-Davis, Eric, 3-Hopper, Matt, 9-Sneed, Chase, 11-Overstreet, J., 15-Hermann, Aaron, 21-Yarbrough, A., 25-Williams, Josh, 27-Vaughn, Duane, 42-Goodwin, Josh, 56-Burton, Ben, 66-Parker, Allen, 70-Shrum, Caleb, 72-Lovell, Sam.

### Scoring Summary

Scoring Summary (Final) 2005 DIVISION II STATE CHAMPIONSHIP Bishop Byrne vs Davidson Academy (11/19/05 at Murfreesboro, TN) Bishop Byrne (9-3) vs. Davidson Academy (10-2) Date: 11/19/05 Site: Murfreesboro, TN Stadium: Floyd Attendance: 1147 1234 Score by Quarters Score \_\_\_\_\_ \_\_ \_\_ \_\_ \_\_ \_\_\_\_ Bishop Byrne..... 0 6 0 0 - 6 Davidson Academy.... 7 7 0 13 - 27 Scoring Summary: 1st 08:59 DA - Hopper, Matt 26 yd pass from Overstreet, J. (Hopper, Matt kick) 3 plays, 32 yards, TOP 1:19, BBHS 0 - DA 7 2nd 05:31 BBHS - Johnson, Greg 24 yd run (Izquierdo, M. kick failed) 12 plays, 72 yards, TOP 6:48, BBHS 6 - DA 7 00:47 DA - Williams, Josh 11 yd run (Hopper, Matt kick) 9 plays, 46 yards, TOP 4:44, BBHS 6 - DA 14 4th 09:52 DA - Yarbrough, A. 24 yd pass from Overstreet, J. (Hopper, Matt kick) 1 play, 24 yards, TOP 0:09, BBHS 6 - DA 21 04:11 DA - Yarbrough, A. 11 yd pass from Overstreet, J. (Hopper, Matt kick failed) 8 plays, 45 yards, TOP 3:47, BBHS 6 - DA 27

Kickoff time: 12:00 End of Game: 2:14 Total elapsed time: 2:14 Officials: Referee: David Harris; Umpire: Jake Weaver; Linesman: Ray Morris; Line judge: Scott Broadway; Back judge: Joe Melearo; Field judge: L. Lewis (eco); Scorer: Morris/Layman; Temperature: 55 Wind: S 5 mph Weather: Partly Cloudy

Offensive MVP: #11 Justin Overstreet (DA) Defensive MVP: #88 Marvin Bruce (BB)

# **Team Statistics**

Team Statistics (Final) 2005 DIVISION II STATE CHAMPIONSHIP Bishop Byrne vs Davidson Academy (11/19/05 at Murfreesboro, TN)

	BBHS	DA
FIRST DOWNS	5	12
Rushing	4	6
Passing	0	5
Penalty	1	1
NET YARDS RUSHING	85	109
Rushing Attempts	31	40
Average Per Rush	2.7	2.7
Yards Gained Rushing	124	130
Yards Lost Rushing	39	21
NET YARDS PASSING	4	85
Completions-Attempts-Int	2-12-1	5-10-0
Average Per Attempt	0.3	8.5
Average Per Completion	2.0	17.0
TOTAL OFFENSE YARDS	89	194
Total offense plays	43	50
Average Gain Per Play	2.1	3.9
Fumbles: Number-Lost	2-1	2-0
Penalties: Number-Yards	6-55	4-32
PUNTS-YARDS	4-131	4-110
Average Yards Per Punt	32.8	27.5
Net Yards Per Punt	32.5	29.0
Inside 20	0	0
50+ Yards	0	0
Touchbacks	0	0
Fair catch KICKOFFS-YARDS	0 2-79	5-146
Average Yards Per Kickoff	39.5	29.2
Net Yards Per Kickoff	15.5	29.2
Touchbacks	19.9	23.0
Punt returns: Number-Yards-TD.	36-0	2-1-0
Average Per Return	-2.0	0.5
Kickoff returns: Number-Yds-TD	2-18-0	2-48-0
Average Per Return	9.0	24.0
Interceptions: Number-Yds-TD	0-0-0	1-0-0
Fumble Returns: Number-Yds-TD.	0-0-0	0 - 0 - 0
Miscellaneous Yards	0	0
Possession Time	21:26	26:34
lst Quarter	4:33	7:27
2nd Quarter	7:12	4:48
3rd Quarter	5:45	6:15
4th Quarter	3:56	8:04
Third-Down Conversions	2 of 10	6 of 13
Fourth-Down Conversions	0 of 4	0 of 2
Red-Zone Scores-Chances	0-1	2-2
Sacks By: Number-Yards	0-0	1-11
PAT Kicks	0-1	3-4
Field Goals	0-0	0-0

### **Individual Statistics**

Individual Statistics (Final) 2005 DIVISION II STATE CHAMPIONSHIP Bishop Byrne vs Davidson Academy (11/19/05 at Murfreesboro, TN)

### **Bishop Byrne**

0	Gain	Lo	ss	Net	: TI	) Lg	Avg
.3	49		6	43	в С	) 12	3.3
3			5				11.3
9	27					) 7	2.7
3	10		0	10	) (	) 7	3.3
Τ	124		39	85		. 24	2.7
						ong	Sack
						0	1
	1-0-1	L		0	0	0	0
1	2-2-1	L		4	0	5	1
No	. Ye	ls	т	D Lo	ong		
	 1	 5		 0	 5		
	2	4		0			
		_		-	-		
No	. Yo	ls 	A	vg I	ong	f In:	20
	4 13	31	32	.8	48	3	0
	4 13	31	32	.8	48	3	0
-	unts		Kic	koff	s	Inte	ercept
							rds.Lg
ю. 	Yds.I	_g :	No.	Yds.	Lg	No.Y	ïds.Lg
<b>io .</b>  2		<b>ig</b> :  9	<b>No.</b>  2	<b>Yds.</b>  18	<b>Lg</b> 14	<b>No.</b> 0	<b>řds.Lg</b>  0 0
	 3 9 3 1 1 0 1 <b>tt</b> <b>No</b> 	3 49 3 39 9 27 3 10 1 0 1 0 1 0 1 124 tt-Cmp 9-1-0 2-1-0 12-2-1 No. Yo 1 1 2 No. Yo 4 12	3 49 3 39 9 27 3 10 1 0 1 0 1 0 1 124 tt-Cmp-In 9-1-0 2-1-0 1-0-1 12-2-1 No. Yds  1 5 1 -1 2 4 No. Yds  4 131	3 49 6 3 39 5 9 27 3 3 10 0 1 0 3 1 0 11 1 0 11 0 -1 0 1 124 39 tt-Cmp-Int Y  9-1-0 2-1-0 1-0-1 12-2-1 No. Yds T  1 5 1 -1 2 4 No. Yds A 	3 49 6 43 3 39 5 34 9 27 3 24 3 10 0 10 1 0 3 -3 1 0 11 -11 1 0 11 -11 0 -1 0 -1 1 124 39 85 <b>tt-Cmp-Int Yds T</b> 9-1-0 -1 2-1-0 5 1-0-1 0 12-2-1 4 <b>No. Yds TD Lo</b> 1 5 0 1 -1 0 2 4 0 <b>No. Yds Avg I</b> 	$\begin{array}{cccccccccccccccccccccccccccccccccccc$	3 39 5 34 1 24 9 27 3 24 0 7 3 10 0 10 0 7 1 0 3 -3 0 0 1 0 11 -11 0 0 1 0 11 -11 0 0 1 0 11 -11 0 0 0 -1 0 -1 0 0 1 124 39 85 1 24 <b>tt-Cmp-Int Yds TD Long</b> 9-1-0 -1 0 0 2-1-0 5 0 5 1-0-1 0 0 0 12-2-1 4 0 5 <b>No. Yds TD Long</b> 

# **Davidson Academy**

		Gain	. Lo		Ne	t T	D Lg	J Av	79
Williams, Josh									
Overstreet, J.	4	10		2		8	0 5	52.	. C
Vaughn, Duane	3	9		2		7	0 7	2.	3
TEAM	1	0		2	-	2	0 0	) -2.	. (
Totals	40	130		21	10	9	1 11	2.	. 7
Passing	Att	-Cmp	-II	nt Y	ds '	TD :	Long	g Sac	:k
Overstreet, J.		9-5-	0		85	3	26	5	0
Hopper, Matt									
Totals	1	0-5-	0		85	3	26	5	C
Receiving									
Yarbrough, A.		4							
Hopper, Matt									
		5							
Punting					-		-		
Hancock, Hunter		4 1							
		4 1	10	27	5	4	Λ	0	
Totals			τU	27	• 5	4	0		
Totals	I	Punts	ł	Kic	kof	fs	Int		_
	I No.	Punts Yds.	Lg	Kic No.	kof: Yds	fs .Lg	Int No.	Yds.	Ī
Totals All Returns  Yarbrough, A.	н Мо. 2	Punts Yds.	<b>Lg</b> 3	Kic No. 2	<b>kof</b> : <b>Yds</b>  48	<b>fs</b> • <b>Lg</b> 	Int No. 0	<b>Yds.</b> 0	, I
Totals All Returns	н но 2 0	Punts Yds. 1 0	<b>Lg</b> 3	<b>Kic</b> <b>No.</b> 2 0	<b>kof</b> : <b>Yds</b> 48 0	<b>fs</b> .Lg .34	Int No. 0 1	Yds. 0 0	, I

Field goal attempts

-----

**FUMBLES:** Bishop Byrne-Freeman, A. 1-0; Woodard, B. 1-1. Davidson Academy-Overstreet, J. 1-0; Williams, Josh 1-0.

# **Drive Chart**

		В	ishop :	Byrne v:	s David	lson Ac	cademy	(11/19/	05 at 1	Murfreesb	oro, TN
			Drive	Started			Drive 3	Ended		Cons	umed
Team		-	Time	Obtaiı			: Time		ost	Pl-Yds	
BBHS		 ВЗб	12:00			в32 в		Downs			01:42
BBHS	1st	B35	08:59	Kickot	Ef	в43	06:27	Punt		4-8	02:32
BHS	1st	B28	00:19	Downs		D00	05:31	*TOUCH	DOWN	12-72	06:48
BBHS	2nd	B36	00:47	Kickot	Ef	в42	00:04	Inter	ception	n 2-6	00:43
BHS	3rd	в40	12:00	Posses	ssion	в40	12:00	Kicko	ff	0-0	00:00
BBHS	3rd	В31	09:58	Punt		в07	07:15	Punt		324	02:43
BBHS	3rd	B36	04:47	Punt		в30	03:22	Punt		4б	01:25
BBHS	3rd	D32	01:37	Punt		D26	11:44	Downs		5-6	01:53#
BHS	4th	B28	00:00	Punt		В24	10:01	Fumbl	е	04	00:00
BBHS	4th	B36	09:52	Kickot	Ef	в32	07:58	Punt		34	01:54
BBHS	4th	B36	04:11	Kickot	Ef	B36	03:38	Downs		4-0	00:33
BHS	4th	B29	01:13	Downs		B30	00:00	End o	f half	2-1	01:13
DA	1st	D40	12:00	Posses	ssion	D40	12:00	Kicko	ff	0-0	00:00
A	1st	в32	10:18	Downs		в00	08:59	*TOUCH	DOWN	3-32	01:19
A	1st	D23	06:27	Punt		B28	00:19	Downs		12-49	06:08
A	2nd	в4б	05:31	Kickot	E£	в00	00:47	*TOUCH	DOWN	9-46	04:44‡
A	2nd	D26	00:04	Inter	ceptior	n D24	00:00	End o	f half	12	00:04
DA	3rd	D35	12:00			D27	09:58	Punt		38	02:02
A	3rd	D46	07:15	Punt		D50	04:47	Punt		3-4	02:28
A	3rd	D36	03:22	Punt		D16		Punt		320	01:45
A	4th	D26	11:44	Downs		D32	10:01	Punt		3-6	01:43
A	4th	B24	10:01	Fumble	5	B00	09:52	*TOUCH	DOWN	1-24	00:09
A	4th	B45	07:58	Punt		B00	04:11	*TOUCH	DOWN	8-45	03:47‡
A	4th	В35	03:38	Downs		B28	01:13	Downs		4-7	02:25
BHS				lst Qtr	2nd Qtr	3rd Qtr	4th Qtr	lst Half	2nd Half	Total	
					07.10						
ime of					07:12				09:41		
rd Down				0/2		0/2	0/3	2/5	0/5	2/10	
vg Fiel				B33		B45	B33		B39	B37	
th Dowr	ı Con	versı	ons	0/1	0/1	0/0	0/2	0/2	0/2	0/4	
DA				1st Qtr	2nd Qtr	3rd Qtr	4th Qtr	lst Half	2nd Half	Total	
 Cime of	posse	essio	 n		 04:48		08:04		14:19		
3rd Down				3/4		0/3	1/4	5/6		6/13	
Avg Fiel				D45		D39	B45	D42	D48	D46	
4th Down				0/1		0/0	0/1	0/1	0/1	0/2	
				-, -	-, -	-, -	- / -	-, -	-, -	., _	

Drive Chart (Final) 2005 DIVISION II STATE CHAMPIONSHIP Bishop Byrne vs Davidson Academy (11/19/05 at Murfreesboro, TN)

### Drive Chart (By Quarter)

		Drive S	tarted		Drive 1	Ended	Cons	umed
Team	Qtr Spot	Time	Obtained	Spot	Time	How Lost	Pl-Yds	TOP
DA	1st D40	12:00	Possession	D40	12:00	Kickoff	0-0	00:00
BBHS	1st B36	12:00	Kickoff					01:42
DA	1st B32	10:18	Downs	B00	08:59	*TOUCHDOWN	3-32	01:19
BBHS	1st B35	08:59	Kickoff	В43		Punt		02:32
DA	1st D23	06:27	Punt	B28	00:19	Downs	12-49	06:08
BBHS	lst B28	00:19	Downs	D00	05:31	*TOUCHDOWN	12-72	06:48
DA	2nd B46	05:31	Kickoff	в00	00:47	*TOUCHDOWN	9-46	04:44#
BBHS	2nd B36	00:47	Kickoff			Interception		00:43
DA	2nd D26	00:04	Interception	D24	00:00	End of half	12	00:04
BBHS	3rd B40	12:00	Possession	в40	12:00	Kickoff	0-0	00:00
DA	3rd D35	12:00	Kickoff	D27	09:58		38	02:02
BBHS	3rd B31	09:58	Punt	в07	07:15	Punt	324	02:43
DA	3rd D46	07:15	Punt	D50	04:47	Punt	3-4	02:28
BBHS	3rd B36	04:47	Punt			Punt	46	01:25
DA	3rd D36	03:22	Punt	D16	01:37	Punt	320	01:45
BBHS	3rd D32	01:37	Punt	D26	11:44	Downs	5-6	01:53#
DA	4th D26	11:44	Downs	D32	10:01	Punt	3-6	01:43
BBHS	4th B28	00:00	Punt		10:01	Fumble	04	00:00
DA	4th B24	10:01	Fumble	в00	09:52	*TOUCHDOWN	1-24	00:09
BBHS	4th B36	09:52	Kickoff			Punt		01:54
DA	4th B45	07:58	Punt	в00	04:11	*TOUCHDOWN		03:47#
BBHS	4th B36	04:11	Kickoff			Downs		00:33
DA	4th B35	03:38	Downs	B28	01:13			02:25
BBHS	4th B29	01:13	Downs	в30	00:00	End of half	2-1	01:13

### **Defensive Statistics**

### Defensive Statistics (Final) 2005 DIVISION II STATE CHAMPIONSHIP

Bishop Byrne vs Davidson Academy (11/19/05 at Murfreesboro, TN)

Bishop Byrne ## Player	Solo	۸at	Tot	TEL/Vde	FF	FD_Vd	Tata	Briin	BIF4	Sack/Yds	ОЧ
## Flayer											
30 Moore, Charlie	5	3	8							/	
88 Bruce, Marvin	5	3	8	1.5/5						/	
35 Ross, Ed	3	5	8	1.5/1						/	
44 Washington, J.	5	2	7	1.0/10				1		/	
87 Clayton, Robert	2	5	7	0.5/1						/	
40 Frazier, N.	5	1	6	1.0/1						/	
83 Woodard, B.	3	2	5							/	
53 Brown, Kennard	1	4	5					1		/	
7 Freeman, A.	2		2							/	
55 Nelson, T.		1	1	0.5/1						/	
15 Clayton, Julius				•	•		•	1		/	
Davidson Academy											
## Player											
тт гтауст	Solo	Ast	Tot	TFL/Yds	FF	FR-Yd	Intc	BrUp	Blkd	Sack/Yds	QН
					FF	FR-Yd	Intc	BrUp	Blkd	Sack/Yds	QH
2 Davis, Eric	 6	 1	 7	1.0/5	FF 	FR-Yd 	Intc	BrUp 	Blkd 	Sack/Yds	Qн 
2 Davis, Eric 66 Parker, Allen	 6 5	 1 1	 7 6	1.0/5 1.0/2	FF 	FR-Yd 	·	BrUp 	Blkd 	Sack/Yds / /	QН
2 Davis, Eric 66 Parker, Allen 9 Sneed, Chase	 6 5 3	1 1 3	 7 6 6	1.0/5	FF 	FR-Yd	•	BrUp	Blkd 	Sack/Yds / / / /	QН
2 Davis, Eric 66 Parker, Allen 9 Sneed, Chase 72 Lovell, Sam	 6 5 3 4	1 1 3 1	 7 6 5	1.0/5 1.0/2 2.0/2	FF  - - - - - - -	FR-Yd	·	BrUp	Blkd 	<b>Sack/Yds</b> / / / / /	QН
2 Davis, Eric 66 Parker, Allen 9 Sneed, Chase 72 Lovell, Sam 15 Hermann, Aaron	 6 5 3 4 2	1 1 3	 7 6 5 3	1.0/5 1.0/2 2.0/2	FF  - - - - - - - -	FR-Yd 	·	 - - - - - - - - -	B1kd	Sack/Yds / / / / / /	QН
<ol> <li>Davis, Eric</li> <li>Parker, Allen</li> <li>Sneed, Chase</li> <li>Lovell, Sam</li> <li>Hermann, Aaron</li> <li>Vaughn, Duane</li> </ol>	6 5 3 4 2 2	1 1 3 1	 7 6 5 3 2	1.0/5 1.0/2 2.0/2 1.0/6	FF  - - - - - - - -	 - - - - - -	1-0	BrUp 	B1kd 	Sack/Yds / / / / / / /	QH
<pre>2 Davis, Eric 66 Parker, Allen 9 Sneed, Chase 72 Lovell, Sam 15 Hermann, Aaron 27 Vaughn, Duane 21 Yarbrough, A.</pre>	6 5 3 4 2 2 2	1 1 3 1 1	7 6 5 3 2 2	1.0/5 1.0/2 2.0/2 1.0/6 1.0/3		 - - - - -	1-0	 - - - - - - - - -	B1kd 	Sack/Yds / / / / / / / /	QH
<pre>2 Davis, Eric 66 Parker, Allen 9 Sneed, Chase 72 Lovell, Sam 15 Hermann, Aaron 27 Vaughn, Duane 21 Yarbrough, A. 42 Goodwin, Josh</pre>	6 5 3 4 2 2	1 1 3 1 1 1	7 6 5 3 2 2 2	1.0/5 1.0/2 2.0/2 1.0/6 1.0/3 0.5/6		 - - - - - -	1-0	 - - - - - - - - -	B1kd  - - - - - - - - - - - - - - -	Sack/Yds / / / / / / / / / / /	QH
<pre>2 Davis, Eric 66 Parker, Allen 9 Sneed, Chase 72 Lovell, Sam 15 Hermann, Aaron 27 Vaughn, Duane 21 Yarbrough, A. 42 Goodwin, Josh 70 Shrum, Caleb</pre>	6 5 3 4 2 2 2 1	1 1 3 1 1	7 6 5 3 2 2	1.0/5 1.0/2 2.0/2 1.0/6 1.0/3		 - - - - - -	1-0	 - - - - - - - - -	Blkd 	         	QH 
<pre>2 Davis, Eric 66 Parker, Allen 9 Sneed, Chase 72 Lovell, Sam 15 Hermann, Aaron 27 Vaughn, Duane 21 Yarbrough, A. 42 Goodwin, Josh</pre>	6 5 3 4 2 2 2	1 1 3 1 1 1	7 6 5 3 2 2 2	1.0/5 1.0/2 2.0/2 1.0/6 1.0/3 0.5/6		 - - - - - -	1-0	 - - - - - - - - -	Blkd 	/ / / / / / 1/6	QH 

### **Quickie Statistics**

	Ouickie St	atistics (Final)				
Bishop H	Byrne vs Davidson Acad		Murfreesboro, TN)			
	BE	HS DA				
Score		6 27				
FIRST DOWNS		5 12				
RUSHES-YARDS (N	ET) 31-	85 40-109				
PASSING YDS (NET	])	4 85				
Passes Att-Comp-						
TOTAL OFFENSE PI						
Fumble Returns-Y		-0 0-0				
Punt Returns-Yan		-6 2-1				
Kickoff Returns-		18 2-48				
Interception Ret						
Punts (Number-Av Fumbles-Lost	-	4-27.5 -1 2-0				
Penalties-Yards		55 4-32				
Possession Time.						
	ersions 2 of					
Fourth-Down Conv						
Red-Zone Scores-		-1 2-2				
neu lone booreb						
Bis	shop Byrne	Davi	dson Academy			
Rushing	No Yds TD Lg Avg	Rushing	No Yds TD Lg Avg			
Moore, Charlie	13 43 0 12 3.3	Williams, Josh	32 96 1 11 3.0			
Johnson, Greg	3 34 1 24 11.3	Overstreet, J.	4 8 0 5 2.0			
Freeman, A.	9 24 0 7 2.7	Vaughn, Duane	3 7 0 7 2.3			
Bruce, Marvin	3 10 0 7 3.3	TEAM	1 -2 0 0 -2.0			
Passing	AttCmpInt Yds TD Lng	Passing	AttCmpInt Yds TD Lng			
Duckett, S.	9-1-0 -1 0 0	Overstreet, J.	9–5–0 85 3 26			
Freeman, A.	2-1-0 5 0 5	Hopper, Matt	1-0-0 0 0 0			
		hopper, have	100000			
Receiving	No. Yds TD Long	Receiving	No. Yds TD Long			
Woodard, B.	1 5 0 5	Yarbrough, A.	4 59 2 24			
Johnson, Greg	1 -1 0 0	Hopper, Matt	1 26 1 26			
Punting	No. Avg Long I20	Punting	No. Avg Long I20			
Izquierdo, M.	4 32.8 48 0	Hancock, Hunter				
ilgaicido, m	1 52.0 10 0	nancocn, nancer	1 27.5 10 0			
Punt returns	No. Yds TD Long	Punt returns	No. Yds TD Long			
Woodard, B.	2 5 0 9	Yarbrough, A.	2 1 0 3			
Freeman, A.	1 -11 0 0					
Kick returns	No. Yds TD Long	Kick returns	No. Yds TD Long			
Woodard, B.	$\begin{array}{cccccccccccccccccccccccccccccccccccc$	Yarbrough, A.	2 48 0 34			
Team Qtr Time	Scoring play		Conversion	Plays-Yards	TOP	BBHS - DA
DA 1st 08:59	Hopper Matt 26 vd page	from Overstroot	Hopper Matt kick	3-32	 1 • 1 0	0 - 7
DA 1st 08:59 BBHS 2nd 05:31	Hopper, Matt 26 yd pass Johnson, Greg 24 yd run	LIUM OVELSLIEEL, U.	Hopper, Matt kick Izquierdo, M. kick failed		1:19 6:48	6 - 7
DA 2nd 00:47	Williams, Josh 11 yd run		Hopper, Matt kick		4:44	6 - 14
DA 4th 09:52	Yarbrough, A. 24 yd pass				0:09	6 - 21
DA 4th 04:11	Yarbrough, A. 11 yd pass	from Overstreet, J.	Hopper, Matt kick failed	8-45	3:47	6 - 27

### **Participation Report**

Participation Report (Final) 2005 DIVISION II STATE CHAMPIONSHIP Bishop Byrne vs Davidson Academy (11/19/05 at Murfreesboro, TN)

Bishop Byrne: 7-Freeman, A., 11-Johnson, Greg, 12-Duckett, S., 15-Clayton, Julius, 30-Moore, Charlie, 35-Ross, Ed, 40-Frazier, N., 44-Washington, J., 53-Brown, Kennard, 55-Nelson, T., 62-Izquierdo, M., 83-Woodard, B., 87-Clayton, Robert, 88-Bruce, Marvin.

Davidson Academy: 1-Hancock, Hunter, 2-Davis, Eric, 3-Hopper, Matt, 9-Sneed, Chase, 11-Overstreet, J., 15-Hermann, Aaron, 21-Yarbrough, A., 25-Williams, Josh, 27-Vaughn, Duane, 42-Goodwin, Josh, 56-Burton, Ben, 66-Parker, Allen, 70-Shrum, Caleb, 72-Lovell, Sam.

# Play-by-Play Summary (1st Quarter)

B 1-10 B40 C	hange of possession, DA ball on DA40, 1st and 10.
B 1-10 B36 M B 2-9 B37 F B 3-4 B42 M E 4-3 B43 I	Hopper, Matt kickoff 38 yards to the BBHS22, Woodard, B. return 14 yards to the BBHS36 (Sneed, Chase). SISHOP BYRNE drive start at 12:00 (1st). Hoore, Charlie rush for 1 yard to the BBHS37 (Lovell, Sam; Sneed, Chase). Preeman, A. rush for 5 yards to the BBHS42 (Lovell, Sam). Hoore, Charlie rush for 1 yard to the BBHS43 (Davis, Eric), PENALTY BBHS Ilegal motion declined. Izquierdo, M. rush for loss of 11 yards to the BBHS32. 4 plays, minus 4 yards, TOP 01:42
D 1-10 B32 D 1-10 B32 D 2-5 B27 D 3-4 B26	Williams, Josh rush for 5 yards to the BBHS27 (Bruce, Marvin). Williams, Josh rush for 1 yard to the BBHS26 (Washington, J.).
	BISHOP BYRNE 0, DAVIDSON ACADEMY 7
	3 plays, 32 yards, TOP 01:19
	Hopper, Matt kickoff 32 yards to the BBHS28, out-of-bounds, BBHS ball on BBHS35.
B 1-10 B35 F B 1-19 B26 I B 1-19 B26 M B 2-12 B33 M B 3-2 B43 M B 4-2 B43 I t	BBHS35. BISHOP BYRNE drive start at 08:59 (1st). Preeman, A. rush for 1 yard to the BBHS36 (Davis, Eric), PENALTY BBHS solding 10 yards to the BBHS26. st and 19. Noore, Charlie rush for 7 yards to the BBHS33 (Hopper, Matt). Noore, Charlie rush for 10 yards to the BBHS43 (Lovell, Sam). Noore, Charlie rush for no gain to the BBHS43 (Vaughn, Duane). zquierdo, M. punt 32 yards to the DA25, Yarbrough, A. return -2 yards to he DA23 (Clayton, Robert). 4 plays, 8 yards, TOP 02:32
B 1-10 B28 E	<ul> <li>Williams, Josh rush for loss of 1 yard to the DA22 (Ross, Ed).</li> <li>Overstreet, J. rush to the DA21, fumble by Overstreet, J. recovered by DA Overstreet, J. at DA20, Overstreet, J. for 3 yards to the DA23 (Moore, Charlie;Clayton, Robert).</li> <li>Overstreet, J. pass complete to Yarbrough, A. for 19 yards to the DA42, <b>1ST DOWN DA</b> (Moore, Charlie).</li> <li>Williams, Josh rush for 3 yards to the DA45 (Moore, Charlie;Bruce, Marvin).</li> <li>Williams, Josh rush for 2 yards to the DA47 (Frazier, N.).</li> <li>Overstreet, J. pass complete to Yarbrough, A. for 5 yards to the BBHS48, <b>1ST DOWN DA</b> (Freeman, A.).</li> <li>Williams, Josh rush for 6 yards to the BBHS42 (Ross, Ed;Woodard, B.).</li> <li>Williams, Josh rush for 7 yards to the BBHS35, <b>1ST DOWN DA</b> (Ross, Ed).</li> <li>Williams, Josh rush for 3 yards to the BBHS32 (Bruce, Marvin).</li> <li>Williams, Josh rush for loss of 1 yard to the BBHS33 (Frazier, N.).</li> <li>Williams, Josh rush for 5 yards to the BBHS28 (Washington, J.).</li> <li>Timeout Davidson Academy, clock 00:19.</li> <li>Overstreet, J. rush for no gain to the BBHS28 (Brown, Kennard;Washington, J.).</li> <li>Plays, 49 yards, TOP 06:08</li> </ul>
B 1-10 B28 F	reeman, A. pass complete to Woodard, B. for 5 yards to the BBHS33 (Burton, Ben). =======END OF 1st QUARTER======= BISHOP BYRNE 0, DAVIDSON ACADEMY 7 ====================================

### Play-by-Play Summary (2nd quarter)

B 2-5 B33 Start of 2nd quarter, clock 12:00. B 2-5 B33 Freeman, A. rush for 11 yards to the BBHS44 (Davis, Eric), PENALTY BBHS illegal shift 4 yards to the BBHS29, NO PLAY. в 2-9 в29 Freeman, A. rush for 3 yards to the BBHS32 (Parker, Allen). в 3-6 вз2 Freeman, A. rush for 7 yards to the BBHS39, 1ST DOWN BBHS (Vaughn, Duane). B 1-10 B39 Moore, Charlie rush for 7 yards to the BBHS46 (Davis, Eric; Sneed, Chase). B 2-3 B46 Freeman, A. rush for loss of 2 yards to the BBHS44 (Parker, Allen). B 3-5 B44 Timeout Bishop Byrne, clock 08:56. B 3-5 B44 Johnson, Greq rush for 15 yards to the DA41, **1ST DOWN BBHS** (Yarbrough, A.). B 1-10 D41 Freeman, A. rush for loss of 1 yard to the DA42 (Sneed, Chase). B 2-11 D42 Timeout Bishop Byrne, clock 07:52. Moore, Charlie rush for loss of 1 yard to the DA43. B 2-11 D42 B 3-12 D43 Bruce, Marvin rush for 7 yards to the DA36 (Davis, Eric). B 4-5 D36 Timeout Bishop Byrne, clock 06:37. B 4-5 D36 Freeman, A. rush for 4 yards to the DA32 (Shrum, Caleb;Hermann, Aaron), PENALTY DA face mask 6 yards to the DA26, 1ST DOWN BBHS. B 1-10 D26 1st and 10. B 1-10 D26 Bruce, Marvin rush for 2 yards to the DA24 (Parker, Allen; Sneed, Chase). B 2-8 D24 Johnson, Greg rush for 24 yards to the DAO, 1ST DOWN BBHS, TOUCHDOWN, clock 05:31. Izquierdo, M. kick attempt failed. BISHOP BYRNE 6, DAVIDSON ACADEMY 7 ----------- 12 plays, 72 yards, TOP 06:48 -----Izquierdo, M. kickoff 40 yards to the DA20, Yarbrough, A. return 34 yards to the BBHS46 (Freeman, A.). D 1-10 B46 DAVIDSON ACADEMY drive start at 05:31 (2nd). Williams, Josh rush for 6 yards to the BBHS40 (Brown, Kennard; Clayton, Robert). D 1-10 B46 D 2-4 B40 Williams, Josh rush for 5 yards to the BBHS35, 1ST DOWN DA (Moore, Charlie). Williams, Josh rush for 7 yards to the BBHS28 (Clayton, Robert). D 1-10 B35 Williams, Josh rush for 1 yard to the BBHS27 (Washington, J.). D 2-3 B28 D 3-2 B27 Williams, Josh rush for 4 yards to the BBHS23, 1ST DOWN DA (Moore, Charlie). Vaughn, Duane rush for 7 yards to the BBHS16 (Washington, J.; Clayton, Robert). D 1-10 B23 Vaughn, Duane rush for loss of 2 yards to the BBHS18 (Bruce, D 2-3 B16 Marvin; Clayton, Robert). Williams, Josh rush for 7 yards to the BBHS11, 1ST DOWN DA (Moore, Charlie). D 3-5 B18 D 1-10 B11 Williams, Josh rush for 11 yards to the BBHSO, 1ST DOWN DA, TOUCHDOWN, clock 00:47. Hopper, Matt kick attempt good. BISHOP BYRNE 6, DAVIDSON ACADEMY 14 \_\_\_\_\_ ----- 9 plays, 46 yards, TOP 04:44 -----Hopper, Matt kickoff 24 yards to the BBHS36, out-of-bounds, BBHS ball on BBHS36. BISHOP BYRNE drive start at 00:47 (2nd). B 1-10 B36 B 1-10 B36 Freeman, A. rush for 6 yards to the BBHS42 (Davis, Eric). B 2-4 B42 Johnson, Greg pass intercepted by Sneed, Chase at the DA26, Sneed, Chase return 0 yards to the DA26. ----- 2 plays, 6 yards, TOP 00:43 ------D 1-10 D26 DAVIDSON ACADEMY drive start at 00:04 (2nd). TEAM rush for loss of 2 yards to the DA24. D 1-10 D26 D 2-12 D24 End of 1st half, clock 00:00. =====END OF 2nd QUARTER====== BISHOP BYRNE 6, DAVIDSON ACADEMY 14 

### Play-by-Play Summary (3rd quarter)

D 2-12 D24 Start of 3rd quarter, clock 12:00. Change of possession, BBHS ball on BBHS40, 1st and 10. D 2-12 D24 ----- 1 plays, minus 2 yards, TOP 00:04 ------B 1-10 B40 BISHOP BYRNE drive start at 12:00 (3rd). Clayton, Robert kickoff 39 yards to the DA21, Yarbrough, A. return 14 yards to the DA35 (Frazier, N.). D 1-10 D35 DAVIDSON ACADEMY drive start at 12:00 (3rd). D 1-10 D35 Williams, Josh rush for 2 yards to the DA37 (Ross, Ed; Frazier, N.). D 2-8 D37 Williams, Josh rush to the DA31, fumble by Williams, Josh recovered by DA Williams, Josh at DA29, Williams, Josh for loss of 2 yards to the DA27 (Washington, J.). D 3-18 D27 Timeout Davidson Academy, clock 10:20. Hopper, Matt pass incomplete to Russell, B. (Brown, Kennard). D 3-18 D27 D 4-18 D27 Hancock, Hunter punt 31 yards to the BBHS42, Freeman, A. return -11 yards to the BBHS31, fumble by Freeman, A. recovered by BBHS Freeman, A. at BBHS31. ------ 3 plays, minus 8 yards, TOP 02:02 -------B 1-10 B31 BISHOP BYRNE drive start at 09:58 (3rd). PENALTY BBHS personal foul 15 yards to the BBHS16. B 1-10 B31 B 1-25 B16 1st and 10. B 1-10 B16 Bruce, Marvin rush for 1 yard to the BBHS17 (Lovell, Sam). B 2-9 B17 Duckett, S. sacked for loss of 11 yards to the BBHS6 (Goodwin, Josh;Shrum, Caleb). B 3-20 B06 PENALTY BBHS delay of game 3 yards to the BBHS3. B 3-23 B03 Moore, Charlie rush for 4 yards to the BBHS7 (Davis, Eric). B 4-19 B07 Izquierdo, M. punt 48 yards to the DA45, out-of-bounds. ------ 3 plays, minus 24 yards, TOP 02:43 -------D 1-10 D45 DAVIDSON ACADEMY drive start at 07:15 (3rd). D 1-10 D45 DA ball on DA46. D 1-10 D46 Williams, Josh rush for 6 yards to the BBHS48 (Frazier, N.). PENALTY DA false start 5 yards to the DA47. D 2-4 B48 D 2-9 D47 Williams, Josh rush for 1 yard to the DA48 (Ross, Ed; Brown, Kennard). Overstreet, J. rush for 2 yards to the 50 yardline (Bruce, Marvin). D 3-8 D48 D 4-6 D50 Hancock, Hunter punt 14 yards to the BBHS36, out-of-bounds. ----- 3 plays, 4 yards, TOP 02:28 ------B 1-10 B36 BISHOP BYRNE drive start at 04:47 (3rd). B 1-10 B36 Moore, Charlie rush for 5 yards to the BBHS41 (Lovell, Sam). B 2-5 B41 Clayton, Robert rush for loss of 3 yards to the BBHS38 (Yarbrough, A.), PENALTY BBHS holding 8 yards to the BBHS30. B 2-16 B30 2nd and 16. B 2-16 B30 Duckett, S. pass incomplete to Woodard, B.. B 3-16 B30 Duckett, S. pass incomplete to Woodard, B.. B 4-16 B30 Izquierdo, M. punt 37 yards to the DA33, Yarbrough, A. return 3 yards to the DA36 (Woodard, B.). ------ 4 plays, minus 6 yards, TOP 01:25 -------D 1-10 D36 DAVIDSON ACADEMY drive start at 03:22 (3rd). D 1-10 D36 Overstreet, J. pass incomplete to Hopper, Matt (Washington, J.). D 2-10 D36 Williams, Josh rush for 1 yard to the DA37 (Woodard, B.; Moore, Charlie). D 3-9 D37 Overstreet, J. pass complete to Hopper, Matt for 40 yards to the BBHS23 (Washington, J.), PENALTY DA holding 16 yards to the DA21, NO PLAY. D 3-25 D21 Overstreet, J. pass incomplete to Yarbrough, A.. D 4-25 D21 PENALTY DA false start 5 yards to the DA16. D 4-30 D16 Hancock, Hunter punt 25 yards to the DA41, Woodard, B. return 9 yards to the DA32 (Hermann, Aaron). ------ 3 plays, minus 20 yards, TOP 01:45 -------B 1-10 D32 BISHOP BYRNE drive start at 01:37 (3rd). B 1-10 D32 Timeout Bishop Byrne, clock 01:37. B 1-10 D32 Moore, Charlie rush for 12 yards to the DA20, **1ST DOWN BBHS** (Parker, Allen). Moore, Charlie rush for no gain to the DA20 (Parker, Allen). B 1-10 D20 Moore, Charlie rush for loss of 5 yards to the DA25, Woodard, B. for loss of B 2-10 D20 1 yard to the DA26 (Hermann, Aaron). =====END OF 3rd QUARTER====== BISHOP BYRNE 6, DAVIDSON ACADEMY 14 \_\_\_\_\_

### Play-by-Play Summary (4th quarter)

B 3-16 D26 Start of 4th quarter, clock 12:00. Duckett, S. pass incomplete to Johnson, Greg. B 3-16 D26 B 4-16 D26 Duckett, S. pass incomplete to Johnson, Greg (Vaughn, Duane). ----- 5 plays, 6 yards, TOP 01:53 -----D 1-10 D26 DAVIDSON ACADEMY drive start at 11:44 (4th). D 1-10 D26 Williams, Josh rush for 7 yards to the DA33 (Washington, J.). D 2-3 D33 Williams, Josh rush for loss of 1 yard to the DA32 (Nelson, T.; Ross, Ed). D 3-4 D32 Overstreet, J. pass incomplete to Hopper, Matt (Clayton, Julius). D 4-4 D32 Hancock, Hunter punt 40 yards to the BBHS28, Woodard, B. return 0 yards to the BBHS28, fumble by Woodard, B. recovered by DA Yarbrough, A. at BBHS24. ----- 3 plays, 6 yards, TOP 01:43 ------D 1-10 B24 DAVIDSON ACADEMY drive start at 10:01 (4th). D 1-10 B24 Overstreet, J. pass complete to Yarbrough, A. for 24 yards to the BBHSO, 1ST DOWN DA, TOUCHDOWN, clock 09:52. Hopper, Matt kick attempt good. BISHOP BYRNE 6, DAVIDSON ACADEMY 21 ----- 1 plays, 24 yards, TOP 00:09 -----Hopper, Matt kickoff 24 yards to the BBHS36, fair catch by Johnson, Greq. B 1-10 B36 BISHOP BYRNE drive start at 09:52 (4th). Johnson, Greg rush for loss of 5 yards to the BBHS31 (Davis, Eric). B 1-10 B36 B 2-15 B31 Freeman, A. rush for 1 yard to the BBHS32 (Parker, Allen). B 3-14 B32 Freeman, A. pass incomplete to Johnson, Greg. B 4-14 B32 Izquierdo, M. punt 14 yards to the BBHS46, out-of-bounds, PENALTY BBHS IP declined. ----- 3 plays, minus 4 yards, TOP 01:54 ------D 1-10 B46 DAVIDSON ACADEMY drive start at 07:58 (4th). D 1-10 B46 DA ball on BBHS45. D 1-10 B45 Williams, Josh rush for 7 yards to the BBHS38 (Woodard, B.). D 2-3 B38 Williams, Josh rush for 8 yards to the BBHS30, 1ST DOWN DA (Moore, Charlie). D 1-10 B30 Vaughn, Duane rush for 2 yards to the BBHS28 (Bruce, Marvin). D 2-8 B28 Williams, Josh rush for 2 yards to the BBHS26 (Bruce, Marvin; Brown, Kennard). D 3-6 B26 Williams, Josh rush for loss of 4 yards to the BBHS30 (Bruce, Marvin), PENALTY BBHS face mask 15 yards to the BBHS15, 1ST DOWN DA. D 1-10 B15 1st and 10. D 1-10 B15 Williams, Josh rush for 1 yard to the BBHS14 (Frazier, N.). D 2-9 B14 Williams, Josh rush for 3 yards to the BBHS11 (Ross, Ed;Clayton, Robert). D 3-6 B11 Timeout Davidson Academy, clock 04:18. Overstreet, J. pass complete to Yarbrough, A. for 11 yards to the BBHSO, D 3-6 B11 1ST DOWN DA, TOUCHDOWN, clock 04:11. Hopper, Matt kick attempt failed. BISHOP BYRNE 6, DAVIDSON ACADEMY 27 ----------- 8 plays, 45 yards, TOP 03:47 -----Hopper, Matt kickoff 28 yards to the BBHS32, Woodard, B. return 4 yards to the BBHS36. B 1-10 B36 BISHOP BYRNE drive start at 04:11 (4th). B 1-10 B36 Duckett, S. pass incomplete to Woodard, B.. B 2-10 B36 Duckett, S. pass incomplete to Woodard, B., PENALTY BBHS illegal formation declined. B 3-10 B36 Duckett, S. pass incomplete to Woodard, B. (Hopper, Matt).

B 4-10 B36 Duckett, S. pass incomplete to Bruce, Marvin. ----- 4 plays, 0 yards, TOP 00:33 -----DAVIDSON ACADEMY drive start at 03:38 (4th). D 1-10 B36 D 1-10 B36 DA ball on BBHS35. D 1-10 B35 Williams, Josh rush for 1 yard to the  ${\tt BBHS34}$  (Ross, Ed). D 2-9 B34 Williams, Josh rush for 1 yard to the BBHS33 (Brown, Kennard). D 3-8 B33 Overstreet, J. rush for 5 yards to the BBHS28 (Woodard, B.). Overstreet, J. pass incomplete to Hermann, Aaron. D 4-3 B28 ----- 4 plays, 7 yards, TOP 02:25 ------B 1-10 B28 BISHOP BYRNE drive start at 01:13 (4th). B 1-10 B28 BBHS ball on BBHS29. B 1-10 B29 Moore, Charlie rush for 2 yards to the BBHS31 (Goodwin, Josh). B 2-8 B31 Duckett, S. pass complete to Johnson, Greg for loss of 1 yard to the BBHS30 (Sneed, Chase). B 3-9 B30 End of 2nd half, clock 00:00. ----- 2 plays, 1 yards, TOP 01:13 ------

EINAL SCORE BISHOP BYRNE 6, DAVIDSON ACADEMY 27

# Play Breakdown Summary

#### Play Breakdown Summary (Final) 2005 DIVISION II STATE CHAMPIONSHIP Bishop Byrne vs Davidson Academy (11/19/05 at Murfreesboro, TN)

Bishop Byrne			Davidson Academy			
Down	RUN PAS	S Total	Down	RUN	PASS	Total
OVERALL	30 1	3 43	OVERALL	40	10	50
1ST DOWN	13	2 15	1ST DOWN	17	2	19
2ND DOWN-SHORT	1	0 1	2ND DOWN-SHORT	4	0	4
2ND DOWN-MIDDLE	1	1 2	2ND DOWN-MIDDLE	3	0	3
2ND DOWN-LONG	7	4 11	2ND DOWN-LONG	9	0	9
3RD DOWN-SHORT	1	0 1	3RD DOWN-SHORT	1	0	1
3RD DOWN-MIDDLE	1	0 1	3RD DOWN-MIDDLE	0	2	2
3RD DOWN-LONG	4	4 8	3RD DOWN-LONG	5	5	10
4TH DOWN	2	2 4	4TH DOWN	1	1	2
Bishop Byrne			Davidson Academy			
Formation R	UN PASS	Total	Formation R	UN PA	ASS T	'otal
	30 13	43		40	10	50

### **Play Breakdown**

Play Breakdown 2005 DIVISION II STATE Bishop Byrne vs Davidson Academy (11 Bishop Byrne (Sorted )	CHAMPIONSHIP /19/05 at Murfreesboro, TN)	_
1ST DOWN RUN       (13 RUN, 2 PASS)         1-10 B36 #11       -5 [         1-10 D20 #30       0 [         1-10 D32 #30       12 [         1-10 B39 #30       7 [         1-19 B26 #30       7 [         1-10 B36 #30       5 [         1-10 B36 #30       2 [         1-10 B36 #30       1 [         1-10 B36 #30       1 [         1-10 B36 #7       6 [         1-10 D41 #7       -1 [         1-10 B16 #88       1 [         1-10 D26 #88       2 [	1ST DOWN PASS 1-10 B36 #12 to #83 - [ ] 1-10 B28 #7 to #83 5 [ ]	
2ND-SHORT RUN (1 RUN, 0 PASS) 2-3 B46 #7 -2 [ ]	2ND-SHORT PASS	
2ND-MIDDLE RUN (1 RUN, 1 PASS) 2-5 B41 #87 -3 [ ]	2ND-MIDDLE PASS 2-4 B42 #11 to #9 INT [ ]	
2ND-LONG RUN       (7 RUN, 4 PASS)         2-8       D24 #11       24 [       ]         2-10       D20 #30       -5 [       ]         2-12       B33 #30       10 [       ]         2-11       D42 #30       -1 [       ]         2-15       B31 #7       1 [       ]         2-9       B29 #7       3 [       ]         2-9       B37 #7       5 [       ]	2ND-LONG PASS 2-8 B31 #12 to #11 -1 [ ] 2-10 B36 #12 to #83 - [ ] 2-16 B30 #12 to #83 - [ ] 2-9 B17 #12 to # SACK [ ]	
3RD-SHORT RUN (1 RUN, 0 PASS) 3-2 B43 #30 0 [ ]	3RD-SHORT PASS	
3RD-MIDDLE RUN (1 RUN, 0 PASS) 3-4 B42 #30 1 [ ]	3RD-MIDDLE PASS	
3RD-LONG RUN       (4 RUN, 4 PASS)         3-5       B44 #11       15 [         3-23       B03 #30       4 [         3-6       B32 #7       7 [	3RD-LONG PASS         3-14 B32 #7 to #11 - [         3-16 D26 #12 to #11 - [         3-16 B30 #12 to #83 - [	

3-12 D43 #	88 7	[	]
------------	------	---	---

 4TH
 DOWN
 RUN
 (2
 RUN,
 2
 PASS)

 4-3
 B43
 #62
 -11
 [
 ]

 4-5
 D36
 #7
 4
 [
 ]

3-10 B36 #12 to #83 - [ ] 4TH DOWN PASS 4-16 D26 #12 to #11 - [ ] 4-10 B36 #12 to #88 - [ ]

### Play Breakdown

#### Play Breakdown (Final) 2005 DIVISION II STATE CHAMPIONSHIP Bishop Byrne vs Davidson Academy (11/19/05 at Murfreesboro, TN) Davidson Academy (Sorted by Play type)

1ST DOWN RUN       (17 RUN, 2 PASS)         1-10 B46 #25       6 [         1-10 B11 #25       11 [         1-10 B35 #25       1 [         1-10 B32 #25       5 [         1-10 D46 #25       6 [         1-10 D46 #25       6 [         1-10 D46 #25       6 [         1-10 D42 #25       3 [         1-10 D42 #25       3 [         1-10 D42 #25       2 [         1-10 D45 #25       1 [         1-10 D46 #25       2 [         1-10 D42 #25       3 [         1-10 D42 #25       1 [         1-10 D43 #25       1 [         1-10 B35 #25       2 [         1-10 B35 #25       3 [         1-10 B35 #25       7 [         1-10 B35 #25       3 [         1-10 B45 #25       7 [         1-10 B30 #27       7 [         1-10 B30 #27       2 [         1-10 D26 #TM       -2 [	1ST DOWN PASS 1-10 B24 #11 to #21 24 [ ] 1-10 D36 #11 to #3 - [ ]
2ND-SHORT RUN       (4 RUN, 0 PASS)         2-3       D33 #25       -1 [         2-3       B28 #25       1 [         2-3       B38 #25       8 [         2-3       B16 #27       -2 [	2ND-SHORT PASS
2ND-MIDDLE RUN (3 RUN, 0 PASS) 2-4 B40 #25 5 [ ] 2-5 B27 #25 1 [ ] 2-4 B42 #25 7 [ ]	2ND-MIDDLE PASS
2ND-LONG RUN       (9 RUN, 0 PASS)         2-11 D22 #11       -1 [         2-9 B34 #25       1 [         2-9 D47 #25       1 [         2-7 D45 #25       2 [         2-9 B14 #25       3 [         2-10 D36 #25       1 [         2-8 D37 #25       -6 [         2-8 B28 #25       2 [         2-7 B32 #25       -1 [	2nd-long pass
3RD-SHORT RUN (1 RUN, 0 PASS) 3-2 B27 #25 4 [ ]	3RD-SHORT PASS
3RD-MIDDLE RUN (0 RUN, 2 PASS)	3RD-MIDDLE PASS         3-4       D32 #11 to #3       - []         3-4       B26 #11 to #3       26 []
3RD-LONG       RUN       (5       RUN, 5       PASS)         3-8       B33       #11       5       [       ]         3-8       D48       #11       2       [       ]         3-5       B18       #25       7       [       ]         3-6       B26       #25       -4       [       ]         3-8       B33       #25       5       [       ]	3RD-LONG PASS         3-6       B11 #11 to #21       11 [       ]         3-10       D23 #11 to #21       19 [       ]         3-25       D21 #11 to #21       - [       ]         3-5       D47 #11 to #21       5 [       ]         3-18       D27 #3       to #32       - [       ]
4TH DOWN RUN (1 RUN, 1 PASS) 4-3 B28 #11 0 [ ]	4TH DOWN PASS 4-3 B28 #11 to #15 - [ ]

November 5 - December 4, 2004





Notes:

November 7 - December 5, 2003





November 3 - December 1, 2000





November 5 - December 3, 1999





Notes:

November 6 - December 4, 1998





Notes:

November 7 - December 5, 1997





November 8 - December 6, 1996





November 3 - December 1, 1995





November 11 - December 9, 1994





November 13 - December 12, 1992





November 15 - December 14, 1991



