

## University School of Jackson Football Jackson, TN



**POSTSEASON HISTORY REPORT** 

GENERATED MAY 4, 2024

## **Summary**

**Championship Record:** 53-34

Appearances (34): 2023, 2022, 2021, 2020, 2019, 2018, 2017, 2016, 2015, 2014, 2013, 2012, 2011, 2010, 2009, 2008,

2004, 2003, 2002, 2001, 2000, 1999, 1998, 1997, 1996, 1995, 1994, 1993, 1992, 1991, 1990, 1989, 1988, 1987

Finals Appearances/Runners-up (7): 1993, 1998, 2000, 2009, 2011, 2019, 2020

## **Finals Appearances**

Year	Class	Award	Detail
1993	Class 1A	Team Runner-Up	
1998	Class 1A	Team Runner-Up	
2000	Class 1A	Team Runner-Up	(13-2)
2009	Division II A	Team Runner-Up	(11-2)
2011	Division II A	Team Runner-Up	(12-1)
2019	Division II A	Team Runner-Up	(10-4)
2020	Division II-A	Team Runner-Up	(10-3)

### **Awards**

Year	Award	Name	Class
1993 American General M	r. Football	Urban Barrett	Class 1A
1998 American General M	r. Football Back of the Year	Tripp Tucker	Class 1A
2009 Tennessee Titans Mi	r. Football Back of the Year	Jake Overbey	Division II A
2010 Tennessee Titans M	r. Football Back of the Year	Jake Overbey	Division II A
2012 Tennessee Titans M Year	r. Football Lineman of the	Chase Hensley	Division II A
2015 Tennessee Titans M Year	r. Football Lineman of the	Trey Smith	Division II A
2016 Tennessee Titans M Year	r. Football Lineman of the	Trey Smith	Division II A
2021 Tennessee Titans M	r. Football	Steele Haynes	Division II A

November 3 - November 30, 2023



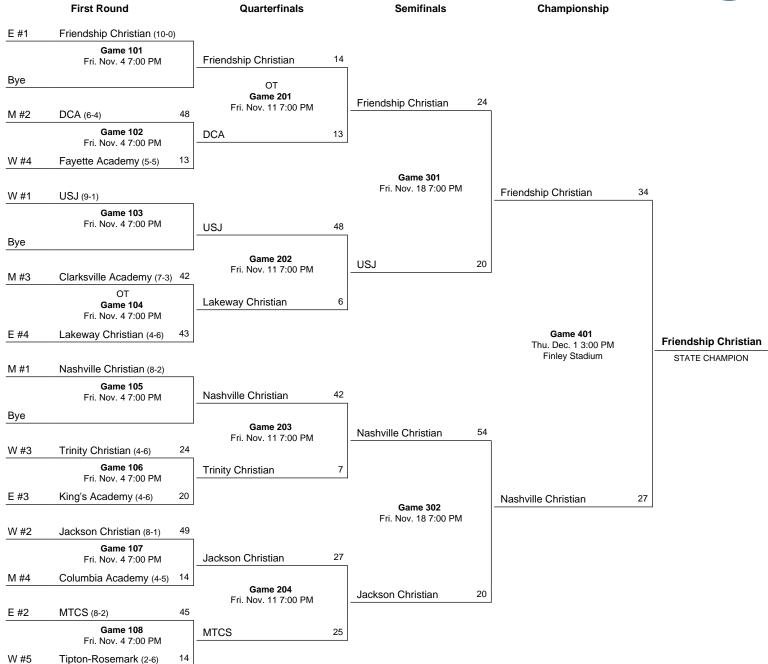


#### Notes:

All times are local time. The higher seeded team will host through the Semifinal Round. If two teams are the same seed, the top team will host.

November 4 - December 1, 2022





#### **Notes**

All times are local time. If the #2 West and #2 East teams meet in the Quarterfinals, the #2 West team will host. The higher seeded team will host the Semifinal Round. If two schools are the same seed, in even-numbered years the bottom team in each bracket shall be the host team. (Exception: If #1 East and #1 West advance to the semifinals, #1 East will host the semifinal game.)

November 5 - December 2, 2021





#### Notes:

All times are local time. If the #2 Middle and #2 West teams meet in the Quarterfinals, the #2 Middle team will host. The higher seeded team will host the Semifinal Round. If two schools are the same seed, in odd-numbered years the top team in each bracket shall be the host team.

November 6 - December 3, 2020





#### Notes:

All times are local time. In the semifinal round the higher seeded team in each bracket shall host. If the two teams are the same seed, in even-numbered years the bottom team in each bracket shall be the host team.

## Scoring Summary (Final) USJ vs Davidson Academy (Dec 3, 2020 at Cookeville, Tenn.)

USJ (10-3) vs. Davidson Academy (13-0)

Date: Dec 3, 2020 • Site: Cookeville, Tenn. • Stadium: Tucker Stadium

Attendance: 1613

Score by Quarters	1	2	3	4	Total
USJ	7	14	8	6	35
Davidson Academy	0	19	20	14	53

Qtr T	ime	Scoring Play	V-H
1st 1	0:09	USJ - Haynes, Steele 11 yd run (Pledger, Ben kick), 5-73 1:51	7 - 0
2nd <b>1</b>	0:10	DAVIDAC - Swinea, Griffin 5 yd run (Laird, Cole kick blockd), 2-10 0:36	7 - 6
0	6:52	USJ - Tabor, Tyke 33 yd pass from Smith, Andrew (Pledger, Ben kick), 6-56 3:17	14 - 6
0	3:44	USJ - Mayo, Myles 6 yd run (Pledger, Ben kick), 3-36 0:45	21 - 6
0	2:44	DAVIDAC - Swinea, Griffin 38 yd run (Swinea, Griffin pass failed), 4-80 1:00	21 - 12
0	00:06	DAVIDAC - Orr, Julius 28 yd pass from Vetetoe, Jared (Laird, Cole kick), 6-47 1:15	21 - 19
3rd <b>O</b>	06:36	DAVIDAC - Swinea, Griffin 8 yd run (Laird, Cole kick), 8-68 2:57	21 - 26
0	5:14	USJ - Tabor, Tyke 61 yd pass from Smith, Andrew (Haynes, Steele rush), 3-56 1:13	29 - 26
0	3:52	DAVIDAC - Rice, Kelvi 43 yd pass from Vetetoe, Jared (Laird, Cole kick blockd), 4-80 1:22	29 - 32
0	0:58	DAVIDAC - Swinea, Griffin 1 yd run (Laird, Cole kick), 5-29 1:38	29 - 39
4th <b>1</b>	0:44	DAVIDAC - Rice, Kelvi 20 yd pass from Vetetoe, Jared (Laird, Cole kick), 3-67 1:16	29 - 46
0	7:37	DAVIDAC - Vetetoe, Jared 5 yd run (Laird, Cole kick), 4-44 1:07	29 - 53
0	1:30	USJ - Tabor, Tyke 22 yd pass from Smith, Andrew (Morris, Drew pass failed), 6-44 0:40	35 - 53

Kickoff time: 3:07 pm • End of Game: 5:58 pm • Total elapsed time: 2:51

Officials: Referee: Timothy Sharp; Umpire: Michael Petsuck; Linesman: Jordan Scarbro;

Line judge: Brandon Green; Back judge: Michael Gilbert; Field judge: Titus Phillips;

Side judge: Joshua Orrick; Center judge: Yost/Berger;

Temperature: 55 • Wind: S 6 mph • Weather: Partly Cloudy Most Outstanding Player: Griffin Swinea, Davidson Academy

# Team Statistics (Final) USJ vs Davidson Academy (Dec 3, 2020 at Cookeville, Tenn.)

	USJ	DAVI DAC
FIRST DOWNS	14	23
Rushing	6	12
Passing	7	7
Penalty	1	4
NET YARDS RUSHING	87	263
Rushing Attempts	28	46
Average Per Rush	3.1	5.7
Rushing Touchdowns	2	5
Yards Gained Rushing	135	335
Yards Lost Rushing	48	72
NET YARDS PASSING	226	182
Completions-Attempts-Int	16-30-1	14-19-0
Average Per Attempt	7.5	9.6
Average Per Completion	14.1	13.0
Passing Touchdowns	3	3
TOTAL OFFENSE YARDS	313	445
Total offense plays	58	65
Average Gain Per Play	5.4	6.8
Fumbles: Number-Lost	5-3	2-1
Penalties: Number-Yards	9-76	9-51
PUNTS-YARDS	5-193	6-168
Average Yards Per Punt	38.6	28.0
Net Yards Per Punt	34.0	27.2
Inside 20	3	1
50+ Yards	0	0
Touchbacks	0	0
Fair catch	1	1
KICKOFFS-YARDS	6-332	9-272
Average Yards Per Kickoff	55.3	30.2
Net Yards Per Kickoff	38.5	26.7
Touchbacks	5	0
Fair Catch Yards	0	0
Punt returns: Number-Yards-TD	3-5-0	3-23-0
Average Per Return	1.7	7.7
Kickoff returns: Number-Yds-TD	4-32-0	1-1-0
Average Per Return	8.0	1.0
Interceptions: Number-Yds-TD	0-0-0	1-10-0
Fumble Returns: Number-Yds-TD	0-0-0	1-16-0
Miscellaneous Yards	0	0
Possession Time	21:23	25:19
1st Quarter	5:34	6:26
2nd Quarter	6:46	5:14
3rd Quarter	4:45	5:57
4th Quarter	4:18	7:42
Third-Down Conversions	4 of 12	3 of 11
Fourth-Down Conversions	0 of 2	1 of 2
Red-Zone Scores-Chances	2-3	5-5
Touchdowns	2-3	5-5
Field goals	0-3	0-5
Sacks By: Number-Yards	5-45	3-28
PAT Kicks	3-3	5-7
Field Goals	0-0	0-0
Points off turnovers	0	20

## Individual Statistics (Final) USJ vs Davidson Academy (Dec 3, 2020 at Cookeville, Tenn.)

#### USJ

#### Davidson Academy

Rushing Haynes, Steele Mayo, Myles TEAM Smith, Andrew Totals	No. Gain Loss Net TD Lg Avg  10 73 8 65 1 22 6.5 8 34 0 34 1 6 4.2 1 0 5 -5 0 0 -5.0 9 28 35 -7 0 16 -0.8 28 135 48 87 2 22 3.1	Rushing Swinea, Griffin Quinn, AJ Orr, Julius Laird, Cole TEAM Vetetoe, Jared Totals	No. Gain Loss         Net         TD         Lg         Avg           26         288         4         284         4         53         10.9           2         6         0         6         0         5         3.0           1         3         0         3         0         3         3.0           2         0         4         -4         0         0         -2.0           3         0         13         -13         0         0         -4.3           12         38         51         -13         1         17         -1.1           46         335         72         263         5         53         5.7
Passing	C-A-I Yds TD Long Sack	Passing	C-A-I Yds TD Long Sack
Smith, Andrew	16-30-1 226 3 61 3	Vetetoe, Jared	14-19-0 182 3 43 5
Totals	16-30-1 226 3 61 3	Totals	14-19-0 182 3 43 5
Receiving Tabor, Tyke Haynes, Steele Seals, Raleigh Coy, Andrew Mayo, Myles Totals	No. Yards TD Long 6 140 3 61 6 56 0 28 2 24 0 17 1 5 0 5 1 1 0 1 16 226 3 61	Receiving Rice, Kelvi Quinn, AJ Orr, Julius Cruse, Hunter Oliphant, P. Swinea, Griffin Totals	No.         Yards         TD         Long           6         94         2         43           4         47         0         33           1         28         1         28           1         12         0         12           1         3         0         3           1         -2         0         0           14         182         3         43
Punting	No. Yds Avg Long In20 TB	Punting	No. Yds Avg Long In20 TB
<u>Pledger, Ben</u> Totals	5     193     38.6     48     3     0       5     193     38.6     48     3     0	Vetetoe, Jared TEAM Totals	5 168 33.6 43 1 0 1 0 0.0 0 0 0 6 168 28.0 43 1 0
Returns Tabor, Tyke Verdung, Blaine Barksdale, J. Pettigrew, B. Haynes, Steele Totals	Punt       Kickoff       Intercept         No Yds       Lg       No Yds       Lg       No Yds       Lg         2       1       1       0       0       0       0       0       0         1       4       0       0       0       0       0       0       0         0       0       0       1       0       0       0       0       0         0       0       0       1       5       5       0       0       0         0       0       0       2       27       27       0       0       0         3       5       1       4       32       27       0       0       0	Returns Rice, Kelvi Orr, Julius Cruse, Hunter Totals	Punt Kickoff Intercept  No Yds Lg No Yds Lg No Yds Lg  3 23 13 0 0 0 0 0 0 0  0 0 0 1 1 1 1 0 0 0  0 0 0 0
Field goals	Qtr Time Dist Result	Field goals	Otr Time Dist Result
<u>Kickoffs</u> Pledger, Ben	No. Yards Avg TB OB 6 332 55.3 5 0	Kickoffs Rice, Kelvi Mathis, Roman Laird, Cole	No.         Yards         Avg         TB         OB           1         21         21.0         0         0           5         147         29.4         0         3           3         104         34.7         0         0
All-purpose Haynes, Steele Tabor, Tyke Mayo, Myles Seals, Raleigh	Run         Rcv         KR         PR         IR         Total           65         56         27         0         0         148           0         140         0         1         0         141           34         1         0         0         0         35           0         24         0         0         0         24	All-purpose Swinea, Griffin Rice, Kelvi Quinn, AJ Orr, Julius	Run         Rcv         KR         PR         IR         Total           284         -2         0         0         0         282           0         94         0         23         0         117           6         47         0         0         0         53           3         28         1         0         0         32

FUMBLES: USJ-Haynes, Steele 2-0; Tabor, Tyke 1-1; Seals, Raleigh 1-1; Smith, Andrew 1-1. Davidson Academy-Rice, Kelvi 1-1; TEAM 1-0.

### Defensive Statistics (Final) USJ vs Davidson Academy (Dec 3, 2020 at Cookeville, Tenn.)

# USJ	Solo	Ast	Total	Sacks-Yds	TFL-Yds	FF	FR-Yds	Int-Yds	BrUp	Blks	QBH
25 Haynes, Steele	7	6	10.0	-	4.0-14	-	-	-	1	_	_
28 Antwine, Logan	7	3	8.5	-	2.0-5	-	-	-	1	-	-
50 Jones, Josh	5	7	8.5	3.0-28	3.0-28	-	-	-	-	-	_
36 Coy, Andrew	5	3	6.5	-	-	-	-	-	-	-	-
64 Verdung, Blaine	2	6	5.0	2.0-17	2.0-17	-	-	-	-	1	_
16 Barnes, Parker	2	2	3.0	-	-	-	-	-	-	-	-
1 Tabor, Tyke	2	1	2.5	-	-	-	-	-	-	2	-
17 Phipps, Sawyer	2	0	2.0	-	1.0-9	-	-	-	-	-	-
45 Stamper, Nick	1	1	1.5	-	-	-	-	-	-	-	-
4 Hamm, Hudson	1	1	1.5	-	-	-	-	-	-	-	-
19 Morris, Drew	1	0	1.0	-	-	-	-	-	-	-	-
5 Mayo, Myles	0	2	1.0	-	-	-	-	-	-	-	-
70 Williams, Gabe	0	1	0.5	-	-	-	-	-	-	-	-
31 Finch, Kevin	0	1	0.5	-	-	-	-	-	-	-	-
13 Jones, Brooks	0	0	0.0	-	-	-	1-0	-	-	-	
Totals	35	34	52.0	5.0-45	12.0-73	0	1-0	0-0	2	3	0
# Davidson Academy	Solo	Ast	Total	Sacks-Yds	TFL-Yds	FF	FR-Yds	Int-Yds	BrUp	Blks	QBH
<ul><li># Davidson Academy</li><li>7 Ball, Kendyle</li></ul>	Solo 6	Ast 4	Total 8.0	Sacks-Yds 1.0-3	TFL-Yds 2.0-5	FF -	FR-Yds -	Int-Yds -	BrUp 1	Blks	QBH -
						FF - -	FR-Yds - 1-0	Int-Yds - -		Blks - -	QBH - -
7 Ball, Kendyle	6	4	8.0	1.0-3	2.0-5	-	-	Int-Yds - - -		Blks - - -	<u>QBH</u> - - 1
7 Ball, Kendyle 34 Quinn, AJ	6 3	4	8.0 5.0	1.0-3 -	2.0-5 0.5-2	-	-	Int-Yds - - - -		Blks - - - -	<u>QBH</u> 1 -
7 Ball, Kendyle 34 Quinn, AJ 57 Brockman, Jalen	6 3 3	4 4 3	8.0 5.0 4.5	1.0-3 - 1.5-21	2.0-5 0.5-2 2.0-22	- - -	-	Int-Yds		Blks - - - - -	QBH - - 1 - -
7 Ball, Kendyle 34 Quinn, AJ 57 Brockman, Jalen 5 Orr, Julius	6 3 3 4	4 4 3 0	8.0 5.0 4.5 4.0	1.0-3 - 1.5-21 -	2.0-5 0.5-2 2.0-22	- - -	- 1-0 - -	Int-Yds 1-10		Blks	QBH 1
7 Ball, Kendyle 34 Quinn, AJ 57 Brockman, Jalen 5 Orr, Julius 6 Rice, Kelvi	6 3 3 4 3	4 4 3 0 1	8.0 5.0 4.5 4.0 3.5	1.0-3 - 1.5-21 -	2.0-5 0.5-2 2.0-22 - 0.5-4	- - - 2	- 1-0 - -	- - - -		Blks	QBH 1
7 Ball, Kendyle 34 Quinn, AJ 57 Brockman, Jalen 5 Orr, Julius 6 Rice, Kelvi 13 Cruse, Hunter	6 3 3 4 3 3	4 4 3 0 1 1	8.0 5.0 4.5 4.0 3.5 3.5	1.0-3 - 1.5-21 -	2.0-5 0.5-2 2.0-22 - 0.5-4 1.0-5	- - - 2	- 1-0 - -	- - - -		Blks	QBH - - 1 - - -
7 Ball, Kendyle 34 Quinn, AJ 57 Brockman, Jalen 5 Orr, Julius 6 Rice, Kelvi 13 Cruse, Hunter 11 Walker, Darrell	6 3 3 4 3 3 2	4 4 3 0 1 1	8.0 5.0 4.5 4.0 3.5 3.5 2.5	1.0-3 - 1.5-21 -	2.0-5 0.5-2 2.0-22 - 0.5-4 1.0-5 1.0-5	- - - 2	- 1-0 - -	- - - -		Blks	QBH 1
7 Ball, Kendyle 34 Quinn, AJ 57 Brockman, Jalen 5 Orr, Julius 6 Rice, Kelvi 13 Cruse, Hunter 11 Walker, Darrell 16 Owens, Rashad	6 3 3 4 3 3 2 2	4 4 3 0 1 1 1 0	8.0 5.0 4.5 4.0 3.5 3.5 2.5 2.0	1.0-3 - 1.5-21 -	2.0-5 0.5-2 2.0-22 - 0.5-4 1.0-5 1.0-5	- - - 2	- 1-0 - -	- - - -		Blks	QBH 1
7 Ball, Kendyle 34 Quinn, AJ 57 Brockman, Jalen 5 Orr, Julius 6 Rice, Kelvi 13 Cruse, Hunter 11 Walker, Darrell 16 Owens, Rashad 3 Roberts, Knox	6 3 4 3 3 2 2	4 4 3 0 1 1 1 0 2	8.0 5.0 4.5 4.0 3.5 3.5 2.5 2.0 2.0	1.0-3 - 1.5-21 -	2.0-5 0.5-2 2.0-22 - 0.5-4 1.0-5 1.0-5	- - - 2	- 1-0 - -	- - - -		Blks	QBH 1 1 1
7 Ball, Kendyle 34 Quinn, AJ 57 Brockman, Jalen 5 Orr, Julius 6 Rice, Kelvi 13 Cruse, Hunter 11 Walker, Darrell 16 Owens, Rashad 3 Roberts, Knox 30 Mathews, Lance	6 3 4 3 3 2 2 1 1	4 4 3 0 1 1 1 1 0 2	8.0 5.0 4.5 4.0 3.5 3.5 2.5 2.0 2.0	1.0-3 - 1.5-21 -	2.0-5 0.5-2 2.0-22 - 0.5-4 1.0-5 1.0-5	- - - 2	- 1-0 - -	- - - -	- - - - - - -	Blks	QBH
7 Ball, Kendyle 34 Quinn, AJ 57 Brockman, Jalen 5 Orr, Julius 6 Rice, Kelvi 13 Cruse, Hunter 11 Walker, Darrell 16 Owens, Rashad 3 Roberts, Knox 30 Mathews, Lance 88 Moss, Jaxson	6 3 4 3 3 2 2 1 1	4 4 3 0 1 1 1 0 2 0 0	8.0 5.0 4.5 4.0 3.5 3.5 2.5 2.0 2.0 1.0	1.0-3 - 1.5-21 -	2.0-5 0.5-2 2.0-22 - 0.5-4 1.0-5 1.0-5	- - - 2	- 1-0 - -	- - - -	- - - - - - -	Blks	QBH 2

## Drive Chart (By Team) (Final) USJ vs Davidson Academy (Dec 3, 2020 at Cookeville, Tenn.)

	Drive Started					Driv	Consumed		
Team	Qtr	Spot	Time	Obtained	Spot	Time	How lost	PI - Yds	TOP
USJ	1st	U27	12:00	Kickoff	D00	10:09	*TOUCHDOWN	5 - 73	1:51 .
USJ		D49	08:42	Punt	U49	06:32	Punt	3 - (2)	2:10
USJ		D47	05:01	Punt	D32	03:28	Punt	4 - 15	1:33
USJ		D41	00:00	Punt	D41	01:58	Fumble	0 - 0	0:00
USJ	2nd	U03	12:00	Punt	U10	10:46	Fumble	3 - 7	1:14
USJ		U44	10:09	Kickoff	D00	06:52	*TOUCHDOWN	6 - 56	3:17
USJ		D36	04:29	Punt	D00	03:44	*TOUCHDOWN	3 - 36	0:45 .
USJ		U27	02:41	Kickoff	D37	01:21	Fumble	5 - 36	1:20
USJ		U32	00:06	Kickoff	U27	00:00	End of half	1 - (5)	0:06
USJ	3rd	U47	10:42	Punt	U30	09:33	Punt	2 - (17)	1:09
USJ		U44	06:27	Kickoff	D00	05:14	*TOUCHDOWN	3 - 56	1:13
USJ		U31	03:52	Kickoff	U32	02:36	Interception	3 - 1	1:16
USJ		U45	00:58	Kickoff	U45	00:00	Punt	3 - 0	0:58
USJ	4th	U35	10:44	Kickoff	U44	08:44	Downs	4 - 9	2:00
USJ		U35	07:37	Kickoff	U40	06:48	Punt	3 - 5	0:49
USJ		D19	06:48	Fumble	D25	05:59	Downs	4 - (6)	0:49 .
USJ		D44	02:10	Downs	D00	01:30	*TOUCHDOWN	6 - 44	0:40

	1st	2nd	3rd	4th	1st	2nd	
USJ	Qtr	Qtr	Qtr	Qtr	Half	Half	Total
Time of possession	05:34	06:46	04:45	04:18	12:20	09:03	21:23
3rd down conversions	0-2	2-3	1-3	1-4	2-5	2-7	4-12
Average field position	U43	U34	U41	D49	U37	U46	U42
4th down conversions	0-0	0-0	0-0	0-2	0-0	0-2	0-2

			Drive St	arted	Drive Ended			Consumed	
Team	Qtr	Spot	Time	Obtained	Spot	Time	How lost	PI - Yds	TOP
DAVIDA	1st	D20	10:09	Kickoff	D26	08:42	Punt	3 - 6	1:27
DAVIDA		D13	06:32	Punt	D04	05:01	Punt	3 - (9)	1:31
DAVIDA		D01	03:28	Punt	D06	01:58	Punt	3 - 5	1:30
DAVIDA		D41	01:58	Fumble	U43	00:00	Punt	4 - 16	1:58
DAVIDA	2nd	U10	10:46	Fumble	U00	10:10	*TOUCHDOWN	2 - 10	0:36 .
DAVIDA		D20	06:52	Kickoff	D10	04:29	Punt	3 - (10)	2:23
DAVIDA		D20	03:44	Kickoff	U00	02:44	*TOUCHDOWN	4 - 80	1:00
DAVIDA		U47	01:21	Fumble	U00	00:06	*TOUCHDOWN	6 - 47	1:15
DAVIDA	3rd	D20	12:00	Kickoff	U43	10:42	Punt	5 - 37	1:18
DAVIDA		D32	09:33	Punt	U00	06:36	*TOUCHDOWN	8 - 68	2:57.
DAVIDA		D20	05:14	Kickoff	U00	03:52	*TOUCHDOWN	4 - 80	1:22
DAVIDA		U29	02:36	Interception	U00	00:58	*TOUCHDOWN	5 - 29	1:38.
DAVIDA	4th	D33	12:00	Punt	U00	10:44	*TOUCHDOWN	3 - 67	1:16 .
DAVIDA		U44	08:44	Downs	U00	07:37	*TOUCHDOWN	4 - 44	1:07.
DAVIDA		D19	00:00	Punt	D19	06:48	Fumble	0 - 0	0:00
DAVIDA		D25	05:59	Downs	D44	02:10	Downs	6 - 19	3:49
DAVIDA		D29	01:29	Kickoff	D25	00:00	End of half	2 - (4)	1:29

	1st	2nd	3rd	4th	1st	2nd	
Davidson Academy	Qtr	Qtr	Qtr	Qtr	Half	Half	Total
Time of possession	06:26	05:14	05:57	07:42	11:40	13:39	25:19
3rd down conversions	0-4	0-2	3-4	0-1	0-6	3-5	3-11
Average field position	D18	D45	D41	D35	D32	D38	D34
4th down conversions	0-0	1-1	0-0	0-1	1-1	0-1	1-2

## Drive Chart (By Quarter) (Final) USJ vs Davidson Academy (Dec 3, 2020 at Cookeville, Tenn.)

	Drive Started			Drive	Consum	ned			
Team	Qtr	Spot	Time	Obtained	Spot	Time	How lost	PI - Yds	TOP
USJ	1st	U27	12:00	Kickoff	D00	10:09	*TOUCHDOWN	5 - 73	1:51.
DAVIDA		D20	10:09	Kickoff	D26	08:42	Punt	3 - 6	1:27
USJ		D49	08:42	Punt	U49	06:32	Punt	3 - (2)	2:10
DAVIDA		D13	06:32	Punt	D04	05:01	Punt	3 - (9)	1:31
USJ		D47	05:01	Punt	D32	03:28	Punt	4 - 15	1:33
DAVIDA		D01	03:28	Punt	D06	01:58	Punt	3 - 5	1:30
USJ		D41	00:00	Punt	D41	01:58	Fumble	0 - 0	0:00
DAVIDA		D41	01:58	Fumble	U43	00:00	Punt	4 - 16	1:58
USJ	2nd	U03	12:00	Punt	U10	10:46	Fumble	3 - 7	1:14
DAVIDA		U10	10:46	Fumble	U00	10:10	*TOUCHDOWN	2 - 10	0:36.
USJ		U44	10:09	Kickoff	D00	06:52	*TOUCHDOWN	6 - 56	3:17
DAVIDA		D20	06:52	Kickoff	D10	04:29	Punt	3 - (10)	2:23
USJ		D36	04:29	Punt	D00	03:44	*TOUCHDOWN	3 - 36	0:45 .
DAVIDA		D20	03:44	Kickoff	U00	02:44	*TOUCHDOWN	4 - 80	1:00
USJ		U27	02:41	Kickoff	D37	01:21	Fumble	5 - 36	1:20
DAVIDA		U47	01:21	Fumble	U00	00:06	*TOUCHDOWN	6 - 47	1:15
USJ		U32	00:06	Kickoff	U27	00:00	End of half	1 - (5)	0:06
DAVIDA	3rd	D20	12:00	Kickoff	U43	10:42	Punt	5 - 37	1:18
USJ		U47	10:42	Punt	U30	09:33	Punt	2 - (17)	1:09
DAVIDA		D32	09:33	Punt	U00	06:36	*TOUCHDOWN	8 - 68	2:57.
USJ		U44	06:27	Kickoff	D00	05:14	*TOUCHDOWN	3 - 56	1:13
DAVIDA		D20	05:14	Kickoff	U00	03:52	*TOUCHDOWN	4 - 80	1:22
USJ		U31	03:52	Kickoff	U32	02:36	Interception	3 - 1	1:16
DAVIDA		U29	02:36	Interception	U00	00:58	*TOUCHDOWN	5 - 29	1:38.
USJ		U45	00:58	Kickoff .	U45	00:00	Punt	3 - 0	0:58
DAVIDA	4th	D33	12:00	Punt	U00	10:44	*TOUCHDOWN	3 - 67	1:16.
USJ		U35	10:44	Kickoff	U44	08:44	Downs	4 - 9	2:00
DAVIDA		U44	08:44	Downs	U00	07:37	*TOUCHDOWN	4 - 44	1:07.
USJ		U35	07:37	Kickoff	U40	06:48	Punt	3 - 5	0:49
DAVIDA		D19	00:00	Punt	D19	06:48	Fumble	0 - 0	0:00
USJ		D19	06:48	Fumble	D25	05:59	Downs	4 - (6)	0:49 .
DAVIDA		D25	05:59	Downs	D44	02:10	Downs	6 - 19	3:49
USJ		D44	02:10	Downs	D00	01:30	*TOUCHDOWN	6 - 44	0:40
DAVIDA		D29	01:29	Kickoff	D25	00:00	End of half	2 - (4)	1:29

# Play-by-Play Summary (1st quarter) USJ vs Davidson Academy (Dec 3, 2020 at Cookeville, Tenn.)

	son Academy, AJ Quinn; USJ, Andrew Smith Blaine Verdung my wins toss & defers; USJ to receive, defend north goal DAVIDAC ball on DAVIDAC40.								
1-10 USJ 27	Mathis, Roman kickoff 33 yards to the USJ27, fair catch by Horton, William. Mayo, Myles rush for 5 yards to the USJ32 (Muirhead, I.).								
2-5 USJ 32									
1-10 USJ 50	Smith, Andrew pass complete to Haynes, Steele for 26 yards to the DAVIDAC24, 1ST DOWN USJ (Orr, Julius).	2							
1-10 Davidad		3							
1-10 Davidad 1-G Davidad		24							
, o barraa	USJ 7, Davidson Academy 0								
	5 plays, 73 yards, 1:51	_							
DAVIDSON AC	Pledger, Ben kickoff 60 yards to the DAVIDACO, touchback. ADEMY drive start at 10:09.								
	vidac 20 Swinea, Griffin rush for loss of 2 yards to the DAVIDAC18 (Antwine, Logan).								
2-12 Da	vidac 18 Vetetoe, Jared pass complete to Quinn, AJ for 5 yards to the DAVIDAC23 (Haynes, Steele). vidac 23 Vetetoe, Jared pass complete to Oliphant, P. for 3 yards to the DAVIDAC26 (Antwine,								
4-4 Da	Logan). vidac 26 Vetetoe, Jared punt 23 yards to the DAVIDAC49, downed. <i>3 plays, 6 yards, 1:27</i>								
USJ drive start									
	c 49 Smith, Andrew pass complete to Tabor, Tyke for 2 yards to the DAVIDAC47 (Quinn, AJ).								
2-8 Davidad									
3-16 USJ 45	Mayo, Myles rush for 4 yards to the USJ49 (Rice, Kelvi).								
4-12 USJ 49	Pledger, Ben punt 38 yards to the DAVIDAC13, fair catch by Rice, Kelvi.								
DAVIDSON AC	<i>3 plays, minus 2 yards, 2:10</i> ADEMY drive start at 06:32.								
	vidac 13 Vetetoe, Jared pass incomplete to Quinn, AJ (Haynes, Steele).								
	vidac 13 Vetetoe, Jared pass intemplete to Rice, Kelvi for loss of 3 yards to the DAVIDAC10 (Antwine, Logan).								
3-13 Da	vidac 10 Vetetoe, Jared sacked for loss of 6 yards to the DAVIDAC4 (Verdung, Blaine).								
	vidac 04 Vetetoe, Jared punt 43 yards to the DAVIDAC47, fair catch by Tabor, Tyke.								
	3 plays, minus 9 yards, 1:31								
USJ drive start		_							
1-10 Davidad	c 47 Haynes, Steele rush for 22 yards to the DAVIDAC25, 1ST DOWN USJ (Ball, Kendyle).	25							
	25 Smith, Andrew pass incomplete to Coy, Andrew, QB hurry by Brockman, Jalen.								
	c 25 Smith, Andrew pass incomplete to Haynes, Steele (Ball, Kendyle).								
3-10 Davidad	c 25 Smith, Andrew pass complete to Haynes, Steele for loss of 7 yards to the DAVIDAC32 (Owens, Rashad).								
4-17 Davidad	2 32 Pledger, Ben punt 31 yards to the DAVIDAC1, downed.								
	4 plays, 15 yards, 1:33								
	ADEMY drive start at 03:28.								
	vidac 01 Timeout Davidson Academy, clock 03:28.								
1-10 Da	g .								
1-10 Da	<b>y</b>								
	vidac 01 Swinea, Griffin rush for 3 yards to the DAVIDAC4 (Jones, Josh). vidac 04 Swinea, Griffin rush for 2 yards to the DAVIDAC6 (Barnes, Parker).								
	vidac 04 Swifea, Griffit Tust Tot 2 yards to the DAVIDACO (Barries, Tarker).								
	vidac 06 Vetetoe, Jared punt 35 yards to the DAVIDAC41, Tabor, Tyke return 0 yards to the								
	DAVIDAC41, fumble by Tabor, Tyke recovered by DAVIDAC Castle, Caleb at DAVIDAC41.  3 plays, 5 yards, 1:30								
DAVIDSON AC	ADEMY drive start at 01:58.								
	vidac 41 Vetetoe, Jared pass complete to Rice, Kelvi for 16 yards to the USJ43, 1ST DOWN DAVIDAC, pout-of-bounds (Phipps, Sawyer).	1							
1-10 US									
	J 41 Vetetoe, Jared pass incomplete to Rice, Kelvi.								
	J 41 Swinea, Griffin rush for loss of 2 yards to the USJ43 (Haynes, Steele).								
4-10 US	· · · · · · · · · · · · · · · · · · ·								
	Hunter).								
	4 plays, 16 yards, 1:58								

4 plays, 16 yards, 1:58

USJ drive start at 00:00.

## Play-by-Play Summary (1st quarter) USJ vs Davidson Academy (Dec 3, 2020 at Cookeville, Tenn.)

		Time		1st D	owns	3	Convers	ions			
Quarter Summary	Score	Poss	R	Р	X	Т	3rd	4th	Rushing	Passing	Penalties
USJ	7	05:34	2	3	0	5	0-2	0-0	5-34	5-7-0-52	0-0
Davidson Academy	0	06:26	0	1	0	1	0-4	0-0	6-(-3)	4-7-0-21	2-0

### Quickie Statistics (1st quarter) USJ vs Davidson Academy (Dec 3, 2020 at Cookeville, Tenn.)

	USJ	<b>DAVI DAC</b>
Score	7	0
FIRST DOWNS	5	1
RUSHES-YARDS (NET)	5-34	63
PASSING YDS (NET)	52	21
Passes Att-Comp-Int	7-5-0	7-4-0
TOTAL OFFENSE PLAYS-YARDS	12-86	13-18
Fumble Returns-Yards	0-0	0-0
Punt Returns-Yards	2-1	0-0
Kickoff Returns-Yards	0-0	0-0
Interception Returns-Yards	0-0	0-0
Punts (Number-Avg)	2-34.5	4-35.5
Fumbles-Lost	1-1	0-0
Penalties-Yards	0-0	2-0
Possession Time	05:34	06:26
Third-Down Conversions	0 of 2	0 of 4
Fourth-Down Conversions	0 of 0	0 of 0

USJ		Davidson Acade	emy	
Rushing Haynes, Steele Mayo, Myles Smith, Andrew	No. Gain Loss         Net         TD         Lg         Avg           2         33         0         33         1         22         16.5           2         9         0         9         0         5         4.5           1         0         8         -8         0         0         -8.0	Rushing Swinea, Griffin Vetetoe, Jared	No. Gain Loss Net TD 5 7 4 3 0 1 0 6 -6 0	3 0.6
Passing Smith, Andrew	C-A-I         Yds         TD         Long         Sack           5-7-0         52         0         26         1	Passing Vetetoe, Jared	C-A-I Yds TD Lo 4-7-0 21 0	ong Sack 16 1
Receiving Haynes, Steele Tabor, Tyke	No. Yards TD Long 3 32 0 26 2 20 0 18	Receiving Rice, Kelvi Quinn, AJ Oliphant, P.	No. Yards TD Long 2 13 0 16 1 5 0 5 1 3 0 6	
Punting Pledger, Ben	No.         Yds         Avg         Long         In20         TB           2         69         34.5         38         2         0	Punting Vetetoe, Jared	No.         Yds         Avg         Long           4         142         35.5         43	In20 TB 1 0
Punt Returns Tabor, Tyke	No. Yards TD Long 2 1 0 1	Punt Returns	No. Yards TD Long	1
Kick Returns	No. Yards TD Long	Kick Returns	No. Yards TD Long	<u>1</u>
Tackles Antwine, Logan Haynes, Steele Jones, Josh Phipps, Sawyer	UA-A         Total         Sacks         TFL           3-0         3.0         0.0         2.0           2-1         2.5         0.0         1.0           1-1         1.5         0.0         0.0           1-0         1.0         0.0         0.0	Tackles Rice, Kelvi Orr, Julius Cruse, Hunter Quinn, AJ	UA-A         Total         Sacks           2-1         2.5         0.5           2-0         2.0         0.0           1-0         1.0         0.0           1-0         1.0         0.0	TFL 0.5 0.0 0.0 0.0
Otr Time 1st 10:09	Scoring Play USJ - Haynes, Steele 11 yd run (Pledge	r, Ben kick), 5-73 1:	51	V-H 7 - 0

# Play-by-Play Summary (2nd quarter) USJ vs Davidson Academy (Dec 3, 2020 at Cookeville, Tenn.)

1-10 USJ 03 Start of 2nd quarter, clock 12:00.	
1-10 USJ 03 Haynes, Steele rush for 8 yards to the USJ11 (Roberts, Knox).	
2-2 USJ 11 Smith, Andrew pass complete to Mayo, Myles for 1 yard to the USJ12 (Walker,	
Darrell; Quinn, AJ).  3-1 USJ 12 Smith, Andrew rush for loss of 1 yard to the USJ11, fumble by Smith, Andrew recovered by	
3-1 USJ 12 Smith, Andrew rush for loss of 1 yard to the USJ11, fumble by Smith, Andrew recovered by DAVIDAC Quinn, AJ at USJ10.	
3 plays, 7 yards, 1:14	
DAVIDSON ACADEMY drive start at 10:46.	
1-G USJ 10 Timeout USJ, clock 10:46.	
1-G USJ 10 Quinn, AJ rush for 5 yards to the USJ5 (Jones, Josh).	
2-G USJ 05 Swinea, Griffin rush for 5 yards to the USJ0, TOUCHDOWN, clock 10:10.  1-G USJ 03 Laird, Cole kick attempt failed (blocked) (blocked by Tabor, Tyke).	
USJ 7, Davidson Academy 6	
2 plays, 10 yards, 0:37	
Rice, Kelvi kickoff 21 yards to the USJ39, Pettigrew, B. return 5 yards to the USJ44.	
USJ drive start at 10:09.	
1-10 USJ 44 Mayo, Myles rush for 4 yards to the USJ48 (Ball, Kendyle; Quinn, AJ).  2-6 USJ 48 PENALTY USJ false start 5 yards to the USJ43.	
2-11 USJ 43 Smith, Andrew rush for loss of 3 yards to the USJ40 (Quinn, AJ; Brockman, Jalen).	
3-14 USJ 40 Smith, Andrew rush for 16 yards to the DAVIDAC44, 1ST DOWN USJ.	R6
1-10 Davidac 44 Haynes, Steele rush for 11 yards to the DAVIDAC33, fumble forced by Orr, Julius, fumble	R7
by Haynes, Steele recovered by USJ Haynes, Steele at DAVIDAC28, 1ST DOWN USJ.	
1-10 Davidac 28 PENALTY USJ false start (Tabor, Tyke) 5 yards to the DAVIDAC33.	
<ul><li>1-15 Davidac 33 Smith, Andrew pass incomplete to Haynes, Steele.</li><li>2-15 Davidac 33 Smith, Andrew pass complete to Tabor, Tyke for 33 yards to the DAVIDACO, 1ST DOWN USJ,</li></ul>	P8
TOUCHDOWN, clock 06:52.	10
1-G Davidac 03 Pledger, Ben kick attempt good.	
USJ 14, Davidson Academy 6	
6 plays, 56 yards, 3:17	
Pledger, Ben kickoff 60 yards to the DAVIDACO, touchback. DAVIDSON ACADEMY drive start at 06:52.	
1-10 Davidac 20 Vetetoe, Jared sacked for loss of 8 yards to the DAVIDAC12 (Jones, Josh).	
2-18 Davidac 12 Orr, Julius rush for 3 yards to the DAVIDAC15 (Coy, Andrew; Haynes, Steele).	
3-15 Davidac 15 Vetetoe, Jared sacked for loss of 5 yards to the DAVIDAC10 (Jones, Josh; Verdung, Blaine).	
4-20 Davidac 10 Vetetoe, Jared punt 26 yards to the DAVIDAC36, downed.	
3 plays, minus 10 yards, 2:23	
USJ drive start at 04:29. 1-10 Davidac 36 Haynes, Steele rush for 2 yards to the DAVIDAC34 (Roberts, Knox; Ball, Kendyle).	
2-8 Davidac 34 Smith, Andrew pass complete to Haynes, Steele for 28 yards to the DAVIDAC6, 1ST DOWN USJ,	P9
out-of-bounds (Brockman, Jalen).	
1-G Davidac 06 Mayo, Myles rush for 6 yards to the DAVIDACO, TOUCHDOWN, clock 03:44.	
1-G Davidac 03 Pledger, Ben kick attempt good.	
USJ 21, Davidson Academy 6 3 plays, 36 yards, 0:45	
Pledger, Ben kickoff 60 yards to the DAVIDACO, touchback.	
DAVIDSON ACADEMY drive start at 03:44.	
1-10 Davidac 20 Swinea, Griffin rush for 32 yards to the USJ48, 1ST DOWN DAVIDAC (Coy, Andrew).	R2
1-10 USJ 48 Vetetoe, Jared pass complete to Swinea, Griffin for loss of 2 yards to the 50 yardline	
(Haynes, Steele). 2-12 Davidac 50 Vetetoe, Jared pass complete to Cruse, Hunter for 12 yards to the USJ38, 1ST DOWN	P3
DAVIDAC, out-of-bounds (Morris, Drew).	13
1-10 USJ 38 Swinea, Griffin rush for 38 yards to the USJO, 1ST DOWN DAVIDAC, TOUCHDOWN, clock 02:44	R4
1-G USJ 03 Swinea, Griffin pass attempt failed.	
USJ 21, Davidson Academy 12	
4 plays, 80 yards, 1:03	
Laird, Cole kickoff 33 yards to the USJ27, Haynes, Steele return 0 yards to the USJ27.	
Laird, Cole kickoff 33 yards to the USJ27, Haynes, Steele return 0 yards to the USJ27.  USJ drive start at 02:41.  1-10 USJ 27 Smith, Andrew pass complete to Seals, Raleigh for 6 yards to the USJ33 (Quinn, AJ).  2-4 USJ 33 Smith, Andrew pass incomplete to Seals, Raleigh.	
Laird, Cole kickoff 33 yards to the USJ27, Haynes, Steele return 0 yards to the USJ27.  USJ drive start at 02:41.  1-10 USJ 27 Smith, Andrew pass complete to Seals, Raleigh for 6 yards to the USJ33 (Quinn, AJ).  2-4 USJ 33 Smith, Andrew pass incomplete to Seals, Raleigh.  3-4 USJ 33 Haynes, Steele rush for 8 yards to the USJ41, 1ST DOWN USJ (Ball, Kendyle).	R10
Laird, Cole kickoff 33 yards to the USJ27, Haynes, Steele return 0 yards to the USJ27.  USJ drive start at 02:41.  1-10 USJ 27 Smith, Andrew pass complete to Seals, Raleigh for 6 yards to the USJ33 (Quinn, AJ).  2-4 USJ 33 Smith, Andrew pass incomplete to Seals, Raleigh.  3-4 USJ 33 Haynes, Steele rush for 8 yards to the USJ41, 1ST DOWN USJ (Ball, Kendyle).  Smith, Andrew pass complete to Tabor, Tyke for 4 yards to the USJ45, out-of-bounds	R10
Laird, Cole kickoff 33 yards to the USJ27, Haynes, Steele return 0 yards to the USJ27.  USJ drive start at 02:41.  1-10 USJ 27 Smith, Andrew pass complete to Seals, Raleigh for 6 yards to the USJ33 (Quinn, AJ).  2-4 USJ 33 Smith, Andrew pass incomplete to Seals, Raleigh.  3-4 USJ 33 Haynes, Steele rush for 8 yards to the USJ41, 1ST DOWN USJ (Ball, Kendyle).  Smith, Andrew pass complete to Tabor, Tyke for 4 yards to the USJ45, out-of-bounds (Walker, Darrell).	R10
Laird, Cole kickoff 33 yards to the USJ27, Haynes, Steele return 0 yards to the USJ27.  USJ drive start at 02:41.  1-10 USJ 27 Smith, Andrew pass complete to Seals, Raleigh for 6 yards to the USJ33 (Quinn, AJ).  2-4 USJ 33 Smith, Andrew pass incomplete to Seals, Raleigh.  3-4 USJ 33 Haynes, Steele rush for 8 yards to the USJ41, 1ST DOWN USJ (Ball, Kendyle).  Smith, Andrew pass complete to Tabor, Tyke for 4 yards to the USJ45, out-of-bounds	R10
Laird, Cole kickoff 33 yards to the USJ27, Haynes, Steele return 0 yards to the USJ27.  USJ drive start at 02:41.  1-10 USJ 27	R10
Laird, Cole kickoff 33 yards to the USJ27, Haynes, Steele return 0 yards to the USJ27.  USJ drive start at 02:41.  1-10 USJ 27	R10
Laird, Cole kickoff 33 yards to the USJ27, Haynes, Steele return 0 yards to the USJ27.  USJ drive start at 02:41.  1-10 USJ 27	R10
Laird, Cole kickoff 33 yards to the USJ27, Haynes, Steele return 0 yards to the USJ27.  USJ drive start at 02:41.  1-10 USJ 27	R10

## Play-by-Play Summary (2nd quarter) USJ vs Davidson Academy (Dec 3, 2020 at Cookeville, Tenn.)

3-12	USJ 49	Vetetoe, Jared pass complete to Rice, Kelvi for 11 yards to the USJ38 (Coy, Andrew; Stamper, Nick).	
4-1	USJ 38		P5
1-10	USJ 31	Vetetoe, Jared rush for 3 yards to the USJ28, out-of-bounds (Antwine, Logan).	
2-7	USJ 28	Vetetoe, Jared pass complete to Orr, Julius for 28 yards to the USJ0, 1ST DOWN DAVIDAC, TOUCHDOWN, clock 00:06.	P6
1-G	USJ 03	Laird, Cole kick attempt good.	
		LICI 21 Devidence Appelance 10	

USJ 21, Davidson Academy 19

6 plays, 47 yards, 1:15

Laird, Cole kickoff 28 yards to the USJ32, Barksdale, J. return 0 yards to the USJ32.

USJ drive start at 00:06.

1-10 USJ 32 TEAM rush for loss of 5 yards to the USJ27.

End of half, clock 00:00.

1 play, minus 5 yards, 0:06

2-15 USJ 27 USJ ball on USJ40.

#### END OF 2nd QUARTER: USJ 21, Davidson Academy 19

		Time		1st D	owns	5	Conver	sions				
Quarter Summary	Score	Poss	R	Р	Х	Т	3rd	4th	Rushing	Passing	Penalties	
USJ	14	06:42	3	2	0	5	2-3	0-0	10-50	6-8-0-90	2-10	
Davidson Academy	19	05:18	2	3	0	5	0-2	1-1	9-65	6-6-0-62	0-0	

## Quickie Statistics (Halftime) USJ vs Davidson Academy (Dec 3, 2020 at Cookeville, Tenn.)

	USJ	DAVI DAC
Score	21	19
FIRST DOWNS	10	6
RUSHES-YARDS (NET)	15-84	15-62
PASSING YDS (NET)	142	83
Passes Att-Comp-Int	15-11-0	13-10-0
TOTAL OFFENSE PLAYS-YARDS	30-226	28-145
Fumble Returns-Yards	0-0	1-16
Punt Returns-Yards	2-1	0-0
Kickoff Returns-Yards	3-5	0-0
Interception Returns-Yards	0-0	0-0
Punts (Number-Avg)	2-34.5	5-33.6
Fumbles-Lost	4-3	0-0
Penalties-Yards	2-10	2-0
Possession Time	12:16	11:44
Third-Down Conversions	2 of 5	0 of 6
Fourth-Down Conversions	0 of 0	1 of 1

		2 2 2 2 2 2 2 2 2 2 2 2 2 2 2 2 2 2 2 2	
USJ		Davidson Academy	
Rushing	No. Gain Loss Net TD Lg Avg	Rushing No. Gain Loss Net TD Lg Avo	c
Haynes, Steele	6 67 0 67 1 22 11.2	Swinea, Griffin 8 82 4 78 2 38 9.8	
Mayo, Myles	4 19 0 19 1 6 4.8	Quinn, AJ 1 5 0 5 0 5 5.0	
Smith, Andrew	4 16 13 3 0 16 0.8	Orr, Julius 1 3 0 3 0 3 3.0	
TEAM	1 0 5 -5 0 0 -5.0	Vetetoe, Jared 5 3 27 -24 0 3 -4.8	
Passing	C-A-I Yds TD Long Sack	Passing C-A-I Yds TD Long Sack Vetetoe, Jared 10-13-0 83 1 28	<u>&lt;</u>
Smith, Andrew	11-15-0 142 1 33 1	Vetetoe, Jared 10-13-0 83 1 28	7
Receiving	No. Yards TD Long	Receiving No. Yards TD Long	
Haynes, Steele	4 60 0 28	Rice, Kelvi 4 31 0 16	
Tabor, Tyke	4 57 1 33	Quinn, AJ 2 11 0 6	
Seals, Raleigh	2 24 0 17	Orr, Julius 1 28 1 28	
Mayo, Myles	1 1 0 1	Cruse, Hunter 1 12 0 12	
Punting	No. Yds Avg Long In20 TB	Punting No. Yds Avg Long In20 T	ъ
Pledger, Ben	2 69 34.5 38 2 0	Vetetoe, Jared 5 168 33.6 43 1	0
Punt Returns Tabor, Tyke	No. Yards TD Long 2 1 0 1	Punt Returns No. Yards TD Long	
Kick Returns	No. Yards TD Long	Kick Returns No. Yards TD Long	
Haynes, Steele	1 0 0 0	Net Netaris No. Taras 18 Long	
Barksdale, J.	1 0 0 0		
Tackles	UA-A Total Sacks TFL	Tackles UA-A Total Sacks TFL	
Haynes, Steele	4-2 5.0 0.0 2.0	Orr, Julius 4-0 4.0 0.0 0.0	
Jones, Josh	4-2 5.0 2.5 2.5	Quinn, AJ 2-3 3.5 0.0 0.5	
Antwine, Logan	4-0 4.0 0.0 2.0	Ball, Kendyle 2-2 3.0 0.0 0.0	
Coy, Andrew	3-2 4.0 0.0 0.0	Rice, Kelvi 2-1 2.5 0.5 0.5	
<b>3</b> ·			
<u> Otr Time</u>	Scoring Play	V-H	
1st 10:09	USJ - Haynes, Steele 11 yd run (Pledge		
2nd 10:10	DAVIDAC - Swinea, Griffin 5 yd run (La		
06:52	USJ - Tabor, Tyke 33 yd pass from Smith, Andrew (Ple		
03:44	USJ - Mayo, Myles 6 yd run (Pledger, Be		
02:44	DAVIDAC - Swinea, Griffin 38 yd run (S		
00:06	DAVIDAC - Orr, Julius 28 yd pass from Vetetoe, Jared	Laird, Cole kick), 6-47 1:15 21 - 19	

### Play-by-Play Summary (3rd quarter) USJ vs Davidson Academy (Dec 3, 2020 at Cookeville, Tenn.)

Start of 3rd quarter, clock 12:00. Pledger, Ben kickoff 60 yards to the DAVIDACO, touchback. Swinea, Griffin rush for 28 yards to the DAVIDAC48, 1ST DOWN DAVIDAC (Tabor, Tyke). 1-10 Davidac 20 R7 Swinea, Griffin rush for 14 yards to the USJ38, 1ST DOWN DAVIDAC, out-of-bounds (Tabor, 1-10 Davidac 48 χ9 Tyke), PENALTY USJ illegal block 10 yards to the USJ28, 1ST DOWN DAVIDAC. 1-10 USJ 28 1-10 USJ 28 Swinea, Griffin rush for 3 yards to the USJ25 (Haynes, Steele; Jones, Josh). 2-7 USJ 25 Vetetoe, Jared sacked for loss of 18 yards to the USJ43 (Verdung, Blaine; Jones, Josh), PENALTY DAVIDAC intentional grounding (Vetetoe, Jared) 0 yards to the USJ43. 3-25 USJ 43 3-25 USJ 43 Vetetoe, Jared pass incomplete to Quinn, AJ. 4-25 USJ 43 TEAM punt BLOCKED, recovered by USJ TEAM at USJ47 (blocked by Verdung, Blaine), out-of-bounds. 5 plays, 37 yards, 2:27 1-10 USJ 47 USJ ball on USJ47. 1-10 USJ 47 Clock 10:42. 1-10 USJ 47 PENALTY USJ false start 5 yards to the USJ42. 1-15 USJ 42 Smith, Andrew sacked for loss of 17 yards to the USJ25 (Brockman, Jalen), PENALTY USJ intentional grounding (Smith, Andrew) 0 yards to the USJ25. 2-32 USJ 25 2-32 USJ 25 Smith, Andrew pass complete to Coy, Andrew for 5 yards to the USJ30 (Quinn, AJ). Pledger, Ben punt 48 yards to the DAVIDAC22, Rice, Kelvi return 10 yards to the 3-27 USJ 30 DAVIDAC32, out-of-bounds (Hamm, Hudson; Finch, Kevin). 2 plays, minus 17 yards, 0:00 DAVIDSON ACADEMY drive start at 09:33. 1-10 Davidac 32 Swinea, Griffin rush for 2 yards to the DAVIDAC34 (Jones, Josh; Verdung, Blaine). Vetetoe, Jared rush for 17 yards to the USJ49, 1ST DOWN DAVIDAC (Antwine, Logan). R10 2-8 Davidac 34 1-10 USJ 49 Swinea, Griffin rush for 8 yards to the USJ41 (Barnes, Parker; Haynes, Steele), PENALTY X11 USJ face mask 5 yards to the USJ36, 1ST DOWN DAVIDAC. 1-10 USJ 36 1st and 10. Swinea, Griffin rush for 12 yards to the USJ24, 1ST DOWN DAVIDAC (Antwine, Logan; Verdung, 1-10 USJ 36 R12 1-10 USJ 24 Swinea, Griffin rush for 7 yards to the USJ17 (Stamper, Nick). 2-3 USJ 17 Swinea, Griffin rush for 2 yards to the USJ15 (Barnes, Parker). 3-1 USJ 15 Vetetoe, Jared rush for 7 yards to the USJ8, 1ST DOWN DAVIDAC, out-of-bounds. R13 1-G USJ 08 Swinea, Griffin rush for 8 yards to the USJO, TOUCHDOWN, clock 06:36. 1-G **USJ 03** Laird, Cole kick attempt good. Davidson Academy 26, USJ 21 8 plays, 68 yards, 3:06 Laird, Cole kickoff 43 yards to the USJ17, Haynes, Steele return 27 yards to the USJ44 (Moss, Jaxson). USJ drive start at 06:27. 1-10 USJ 44 Haynes, Steele rush for no gain to the USJ44 (Ball, Kendyle; Quinn, AJ). 2-10 USJ 44 Smith, Andrew pass complete to Haynes, Steele for loss of 5 yards to the USJ39, out-of-bounds (Walker, Darrell). 3-15 USJ 39 Smith, Andrew pass complete to Tabor, Tyke for 61 yards to the DAVIDACO, 1ST DOWN USJ, P11 TOUCHDOWN, clock 05:14. Haynes, Steele rush attempt good. Davidac 03 1-G USJ 29, Davidson Academy 26 3 plays, 56 yards, 1:13 Pledger, Ben kickoff 60 yards to the DAVIDACO, touchback. DAVIDSON ACADEMY drive start at 05:14. 1-10 Davidac 20 Vetetoe, Jared pass complete to Quinn, AJ for 33 yards to the USJ47, 1ST DOWN DAVIDAC P14 (Mayo, Myles; Haynes, Steele). 1-10 USJ 47 Vetetoe, Jared pass complete to Quinn, AJ for 3 yards to the USJ44 (Antwine, Logan). 2-7 USJ 44 Vetetoe, Jared rush for 1 yard to the USJ43 (Antwine, Logan). 3-6 USJ 43 Vetetoe, Jared pass complete to Rice, Kelvi for 43 yards to the USJO, 1ST DOWN DAVIDAC, P15 TOUCHDOWN, clock 03:52. 1-G USJ 03 PENALTY DAVIDAC unsportsmanlike conduct 15 yards to the USJ18. 1-G **USJ 18** Laird, Cole kick attempt failed (blocked) (blocked by Tabor, Tyke). Davidson Academy 32, USJ 29 4 plays, 80 yards, 1:22 Mathis, Roman kickoff 29 yards to the USJ31, fair catch by Walker, Will. USJ drive start at 03:52. 1-10 USJ 31 Mayo, Myles rush for no gain to the USJ31 (Ball, Kendyle). Smith, Andrew pass complete to Haynes, Steele for 1 yard to the USJ32 (Rice, Kelvi). 2-10 USJ 31

> Smith, Andrew pass intercepted by Cruse, Hunter at the USJ39, Cruse, Hunter return 10 3 plays, 1 yard, 1:16

3-9

USJ 32

yards to the USJ29 (Coy, Andrew).

## Play-by-Play Summary (3rd quarter) USJ vs Davidson Academy (Dec 3, 2020 at Cookeville, Tenn.)

#### DAVIDSON ACADEMY drive start at 02:36.

	, to, to Livii a	1110 Start at 02.00.	
1-10	USJ 29	Timeout Davidson Academy, clock 02:36.	
1-10	USJ 29	Swinea, Griffin rush for 16 yards to the USJ13, 1ST DOWN DAVIDAC (Coy, Andrew).	R16
1-10	USJ 13	Quinn, AJ rush for 1 yard to the USJ12 (Antwine, Logan; Verdung, Blaine).	
2-9	USJ 12	Swinea, Griffin rush for 7 yards to the USJ5 (Verdung, Blaine; Jones, Josh).	
3-2	USJ 05	Swinea, Griffin rush for 4 yards to the USJ1, 1ST DOWN DAVIDAC (Haynes, Steele; Jones,	R17
		Josh).	
1-G	USJ 01	Swinea, Griffin rush for 1 yard to the USJO, TOUCHDOWN, clock 00:58.	
1-G	USJ 03	Laird, Cole kick attempt good.	

#### Davidson Academy 39, USJ 29

5 plays, 29 yards, 1:38

Mathis, Roman kickoff 20 yards to the USJ40, out-of-bounds, USJ ball on USJ40, PENALTY DAVIDAC illegal procedure 5 yards to the USJ45, 1st and 10, USJ ball on USJ45.

#### USJ drive start at 00:58.

1-10 USJ 45	Smith Androw rush	for no gain to the	USJ45 (Owens, Rashac	١١
1-10 033 43	Smith, Andrew rush	rioi no dain to the	USJ45 (UWens, Rashac	1).

- 2-10 USJ 45 Smith, Andrew pass incomplete to Coy, Andrew.
- 3-10 USJ 45 Smith, Andrew pass incomplete to Seals, Raleigh.
- 4-10 USJ 45 Pledger, Ben punt 35 yards to the DAVIDAC20, Rice, Kelvi return 13 yards to the DAVIDAC33 (Hamm, Hudson).

3 plays, 0 yards, 0:58

#### DAVIDSON ACADEMY drive start at 00:00.

#### END OF 3rd QUARTER: Davidson Academy 39, USJ 29

		Time		1st D	owns	S	Conver	rsions			
Quarter Summary	Score	Poss	R	Р	Χ	T	3rd	4th	Rushing	Passing	Penalties
USJ	8	03:27	0	1	0	1	1-3	0-0	4-(-17)	4-7-1-62	4-20
Davidson Academy	20	06:06	7	2	2	11	3-4	0-0	18-120	3-4-0-79	3-20

### Quickie Statistics (3rd quarter) USJ vs Davidson Academy (Dec 3, 2020 at Cookeville, Tenn.)

	USJ	<b>DAVI DAC</b>
Score	29	39
FIRST DOWNS	11	17
RUSHES-YARDS (NET)	19-67	33-182
PASSING YDS (NET)	204	162
Passes Att-Comp-Int	22-15-1	17-13-0
TOTAL OFFENSE PLAYS-YARDS	41-271	50-344
Fumble Returns-Yards	0-0	1-16
Punt Returns-Yards	3-5	2-23
Kickoff Returns-Yards	4-32	0-0
Interception Returns-Yards	0-0	1-10
Punts (Number-Avg)	4-38.0	6-28.0
Fumbles-Lost	4-3	0-0
Penalties-Yards	6-30	5-20
Possession Time	15:43	17:50
Third-Down Conversions	3 of 8	3 of 10
Fourth-Down Conversions	0 of 0	1 of 1

	roditii bowii oonvorsions	0 01 0 1 01 1	
USJ		Davidson Academy	
Rushing	No. Gain Loss Net TD Lg Avg	Rushing No. Gain Loss Net TI	D Lg Avg
Haynes, Steele	7 67 0 67 1 22 9.6		4 38 9.0
Mayo, Myles	5 19 0 19 1 6 3.8		0 5 3.0
TEAM	1 0 5 -5 0 0 -5.0		0 3 3.0
Smith, Andrew	6 16 30 -14 0 16 -2.3	Vetetoe, Jared 9 28 45 -17	0 17 -1.9
Passing	C-A-I Yds TD Long Sack	Passing C-A-I Yds TD L	ong Sack
Smith, Andrew	15-22-1 204 2 61 2	Vetetoe, Jared 13-17-0 162 2	43 5
Receiving	No. Yards TD Long	Receiving No. Yards TD Lor	ng
Haynes, Steele	6 56 0 28		43
Tabor, Tyke	5 118 2 61		33
Seals, Raleigh	2 24 0 17		28
Coy, Andrew	1 5 0 5	Cruse, Hunter 1 12 0	12
Punting	No. Yds Avg Long In20 TB	Punting No. Yds Avg Long	
Pledger, Ben	4 152 38.0 48 2 0	Vetetoe, Jared 5 168 33.6 43	
		TEAM 1 0 0.0 0	0 0
Punt Returns	No. Yards TD Long	Punt Returns No. Yards TD Lor	
Tabor, Tyke	2 1 0 1	Rice, Kelvi 2 23 0	13
Verdung, Blaine	1 4 0 0		
Kick Returns	No. Yards TD Long	Kick Returns No. Yards TD Lor	<u>ng</u>
Haynes, Steele	2 27 0 27		
Barksdale, J.	1 0 0 0		
Tackles	UA-A Total Sacks TFL	Tackles UA-A Total Sacks	<u>TFL</u>
Antwine, Logan	7-2 8.0 0.0 2.0	Quinn, AJ 3-4 5.0 0.0	0.5
Jones, Josh	4-7 7.5 3.0 3.0	Ball, Kendyle 3-3 4.5 0.0	0.0
Haynes, Steele	4-6 7.0 0.0 2.0 5-2 6.0 0.0 0.0	Orr, Julius 4-0 4.0 0.0 Rice, Kelvi 3-1 3.5 0.5	0.0 0.5
Coy, Andrew	5-2 6.0 0.0 0.0	RICE, KEIVI 3-1 3.5 0.5	0.5
Qtr Time	Scoring Play		V-H
1st 10:09	USJ - Haynes, Steele 11 yd run (Pledge		7 - 0
2nd 10:10	DAVIDAC - Swinea, Griffin 5 yd run (La		7 - 6
06:52	USJ - Tabor, Tyke 33 yd pass from Smith, Andrew (Ple		14 - 6
03:44 02:44	USJ - Mayo, Myles 6 yd run (Pledger, Be DAVIDAC - Swinea, Griffin 38 yd run (S		21 - 6 21 - 12
00:06	DAVIDAC - Swiffed, Griffin 38 yd run (S DAVIDAC - Orr, Julius 28 yd pass from Vetetoe, Jared		21 - 12
3rd 06:36	DAVIDAC - Oil, Julius 28 yu pass Ilolii Veletoe, Jaleu DAVIDAC - Swinea, Griffin 8 yd run (Lai		21 - 19
05:14	USJ - Tabor, Tyke 61 yd pass from Smith, Andrew (Hay		29 - 26
03: 52	DAVIDAC - Rice, Kelvi 43 yd pass from Vetetoe, Jared		29 - 32
00:58	DAVIDAC - Swinea, Griffin 1 yd run (Lai		29 - 39
33.00	2 yaran (La		_, 0,

# Play-by-Play Summary (4th quarter) USJ vs Davidson Academy (Dec 3, 2020 at Cookeville, Tenn.)

1-10 Davidac 33 Start of 4th quarter, clock 12:00. 1-10 Davidac 33 Swinea, Griffin rush for 53 yards to the USJ14, 1ST DOWN DAVIDAC (Mayo, Myles;Coy,	R18
Andrew).	KIO
1-10 USJ 14 Vetetoe, Jared rush for loss of 6 yards to the USJ20 (Haynes, Steele).	
2-16 USJ 20 Vetetoe, Jared pass complete to Rice, Kelvi for 20 yards to the USJ0, 1ST DOWN DAVIDAC, TOUCHDOWN, clock 10:44.	P19
1-G USJ 03 Laird, Cole kick attempt good.	
Davidson Academy 46, USJ 29	
<i>3 plays, 67 yards, 1:16</i> Mathis, Roman kickoff 31 yards to the USJ29, out-of-bounds, USJ ball on USJ35.	
USJ drive start at 10:44.	
1-10 USJ 35 Mayo, Myles rush for 5 yards to the USJ40 (Ball, Kendyle; Cruse, Hunter).	
<ul> <li>2-5 USJ 40 Haynes, Steele rush for 1 yard to the USJ41 (Ball, Kendyle).</li> <li>3-4 USJ 41 Smith, Andrew rush for loss of 2 yards to the USJ39 (Ball, Kendyle).</li> </ul>	
4-6 USJ 39 Mayo, Myles rush for 5 yards to the USJ44 (Brockman, Jalen).	
4 plays, 9 yards, 2:00	
DAVIDSON ACADEMY drive start at 08:44.  1-10 USJ 44 Swinea, Griffin rush for 16 yards to the USJ28, 1ST DOWN DAVIDAC (Tabor, Tyke; Barnes,	R20
Parker).	K20
1-10 USJ 28 Vetetoe, Jared pass incomplete to Orr, Julius.	
2-10 USJ 28 Swinea, Griffin rush for 23 yards to the USJ5, 1ST DOWN DAVIDAC (Verdung, Blaine).	R21
<ul><li>1-G USJ 05 Vetetoe, Jared rush for 5 yards to the USJ0, TOUCHDOWN, clock 07:37.</li><li>1-G USJ 03 Laird, Cole kick attempt good.</li></ul>	
Davidson Academy 53, USJ 29	
4 plays, 44 yards, 1:07	
Mathis, Roman kickoff 34 yards to the USJ26, out-of-bounds, USJ ball on USJ35. USJ drive start at 07:37.	
1-10 USJ 35 Mayo, Myles rush for 5 yards to the USJ40 (Cruse, Hunter).	
2-5 USJ 40 Smith, Andrew pass incomplete to Tabor, Tyke.	
3-5 USJ 40 Smith, Andrew pass incomplete to Tabor, Tyke.	
4-5 USJ 40 Pledger, Ben punt 41 yards to the DAVIDAC19, Rice, Kelvi return 0 yards to the DAVIDAC19, fumble by Rice, Kelvi recovered by USJ Jones, Brooks at DAVIDAC19.	
3 plays, 5 yards, 0:49	
USJ drive start at 06:48.	
<ul><li>1-10 Davidac 19 Haynes, Steele rush for 5 yards to the DAVIDAC14 (Roberts, Knox; Brockman, Jalen).</li><li>2-5 Davidac 14 Haynes, Steele rush for loss of 5 yards to the DAVIDAC19, fumble forced by Cruse, Hunter,</li></ul>	
fumble by Haynes, Steele recovered by USJ TEAM at DAVIDAC22, out-of-bounds.	
3-13 Davidac 22 Smith, Andrew pass incomplete to Coy, Andrew.	
4-13 Davidac 22 Smith, Andrew sacked for loss of 3 yards to the DAVIDAC25 (Ball, Kendyle), PENALTY USJ	
illegal block declined. 4 plays, minus 6 yards, 0:49	
DAVIDSON ACADEMY drive start at 05:59.	
1-10 Davidac 25 Swinea, Griffin rush for 1 yard to the DAVIDAC26 (Haynes, Steele), PENALTY USJ illegal	X22
block (Phipps, Sawyer) 15 yards to the DAVIDAC41, 1ST DOWN DAVIDAC. 1-10 Davidac 41 1st and 10.	
1-10 Davidac 41 Timeout USJ, clock 05:55.	
1-10 Davidac 41 Swinea, Griffin rush for 1 yard to the DAVIDAC42 (Antwine, Logan; Williams, Gabe).	
2-9 Davidac 42 PENALTY DAVIDAC false start (Swinea, Griffin) 5 yards to the DAVIDAC37.	Vaa
2-14 Davidac 37 PENALTY USJ unsportsmanlike conduct 16 yards to the USJ47, 1ST DOWN DAVIDAC. 1-10 USJ 47 Laird, Cole rush for loss of 1 yard to the USJ48 (Antwine, Logan), PENALTY DAVIDAC	X23
holding (Mathews, Lance) 11 yards to the DAVIDAC42, NO PLAY.	
1-21 Davidac 42 Vetetoe, Jared rush for 5 yards to the DAVIDAC47, out-of-bounds.	
<ul><li>2-16 Davidac 47 Laird, Cole rush for no gain to the DAVIDAC47 (Jones, Josh).</li><li>3-16 Davidac 47 Laird, Cole rush for loss of 4 yards to the DAVIDAC43 (Haynes, Steele).</li></ul>	
4-20 Davidac 47 Early, cole rush for loss of 4 yards to the USJ42.	
4-5 USJ 42 PENALTY DAVIDAC false start 5 yards to the USJ47.	
4-10 USJ 47 TEAM rush for loss of 8 yards to the DAVIDAC45, fumble by TEAM recovered by DAVIDAC	
Phillips, Chris at DAVIDAC44, Phillips, Chris for no gain to the DAVIDAC44 (Phipps, Sawyer).	
6 plays, 19 yards, 3:49	
USJ drive start at 02:10.	
<ul><li>1-10 Davidac 44 Smith, Andrew pass incomplete to Haynes, Steele.</li><li>2-10 Davidac 44 Smith, Andrew pass incomplete to Seals, Raleigh, PENALTY DAVIDAC holding (Mathews, Lance)</li></ul>	X12
10 yards to the DAVIDAC34, 1ST DOWN USJ, NO PLAY.	Λ1Z
1-10 Davidac 34 Smith, Andrew pass incomplete to Haynes, Steele (Moss, Jaxson).	
2-10 Davidac 34 Smith, Andrew pass incomplete to Seals, Raleigh.	D40
3-10 Davidac 34 Smith, Andrew rush for 12 yards to the DAVIDAC22, 1ST DOWN USJ, out-of-bounds (Mathews, Lance).	R13
1-10 Davidac 22 Smith, Andrew pass incomplete to Seals, Raleigh, QB hurry by Moss, Jaxson.	

## Play-by-Play Summary (4th quarter) USJ vs Davidson Academy (Dec 3, 2020 at Cookeville, Tenn.)

2-10 Davidac 22 Smith, Andrew pass complete to Tabor, Tyke for 22 yards to the DAVIDACO, 1ST DOWN USJ, TOUCHDOWN, clock 01:30.

P14

1-G Davidac 03 Morris, Drew pass attempt failed.

#### Davidson Academy 53, USJ 35

6 plays, 44 yards, 0:41

Pledger, Ben kickoff 32 yards to the DAVIDAC28, Orr, Julius return 1 yards to the DAVIDAC29.

DAVIDSON ACADEMY drive start at 01:29.

1-10 Davidac 29 TEAM rush for loss of 2 yards to the DAVIDAC27.

2-12 Davidac 27 TEAM rush for loss of 2 yards to the DAVIDAC25.

End of game, clock 00:00.

2 plays, minus 4 yards, 1:29

#### FINAL SCORE: Davidson Academy 53, USJ 35

		Time		1st D	owns	5	Convers	sions			
Quarter Summary	Score	Poss	R	Р	Χ	Т	3rd	4th	Rushing	Passing	Penalties
USJ Davidson Academy	•	04:19 07:41	•	•	•	_	1-4 0-1	0-2 0-1	9-20 13-81	1-8-0-22 1-2-0-20	3-46 4-31

## Quickie Statistics (4th quarter) USJ vs Davidson Academy (Dec 3, 2020 at Cookeville, Tenn.)

	USJ	DAVIDAC
Score	35	53
FIRST DOWNS	14	23
RUSHES-YARDS (NET)	28-87	46-263
PASSING YDS (NET)	226	182
Passes Att-Comp-Int	30-16-1	19-14-0
TOTAL OFFENSE PLAYS-YARDS	58-313	65-445
Fumble Returns-Yards	0-0	1-16
Punt Returns-Yards	3-5	3-23
Kickoff Returns-Yards	4-32	1-1
Interception Returns-Yards	0-0	1-10
Punts (Number-Avg)	5-38.6	6-28.0
Fumbles-Lost	5-3	2-1
Penalties-Yards	9-76	9-51
Possession Time	20:02	25:31
Third-Down Conversions	4 of 12	3 of 11
Fourth-Down Conversions	0 of 2	1 of 2

USJ		Davidson Academy
		Davidson Academy
Rushing	No. Gain Loss Net TD Lg Avg 10 73 8 65 1 22 6.5	Rushing No. Gain Loss Net TD Lg Avg Swinea, Griffin 26 288 4 284 4 53 10.9
Haynes, Steele Mayo, Myles	10 73 8 65 1 22 6.5 8 34 0 34 1 6 4.2	Swinea, Griffin 26 288 4 284 4 53 10.9 Quinn, AJ 2 6 0 6 0 5 3.0
TEAM	1 0 5 -5 0 0 -5.0	Orr, Julius 1 3 0 3 0 3 3.0
Smith, Andrew	9 28 35 -7 0 16 -0.8	Laird, Cole 2 0 4 -4 0 0 -2.0
Jillitii, Alidiew	7 20 33 -7 0 10 -0.0	Laird, Cole 2 0 4 -4 0 0 -2.0
Passing	C-A-I Yds TD Long Sack	Passing C-A-I Yds TD Long Sack
Smith, Andrew	16-30-1 226 3 61 3	Vetetoe, Jared         14-19-0         182         3         43         5
Receiving	No. Yards TD Long	Receiving No. Yards TD Long
Tabor, Tyke	6 140 3 61	Rice, Kelvi 6 94 2 43
Haynes, Steele	6 56 0 28	Quinn, AJ 4 47 0 33
Seals, Raleigh	2 24 0 17	Orr, Julius 1 28 1 28
Coy, Andrew	1 5 0 5	Cruse, Hunter 1 12 0 12
Punting	No. Yds Avg Long In20 TB	Punting No. Yds Avg Long In20 TB
Pledger, Ben	5 193 38.6 48 3 0	Vetetoe, Jared 5 168 33.6 43 1 0
		TEAM 1 0 0.0 0 0 0
Dunt Deturne	No Vordo ID Long	Dunt Deturne No Verde TD Leng
Punt Returns Tabor, Tyke	No. Yards TD Long 2 1 0 1	Punt Returns No. Yards TD Long Rice, Kelvi 3 23 0 13
Verdung, Blaine	1 4 0 0	Rice, Neivi 3 23 0 13
verdurig, Diame	1 4 0 0	
Kick Returns	No. Yards TD Long	Kick Returns No. Yards TD Long
Haynes, Steele	2 27 0 27	Orr, Julius 1 1 0 1
Pettigrew, B.	1 5 0 5	
Tackles	UA-A Total Sacks TFL	Tackles UA-A Total Sacks TFL
Haynes, Steele	7-6 10.0 0.0 4.0	Ball, Kendyle 6-4 8.0 1.0 2.0
Antwine, Logan	7-3 8.5 0.0 2.0	Quinn, AJ 3-4 5.0 0.0 0.5
Otr Time	Scoring Play	V-H
1st 10:09	USJ - Haynes, Steele 11 yd run (Pledge	
2nd 10:10	DAVIDAC - Swinea, Griffin 5 yd run (Lai	
06:52	USJ - Tabor, Tyke 33 yd pass from Smith, Andrew (Ple	
03:44	USJ - Mayo, Myles 6 yd run (Pledger, Be	
02:44	DAVIDAC - Swinea, Griffin 38 yd run (S	
00:06	DAVIDAC - Orr, Julius 28 yd pass from Vetetoe, Jared	
3rd 06:36	DAVIDAC - Swinea, Griffin 8 yd run (Lai	
05:14	USJ - Tabor, Tyke 61 yd pass from Smith, Andrew (Hay	
03:52	DAVIDAC - Rice, Kelvi 43 yd pass from Vetetoe, Jared	
00:58	DAVIDAC - Swinea, Griffin 1 yd run (Lai	rd, Cole kick), 5-29 1:38 29 - 39
4th 10:44	DAVIDAC - Rice, Kelvi 20 yd pass from Vetetoe, Jared	
07:37	DAVIDAC - Vetetoe, Jared 5 yd run (Lai	
01:30	USJ - Tabor, Tyke 22 yd pass from Smith, Andrew (Mor	ris, Drew pass failed), 6-44 0:41 35 - 53

## Quickie Statistics (Final) USJ vs Davidson Academy (Dec 3, 2020 at Cookeville, Tenn.)

USJ

35

**DAVIDAC** 

53

ТВ

0 0

30016	33	55				
FIRST DOWNS	14	23				
RUSHES-YARDS (NET)	28-87	46-263				
PASSING YDS (NET)	226	182				
Passes Att-Comp-Int	30-16-1	19-14-0				
TOTAL OFFENSE PLAYS-YAR	DS 58-313	65-445				
Fumble Returns-Yards	0-0	1-16				
Punt Returns-Yards	3-5	3-23				
Kickoff Returns-Yards	4-32	1-1				
Interception Returns-Yards	0-0	1-10				
Punts (Number-Avg)	5-38.6	6-28.0				
Fumbles-Lost	5-3	2-1				
Penalties-Yards	9-76	9-51				
Possession Time	21:23	25:19				
Third-Down Conversions	4 of 12	3 of 11				
Fourth-Down Conversions	0 of 2	1 of 2				
Red-Zone Scores-Chances	2-3	5-5				
	Davidson Acad	demy				
No. Gain Loss Net TD Lg Avg	Rushing	No. Gain l	oss Net	TD I	_g A	Va
10 73 8 65 1 22 6.5	Swinea, Griffin	26 288	4 284		53 10	
8 34 0 34 1 6 4.2	Quinn, AJ	2 6	0 6			3.0
1 0 5 -5 0 0 -5.0	Orr, Julius	1 3	0 3			3.0
9 28 35 -7 0 16 -0.8	Laird, Cole	2 0	4 -4		0 -2	
C-A-I Yds TD Long Sack	Passing	C-A-I	Yds TI	) Long	g Sa	<u>ick</u>
16-30-1 226 3 61 3	Vetetoe, Jared	14-19-0	182	3 43	3	5
N V I TO I	D ' '	NI N				
No. Yards TD Long	Receiving	No. Yar		Long		
6 140 3 61	Rice, Kelvi	-	94 2 47 0	43		
6 56 0 28 2 24 0 17	Quinn, AJ	•		33		
2 24 0 17 1 5 0 5	Orr, Julius Cruse, Hunter		28 1 12 0	28 12		
1 5 0 5	Cruse, numer	ı	12 0	12		
No. Yds Avg Long In20 TB	Punting	No. Yds	Avg Lo	na Ir	120	ТВ
5 193 38.6 48 3 0	Vetetoe, Jared	5 168	33.6	43	1	0
0 1,70 00.0 10 0	TEAM	1 0		0	0	0
		· ·		-	-	
No. Yards TD Long	Punt Returns	No. Yard	ds TD	Long		
2 1 0 1	Rice, Kelvi	3 2	23 0	13		
1 / 0 0						

Punt Returns	No.	Yards	TD	Long
Tabor, Tyke	2	1	0	1
Verdung, Blaine	1	4	0	0
9				
Kick Returns	No.	Yards	TD	Long
Haynes, Steele	2	27	0	27
Pettigrew, B.	1	5	0	5

Total

10.0

8.5

Sacks

0.0

0.0

TFL

4.0

2.0

UA-A

7-6

7-3

USJ

TEAM

**Passing** Smith, Andrew

Receiving

Punting

Tackles

Haynes, Steele

Antwine, Logan

Pledger, Ben

Tabor, Tyke Haynes, Steele Seals, Raleigh Coy, Andrew

Rushing Haynes, Steele

Smith, Andrew

Mayo, Myles

Score

Kick Returns	No.	Yards	TD	Long
Orr, Julius	1	1	0	1

UA-A

6-4

3-4

Total

8.0

5.0

Sacks

1.0

0.0

TFL

2.0

0.5

Qtr	Time	Scoring Play	V-H
1st	10:09	USJ - Haynes, Steele 11 yd run (Pledger, Ben kick), 5-73 1:51	7 - 0
2nd	10:10	DAVIDAC - Swinea, Griffin 5 yd run (Laird, Cole kick blockd), 2-10 0:36	7 - 6
	06:52	USJ - Tabor, Tyke 33 yd pass from Smith, Andrew (Pledger, Ben kick), 6-56 3:17	14 - 6
	03:44	USJ - Mayo, Myles 6 yd run (Pledger, Ben kick), 3-36 0:45	21 - 6
	02:44	DAVIDAC - Swinea, Griffin 38 yd run (Swinea, Griffin pass failed), 4-80 1:00	21 - 12
	00:06	DAVIDAC - Orr, Julius 28 yd pass from Vetetoe, Jared (Laird, Cole kick), 6-47 1:15	21 - 19
3rd	06:36	DAVIDAC - Swinea, Griffin 8 yd run (Laird, Cole kick), 8-68 2:57	21 - 26
	05:14	USJ - Tabor, Tyke 61 yd pass from Smith, Andrew (Haynes, Steele rush), 3-56 1:13	29 - 26
	03:52	DAVIDAC - Rice, Kelvi 43 yd pass from Vetetoe, Jared (Laird, Cole kick blockd), 4-80 1:22	29 - 32
	00:58	DAVIDAC - Swinea, Griffin 1 yd run (Laird, Cole kick), 5-29 1:38	29 - 39
4th	10:44	DAVIDAC - Rice, Kelvi 20 yd pass from Vetetoe, Jared (Laird, Cole kick), 3-67 1:16	29 - 46
	07:37	DAVIDAC - Vetetoe, Jared 5 yd run (Laird, Cole kick), 4-44 1:07	29 - 53
	01:30	USJ - Tabor, Tyke 22 yd pass from Smith, Andrew (Morris, Drew pass failed), 6-44 0:40	35 - 53

Tackles

Quinn, AJ

Ball, Kendyle

November 8 - December 5, 2019





#### Notes:

All times are local time. In the semifinal round the higher seeded team in each bracket shall host. If the two teams are the same seed, in odd-numbered years the top team in each bracket shall be the host team.

## Scoring Summary (Final) USJ vs Davidson Academy (Dec. 5, 2019 at Cookeville, Tenn.)

USJ (10-4) vs. Davidson Academy (11-2)

Date: Dec. 5, 2019 • Site: Cookeville, Tenn. • Stadium: Tucker Stadium

Attendance:

Score by Quarters	1	2	3	4	Total
USJ	6	15	0	0	21
Davidson Academy	7	6	6	12	31

Otr Time	Scoring Play	V-H
1st 11:44	DAVIDAC - Swinea, Griffin 64 yd run (Sweeten, Kyle kick), 1-64 0:16	0 - 7
01:34	USJ - Craig, Carter 41 yd pass from Smith, Cody (Pledger, Ben kick blockd), 8-56 3:47	6 - 7
2nd 05:00	USJ - Carlock, Wesley 50 yd pass from Smith, Cody (Haynes, Steele pass from Pledger, Ben), 6-95 1:17	14 - 7
03:39	DAVIDAC - Swinea, Griffin 36 yd run (Sweeten, Kyle kick blockd), 4-84 1:21	14 - 13
01:58	USJ - Haynes, Steele 1 yd run (Pledger, Ben kick), 2-1 0:41	21 - 13
3rd 05:39	DAVIDAC - Swinea, Griffin 8 yd run (Rawls, Bryce pass intcpt), 8-39 3:48	21 - 19
4th 11:56	DAVIDAC - Rawls, Bryce 5 yd run (Sweeten, Kyle kick failed), 7-80 2:47	21 - 25
03:02	DAVIDAC - Swinea, Griffin 3 yd run (Rawls, Bryce rush failed), 4-93 2:05	21 - 31

Kickoff time: 11:00 AM • End of Game: 1:49 PM • Total elapsed time: 2:49

Officials: Referee: Shane Wortman; Umpire: Alton Coleman; Linesman: Rick Hammond;

Line judge: William Jelks; Back judge: Ricky Wade; Field judge: Jessie Ashley;

Side judge: Monte Belew;

Temperature: 52 deg. • Wind: S 5 mph • Weather: sunny, cool

Game MVP: Davidson Academy's Griffin Swinea

# Team Statistics (Final) USJ vs Davidson Academy (Dec. 5, 2019 at Cookeville, Tenn.)

	USJ	DAVI DAC
FIRST DOWNS	12	18
Rushing	3	11
Passing	9	5
Penalty	0	2
NET YARDS RUSHING	28	330
Rushing Attempts	24	47
Average Per Rush	1.2	7.0
Rushing Touchdowns	1	5
Yards Gained Rushing	55	377
Yards Lost Rushing	27	47
NET YARDS PASSING	242	107
Completions-Attempts-Int	16-27-0	7-9-0
Average Per Attempt	9.0	11.9
Average Per Completion	15.1	15.3
Passing Touchdowns	2	0
TOTAL OFFENSE YARDS	270	437
Total offense plays	51	56
Average Gain Per Play	5.3	7.8
Fumbles: Number-Lost	2-2	4-3
Penalties: Number-Yards	9-90	9-49
PUNTS-YARDS	3-84	2-81
Average Yards Per Punt	28.0	40.5
Net Yards Per Punt	28.0	39.0
Inside 20	1	1
50+ Yards	0	0
Touchbacks	0	0
Fair catch	1	0
KICKOFFS-YARDS	4-178	6-156
Average Yards Per Kickoff	44.5	26.0
Net Yards Per Kickoff	31.8	14.8
Touchbacks	1	0
Fair Catch Yards	0	0
Punt returns: Number-Yards-TD	1-3-0	1-0-0
Average Per Return	3.0	0.0
Kickoff returns: Number-Yds-TD	6-67-0	3-31-0
Average Per Return	11.2	10.3
Interceptions: Number-Yds-TD	0-0-0	0-0-0
Fumble Returns: Number-Yds-TD	2-29-0	0-0-0
Miscellaneous Yards	0	0
Possession Time	21:28	26:32
1st Quarter	6: 21	5:39
2nd Quarter	2:45	9:15
3rd Quarter	5:29	6:31
4th Quarter	6:53	5:07
Third-Down Conversions	4 of 11	5 of 10
Fourth-Down Conversions	1 of 3	2 of 2
Red-Zone Scores-Chances	1-3	3-4
Touchdowns	1-3	3-4
Field goals	0-3	0-4
Sacks By: Number-Yards	1-1	3-17
PAT Kicks	1-2	1-3
Field Goals	0-1	0-0
Points off turnovers	7	0

## Individual Statistics (Final) USJ vs Davidson Academy (Dec. 5, 2019 at Cookeville, Tenn.)

#### USJ

#### Davidson Academy

Rushing Wallace, Tyler Willis, Caleb Haynes, Steele Carlock, Wesley Smith, Cody Totals	No. Gain Loss         Net         TD         Lg         Avg           12         34         4         30         0         10         2.5           6         18         1         17         0         9         2.8           1         1         0         1         1         1         1.0           2         2         9         -7         0         2         -3.5           3         0         13         -13         0         0         -4.3           24         55         27         28         1         10         1.2	Rushing Swinea, Griffin Rawls, Bryce Rice, Jaiden McAdoo, Jaidyn Orr, Julius TEAM Totals	No. Gain Loss         Net         TD         Lg         Avg           24         296         11         285         4         69         11.9           13         78         1         77         1         16         5.9           2         0         1         -1         0         0         -0.5           1         0         2         -2         0         0         -2.0           3         3         10         -7         0         3         -2.3           4         0         22         -22         0         0         -5.5           47         377         47         330         5         69         7.0
<u>Passing</u> Smith, Cody	C-A-I Yds TD Long Sack 15-26-0 247 2 50 3	<u>Passing</u> <u>Rawls, Bryce</u>	C-A-I         Yds         TD         Long         Sack           7-9-0         107         0         35         1
Smith, Andrew Totals	1-1-0 -5 0 0 0 16-27-0 242 2 50 3	Totals	7-9-0 107 0 35 1
Receiving Carlock, Wesley	No. Yards TD Long 8 156 1 50	Receiving Quinn, Aj	No. Yards TD Long 3 42 0 20
Craig, Carter	4 74 1 41 2 9 0 5	Swinea, Griffin	2 21 0 13 1 35 0 35
McGrath, Joseph Long, Brendan	1 8 0 8	Russell, Canaan Oliphant, P.	1 9 0 9
Wallace, Tyler	<u>1 -5 0 0</u> 16 242 2 50	Totals	7 107 0 35
Totals	16 242 2 50		
Punting	No. Yds Avg Long In20 TB	Punting	No. Yds Avg Long In20 TB
<u>Pledger, Ben</u> Totals	3 84 28.0 30 1 0 3 84 28.0 30 1 0	Rawls, Bryce Totals	2 81 40.5 45 1 0 2 81 40.5 45 1 0
Totals	Punt Kickoff Intercept	Totals	Punt Kickoff Intercept
Returns	No Yds Lg No Yds Lg No Yds Lg		No Yds Lg No Yds Lg No Yds Lg
Carlock, Wesley McGrath, Joseph	1 3 3 0 0 0 0 0 0 0 0 0 2 4 4 0 0 0	Rice, Kelvi Rice, Jaiden	1 0 0 1 14 14 0 0 0 0 0 0 2 17 12 0 0 0
Morris, Drew	0 0 0 1 0 0 0 0 0	Totals	1 0 0 3 31 14 0 0 0
Phipps, Sawyer	0 0 0 1 0 0 0 0 0 0 0 0 0 0 0 0 0 0 0 0		
Tabor, Tyke <u>Haynes, Steele</u>	0 0 0 1 23 23 0 0 0 0 0 0 1 40 40 0 0 0		
Totals	1 3 3 6 67 40 0 0 0		
Field goals	Qtr Time Dist Result	Field goals	Qtr Time Dist Result
Pledger, Ben	3rd 02:43 23 yards Missed	<u> </u>	
Kickoffs	No. Yards Avg TB OB	Kickoffs	No. Yards Avg TB OB
Pledger, Ben	4 178 44.5 1 0	Rice, Kelvi	1 13 13.0 0 0
-		Laird, Cole	5 143 28.6 0 0
All-purpose	Run Rcv KR PR IR Total	All-purpose	Run Rcv KR PR IR Total
Carlock, Wesley	-7 156 0 3 0 152	Swinea, Griffin	285 21 0 0 0 306
Craig, Carter	0 74 0 0 0 74 1 0 40 0 0 41	Rawls, Bryce	77 0 0 0 0 77 0 42 0 0 0 42
Haynes, Steele Wallace, Tyler	30 -5 0 0 0 25	Quinn, Aj Russell, Canaan	0 35 0 0 0 35

FUMBLES: USJ-Morris, Drew 1-1; Smith, Cody 1-1. Davidson Academy-Swinea, Griffin 1-1; Rawls, Bryce 1-1; TEAM 1-0; Rice, Kelvi 1-1.

### Defensive Statistics (Final) USJ vs Davidson Academy (Dec. 5, 2019 at Cookeville, Tenn.)

# USJ	Solo	Ast	Total	Sacks-Yds	TFL-Yds	FF	FR-Yds	Int-Yds	BrUp	Blks	QBH
41 Wallace, Tyler	8	3	9.5	-	2.0-5	1	-	-	-	1	_
64 Verdung, Blaine	6	1	6.5	1.0-1	2.0-2	-	-	-	-	-	1
24 Craig, Carter	5	3	6.5	-	-	-	-	-	-	-	-
4 Willis, Caleb	4	1	4.5	-	-	-	-	-	-	-	-
8 Carlock, Wesley	4	Ο	4.0	-	-	-	1-15	-	-	-	-
5 Long, Brendan	2	4	4.0	-	1.0-2	-	-	-	-	-	-
22 McGrath, Joseph	3	Ο	3.0	-	-	-	-	-	-	-	-
1 Tabor, Tyke	2	2	3.0	-	-	-	-	-	-	-	-
50 Jones, Josh	1	4	3.0	-	0.5-0	-	-	-	-	-	-
25 Haynes, Steele	1	2	2.0	-	1.5-8	-	1-14	-	-	-	-
79 Seals, Raleigh	1	Ο	1.0	-	1.0-2	-	-	-	-	-	1
16 Barnes, Parker	0	0	0.0	-	-	-	1-0	-	-	-	-
Totals	37	20	47.0	1.0-1	8.0-19	1	3-29	0-0	0	1	2
# Davidson Academy	Solo			Sacks-Yds	TFL-Yds	FF	FR-Yds	Int-Yds	BrUp	Blks	QBH
33 Rawls, Bryce	6	3	7.5	1.0-5	2.5-11	-	1-0	-	-	-	-
44 Russell, Canaan	4	5	6.5	-	-	-	-	-	-	-	-
32 Ball, Kendyle	5	2	6.0	1.0-7	2.0-9	-	-	-	-	-	2
34 Quinn, Aj	4	2	5.0	1.0-5	2.5-7	1	-	-	-	-	3
17 Rice, Jaiden	4	0	4.0	-	2.0-14	-	-	-	2	1	-
15 Oliphant, P.	2	1	2.5	-	-	-	-	-	1	-	-
52 Litton, Eli	2	0	2.0	-	-	-	-	-	-	-	-
6 Rice, Kelvi	1	1	1.5	-	-	-	-	-	-	-	-
57 Brockman, Jalen	1	1	1.5	-	-	-	-	-	-	-	-
10 Orr, Julius	1	1	1.5	-	-	-	1-0	-	-	-	-
64 Pillow, Chris	0	3	1.5	-	-	-	-	-	-	-	-
26 Laird, Cole	1	0	1.0	-	-	-	-	-	-	-	-
1 Swinea, Griffin	1	Ο	1.0	-	-	-	-	-	1	-	-
2 Smithson, W.	0	1	0.5	-	-	-	-	-	-	-	-
Totals	32	20	42.0	3.0-17	9.0-41	1	2-0	0-0	4	1	5

## Participation Report (Final) USJ vs Davidson Academy (Dec. 5, 2019 at Cookeville, Tenn.)

USJ: 1-Tabor, Tyke, 4-Willis, Caleb, 5-Long, Brendan, 8-Carlock, Wesley, 12-Smith, Cody, 14-Smith, Andrew, 16-Barnes, Parker, 17-Phipps, Sawyer, 19-Morris, Drew, 22-McGrath, Joseph, 24-Craig, Carter, 25-Haynes, Steele, 27-Pledger, Ben, 41-Wallace, Tyler, 44-Rabun, Maddox, 50-Jones, Josh, 52-New, Jack, 64-Verdung, Blaine, 79-Seals, Raleigh.

Davidson Academy: 1-Swinea, Griffin, 2-Smithson, W., 6-Rice, Kelvi, 8-McAdoo, Jaidyn, 10-Orr, Julius, 14-Sweeten, Kyle, 15-Oliphant, P., 17-Rice, Jaiden, 26-Laird, Cole, 32-Ball, Kendyle, 33-Rawls, Bryce, 34-Quinn, Aj, 44-Russell, Canaan, 52-Litton, Eli, 57-Brockman, Jalen, 64-Pillow, Chris.

## Drive Chart (By Team) (Final) USJ vs Davidson Academy (Dec. 5, 2019 at Cookeville, Tenn.)

			Drive Started			Driv	e Ended	Consumed	
Team	Qtr	Spot	Time	Obtained	Spot	Time	How lost	PI - Yds	TOP
USJ	1st	U30	11:44	Kickoff	D45	09:10	Punt	6 - 25	2:34
USJ		U44	05:21	Punt	D00	01:34	*TOUCHDOWN	8 - 56	3:47
USJ	2nd	U05	06:17	Punt	D00	05:00	*TOUCHDOWN	6 - 95	1:17
USJ		D25	03:39	Kickoff	D24	02:52	Downs	4 - 1	0:47
USJ		D01	02:39	Fumble	D00	01:58	*TOUCHDOWN	2 - 1	0:41 .
USJ	3rd	U26	12:00	Kickoff	U15	09:27	Punt	3 - (11)	2:33
USJ		U47	05:39	Kickoff	D06	02:43	Missed FG	7 - 47	2:56.
USJ	4th	U21	11:56	Kickoff	U12	09:55	Punt	3 - (9)	2:01
USJ		U42	09:55	Fumble	D07	05:07	Downs	12 - 51	4:48 .
USJ		U32	03:02	Kickoff	U32	03:02	Fumble	0 - 0	0:00
USJ		U44	02:03	Fumble	U43	01:59	Fumble	1 - (1)	0:04

	1st	2nd	3rd	4th	1st	2nd	
USJ	Qtr	Qtr	Qtr	Qtr	Half	Half	Total
Time of possession	06:21	02:45	05:29	06:53	09:06	12:22	21:28
3rd down conversions	3-4	0-1	1-3	0-3	3-5	1-6	4-11
Average field position	U37	D41	U36	U35	U50	U36	U43
4th down conversions	0-0	0-1	0-0	1-2	0-1	1-2	1-3

			Drive S	tarted		Drive Ended			Consumed		
Team	Qtr	Spot	Time	Obtained	Spot	Time	How lost	PI - Yds	TOP		
DAVIDA	1st	D36	12:00	Kickoff	U00	11:44	*TOUCHDOWN	1 - 64	0:16		
DAVIDA		D15	09:10	Punt	D23	05:21	Punt	6 - 8	3:49		
DAVIDA		D20	01:34	Kickoff	D50	06:17	Punt	11 - 30	7:17		
DAVIDA	2nd	D16	05:00	Kickoff	U00	03:39	*TOUCHDOWN	4 - 84	1:21		
DAVIDA		D24	02:52	Downs	D16	02:39	Fumble	1 - (8)	0:13		
DAVIDA		D41	01:58	Kickoff	U13	00:00	End of half	9 - 46	1:58.		
DAVIDA	3rd	U39	09:27	Punt	U00	05:39	*TOUCHDOWN	8 - 39	3:48.		
DAVIDA		D20	02:43	Missed FG	U00	11:56	*TOUCHDOWN	7 - 80	2:47.		
DAVIDA	4th	U42	00:00	Punt	U42	09:55	Fumble	0 - 0	0:00		
DAVIDA		D07	05:07	Downs	U00	03:02	*TOUCHDOWN	4 - 93	2:05.		
DAVIDA		U32	03:02	Fumble	U30	02:03	Fumble	2 - 2	0:59		
DAVIDA		U43	01:59	Fumble	D42	00:00	End of half	3 - (15)	1:59		

	1st	2nd	3rd	4th	1st	2nd	
Davidson Academy	Qtr	Qtr	Qtr	Qtr	Half	Half	Total
Time of possession	05:39	09:15	06:31	05:07	14:54	11:38	26:32
3rd down conversions	1-2	2-4	1-2	1-2	3-6	2-4	5-10
Average field position	D23	D27	D40	D44	D25	D42	D33
4th down conversions	0-0	1-1	1-1	0-0	1-1	1-1	2-2

## Drive Chart (By Quarter) (Final) USJ vs Davidson Academy (Dec. 5, 2019 at Cookeville, Tenn.)

		Drive Started				Drive	Consum	ied	
Team	Qtr	Spot	Time	Obtained	Spot	Time	How lost	PI - Yds	TOP
DAVIDA	1st	D36	12:00	Kickoff	U00	11:44	*TOUCHDOWN	1 - 64	0:16
USJ		U30	11:44	Kickoff	D45	09:10	Punt	6 - 25	2:34
DAVIDA		D15	09:10	Punt	D23	05:21	Punt	6 - 8	3:49
USJ		U44	05:21	Punt	D00	01:34	*TOUCHDOWN	8 - 56	3:47
DAVIDA		D20	01:34	Kickoff	D50	06:17	Punt	11 - 30	7:17
USJ	2nd	U05	06:17	Punt	D00	05:00	*TOUCHDOWN	6 - 95	1:17
DAVIDA		D16	05:00	Kickoff	U00	03:39	*TOUCHDOWN	4 - 84	1:21
USJ		D25	03:39	Kickoff	D24	02:52	Downs	4 - 1	0:47
DAVIDA		D24	02:52	Downs	D16	02:39	Fumble	1 - (8)	0:13
USJ		D01	02:39	Fumble	D00	01:58	*TOUCHDOWN	2 - 1	0:41 .
DAVIDA		D41	01:58	Kickoff	U13	00:00	End of half	9 - 46	1:58 .
USJ	3rd	U26	12:00	Kickoff	U15	09:27	Punt	3 - (11)	2:33
DAVIDA		U39	09:27	Punt	U00	05:39	*TOUCHDOWN	8 - 39	3:48 .
USJ		U47	05:39	Kickoff	D06	02:43	Missed FG	7 - 47	2:56.
DAVIDA		D20	02:43	Missed FG	U00	11:56	*TOUCHDOWN	7 - 80	2:47 .
USJ	4th	U21	11:56	Kickoff	U12	09:55	Punt	3 - (9)	2:01
DAVIDA		U42	00:00	Punt	U42	09:55	Fumble	0 - 0	0:00
USJ		U42	09:55	Fumble	D07	05:07	Downs	12 - 51	4:48.
DAVIDA		D07	05:07	Downs	U00	03:02	*TOUCHDOWN	4 - 93	2:05 .
USJ		U32	03:02	Kickoff	U32	03:02	Fumble	0 - 0	0:00
DAVIDA		U32	03:02	Fumble	U30	02:03	Fumble	2 - 2	0:59
USJ		U44	02:03	Fumble	U43	01:59	Fumble	1 - (1)	0:04
DAVIDA		U43	01:59	Fumble	D42	00:00	End of half	3 - (15)	1:59

## Play-by-Play Summary (1st quarter) USJ vs Davidson Academy (Dec. 5, 2019 at Cookeville, Tenn.)

DCA captains: Quinn, Rawls, Castle, Pillow USJ captains: Taylor, Verdung, Carlock, Smith USJ wins toss and defers, will defend south end zone 1-10 USJ 40 USJ ball on USJ40. Pledger, Ben kickoff 29 yards to the DAVIDAC31, Rice, Jaiden return 5 yards to the DAVIDAC36 (Wallace, Tyler). 1-10 Davidac 36 Swinea, Griffin rush for 64 yards to the USJO, 1ST DOWN DAVIDAC, TOUCHDOWN, clock 11:44. R1 1-G USJ 03 Sweeten, Kyle kick attempt good. Davidson Academy 7, USJ 0 1 play, 64 yards, 0:16 Laird, Cole kickoff 30 yards to the USJ30, McGrath, Joseph return 0 yards to the USJ30. USJ drive start at 11:44. 1-10 USJ 30 PENALTY DAVIDAC offside (Orr, Julius) 5 yards to the USJ35. 1-5 USJ 35 Smith, Cody pass complete to Carlock, Wesley for loss of 5 yards to the USJ30 (Rice, Jaiden) 2-10 USJ 30 Willis, Caleb rush for 1 yard to the USJ31 (Ball, Kendyle; Pillow, Chris). 3-9 USJ 31 Smith, Cody pass complete to Craig, Carter for 19 yards to the 50 yardline, 1ST DOWN USJ Р1 1-10 USJ 50 Wallace, Tyler rush for 5 yards to the DAVIDAC45 (Ball, Kendyle; Russell, Canaan). Smith, Cody pass incomplete to McGrath, Joseph, QB hurry by Quinn, Aj. 2-5 Davidac 45 Davidac 45 Smith, Cody pass incomplete to Craig, Carter. 3-5 4-5 Davidac 45 Pledger, Ben punt 30 yards to the DAVIDAC15, fair catch by Rice, Kelvi, PENALTY USJ holding declined. 6 plays, 25 yards, 2:34 DAVIDSON ACADEMY drive start at 09:10. 1-10 Davidac 15 Swinea, Griffin rush for loss of 2 yards to the DAVIDAC13 (Seals, Raleigh). 2-12 Davidac 13 Swinea, Griffin rush for 4 yards to the DAVIDAC17 (Craig, Carter) Rawls, Bryce pass complete to Quinn, Aj for 13 yards to the DAVIDAC30, 1ST DOWN DAVIDAC P2 3-8 Davidac 17 (Willis, Caleb). 1-10 Davidac 30 Rice, Jaiden rush for loss of 1 yard to the DAVIDAC29 (Wallace, Tyler; Jones, Josh). 2-11 Davidac 29 Orr, Julius rush for loss of 6 yards to the DAVIDAC23 (Haynes, Steele). 3-17 Davidac 23 Rawls, Bryce rush for no gain to the DAVIDAC23 (Wallace, Tyler). 4-17 Davidac 23 Rawls, Bryce punt 36 yards to the USJ41, Carlock, Wesley return 3 yards to the USJ44 (Oliphant, P.). 6 plays, 8 yards, 3:49 USJ drive start at 05:21. 1-10 USJ 44 Willis, Caleb rush for 9 yards to the DAVIDAC47 (Rawls, Bryce). 2-1 Davidac 47 Willis, Caleb rush for 1 yard to the DAVIDAC46, 1ST DOWN USJ (Russell, Canaan). R2 1-10 Davidac 46 Smith, Cody pass complete to Long, Brendan for 8 yards to the DAVIDAC38 (Rice, Jaiden),

- QB hurry by Ball, Kendyle.
- 2-2 Davidac 38 Wallace, Tyler rush for loss of 2 yards to the DAVIDAC40 (Ball, Kendyle).
- 3-4 Davidac 40 Wallace, Tyler rush for 6 yards to the DAVIDAC34, 1ST DOWN USJ (Russell, Canaan; Brockman, Jalen)

R3

- 1-10 Davidac 34 Willis, Caleb rush for 2 yards to the DAVIDAC32 (Brockman, Jalen).
- 2-8 Davidac 32 Carlock, Wesley rush for loss of 9 yards to the DAVIDAC41 (Rice, Jaiden).
- 3-17 Davidac 41 Smith, Cody pass complete to Craig, Carter for 41 yards to the DAVIDACO, 1ST DOWN USJ, P4 TOUCHDOWN, clock 01:34.
- 1-G Davidac 03 Pledger, Ben kick attempt failed (blocked) (blocked by Rice, Jaiden).

### Davidson Academy 7, USJ 6

8 plays, 56 yards, 3:47

Pledger, Ben kickoff 60 yards to the DAVIDACO, touchback.

- DAVIDSON ACADEMY drive start at 01:34.
  - 1-10 Davidac 20 Swinea, Griffin rush for 7 yards to the DAVIDAC27 (Carlock, Wesley; Haynes, Steele),
    - PENALTY DAVIDAC illegal block (Litton, Eli) 10 yards to the DAVIDAC10, NO PLAY.
  - 1-20 Davidac 10 Rice, Jaiden rush for no gain to the DAVIDAC10 (Tabor, Tyke; Long, Brendan).
  - 2-20 Davidac 10 Rawls, Bryce pass complete to Swinea, Griffin for 8 yards to the DAVIDAC18 (Tabor, Tyke; Willis, Caleb).

#### END OF 1st QUARTER: Davidson Academy 7, USJ 6

		Time		1st D	owns	;	Conver	sions			
Quarter Summary	Score	Poss	R	Р	Χ	Т	3rd	4th	Rushing	Passing	Penalties
USJ	6	06:21	2	2	0	4	3-4	0-0	8-13	4-6-0-63	0-0
Davidson Academy	7	05:39	1	1	0	2	1-2	0-0	7-59	2-2-0-21	2-15

### Quickie Statistics (1st quarter) USJ vs Davidson Academy (Dec. 5, 2019 at Cookeville, Tenn.)

	USJ	DAVIDAC
Score	6	7
FIRST DOWNS	4	2
RUSHES-YARDS (NET)	8-13	7-59
PASSING YDS (NET)	63	21
Passes Att-Comp-Int	6-4-0	2-2-0
TOTAL OFFENSE PLAYS-YARDS	14-76	9-80
Fumble Returns-Yards	0-0	0-0
Punt Returns-Yards	1-3	0-0
Kickoff Returns-Yards	1-0	1-5
Interception Returns-Yards	0-0	0-0
Punts (Number-Avg)	1-30.0	1-36.0
Fumbles-Lost	0-0	0-0
Penalties-Yards	0-0	2-15
Possession Time	06:21	05:39
Third-Down Conversions	3 of 4	1 of 2
Fourth-Down Conversions	0 of 0	0 of 0

USJ		Davidson Acader	my	
Rushing	No. Gain Loss Net TD Lg Avg		No. Gain Loss Net TD	Lg Avg
Willis, Caleb	4 13 0 13 0 9 3.2	Swinea, Griffin	3 68 2 66 1	64 22.0
Wallace, Tyler	3 11 2 9 0 6 3.0	Rawls, Bryce	1 0 0 0 0	0 0.0
Carlock, Wesley	1 0 9 -9 0 0 -9.0	Rice, Jaiden	2 0 1 -1 0	0 -0.5
		Orr, Julius	1 0 6 -6 0	0 -6.0
Passing	C-A-I Yds TD Long Sack	Passing	C-A-I Yds TD Lo	ng Sack
Smith, Cody	4-6-0 63 1 41 0	Rawls, Bryce	2-2-0 21 0	13 0
Receiving	No. Yards TD Long	Receiving	No. Yards TD Long	9
Craig, Carter	2 60 1 41	Quinn, Aj	1 13 0 13	
Long, Brendan	1 8 0 8	Swinea, Griffin	1 8 0 8	3
Carlock, Wesley	1 -5 0 0			
Punting	No. Yds Avg Long In20 TB	Punting	No. Yds Avg Long	In20 TB
Pledger, Ben	1 30 30.0 30 1 0	Rawls, Bryce	1 36 36.0 36	0 0
Punt Returns	No. Yards TD Long	Punt Returns	No. Yards TD Long	3
Carlock, Wesley	1 3 0 3			
Kick Returns	No. Yards TD Long	Kick Returns	No. Yards TD Long	7
McGrath, Joseph	1 0 0 0	Rice, Jaiden	1 5 0 5	5
Tackles	UA-A Total Sacks TFL	Tackles	UA-A Total Sacks	TFL
Wallace, Tyler	2-1 2.5 0.0 0.5	Rice, Jaiden	3-0 3.0 0.0	2.0
Willis, Caleb	1-1 1.5 0.0 0.0	Oliphant, P.	2-0 2.0 0.0	0.0
Seals, Raleigh	1-0 1.0 0.0 1.0	Russell, Canaan	1-2 2.0 0.0	0.0
Craig, Carter	1-0 1.0 0.0 0.0	Ball, Kendyle	1-2 2.0 0.0	1.0
Qtr Time	Scoring Play			V-H
1st 11:44	DAVIDAC - Swinea, Griffin 64 yd run (S			0 - 7
01:34	USJ - Craig, Carter 41 yd pass from Smith, Cody (Pled	ger, Ben kick blockd), 8-56 3:47	7	6 - 7

## Play-by-Play Summary (2nd quarter) USJ vs Davidson Academy (Dec. 5, 2019 at Cookeville, Tenn.)

3-12 Davidac 18 Start of 2nd quarter, c	ock 12:00	
	plete to Quinn, Aj for 20 yards to the DAVIDAC38, 1ST DOWN DAVIDAC	Р3
	hurry by Seals, Raleigh.	
	stitution infraction (Rice, Jaiden) 5 yards to the DAVIDAC33.  4 yards to the DAVIDAC37 (Willis, Caleb).	
	1 yard to the DAVIDAC37 (Willis, Caleb).	
	mplete to McAdoo, Jaidyn, PENALTY USJ roughing passer 15 yards to	X4
the USJ47, 1ST DOWN		
1-10 USJ 47 McAdoo, Jaidyn rush fo 2-12 USJ 49 Swinea, Griffin rush fo	r loss of 2 yards to the USJ49 (Long, Brendan).  3 yards to the USJ46 (Long, Brendan; Wallace, Tyler).	
	plete to Oliphant, P. for 9 yards to the USJ37, 1ST DOWN DAVIDAC	P5
(Willis, Caleb).		
	s of 4 yards to the USJ41 (Wallace, Tyler; Haynes, Steele).	
2-14 USJ 41 Orr, Julius rush for 3 y 3-11 USJ 38 Timeout Davidson Acad	ards to the USJ38 (Tabor, Tyke).	
	yards to the USJ45, fumble by TEAM recovered by DAVIDAC Rawls,	
Bryce at USJ45.		
	(Rawls, Bryce) 5 yards to the 50 yardline.	
4-23 Davidac 50 Rawls, Bryce punt 45 y	ards to the USJ5, downed.  11 plays, 30 yards, 7:17	
USJ drive start at 06:17.	, , piege, ee yaraa, , , , ,	
•	f 1 yard to the USJ4 (Quinn, Aj).	
	to Craig, Carter for 13 yards to the USJ17, 1ST DOWN USJ (Rice,	P5
Kelvi). 1-10 USJ 17 Smith, Cody pass complete	to McGrath, Joseph for 4 yards to the USJ21 (Orr, Julius).	
	to Carlock, Wesley for 19 yards to the USJ40, 1ST DOWN USJ	P6
(Swinea, Griffin).		
	vards to the 50 yardline, 1ST DOWN USJ (Rawls, Bryce).	R7
TOUCHDOWN, clock 05:00	to Carlock, Wesley for 50 yards to the DAVIDACO, 1ST DOWN USJ,	P8
1-G Davidac 03 Pledger, Ben pass attempt		
	JSJ 14, Davidson Academy 7	
Diadeses Describing ff FO	6 plays, 95 yards, 1:17	
Pledger, Ben kickoff 58 yar DAVIDAC16 (Craig, Carter;	ds to the DAVIDAC2, Rice, Kelvi return 14 yards to the	
DAVIDSON ACADEMY drive start at 05:00.	riagnes, steele).	
	7 yards to the DAVIDAC23 (Craig, Carter).	
	6 yards to the DAVIDAC29, 1ST DOWN DAVIDAC (Verdung, Blaine).	R6
1-10 Davidac 29 Rawls, Bryce pass com (Tabor, Tyke).	plete to Russell, Canaan for 35 yards to the USJ36, 1ST DOWN DAVIDAC	P7
1-10 USJ 36 Swinea, Griffin rush fo	36 yards to the USJO, 1ST DOWN DAVIDAC, TOUCHDOWN, clock 03:39.	R8
	empt failed (blocked) (blocked by Wallace, Tyler).	
L	SJ 14, Davidson Academy 13	
Laird Cole kickoff 25 v	4 plays, 84 yards, 1:21 ards to the USJ35, Haynes, Steele return 40 yards to the	
DAVIDAC25 (Ball, Ken		
USJ drive start at 03:39.		
1-10 Davidac 25 Smith, Cody pass incomple		
	to Craig, Carter for 1 yard to the DAVIDAC24 (Rice,	
Kelvi; Rawls, Bryce). 3-9 Davidac 24 Timeout USJ, clock 03:01.		
3-9 Davidac 24 Smith, Cody pass incomple	te to Craig, Carter.	
	te to Carlock, Wesley, QB hurry by Quinn, Aj.	
DAVIDOON ACADEMY datas at at at ac 50	4 plays, 1 yard, 0:47	
DAVI DSON ACADEMY drive start at 02:52.	loss of 2 yards to the DAVIDAC22, fumble forced by Wallace,	
	a, Griffin recovered by USJ Carlock, Wesley at DAVIDAC16, Carlock,	
	the DAVIDAC1 (Litton, Eli).	
HCI delive atout at 00 00 HCI II DONGS	1 play, minus 8 yards, 0:13	
USJ drive start at 02:39, USJ ball on DAVIDA	ic1. Iain to the DAVIDAC1 (Oliphant, P.;Pillow, Chris).	
2-G Davidac 01 Wallace, Tyler rush for 1 y	ard to the DAVIDACT (Oliphant, P., Pillow, Chirls).	
1-G Davidac 03 Pledger, Ben kick attempt of	good.	
	SJ 21, Davidson Academy 13	
	2 plays, 1 yard, 0:41	

Pledger, Ben kickoff 31 yards to the DAVIDAC29, Rice, Jaiden return 12 yards to the DAVIDAC41 (Wallace, Tyler).

DAVIDSON ACADEMY drive start at 01:58.

1-10 Davidac 41 Swinea, Griffin rush for 3 yards to the DAVIDAC44 (Verdung, Blaine).

# Play-by-Play Summary (2nd quarter) USJ vs Davidson Academy (Dec. 5, 2019 at Cookeville, Tenn.)

2-7	Davidac 44	Rawls, Bryce pass complete to Swinea, Griffin for 13 yards to the USJ43, 1ST DOWN DAVIDAC	P9
		(Carlock, Wesley).	
1-10	USJ 43	Swinea, Griffin rush for 7 yards to the USJ36 (Verdung, Blaine).	
2-3	USJ 36	Rawls, Bryce pass incomplete to Rice, Kelvi.	
3-3	USJ 36	Rawls, Bryce pass incomplete to Rice, Jaiden, QB hurry by Verdung, Blaine.	
4-3	USJ 36	PENALTY DAVIDAC false start (Webb, Jerrett) 5 yards to the USJ41.	
4-8	USJ 41	Rawls, Bryce rush for 9 yards to the USJ32, 1ST DOWN DAVIDAC (Craig, Carter).	R10
1-10	USJ 32	Timeout Davidson Academy, clock 00:40.	
1-10	USJ 32	Rawls, Bryce pass complete to Quinn, Aj for 9 yards to the USJ23 (Wallace, Tyler).	
2-1	USJ 23	Rawls, Bryce rush for 16 yards to the USJ7, 1ST DOWN DAVIDAC (Carlock, Wesley).	R11
1-G	USJ 07	Timeout Davidson Academy, clock 00:07.	
1-G	USJ 07	PENALTY DAVIDAC false start 5 yards to the USJ12.	
1-G	USJ 12	Rawls, Bryce sacked for loss of 1 yard to the USJ13 (Verdung, Blaine).	
		End of half, clock 00:00.	

# 9 plays, 46 yards, 1:58 END OF 2nd QUARTER: USJ 21, Davidson Academy 13

		Time		1st D	owns	;	Convers	sions			
Quarter Summary	Score	Poss	R	Р	Χ	Т	3rd	4th	Rushing	Passing	Penalties
USJ	15	02:45	1	3	0	4	0-1	0-1	4-10	5-8-0-87	1-15
Davidson Academy	6	09:15	4	4	1	9	2-4	1-1	16-73	5-7-0-86	4-20

## Quickie Statistics (Halftime) USJ vs Davidson Academy (Dec. 5, 2019 at Cookeville, Tenn.)

	USJ	DAVIDAC
Score	21	13
FIRST DOWNS	8	11
RUSHES-YARDS (NET)	12-23	23-132
PASSING YDS (NET)	150	107
Passes Att-Comp-Int	14-9-0	9-7-0
TOTAL OFFENSE PLAYS-YARDS	26-173	32-239
Fumble Returns-Yards	1-15	0-0
Punt Returns-Yards	1-3	0-0
Kickoff Returns-Yards	2-40	3-31
Interception Returns-Yards	0-0	0-0
Punts (Number-Avg)	1-30.0	2-40.5
Fumbles-Lost	0-0	2-1
Penalties-Yards	1-15	6-35
Possession Time	09:06	14:54
Third-Down Conversions	3 of 5	3 of 6
Fourth-Down Conversions	0 of 1	1 of 1

	Tourth Down Conversions	0 01 1 1 01 1						
USJ		Davidson Academy						
Rushing Wallace, Tyler Willis, Caleb	No. Gain Loss Net TD Lg Avg 5 21 2 19 0 10 3.8 5 13 1 12 0 9 2.4	Rushing         No. Gain Loss         Net         TD         Lg         Avg           Swinea, Griffin         12         135         10         125         2         64         10.4           Rawls, Bryce         4         25         1         24         0         16         6.0						
Haynes, Steele Carlock, Wesley	1 1 0 1 1 1.0 1 0 9 -9 0 0 -9.0	Rice, Jaiden       2       0       1       -1       0       0       -0.5         McAdoo, Jaidyn       1       0       2       -2       0       0       -2.0						
Passing Smith, Cody	C-A-I Yds TD Long Sack 9-14-0 150 2 50 0	PassingC-A-IYdsTDLongSackRawls, Bryce7-9-01070351						
Receiving Craig, Carter Carlock, Wesley Long, Brendan McGrath, Joseph	No. Yards TD Long 4 74 1 41 3 64 1 50 1 8 0 8 1 4 0 4	Receiving         No.         Yards         TD         Long           Quinn, Aj         3         42         0         20           Swinea, Griffin         2         21         0         13           Russell, Canaan         1         35         0         35           Oliphant, P.         1         9         0         9						
Punting Pledger, Ben	No. Yds Avg Long In20 TB 1 30 30.0 30 1 0	Punting No. Yds Avg Long In20 TB Rawls, Bryce 2 81 40.5 45 1 0						
Punt Returns Carlock, Wesley	No. Yards TD Long 1 3 0 3	Punt Returns No. Yards TD Long						
Kick Returns Haynes, Steele McGrath, Joseph	No. Yards TD Long 1 40 0 40 1 0 0 0	Kick ReturnsNo. YardsTDLongRice, Jaiden217012Rice, Kelvi114014						
Tackles Wallace, Tyler Verdung, Blaine Craig, Carter Willis, Caleb	UA-A         Total         Sacks         TFL           5-3         6.5         0.0         2.0           5-0         5.0         1.0         1.0           3-1         3.5         0.0         0.0           3-1         3.5         0.0         0.0	TacklesUA-ATotalSacksTFLRice, Jaiden3-03.00.02.0Ball, Kendyle2-23.00.01.0Oliphant, P.2-12.50.00.0Rawls, Bryce2-12.50.00.0						
Otr Time  1st 11:44	1st 11:44 DAVIDAC - Swinea, Griffin 64 yd run (Sweeten, Kyle kick), 1-64 0:16 0 - 7 O1:34 USJ - Craig, Carter 41 yd pass from Smith, Cody (Pledger, Ben kick blockd), 8-56 3:47 6 - 7  2nd O5:00 USJ - Carlock, Wesley 50 yd pass from Smith, Cody (Haynes, Steele pass from Pledger, Ben), 6-95 1:17 14 - 7 O3:39 DAVIDAC - Swinea, Griffin 36 yd run (Sweeten, Kyle kick blockd), 4-84 1:21 14 - 13							
	J , J , J , J , J , J , J , J , J , J ,							

# Play-by-Play Summary (3rd quarter) USJ vs Davidson Academy (Dec. 5, 2019 at Cookeville, Tenn.)

Start of 3rd quarter, clock 12:00.

2-G USJ 13 DAVIDAC ball on DAVIDAC40. Laird, Cole kickoff 42 yards to the USJ18, Tabor, Tyke return 23 yards to the USJ41 (Ball, Kendyle), PENALTY USJ illegal block 15 yards to the USJ26, 1st and 10, USJ ball on USJ drive start at 12:00. 1-10 USJ 26 PENALTY USJ false start (Taylor, Cade) 5 yards to the USJ21. 1-15 USJ 21 Smith, Cody pass complete to Carlock, Wesley for 9 yards to the USJ30 (Quinn, Aj). 2-6 USJ 30 Smith, Cody pass complete to Carlock, Wesley for 6 yards to the USJ36 (Rice, Kelvi), PENALTY USJ ineligible downfield on pass (Jones, Josh) 5 yards to the USJ25, NO PLAY. 2-11 USJ 25 Smith, Cody sacked for loss of 5 yards to the USJ20 (Rawls, Bryce). 3-16 USJ 20 Timeout USJ, clock 10:16. 3-16 USJ 20 Smith, Andrew pass complete to Wallace, Tyler for loss of 5 yards to the USJ15 (Rawls, Bryce), QB hurry by Ball, Kendyle. Pledger, Ben punt 24 yards to the USJ39, downed. 4-21 USJ 15 3 plays, minus 11 yards, 2:33 DAVIDSON ACADEMY drive start at 09:27. Swinea, Griffin rush for 3 yards to the USJ36 (Jones, Josh). 1-10 USJ 39 2-7 USJ 36 Swinea, Griffin rush for 5 yards to the USJ31 (Wallace, Tyler). **USJ 31** Swinea, Griffin rush for 1 yard to the USJ30 (Long, Brendan; Jones, Josh). 3-2 USJ 30 Rawls, Bryce rush for 10 yards to the USJ20, 1ST DOWN DAVIDAC (Carlock, Wesley). R12 4-1 Rawls, Bryce rush for 3 yards to the USJ17 (Craig, Carter). 1-10 USJ 20 PENALTY DAVIDAC false start (Pillow, Chris) 5 yards to the USJ22. 2-7 USJ 17 2-12 USJ 22 PENALTY DAVIDAC false start (Norton, Brown) 5 yards to the USJ27. 2-17 USJ 27 Rawls, Bryce rush for 16 yards to the USJ11 (Long, Brendan; Craig, Carter). **USJ 11** Rawls, Bryce rush for 3 yards to the USJ8, 1ST DOWN DAVIDAC (Willis, Caleb). R13 3-1 1-G USJ 08 Swinea, Griffin rush for 8 yards to the USJO, TOUCHDOWN, clock 05:39. USJ 03 Rawls, Bryce pass attempt failed (intercepted), PENALTY DAVIDAC illegal motion declined 1-G USJ 21, Davidson Academy 19 8 plays, 39 yards, 3:48 Laird, Cole kickoff 13 yards to the USJ47, Phipps, Sawyer return 0 yards to the USJ47. USJ drive start at 05:39. 1-10 USJ 47 Smith, Cody pass incomplete to Long, Brendan. 2-10 USJ 47 Smith, Cody pass incomplete to Craig, Carter, QB hurry by Quinn, Aj. Smith, Cody pass complete to Carlock, Wesley for 44 yards to the DAVIDAC9, 1ST DOWN USJ 3-10 USJ 47 P9 (Rice, Jaiden). Wallace, Tyler rush for no gain to the DAVIDAC9 (Rawls, Bryce; Orr, Julius). 1-G Davidac 09 2-G Davidac 09 Wallace, Tyler rush for 1 yard to the DAVIDAC8 (Russell, Canaan; Pillow, Chris). Carlock, Wesley rush for 2 yards to the DAVIDAC6 (Quinn, Aj; Russell, Canaan). Davidac 08 3-G Davidac 06 Pledger, Ben field goal attempt from 23 MISSED - wide left, spot at DAVIDAC20, clock 02:43. 7 plays, 47 yards, 2:56 DAVIDSON ACADEMY drive start at 02:43. 1-10 Davidac 20 Swinea, Griffin rush for loss of 1 yard to the DAVIDAC19 (Verdung, Blaine). 2-11 Davidac 19 Swinea, Griffin rush for 59 yards to the USJ22, 1ST DOWN DAVIDAC (McGrath, Joseph). R14 1-10 USJ 22 Swinea, Griffin rush for 2 yards to the USJ20 (Long, Brendan). Rawls, Bryce rush for 8 yards to the USJ12, 1ST DOWN DAVIDAC (Craig, Carter). 2-8 USJ 20 R15 1-10 USJ 12 Rawls, Bryce rush for no gain to the USJ12 (Wallace, Tyler). 2-10 USJ 12 Swinea, Griffin rush for 7 yards to the USJ5 (McGrath, Joseph)

		Time		1st D	owns	6	Convers	ions			
Quarter Summary	Score	Poss	R	Р	Χ	Т	3rd	4th	Rushing	Passing	Penalties
USJ	0	05:29	0	1	0	1	1-3	0-0	4-(-2)	3-5-0-48	3-25
Davidson Academy	6	06:31	4	0	0	4	1-2	1-1	14-124	0-0-0-0	2-10

END OF 3rd QUARTER: USJ 21, Davidson Academy 19

## Quickie Statistics (3rd quarter) USJ vs Davidson Academy (Dec. 5, 2019 at Cookeville, Tenn.)

Score

4-1

Scoring Play

4.5

0.0

0.0

USJ - Craig, Carter 41 yd pass from Smith, Cody (Pledger, Ben kick blockd), 8-56 3:47

USJ - Haynes, Steele 1 yd run (Pledger, Ben kick), 2-1 0:41

DAVIDAC - Swinea, Griffin 64 yd run (Sweeten, Kyle kick), 1-64 0:16

USJ - Carlock, Wesley 50 yd pass from Smith, Cody (Haynes, Steele pass from Pledger, Ben), 6-95 1:17

DAVIDAC - Swinea, Griffin 8 yd run (Rawls, Bryce pass intcpt), 8-39 3:48

DAVIDAC - Swinea, Griffin 36 yd run (Sweeten, Kyle kick blockd), 4-84 1:21

USJ Rushing

Wallace, Tyler Willis, Caleb

Haynes, Steele

Smith, Cody

Passing Smith, Cody Smith, Andrew

Receiving

Punting

Pledger, Ben

**Punt Returns** 

Carlock, Wesley

Kick Returns

Haynes, Steele Tabor, Tyke

Wallace, Tyler

Craig, Carter

Willis, Caleb

Qtr

1st

2nd

3rd

Verdung, Blaine

Time

11:44

01:34 05:00

03:39

01:58

05:39

Tackles

Carlock, Wesley Craig, Carter Long, Brendan McGrath, Joseph FIRST DOWNS

**RUSHES-YARDS (NET)** 

PASSING YDS (NET)

Passes Att-Comp-Int

USJ

16-21

19-12-0

198

21

9

**DAVIDAC** 

19

15

107

9-7-0

37-256

TOTAL OFFENSE PLAYS-YAR	DS 35-219	46-363		
Fumble Returns-Yards	1-15	0-0		
Punt Returns-Yards	1-3	0-0		
Kickoff Returns-Yards	4-63	3-31		
Interception Returns-Yards	0-0	0-0		
Punts (Number-Avg)	2-27.0	2-40.5		
Fumbles-Lost	0-0	2-1		
Penalties-Yards	4-40	8-45		
Possession Time	14:35	21:25		
Third-Down Conversions	4 of 8	4 of 8		
Fourth-Down Conversions	0 of 1	2 of 2		
	Davidson Acade	emy		
No. Gain Loss Net TD Lg Avg	Rushing	No. Gain Lo	ss Net TD	Lg Avg
7 22 2 20 0 10 2.9	Swinea, Griffin		11 209 3	64 10.4
5 13 1 12 0 9 2.4	Rawls, Bryce	10 65	1 64 0	16 6.4
1 1 0 1 1 1.0	Rice, Jaiden	2 0	1 -1 0	0 -0.5
1 0 5 -5 0 0 -5.0	McAdoo, Jaidyn	1 0	2 -2 0	0 -2.0
C-A-I Yds TD Long Sack	Passing	C-A-I	Yds TD Lor	ng Sack
11-18-0 203 2 50 1	Rawls, Bryce	7-9-0		35 1
1-1-0 -5 0 0 0	, y,			
No. Yards TD Long	Receiving	No. Yards	TD Long	
5 117 1 50	Quinn, Aj	3 42		
4 74 1 41	Swinea, Griffin	2 21		
1 8 0 8	Russell, Canaan	1 35	0 35	
1 4 0 4	Oliphant, P.	1 9	0 9	
No. Yds Avg Long In20 TB	Punting	No. Yds	Avg Long I	n20 TB
2 54 27.0 30 1 0	Rawls, Bryce		40.5 45	1 0
No Vards ID Long	Dunt Doturns	No. Yards	TD Long	
No. Yards TD Long 1 3 0 3	Punt Returns	ivo. raius	TD Long	
No. Yards TD Long	Kick Returns	No. Yards	TD Long	
1 40 0 40	Rice, Jaiden	2 17	0 12	
1 23 0 23	Rice, Kelvi	1 14	0 14	
UA-A Total Sacks TFL	Tackles	UA-A Tota	I Sacks	TFL
7-3 8.5 0.0 2.0	Rawls, Bryce	4-2 5.0		2.0
6-0 6.0 1.0 2.0	Rice, Jaiden	4-0 4.0	0.0	2.0
5-2 6.0 0.0 0.0	Ball, Kendyle	3-2 4.0	0.0	1.0

Russell, Canaan

1-4

3.0

0.0

0.0

<u>V-H</u>

0 - 7

6 - 7

14 - 7

14 - 13

21 - 13 21 - 19

# Play-by-Play Summary (4th quarter) USJ vs Davidson Academy (Dec. 5, 2019 at Cookeville, Tenn.)

1-G USJ 03 Sweeten, Kyle kick attempt failed.  Davidson Academy 25, USJ 21  7 plays, 80 yards, 2:47	R16
1-G USJ 03 Sweeten, Kyle kick attempt failed.  Davidson Academy 25, USJ 21  7 plays, 80 yards, 2:47	
7 plays, 80 yards, 2:47	
Laird, Cole kickoff 33 yards to the USJ27, McGrath, Joseph return 4 yards to the USJ31 (Laird, Cole), PENALTY USJ illegal block (Coy, Andrew) 10 yards to the USJ21, 1st and 10, USJ ball on USJ21.	
USJ drive start at 11:56.	
1-10 USJ 21 Wallace, Tyler rush for 1 yard to the USJ22 (Ball, Kendyle). 2-9 USJ 22 Wallace, Tyler rush for 2 yards to the USJ24 (Rawls, Bryce). 3-7 USJ 24 Smith, Cody sacked for loss of 7 yards to the USJ17 (Ball, Kendyle). 4-14 USJ 17 PENALTY USJ false start (Stamper, Nick) 5 yards to the USJ12. 4-19 USJ 12 Pledger, Ben punt 30 yards to the USJ42, Rice, Kelvi return 0 yards to the USJ42, fumble by Rice, Kelvi recovered by USJ Barnes, Parker at USJ42. 3 plays, minus 9 yards, 2:01	
USJ drive start at 09:55. 1-10 USJ 42 Willis, Caleb rush for 5 yards to the USJ47 (Rawls, Bryce).	
2-5 USJ 47 Timeout USJ, clock 09:19.	
2-5 USJ 47 Smith, Cody pass complete to Carlock, Wesley for 17 yards to the DAVIDAC36, 1ST DOWN USJ P (Smithson, W.; Russell, Canaan).	P10
<ul> <li>1-10 Davidac 36 Smith, Cody pass complete to McGrath, Joseph for 5 yards to the DAVIDAC31.</li> <li>2-5 Davidac 31 Smith, Cody pass complete to Carlock, Wesley for 1 yard to the DAVIDAC30 (Rice, Jaiden), PENALTY USJ IB off-setting, PENALTY DAVIDAC face mask off-setting, NO PLAY.</li> <li>2-5 Davidac 31 Smith, Cody pass incomplete to Long, Brendan (Rice, Jaiden), QB hurry by Quinn, Aj, PENALTY USJ ineligible downfield on pass (Seals, Raleigh) 5 yards to the DAVIDAC36, NO</li> </ul>	
PLAY. 2-10 Davidac 36 Wallace, Tyler rush for 3 yards to the DAVIDAC33 (Russell, Canaan).	
3-7 Davidac 33 Smith, Cody pass incomplete to McGrath, Joseph.	
<ul> <li>4-7 Davidac 33 Timeout USJ, clock 07:23.</li> <li>4-7 Davidac 33 Smith, Cody pass complete to Carlock, Wesley for 8 yards to the DAVIDAC25, 1ST DOWN USJ</li> <li>P</li> <li>(Quinn, Aj).</li> </ul>	P11
1-10 Davidac 25 Wallace, Tyler rush for 6 yards to the DAVIDAC19 (Russell, Canaan).	P12
(Russell, Canaan).  1-G Davidac 05 Smith, Cody pass incomplete to Long, Brendan (Rice, Jaiden).  2-G Davidac 05 Wallace, Tyler rush for loss of 2 yards to the DAVIDAC7 (Rawls, Bryce; Quinn, Aj).  3-G Davidac 07 Smith, Cody pass incomplete to Craig, Carter (Swinea, Griffin).  4-G Davidac 07 Timeout Davidson Academy, clock 05:11.  4-G Davidac 07 Smith, Cody pass incomplete to Carlock, Wesley (Rice, Jaiden).  12 plays, 51 yards, 4:48	
DAVIDSON ACADEMY drive start at 05:07.	
<ul> <li>1-10 Davidac 07 Swinea, Griffin rush for 2 yards to the DAVIDAC9 (Craig, Carter; Jones, Josh).</li> <li>2-8 Davidac 09 PENALTY DAVIDAC false start (Brockman, Jalen) 4 yards to the DAVIDAC5.</li> <li>2-12 Davidac 05 Rawls, Bryce rush for 8 yards to the DAVIDAC13 (Wallace, Tyler).</li> </ul>	
	X17
1-10 Davidac 28 Swinea, Griffin rush for 69 yards to the USJ3, 1ST DOWN DAVIDAC (McGrath, Joseph). R 1-G USJ 03 Swinea, Griffin rush for 3 yards to the USJ0, TOUCHDOWN, clock 03:02.	R18
1-G USJ 03 Rawls, Bryce rush attempt failed.  Davidson Academy 31, USJ 21	
<ul> <li>1-G Davidac 40 PENALTY DAVIDAC personal foul off-setting, PENALTY USJ personal foul off-setting, NO PLAY.</li> <li>1-G Davidac 40 PENALTY USJ personal foul (Verdung, Blaine) 15 yards to the USJ45.</li> <li>1-G USJ 45 Timeout Davidson Academy, clock 03:02.</li> <li>4 plays, 93 yards, 2:05</li> </ul>	
Rice, Kelvi kickoff 13 yards to the USJ32, Morris, Drew return 0 yards to the USJ32, fumble by Morris, Drew recovered by DAVIDAC Orr, Julius at USJ32.  DAVI DSON ACADEMY drive start at 03:02.  1-10 USJ 32 Swinea, Griffin rush for 2 yards to the USJ30 (Verdung, Blaine; Jones, Josh).  Rawls, Bryce rush for 1 yard to the USJ29, fumble by Rawls, Bryce recovered by USJ Haynes, Steele at USJ30, Haynes, Steele for 14 yards to the USJ44 (Litton, Eli).  2 plays, 2 yards, 0:59	
USJ drive start at 02:03, USJ ball on USJ44.  1-10 USJ 44 Smith, Cody sacked for loss of 5 yards to the USJ39 (Quinn, Aj), fumble by Smith, Cody recovered by DAVIDAC Rawls, Bryce at USJ43.  1 play, minus 1 yard, 0:04	
DAVI DSON ACADEMY drive start at 01:59.  1-10 USJ 43 TEAM rush for loss of 5 yards to the USJ48.  2-15 USJ 48 TEAM rush for loss of 5 yards to the DAVIDAC47.	

# Play-by-Play Summary (4th quarter) USJ vs Davidson Academy (Dec. 5, 2019 at Cookeville, Tenn.)

3-20 Davidac 47 TEAM rush for loss of 5 yards to the DAVIDAC42. End of game, clock 00:00.

3 plays, minus 15 yards, 1:59 FINAL SCORE: Davidson Academy 31, USJ 21

		Time		1st D	owns	5	Conver	sions			
Quarter Summary	Score	Poss	R	Р	Χ	Т	3rd	4th	Rushing	Passing	Penalties
USJ	0	06:53	0	3	0	3	0-3	1-2	8-7	4-8-0-44	5-50
Davidson Academy	12	05:07	2	0	1	3	1-2	0-0	10-74	0-0-0-0	1-4

# Quickie Statistics (4th quarter) USJ vs Davidson Academy (Dec. 5, 2019 at Cookeville, Tenn.)

	USJ	<b>DAVI DAC</b>		
Score	21	31		
FIRST DOWNS	12	18		
RUSHES-YARDS (NET)	24-28	47-330		
PASSING YDS (NET)	242	107		
Passes Att-Comp-Int	27-16-0	9-7-0		
TOTAL OFFENSE PLAYS-YARDS	51-270	56-437		
Fumble Returns-Yards	2-29	0-0		
Punt Returns-Yards	1-3	1-0		
Kickoff Returns-Yards	6-67	3-31		
Interception Returns-Yards	0-0	0-0		
Punts (Number-Avg)	3-28.0	2-40.5		
Fumbles-Lost	2-2	4-3		
Penalties-Yards	9-90	9-49		
Possession Time	21:28	26:32		
Third-Down Conversions	4 of 11	5 of 10		
Fourth-Down Conversions	1 of 3	2 of 2		
Davidson Academy				

	real tir bettir controlone	7 0. 0 2 0. 2					
USJ Rushing Wallace, Tyler Willis, Caleb Haynes, Steele Carlock, Wesley  Passing Smith, Cody Smith, Andrew	No. Gain Loss Net TD Lg Avg  12 34 4 30 0 10 2.5 6 18 1 17 0 9 2.8 1 1 0 1 1 1 1.0 2 2 9 -7 0 2 -3.5  C-A-I Yds TD Long Sack  15-26-0 247 2 50 3 1-1-0 -5 0 0 0	Davidson Academy           Rushing         No. Gain Loss         Net TD Lg Avg           Swinea, Griffin         24 296 11 285 4 69 11.9           Rawls, Bryce         13 78 1 77 1 16 5.9           Rice, Jaiden         2 0 1 -1 0 0 -0.5           McAdoo, Jaidyn         1 0 2 -2 0 0 -2.0           Passing         C-A-I Yds TD Long Sack           Rawls, Bryce         7-9-0 107 0 35 1					
Receiving Carlock, Wesley Craig, Carter McGrath, Joseph Long, Brendan	No. Yards TD Long  8 156 1 50  4 74 1 41  2 9 0 5  1 8 0 8	Receiving         No.         Yards         TD         Long           Quinn, Aj         3         42         0         20           Swinea, Griffin         2         21         0         13           Russell, Canaan         1         35         0         35           Oliphant, P.         1         9         0         9					
<u>Punting</u> Pledger, Ben	No. Yds Avg Long In20 TB 3 84 28.0 30 1 0	Punting No. Yds Avg Long In20 TB Rawls, Bryce 2 81 40.5 45 1 0					
Punt Returns Carlock, Wesley	No. Yards TD Long  1 3 0 3	Punt Returns No. Yards TD Long Rice, Kelvi 1 0 0 0					
Kick Returns McGrath, Joseph Phipps, Sawyer	No. Yards TD Long 2 4 0 4 1 0 0 0	Kick ReturnsNo. YardsTDLongRice, Jaiden217012Rice, Kelvi114014					
Tackles Wallace, Tyler Verdung, Blaine Craig, Carter Willis, Caleb	UA-A         Total         Sacks         TFL           8-3         9.5         0.0         2.0           6-1         6.5         1.0         2.0           5-3         6.5         0.0         0.0           4-1         4.5         0.0         0.0	TacklesUA-ATotalSacksTFLRawls, Bryce6-37.51.02.5Russell, Canaan4-56.50.00.0Ball, Kendyle5-26.01.02.0Quinn, Aj4-25.01.02.5					
Qtr         Time         Scoring Play         V-H           1st         11: 44         DAVIDAC - Swinea, Griffin 64 yd run (Sweeten, Kyle kick), 1-64 0:16         0 - 7           01: 34         USJ - Craig, Carter 41 yd pass from Smith, Cody (Pledger, Ben kick blockd), 8-56 3:47         6 - 7           2nd         05: 00         USJ - Carlock, Wesley 50 yd pass from Smith, Cody (Haynes, Steele pass from Pledger, Ben), 6-95 1:17         14 - 7           03: 39         DAVIDAC - Swinea, Griffin 36 yd run (Sweeten, Kyle kick blockd), 4-84 1:21         14 - 1           01: 58         USJ - Haynes, Steele 1 yd run (Pledger, Ben kick), 2-1 0:41         21 - 1           3rd         05: 39         DAVIDAC - Swinea, Griffin 8 yd run (Rawls, Bryce pass intcpt), 8-39 3:48         21 - 1							
3rd 05:39 DAVIDAC - Swinea, Griffin 8 yd run (Rawls, Bryce pass intcpt), 8-39 3:48 4th 11:56 DAVIDAC - Rawls, Bryce 5 yd run (Sweeten, Kyle kick failed), 7-80 2:47 03:02 DAVIDAC - Swinea, Griffin 3 yd run (Rawls, Bryce rush failed), 4-93 2:05							

November 2 - November 30, 2018





### Notes:

All times are local time. The higher seed will host. If #1 West and #1 Middle meet in the semifinals, #1 Middle will host. If #2 Middle and #2 East meet in the quarterfinals, #2 East will host.

November 3 - December 2, 2017





### Notes

All times are local time. The higher seed will host. If #1 East and #1 Middle meet in the semifinals, #1 East will host. If #2 Middle and #2 West meet in the quarterfinals, #2 Middle will Host.

November 4 - December 3, 2016





### Notes:

All times are local time. In the semifinal round the higher seeded team in each bracket shall host. If the two teams are the same seed, in even-numbered years the bottom team in each bracket shall be the host team.

November 6 - December 5, 2015





### Notes:

All times are local time. In the semifinal round the higher seeded team in each bracket shall host. If the two teams are the same seed, in odd-numbered years the top team in each bracket shall be the host team.

November 7 - December 4, 2014





November 8 - December 5, 2013





November 2 - November 29, 2012





November 4 - December 1, 2011





# 2011 TSSAA BlueCross Bowl Division II Class A Championship Game St. George's Academy vs Univ. School-Jackson (Dec 01, 2011)

### **Scoring Summary**

```
Scoring Summary (Final)
St. George's Academy vs Univ. School-Jackson (Dec 01, 2011 at Cookeville, Tenn.)
         St. George's Academy (11-3) vs. Univ. School-Jackson (12-1)
Date: Dec 01, 2011 Site: Cookeville, Tenn. Stadium: Tucker Stadium
Attendance:
Score by Quarters
                     1 2 3 4
                                  Score
_____
St. George's Academy 14 0 7 7 - 28
Univ. School-Jackson 0 10 0 13 - 23
Scoring Summary:
1st 11:44 STG - Williams, Omar 60 yd run (Cowan, Henry kick)
                                                  1 play, 60 yards, TOP 0:16, STG 7 - USJ 0
    01:50 STG - Williams, Omar 1 yd run (Cowan, Henry kick)
                                               13 plays, 80 yards, TOP 5:55, STG 14 - USJ 0
2nd 04:10 USJ - Rushing, Chase 4 yd pass from Garner, Ryan (Smigielski, Troy kick)
                                                9 plays, 75 yards, TOP 3:43, STG 14 - USJ 7
    00:01 USJ - Smigielski, Troy 23 yd field goal
                                              13 plays, 81 yards, TOP 2:17, STG 14 - USJ 10
3rd 03:06 STG - Williams, Omar 3 yd run (Cowan, Henry kick)
                                              11 plays, 69 yards, TOP 5:05, STG 21 - USJ 10
4th 11:55 USJ - Mayhall, Lee 5 yd pass from Garner, Ryan (Smigielski, Troy kick)
                                               9 plays, 59 yards, TOP 3:11, STG 21 - USJ 17
    08:10 STG - Williams, Omar 15 yd run (Cowan, Henry kick)
                                               9 plays, 66 yards, TOP 3:45, STG 28 - USJ 17
    05:28 USJ - Glassman, Adam 5 yd run (Garner, Ryan pass intcpt)
                                               8 plays, 55 yards, TOP 2:42, STG 28 - USJ 23
Kickoff time: 3:30 PM End of Game: 6:21
                                             Total elapsed time: 2:49
Officials: Referee: William Cole; Umpire: Jim Ransom; Linesman: Scott Flerl;
Line judge: Steve Plumbly; Back judge: Mark Thacker; Scorer: Janet Layman;
Temperature: 60
                      Wind: Calm
                                    Weather: Mostly Sunny
Offensive MVP: Omar Williams, St. George
Defensive MVP: Lee Mayhall, USJ
```

## **Team Statistics**

Team Statistics (Final)

St. George's Academy vs Univ. School-Jackson (Dec 01, 2011 at Cookeville, Tenn.)

	STG	USJ
FIRST DOWNS	14	22
Rushing	13	7
Passing	1	12
Penalty	0	3
NET YARDS RUSHING	324	107
Rushing Attempts	54	19
Average Per Rush	6.0	5.6
Rushing Touchdowns	4	1
Yards Gained Rushing	352	121
Yards Lost Rushing	28	14
NET YARDS PASSING	20	252
Completions-Attempts-Int	2-5-1	28-50-3
Average Per Attempt	4.0	5.0
Average Per Completion	10.0	9.0
Passing Touchdowns	0	2
TOTAL OFFENSE YARDS	344	359
Total offense plays	59	69
Average Gain Per Play	5.8	5.2
Fumbles: Number-Lost	1-0	2-1
Penalties: Number-Yards	9-93	6-48
PUNTS-YARDS	4-124	1-35
Average Yards Per Punt	31.0	35.0
Net Yards Per Punt	31.0	35.0
Inside 20	1	0
50+ Yards Touchbacks	0	0
Fair catch	0	0
KICKOFFS-YARDS	5-160	5-202
Average Yards Per Kickoff	32.0	40.4
Net Yards Per Kickoff	24.4	26.6
Touchbacks	0	0
Punt returns: Number-Yards-TD.	0-0-0	0-0-0
Average Per Return	0.0	0.0
Kickoff returns: Number-Yds-TD	5-69-0	2-38-0
Average Per Return	13.8	19.0
Interceptions: Number-Yds-TD	3-33-0	1-8-0
Fumble Returns: Number-Yds-TD.	0 - 0 - 0	0-1-0
Miscellaneous Yards	0	0
Possession Time	27:01	20:59
1st Quarter	7:53	4:07
2nd Quarter	5:14	6:46
3rd Quarter	5:53	6:07
4th Quarter	8:01	3:59
Third-Down Conversions	1 of 9	6 of 11
Fourth-Down Conversions	3 of 4	2 of 4
Red-Zone Scores-Chances	3-5	4-5
Touchdowns	3-5	3-5
Field goals	0-5	1-5
Sacks By: Number-Yards  PAT Kicks	3-13 4-4	1-9 2-2
Field Goals	0-0	2-2 1-1
riciu duais	0-0	7-1

## **Individual Statistics**

Individual Statistics (Final)

St. George's Academy vs Univ. School-Jackson (Dec 01, 2011 at Cookeville, Tenn.)

## St. George's Academy

### Univ. School-Jackson

Rushing	No Gain Loss Net TD Lg Avg		
		Rushing No Gair	n Loss Net TD Lg Avg
Williams, Omar	43 334 12 322 4 60 7.5		
Markle, Tyler	2 3 0 3 0 3 1.5	Glassman, Adam 5 5	3 0 53 1 18 10.6
Cowan, Henry	1 2 0 2 0 2 2.0	Garner,Ryan 9 4	8 14 34 0 13 3.8
Lindley, Hunter	2 1 0 1 0 1 0.5	Mayhall,Lee 5 2	0 0 20 0 8 4.0
Bran, Alex	4 12 12 0 0 10 0.0	Totals 19 12	1 14 107 1 18 5.6
Team	2 0 4 -4 0 0 -2.0		
Totals			t-Int Yds TD Long Sack
Passing		Garner,Ryan 28-5	0-3 252 2 30 3
	··	Totals 28-5	0-3 252 2 30 3
Bran, Alex	2-5-1 20 0 10 1		
Totals		Receiving No.	_
Receiving		Mayhall,Lee 16	
		Rushing,Chase 5	30 1 11
Carruth,Blake	1 10 0 10	Orr, Austin 3	21 0 9
Bishop, Drew	1 10 0 10	Butler, Thomas 2	17 0 11
Totals	2 20 0 10	Richards,Michae 1	16 0 16
		Glassman,Adam 1	2 0 2
Punting	No. Yds Avg Long In20 TB	Totals 28	252 2 30
	4 124 31.0 36 1 0	Punting No.	Yds Avg Long In20 TB
Totals	4 124 31.0 36 1 0		
		Garner,Ryan 1	35 35.0 35 0 0
	Punts Kickoffs Intercept	Cotals 1	35 35.0 35 0 0
All Returns	No.Yds.Lg No.Yds.Lg		
		Punt	s Kickoffs Intercept
Bishop, Drew	0 0 0 3 58 24 1 3 3	All Returns No.Yds	.Lg No.Yds.Lg No.Yds.Lg
Fossett, Parker	0 0 0 1 3 3 0 0 0		
Robinson, McCar	0 0 0 0 0 0 1 26 26	Mayhall,Lee 0 0	0 2 38 20 0 0 0
Grisham, Austin	0 0 0 1 8 8 0 0 0	Spates, Anthony 0 0	0 0 0 0 1 8 8
Bran, Alex	0 0 0 0 0 0 1 4 4	Totals 0 0	0 2 38 20 1 8 8
Totals	0 0 0 5 69 24 3 33 26		

Field goal attempts												
			Smigielski,Troy	Smigielski, Troy		0:01	23	23 yds - Good				
Kickoffs	No.	Yds	TB	ОВ	Avg	Kickoffs	No.	Yds	TB	OB	Avg	
Cowan, Henry	5	160	0	0	32.0	Anthony, Hunter	1	48	0	0	48.0	
						Smigielski,Troy	4	154	0	0	38.5	

Field goal attempts

**FUMBLES:** St. George's Academy-Williams, Omar 1-0. Univ. School-Jackson-Orr, Austin 1-1; Garner, Ryan 1-0.

# **Drive Chart**

Drive Chart (Final)

St. George's Academy vs Univ. School-Jackson (Dec 01, 2011 at Cookeville, Tenn.)

Team
STG
STG 4th S29 05:28 Kickoff S37 03:39 Punt 3-8 1:49 STG 4th U43 02:39 Downs S50 01:05 Punt 47 1:34 STG 4th U19 00:53 Interception U23 00:00 End of half 24 0:53#  USJ 1st U40 12:00 Possession U30 12:00 Kickoff 010 0:00 USJ 1st U33 11:44 Kickoff S00 07:45 Fumble 9-67 3:59# USJ 1st U27 01:50 Kickoff U27 01:42 Interception 1-0 0:08 USJ 2nd U12 11:54 Punt U29 11:08 Interception 3-17 0:46 USJ 2nd U25 07:53 Downs S00 04:10 *TOUCHDOWN 9-75 3:43# USJ 2nd U13 02:18 Punt S06 00:01 *FIELD GOAL 13-81 2:17# USJ 3rd U31 12:00 Kickoff U35 11:07 Punt 3-4 0:53 USJ 3rd U50 10:19 Interception S31 08:11 Downs 7-19 2:08 USJ 3rd U41 03:06 Kickoff S00 11:55 *TOUCHDOWN 9-59 3:11# USJ 3rd U41 03:06 Kickoff S00 05:28 *TOUCHDOWN 8-55 2:42# USJ 4th U45 08:10 Kickoff S00 05:28 *TOUCHDOWN 8-55 2:42# USJ 4th U27 03:39 Punt U43 02:39 Downs 7-16 1:00 USJ 4th U25 01:05 Punt U25 00:53 Interception 1-0 0:12  STG 1st 2nd 3rd 4th 1st 2nd Qtr Qtr Qtr Qtr Half Half Total
USJ 1st U40 12:00 Possession U30 12:00 Kickoff 010 0:00 USJ 1st U33 11:44 Kickoff S00 07:45 Fumble 9-67 3:59# USJ 1st U27 01:50 Kickoff U27 01:42 Interception 1-0 0:08 USJ 2nd U12 11:54 Punt U29 11:08 Interception 3-17 0:46 USJ 2nd U25 07:53 Downs S00 04:10 *TOUCHDOWN 9-75 3:43# USJ 2nd U13 02:18 Punt S06 00:01 *FIELD GOAL 13-81 2:17# USJ 3rd U31 12:00 Kickoff U35 11:07 Punt 3-4 0:53 USJ 3rd U50 10:19 Interception S31 08:11 Downs 7-19 2:08 USJ 3rd U41 03:06 Kickoff S00 11:55 *TOUCHDOWN 9-59 3:11# USJ 3rd U41 03:06 Kickoff S00 05:28 *TOUCHDOWN 9-59 3:11# USJ 4th U45 08:10 Kickoff S00 05:28 *TOUCHDOWN 8-55 2:42# USJ 4th U27 03:39 Punt U43 02:39 Downs 7-16 1:00 USJ 4th U25 01:05 Punt U25 00:53 Interception 1-0 0:12  STG 1st 2nd 3rd 4th 1st 2nd Qtr Qtr Qtr Qtr Half Half Total
USJ 1st U40 12:00 Possession U30 12:00 Kickoff 010 0:00 USJ 1st U33 11:44 Kickoff S00 07:45 Fumble 9-67 3:59# USJ 1st U27 01:50 Kickoff U27 01:42 Interception 1-0 0:08 USJ 2nd U12 11:54 Punt U29 11:08 Interception 3-17 0:46 USJ 2nd U25 07:53 Downs S00 04:10 *TOUCHDOWN 9-75 3:43# USJ 2nd U13 02:18 Punt S06 00:01 *FIELD GOAL 13-81 2:17# USJ 3rd U31 12:00 Kickoff U35 11:07 Punt 3-4 0:53 USJ 3rd U50 10:19 Interception S31 08:11 Downs 7-19 2:08 USJ 3rd U41 03:06 Kickoff S00 11:55 *TOUCHDOWN 9-59 3:11# USJ 3rd U41 03:06 Kickoff S00 05:28 *TOUCHDOWN 9-59 3:11# USJ 4th U45 08:10 Kickoff S00 05:28 *TOUCHDOWN 8-55 2:42# USJ 4th U27 03:39 Punt U43 02:39 Downs 7-16 1:00 USJ 4th U25 01:05 Punt U25 00:53 Interception 1-0 0:12  STG 1st 2nd 3rd 4th 1st 2nd Qtr Qtr Qtr Qtr Half Half Total
USJ 1st U40 12:00 Possession U30 12:00 Kickoff 010 0:00 USJ 1st U33 11:44 Kickoff S00 07:45 Fumble 9-67 3:59# USJ 1st U27 01:50 Kickoff U27 01:42 Interception 1-0 0:08 USJ 2nd U12 11:54 Punt U29 11:08 Interception 3-17 0:46 USJ 2nd U25 07:53 Downs S00 04:10 *TOUCHDOWN 9-75 3:43# USJ 2nd U13 02:18 Punt S06 00:01 *FIELD GOAL 13-81 2:17# USJ 3rd U31 12:00 Kickoff U35 11:07 Punt 3-4 0:53 USJ 3rd U50 10:19 Interception S31 08:11 Downs 7-19 2:08 USJ 3rd U41 03:06 Kickoff S00 11:55 *TOUCHDOWN 9-59 3:11# USJ 3rd U41 03:06 Kickoff S00 05:28 *TOUCHDOWN 9-59 3:11# USJ 4th U45 08:10 Kickoff S00 05:28 *TOUCHDOWN 8-55 2:42# USJ 4th U27 03:39 Punt U43 02:39 Downs 7-16 1:00 USJ 4th U25 01:05 Punt U25 00:53 Interception 1-0 0:12  STG 1st 2nd 3rd 4th 1st 2nd Qtr Qtr Qtr Qtr Half Half Total
USJ
USJ 2nd U12 11:54 Punt U29 11:08 Interception 3-17 0:46 USJ 2nd U25 07:53 Downs S00 04:10 *TOUCHDOWN 9-75 3:43# USJ 2nd U13 02:18 Punt S06 00:01 *FIELD GOAL 13-81 2:17# USJ 3rd U31 12:00 Kickoff U35 11:07 Punt 3-4 0:53 USJ 3rd U50 10:19 Interception S31 08:11 Downs 7-19 2:08 USJ 3rd U41 03:06 Kickoff S00 11:55 *TOUCHDOWN 9-59 3:11# USJ 4th U45 08:10 Kickoff S00 05:28 *TOUCHDOWN 8-55 2:42# USJ 4th U27 03:39 Punt U43 02:39 Downs 7-16 1:00 USJ 4th U25 01:05 Punt U25 00:53 Interception 1-0 0:12  STG 1st 2nd 3rd 4th 1st 2nd Qtr Qtr Qtr Qtr Half Half Total
USJ 2nd U25 07:53 Downs S00 04:10 *TOUCHDOWN 9-75 3:43# USJ 2nd U13 02:18 Punt S06 00:01 *FIELD GOAL 13-81 2:17# USJ 3rd U31 12:00 Kickoff U35 11:07 Punt 3-4 0:53 USJ 3rd U50 10:19 Interception S31 08:11 Downs 7-19 2:08 USJ 3rd U41 03:06 Kickoff S00 11:55 *TOUCHDOWN 9-59 3:11# USJ 4th U45 08:10 Kickoff S00 05:28 *TOUCHDOWN 8-55 2:42# USJ 4th U27 03:39 Punt U43 02:39 Downs 7-16 1:00 USJ 4th U25 01:05 Punt U25 00:53 Interception 1-0 0:12  STG 1st 2nd 3rd 4th 1st 2nd Qtr Qtr Qtr Qtr Half Half Total
USJ 2nd U13 02:18 Punt S06 00:01 *FIELD GOAL 13-81 2:17# USJ 3rd U31 12:00 Kickoff U35 11:07 Punt 3-4 0:53 USJ 3rd U50 10:19 Interception S31 08:11 Downs 7-19 2:08 USJ 3rd U41 03:06 Kickoff S00 11:55 *TOUCHDOWN 9-59 3:11# USJ 4th U45 08:10 Kickoff S00 05:28 *TOUCHDOWN 8-55 2:42# USJ 4th U27 03:39 Punt U43 02:39 Downs 7-16 1:00 USJ 4th U25 01:05 Punt U25 00:53 Interception 1-0 0:12  STG 1st 2nd 3rd 4th 1st 2nd Qtr Qtr Qtr Qtr Half Half Total
USJ 3rd U31 12:00 Kickoff U35 11:07 Punt 3-4 0:53 USJ 3rd U50 10:19 Interception S31 08:11 Downs 7-19 2:08 USJ 3rd U41 03:06 Kickoff S00 11:55 *TOUCHDOWN 9-59 3:11# USJ 4th U45 08:10 Kickoff S00 05:28 *TOUCHDOWN 8-55 2:42# USJ 4th U27 03:39 Punt U43 02:39 Downs 7-16 1:00 USJ 4th U25 01:05 Punt U25 00:53 Interception 1-0 0:12  STG 1st 2nd 3rd 4th 1st 2nd Qtr Qtr Qtr Qtr Half Half Total
USJ 3rd U50 10:19 Interception S31 08:11 Downs 7-19 2:08 USJ 3rd U41 03:06 Kickoff S00 11:55 *TOUCHDOWN 9-59 3:11# USJ 4th U45 08:10 Kickoff S00 05:28 *TOUCHDOWN 8-55 2:42# USJ 4th U27 03:39 Punt U43 02:39 Downs 7-16 1:00 USJ 4th U25 01:05 Punt U25 00:53 Interception 1-0 0:12  STG 1st 2nd 3rd 4th 1st 2nd Qtr Qtr Qtr Qtr Half Half Total
USJ 3rd U41 03:06 Kickoff S00 11:55 *TOUCHDOWN 9-59 3:11# USJ 4th U45 08:10 Kickoff S00 05:28 *TOUCHDOWN 8-55 2:42# USJ 4th U27 03:39 Punt U43 02:39 Downs 7-16 1:00 USJ 4th U25 01:05 Punt U25 00:53 Interception 1-0 0:12  STG 1st 2nd 3rd 4th 1st 2nd Qtr Qtr Qtr Qtr Half Half Total
USJ 3rd U41 03:06 Kickoff S00 11:55 *TOUCHDOWN 9-59 3:11# USJ 4th U45 08:10 Kickoff S00 05:28 *TOUCHDOWN 8-55 2:42# USJ 4th U27 03:39 Punt U43 02:39 Downs 7-16 1:00 USJ 4th U25 01:05 Punt U25 00:53 Interception 1-0 0:12  STG 1st 2nd 3rd 4th 1st 2nd Qtr Qtr Qtr Qtr Half Half Total
USJ 4th U27 03:39 Punt U43 02:39 Downs 7-16 1:00 USJ 4th U25 01:05 Punt U25 00:53 Interception 1-0 0:12  STG 1st 2nd 3rd 4th 1st 2nd Qtr Qtr Qtr Qtr Half Half Total
STG 1st 2nd 3rd 4th 1st 2nd Qtr Qtr Qtr Half Half Total
STG 1st 2nd 3rd 4th 1st 2nd Qtr Qtr Qtr Half Half Total
STG 1st 2nd 3rd 4th 1st 2nd Qtr Qtr Qtr Half Half Total
Time of possession 07:53 05:14 05:53 08:01 13:07 13:54 27:01
2.3.5
3rd Down Conversions 1/3 0/2 0/1 0/3 1/5 0/4 1/9 Avg Field Position S39 S41 S30 S50 S40 S43 S42
Avg Field Position S39 S41 S30 S50 S40 S43 S42
4th Down Conversions 1/1 0/1 1/1 1/1 1/2 2/2 3/4
USJ 1st 2nd 3rd 4th 1st 2nd Qtr Qtr Qtr Half Half Total
Time of possession 04:07 06:46 06:07 03:59 10:53 10:06 20:59
3rd Down Conversions 0/1 2/3 2/4 2/3 2/4 4/7 6/11
Avg Field Position U30 U16 U40 U32 U22 U36 U29
Avg Field Position U30 U16 U40 U32 U22 U36 U29 4th Down Conversions 1/1 1/1 0/1 0/1 2/2 0/2 2/4

Drive Chart (By Quarter)

	Drive Started			1	Drive 1	Ended	Consu	med
		t Time	Obtained	Spot	Time	How Lost	Pl-Yds	TOP
			Possession	U30	12:00	Kickoff	010	0:00
STG	1st S40	12:00	Kickoff	U00	11:44	*TOUCHDOWN	1-60	0:16
USJ	1st U33	11:44	Kickoff	S00	07:45	Fumble	9-67	3:59#
STG	1st S20	07:45	Fumble	U00	01:50	*TOUCHDOWN	13-80	5:55#
USJ	1st U27	01:50	Kickoff	U27	01:42	Interception	1-0	0:08
STG	1st U43	01:42	Interception	U41	11:54	Punt	5-2	1:48#
USJ	2nd U12		Punt	U29	11:08	Interception		
STG	2nd U49	11:08	Interception					3:15
USJ	2nd U25	07:53	Downs	S00	04:10	*TOUCHDOWN		3:43#
STG	2nd S33	04:10	Kickoff	S40	02:18	Punt		
USJ	2nd U13	02:18	Punt	S06	00:01	*FIELD GOAL	13-81	2:17#
STG	2nd S41	00:01	Kickoff	S41	00:00	End of half	0-0	0:01
USJ	3rd U31	12:00				Punt		
STG	3rd S30					Interception		
USJ	3rd U50		Interception	S31	08:11	Downs	7-19	2:08
STG	3rd S31	08:11	Downs	U00	03:06	*TOUCHDOWN *TOUCHDOWN	11-69	5:05#
USJ	3rd U41	03:06	Kickoff	S00	11:55	*TOUCHDOWN	9-59	3:11#
STG	4th S34		Kickoff			*TOUCHDOWN		3:45#
USJ	4th U45	08:10	Kickoff	S00		*TOUCHDOWN		2:42#
STG	4th S29	05:28	Kickoff	S37		Punt		1:49
USJ	4th U27		Punt			Downs		
STG	4th U43	02:39	Downs			Punt	47	1:34
USJ			Punt			Interception		
STG	4th U19	00:53	Interception	U23	00:00	End of half	24	0:53#

### **Defensive Statistics**

Defensive Statistics (Final)

St. George's Academy vs Univ. School-Jackson (Dec 01, 2011 at Cookeville, Tenn.)

St. George's Academy ## Player	Solo	Ast 	Tot	TFL/Yds	FF	FR-Yd	Intc	BrUp	Blkd	Sack/Yds	QH
10 Thomson, Matt	8	1	9		1			1			
34 Grisham, Austin	8		8								1
36 Lindley, Hunter	6	2	8								1
7 Bran, Alex	5	1	6				1-4	4			
25 Loy, Chandler	3	1	4	1.0/8	1			2		1.0/8	3
75 Klesges, Josh	3	1	4	0.5/1						0.5/1	1
4 Brown, William	2	1	3					1			
31 Feinstone, Alec	2	1	3								1
3 Young, Dylan	1	1	2	1.0/3						1.0/3	
74 Monger, Duncan	1	1	2	0.5/1						0.5/1	2
44 Markle, Tyler	1		1			•					
73 Eleazer, Terry	1		1			•					
16 Bishop, Drew							1-3	1			
23 Robinson, McCar							1-26				
TM Team	•		•			1-0	•	•	•	•	
Univ. School-Jackson	a 1			( 1		ED V4	T	Desiles	D11-1		
		Δet	.l.O <del>.E</del>							Cack/Vdc	CH
## Player	Solo	AST 	Tot	TFL/Yds			Inte	вгор	втка	Sack/Yds	
22 Wing, Matt	<b>SOIO</b>	<b>AST</b> 4	13	2.5/5				Brup 		Sack/Yds	OH
22 Wing, Matt 37 Hardin, Tyler	9 6	 4 7						Brup 	BIKG	Sack/Yds 	
22 Wing,Matt 37 Hardin,Tyler 40 Mayhall,Lee	9 6 5	 4 7 5	13	2.5/5	• • • • • • • • • • • • • • • • • • •			вгор 	BIKG	Sack/Yds 	QH
22 Wing, Matt 37 Hardin, Tyler 40 Mayhall, Lee 45 Patterson, Josep	9 6 5 5	4 7 5 3	13 13 10 8	2.5/5 1.0/4	• • • • • • • • • • • • • • • • • • •		: : : : : : : : : : : : : : : : : : :	· · ·		Sack/Yds	OH
22 Wing, Matt 37 Hardin, Tyler 40 Mayhall, Lee 45 Patterson, Josep 68 Hensley, Chase	9 6 5 5	 4 7 5	13 13 10 8 5	2.5/5	· · · · · · · · · · · · · · · · · · ·			· · ·		Sack/Yds 	
22 Wing,Matt 37 Hardin,Tyler 40 Mayhall,Lee 45 Patterson,Josep 68 Hensley,Chase 28 Spates,Anthony	9 6 5 5 4 3	4 7 5 3	13 13 10 8 5 3	2.5/5 1.0/4				· · ·		Sack/Yds 	OH
22 Wing, Matt 37 Hardin, Tyler 40 Mayhall, Lee 45 Patterson, Josep 68 Hensley, Chase 28 Spates, Anthony 66 Mansfield, Grant	9 6 5 5 4	4 7 5 3	13 13 10 8 5 3 2	2.5/5 1.0/4 1.5/2	• • • • • • • • • • • • • • • • • • •		· · · · ·	· · ·		Sack/Yds	QH  - - - - - - -
22 Wing, Matt 37 Hardin, Tyler 40 Mayhall, Lee 45 Patterson, Josep 68 Hensley, Chase 28 Spates, Anthony 66 Mansfield, Grant 21 Sanderson, Ryan	9 6 5 5 4 3	4 7 5 3 1	13 13 10 8 5 3 2	2.5/5 1.0/4	**************************************		· · · · ·	· · ·		Sack/Yds	QH  - - - - - - - - - -
22 Wing, Matt 37 Hardin, Tyler 40 Mayhall, Lee 45 Patterson, Josep 68 Hensley, Chase 28 Spates, Anthony 66 Mansfield, Grant 21 Sanderson, Ryan 88 Cain, Jonathan	9 6 5 5 4 3 2 1	4 7 5 3 1	13 13 10 8 5 3 2 2	2.5/5 1.0/4 1.5/2	**************************************		· · · · ·	· · ·		· · · · · · · · · · · · ·	QH  - - - - - - - - - -
22 Wing, Matt 37 Hardin, Tyler 40 Mayhall, Lee 45 Patterson, Josep 68 Hensley, Chase 28 Spates, Anthony 66 Mansfield, Grant 21 Sanderson, Ryan 88 Cain, Jonathan 14 Glassman, Adam	9 6 5 5 4 3 2 1 1	4 7 5 3 1	13 13 10 8 5 3 2 2 2	2.5/5 1.0/4 1.5/2	**************************************		· · · · ·	· · ·		· · · · · · · · · · · · ·	QH 
22 Wing, Matt 37 Hardin, Tyler 40 Mayhall, Lee 45 Patterson, Josep 68 Hensley, Chase 28 Spates, Anthony 66 Mansfield, Grant 21 Sanderson, Ryan 88 Cain, Jonathan 14 Glassman, Adam 46 Cape, Hays	9 6 5 5 4 3 2 1	4 7 5 3 1	13 13 10 8 5 3 2 2	2.5/5 1.0/4 1.5/2	**************************************		· · · · ·	· · ·		· · · · · · · · · · · · ·	· · · · · · · · · · · · · · · · · · ·
22 Wing, Matt 37 Hardin, Tyler 40 Mayhall, Lee 45 Patterson, Josep 68 Hensley, Chase 28 Spates, Anthony 66 Mansfield, Grant 21 Sanderson, Ryan 88 Cain, Jonathan 14 Glassman, Adam 46 Cape, Hays 53 Buckley, Will	9 6 5 5 4 3 2 1 1	4 7 5 3 1	13 13 10 8 5 3 2 2 2	2.5/5 1.0/4 1.5/2	**************************************		· · · · ·	· · ·		· · · · · · · · · · · · ·	· · · · · · · · · · · · · · · · · · ·
22 Wing, Matt 37 Hardin, Tyler 40 Mayhall, Lee 45 Patterson, Josep 68 Hensley, Chase 28 Spates, Anthony 66 Mansfield, Grant 21 Sanderson, Ryan 88 Cain, Jonathan 14 Glassman, Adam 46 Cape, Hays 53 Buckley, Will 64 Hockaday, Edward	9 6 5 4 3 2 1 1 1 1	4 7 5 3 1	13 13 10 8 5 3 2 2 2 2 2 1 1	2.5/5 1.0/4 1.5/2	**************************************		· · · · ·	· · ·		· · · · · · · · · · · · ·	· · · · · · · · · · · · · · · · · · ·
22 Wing, Matt 37 Hardin, Tyler 40 Mayhall, Lee 45 Patterson, Josep 68 Hensley, Chase 28 Spates, Anthony 66 Mansfield, Grant 21 Sanderson, Ryan 88 Cain, Jonathan 14 Glassman, Adam 46 Cape, Hays 53 Buckley, Will 64 Hockaday, Edward 15 Rushing, Chase	9 6 5 5 4 3 2 1 1 1	4 7 5 3 1	13 13 10 8 5 3 2 2 2 2 2	2.5/5 1.0/4 1.5/2	**************************************		· · · · ·	· · ·		· · · · · · · · · · · · ·	· · · · · · · · · · · · · · · · · · ·
22 Wing, Matt 37 Hardin, Tyler 40 Mayhall, Lee 45 Patterson, Josep 68 Hensley, Chase 28 Spates, Anthony 66 Mansfield, Grant 21 Sanderson, Ryan 88 Cain, Jonathan 14 Glassman, Adam 46 Cape, Hays 53 Buckley, Will 64 Hockaday, Edward 15 Rushing, Chase 19 Orr, Austin	9 6 5 4 3 2 1 1 1 1	4 7 5 3 1	13 13 10 8 5 3 2 2 2 2 2 1 1	2.5/5 1.0/4 1.5/2	**************************************		· · · · ·	· · ·		· · · · · · · · · · · · ·	· · · · · · · · · · · · · · · · · · ·
22 Wing, Matt 37 Hardin, Tyler 40 Mayhall, Lee 45 Patterson, Josep 68 Hensley, Chase 28 Spates, Anthony 66 Mansfield, Grant 21 Sanderson, Ryan 88 Cain, Jonathan 14 Glassman, Adam 46 Cape, Hays 53 Buckley, Will 64 Hockaday, Edward 15 Rushing, Chase 19 Orr, Austin 26 Butler, Thomas	9 6 5 4 3 2 1 1 1 1 1	4 7 5 3 1 1 1 1	13 13 10 8 5 3 2 2 2 2 2 1 1 1 1	2.5/5 1.0/4 1.5/2	FF		· · · · ·	· · ·		· · · · · · · · · · · · ·	· · · · · · · · · · · · · · · · · · ·
22 Wing, Matt 37 Hardin, Tyler 40 Mayhall, Lee 45 Patterson, Josep 68 Hensley, Chase 28 Spates, Anthony 66 Mansfield, Grant 21 Sanderson, Ryan 88 Cain, Jonathan 14 Glassman, Adam 46 Cape, Hays 53 Buckley, Will 64 Hockaday, Edward 15 Rushing, Chase 19 Orr, Austin	9 6 5 4 3 2 1 1 1 1 1	4 7 5 3 1 1 1	13 13 10 8 5 3 2 2 2 2 2 1 1 1	2.5/5 1.0/4 1.5/2	·		· · · · ·	· · ·		· · · · · · · · · · · · ·	· · · · · · · · · · · · · · · · · · ·

### **Participation Report**

20 Brauss, Ben

Participation Report (Final)

. 1 1

St. George's Academy vs Univ. School-Jackson (Dec 01, 2011 at Cookeville, Tenn.)

- St. George's Academy: 3-Young, Dylan, 4-Brown, William, 6-Cowan, Henry, 7-Bran, Alex, 10-Thomson, Matt, 16-Bishop, Drew,
- 17-Fossett, Parker, 22-Williams, Omar, 23-Robinson, McCar, 25-Loy, Chandler, 31-Feinstone, Alec, 34-Grisham, Austin,
- 36-Lindley, Hunter, 44-Markle, Tyler, 73-Eleazer, Terry, 74-Monger, Duncan, 75-Klesges, Josh, 87-Carruth, Blake.
- Univ. School-Jackson: 2A-Hughes, Charlie, 12-Garner, Ryan, 14-Glassman, Adam, 15-Rushing, Chase, 19-Orr, Austin, 20-Brauss, Ben,
- 21-Sanderson, Ryan, 22-Wing, Matt, 25-Anthony, Sy, 26-Butler, Thomas, 27-Richards, Michae, 28-Spates, Anthony, 37-Hardin, Tyler,
- 40-Mayhall, Lee, 42-Anthony, Hunter, 43-Smigielski, Troy, 45-Patterson, Josep, 46-Cape, Hays, 53-Buckley, Will, 64-Hockaday, Edward,
- 66-Mansfield, Grant, 68-Hensley, Chase, 88-Cain, Jonathan.

### **Box Score**

Defensive MVP: Lee Mayhall, USJ

```
Box Score (Final)
St. George's Academy vs Univ. School-Jackson (Dec 01, 2011 at Cookeville, Tenn.)
Score by Quarters
                    1 2 3 4
                                 Score
St. George's Academy 14 0 7 7 - 28
                                           Record: (11-3)
Univ. School-Jackson 0 10 0 13 - 23
                                           Record: (12-1)
Scoring Summary:
1st 11:44 STG - Williams, Omar 60 yd run (Cowan, Henry kick), 1-60 0:16, STG 7 - USJ 0
    01:50 STG - Williams, Omar 1 yd run (Cowan, Henry kick), 13-80 5:55, STG 14 - USJ 0
2nd 04:10 USJ - Rushing, Chase 4 yd pass from Garner, Ryan (Smigielski, Troy kick), 9-75 3:43, STG 14 -
TIGIT 7
   00:01 USJ - Smigielski, Troy 23 yd field goal, 13-81 2:17, STG 14 - USJ 10
3rd 03:06 STG - Williams, Omar 3 yd run (Cowan, Henry kick), 11-69 5:05, STG 21 - USJ 10
4th 11:55 USJ - Mayhall, Lee 5 yd pass from Garner, Ryan (Smigielski, Troy kick), 9-59 3:11, STG 21 - USJ
    08:10 STG - Williams, Omar 15 yd run (Cowan, Henry kick), 9-66 3:45, STG 28 - USJ 17
   05:28 USJ - Glassman, Adam 5 yd run (Garner, Ryan pass intcpt), 8-55 2:42, STG 28 - USJ 23
                                  STG
                                           USJ
FIRST DOWNS.....
                                   14
                                           22
                                       19-107
RUSHES-YARDS (NET).....
                               54-324
PASSING YDS (NET).....
                                   20
                                           252
Passes Att-Comp-Int.....
                               5-2-1 50-28-3
TOTAL OFFENSE PLAYS-YARDS..... 59-344 69-359
Fumble Returns-Yards..... 0-0
                                         0-1
Punt Returns-Yards.....
                                  0 - 0
                                          0 - 0
Kickoff Returns-Yards.....
                                 5-69
                                          2 - 38
Interception Returns-Yards....
                                 3-33
                                          1-8
Punts (Number-Avg)..... 4-31.0
                                        1-35.0
Fumbles-Lost.....
                                  1 - 0
                                          2-1
Penalties-Yards.....
                                 9-93
                                          6-48
Possession Time.....
                               27:01
                                        20:59
Third-Down Conversions...... 1 of 9 6 of 11
Fourth-Down Conversions..... 3 of 4 2 of 4
Red-Zone Scores-Chances..... 3-5
                                         4-5
Sacks By: Number-Yards.....
                                 3-13
                                           1-9
RUSHING: St. George's Academy-Williams, Omar 43-322; Markle, Tyler 2-3;
Cowan, Henry 1-2; Lindley, Hunter 2-1; Bran, Alex 4-0; Team 2-minus 4. Univ.
School-Jackson-Glassman, Adam 5-53; Garner, Ryan 9-34; Mayhall, Lee 5-20.
PASSING: St. George's Academy-Bran, Alex 2-5-1-20. Univ.
School-Jackson-Garner, Ryan 28-50-3-252.
RECEIVING: St. George's Academy-Carruth, Blake 1-10; Bishop, Drew 1-10.
Univ. School-Jackson-Mayhall, Lee 16-166; Rushing, Chase 5-30; Orr, Austin 3-21;
Butler, Thomas 2-17; Richards, Michae 1-16; Glassman, Adam 1-2.
INTERCEPTIONS: St. George's Academy-Robinson, McCar 1-26; Bran, Alex 1-4;
Bishop, Drew 1-3. Univ. School-Jackson-Spates, Anthony 1-8.
FUMBLES: St. George's Academy-Williams, Omar 1-0. Univ.
School-Jackson-Orr, Austin 1-1; Garner, Ryan 1-0.
Stadium: Tucker Stadium
                             Attendance: 0
Kickoff time: 3:30 PM End of Game: 6:21
                                             Total elapsed time: 2:49
Officials: Referee: William Cole; Umpire: Jim Ransom; Linesman: Scott Flerl;
Line judge: Steve Plumbly; Back judge: Mark Thacker; Scorer: Janet Layman;
                     Wind: Calm
Temperature: 60
                                     Weather: Mostly Sunny
Offensive MVP: Omar Williams, St. George
```

St. George's Academy vs Univ. School-Jackson (Dec 01, 2011 at Cookeville, Tenn.)

SACKS (UA-A): St. George's Academy-Young, Dylan 1-0; Loy, Chandler 1-0; Klesges, Josh 0-1; Monger, Duncan 0-1. Univ. School-Jackson-Sanderson, Ryan 1-0.

TACKLES (UA-A): St. George's Academy-Thomson, Matt 8-1; Grisham, Austin 8-0; Lindley, Hunter 6-2; Bran, Alex 5-1; Klesges, Josh 3-1; Loy, Chandler 3-1; Feinstone, Alec 2-1; Brown, William 2-1; Monger, Duncan 1-1; Young, Dylan 1-1; Eleazer, Terry 1-0; Markle, Tyler 1-0. Univ. School-Jackson-Wing, Matt 9-4; Hardin, Tyler 6-7; Mayhall, Lee 5-5; Patterson, Josep 5-3; Hensley, Chase 4-1; Spates, Anthony 3-0; Mansfield, Grant 2-0; Cain, Jonathan 1-1; Sanderson, Ryan 1-1; Glassman, Adam 1-1; Cape, Hays 1-0; Buckley, Will 1-0; Hockaday, Edward 1-0; Rushing, Chase 1-0; Orr, Austin 1-0; Brauss, Ben 0-1; Anthony, Sy 0-1; Butler, Thomas 0-1.

### Player participation:

St. George's Academy: 3-Young, Dylan, 4-Brown, William, 6-Cowan, Henry, 7-Bran, Alex, 10-Thomson, Matt, 16-Bishop, Drew,

17-Fossett, Parker, 22-Williams, Omar, 23-Robinson, McCar, 25-Loy, Chandler, 31-Feinstone, Alec, 34-Grisham, Austin,

36-Lindley, Hunter, 44-Markle, Tyler, 73-Eleazer, Terry, 74-Monger, Duncan, 75-Klesges, Josh, 87-Carruth, Blake.

Univ. School-Jackson: 2A-Hughes, Charlie, 12-Garner, Ryan, 14-Glassman, Adam, 15-Rushing, Chase, 19-Orr, Austin, 20-Brauss, Ben,

21-Sanderson, Ryan, 22-Wing, Matt, 25-Anthony, Sy, 26-Butler, Thomas, 27-Richards, Michae, 28-Spates, Anthony, 37-Hardin, Tyler,

40-Mayhall, Lee, 42-Anthony, Hunter, 43-Smigielski, Troy, 45-Patterson, Josep, 46-Cape, Hays, 53-Buckley, Will, 64-Hockaday, Edward,

66-Mansfield, Grant, 68-Hensley, Chase, 88-Cain, Jonathan.

### Play-by-Play Summary (1st Quarter)

```
S 1-10 S40
              Change of possession, USJ ball on USJ40, 1st and 10.
                  Anthony, Hunter kickoff 45 yards to the STG15, out-of-bounds, PENALTY
                  USJ illegal procedure 5 yards to the USJ35, NO PLAY.
                  Anthony, Hunter kickoff 55 yards to the STG10, out-of-bounds, PENALTY
                  USJ illegal procedure 5 yards to the USJ30, NO PLAY.
                  Anthony, Hunter kickoff 48 yards to the STG22, Bishop, Drew return 18
                  yards to the STG40 (Hardin, Tyler).
 S 1-10 S40
              ST. GEORGE'S ACADEMY drive start at 12:00.
 S 1-10 S40
              Williams, Omar rush for 60 yards to the USJO, 1ST DOWN STG,
              TOUCHDOWN, clock 11:44.
              Cowan, Henry kick attempt good.
                        _____
                        ST. GEORGE'S ACADEMY 7, UNIV. SCHOOL-JACKSON 0
                        _____
 ------ 1 plays, 60 yards, TOP 00:16 ------
              Cowan, Henry kickoff 45 yards to the USJ15, Mayhall, Lee return 18 yards to
              the USJ33 (Thomson, Matt).
     U 1-10 U33
                  UNIV. SCHOOL-JACKSON drive start at 11:44.
     U 1-10 U33
                  Mayhall, Lee rush for 8 yards to the USJ41 (Thomson, Matt).
     U 2-2 U41
                  Garner, Ryan pass complete to Orr, Austin for 3 yards to the USJ44, 1ST
                  DOWN USJ, out-of-bounds (Grisham, Austin).
     U 1-10 U44
                  Garner, Ryan pass complete to Mayhall, Lee for 30 yards to the STG26,
                  1ST DOWN USJ, out-of-bounds (Lindley, Hunter).
     U 1-10 S26
                  Mayhall, Lee rush for 3 yards to the STG23 (Young, Dylan; Loy, Chandler).
     U 2-7 S23
                  PENALTY USJ delay of game 5 yards to the STG28.
     U 2-12 S28
                  Garner, Ryan pass incomplete to Butler, Thomas (Brown, William).
     U 3-12 S28
                  Garner, Ryan pass complete to Rushing, Chase for 11 yards to the STG17
                  (Feinstone, Alec; Lindley, Hunter).
     U 4-1 S17
                  Mayhall, Lee rush for 3 yards to the STG14, 1ST DOWN USJ (Brown,
                  William; Thomson, Matt).
     U 1-10 S14
                  Garner, Ryan pass complete to Mayhall, Lee for 4 yards to the STG10 (Bran,
                  Alex).
     U 2-6 S10
                  Garner, Ryan pass complete to Orr, Austin for 9 yards to the STG1, QB
                  hurry by Monger, Duncan, fumble forced by Thomson, Matt, fumble by Orr, Austin
                  recovered by STG Team at STG0, out-of-bounds, touchback.
----- 9 plays, 67 yards, TOP 03:59 ------
 S 1-10 S20
              ST. GEORGE'S ACADEMY drive start at 07:45.
 S 1-10 S20
              Williams, Omar rush for 3 yards to the STG23 (Wing, Matt).
 S 2-7 S23
              Williams, Omar rush for 37 yards to the USJ40, 1ST DOWN STG,
              out-of-bounds (Glassman, Adam).
 S 1-10 U40
              Bran, Alex pass incomplete to Brown, William.
 S 2-10 U40
              Williams, Omar rush for 12 yards to the USJ28, 1ST DOWN STG
              (Mayhall, Lee).
 S 1-10 U28
              Timeout Univ. School-Jackson, clock 06:42.
 S 1-10 U28
              Williams, Omar rush for loss of 1 yard to the USJ29
              (Hensley, Chase; Wing, Matt).
 S 2-11 U29
              Williams, Omar rush for 7 yards to the USJ22 (Cain, Jonathan).
 S 3-4 U22
              Bran, Alex rush for 10 yards to the USJ12, 1ST DOWN STG
              (Mayhall, Lee).
 S 1-10 U12
              Williams, Omar rush for 3 yards to the USJ9 (Patterson, Josep; Wing, Matt).
 S 2-7 U09
              Williams, Omar rush for 6 yards to the USJ3 (Cain, Jonathan; Patterson, Josep).
 S 3-1 U03
S 4-1 U03
              Markle, Tyler rush for no gain to the USJ3 (Hensley, Chase).
              Williams, Omar rush for 2 yards to the USJ1, 1ST DOWN STG
              (Wing, Matt).
 S 1-G U01
              Timeout St. George's Academy, clock 02:30.
 S 1-G U01
              Lindley, Hunter rush for no gain to the USJ1 (Hardin, Tyler; Patterson, Josep).
              Williams, Omar rush for 1 yard to the USJ0, TOUCHDOWN, clock 01:50.
 S 2-G U01
              Cowan, Henry kick attempt good.
```

ST. GEORGE'S ACADEMY 14, UNIV. SCHOOL-JACKSON 0

\_\_\_\_\_\_

----- 13 plays, 80 yards, TOP 05:55 -----

Cowan, Henry kickoff 33 yards to the USJ27, fair catch by Anthony, Sy.

U 1-10 U27 UNIV. SCHOOL-JACKSON drive start at 01:50.

U 1-10 U27 Garner, Ryan pass intercepted by Bran, Alex at the USJ47, Bran, Alex return 4 yards to the USJ43 (Rushing, Chase), QB hurry by Loy, Chandler.

----- 1 plays, 0 yards, TOP 00:08 -----

S 1-10 U43 ST. GEORGE'S ACADEMY drive start at 01:42.

S 1-10 U43 Williams, Omar rush for 23 yards to the USJ20, 1ST DOWN STG,

out-of-bounds (Spates, Anthony).

S 1-10 U20 Williams, Omar rush for 1 yard to the USJ19 (Mansfield, Grant).

S 2-9 U19 Williams, Omar rush for no gain to the USJ19 (Mansfield, Grant).

S 3-9 U19 Bran, Alex rush for loss of 3 yards to the USJ22, out-of-bounds (Wing, Matt),

PENALTY STG holding 10 yards to the USJ32. S 3-22 U32  $\,$  3rd and 22.

S 3-22 U32 Bran, Alex sacked for loss of 9 yards to the USJ41 (Sanderson, Ryan).

-----

### Play-by-Play Summary (2nd quarter)

```
Start of 2nd quarter, clock 12:00.
 S 4-31 U41
             Bran, Alex punt 29 yards to the USJ12, out-of-bounds.
 ----- 5 plays, 2 yards, TOP 01:48 ------
     U 1-10 U12
                  UNIV. SCHOOL-JACKSON drive start at 11:54.
     U 1-10 U12
                  Garner, Ryan pass complete to Mayhall, Lee for 2 yards to the USJ14 (Bran,
                  Alex;Lindley,Hunter), PENALTY STG face mask 15 yards to the USJ29, 1ST
     U 1-10 U29
                 1st and 10.
     U 1-10 U29
                  Garner, Ryan pass incomplete to Rushing, Chase.
     U 2-10 U29
                  Garner, Ryan pass intercepted by Bishop, Drew at the USJ42, Bishop, Drew
                  return 3 yards to the USJ39, out-of-bounds (Hensley, Chase), PENALTY STG
                  illegal block declined, PENALTY STG holding 10 yards to the
                  USJ49, 1st and 10, STG ball on USJ49.
----- 3 plays, 17 yards, TOP 00:46 ------
 S 1-10 U49
              ST. GEORGE'S ACADEMY drive start at 11:08.
 S 1-10 U49
              Williams, Omar rush for 5 yards to the USJ44 (Wing, Matt).
 S 2-5 U44
             Bran, Alex pass complete to Bishop, Drew for 10 yards to the USJ34, 1ST
              DOWN STG (Spates, Anthony).
 S 1-10 U34 Williams, Omar rush for 1 yard to the USJ33 (Patterson, Josep).
 S 2-9 U33 Williams, Omar rush for 5 yards to the USJ28 (Wing, Matt).
 S 3-4 U28 Williams, Omar rush for 1 yard to the USJ27 (Mayhall, Lee; Sanderson, Ryan).
 S 4-3 U27 Timeout St. George's Academy, clock 08:00.
 S 4-3 U27 Cowan, Henry rush for 2 yards to the USJ25.
----- 6 plays, 24 yards, TOP 03:15 ------
     U 1-10 U25
                  UNIV. SCHOOL-JACKSON drive start at 07:53.
     U 1-10 U25
                  Garner, Ryan pass complete to Rushing, Chase for 4 yards to the USJ29
                  (Bran, Alex).
     U 2-6 U29
                  Garner, Ryan rush for 8 yards to the USJ37, 1ST DOWN USJ
                  (Lindley, Hunter).
     U 1-10 U37
                  Garner, Ryan pass incomplete to Orr, Austin.
     U 2-10 U37
                  Garner, Ryan pass complete to Mayhall, Lee for 2 yards to the USJ39
                  (Lindley, Hunter).
     U 3-8 U39
                  Garner, Ryan pass complete to Butler, Thomas for 11 yards to the 50
                  yardline, 1ST DOWN USJ.
                  Garner, Ryan pass complete to Butler, Thomas for 9 yards to the STG41,
     U 1-10 U50
                  out-of-bounds (Thomson, Matt), PENALTY STG pass interference 14 yards to
                  the STG36, 1ST DOWN USJ, NO PLAY.
     U 1-10 S36
                  Garner, Ryan pass complete to Richards, Michae for 16 yards to the STG20,
                  1ST DOWN USJ (Grisham, Austin).
                  PENALTY STG Encroachment 5 yards to the STG15.
     U 1-10 S20
     U 1-5 S15
                  Garner, Ryan pass complete to Butler, Thomas for 6 yards to the STG9,
                  1ST DOWN USJ (Thomson, Matt).
     U 1-G S09
                  Timeout St. George's Academy, clock 04:52.
     U 1-G S09
                  Garner, Ryan pass complete to Mayhall, Lee for 5 yards to the STG4
                  (Grisham, Austin), QB hurry by Loy, Chandler.
     U 2-G S04
                  Garner, Ryan pass complete to Rushing, Chase for 4 yards to the STGO,
                  TOUCHDOWN, clock 04:10.
                  Smigielski, Troy kick attempt good.
                       _____
                       ST. GEORGE'S ACADEMY 14, UNIV. SCHOOL-JACKSON 7
                       ______
----- 9 plays, 75 yards, TOP 03:43 -----
                  Smigielski, Troy kickoff 43 yards to the STG17, Bishop, Drew return 16
                  yards to the STG33 (Brauss, Ben; Hardin, Tyler).
 S 1-10 S33
              ST. GEORGE'S ACADEMY drive start at 04:10.
 S 1-10 S33
              Williams, Omar rush for 6 yards to the STG39 (Hardin, Tyler).
 S 2-4 S39
             Williams, Omar rush for 2 yards to the STG41 (Hardin, Tyler; Wing, Matt).
 S 3-2 S41 Williams, Omar rush for loss of 1 yard to the STG40 (Hensley, Chase).
 S 4-3 S40
             Timeout Univ. School-Jackson, clock 02:31.
 S 4-3 S40 Bran, Alex punt 34 yards to the USJ26, downed, PENALTY USJ personal foul
             13 yards to the USJ13, 1st and 10, USJ ball on USJ13.
----- 3 plays, 7 yards, TOP 01:52 -----
```

```
U 1-10 U13
            UNIV. SCHOOL-JACKSON drive start at 02:18.
U 1-10 U13
            Garner, Ryan pass complete to Mayhall, Lee for 20 yards to the USJ33,
            1ST DOWN USJ, out-of-bounds (Thomson, Matt).
U 1-10 U33
            Garner, Ryan pass complete to Glassman, Adam for 2 yards to the USJ35
            (Bran, Alex), QB hurry by Loy, Chandler.
U 2-8 U35
            Garner, Ryan pass complete to Mayhall, Lee for 6 yards to the USJ41,
            out-of-bounds (Thomson, Matt).
U 3-2 U41
            Garner, Ryan rush for 7 yards to the USJ48, 1ST DOWN USJ
            (Klesges, Josh), PENALTY STG personal foul 14 yards to the STG38, 1ST
            DOWN USJ.
U 1-10 S38
            1st and 10.
            Garner, Ryan pass incomplete to Butler, Thomas (Loy, Chandler).
U 1-10 S38
            Garner, Ryan pass incomplete to Rushing, Chase (Bran, Alex).
U 2-10 S38
U 3-10 S38
            Garner, Ryan rush for 6 yards to the STG32, out-of-bounds (Loy,
U 4-4 S32
            Garner, Ryan pass complete to Mayhall, Lee for 8 yards to the STG24,
            1ST DOWN USJ (Lindley, Hunter).
U 1-10 S24
            Garner, Ryan pass incomplete to Mayhall, Lee, QB hurry by Monger, Duncan.
            Garner, Ryan rush for 13 yards to the STG11, 1ST DOWN USJ (Loy,
U 2-10 S24
            Chandler).
U 1-10 S11
            Garner, Ryan pass complete to Mayhall, Lee for 5 yards to the STG6
            (Grisham, Austin).
U 2-5 S06
            Timeout Univ. School-Jackson, clock 00:09.
U 2-5 S06
            Garner, Ryan pass incomplete to Mayhall, Lee (Bran, Alex).
U 3-5 S06
            Smigielski, Troy field goal attempt from 23 GOOD, clock 00:01.
                 ______
                 ST. GEORGE'S ACADEMY 14, UNIV. SCHOOL-JACKSON 10
                 _____
```

----- 13 plays, 81 yards, TOP 02:17 -----

Smigielski, Troy kickoff 27 yards to the STG33, Grisham, Austin return 8 yards to the STG41 (Cape, Hays).

S 1-10 S41 ST. GEORGE'S ACADEMY drive start at 00:01.

S 1-10 S41 End of half, clock 00:00.

### Play-by-Play Summary (3rd quarter)

```
S 1-10 S41
             Start of 3rd quarter, clock 12:00.
              Cowan, Henry kickoff 28 yards to the USJ31, fair catch by Anthony, Sy.
     U 1-10 U31 UNIV. SCHOOL-JACKSON drive start at 12:00.
                Garner, Ryan pass incomplete to Butler, Thomas (Bran, Alex).
     U 1-10 U31
     U 2-10 U31 Garner, Ryan pass incomplete to Richards, Michae (Loy, Chandler).
     U 3-10 U31 Garner, Ryan rush for 4 yards to the USJ35 (Klesges, Josh).
     U 4-6 U35 Garner, Ryan punt 35 yards to the STG30, out-of-bounds.
----- 3 plays, 4 yards, TOP 00:53 ------
 S 1-10 S30
              ST. GEORGE'S ACADEMY drive start at 11:07.
 S 1-10 S30
             Williams, Omar rush for 4 yards to the STG34 (Wing, Matt).
 S 2-6 S34 Bran, Alex pass intercepted by Spates, Anthony at the STG48, Spates, Anthony
             return 8 yards to the STG40 (Eleazer, Terry), PENALTY USJ illegal block 10
             yards to the 50 yardline, 1st and 10, USJ ball on 50 yardline.
----- 2 plays, 4 yards, TOP 00:48 -----
     U 1-10 U50
                  UNIV. SCHOOL-JACKSON drive start at 10:19.
     U 1-10 U50
                  Glassman, Adam rush for 18 yards to the STG32, out-of-bounds (Brown,
                  William), PENALTY USJ illegal block 10 yards to the STG42.
     U 1-2 S42
                  1st and 2.
     U 1-2 S42
                 Garner, Ryan pass incomplete to Butler, Thomas (Thomson, Matt).
                  Garner, Ryan pass complete to Rushing, Chase for 3 yards to the STG39,
     U 2-2 S42
                  1ST DOWN USJ (Grisham, Austin).
     U 1-10 S39
                  Mayhall, Lee rush for no gain to the STG39 (Feinstone, Alec).
     U 2-10 S39
                  Garner, Ryan pass incomplete to Mayhall, Lee, QB hurry by Lindley, Hunter.
     U 3-10 S39
                  Garner, Ryan pass complete to Rushing, Chase for 8 yards to the STG31
                  (Grisham, Austin).
     U 4-2 S31
                Garner, Ryan pass incomplete to Orr, Austin.
----- 7 plays, 19 yards, TOP 02:08 ------
 S 1-10 S31
              ST. GEORGE'S ACADEMY drive start at 08:11.
              Williams, Omar rush for 4 yards to the STG35 (Hardin, Tyler).
 S 1-10 S31
              Williams, Omar rush for 12 yards to the STG47, 1ST DOWN STG
 S 2-6 S35
              (Mayhall, Lee; Butler, Thomas).
 S 1-10 S47
             Williams, Omar rush for loss of 3 yards to the STG44, fumble by Williams,
              Omar recovered by STG Williams, Omar at STG43.
 S 2-14 S43
             Williams, Omar rush for 22 yards to the USJ35, 1ST DOWN STG
              (Hensley, Chase).
 S 1-10 U35
              Williams, Omar rush for 21 yards to the USJ14, 1ST DOWN STG
              (Wing, Matt).
 S 1-10 U14
              Williams, Omar rush for loss of 4 yards to the USJ18 (Patterson, Josep).
 S 2-14 U18
              Bran, Alex pass complete to Carruth, Blake for 10 yards to the USJ8.
 S 3-4 U08
              Williams, Omar rush for 2 yards to the USJ6 (Wing, Matt; Anthony, Sy).
 S 4-2 U06
S 4-2 U06
              Timeout St. George's Academy, clock 04:11.
              Williams, Omar rush for 2 yards to the USJ4, 1ST DOWN STG
              (Patterson, Josep).
 S 1-G U04
              Lindley, Hunter rush for 1 yard to the USJ3 (Hardin, Tyler; Glassman, Adam).
 S 2-G U03
              Timeout St. George's Academy, clock 03:11.
 S 2-G U03
              Williams, Omar rush for 3 yards to the USJ0, TOUCHDOWN, clock 03:06.
              Cowan, Henry kick attempt good.
                       _____
                       ST. GEORGE'S ACADEMY 21, UNIV. SCHOOL-JACKSON 10
                       _____
----- 11 plays, 69 yards, TOP 05:05 ------
              Cowan, Henry kickoff 19 yards to the USJ41, fair catch by Butler, Thomas.
     U 1-10 U41
                  UNIV. SCHOOL-JACKSON drive start at 03:06.
     U 1-10 U41
                  Garner, Ryan pass incomplete to Mayhall, Lee.
     U 2-10 U41
                  Garner, Ryan pass complete to Orr, Austin for 9 yards to the 50 yardline
                  (Thomson, Matt).
                  Mayhall,Lee rush for 6 yards to the STG44, {\tt 1ST\ DOWN\ USJ}
     U 3-1 U50
                  (Feinstone, Alec).
     U 1-10 S44
                  Garner, Ryan pass incomplete to Rushing, Chase (Bran, Alex).
     U 2-10 S44
                  Garner, Ryan sacked for loss of 8 yards to the USJ48 (Loy, Chandler),
                  fumble by Garner, Ryan recovered by USJ Glassman, Adam at USJ47.
```

U 3-19 U47 Garner,Ryan pass complete to Mayhall,Lee for 29 yards to the STG24, 1ST DOWN USJ (Thomson, Matt).

U 1-10 S24 Glassman,Adam rush for 7 yards to the STG17 (Brown, William).

Garner,Ryan pass complete to Mayhall,Lee for 12 yards to the STG5, 1ST DOWN USJ (Lindley, Hunter).

### Play-by-Play Summary (4th quarter)

```
U 1-G S05
                 Start of 4th quarter, clock 12:00.
     U 1-G S05
                 Garner, Ryan pass complete to Mayhall, Lee for 5 yards to the STGO,
                 TOUCHDOWN, clock 11:55.
                 Smigielski, Troy kick attempt good.
                      ______
                      ST. GEORGE'S ACADEMY 21, UNIV. SCHOOL-JACKSON 17
                      _____
 ----- 9 plays, 59 yards, TOP 03:11 -----
                 Smigielski, Troy kickoff 50 yards to the STG10, Bishop, Drew return 24
                 yards to the STG34 (Hardin, Tyler).
 S 1-10 S34
             ST. GEORGE'S ACADEMY drive start at 11:55.
 S 1-10 S34
             Williams, Omar rush for loss of 2 yards to the STG32 (Wing, Matt), PENALTY
             STG holding 10 yards to the STG22.
 S 1-22 S22
             1st and 22.
 S 1-22 S22
             Bran, Alex pass incomplete to Bishop, Drew (Mayhall, Lee), QB hurry by
             Glassman, Adam.
 S 2-22 S22
             Timeout St. George's Academy, clock 11:32.
 S 2-22 S22
            Williams, Omar rush for 49 yards to the USJ29, 1ST DOWN STG
             (Orr, Austin).
 S 1-10 U29
            Williams, Omar rush for 1 yard to the USJ28 (Hardin, Tyler).
 S 2-9 U28
            Williams, Omar rush for 3 yards to the USJ25 (Patterson, Josep).
 S 3-6 U25
            Williams, Omar rush for 5 yards to the USJ20 (Spates, Anthony).
 S 4-1 U20
             Bran, Alex rush for 2 yards to the USJ18, 1ST DOWN STG (Wing, Matt).
             Markle, Tyler rush for 3 yards to the USJ15 (Mayhall,Lee).
 S 1-10 U18
 S 2-7 U15
             Williams, Omar rush for 15 yards to the USJO, 1ST DOWN STG,
             TOUCHDOWN, clock 08:10.
             Cowan, Henry kick attempt good.
                      ST. GEORGE'S ACADEMY 28, UNIV. SCHOOL-JACKSON 17
                      ______
----- 9 plays, 66 yards, TOP 03:45 -----
             Cowan, Henry kickoff 35 yards to the USJ25, Mayhall, Lee return 20 yards to
             the USJ45 (Markle, Tyler).
     U 1-10 U45
               UNIV. SCHOOL-JACKSON drive start at 08:10.
     U 1-10 U45
                 Garner, Ryan pass incomplete to Mayhall, Lee.
     U 2-10 U45
                 Garner, Ryan pass complete to Mayhall, Lee for 22 yards to the STG33,
                 1ST DOWN USJ (Klesges, Josh), QB hurry by Grisham, Austin.
     U 1-10 S33
                 Garner, Ryan pass complete to Mayhall, Lee for 3 yards to the STG30 (Bran,
                 Alex).
     U 2-7 S30
                 Garner, Ryan sacked for loss of 2 yards to the STG32
                 (Monger, Duncan; Klesges, Josh).
                 Garner, Ryan rush for 10 yards to the STG22, 1ST DOWN USJ,
     U 3-9 S32
                 out-of-bounds (Grisham, Austin).
     U 1-10 S22
                 Glassman, Adam rush for 17 yards to the STG5, 1ST DOWN USJ
                 (Grisham, Austin).
     U 1-G S05
                 Garner, Ryan pass incomplete to Richards, Michae, QB hurry by Feinstone,
                 Alec.
     U 2-G S05
                 Glassman, Adam rush for 5 yards to the STGO, TOUCHDOWN, clock 05:28.
                 Garner, Ryan pass attempt failed (intercepted).
                      ______
                      ST. GEORGE'S ACADEMY 28, UNIV. SCHOOL-JACKSON 23
                      _____
----- 8 plays, 55 yards, TOP 02:42 -----
                 Smigielski, Troy kickoff 34 yards to the STG26, Fossett, Parker return 3
                 yards to the STG29 (Buckley, Will).
 S 1-10 S29
             ST. GEORGE'S ACADEMY drive start at 05:28.
 S 1-10 S29
             Williams, Omar rush for 2 yards to the STG31 (Patterson, Josep).
 S 2-8 S31
             Williams, Omar rush for 6 yards to the STG37 (Mayhall, Lee).
 S 3-2 S37
            Williams, Omar rush for no gain to the STG37 (Hardin, Tyler; Mayhall, Lee).
```

```
S 4-2 S37 Timeout Univ. School-Jackson, clock 03:52.
 S 4-2 S37 Bran, Alex punt 36 yards to the USJ27, downed.
----- 3 plays, 8 yards, TOP 01:49 ------
     U 1-10 U27
                 UNIV. SCHOOL-JACKSON drive start at 03:39.
     U 1-10 U27
                 Garner, Ryan pass incomplete to Mayhall, Lee, QB hurry by Klesges, Josh.
     U 2-10 U27
                 Garner, Ryan pass complete to Mayhall, Lee for 7 yards to the USJ34,
                 out-of-bounds (Bran, Alex).
     U 3-3 U34
                 Garner, Ryan pass complete to Mayhall, Lee for 6 yards to the USJ40,
                 1ST DOWN USJ (Lindley, Hunter).
     U 1-10 U40
                 Garner, Ryan pass incomplete to Mayhall, Lee (Bishop, Drew).
     U 2-10 U40
                Glassman, Adam rush for 6 yards to the USJ46 (Monger, Duncan).
     U 3-4 U46 Garner, Ryan pass incomplete to Rushing, Chase.
     U 4-4 U46 Garner, Ryan sacked for loss of 3 yards to the USJ43 (Young, Dylan),
                 PENALTY USJ IF declined.
----- 7 plays, 16 yards, TOP 01:00 -----
 S 1-10 U43
            ST. GEORGE'S ACADEMY drive start at 02:39.
 S 1-10 U43
            Williams, Omar rush for 3 yards to the USJ40 (Mayhall, Lee).
 S 2-7 U40
            Timeout Univ. School-Jackson, clock 02:32.
 S 2-7 U40
S 3-6 U39
             Williams, Omar rush for 1 yard to the USJ39 (Mayhall, Lee; Hardin, Tyler).
             Timeout Univ. School-Jackson, clock 02:27.
 S 3-6 U39 Williams, Omar rush for no gain to the USJ39 (Hardin, Tyler), PENALTY STG
             holding 10 yards to the USJ49.
 S 3-16 U49 3rd and 16.
 S 3-16 U49 Williams, Omar rush for 4 yards to the USJ45 (Hardin, Tyler; Mayhall, Lee).
 S 4-12 U45 PENALTY STG delay of game 5 yards to the 50 yardline.
 S 4-17 S50 Bran, Alex punt 25 yards to the USJ25, downed.
----- 4 plays, minus 7 yards, TOP 01:34 -----
     U 1-10 U25
                 UNIV. SCHOOL-JACKSON drive start at 01:05.
     U 1-10 U25
                 Garner, Ryan pass intercepted by Robinson, McCar at the USJ45, Robinson,
                 McCar return 26 yards to the USJ19 (Hockaday, Edward).
----- 1 plays, 0 yards, TOP 00:12 -----
            ST. GEORGE'S ACADEMY drive start at 00:53.
 S 1-10 U19
 S 1-10 U19
             Team rush for loss of 2 yards to the USJ21.
 S 2-12 U21
             Team rush for loss of 2 yards to the USJ23.
 S 3-14 U23 End of game, clock 00:00.
----- 2 plays, minus 4 yards, TOP 00:53 ------
```

ST. GEORGE'S ACADEMY 28, UNIV. SCHOOL-JACKSON 23

Play Breakdown Summary Play Breakdown Summary (Final) St. George's Academy vs Univ. School-Jackson (Dec 01, 2011 at Cookeville, Tenn.) | Down | RUN PASS | Total | Down | PASS | Total | Down | Authorise | Total | Down | Authorise | Total | To St. George's Academy Univ. School-Jackson RUN PASS Total 69 32 3 5 7 Univ. School-Jackson St. George's Academy Formation RUN PASS Total Formation RUN PASS Total ..... 53 6 59 ..... 16 53 69 Play Breakdown Play Breakdown (Final) St. George's Academy vs Univ. School-Jackson (Dec 01, 2011 at Cookeville, Tenn.) St. George's Academy (Sorted by Play type) 1ST DOWN PASS 1-22 S22 #7 to #16 - [ ] 1-10 U40 #7 to #4 - [ ] 1-10 U49 #22 5 [ ] - 1 1-10 U43 #22 3 [ - ] 3 [ 1-10 S20 #22 - 1 1-10 S29 #22 2 [ 1-10 S31 #22 4 [

```
1ST DOWN RUN (22 RUN, 2 PASS)
1-10 S30 #22 4 [
1-10 S47 #22 -3 [
1-10 U35 #22 21 [
1-10 U14 #22 -4 [
1-10 U28 #22 -1 [
1-10 U12 #22 3 [
1-10 U20 #22 1 [
1-10 U43 #22 23 [
1-10 U29 #22 1 [
1-10 S33 #22 6 [
1-10 U34 #22 1 [
1-10 S40 #22 60 [
                   ]
1-10 S34 #22 -2 [
                    - 1
1-4 U04 #36
            1 [
1-1 U01 #36
             0 [
            3 [
1-10 U18 #44
1-10 U19 #TM -2 [
2ND-SHORT RUN (2 RUN, 0 PASS)
                                                            2ND-SHORT PASS
2-3 U03 #22 3 [ ]
2-1 U01 #22 1 [
2ND-MIDDLE RUN (2 RUN, 2 PASS)
                                                            2ND-MIDDLE PASS
2-4 S39 #22 2 [ ]
                                                            2-5 U44 #7 to #16 10 [
                                                                                          ]
2-6 S35 #22 12 [
                                                            2-6 S34 #7 to #28 INT [
2ND-LONG RUN (13 RUN, 1 PASS)
                                                            2ND-LONG PASS
2-7 U40 #22
             1 [ ]
                                                            2-14 U18 #7 to #87 10 [ ]
2-7 S23 #22 37 [
2-8 S31 #22 6 [
                    1
2-14 S43 #22 22 [
2-10 U40 #22 12 [
2-11 U29 #22
            7 [
```

2-9 U19 #22 0 [ 2-7 U15 #22 15 [ 2-9 U28 #22 3 [

```
2-22 S22 #22 49 [ ]
2-7 U09 #22 6 [
                ]
2-9 U33 #22 5 [
                  - 1
2-12 U21 #TM -2 [
                  1
3RD-SHORT RUN (3 RUN, 0 PASS)
                                                         3RD-SHORT PASS
3-2 S41 #22 -1 [ ]
3-2 S37 #22
            0 [
3-1 U03 #44
            0 [
3RD-MIDDLE RUN (5 RUN, 0 PASS)
                                                         3RD-MIDDLE PASS
3-4 U08 #22 2 [ ]
3-6 U25 #22
            5 [
3-6 U39 #22 0 [
3-4 U28 #22 1 [
3-4 U22 #7 10 [
3RD-LONG RUN (2 RUN, 1 PASS)
                                                         3RD-LONG PASS
3-16 U49 #22 4 [ ]
                                                         3-22 U32 #7 to # SACK [ ]
3-9 U19 #7 -3 [
4TH DOWN RUN (4 RUN, 0 PASS)
                                                         4TH DOWN PASS
4-2 U06 #22
            2 [
4-1 U03 #22
            2 [
4-3 U27 #6
            2 [
                   1
4-1 U20 #7
          2 [ ]
```

### Play Breakdown

```
Play Breakdown (Final)
          St. George's Academy vs Univ. School-Jackson (Dec 01, 2011 at Cookeville, Tenn.)
                            Univ. School-Jackson (Sorted by Play type)
1ST DOWN RUN (6 RUN, 26 PASS)
                                                             1ST DOWN PASS
1-10 S24 #14
             7 [
                                                             1-10 U33 #12 to #14
1-10 U50 #14 18 [
                                                             1-10 U25 #12 to #15
                                                                                   4 [
1-10 S22 #14 17 [
                                                             1-10 U29 #12 to #15
                                                                                   - [
                                                             1-10 S44 #12 to #15
                                                                                   - [
1-10 U33 #40
            8 [
                                                                                  - [
1-10 S26 #40 3 [
                                                             1-10 U37 #12 to #19
                                                             1-10 U25 #12 to #23 INT [
1-10 S39 #40 0 [
                   1
                                                             1-10 U31 #12 to #26 - [
                                                             1-10 S38 #12 to #26
                                                                                   - [
                                                             1-2 S42 #12 to #26
                                                                                   - [
                                                             1-5 S15 #12 to #26
                                                                                  6 [
                                                             1-10 S36 #12 to #27 16 [
                                                             1-5 S05 #12 to #27
                                                                                  - [
                                                             1-10 U41 #12 to #40
                                                                                   - [
                                                             1-10 U45 #12 to #40
                                                             1-10 S33 #12 to #40
                                                             1-5 S05 #12 to #40
                                                                                   5 [
                                                             1-10 U44 #12 to #40
                                                                                 30 [
                                                             1-9 S09 #12 to #40
                                                                                   5 [
                                                             1-10 U12 #12 to #40
                                                                                   2 [
                                                             1-10 S11 #12 to #40
                                                                                   5 [
                                                             1-10 U27 #12 to #40
                                                                                   - [
                                                             1-10 U40 #12 to #40
                                                                                   - [
                                                             1-10 S24 #12 to #40
                                                                                   - [
                                                             1-10 S14 #12 to #40
                                                                                  4 [
                                                                                  20 [
                                                             1-10 U13 #12 to #40
                                                             1-10 U27 #12 to #7
                                                                                INT [
2ND-SHORT RUN (0 RUN, 3 PASS)
                                                             2ND-SHORT PASS
                                                             2-2 S42 #12 to #15
                                                                                   3 [
                                                                                           ]
                                                             2-2 U41 #12 to #19
                                                                                   3 [
                                                             2-3 S17 #12 to #40
                                                                                   12 [
                                                                                           ]
2ND-MIDDLE RUN (2 RUN, 3 PASS)
                                                             2ND-MIDDLE PASS
2-6 U29 #12 8 [ ]
                                                             2-4 S04 #12 to #15 4 [ ]
```

2-5 S05 #14 5 [	1		0 #12 to 6 #12 to	**	-	-
2ND-LONG RUN (2 RUN, 2-10 S24 #12 13 [ 2-10 U40 #14 6 [	1	2-10 U2 2-10 U4 2-12 S2 2-10 U3 2-10 U4 2-10 U3 2-8 U3 2-10 S3 2-10 U2 2-7 S3	G PASS 8 #12 tc 9 #12 tc 1 #12 tc 8 #12 tc 5 #12 tc 7 #12 tc 9 #12 tc 7 #12 tc 0 #12 tc 4 #12 tc	9 #16 9 #19 9 #26 9 #27 9 #40 9 #40 9 #40 9 #40 9 #40	INT [ 9 [ - [ 22 [ 6 [ - [ 7 [ 5ACK [ ]	] ] ] ] ] ] ] ]
3RD-SHORT RUN (2 RUN, 3-2 U41 #12 7 [ 3-1 U50 #40 6 [	1	3RD-SHO	RT PASS			
3RD-MIDDLE RUN (0 RUN	I, 2 PASS)	3-4 U4	DLE PASS 6 #12 to 4 #12 to	#15		
3RD-LONG RUN (3 RUN, 3-10 U31 #12 4 [ 3-9 S32 #12 10 [ 3-10 S38 #12 6 [	1	3-8 U3		#15 #26	11 [ 11 [	]
4TH DOWN RUN (1 RUN, 4-1 S17 #40 3 [		4-4 S3	N PASS 1 #12 to 2 #12 to 6 #12 to	#40	8 [	]

November 5 - December 2, 2010

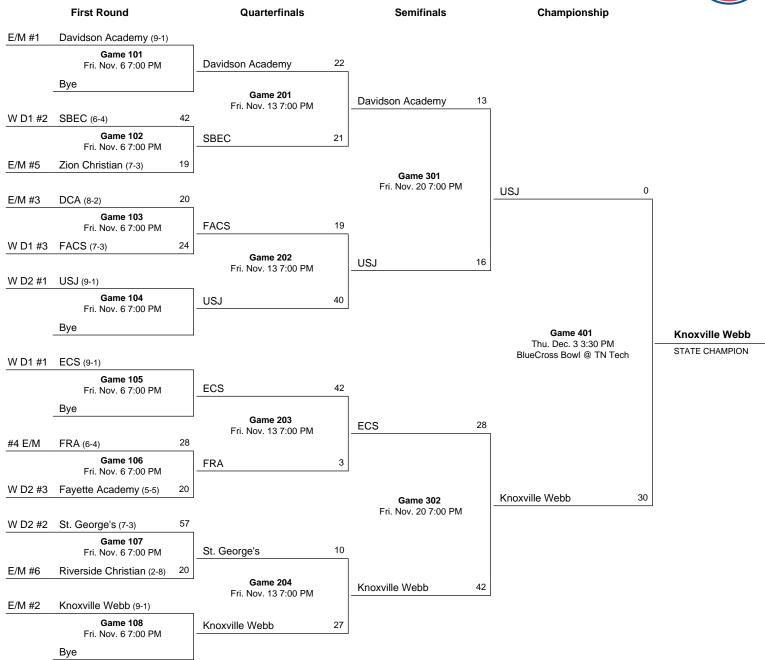




# 2009 Division II Class A Football Playoffs

November 6 - December 3, 2009





## 2009 TSSAA BlueCross Bowl Division II Class A Championship Game

# Webb School Knoxvill vs Univ. S. of Jackson (Dec 03, 2009)

## **Scoring Summary**

## Scoring Summary (Final) The Automated ScoreBook

Webb School Knoxvill (12-1) vs. Univ. S. of Jackson (11-2)

Date: Dec 03, 2009 Site: Cookeville, Tenn. Stadium: Tucker Stadium? Attendance:

Score by Quarters	1	2	3	4	Score
Webb School Knoxvill	7	7	7	9	30
Univ S of Jackson	Ω	Ω	Ω	Ω	0

SCORING SUMMARY	WEBB -USJ
1st 06:47 WEBB Wilhoite, David 20 yd pass from Wormsley, Parker (Martin, Neel kick)	
9 plays, 65 yards, TOP 3:45	7 - 0
2nd 00:02 WEBB Johnson, Clark 8 yd pass from Wormsley, Parker (Martin, Neel kick)	
8 plays, 73 yards, TOP 2:29	14 - 0
3rd 07:31 WEBB Blance, Aaron 5 yd run (Martin, Neel kick)	
10 plays, 64 yards, TOP 4:29	21 - 0
4th 07:19 WEBB TEAM safety	
	23 - 0
01:08 WEBB Blance, Aaron 32 yd interception return (Martin, Neel kick)	
	30 - 0

Kickoff time: 3:37 p.m ? End of Game: 5:55 ? Total elapsed time: 2:19

Referee: Randy Fairbanks? Umpire: Wayne Carter? Linesman: Mike Winnie? Line judge: Danny Edwards? Back judge: Jim Cash? Field judge: ECO Bargerstock? Scorer: Layman/Morris?

Temperature: 39? Wind: WNW 6? Weather: Cloudy

Offensive MVP: #20 Caleb Blance (Webb) Defensive MVP: #26 Bryan Berube (Webb)

## **Team Statistics**

# Team Statistics (Final) The Automated ScoreBook

# Webb School Knoxvill vs Univ. S. of Jackson (Dec 03, 2009 at Cookeville, Tenn.)

Webb School Kno	xvill v	s Univ
Team Totals	WEBB	USJ
FIRST DOWNS	22	12
Rushing	14	4
Passing	6	8
Penalty	2	0
NET YARDS RUSHING	292	72
Rushing Attempts	54	20
Average Per Rush	5.4	3.6
Rushing Touchdowns	1	0
Yards Gained Rushing	312	86
Yards Lost Rushing	20	14
NET YARDS PASSING	117	150
Completions-Attempts-Int	7-11-0	10-25-2
Average Per Attempt	10.6	6.0
Average Per Completion	16.7	15.0
Passing Touchdowns	2	0
TOTAL OFFENSE YARDS	409	222
Total offense plays	65	45
Average Gain Per Play	6.3	4.9
Fumbles: Number-Lost	6-2	2-0
Penalties: Number-Yards	6-50	8-76
PUNTS-YARDS	1-31	2-76
Average Yards Per Punt	31.0	38.0
Net Yards Per Punt	29.0	30.0
Inside 20	0	0
50+ Yards	0	0
Touchbacks	0	0
Fair catch	0	1
KICKOFFS-YARDS	5-178	2-98
Average Yards Per Kickoff	35.6	49.0
Net Yards Per Kickoff	30.4	46.5
Touchbacks	0	0
Punt returns: Number-Yards-TD	1-16-0	1-2-0
Average Per Return	16.0	2.0
Kickoff returns: Number-Yds-TD	2-5-0	5-26-0
Average Per Return	2.5	5.2
Interceptions: Number-Yds-TD	2-32-1	
Fumble Returns: Number-Yds-TD	0-0-0	0-0-0
Miscellaneous Yards	0	0
Possession Time	30:09	17:51
1st Quarter	4:49	7:11
2nd Quarter	7:11	4:49
3rd Quarter	7:44	4:16
4th Quarter	10:25	1:35
Third-Down Conversions	4 of 9	
Fourth-Down Conversions	0 of 1	0 of 3
Red-Zone Scores-Chances	2-4	
Sacks By: Number-Yards	2-7	0-0
PAT Kicks	4-4	0-0
Field Goals	0-1	0-0

#### **Individual Statistics**

#### Individual Statistics (Final) The Automated ScoreBook

Webb School Knoxvill vs Univ. S. of Jackson (Dec 03, 2009 at Cookeville, Tenn.)

#### Webb School Knoxvill

Univ. S. of Jackson

RUSHING	No.	Gain	Loss	Net	TD	Lg	Avg.
Blance,Caleb	33	196	4	192	0	20	5.8
Blance, Aaron	13	103	13	90	1	58	6.9
Wormsley,Parker	3	10	0	10	0	6	3.3
Jones, Jarvus	1	2	0	2	0	2	2.0
TEAM	2	1	0	1	0	0	0.5
Carillon,Michae	2	0	3	-3	0	0	-1.5
Totals	54	312	20	292	1	58	5.4

RUSHING	No.	Gain	Loss	Net	TD	Lg	Avg.
Dietz,Eric	7	44	3	41	0	20	5.9
Overbey,Jake	13	42	11	31	0	13	2.4
Totals	20	86	14	72	0	20	3.6

PASSING	Cmp-Att-Int	Yds	TD	Long	Sack
Wormsley,Parker	7-10-0	117	2	38	0
TEAM	0-1-0	0	0	0	0
Totals	7-11-0	117	2	38	0

PASSING	Cmp-Att-Int	Yds	TD	Long	Sack
Overbey, Jake	10-25-2	150	0	32	2
Totals	10-25-2	150	0	32	2

RECEIVING	No.	Yds	TD Lg
Wilhoite, David	3	41	1 20
Johnson,Clark	3	38	1 19
Carillon,Michae	1	38	0 38
Totals	7	117	2 38

RECEIVING	No.	Yds	TD Lg
Overbey, Preston	4	61	0 27
Bright, Dusty	4	53	0 21
Dietz,Eric	2	36	0 32
Totals	10	150	0 32

PUNTING	No.	Yds	Avg	Long	In20	тв
Grayson, Jack	1	31	31.0	31	0	0
Totals	1	31	31.0	31	0	0

PUNTING	No.	Yds	Avg	Long	In20	ТВ
Overbey,Preston	2	76	38.0	41	0	0
Totals	2	76	38.0	41	0	0

	Punts			Kickoffs			Intercept		
<b>ALL RETURNS</b>	No	Yds	Lg	No	Yds	Lg	No	Yds	Lg
Carillon,Michae	1	16	16	0	0	0	0	0	0
Berube,Bryan	0	0	0	0	0	0	1	0	0
Nabors,Chad	0	0	0	1	-1	0	0	0	0
Blance, Aaron	0	0	0	1	6	6	1	32	32
Totals	1	16	16	2	5	6	2	32	32

	Punts			Ki	ckof	fs	Intercept		
ALL RETURNS	No	Yds	Lg	No	Yds	Lg	No	Yds	Lg
Bright,Dusty	1	2	2	1	10	10	0	0	0
Dietz,Eric	0	0	0	2	16	12	0	0	0
Martindale, Aust	0	0	0	2	0	5	0	0	0
Totals	1	2	2	5	26	12	0	0	0

ALL PURPOSE	Rush	Rcv	KR	PR	IR	Total
Blance, Caleb	192	0	0	0	0	192
Blance, Aaron	90	0	6	0	32	128
Carillon,Michae	-3	38	0	16	0	51
Wilhoite, David	0	41	0	0	0	41
Johnson,Clark	0	38	0	0	0	38
Wormsley,Parker	10	0	0	0	0	10
Jones, Jarvus	2	0	0	0	0	2
TEAM	1	0	0	0	0	1
Nabors, Chad	0	0	-1	0	0	-1
Totals	292	117	5	16	32	462

ALL PURPOSE	Rush	Rcv	KR	PR	IR	Total
Dietz,Eric	41	36	16	0	0	93
Bright,Dusty	0	53	10	2	0	65
Overbey, Preston	0	61	0	0	0	61
Overbey,Jake	31	0	0	0	0	31
Totals	72	150	26	2	0	250

#### **FIELD GOAL ATTEMPTS**

Martin, Neel 2nd 07:07 35 yards Missed

#### **FIELD GOAL ATTEMPTS**

KICKOFFS	No.	Yds	ТВ	ОВ	Avg.
Blakley,Trey	5	178	0	0	35.6

KICKOFFS	No.	Yds	тв	ОВ	Avg.
Overbey, Preston	1	63	0	0	63.0
Jones, Tyler	1	35	0	0	35.0

**FUMBLES:** Webb School Knoxvill-Blance, Caleb 2-1; TEAM 2-0; Wormsley, Parker 1-1; Nabors, Chad 1-0. Univ. S. of Jackson-Overbey, Jake 1-0; Dietz, Eric 1-0.

#### **Drive Chart**

Drive Chart (Final)
The Automated ScoreBook

Webb School Knoxvill vs Univ. S. of Jackson (Dec 03, 2009 at Cookeville, Tenn.)

Drive Started Drive Ended Consumed

Team Qtr Spot Time Obtained Spot Time How Lost PI-Yds TOP RZ

WEBB	1st	W35	10:32	Punt	J00	06:47 *	TOUCHDOWN	9-65	3:45
WEBB	1st	W35	03:20	Downs	W31	02:16	Punt	34	1:04
WEBB	2nd	W47	11:49	Punt	J18	07:07	Missed FG	9-35	4:42 #
WEBB	2nd	W27	02:31	Downs	J00	00:02 *	TOUCHDOWN	8-73	2:29 #
WEBB	3rd	W36	12:00	Kickoff	J00	07:31 *	TOUCHDOWN	10-64	4:29 #
WEBB	3rd	W20	06:01	Interception	J46	03:28	Fumble	7-34	2:33
WEBB	3rd	W09	00:42	Downs	J05	07:33	Fumble	10-86	5:09 #
WEBB	4th	W36	07:19	Kickoff	J23	01:21	Downs	10-41	5:58
WEBB	4th	J00	01:08	Interception	J00	01:08 *	TOUCHDOWN	0-0	0:00
USJ	1st	J21	12:00	Kickoff	J25	10:32	Punt	3-4	1:28
USJ	1st	J30	06:47	Kickoff	W35	03:20	Downs	9-35	3:27
USJ	1st	J40	02:16	Punt	J34	11:49	Punt	66	2:27
USJ	2nd	J20	07:07	Missed FG	W27	02:31	Downs	10-53	4:36
USJ	2nd	J37	00:02	Kickoff	J37	00:00	End of half	0-0	0:02
USJ	3rd	J34	07:31	Kickoff	W23	06:01	Interception	4-43	1:30
USJ	3rd	J46	03:28	Fumble	W09	00:42	Downs	7-45	2:46 #
USJ	4th	J05	07:33	Fumble	J00	07:19 *	SAFETY	25	0:14
USJ	4th	J24	01:21	Downs	J24	01:08	Interception	1-0	0:13
USJ	4th	J26	01:00	Kickoff	W40	00:00	End of half	3-34	1:00
				4 - 4 - 01		. 4.1.	4 - 4 - 01		

	TST	≥na	3ra	4tn	ist	≥na	
Webb School Knoxvill	Qtr	Qtr	Qtr	Qtr	Half	Half	Total
Time of possession	04:49	07:11	07:44	10:25	12:00	18:09	30:09
3rd Down Conversions	2/3	0/1	0/1	2/4	2/4	2/5	4/9
Average field position	W35	W37	W21	W36	W36	W25	W30
4th Down Conversions	0/0	0/0	0/0	0/1	0/0	0/1	0/1

	1st	2nd	3rd	4th	1st	2nd	
Univ. S. of Jackson	Qtr	Qtr	Qtr	Qtr	Half	Half	Total
Time of possession	07:11	04:49	04:16	01:35	12:00	05:51	17:51
3rd Down Conversions	1/4	1/2	0/1	0/0	2/6	0/1	2/7
Average field position	J30	J28	J40	J18	J29	J27	J28
4th Down Conversions	0/1	0/1	0/1	0/0	0/2	0/1	0/3

**Drive Chart (By Quarter)** 

		Dr	ive Sta	_		Drive	Ended	Consu	med
Team	Qtr	Spot	Time	Obtained	Spot	Time	How Lost	PI-Yds	TOP RZ
USJ	1st	J21	12:00	Kickoff	J25	10:32	Punt	3-4	1:28
WEBB	1st	W35	10:32	Punt	J00	06:47 *	TOUCHDOWN	9-65	3:45
USJ	1st	J30	06:47	Kickoff	W35	03:20	Downs	9-35	3:27
WEBB	1st	W35	03:20	Downs	W31	02:16	Punt	34	1:04
USJ	1st	J40	02:16	Punt	J34	11:49	Punt	66	2:27
WEBB	2nd	W47	11:49	Punt	J18	07:07	Missed FG	9-35	4:42 #
USJ	2nd	J20	07:07	Missed FG	W27	02:31	Downs	10-53	4:36
WEBB	2nd	W27	02:31	Downs	J00	00:02 *	TOUCHDOWN	8-73	2:29 #
USJ	2nd	J37	00:02	Kickoff	J37	00:00	End of half	0-0	0:02
WEBB	3rd	W36	12:00	Kickoff	J00	07:31 *	TOUCHDOWN	10-64	4:29 #
USJ	3rd	J34	07:31	Kickoff	W23	06:01	Interception	4-43	1:30
WEBB	3rd	W20	06:01	Interception	J46	03:28	Fumble	7-34	2:33
USJ	3rd	J46	03:28	Fumble	W09	00:42	Downs	7-45	2:46 #
WEBB	3rd	W09	00:42	Downs	J05	07:33	Fumble	10-86	5:09 #
USJ	4th	J05	07:33	Fumble	J00	07:19 *	SAFETY	25	0:14
WEBB	4th	W36	07:19	Kickoff	J23	01:21	Downs	10-41	5:58
USJ	4th	J24	01:21	Downs	J24	01:08	Interception	1-0	0:13
WEBB	4th	J00	01:08	Interception	J00	01:08 *	TOUCHDOWN	0-0	0:00
USJ	4th	J26	01:00	Kickoff	W40	00:00	End of half	3-34	1:00

## **Defensive Statistics**

# Defensive Statistics (Final) The Automated ScoreBook

Webb School Knoxvill vs Univ. S. of Jackson (Dec 03, 2009 at Cookeville, Tenn.)

WCDD 3	CHOOL	171						Jackso	-			
## Webb School Knox	vill Sol	o As	t Tota	al TFL	/Yds	FF FR	-Yds	Int-Yds	BrUp B	kd Sad	k/Yds	QBH
18 Whiteside, Donov		5	1	6 1.!	5/7						1/5	
76 Little, Hunter		3	3	6 1.!	5/4						1/2	2
33 Waters, Tre'		3	3	6 0.!	5/1							
4 Alexander, Justi		4		4 1.0	0/2				1			
1 Berube, Jason		2	2	4 0.!	5/2				1			
54 Campbell, Graham		2	1	3								
26 Berube, Bryan		1	2	3				1-0	1			-
27 Carillon, Michae		1	1	2					1			
57 Saas,Jake		1	1	2		1						
6 Nabors, Chad		1	1	2								
32 Peterson, Gordon		1		1								
80 Butler, Neil		1		1								
5 Blance, Aaron			1	1				1-32				
16 Dolinak,Jim			1	1								
71 Werner, Jay			1	1								
17 Blakley, Trey									1			
TM TEAM												
## Univ. S. of Jackson	Solo A	st T	otal T	FL/Y	ds FF	FR-Y	ds In	t-Yds Br	Up Blkd	Sack/	Yds QE	зн
40 Mayhall,Lee	9	4	13	2.0/5	1	1-0			1 .			
17 Overbey, Preston	7	1	8		1	1-0						
88 Cain, Jonathan	7		7	2.0/5								
54 McWherter, Walke	6	1	7									
83 Bright, Dusty	3	4	7									
21 Dietz, Eric	6		6	2.0/7								
86 Hall,Grady	3	3	6	1.0/1								
37 Hardin,Tyler	2	3	5	1.0/3								
55 Weiner, Matthew	2	2	4									
79 Sharma, Dhun	2	2	4									
19 Murray,Roger	2		2		1							
66 Mansfield, Grant	1		1									

### **Participation Report**

# Participation Report (Final) The Automated ScoreBook

Webb School Knoxvill vs Univ. S. of Jackson (Dec 03, 2009 at Cookeville, Tenn.)

Webb School Knoxvill: 1-Berube, Jason, 3-Wilhoite, David, 4-Alexander, Justi, 5-Blance, Aaron, 6-Nabors, Chad, 10-Wormsley, Parker, 14-Grayson, Jack, 16-Dolinak, Jim, 17-Blakley, Trey, 18-Whiteside, Donov, 19-Martin, Neel, 20-Blance, Caleb, 22-Jones, Jarvus, 23-Johnson, Clark, 26-Berube, Bryan, 27-Carillon, Michae, 32-Peterson, Gordon, 33-Waters, Tre', 54-Campbell, Graham, 55-Letsinger, Luke, 57-Saas, Jake, 71-Werner, Jay, 76-Little, Hunter, 80-Butler, Neil.

**Univ. S. of Jackson**: 11-Overbey, Jake, 17-Overbey, Preston, 19-Murray, Roger, 21-Dietz, Eric, 33-Jones, Tyler, 37-Hardin, Tyler, 40-Mayhall, Lee, 54-McWherter, Walke, 55-Weiner, Matthew, 66-Mansfield, Grant, 79-Sharma, Dhun, 81-Martindale, Aust, 82-Martindale, Mill, 83-Bright, Dusty, 86-Hall, Grady, 88-Cain, Jonathan.

#### **Box Score**

#### **Box Score (Final)**

#### Webb School Knoxvill vs Univ. S. of Jackson (Dec 03, 2009 at Cookeville, Tenn.)

```
2 3 4
Score by Quarters
                      1
                                   Score
 ______
Webb School Knoxvill 7 7 7 9 - 30
                                            Record: (12-1)
Univ. S. of Jackson. 0 0
                           0 0 - 0
                                            Record: (11-2)
Scoring Summary:
1st 06:47 WEBB - Wilhoite,David 20 yd pass from Wormsley,Parker (Martin,Neel kick), 9-65 3:45, WEBB 7
- USJ 0
2nd 00:02 WEBB - Johnson, Clark 8 yd pass from Wormsley, Parker (Martin, Neel kick), 8-73 2:29, WEBB 14
 USJ 0
3rd 07:31 WEBB - Blance, Aaron 5 yd run (Martin, Neel kick), 10-64 4:29, WEBB 21 - USJ 0
4th 07:19 WEBB - TEAM safety, , WEBB 23 - USJ 0
   01:08 WEBB - Blance, Aaron 32 yd interception return (Martin, Neel kick), , WEBB 30 - USJ 0
                                  WEBB
                                            USJ
FIRST DOWNS.....
                                    22
                                             12
RUSHES-YARDS (NET).....
                                54-292
                                          20-72
PASSING YDS (NET).....
                                   117
                                            150
Passes Att-Comp-Int.....
                                11 - 7 - 0
                                        25-10-2
TOTAL OFFENSE PLAYS-YARDS.....
                                         45-222
                                65-409
Fumble Returns-Yards.....
                                   0 - 0
                                            0-0
Punt Returns-Yards.....
                                  1-16
                                            1-2
Kickoff Returns-Yards.....
                                  2-5
                                           5-26
Interception Returns-Yards....
                                  2-32
                                            0 - 0
Punts (Number-Avg).....
                                1-31.0
                                         2-38.0
Fumbles-Lost.....
                                   6-2
                                            2-0
Penalties-Yards.....
                                  6-50
                                           8-76
                                 30:09
Possession Time.....
                                          17:51
Third-Down Conversions...... 4 of 9
                                        2 of 7
Fourth-Down Conversions..... 0 of 1
                                        0 of 3
Red-Zone Scores-Chances.....
                                  2-4
                                           0 - 1
Sacks By: Number-Yards.....
                                   2-7
                                            0 - 0
RUSHING: Webb School Knoxvill-Blance, Caleb 33-192; Blance, Aaron 13-90;
Wormsley,Parker 3-10; Jones,Jarvus 1-2; TEAM 2-1; Carillon,Michae 2-minus 3.
Univ. S. of Jackson-Dietz, Eric 7-41; Overbey, Jake 13-31.
PASSING: Webb School Knoxvill-Wormsley, Parker 7-10-0-117; TEAM 0-1-0-0.
Univ. S. of Jackson-Overbey, Jake 10-25-2-150.
RECEIVING: Webb School Knoxvill-Wilhoite, David 3-41; Johnson, Clark 3-38;
Carillon, Michae 1-38. Univ. S. of Jackson-Overbey, Preston 4-61; Bright, Dusty
4-53; Dietz, Eric 2-36.
INTERCEPTIONS: Webb School Knoxvill-Blance, Aaron 1-32; Berube, Bryan 1-0.
Univ. S. of Jackson-None.
FUMBLES: Webb School Knoxvill-Blance, Caleb 2-1; TEAM 2-0; Wormsley, Parker
1-1; Nabors, Chad 1-0. Univ. S. of Jackson-Dietz, Eric 1-0; Overbey, Jake 1-0.
Stadium: Tucker Stadium
                              Attendance: 0
Kickoff time: 3:37 p.m End of Game: 5:55
                                             Total elapsed time: 2:19
Officials: Referee: Randy Fairbanks; Umpire: Wayne Carter; Linesman: Mike Winnie;
Line judge: Danny Edwards; Back judge: Jim Cash; Field judge: ECO Bargerstock;
Scorer: Layman/Morris;
Temperature: 39
                      Wind: WNW 6
                                      Weather: Cloudy
Offensive MVP: #20 Caleb Blance (Webb)
Defensive MVP: #26 Bryan Berube (Webb)
```

Webb School Knoxvill vs Univ. S. of Jackson (Dec 03, 2009 at Cookeville, Tenn.)

SACKS (UA-A): Webb School Knoxvill-Little, Hunter 1-0; Whiteside, Donov 1-0. Univ. S. of Jackson-None.

TACKLES (UA-A): Webb School Knoxvill-Whiteside, Donov 5-1; Little, Hunter 3-3; Waters, Tre' 3-3; Alexander, Justi 4-0; Berube, Jason 2-2; Campbell, Graham 2-1; Berube, Bryan 1-2; Saas, Jake 1-1; Nabors, Chad 1-1; Carillon, Michae 1-1; Peterson, Gordon 1-0; Butler, Neil 1-0; Blance, Aaron 0-1; Dolinak, Jim 0-1; Werner, Jay 0-1. Univ. S. of Jackson-Mayhall, Lee 9-4; Overbey, Preston 7-1; Cain, Jonathan 7-0; McWherter, Walke 6-1; Bright, Dusty 3-4; Dietz, Eric 6-0; Hall, Grady 3-3; Hardin, Tyler 2-3; Weiner, Matthew 2-2; Sharma, Dhun 2-2; Murray, Roger 2-0; Mansfield, Grant 1-0.

#### Player participation:

Webb School Knoxvill: 1-Berube, Jason, 3-Wilhoite, David, 4-Alexander, Justi, 5-Blance, Aaron, 6-Nabors, Chad, 10-Wormsley, Parker,

14-Grayson, Jack, 16-Dolinak, Jim, 17-Blakley, Trey, 18-Whiteside, Donov, 19-Martin, Neel, 20-Blance, Caleb, 22-Jones, Jarvus,

23-Johnson, Clark, 26-Berube, Bryan, 27-Carillon, Michae, 32-Peterson, Gordon, 33-Waters, Tre', 54-Campbell, Graham, 55-Letsinger, Luke,

57-Saas, Jake, 71-Werner, Jay, 76-Little, Hunter, 80-Butler, Neil.

Univ. S. of Jackson: 11-Overbey, Jake, 17-Overbey, Preston, 19-Murray, Roger, 21-Dietz, Eric, 33-Jones, Tyler, 37-Hardin, Tyler,

40-Mayhall, Lee, 54-McWherter, Walke, 55-Weiner, Matthew, 66-Mansfield, Grant, 79-Sharma, Dhun, 81-Martindale, Aust,

82-Martindale, Mill, 83-Bright, Dusty, 86-Hall, Grady, 88-Cain, Jonathan.

### Play-by-Play Summary

#### Play-by-Play Summary The Automated ScoreBook

# Webb School Knoxvill vs Univ. S. of Jackson (Dec 03, 2009 at Cookeville, Tenn.) 1st Quarter

```
Blakley, Trey kickoff 34 yards to the USJ26, Martindale, Aust return -5 yards to the USJ21 (Berube, Bryan).
Usi
     1-10 at Usj21
                       Overbey, Jake pass incomplete to Dietz, Eric, QB hurry by Little, Hunter.
                       Overbey, Jake pass complete to Overbey, Preston for 9 yards to the USJ30 (Waters, Tre'; Campbell, Graham).
Usj
     2-10 at Usj21
Usj
     3-1
            at Usj30
                       PENALTY USJ Encroachment 5 yards to the USJ25.
            at Usj25
                       Overbey, Jake pass incomplete to Martindale, Aust.
Usj
     3-6
                       Overbey, Preston punt 41 yards to the WEBB34, fair catch by Carillon, Michae.
Usj
     4-6
            at Usj25
                       Drive: 3 plays, 4 yards, TOP 01:28
Webb 1-10 at Webb34 WEBB SCHOOL KNOXVILL drive start at 10:32.
Webb 1-10 at Webb34 WEBB ball on WEBB35.
Webb 1-10
            at Webb35 Blance, Aaron rush for 14 yards to the WEBB49, 1ST DOWN WEBB, out-of-bounds (Mayhall, Lee).
Webb 1-10 at Webb49 Blance, Caleb rush for 1 yard to the 50 yardline (Sharma, Dhun; Hall, Grady).
Webb 2-9
            at Webb50 Blance, Aaron rush for 5 yards to the USJ45 (Overbey, Preston).
Webb 3-4
                       Blance, Caleb rush for 5 yards to the USJ40, 1ST DOWN WEBB (Bright, Dusty).
            at Usj45
Webb 1-10 at Usj40
                       Blance, Caleb rush for 4 yards to the USJ36 (McWherter, Walke).
                       Wormsley, Parker pass complete to Johnson, Clark for 11 yards to the USJ25, 1ST DOWN
Webb 2-6
            at Usj36
WEBB (Cain, Jonathan)
                       Blance, Caleb rush for 5 yards to the USJ20 (Overbey, Preston).
Webb 1-10 at Usj25
Webb 2-5
            at Usj20
                       Wormsley, Parker pass incomplete to Carillon, Michae (Mayhall, Lee).
Webb 3-5
            at Usj20
                       Wormsley, Parker pass complete to Wilhoite, David for 20 yards to the USJO, 1ST DOWN WEBB, TOUCHDOWN,
clock 06:47.
                       Martin, Neel kick attempt good.
                       Webb School Knoxvill 7, Univ. S. of Jackson 0
                       Drive: 9 plays, 65 yards, TOP 03:45
                       Blakley, Trey kickoff 34 yards to the USJ26, Dietz, Eric return 0 yards to the USJ26, fumble by Dietz, Eric
recovered by USJ Dietz, Eric at USJ30.
     1-10 at Usj30
                       UNIV. S. OF JACKSON drive start at 06:47, USJ ball on USJ30.
Usi
Usj
      1-10 at Usj30
                       Dietz, Eric rush for 2 yards to the USJ32 (Berube, Jason; Little, Hunter).
                       Overbey, Jake pass complete to Overbey, Preston for 27 yards to the WEBB41, 1ST DOWN USJ (Berube, Jason).
            at Usj32
Usj
     2-8
     1-10 at Webb41 Overbey, Jake rush for 2 yards to the WEBB39 (Saas, Jake; Werner, Jay).
Usj
Usj
     2-8
            at Webb39 Overbey, Jake rush for 5 yards to the WEBB34 (Waters, Tre').
     3-3
            at Webb34 Overbey, Jake rush for 3 yards to the WEBB31, 1ST DOWN USJ (Whiteside, Donov).
Usj
     1-10
           at Webb31 Overbey, Jake pass incomplete to Bright, Dusty.
Usj
            at Webb31 PENALTY USJ Encroachment 4 yards to the WEBB35.
Usj
Usj
     2-14
           at Webb35 Overbey, Jake pass incomplete.
     3-14 at Webb35 Overbey, Jake pass incomplete to Overbey, Preston (Blakley, Trey), QB hurry by Berube, Bryan.
Usj
Usj
     4-14 at Webb35 Overbey, Jake pass incomplete to Bright, Dusty, QB hurry by Little, Hunter.
                       Drive: 9 plays, 35 yards, TOP 03:27
Webb 1-10 at Webb35 WEBB SCHOOL KNOXVILL drive start at 03:20.
Webb 1-10
           at Webb35 Wormsley, Parker pass incomplete to Johnson, Clark.
Webb 2-10
            at Webb35 Blance, Caleb rush for 2 yards to the WEBB37 (Sharma, Dhun).
Webb 3-8
            at Webb37 Blance, Aaron rush for loss of 6 yards to the WEBB31 (Dietz, Eric).
Webb 4-14 at Webb31 Grayson, Jack punt 31 yards to the USJ38, Bright, Dusty return 2 yards to the USJ40 (Nabors, Chad).
                       Drive: 3 plays, minus 4 yards, TOP 01:04
Usj
     1-10 at Usj40
                       UNIV. S. OF JACKSON drive start at 02:16.
Usj
     1-10 at Usj40
                       Overbey, Jake pass incomplete to Martindale, Aust.
Usj
     2-10 at Usj40
                       Overbey, Jake pass complete to Overbey, Preston for 10 yards to the 50 yardline, 1ST DOWN USJ.
                       Overbey, Jake rush for 1 yard to the WEBB49 (Little, Hunter).
Usj
     1-10 at Usj50
Usj
     2-9
            at Webb49 Overbey, Jake rush for loss of 4 yards to the USJ47 (Berube, Jason; Little, Hunter), PENALTY USJ holding 10 yards
to the USJ37.
     2-23 at Usj37
Usj
                       2nd and 23.
Usi
     2-23 at Usj37
                       Overbey, Jake pass incomplete to Rushing, Chase (Alexander, Justi).
     3-23 at Usj37
                       Dietz, Eric rush for loss of 3 yards to the USJ34 (Whiteside, Donov; Waters, Tre').
Usi
```

Drive: 6 plays, minus 6 yards, TOP 02:27

Webb School Knoxvill 7, Univ. S. of Jackson 0

#### 2nd Quarter

```
4-26 at Usj34 Start of 2nd quarter, clock 12:00.
Usj
Usi
     4-26 at Usj34 Overbey, Preston punt 35 yards to the WEBB31, Carillon, Michae return 16 yards to the WEBB47
(Mansfield, Grant).
                     Drive: 6 plays, minus 6 yards, TOP 02:27
Webb 1-10 at Webb47
                        WEBB SCHOOL KNOXVILL drive start at 11:49.
Webb 1-10 at Webb47
                        Blance, Caleb rush for 3 yards to the 50 yardline (Weiner, Matthew).
Webb 2-7
           at Webb50
                        Wormsley, Parker pass complete to Wilhoite, David for 10 yards to the USJ40, 1ST DOWN
WEBB (Overbey, Preston).
Webb 1-10 at Usi40 Timeout Webb School Knoxvill, clock 10:45.
Webb 1-10 at Usj40 Blance, Caleb rush for 8 yards to the USJ32 (Bright, Dusty; Hall, Grady).
           at Usj32 Blance, Caleb rush for 8 yards to the USJ24, 1ST DOWN WEBB (McWherter, Walke).
Webb 2-2
Webb 1-10 at Usj24
                     TEAM rush for no gain to the USJ24, fumble by TEAM recovered by WEBB Harrison, Tyler at USJ24.
Webb 2-10 at Usj24 Wormsley, Parker pass incomplete to Johnson, Clark (Mayhall, Lee), PENALTY USJ pass interference 12 yards to
the USJ12, 1ST DOWN WEBB, NO PLAY.
Webb 1-10 at Usj12 Blance, Caleb rush for loss of 3 yards to the USJ15 (Hardin, Tyler).
Webb 2-13 at Usj15 PENALTY WEBB false start 5 yards to the USJ20.
Webb 2-18 at Usj20 Blance, Aaron rush for 2 yards to the USJ18 (Mayhall, Lee).
Webb 3-16 at Usj18 Timeout Webb School Knoxvill, clock 07:20.
Webb 3-16 at Usj18 Wormsley, Parker pass incomplete to Johnson, Clark.
Webb 4-16 at Usj18 Martin, Neel field goal attempt from 35 MISSED - short, spot at USJ20, clock 07:07.
                     Drive: 9 plays, 35 yards, TOP 04:42
     1-10 at Usj20 UNIV. S. OF JACKSON drive start at 07:07.
     1-10 at Usj20 Overbey, Jake pass complete to Bright, Dusty for 17 yards to the USJ37, 1ST DOWN USJ, out-of-bounds
Usi
(Carillon, Michae).
     1-10 at Usj37 Dietz, Eric rush for 4 yards to the USJ41 (Berube, Bryan; Waters, Tre').
Usj
Usi
     2-6
           at Usj41 Overbey, Jake sacked for loss of 2 yards to the USJ39 (Little, Hunter).
Usj
     3-8
           at Usj39 Overbey, Jake pass complete to Overbey, Preston for 15 yards to the WEBB46, 1ST DOWN
USJ (Campbell, Graham).
     1-10 at Webb46
                        Overbey, Jake rush for 9 yards to the WEBB37 (Blance, Aaron; Little, Hunter).
     2-1
           at Webb37
                        Overbey, Jake pass complete to Dietz, Eric for 4 yards to the WEBB33, 1ST DOWN USJ (Waters, Tre').
Usj
                        Dietz, Eric rush for 4 yards to the WEBB29 (Alexander, Justi).
Usi
     1-10 at Webb33
Usj
     2-6
           at Webb29
                        Overbey, Jake pass incomplete to Martindale, Aust (Carillon, Michae).
                        Overbey, Jake rush for 2 yards to the WEBB27 (Whiteside, Donov).
Usj
     3-6
           at Webb29
Usi
     4-4
           at Webb27
                        Timeout Univ. S. of Jackson, clock 02:36.
                        Overbey, Jake pass incomplete to Overbey, Preston (Berube, Jason).
Usj
     4-4
           at Webb27
                     Drive: 10 plays, 53 yards, TOP 04:36
Webb 1-10 at Webb27
                        WEBB SCHOOL KNOXVILL drive start at 02:31.
Webb 1-10 at Webb27
                        Blance, Aaron rush for loss of 3 yards to the WEBB24 (Cain, Jonathan).
Webb 2-13 at Webb24
                        PENALTY WEBB Encroachment 5 yards to the WEBB19.
Webb 2-18 at Webb19
                        Wormsley, Parker pass complete to Carillon, Michae for 38 yards to the USJ43, 1ST DOWN
WEBB (Mayhall, Lee).
Webb 1-10 at Usj43 Blance, Caleb rush for 4 yards to the USJ39 (McWherter, Walke).
           at Usj39 Wormsley, Parker pass complete to Johnson, Clark for 19 yards to the USJ20, 1ST DOWN
Webb 2-6
WEBB (Cain, Jonathan).
Webb 1-10 at Usj20 TEAM rush for no gain to the USJ20, fumble by TEAM recovered by WEBB Wormsley, Parker at USJ19
(Murray, Roger).
Webb 2-9
           at Usj19
                    Timeout Webb School Knoxvill, clock 00:20.
                     Wormsley, Parker pass complete to Wilhoite, David for 11 yards to the USJ8, 1ST DOWN WEBB (Dietz, Eric).
Webb 2-9
           at Usj19
Webb 1-G
           at Usj08
                     TEAM pass incomplete.
                     Wormsley, Parker pass complete to Johnson, Clark for 8 yards to the USJ0, TOUCHDOWN, clock 00:02.
Webb 2-G
           at Usj08
                     Martin, Neel kick attempt good.
                     Webb School Knoxvill 14, Univ. S. of Jackson 0
                     Drive: 8 plays, 73 yards, TOP 02:29
```

Blakley, Trey kickoff 33 yards to the USJ27, Bright, Dusty return 10 yards to the USJ37 (Butler, Neil).

Usj 1-10 at Usj37 UNIV. S. OF JACKSON drive start at 00:02.

Usj 1-10 at Usj37 End of half, clock 00:00.

#### Webb School Knoxvill 14, Univ. S. of Jackson 0

#### 3rd Quarter

```
1-10 at Usj37 Start of 3rd guarter, clock 12:00.
Usj
Usi
     1-10 at Usj37 PENALTY USJ delay of game 2 yards to the USJ35.
                     Jones, Tyler kickoff 35 yards to the WEBB30, Blance, Aaron return 6 yards to the WEBB36 (Cain, Jonathan).
Webb 1-10 at Webb36
                        WEBB SCHOOL KNOXVILL drive start at 12:00.
Webb 1-10 at Webb36
                        Blance, Caleb rush for 10 yards to the WEBB46, 1ST DOWN WEBB (Mayhall, Lee).
                        Blance, Caleb rush for loss of 1 yard to the WEBB45, fumble forced by Mayhall, Lee, fumble by Blance, Caleb
Webb 1-10 at Webb46
recovered by WEBB Blance, Caleb at USJ45.
          at Usj45 Wormsley, Parker rush for 2 yards to the USJ43, 1ST DOWN WEBB (Hall, Grady).
Webb 2-1
Webb 1-10 at Usi43 Blance, Aaron rush for 2 yards to the USJ41 (Dietz, Eric).
           at Usj41 Blance, Caleb rush for 9 yards to the USJ32, 1ST DOWN WEBB (McWherter, Walke).
Webb 2-8
Webb 1-10 at Usj32 Blance, Caleb rush for 14 yards to the USJ18 (Mayhall, Lee), PENALTY WEBB holding 10 yards to the USJ28.
Webb 1-6
           at Usj28 1st and 6.
Webb 1-6
           at Usj28 Blance, Aaron rush for 1 yard to the USJ27 (McWherter, Walke; Bright, Dusty).
           at Usj27 Blance, Caleb rush for 15 yards to the USJ12, 1ST DOWN WEBB (Cain, Jonathan).
Webb 2-5
Webb 1-10 at Usj12 Blance, Caleb rush for 7 yards to the USJ5 (Dietz, Eric).
           at Usj05 Blance, Aaron rush for 5 yards to the USJ0, 1ST DOWN WEBB, TOUCHDOWN, clock 07:31.
Webb 2-3
                     Martin, Neel kick attempt good.
                     Webb School Knoxvill 21, Univ. S. of Jackson 0
                     Drive: 10 plays, 64 yards, TOP 04:29
                     Blakley, Trey kickoff 38 yards to the USJ22, Dietz, Eric return 12 yards to the USJ34 (Little, Hunter).
     1-10 at Usj34 UNIV. S. OF JACKSON drive start at 07:31.
Usi
     1-10 at Usj34 Overbey, Jake pass complete to Bright, Dusty for 21 yards to the WEBB45, 1ST DOWN USJ (Berube, Jason).
Usj
     1-10 at Webb45 Overbey, Jake pass complete to Bright, Dusty for 17 yards to the WEBB28, 1ST DOWN
Usj
USJ (Carillon, Michae; Berube, Bryan), PENALTY WEBB holding declined.
     1-10 at Webb28 Overbey, Jake rush for 5 yards to the WEBB23 (Whiteside, Donov).
Usj
           at Webb23 Overbey, Jake pass intercepted by Berube, Bryan at the WEBBO, Berube, Bryan return 0 yards to the WEBBO
Usj
     2-5
(Overbey, Preston), touchback.
                     Drive: 4 plays, 43 yards, TOP 01:30
Webb 1-10 at Webb20
                        WEBB SCHOOL KNOXVILL drive start at 06:01.
Webb 1-10 at Webb20
                        Blance, Aaron rush for 7 yards to the WEBB27 (Mayhall, Lee).
                        Blance, Caleb rush for 8 yards to the WEBB35, 1ST DOWN WEBB (Overbey, Preston).
Webb 2-3
           at Webb27
                        Blance, Caleb rush for 20 yards to the USJ45, 1ST DOWN WEBB (Mayhall, Lee; Bright, Dusty).
Webb 1-10 at Webb35
Webb 1-10 at Usj45 Blance, Caleb rush for 2 yards to the USJ43 (Overbey, Preston).
           at Usj43 Blance, Caleb rush for 7 yards to the USJ36 (Mayhall, Lee).
Webb 2-8
Webb 3-1
           at Usj36 Carillon, Michae rush for loss of 2 yards to the USJ38 (Cain, Jonathan), PENALTY WEBB holding 10 yards to the
USJ48.
Webb 3-13 at Usj48 3rd and 13.
Webb 3-13 at Usj48 Wormsley, Parker rush for no gain to the USJ48, fumble forced by Murray, Roger, fumble by Wormsley, Parker
recovered by USJ Overbey, Preston at USJ46.
                     Drive: 7 plays, 34 yards, TOP 02:33
Usj
     1-10 at Usj46 UNIV. S. OF JACKSON drive start at 03:28.
Usj
     1-10 at Usj46 Overbey, Jake pass complete to Bright, Dusty for loss of 2 yards to the USJ44 (Alexander, Justi).
     2-12 at Usj44 Overbey, Jake rush for 13 yards to the WEBB43, 1ST DOWN USJ (Peterson, Gordon).
Usi
     1-10 at Webb43 Overbey, Jake pass complete to Dietz, Eric for 32 yards to the WEBB11, 1ST DOWN USJ (Alexander, Justi).
Usi
                        Overbey, Jake rush for no gain to the WEBB11, fumble forced by Saas, Jake, fumble by Overbey, Jake
     1-10 at Webb11
recovered by USJ TEAM at WEBB11.
     2-10 at Webb11 Overbey, Jake pass incomplete to Martindale, Aust (Berube, Bryan).
Usj
                        Overbey, Jake rush for 2 yards to the WEBB9 (Whiteside, Donov).
Usj
     3-10 at Webb11
Usj
     4-8
           at Webb09
                        Timeout Univ. S. of Jackson, clock 00:50.
           at Webb09
                        Overbey, Jake pass incomplete to Overbey, Preston.
     4-8
Usi
                     Drive: 7 plays, 45 yards, TOP 02:46
Webb 1-10 at Webb09
                        WEBB SCHOOL KNOXVILL drive start at 00:42.
Webb 1-10 at Webb09
                        Blance, Caleb rush for 9 yards to the WEBB18 (Bright, Dusty; Mayhall, Lee), PENALTY WEBB illegal block 10
yards to the WEBB8.
```

Webb School Knoxvill 21, Univ. S. of Jackson 0

Drive: 2 plays, 5 yards, TOP 05:09

Blance, Caleb rush for 6 yards to the WEBB14 (McWherter, Walke).

Webb 1-11 at Webb08 Webb 1-11 at Webb08

#### 4th Ouarter

```
Webb 2-5
           at Webb14
                        Start of 4th quarter, clock 12:00.
Webb 2-5
           at Webb14
                        Blance, Aaron rush for 58 yards to the USJ28, 1ST DOWN WEBB, out-of-bounds (Dietz, Eric).
Webb 1-10 at Usj28 Blance, Caleb rush for 2 yards to the USJ26 (Weiner, Matthew).
Webb 2-8
           at Usj26 Blance, Caleb rush for 2 yards to the USJ24 (Hardin, Tyler).
Webb 3-6
           at Usj24 Wormsley, Parker rush for 6 yards to the USJ18, 1ST DOWN WEBB (Mayhall, Lee; Overbey, Preston).
Webb 1-10 at Usj18 Blance, Caleb rush for 2 yards to the USJ16 (Hall, Grady; Hardin, Tyler), PENALTY USJ face mask 7 yards to the
USJ9.
Webb 1-1
           at Usi09 1st and 1.
           at Usj09 Blance, Aaron rush for loss of 4 yards to the USJ13 (Mayhall, Lee).
Webb 1-1
Webb 2-5
           at Usj13 Blance, Caleb rush for 3 yards to the USJ10 (Sharma, Dhun).
           at Usj10 Blance, Caleb rush for 3 yards to the USJ7, fumble forced by Overbey, Preston, fumble by Blance, Caleb recovered
Webb 3-2
by USJ Mayhall, Lee at USJ5.
                     Drive: 10 plays, 86 yards, TOP 05:09
     1-10 at Usj05 UNIV. S. OF JACKSON drive start at 07:33.
Usj
     1-10 at Usj05 Overbey, Jake pass incomplete to Overbey, Preston.
Usj
     2-10 at Usj05 Overbey, Jake sacked for loss of 5 yards to the USJ0 (Whiteside, Donov), TEAM safety, clock 07:19, PENALTY USJ
Usj
intentional grounding 20 yards to the USJO.
                     Webb School Knoxvill 23, Univ. S. of Jackson 0
                     Drive: 2 plays, minus 5 yards, TOP 00:14
                     Overbey, Preston kickoff 63 yards to the WEBB37, Nabors, Chad return 0 yards to the WEBB37, fumble by
Nabors, Chad recovered by WEBB TEAM at WEBB36.
Webb 1-10 at Webb36 WEBB SCHOOL KNOXVILL drive start at 07:19, WEBB ball on WEBB36.
                        Blance, Caleb rush for 2 yards to the WEBB38 (Hardin, Tyler; Weiner, Matthew).
Webb 1-10 at Webb36
Webb 2-8 at Webb38 Blance, Caleb rush for 9 yards to the WEBB47, 1ST DOWN WEBB (Cain, Jonathan), PENALTY USJ face mask
16 yards to the USJ37, 1ST DOWN WEBB.
Webb 1-10 at Usj37 1st and 10.
Webb 1-10 at Usj37 Blance, Caleb rush for 3 yards to the USJ34 (McWherter, Walke).
Webb 2-7
           at Usj34 Carillon, Michae rush for loss of 1 yard to the USJ35 (Dietz, Eric).
Webb 3-8
           at Usj35 Blance, Caleb rush for 8 yards to the USJ27, 1ST DOWN WEBB (Hardin, Tyler; Mayhall, Lee).
Webb 1-10 at Usj27
                     Timeout Webb School Knoxvill, clock 04:15
Webb 1-10 at Usj27 Blance, Aaron rush for 6 yards to the USJ21 (Bright, Dusty).
Webb 2-4
           at Usj21 Blance, Caleb rush for loss of 1 yard to the USJ22 (Hall, Grady), PENALTY WEBB holding 10 yards to the USJ32.
Webb 2-15 at Usj32 2nd and 15.
Webb 2-15 at Usj32 Jones, Jarvus rush for 2 yards to the USJ30 (Sharma, Dhun; Weiner, Matthew).
Webb 3-13 at Usj30 Timeout Webb School Knoxvill, clock 02:13.
Webb 3-13 at Usj30 Blance, Aaron rush for 3 yards to the USJ27 (Bright, Dusty).
                     Blance, Caleb rush for 4 yards to the USJ23 (Hall, Grady).
Webb 4-10 at Usj27
                     Drive: 10 plays, 41 yards, TOP 05:58
     1-10 at Usj23 UNIV. S. OF JACKSON drive start at 01:21.
     1-10 at Usj23 USJ ball on USJ24.
Usj
Usi
     1-10 at Usj24 Overbey, Jake pass intercepted by Blance, Aaron at the USJ32, Blance, Aaron return 32 yards to the USJ0,
TOUCHDOWN, clock 01:08.
                     Drive: 1 plays, 0 yards, TOP 00:13
                     Martin, Neel kick attempt good.
                     Webb School Knoxvill 30, Univ. S. of Jackson 0
                     Blakley, Trey kickoff 39 yards to the USJ21, Martindale, Aust return 5 yards to the USJ26
(Nabors, Chad; Dolinak, Jim).
```

1-10 at Usj26 UNIV. S. OF JACKSON drive start at 01:00. Usj

- 1-10 at Usj26 Dietz, Eric rush for 20 yards to the USJ46, 1ST DOWN USJ (Alexander, Justi). Usi
- Usj 1-10 at Usj46 Dietz, Eric rush for 13 yards to the WEBB41, 1ST DOWN USJ (Campbell, Graham).
- Usj 1-10 at Webb41 Dietz, Eric rush for 1 yard to the WEBB40 (Waters, Tre').
- Usi 2-9 at Webb40 End of game, clock 00:00.

Drive: 3 plays, 34 yards, TOP 01:00

#### FINAL SCORE

Webb School Knoxvill 30, Univ. S. of Jackson 0

November 7 - December 5, 2008





November 5 - December 4, 2004






November 7 - December 5, 2003





November 8 - December 6, 2002





November 2 - November 30, 2001





November 3 - December 1, 2000





#### **Box Score**

Box Score (Final)

Christ Presby. Acad. vs U. School of Jackson (Dec. 1, 2000 at Murfreesboro, TN)

#### 

#### Scoring Summary:

2nd 11:24 CPA - LATIMER, D. 11 yd run (WILLIAMS, D. kick), 17-89 8:11, CPA 7 - USJ 0
 09:29 USJ - ROBERTSON, J. 27 yd pass from DELOACH, R. (METCALF, A. kick), 6-79 1:55, CPA 7 - USJ 7
 09:10 CPA - STONE, B. 73 yd pass from ATCHISON, B. (WILLIAMS, D. kick failed), 1-73 0:19, CPA 13 - USJ 7
 07:23 USJ - FAY, G. 1 yd run (METCALF, A. kick), 4-83 1:47, CPA 13 - USJ 14
 05:34 USJ - FAY, G. 1 yd run (METCALF, A. kick), 5-48 1:22, CPA 13 - USJ 21
 04:26 CPA - LATIMER, D. 11 yd run (STONE, B. pass), 3-53 1:08, CPA 21 - USJ 21
 04:06 CPA - ATCHISON, B. 8 yd run (WILLIAMS, D. kick), 1-8 0:05, CPA 28 - USJ 21
 01:27 CPA - WALLACE, C. 57 yd run (WILLIAMS, D. kick), 2-55 0:58, CPA 35 - USJ 21
 4th 11:10 CPA - LATIMER, D. 1 yd run (WILLIAMS, D. kick), 14-80 8:18, CPA 42 - USJ 21
 08:11 CPA - ATCHISON, B. 23 yd run (WILLIAMS, D. kick), 4-43 0:56, CPA 49 - USJ 21
 00:14 USJ - PAYNE, F. 6 yd pass from DELOACH, R. (METCALF, A. kick blockd), 6-63 2:19, CPA 49 - USJ 27

	CPA	USJ
FIRST DOWNS	18	21
RUSHES-YARDS (NET)	43-281	27-93
PASSING YDS (NET)	111	402
Passes Att-Comp-Int	7-3-1	43-19-2
TOTAL OFFENSE PLAYS-YARDS	50-392	70-495
Fumble Returns-Yards	0-0	0-0
Punt Returns-Yards	0 - 0	0-0
Kickoff Returns-Yards	3-84	8-69
Interception Returns-Yards	2-15	1-9
Punts (Number-Avg)	2-14.5	1-33.0
Fumbles-Lost	0 - 0	1-1
Penalties-Yards	6-53	10-75
Possession Time	23:34	24:26
Sacks By: Number-Yards	3-18	1-2

RUSHING: Christ Presby. Acad.-LATIMER, D. 25-131; ATCHISON, B. 9-77; WALLACE, C. 4-69; STONE, B. 3-5; HIGH, A. 1-3; HOOPER, W. 1-minus 4. U. School of Jackson-FAY, G. 14-83; PAYNE, F. 5-11; DELOACH, R. 8-minus 1.

**PASSING:** Christ Presby. Acad.-ATCHISON, B. 3-6-1-111; STONE, B. 0-1-0-0. U. School of Jackson-DELOACH, R. 18-42-2-364; PAYNE, F. 1-1-0-38.

RECEIVING: Christ Presby. Acad.-STONE, B. 3-111. U. School of Jackson-PAYNE, F. 10-162; ROBERTSON, J. 7-202; FAY, G. 1-29; SIKES, J. 1-9.

INTERCEPTIONS: Christ Presby. Acad.-ATCHISON, J. 1-14; WILLIAMS, D. 1-1. U. School of Jackson-SIKES, J. 1-9.

FUMBLES: Christ Presby. Acad.-None. U. School of Jackson-DELOACH, R. 1-1.

Stadium: Floyd Attendance: 5318

Kickoff time: 3:28 End of Game: 6:26 Total elapsed time: 2:58

Officials: Referee: David Birkner; Umpire: Doug Dillinger;

Linesman: Randy Hodge; Line judge: Lynn Griffith; Back judge: Howard Hinson;

Scorer: Morris & Layman;

Temperature: 44 Wind: Calm Weather: Cloudy

Offensive MVP: David Latimer, CPA Defensive MVP: Johnny Shields, CPA

Christ Presby. Acad. vs U. School of Jackson (Dec. 1, 2000 at Murfreesboro, TN)

SACKS (UA-A): Christ Presby. Acad.-FARNSWORTH, J. 1-0; SHIELDS, J. 1-0; ROSS, S. 1-0. U. School of Jackson-DELOACH, S. 1-0.

TACKLES (UA-A): Christ Presby. Acad.-LATIMER, D. 4-4; SHIELDS, J. 5-2; FARNSWORTH, J. 4-3; WALLACE, C. 6-0; HORN, J. 4-1; GILL, M. 3-2; STONE, B. 3-1; ATCHISON, J. 3-0; CORDER, J. 2-1; ROSS,

S. 2-0; WILLIAMS, D. 1-1; ATCHISON, B. 1-1; HIGH, A. 1-0; GREENWOOD, S. 1-0; PATE, B. 0-1; TIPPS, H.

0-1. U. School of Jackson-SHEFFIELD, R. 6-2; FAY, G. 4-4; WARREN, A. 5-0; SIKES, J. 4-1; MALOAN, D.

3-0; CAMPBELL, N. 3-0; WOODS, W. 2-1; GRINALDS, J. 2-1; PHILLIPS, J. 2-0; COOK, R. 1-1; RICHARDSON,

J. 0-2; TAYLOR, P. 1-0; DELOACH, S. 1-0; COLE, S. 1-0; CARROLL, J. 1-0; PAYNE, F. 0-1; YOUNG, R.

0-1.

#### Game Starters:

Christ Presby. Acad.

POS ## OFFENSE

WR 3 HORN, J. LT 77 CORDER, J.

LG 70 ROSS, S.

C 62 GREENWOOD, S.

RG 63 TIPPS, H.

RT 78 SHIELDS, J.

TE 8 WALLACE, C.

FL 10 STONE, B.

QB 7 ATCHISON, B.

TB 2 LATIMER, D.

FB 12 HIGH, A.

POS ## DEFENSE

DE 78 SHIELDS, J.

DT 77 CORDER, J.

NG 79 FARNSWORTH, J.

DE 70 ROSS, S.

LB 8 WALLACE, C.

LB 22 GILL, M.

LB 9 ATCHISON, J.

CB 5 WILLIAMS, D.

FS 10 STONE, B.

SS 2 LATIMER, D.

CB 3 HORN, J.

U. School of Jackson

POS ## OFFENSE

WR 7 WILLIAMS, T.

LT 66 BADDOUR, M.

LG 77 SHEARIN, J.

C 55 DELOACH, S.

RG 65 COOK, R.

RT 53 TAYLOR, P.

TE 12 CAMPBELL, N.

WR 41 SIGLER, B.

QB 10 DELOACH, R.

TB 2 PAYNE, F.

FB 47 FAY, G.

POS ## DEFENSE

LE 68 GRINALDS, J.

LT 63 PHILLIPS, J.

RT 65 COOK, R.

RE 12 CAMPBELL, N.

LB 22 RAGON, R.

LB 50 MALOAN, D.

LB 47 FAY, G.

LB 55 DELOACH, S.

LCB 37 SIKES, J.

FS 9 RICHARDSON, J.

SS 44 SHEFFIELD, R.

#### Player participation:

Christ Presby. Acad.: 23-PATE, B., 44-HOOPER, W...

U. School of Jackson: 3-METCALF, A., 15-WOODS, W., 20-ROBERTSON, J., 31-WARREN, A., 32-COLE, S., 57-YOUNG, R., 81-CARROLL, J..

### **Scoring Summary**

Scoring Summary (Final) 2000 BLUECROSS BOWL

Christ Presby. Acad. vs U. School of Jackson (Dec. 1, 2000 at Murfreesboro, TN)

Christ Presby. Acad. (15-0) vs. U. School of Jackson (13-2)

Date: Dec. 1, 2000 Site: Murfreesboro, TN Stadium: Floyd

2nd 11:24 CPA - LATIMER, D. 11 yd run (WILLIAMS, D. kick)

Attendance: 5318

#### Scoring Summary:

17 plays, 89 yards, TOP 8:11, CPA 7 - USJ 0 09:29 USJ - ROBERTSON, J. 27 yd pass from DELOACH, R. (METCALF, A. kick) 6 plays, 79 yards, TOP 1:55, CPA 7 - USJ 7 09:10 CPA - STONE, B. 73 yd pass from ATCHISON, B. (WILLIAMS, D. kick failed) 1 play, 73 yards, TOP 0:19, CPA 13 - USJ 7 07:23 USJ - FAY, G. 1 yd run (METCALF, A. kick) 4 plays, 83 yards, TOP 1:47, CPA 13 - USJ 14 05:34 USJ - FAY, G. 1 yd run (METCALF, A. kick) 5 plays, 48 yards, TOP 1:22, CPA 13 - USJ 21 04:26 CPA - LATIMER, D. 11 yd run (STONE, B. pass) 3 plays, 53 yards, TOP 1:08, CPA 21 - USJ 21 04:06 CPA - ATCHISON, B. 8 yd run (WILLIAMS, D. kick) 1 play, 8 yards, TOP 0:05, CPA 28 - USJ 21 01:27 CPA - WALLACE, C. 57 yd run (WILLIAMS, D. kick) 2 plays, 55 yards, TOP 0:58, CPA 35 - USJ 21 4th 11:10 CPA - LATIMER, D. 1 yd run (WILLIAMS, D. kick) 14 plays, 80 yards, TOP 8:18, CPA 42 - USJ 21

4 plays, 43 yards, TOP 0:56, CPA 49 - USJ 21

6 plays, 63 yards, TOP 2:19, CPA 49 - USJ 27

Kickoff time: 3:28 End of Game: 6:26 Total elapsed time: 2:58

Officials: Referee: David Birkner; Umpire: Doug Dillinger;

08:11 CPA - ATCHISON, B. 23 yd run (WILLIAMS, D. kick)

Linesman: Randy Hodge; Line judge: Lynn Griffith; Back judge: Howard Hinson;

00:14 USJ - PAYNE, F. 6 yd pass from DELOACH, R. (METCALF, A. kick blockd)

Scorer: Morris & Layman;

Temperature: 44 Wind: Calm Weather: Cloudy

Offensive MVP: David Latimer, CPA Defensive MVP: Johnny Shields, CPA

## **Team Statistics**

# Team Statistics (Final) 2000 BLUECROSS BOWL

Christ Presby. Acad. vs U. School of Jackson (Dec. 1, 2000 at Murfreesboro, TN)

	CPA	USJ
FIRST DOWNS	18	21
Rushing	15	4
Passing	2	15
Penalty	1	2
Rushing Attempts	43	27
Yards Gained Rushing	299	116
Yards Lost Rushing	18	23
NET YARDS RUSHING	281	93
NET YARDS PASSING	111	402
Passes Attempted	7	43
Passes Completed	3	19
Had Intercepted	1	2
TOTAL OFFENSIVE PLAYS	50	70
TOTAL NET YARDS	392	495
Average Gain Per Play	7.8	7.1
Fumbles: Number-Lost	0 - 0	1-1
Penalties: Number-Yards	6-53	10-75
Number of Punts-Yards	2-29	1-33
Average Per Punt	14.5	33.0
Punt Returns: Number-Yards	0 - 0	0 - 0
Kickoff Returns: Number-Yards.	3-84	8-69
Interceptions: Number-Yards	2-15	1-9
Fumble Returns: Number-Yards	0 - 0	0-0
Miscellaneous Yards	0	0
Possession Time	23:34	24:26
Third-Down Conversions	5 of 8	6 of 14
Fourth-Down Conversions	1 of 1	2 of 5
Sacks By: Number-Yards	3-18	1-2

## **Individual Statistics**

#### Individual Statistics (Final) 2000 BLUECROSS BOWL

Christ Presby. Acad. vs U. School of Jackson (Dec. 1, 2000 at Murfreesboro, TN)

Christ Presby. Acad.					U. School o	f Ja	ckso	n							
Rushing		ain Los	ss Ne	t TI	) Lg	Avg		Rushing		ain Lo	oss N	et TD	Lg	Av	g
LATIMER, D.		141 1	10 13			5.2		FAY, G.	14	87	4	83 2	27	5.	9
ATCHISON, B.	9	79	2 7	7 2	23	8.6		PAYNE, F.	5	12	1	11 0	7	2.	2
WALLACE, C. STONE, B. HIGH, A.	4	69	0 6	9 1	. 57	17.2		DELOACH, R. Totals	8	17	18	-1 0	9	-0.	1
STONE, B.	3	7	2	5 0	5	1.7		Totals	27	116	23	93 2	27	3.	4
HIGH, A.	1	3	0	3 0	3	3.0									
HOOPER, W.								Passing	Att-	Cmp-I	nt Yds	TD L	ong	Sck	
Totals	43	299 1	18 28	1 6	57	6.5		DELOACH, R.							
Passing	Att-	Cmp-Int	- Yds	ד מיד	.ong	Sck		DEHOACH, K.	1	-10-2	38	0	38	0	
		_			_			PAYNE, F. Totals	43	_19_2	402	2	80	3	
ATCHISON, B.	6	-3-1	111	1	73	1		100015	13	1, 2	102	_	00		
STONE, B.								Receiving	No.	Yds	TD	Long			
Totals															
								PAYNE, F.	10	162	1	80			
Receiving	No.	Yds	TD L	ong				ROBERTSON, J.	7	202	1	53			
								ROBERTSON, J. FAY, G. SIKES, J.	1	29	0	29			
STONE, B.								SIKES, J.	1	9	0	9			
Totals	3	111	1	73				Totals	19	402	2	80			
Punting								Punting			Avg				
WILLIAMS, D. Totals	2	29	14.5	31		0		DELOACH, R. Totals	1	33	33.0	33		0	
			Kickof			-				nts	Kicko				_
All Returns	NO.Y	as.Lg г	No.Yas	д	NO.	Yas.L	g -	All Returns	NO.Y	as.Lg	No.Ya	s.Lg 	NO.7	as.	_g
STONE, B.	0	0 0	1 44	44	0	0 (	0	PAYNE, F.	0	0 0	3 2	9 14	0	0	0
ATCHISON, J.	0	0 0	0 0	0	1	14 14	4	SIKES, J.	0	0 0	1 1	3 13	1	9	9
WILLIAMS, D.	0	0 0	0 0	0	1	1 :	1	RICHARDSON, J.	0	0 0	0 -	3 0	0	0	0
HORN, J.	0	0 0	2 39	21	0	0 (	0	WOODS, W.	0	0 0	4 3	0 20	0	0	0
WALLACE, C.	0	0 0	0 1	. 1	0	0 (	0	Totals	0	0 0	8 6	9 20	1	9	9
Totals	0	0 0	3 84	44	2	15 14	4								
								Field goal atte	mpts						
Field goal att	Field goal attempts											-			

METCALF, A. 3rd 07:28 32 yds - Missed

FUMBLES: Christ Presby. Acad.-None. U. School of Jackson-DELOACH, R. 1-1.

## **Drive Chart**

# Drive Chart (Final) 2000 BLUECROSS BOWL

Christ Presby. Acad. vs U. School of Jackson (Dec. 1, 2000 at Murfreesboro, TN)

Team	Qtr Spot	Drive S		ned	g no:	Drive Drive	Ended How L	ogt	Cons Pl-Yds	
	QCI DPO									
CPA	1st C11	07:35	Inter	ception	1 U00	11:24	*TOUCH	DOWN	17-89	08:11
CPA	2nd C27	09:29	Kicko:		U00	09:10	*TOUCH	DOWN	1-73	00:19
CPA	2nd C26	07:23	Kicko:	Εf	C26	06:56	Inter	ception	n 2-0	00:27
CPA	2nd C47	05:34	Kicko:	Ef	U00	04:26	*TOUCH	DOWN	3-53	01:08
CPA	2nd U08	04:11	Fumble	9	U00	04:06	*TOUCH	DOWN	1-8	00:05
CPA	2nd C45	02:25	Punt		U00	01:27	*TOUCH	DOWN	2-55	00:58
CPA	2nd C14	00:00	Inter	ception	n C14	12:00	End o	f half	0-0	00:00
CPA	3rd C48	12:00	Kicko:	Ef	C43	10:06	Punt		35	01:54
CPA	3rd C20	07:28	Misse	d FG	U00	11:10	*TOUCH	DOWN	14-80	08:18
CPA	4th U43	09:07	Downs		U00	08:11	*TOUCH	DOWN	4-43	00:56
CPA	4th C34	03:37	Downs		C32	02:33	Punt		32	01:04
CPA	4th U47	00:14	Kicko:	Ef	U48	00:00	End o	f half	11	00:14
USJ	1st U22	12:00	Kicko:	ff	C18	07:35	Inter	ception	n 13-60	04:25
USJ	2nd U21	11:24	Kicko:		C00		*TOUCH		6-79	01:55
USJ	2nd U17	09:10	Kicko:		C00		*TOUCH		4-83	01:47
USJ	2nd C48	06:56		ception			*TOUCH		5-48	01:22
USJ	2nd U26	04:26	Kicko:		U18	04:11			18	00:15
USJ	2nd U24	04:06	Kicko:		U22			•	42	01:41
USJ	2nd U16	01:27	Kicko:		C07			ception		01:27
USJ	3rd C41	10:06	Punt		C15				7-26	02:38
USJ	4th U25	11:10	Kicko:	FF	U43				5-18	02:03
USJ	4th U27		Kicko:		C34				12-39	04:34
USJ	4th U37	02:33	Punt		C00		*TOUCH		6-63	02:19
CPA			1st Qtr	2nd Qtr	3rd Qtr	4th Qtr	1st Half	2nd Half	Total	
Time of	possessi	 on	07:35	03:33	09:22	03:04	11:08	12:26	23:34	
	Convers		2/3		2/3	1/2	2/3	3/5	5/8	
	d Positio		C11		C34	C48	C41	C42	C41	
_	Convers		1/1	0/0	0/0	0/0	1/1	0/0	1/1	
USJ			1st	2nd	3rd	4th	1st	2nd		
			Qtr	Qtr 	Qtr	Qtr	Half	Half	Total	
	possessi		04:25					11:34		
	Convers		2/4	2/4	0/1	2/5	4/8	2/6	6/14	
Avg Fiel	d Positio	on	U22		C41	U29	U25	U37	U29	
4th Down	Convers	ions	1/1	0/1	0/0	1/3	1/2	1/3	2/5	

Drive Chart (By Quarter)

	Drive Started Qtr Spot Time Obtained							
				_		How Lost		
USJ						Interception		
CPA	1st C11	07:35	Interception	U00	11:24	*TOUCHDOWN	17-89	08:11
USJ	2nd U21	11:24	Kickoff	C00	09:29	*TOUCHDOWN	6-79	01:55
CPA	2nd C27		Kickoff	U00		*TOUCHDOWN		00:19
USJ	2nd U17		Kickoff			*TOUCHDOWN	_	
CPA	2nd C26	07:23	Kickoff			Interception		00:27
USJ	2nd C48		Interception			*TOUCHDOWN		01:22
CPA	2nd C47		Kickoff			*TOUCHDOWN		01:08
USJ	2nd U26	04:26	Kickoff	U18	04:11	Fumble	18	00:15
CPA	2nd U08	04:11	Fumble	U00	04:06	*TOUCHDOWN	1-8	00:05
USJ	2nd U24	04:06	Kickoff	U22	02:25	*TOUCHDOWN Punt	42	01:41
CPA	2nd C45	02:25	Punt	U00	01:27	*TOUCHDOWN	2-55	00:58
USJ	2nd U16	01:27	Kickoff	C07	00:00	Interception	8-77	01:27
CPA	2nd C14	00:00	Interception	C14	12:00	End of half	0-0	00:00
CPA	3rd C48	12:00	Kickoff	C43	10:06	Punt	35	01:54
USJ	3rd C41		Punt	C15	07:28			-
CPA	3rd C20		Missed FG		-	*TOUCHDOWN		08:18
USJ	4th U25	11:10	Kickoff	U43	09:07	Downs	5-18	02:03
CPA	4th U43	09:07	Downs	U00	08:11	*TOUCHDOWN	4-43	00:56
USJ	4th U27	08:11	Kickoff	C34	03:37	Downs	12-39	04:34
CPA	4th C34	03:37	Downs	C32	02:33	Punt		01:04
USJ	4th U37	02:33	Punt	C00	00:14	*TOUCHDOWN	6-63	02:19
CPA	4th U47	00:14	Kickoff	U48	00:00	End of half	11	00:14

## **Defensive Statistics**

# Defensive Statistics (Final) 2000 BLUECROSS BOWL

Christ Presby. Acad. vs U. School of Jackson (Dec. 1, 2000 at Murfreesboro, TN)

	rist Presby. Acad. Player	ПТ	ΔТ	Total	ForLogg	ਬਬ	FP-Vd	Into	חם	Blkd	Sack/Yds	OH
2	LATIMER, D.	4	4	8	1-2				1	•	/	•
78	SHIELDS, J.	5	2	7	3-10	1				•	1/8	•
79	FARNSWORTH, J.	4	3	7	2-7						1/6	•
8	WALLACE, C.	6		6					•		/	
3	HORN, J.	4	1	5					•		/	
22	GILL, M.	3	2	5	•						/	•
10	STONE, B.	3	1	4	•						/	•
9	ATCHISON, J.	3		3	1-3			1-14	1		/	•
77	CORDER, J.	2	1	3						•	/	
70	ROSS, S.	2		2	1-4		1-0			•	1/4	
5	WILLIAMS, D.	1	1	2				1-1	3	•	/	
7	ATCHISON, B.	1	1	2						•	/	
12	HIGH, A.	1		1						•	/	
62	GREENWOOD, S.	1		1							/	•
	TIPPS, H.		1	1							/	
	PATE, B.		1	1							/	
	a -1 - 1 - 6 1											
	School of Jackson		3.00	m_+_1	B		ED V4	T	DD.	בונת	0   / W	011
	School of Jackson Player		AT	Total	ForLoss	FF	FR-Yd	Intc	PD	Blkd	Sack/Yds	QН
##	Player SHEFFIELD, R.	<b>UT</b> 	<b>AT</b> 2	Total	ForLoss	FF	FR-Yd	Intc 	PD 	Blkd 	Sack/Yds /	QH 
##  44	Player SHEFFIELD, R.	<b>UT</b> 	2	8	ForLoss 1-4	FF ·	FR-Yd 	Intc 	PD 	Blkd 	Sack/Yds / / /	ОН
##  44 47	Player SHEFFIELD, R.	<b>UT</b> 	2			FF 	FR-Yd 	Intc 	PD 	Blkd 	Sack/Yds 	QH
##  44 47 31	PlayerSHEFFIELD, R. FAY, G.	<b>UT</b>  6 4	2 4	8 8		FF	· ·	Intc	PD	Blkd 	Sack/Yds 	OH OH
##  44 47 31 37	PlayerSHEFFIELD, R. FAY, G. WARREN, A.	<b>UT</b> 6 4 5	2 4	 8 8 5		· · · · · · · · · · · · · · · · · · ·	· ·	· · ·	· ·	Blkd 	Sack/Yds 	OH
##  44 47 31 37 50	Player  SHEFFIELD, R. FAY, G. WARREN, A. SIKES, J.	<b>UT</b> 6 4 5 4	2 4	 8 8 5 5		· · · · · · · · · · · · · · · · · · ·	· ·	· · ·	· ·	Blkd 	Sack/Yds 	QH
##  44 47 31 37 50	Player  SHEFFIELD, R. FAY, G. WARREN, A. SIKES, J. MALOAN, D.	<b>UT</b> 6 4 5 4 3	2 4 1	8 8 5 5 3		· · · · · · · · · · · · · · · · · · ·	· ·	· · ·	· ·	Blkd 	Sack/Yds	QH
##  44 47 31 37 50 12 68	Player  SHEFFIELD, R. FAY, G. WARREN, A. SIKES, J. MALOAN, D. CAMPBELL, N.	<b>UT</b> 6 4 5 4 3 3	2 4 1	8 8 5 5 3 3		· · · · · · · · · · · · · · · · · · ·	· ·	1-9	· ·	Blkd 	Sack/Yds	QH
##  44 47 31 37 50 12 68 15	Player  SHEFFIELD, R. FAY, G. WARREN, A. SIKES, J. MALOAN, D. CAMPBELL, N. GRINALDS, J. WOODS, W.	UT  6 4 5 4 3 3 2	2 4	8 8 5 5 3 3 3		· · · · · · · · · · · · · · · · · · ·	· ·	1-9	· ·	Blkd 	Sack/Yds	QH
##  44 47 31 37 50 12 68 15	Player  SHEFFIELD, R. FAY, G. WARREN, A. SIKES, J. MALOAN, D. CAMPBELL, N. GRINALDS, J. WOODS, W. PHILLIPS, J.	UT 6 4 5 4 3 3 2 2 2	2 4 1	8 8 5 5 3 3	1-4	· · · · · · · · · · · · · · · · · · ·	· ·	1-9	· ·	Blkd 	Sack/Yds / / / / / / / / / / / / / / / / / / /	QH
##  44 47 31 37 50 12 68 15 63	Player  SHEFFIELD, R. FAY, G. WARREN, A. SIKES, J. MALOAN, D. CAMPBELL, N. GRINALDS, J. WOODS, W. PHILLIPS, J. COOK, R.	UT 6 4 5 4 3 3 2 2 2 2	2 4 1 1	8 8 5 5 3 3 3 2 2	1-4	· · · · · · · · · · · · · · · · · · ·	· ·	1-9		Blkd 	Sack/Yds // // // // // // // // // // // // //	QH
##  44 47 31 37 50 12 68 15 63 65 9	Player  SHEFFIELD, R. FAY, G. WARREN, A. SIKES, J. MALOAN, D. CAMPBELL, N. GRINALDS, J. WOODS, W. PHILLIPS, J. COOK, R. RICHARDSON, J.	UT 6 4 5 4 3 3 2 2 2 1	2 4 1 1 1	8 8 5 5 3 3 3	1-4	· · · · · · · · · · · · · · · · · · ·	· ·	1-9		Blkd 	Sack/Yds	QH
##  44 47 31 37 50 12 68 15 63 65 9 81	Player  SHEFFIELD, R. FAY, G. WARREN, A. SIKES, J. MALOAN, D. CAMPBELL, N. GRINALDS, J. WOODS, W. PHILLIPS, J. COOK, R. RICHARDSON, J. CARROLL, J.	UT 6 4 5 4 3 2 2 2 1	2 4 1 1	8 8 5 5 3 3 3 2 2 2	1-4	· · · · · · · · · · · · · · · · · · ·	· ·	1-9		Blkd 	Sack/Yds	QH
##  44 47 31 37 50 12 68 15 63 65 9 81 32	Player  SHEFFIELD, R. FAY, G. WARREN, A. SIKES, J. MALOAN, D. CAMPBELL, N. GRINALDS, J. WOODS, W. PHILLIPS, J. COOK, R. RICHARDSON, J. CARROLL, J. COLE, S.	UT 6 4 5 4 3 2 2 1 . 1	2 4	8 8 5 3 3 3 2 2 2 1	1-4	· · · · · · · · · · · · · · · · · · ·	· ·	1-9		Blkd 	Sack/Yds	QH
### 444 477 311 377 500 122 688 15 633 655 9 811 322 53	Player  SHEFFIELD, R. FAY, G. WARREN, A. SIKES, J. MALOAN, D. CAMPBELL, N. GRINALDS, J. WOODS, W. PHILLIPS, J. COOK, R. RICHARDSON, J. CARROLL, J. COLE, S. TAYLOR, P.	UT  6 4 5 4 3 2 2 1 . 1	2 4	8 8 5 3 3 3 2 2 2	1-4	· · · · · · · · · · · · · · · · · · ·	· ·	1-9		Blkd	Sack/Yds	QH
###  444 477 31 377 50 12 68 15 63 65 9 81 32 53 55	Player  SHEFFIELD, R. FAY, G. WARREN, A. SIKES, J. MALOAN, D. CAMPBELL, N. GRINALDS, J. WOODS, W. PHILLIPS, J. COOK, R. RICHARDSON, J. CARROLL, J. COLE, S.	UT 6 4 5 4 3 2 2 2 1 . 1 1	2 4 1 1 1 1 2	8 8 5 3 3 3 2 2 2 1 1	1-4	· · · · · · · · · · · · · · · · · · ·	· ·	1-9		Blkd		QH

# **Quickie Statistics**

Quickie Statistics (Final)

Christ Presby. Acad. vs U. School of Jackson (Dec. 1, 2000 at Murfreesboro, TN)

	CPA	USJ
Score	49	27
FIRST DOWNS	18	21
RUSHES-YARDS (NET)	43-281	27-93
PASSING YDS (NET)	111	402
Passes Att-Comp-Int	7-3-1	43-19-2
TOTAL OFFENSE PLAYS-YARDS	50-392	70-495
Fumble Returns-Yards	0-0	0-0
Punt Returns-Yards	0-0	0-0
Kickoff Returns-Yards	3-84	8-69
Interception Returns-Yards	2-15	1-9
Punts (Number-Avg)	2-14.5	1-33.0
Fumbles-Lost	0-0	1-1
Penalties-Yards	6-53	10-75
Possession Time	23:34	24:26

Christ Presby. Acad. U. School of Jackson

Rushing LATIMER, D. ATCHISON, B. WALLACE, C. STONE, B.	No Yds TD Lg Avg 25 131 3 13 5.2 9 77 2 23 8.6 4 69 1 57 17.2 3 5 0 5 1.7	Rushing FAY, G. PAYNE, F. DELOACH, R.	No Yds TD Lg Avg 14 83 2 27 5.9 5 11 0 7 2.2 8 -1 0 9 -0.1
Passing	AttCmpInt Yds TD Lng	Passing	1
ATCHISON, B.	6-3-1 111 1 73	DELOACH, R.	
STONE, B.	1-0-0 0 0 0	PAYNE, F.	
Receiving STONE, B.	No. Yds TD Long 3 111 1 73	Receiving PAYNE, F. ROBERTSON, J. FAY, G. SIKES, J.	No. Yds TD Long 10 162 1 80 7 202 1 53 1 29 0 29 1 9 0 9
Punting	No. Avg Long I20	Punting	No. Avg Long I20
WILLIAMS, D.	2 14.5 31 0	DELOACH, R.	1 33.0 33 0
Punt returns	No. Yds TD Long	Punt returns	No. Yds TD Long
Kick returns	No. Yds TD Long	Kick returns	No. Yds TD Long
HORN, J.	2 39 0 21	WOODS, W.	4 30 0 20
STONE, B.	1 44 0 44	PAYNE, F.	3 29 0 14

Team	Qtr Time	Scoring play	Conversion	Plays-Yards	TOP	CPA - USJ
CPA	2nd 11:24	LATIMER, D. 11 yd run	WILLIAMS, D. kick	17-89	8:11	7 - 0
USJ	2nd 09:29	ROBERTSON, J. 27 yd pass from DELOACH, R.	METCALF, A. kick	6-79	1:55	7 - 7
CPA	2nd 09:10	STONE, B. 73 yd pass from ATCHISON, B.	WILLIAMS, D. kick failed	1-73	0:19	13 - 7
USJ	2nd 07:23	FAY, G. 1 yd run	METCALF, A. kick	4-83	1:47	13 - 14
USJ	2nd 05:34	FAY, G. 1 yd run	METCALF, A. kick	5-48	1:22	13 - 21
CPA	2nd 04:26	LATIMER, D. 11 yd run	STONE, B. pass	3-53	1:08	21 - 21
CPA	2nd 04:06	ATCHISON, B. 8 yd run	WILLIAMS, D. kick	1-8	0:05	28 - 21
CPA	2nd 01:27	WALLACE, C. 57 yd run	WILLIAMS, D. kick	2-55	0:58	35 - 21
CPA	4th 11:10	LATIMER, D. 1 yd run	WILLIAMS, D. kick	14-80	8:18	42 - 21
CPA	4th 08:11	ATCHISON, B. 23 yd run	WILLIAMS, D. kick	4-43	0:56	49 - 21
USJ	4th 00:14	PAYNE, F. 6 yd pass from DELOACH, R.	METCALF, A. kick blockd	6-63	2:19	49 - 27

### Play-by-Play Summary (1st Quarter)

```
WILLIAMS, D. kickoff 52 yards to the USJ8, PAYNE, F. return 14 yards to the
              USJ22 (GILL, M.; TIPPS, H.).
                  PAYNE, F. rush for 7 yards to the USJ29 (LATIMER, D.; STONE, B.).
     U 1-10 U22
     U 2-3 U29
                  DELOACH, R. pass incomplete to PAYNE, F..
     U 3-3 U29
                  DELOACH, R. rush for 5 yards to the USJ34, 1ST DOWN USJ (LATIMER,
                  D.).
     U 1-10 U34
                  PAYNE, F. rush for no gain to the USJ34 (LATIMER, D.; SHIELDS, J.).
                  DELOACH, R. pass complete to PAYNE, F. for loss of 2 yards to the USJ32
     U 2-10 U34
                  (LATIMER, D.).
     U 3-12 U32
                 PAYNE, F. pass complete to ROBERTSON, J. for 38 yards to the CPA30,
                  1ST DOWN USJ (STONE, B.).
     U 1-10 C30
                  DELOACH, R. pass incomplete to PAYNE, F..
     U 2-10 C30
                 DELOACH, R. pass incomplete to PAYNE, F..
     U 3-10 C30
                  DELOACH, R. pass incomplete to ROBERTSON, J..
     U 4-10 C30
                  DELOACH, R. pass complete to ROBERTSON, J. for 13 yards to the CPA17,
                  1ST DOWN USJ (LATIMER, D.; HORN, J.).
     U 1-10 C17
                  DELOACH, R. pass incomplete to ROBERTSON, J...
     U 2-10 C17
                  PAYNE, F. rush for loss of 1 yard to the CPA18 (FARNSWORTH, J.; SHIELDS,
     U 3-11 C18
                  DELOACH, R. pass intercepted by WILLIAMS, D. at the CPA10, WILLIAMS, D.
                  return 1 yards to the CPA11 (SIKES, J.).
----- 13 plays, 60 yards, TOP 04:25 -----
              CHRIST PRESBY. ACAD. drive start at 07:35 (1st).
 C 1-10 C11
 C 1-10 C11
              LATIMER, D. rush for 8 yards to the CPA19 (SHEFFIELD, R.).
              PENALTY USJ offside 5 yards to the CPA24, 1ST DOWN CPA.
 C 2-2 C19
 C 1-10 C24
              LATIMER, D. rush for 4 yards to the CPA28 (COOK, R.; FAY, G.).
              LATIMER, D. rush for 4 yards to the CPA32 (FAY, G.; RICHARDSON, J.).
 C 2-6 C28
 C 3-2 C32
              LATIMER, D. rush for 1 yard to the CPA33 (CAMPBELL, N.).
              LATIMER, D. rush for 5 yards to the CPA38, 1ST DOWN CPA (SHEFFIELD,
 C 4-1 C33
              R.).
 C 1-10 C38
              ATCHISON, B. rush for 6 yards to the CPA44 (FAY, G.), PENALTY CPA holding
              10 yards to the CPA34.
 C 1-14 C34
              1st and 14.
 C 1-14 C34
              LATIMER, D. rush for 13 yards to the CPA47 (SIKES, J.).
 C 2-1 C47
              LATIMER, D. rush for no gain to the CPA47 (FAY, G.).
              ATCHISON, B. rush for 3 yards to the 50 yardline, 1ST DOWN CPA (FAY,
 C 3-1 C47
              G.).
 C 1-10 C50
              LATIMER, D. rush for 3 yards to the USJ47 (GRINALDS, J.).
 C 2-7 U47
              LATIMER, D. rush for 6 yards to the USJ41 (MALOAN, D.).
 C 3-1 U41
              ATCHISON, B. rush for 3 yards to the USJ38, 1ST DOWN CPA (MALOAN,
              D.).
 C 1-10 U38
              ATCHISON, B. pass complete to STONE, B. for 5 yards to the USJ33 (SIKES,
 C 2-5 U33
              LATIMER, D. rush for 10 yards to the USJ23, 1ST DOWN CPA (GRINALDS,
                        =======END OF 1st QUARTER=======
                        CHRIST PRESBY. ACAD. 0, U. SCHOOL OF JACKSON 0
```

\_\_\_\_\_\_

#### Play-by-Play Summary (2nd quarter) C 1-10 U23 Start of 2nd quarter, clock 12:00. ATCHISON, B. rush for 12 yards to the USJ11, 1ST DOWN CPA (SHEFFIELD, C 1-10 U23 R.; SIKES, J.). C 1-10 U11 LATIMER, D. rush for 11 yards to the USJ0, 1ST DOWN CPA, TOUCHDOWN, clock 11:24. WILLIAMS, D. kick attempt good. \_\_\_\_\_\_ CHRIST PRESBY. ACAD. 7, U. SCHOOL OF JACKSON 0 \_\_\_\_\_ ----- 17 plays, 89 yards, TOP 08:11 -----WILLIAMS, D. kickoff 46 yards to the USJ14, WOODS, W. return 7 yards to the USJ21 (GILL, M.). U. SCHOOL OF JACKSON drive start at 11:24 (2nd). U 1-10 U21 PAYNE, F. rush for 4 yards to the USJ25 (ROSS, S.). U 1-10 U21 U 2-6 U25 DELOACH, R. pass incomplete to ROBERTSON, J.. U 3-6 U25 DELOACH, R. pass complete to ROBERTSON, J. for 43 yards to the CPA32, 1ST DOWN USJ (HORN, J.). U 1-10 C32 FAY, G. rush for 5 yards to the CPA27 (SHIELDS, J.). U 2-5 C27 DELOACH, R. pass incomplete to CAMPBELL, N.. U 3-5 C27 DELOACH, R. pass complete to ROBERTSON, J. for 27 yards to the CPAO, 1ST DOWN USJ, TOUCHDOWN, clock 09:29. METCALF, A. kick attempt good. \_\_\_\_\_\_ CHRIST PRESBY. ACAD. 7, U. SCHOOL OF JACKSON 7 \_\_\_\_\_ U 1-G U40 PENALTY USJ offside 5 yards to the USJ35. ----- 6 plays, 79 yards, TOP 01:55 -----METCALF, A. kickoff 56 yards to the CPA9, HORN, J. return 18 yards to the CPA27 (COLE, S.). C 1-10 C27 CHRIST PRESBY. ACAD. drive start at 09:29 (2nd). C 1-10 C27 ATCHISON, B. pass complete to STONE, B. for 73 yards to the USJ0, 1ST DOWN CPA, TOUCHDOWN, clock 09:10. WILLIAMS, D. kick attempt failed. \_\_\_\_\_ CHRIST PRESBY. ACAD. 13, U. SCHOOL OF JACKSON 7 \_\_\_\_\_ C 1-G C40 CPA ball on USJ40. ----- 1 plays, 73 yards, TOP 00:19 ------WILLIAMS, D. kickoff 31 yards to the USJ9, PAYNE, F. return 8 yards to the USJ17 (WALLACE, C.). U. SCHOOL OF JACKSON drive start at 09:10 (2nd). U 1-10 U17 U 1-10 U17 FAY, G. rush for 2 yards to the USJ19 (SHIELDS, J.). U 2-8 U19 DELOACH, R. pass complete to PAYNE, F. for 80 yards to the CPA1, 1ST DOWN USJ (LATIMER, D.). U 1-G C01 DELOACH, R. rush for no gain to the CPA1 (CORDER, J.). U 2-G C01 PENALTY CPA offside 0 yards to the CPA1.

CHRIST PRESBY. ACAD. 13, U. SCHOOL OF JACKSON 14

U 2-G C01 FAY, G. rush for 1 yard to the CPA0, TOUCHDOWN, clock 07:23.

METCALF, A. kick attempt good.

```
----- 4 plays, 83 yards, TOP 01:47 ------
                METCALF, A. kickoff 55 yards to the CPA5, HORN, J. return 21 yards to
                the CPA26 (WOODS, W.).
 C 1-10 C26 CHRIST PRESBY. ACAD. drive start at 07:23 (2nd).
 C 1-10 C26 ATCHISON, B. pass incomplete to STONE, B..
 C 2-10 C26 ATCHISON, B. pass intercepted by SIKES, J. at the USJ43, SIKES, J. return 9
            yards to the CPA48 (WALLACE, C.).
----- 2 plays, 0 yards, TOP 00:27 -----
     U 1-10 C48
               U. SCHOOL OF JACKSON drive start at 06:56 (2nd).
     U 1-10 C48 DELOACH, R. pass incomplete to ROBERTSON, J. (LATIMER, D.).
     U 2-10 C48 PENALTY CPA offside 5 yards to the CPA43.
     U 2-5 C43
               FAY, G. rush for 27 yards to the CPA16, 1ST DOWN USJ (SHIELDS,
                J.).
     U 1-10 C16
                DELOACH, R. pass incomplete to ROBERTSON, J. (HORN, J.), PENALTY CPA
                holding 8 yards to the CPA8, NO PLAY.
     U 1-2 C08
               FAY, G. rush for loss of 3 yards to the CPA11 (ATCHISON, J.).
     U 2-5 Cll Timeout U. School of Jackson, clock 05:43.
     U 2-5 C11
                DELOACH, R. pass complete to PAYNE, F. for 10 yards to the CPA1, 1ST
                DOWN USJ (STONE, B.).
    U 1-G C01
                FAY, G. rush for 1 yard to the CPAO, TOUCHDOWN, clock 05:34.
                METCALF, A. kick attempt good.
                     ______
                     CHRIST PRESBY. ACAD. 13, U. SCHOOL OF JACKSON 21
                     _____
    U 1-G U40 USJ ball on USJ40.
     ----- 5 plays, 48 yards, TOP 01:22 -----
                METCALF, A. kickoff 57 yards to the CPA3, STONE, B. return 44 yards to
                the CPA47 (CARROLL, J.).
 C 1-10 C47
             CHRIST PRESBY. ACAD. drive start at 05:34 (2nd).
 C 1-10 C47
            LATIMER, D. rush for 9 yards to the USJ44 (SHEFFIELD, R.).
             Timeout Christ Presby. Acad., clock 04:50.
 C 2-1 U44
 C 2-1 U44
             ATCHISON, B. pass complete to STONE, B. for 33 yards to the USJ11, 1ST
             DOWN CPA.
            LATIMER, D. rush for 11 yards to the USJO, 1ST DOWN CPA, TOUCHDOWN,
 C 1-10 U11
             clock 04:26.
             ATCHISON, B. pass attempt to STONE, B. good.
                     ______
                     CHRIST PRESBY. ACAD. 21, U. SCHOOL OF JACKSON 21
                     _____
----- 3 plays, 53 yards, TOP 01:08 ------
             WILLIAMS, D. kickoff 54 yards to the USJ6, WOODS, W. return 20 yards to the
             USJ26 (HORN, J.).
     U 1-10 U26
               U. SCHOOL OF JACKSON drive start at 04:26 (2nd).
     U 1-10 U26 DELOACH, R. sacked for loss of 8 yards to the USJ18 (SHIELDS, J.),
                fumble by DELOACH, R. recovered by CPA ROSS, S. at USJ18 (TAYLOR, P.).
----- 1 plays, minus 8 yards, TOP 00:15 ------
             CHRIST PRESBY. ACAD. drive start at 04:11 (2nd).
 C 1-10 U18
 C 1-10 U18
             CPA ball on USJ8.
 C 1-G U08
             ATCHISON, B. rush for 8 yards to the USJ0, TOUCHDOWN, clock 04:06.
             WILLIAMS, D. kick attempt good.
```

CHRIST PRESBY. ACAD. 28, U. SCHOOL OF JACKSON 21

```
C 1-G C40 PENALTY USJ offside 5 yards to the CPA45.
----- 1 plays, 8 yards, TOP 00:05 ------
             WILLIAMS, D. kickoff 40 yards to the USJ15, WOODS, W. return 9 yards to the
             USJ24 (ATCHISON, B.).
     U 1-10 U24 U. SCHOOL OF JACKSON drive start at 04:06 (2nd).
     U 1-10 U24 FAY, G. rush for 4 yards to the USJ28 (ATCHISON, J.), PENALTY USJ
                clipping 14 yards to the USJ14.
     U 1-20 U14
                1st and 20.
     U 1-20 U14 DELOACH, R. rush for 9 yards to the USJ23 (GILL, M.).
     U 2-11 U23 FAY, G. rush for loss of 1 yard to the USJ22 (SHIELDS, J.).
     U 3-12 U22 DELOACH, R. pass incomplete to PAYNE, F..
     U 4-12 U22 DELOACH, R. punt 33 yards to the CPA45, out-of-bounds.
----- 4 plays, minus 2 yards, TOP 01:41 -----
             CHRIST PRESBY. ACAD. drive start at 02:25 (2nd).
 C 1-10 C45
 C 1-10 C45
             ATCHISON, B. sacked for loss of 2 yards to the CPA43 (DELOACH, S.).
 C 2-12 C43 WALLACE, C. rush for 57 yards to the USJ0, 1ST DOWN CPA, TOUCHDOWN,
             clock 01:27.
             WILLIAMS, D. kick attempt good.
                      ______
                      CHRIST PRESBY. ACAD. 35, U. SCHOOL OF JACKSON 21
                      _____
----- 2 plays, 55 yards, TOP 00:58 ------
             WILLIAMS, D. kickoff 35 yards to the USJ25, WOODS, W. return -6 yards to the
             USJ19, RICHARDSON, J. for loss of 3 yards to the USJ16 (ATCHISON, B.; PATE,
     U 1-10 U16
                U. SCHOOL OF JACKSON drive start at 01:18 (2nd), USJ ball on USJ16.
     U 1-10 U16
                 PENALTY CPA personal foul 15 yards to the USJ31, 1ST DOWN
                 USJ.
     U 1-10 U31
                DELOACH, R. pass complete to PAYNE, F. for 8 yards to the USJ39
                 (WILLIAMS, D.; LATIMER, D.).
                 DELOACH, R. pass complete to PAYNE, F. for 10 yards to the USJ49, 1ST
     U 2-2 U39
                 DOWN USJ (HORN, J.).
     U 1-10 U49
                 DELOACH, R. pass complete to ROBERTSON, J. for 11 yards to the CPA40,
                 1ST DOWN USJ (WILLIAMS, D.).
     U 1-10 C40
                DELOACH, R. pass incomplete to SIKES, J., PENALTY CPA personal foul
                 15 yards to the CPA25, 1ST DOWN USJ, NO PLAY.
     U 1-10 C25
                Timeout Christ Presby. Acad., clock 00:23.
     U 1-10 C25 DELOACH, R. pass complete to PAYNE, F. for 17 yards to the CPA8, 1ST
                 DOWN USJ.
     U 1-G C08
                DELOACH, R. pass incomplete to ROBERTSON, J..
     U 2-G C08 DELOACH, R. rush for 1 yard to the CPA7 (FARNSWORTH, J.; GILL, M.).
     U 3-G C07 Timeout U. School of Jackson, clock 00:07.
     U 3-G CO7 DELOACH, R. pass incomplete to PAYNE, F..
     U 4-G C07 Timeout Christ Presby. Acad., clock 00:02.
     U 4-G C07
                 DELOACH, R. pass intercepted by ATCHISON, J. at the CPAO, ATCHISON, J.
                 return 14 yards to the CPA14, ATCHISON, J. for no gain to the CPA14.
----- 8 plays, 77 yards, TOP 01:18 ------
 C 1-10 C14 CHRIST PRESBY. ACAD. drive start at 00:00 (2nd).
 C 1-10 C14 End of 1st half, clock 00:00.
                      =======END OF 2nd QUARTER========
```

CHRIST PRESBY. ACAD. 35, U. SCHOOL OF JACKSON 21

#### Play-by-Play Summary (3rd quarter)

```
C 1-10 C14 Start of 3rd quarter, clock 12:00.
             WILLIAMS, D. kickoff 34 yards to the CPA48, on-side kick, recovered by CPA
             on CPA48.
             CHRIST PRESBY. ACAD. drive start at 12:00 (3rd).
 C 1-10 C48
 C 1-10 C48
             LATIMER, D. rush for 5 yards to the USJ47 (MALOAN, D.).
 C 2-5 U47 LATIMER, D. rush for loss of 4 yards to the CPA49 (FAY, G.; RICHARDSON, J.),
             PENALTY CPA holding declined.
 C 3-9 C49
             LATIMER, D. rush for loss of 6 yards to the CPA43 (PHILLIPS, J.).
 C 4-15 C43 WILLIAMS, D. punt -2 yards to the CPA41, out-of-bounds.
U 1-10 C41
                 U. SCHOOL OF JACKSON drive start at 10:06 (3rd).
     U 1-10 C41
                 FAY, G. rush for 9 yards to the CPA32 (LATIMER, D.; ROSS, S.), PENALTY
                 USJ holding 11 yards to the USJ48, NO PLAY.
     U 1-21 U48
                 DELOACH, R. pass complete to FAY, G. for 29 yards to the CPA23, 1ST
                 DOWN USJ (FARNSWORTH, J.).
     U 1-10 C23
                 DELOACH, R. pass incomplete, PENALTY USJ ineligible downfield on pass
                 declined.
     U 2-10 C23
                FAY, G. rush for 19 yards to the CPA4, 1ST DOWN USJ (HORN, J.).
     U 1-G CO4 DELOACH, R. sacked for loss of 6 yards to the CPA10 (FARNSWORTH, J.).
     U 2-G C10
                PENALTY USJ IL 5 yards to the CPA15.
     U 2-G C15
                 DELOACH, R. pass incomplete to FAY, G..
     U 3-G C15
                 DELOACH, R. pass incomplete to FAY, G..
     U 4-G C15
                 METCALF, A. field goal attempt from 32 MISSED - wide right, spot at
                 CPA20, clock 07:28.
----- 7 plays, 26 yards, TOP 02:38 ------
 C 1-10 C20
             ATCHISON, B. rush for 21 yards to the CPA41, 1ST DOWN CPA (SHEFFIELD,
             R.).
 C 1-10 C41
             LATIMER, D. rush for 6 yards to the CPA47 (COOK, R.).
 C 2-4 C47
             LATIMER, D. rush for 3 yards to the 50 yardline (SIKES, J.).
 C 3-1 C50
             LATIMER, D. rush for 5 yards to the USJ45, 1ST DOWN CPA (CAMPBELL,
 C 1-10 U45
             LATIMER, D. rush for 8 yards to the USJ37 (SHEFFIELD, R.).
 C 2-2 U37
             LATIMER, D. rush for 4 yards to the USJ33, 1ST DOWN CPA (FAY,
              G.; PAYNE, F.).
 C 1-10 U33
             STONE, B. rush for 5 yards to the USJ28 (WOODS, W.; GRINALDS, J.).
 C 2-5 U28
             Timeout Christ Presby. Acad., clock 03:24.
             WALLACE, C. rush for 3 yards to the USJ25 (WARREN, A.).
 C 2-5 U28
 C 3-2 U25
             WALLACE, C. rush for 8 yards to the USJ17, 1ST DOWN CPA (YOUNG,
             R.; SHEFFIELD, R.).
 C 1-10 U17
             LATIMER, D. rush for 9 yards to the USJ8 (WARREN, A.).
 C 2-1 U08
             HIGH, A. rush for 3 yards to the USJ5, 1ST DOWN CPA (WARREN, A.).
 C 1-G U05
             WALLACE, C. rush for 1 yard to the USJ4 (CAMPBELL, N.).
                      ========END OF 3rd QUARTER========
                      CHRIST PRESBY. ACAD. 35, U. SCHOOL OF JACKSON 21
                      _____
```

#### Play-by-Play Summary (4th quarter) C 2-G U04 Start of 4th quarter, clock 12:00. C 2-G U04 ATCHISON, B. rush for 3 yards to the USJ1 (FAY, G.). C 3-G U01 LATIMER, D. rush for 1 yard to the USJ0, TOUCHDOWN, clock 11:10. WILLIAMS, D. kick attempt good. \_\_\_\_\_\_ CHRIST PRESBY. ACAD. 42, U. SCHOOL OF JACKSON 21 \_\_\_\_\_\_ ----- 14 plays, 80 yards, TOP 08:18 ------WILLIAMS, D. kickoff 42 yards to the USJ18, PAYNE, F. return 7 yards to the USJ25 (WALLACE, C.). U. SCHOOL OF JACKSON drive start at 11:10 (4th). U 1-10 U25 U 1-10 U25 DELOACH, R. pass complete to PAYNE, F. for 15 yards to the USJ40, 1ST DOWN USJ (GREENWOOD, S.). U 1-10 U40 FAY, G. rush for 7 yards to the USJ47 (WALLACE, C.). U 2-3 U47 DELOACH, R. pass incomplete to SIKES, J. (WILLIAMS, D.). U 3-3 U47 DELOACH, R. sacked for loss of 4 yards to the USJ43 (ROSS, S.). U 4-7 U43 Timeout U. School of Jackson, clock 09:13. U 4-7 U43 DELOACH, R. pass incomplete to PAYNE, F.. ----- 5 plays, 18 yards, TOP 02:03 ------C 1-10 U43 CHRIST PRESBY. ACAD. drive start at 09:07 (4th). C 1-10 U43 LATIMER, D. rush for 12 yards to the USJ31, 1ST DOWN CPA (WARREN, C 1-10 U31 LATIMER, D. rush for 3 yards to the USJ28 (WARREN, A.), PENALTY USJ face mask 5 yards to the USJ23. C 1-2 U23 1st and 2. C 1-2 U23 ATCHISON, B. pass incomplete to STONE, B. (COOK, R.). C 2-2 U23 ATCHISON, B. rush for 23 yards to the USJO, 1ST DOWN CPA, TOUCHDOWN, clock 08:11. WILLIAMS, D. kick attempt good. \_\_\_\_\_\_ CHRIST PRESBY. ACAD. 49, U. SCHOOL OF JACKSON 21 ------ 4 plays, 43 yards, TOP 00:56 ------WILLIAMS, D. kickoff 46 yards to the USJ14, SIKES, J. return 13 yards to the USJ27 (HIGH, A.). U 1-10 U27 U. SCHOOL OF JACKSON drive start at 08:11 (4th). U 1-10 U27 PAYNE, F. rush for 1 yard to the USJ28 (FARNSWORTH, J.; CORDER, J.). U 2-9 U28 DELOACH, R. pass incomplete to SIKES, J.. U 3-9 U28 DELOACH, R. pass complete to PAYNE, F. for 11 yards to the USJ39, 1ST DOWN USJ (GILL, M.). U 1-10 U39 DELOACH, R. pass incomplete to PAYNE, F.. U 2-10 U39 PENALTY USJ false start 5 yards to the USJ34. U 2-15 U34 FAY, G. rush for 7 yards to the USJ41 (FARNSWORTH, J.). U 3-8 U41 DELOACH, R. pass complete to PAYNE, F. for 7 yards to the USJ48 (WALLACE, C.). DELOACH, R. rush for 2 yards to the 50 yardline, 1ST DOWN USJ U 4-1 U48 (FARNSWORTH, J.). U 1-10 U50 DELOACH, R. pass complete to ROBERTSON, J. for 17 yards to the CPA33, 1ST DOWN USJ (STONE, B.). U 1-10 C33 FAY, G. rush for 4 yards to the CPA29 (CORDER, J.). U 2-6 C29 DELOACH, R. pass incomplete to ROBERTSON, J.. U 3-6 C29 DELOACH, R. pass incomplete to ROBERTSON, J.. U 4-6 C29 DELOACH, R. pass complete to ROBERTSON, J. for 29 yards to the CPAO,

clock 03:43, PENALTY USJ IL 5 yards to the CPA34, NO PLAY.

```
U 4-11 C34 Timeout U. School of Jackson, clock 03:43.
              DELOACH, R. pass incomplete to ROBERTSON, J., PENALTY USJ IL
    U 4-11 C34
                declined.
----- 12 plays, 39 yards, TOP 04:34 ------
 C 1-10 C34
            CHRIST PRESBY. ACAD. drive start at 03:37 (4th).
 C 1-10 C34 HOOPER, W. rush for loss of 4 yards to the CPA30 (PHILLIPS, J.).
 C 2-14 C30 STONE, B. pass incomplete.
 C 3-14 C30 STONE, B. rush for 2 yards to the CPA32 (SHEFFIELD, R.).
 C 4-12 C32 Timeout U. School of Jackson, clock 02:41.
 C 4-12 C32 WILLIAMS, D. punt 31 yards to the USJ37, fair catch by PAYNE, F..
----- 3 plays, minus 2 yards, TOP 01:04 ------
    U 1-10 U37 U. SCHOOL OF JACKSON drive start at 02:33 (4th).
    U 1-10 U37 PENALTY USJ personal foul 15 yards to the USJ22.
    U 1-25 U22 1st and 10.
    U 1-10 U22 DELOACH, R. pass incomplete to ROBERTSON, J. (WILLIAMS, D.).
    U 2-10 U22 FAY, G. rush for 4 yards to the USJ26 (ATCHISON, J.).
    U 3-6 U26 DELOACH, R. pass complete to SIKES, J. for 9 yards to the USJ35, 1ST
                DOWN USJ.
    U 1-10 U35 FAY, G. rush for 6 yards to the USJ41 (WALLACE, C.).
    U 2-4 U41 DELOACH, R. pass complete to ROBERTSON, J. for 53 yards to the CPA6,
                1ST DOWN USJ (LATIMER, D.).
    U 1-G C06
                Timeout U. School of Jackson, clock 00:18.
    U 1-G C06
               DELOACH, R. pass complete to PAYNE, F. for 6 yards to the CPAO,
                TOUCHDOWN, clock 00:14.
                METCALF, A. kick attempt failed (blocked).
                     _____
                     CHRIST PRESBY. ACAD. 49, U. SCHOOL OF JACKSON 27
                     ----- 6 plays, 63 yards, TOP 02:19 ------
                METCALF, A. kickoff 7 yards to the USJ47, on-side kick, recovered by CPA
                on USJ47, WALLACE, C. for 1 yard to the USJ46 (WOODS, W.).
 C 1-10 U46
             CHRIST PRESBY. ACAD. drive start at 00:14 (4th), CPA ball on USJ46.
 C 1-10 U46 STONE, B. rush for loss of 2 yards to the USJ48.
 C 2-12 U48 End of 2nd half, clock 00:00.
----- 1 plays, minus 2 yards, TOP 00:14 ------
```

CHRIST PRESBY. ACAD. 49, U. SCHOOL OF JACKSON 27

November 5 - December 3, 1999





November 6 - December 4, 1998





Notes:

### **Box Score**

Box Score (Final) Trousdale County vs USJ (Dec 04, 1998 at Nashville, Tenn.) 1 2 3 4 Score by Quarters Score \_\_\_\_\_ -- -- -- --\_\_\_\_ Trousdale County.... 14 7 28 14 - 63 Record: (14-1) USJ..... 6 6 0 6 - 18 Record: (14-1) Scoring Summary: 1st 07:46 TC - Travis Marshall 2 yd run (Frazier Osborne kick), 7 plays, 51 yards, TOP 3:16, TC 7 - USJ 0 03:54 USJ - A.J. Reed 1 yd run (Brett Teubner kick failed), 10 plays, 80 yards, TOP 3:52, TC 7 - USJ 6 01:44 TC - Travis Marshall 1 yd run (Frazier Osborne kick), 5 plays, 66 yards, TOP 2:10, TC 14 - USJ 6 2nd 06:56 USJ - A.J. Reed 1 yd run (A.J. Reed pass failed), 5 plays, 36 yards, TOP 2:10, TC 14 - USJ 12 04:10 TC - Thomas Payne 6 yd run (Frazier Osborne kick), 7 plays, 64 yards, TOP 2:46, TC 21 - USJ 12 3rd 08:49 TC - Thomas Payne 2 yd run (Frazier Osborne kick), 7 plays, 57 yards, TOP 3:11, TC 28 - USJ 12 05:27 TC - Shawn Vaughn 7 yd run (Frazier Osborne kick), 4 plays, 56 yards, TOP 1:33, TC 35 - USJ 12 02:55 TC - Thomas Payne 32 yd run (Frazier Osborne kick), 2 plays, 48 yards, TOP 0:17, TC 42 - USJ 12 01:07 TC - Shawn Vaughn 12 yd run (Frazier Osborne kick), 2 plays, 16 yards, TOP 0:45, TC 49 - USJ 12 4th 10:38 USJ - Lee Hays 9 yd pass from A.J. Reed (A.J. Reed pass failed), 5 plays, 26 yards, TOP 1:08, TC 49 -USJ 18 07:59 TC - Shawn Vaughn 10 yd run (Frazier Osborne kick), 6 plays, 62 yards, TOP 2:39, TC 56 - USJ 18 04:28 TC - Thomas Payne 75 yd run (Frazier Osborne kick), 2 plays, 81 yards, TOP 0:50, TC 63 - USJ 18 TC USJ FIRST DOWNS..... 21 13 RUSHES-YARDS (NET)..... 49-546 47-136 PASSING YDS (NET)..... 0 107 1-0-1 14-6-1 Passes Att-Comp-Int..... TOTAL OFFENSE PLAYS-YARDS..... 50-546 61-243 Fumble Returns-Yards..... 0 - 00 - 05-9 Punt Returns-Yards..... 0 - 0Kickoff Returns-Yards..... 3-32 5-83 Interception Returns-Yards.... 1-3 1-20 7-28.9 Punts (Number-Avg)..... 1-10.0 Fumbles-Lost..... 2-1 4-2 Penalties-Yards..... 4-55 4 - 34Possession Time..... 21:14 26:46 Sacks By: Number-Yards..... 1-7 0 - 0RUSHING: Trousdale County-Thomas Payne 18-287; Eli Sanders 16-132; Travis Marshall 8-66; Shawn Vaughn 7-61. USJ-A.J. Reed 18-61; Tripp Tucker 19-56; Ryan November 5-14; D. Blankenship 3-7; Franklin Payne 1-1; Lee Hays 1-minus 3. PASSING: Trousdale County-Thomas Payne 0-1-1-0. USJ-A.J. Reed RECEIVING: Trousdale County-. USJ-Brennan Berg 3-47; Lee Hays 2-27; Franklin Payne 1-33. INTERCEPTIONS: Trousdale County-Craig Moreland 1-3. USJ-Brennan Berg 1-20. Stadium: Vanderbilt Stadium Attendance: 4000 End of Game: 5:50 pm Total elapsed time: 2:20 Kickoff time: 3:30 pm Officials: Referee: W.O. Smith; Umpire: Steve Garton; Linesman: Vick Francescon; Line judge: Tim Beard; Back judge: W.T. Smith; Scorer: Brent Ross; Temperature: 72 Wind: S 10-15 Weather: Sunny

Offensive MVP: Thomas Payne, Trousdale County Defensive MVP: John Carey, Trousdale County

Trousdale County vs USJ (Dec 04, 1998 at Nashville, Tenn.)

SACKS (UA-A): Trousdale County-Daniel Towns 1-0. USJ-None.

TACKLES (UA-A): Trousdale County-John Carey 7-2; Michael Scruggs 5-3; Travis Marshall 5-1; C. Timberlake 4-1; Daniel Towns 3-1; Thomas Payne 3-1; D. Harper 2-2; Eli Sanders 2-1; Browdy Fain 1-2; Adam Bratton 2-0; Craig Moreland 2-0; James Keller 1-1; Robert Duncan 1-1; Shawn Vaughn 1-0; Deion Burnley 1-0; Clint Anderson 1-0; Adam Keeton 1-0; R. Woodmore 0-1; Nick Moore 0-1. USJ-Rob Byrd 6-3; Andrew White 4-5; Brennan Berg 6-2; Sam Baddour 3-4; Lee Hays 3-3; Russell Cook 2-2; Jeff Gayton 1-3; A.J. Reed 2-1; Jason Fite 2-1; Franklin Payne 1-2; Harley Jones 1-0; David Duncan 1-0; D. Blankenship 0-1; Zac Fite 0-1.

#### Player participation:

Trousdale County: 8-Thomas Payne, 11-Eli Sanders, 12-Robert Duncan, 20-Travis Marshall, 21-Nick Moore, 24-D. Harper,

33-R. Woodmore, 34-Craig Moreland, 37-Browdy Fain, 40-Shawn Vaughn, 42-Frazier Osborne, 50-Daniel Towns, 57-Clint Anderson,

62-Adam Keeton, 71-James Keller, 73-Michael Scruggs, 74-Blake Holder, 77-Deion Burnley, 78-Adam Bratton, 80-C. Timberlake, 84-John Carey.

USJ: 2-Franklin Payne, 10-A.J. Reed, 14-Brett Teubner, 21-Brennan Berg, 22-David Duncan, 23-Tripp Tucker, 25-Lee Hays,

32-D. Blankenship, 33-Jason Fite, 34-Ryan November, 50-Sam Baddour, 52-Harley Jones, 63-Andrew White, 65-Russell Cook,

72-Rob Byrd, 78-Jeff Gayton, 80-Zac Fite.

# Play-by-Play Summary (1st Quarter)

```
TC wins toss and defers. USJ to receive and defend north goal.
 T 1-10 T40
              Clock 12:00.
             TC ball on TC40.
 T 1-10 T40
              Frazier Osborne kickoff 58 yards to the USJ2, Franklin Payne return 16 yards
              to the USJ18 (Browdy Fain).
     U 1-10 U18
                A.J. Reed rush for 6 yards to the USJ24, out-of-bounds.
     U 2-4 U24
                PENALTY USJ false start 5 yards to the USJ19.
     U 2-9 U19
                A.J. Reed pass incomplete to Brennan Berg.
     U 3-9 U19
                 Tripp Tucker rush right for 2 yards to the USJ21 (Adam Keeton).
     U 4-7 U21
                 A.J. Reed punt 34 yards to the TC45, D. Harper return 4 yards to the
                 TC49 (Lee Hays; Sam Baddour).
----- 3 plays, 3 yards, TOP 00:58 -----
              TROUSDALE COUNTY drive start at 11:02 (1st).
 T 1-10 T49
 T 1-10 T49
              Thomas Payne rush over right tackle for 21 yards to the USJ30, 1ST DOWN
              TC (Andrew White).
 T 1-10 U30
             Eli Sanders rush over left tackle for 4 yards to the USJ26 (Andrew White).
 T 2-6 U26
             Eli Sanders rush over right tackle for 3 yards to the USJ23 (Jeff Gayton).
 T 3-3 U23
             Travis Marshall rush for no gain to the USJ23 (Zac Fite; Jason Fite).
 T 4-3 U23
             Eli Sanders rush up middle for 12 yards to the USJ11, 1ST DOWN TC
              (Russell Cook).
 T 1-10 U11
             Shawn Vaughn rush left for 9 yards to the USJ2 (Sam Baddour).
 T 2-1 U02
             Travis Marshall rush over left tackle for 2 yards to the USJ0, 1ST DOWN
              TC, TOUCHDOWN, clock 07:46.
              Frazier Osborne kick attempt good.
                                 TROUSDALE COUNTY 7, USJ 0
                                 ----- 7 plays, 51 yards, TOP 03:16 ------
              Frazier Osborne kickoff 60 yards to the USJO, touchback.
                USJ drive start at 07:46 (1st).
     U 1-10 U20
     U 1-10 U20
                 A.J. Reed rush right for 14 yards to the USJ34, 1ST DOWN USJ (D. Harper).
     U 1-10 U34
                Lee Hays rush left for loss of 3 yards to the USJ31 (D. Harper; John
                 Carey), PENALTY TC face mask 15 yards to the USJ46, 1ST DOWN USJ.
     U 1-10 U46
                 1st and 10.
     U 1-10 U46
                 A.J. Reed pass complete to Brennan Berg for 21 yards to the TC33, 1ST
                 DOWN USJ (Travis Marshall).
     U 1-10 T33
                 Tripp Tucker rush left for 4 yards to the TC29 (John Carey).
     U 2-6 T29
                 A.J. Reed pass complete to Lee Hays for 18 yards to the TC11, 1ST
                 DOWN USJ (Thomas Payne).
     U 1-10 T11
                 Tripp Tucker rush over right tackle for 6 yards to the TC5 (D. Harper).
     U 2-4 T05
                 Tripp Tucker rush over left tackle for 3 yards to the TC2 (C.
                 Timberlake).
                 Timeout USJ, clock 04:49.
     U 3-1 T02
     U 3-1 T02
                 A.J. Reed rush left for 1 yard to the TC1, 1ST DOWN USJ (Robert
     U 1-G T01
                 A.J. Reed rush quarterback sneek for no gain to the TC1 (John Carey).
     U 2-G T01
                 A.J. Reed rush quarterback sneek for 1 yard to the TCO, TOUCHDOWN, clock
                 03:54.
                 Brett Teubner kick attempt failed.
                                 TROUSDALE COUNTY 7, USJ 6
```

----- 10 plays, 80 yards, TOP 03:52 -----

Brett Teubner kickoff 37 yards to the TC23, Eli Sanders return to the TC33, fumble by Eli Sanders recovered by TC Brandon Eden at TC34.

- T 1-10 T34 TROUSDALE COUNTY drive start at 03:54 (1st), TC ball on TC34.
- T 1-10 T34 Eli Sanders rush up middle for 3 yards to the TC37 (Rob Byrd).
- T 2-7 T37 Travis Marshall rush right for 5 yards to the TC42 (Sam Baddour).
- T 3-2 T42 Thomas Payne rush left for 4 yards to the TC46 (Lee Hays), PENALTY TC holding 10 yards to the TC36.
- T 3-8 T36 3rd and 8.
- T 3-8 T36 Thomas Payne rush draw play for 63 yards to the USJ1, **1ST DOWN TC** (Jason Fite).
- T 1-G U01 Travis Marshall rush over left tackle for 1 yard to the USJ0, TOUCHDOWN, clock 01:44.

Frazier Osborne kick attempt good.

TROUSDALE COUNTY 14, USJ 6

----- 5 plays, 67 yards, TOP 02:10 -----

Frazier Osborne kickoff 60 yards to the USJO, touchback.

- U 1-10 U20 USJ drive start at 01:44 (1st).
- U 1-10 U20 A.J. Reed rush right for 5 yards to the USJ25 (Browdy Fain; Travis Marshall).
- U 2-5 U25 A.J. Reed sacked for loss of 7 yards to the USJ18 (Daniel Towns).
- U 3-12 U18 A.J. Reed pass complete to Brennan Berg for 15 yards to the USJ33, 1ST DOWN USJ (Craig Moreland).

====END OF 1st QUARTER====
TROUSDALE COUNTY 14, USJ 6

```
Play-by-Play Summary (2nd quarter)
U 1-10 U33
           Start of 2nd quarter, clock 12:00.
     U 1-10 U33
                A.J. Reed pass incomplete to Brennan Berg (Craig Moreland).
               Tripp Tucker rush up middle for 2 yards to the USJ35 (Daniel Towns).
     U 2-10 U33
     U 3-8 U35 A.J. Reed rush right for 3 yards to the USJ38, out-of-bounds (Travis
                 Marshall).
     U 4-5 U38
                 Timeout Trousdale County, clock 11:04.
                 A.J. Reed punt 32 yards to the TC30, D. Harper return 1 yards to the
     U 4-5 U38
                 TC31 (Harley Jones).
----- 6 plays, 18 yards, TOP 02:50 ------
 T 1-10 T31
             TROUSDALE COUNTY drive start at 10:54 (2nd).
 T 1-10 T31
             Shawn Vaughn rush left for loss of 1 yard to the TC30 (Andrew White; Jeff
             Gayton).
             Thomas Payne rush over left tackle for 17 yards to the TC47, 1ST DOWN
 T 2-11 T30
             TC (Lee Hays; A.J. Reed).
             Eli Sanders rush up middle for 2 yards to the TC49 (Rob Byrd).
 T 1-10 T47
 T 2-8 T49
             Thomas Payne pass intercepted by Brennan Berg at USJ44, Brennan Berg return
              20 yards to the TC36, out-of-bounds (Travis Marshall).
----- 4 plays, 18 yards, TOP 01:48 ------
     U 1-10 T36
                 USJ drive start at 09:06 (2nd).
     U 1-10 T36
                 Tripp Tucker rush up middle for 3 yards to the TC33 (Daniel Towns).
     U 2-7 T33 D. Blankenship rush up middle for 3 yards to the TC30 (Michael Scruggs).
     U 3-4 T30 Tripp Tucker rush to the TC37, fumble by Tripp Tucker recovered by USJ
                 Tripp Tucker at TC34.
     U 4-8 T34
                 A.J. Reed pass complete to Franklin Payne for 33 yards to the TC1,
                 1ST DOWN USJ (Eli Sanders).
     U 1-G T01
                 A.J. Reed rush quarterback sneek for 1 yard to the TCO, TOUCHDOWN, clock
                 06:56.
                 A.J. Reed pass attempt failed.
                               TROUSDALE COUNTY 14, USJ 12
                               U 1-G U40 PENALTY USJ offside 5 yards to the USJ35.
----- 5 plays, 36 yards, TOP 02:10 ------
                 Brett Teubner kickoff 39 yards to the TC26, Travis Marshall return 10
                 yards to the TC36 (David Duncan).
 T 1-10 T36
              TROUSDALE COUNTY drive start at 06:56 (2nd).
 T 1-10 T36
             Eli Sanders rush over right tackle for 10 yards to the TC46, 1ST DOWN
             TC (Brennan Berg).
 T 1-10 T46
             Thomas Payne rush for 11 yards to the USJ43, 1ST DOWN TC (Rob Byrd).
 T 1-10 U43
             Eli Sanders rush up middle for 8 yards to the USJ35 (Andrew White).
 T 2-2 U35
             Timeout USJ, clock 05:37.
 T 2-2 U35
             Thomas Payne rush right for 4 yards to the USJ31, 1ST DOWN TC
              (Brennan Berg; Sam Baddour).
 T 1-10 U31
             Eli Sanders rush over left tackle for 24 yards to the USJ7, 1ST DOWN
              TC (Andrew White; Franklin Payne).
 T 1-G U07
             Eli Sanders rush up middle for 1 yard to the USJ6 (Sam Baddour; Rob Byrd).
 T 2-G U06
             Thomas Payne rush right for 6 yards to the USJ0, TOUCHDOWN, clock 04:10.
             Frazier Osborne kick attempt good.
                                TROUSDALE COUNTY 21, USJ 12
```

Frazier Osborne kickoff 54 yards to the USJ6, Franklin Payne return 20 yards to the USJ26 (Eli Sanders; Browdy Fain).

----- 7 plays, 64 yards, TOP 02:46 ------

```
U 1-10 U26 USJ drive start at 04:10 (2nd).
     U 1-10 U26 Tripp Tucker rush right for 2 yards to the USJ28 (Thomas Payne).
     U 2-8 U28 A.J. Reed rush right for 1 yard to the USJ29, out-of-bounds (Travis
                  Marshall).
     U 3-7 U29 A.J. Reed rush left for 3 yards to the USJ32 (Thomas Payne).
     U 4-4 U32 A.J. Reed punt 32 yards to the TC36, D. Harper return 3 yards to the
                  TC39 (Lee Hays).
----- 3 plays, 6 yards, TOP 01:41 ------
 T 1-10 T39
             TROUSDALE COUNTY drive start at 02:29 (2nd).
 T 1-10 T39 Thomas Payne rush over left end for 6 yards to the TC45 (Lee Hays). T 2-4 T45 Thomas Payne rush up middle for no gain to the TC45 (Rob Byrd).
 T 3-4 T45 Thomas Payne rush left for loss of 3 yards to the TC42 (Russell Cook; Andrew
             White), PENALTY TC illegal motion declined.
 T 4-7 T42 Thomas Payne punt 10 yards to the USJ48, downed.
----- 3 plays, 3 yards, TOP 01:50 -----
     U 1-10 U48 USJ drive start at 00:39 (2nd).
     U 1-10 U48 USJ ball on USJ49.
     U 1-10 U49 Tripp Tucker rush up middle for 5 yards to the TC46 (John Carey).
     U 2-5 T46 A.J. Reed pass intercepted by Craig Moreland at TC22, Craig Moreland
                 return 3 yards to the TC25 (Brennan Berg).
----- 2 plays, 5 yards, TOP 00:30 -----
 T 1-10 T25
              TROUSDALE COUNTY drive start at 00:09 (2nd).
 T 1-10 T25 Thomas Payne rush for loss of 1 yard to the TC24.
 T 2-11 T24 End of 1st half, clock 00:00.
```

====END OF 2nd QUARTER=====
TROUSDALE COUNTY 21, USJ 12

Trousdale to receive. USJ to kick and defend south goal.

#### Play-by-Play Summary (3rd quarter) T 2-11 T24 Start of 3rd quarter, clock 12:00, USJ ball on USJ40. ----- 1 plays, minus 1 yards, TOP 00:09 ------Brett Teubner kickoff 28 yards to the TC32, D. Harper return 11 yards to the TC43 (Brennan Berg). T 1-10 T43 TROUSDALE COUNTY drive start at 12:00 (3rd). T 1-10 T43 Eli Sanders rush over left guard for 2 yards to the TC45 (Brennan Berg). T 2-8 T45 Thomas Payne rush over left end for 24 yards to the USJ31, 1ST DOWN TC, out-of-bounds (Brennan Berg). T 1-10 U31 Thomas Payne rush over left end for 19 yards to the USJ12, 1ST DOWN TC (Jeff Gayton; Franklin Payne). T 1-10 U12 Eli Sanders rush over right tackle for 1 yard to the USJ11 (Sam Baddour; Rob Byrd). T 2-9 U11 Shawn Vaughn rush left for 8 yards to the USJ3 (Sam Baddour). Thomas Payne rush over left end for 1 yard to the USJ2, 1ST DOWN TC T 3-1 U03 (Andrew White). T 1-G U02 Thomas Payne rush for 2 yards to the USJ0, TOUCHDOWN, clock 08:49. Frazier Osborne kick attempt good. TROUSDALE COUNTY 28, USJ 12 ----- 7 plays, 57 yards, TOP 03:11 -------Frazier Osborne kickoff 37 yards to the USJ23, out-of-bounds, USJ ball on USJ35. U 1-10 U35 USJ drive start at 08:49 (3rd). Tripp Tucker rush right for 1 yard to the USJ36 (Travis Marshall), U 1-10 U35 PENALTY USJ holding 10 yards to the USJ26. U 1-19 U26 1st and 19. U 1-19 U26 A.J. Reed rush up middle for 16 yards to the USJ42 (John Carey). U 2-3 U42 Tripp Tucker rush over right tackle for loss of 1 yard to the USJ41 (C. Timberlake). U 3-4 U41 A.J. Reed pass incomplete to Lee Hays. U 4-4 U41 A.J. Reed punt 15 yards to the TC44, out-of-bounds, PENALTY USJ illegal procedure declined. ----- 4 plays, 6 yards, TOP 01:49 ------T 1-10 T44 TROUSDALE COUNTY drive start at 07:00 (3rd). T 1-10 T44 Eli Sanders rush up middle for 6 yards to the TC50 (Andrew White; Lee Hays). T 2-4 T50 Eli Sanders rush over right tackle for 8 yards to the USJ42, 1ST DOWN TC (A.J. Reed). T 1-10 U42 Eli Sanders rush over left end for 35 yards to the USJ7, 1ST DOWN TC (Jason Fite). T 1-G U07 Shawn Vaughn rush over left tackle for 7 yards to the USJO, TOUCHDOWN, clock 05:27. Frazier Osborne kick attempt good. TROUSDALE COUNTY 35, USJ 12 \_\_\_\_\_ ----- 4 plays, 56 yards, TOP 01:33 ------

Frazier Osborne kickoff 48 yards to the USJ12, Franklin Payne return to the USJ23, fumble by Franklin Payne recovered by USJ Brennan Berg at USJ23.

- U 1-10 U23 Clock 05:27.
- U 1-10 U23 Ryan November rush up middle for 1 yard to the USJ24 (Adam Bratton).
- U 2-9 U24 A.J. Reed rush right for loss of 1 yard to the USJ23 (Michael Scruggs).
- U 3-10 U23 Franklin Payne rush reverse for 1 yard to the USJ24 (Michael Scruggs).
- U 4-9 U24 A.J. Reed punt 26 yards to the USJ50, D. Harper return 2 yards to the

USJ48 (D. Blankenship; Brennan Berg). ----- 3 plays, 1 yards, TOP 02:15 ------T 1-10 U48 TROUSDALE COUNTY drive start at 03:12 (3rd). T 1-10 U48 Shawn Vaughn rush left for 16 yards to the USJ32, 1ST DOWN TC (A.J. Reed). T 1-10 U32 Timeout USJ, clock 03:02. T 1-10 U32 Thomas Payne rush over right end for 32 yards to the USJ0, 1ST DOWN TC, TOUCHDOWN, clock 02:55. Frazier Osborne kick attempt good. TROUSDALE COUNTY 42, USJ 12 ----- 2 plays, 48 yards, TOP 00:17 ------Frazier Osborne kickoff 38 yards to the USJ22, net recovery by Daniel Towns, USJ ball on USJ22. U 1-10 U22 USJ drive start at 02:55 (3rd). U 1-10 U22 Tripp Tucker rush left for 2 yards to the USJ24 (John Carey; Michael Scruggs). A.J. Reed pass complete to Lee Hays for 13 yards to the USJ37 (Michael U 2-8 U24 Scruggs), PENALTY USJ illegal block 14 yards to the USJ10, NO PLAY. U 2-22 U10 A.J. Reed rush to the USJ17, fumble forced by Blake Holder, fumble by A.J. Reed recovered by TC John Carey at USJ17. ----- 2 plays, minus 5 yards, TOP 01:03 ------TROUSDALE COUNTY drive start at 01:52 (3rd). T 1-10 U17 T 1-10 U17 TC ball on USJ16. T 1-10 U16 Travis Marshall rush up middle for 4 yards to the USJ12 (Jeff Gayton; Andrew White). T 2-6 U12 Shawn Vaughn rush left for 12 yards to the USJ0, 1ST DOWN TC, TOUCHDOWN, clock 01:07. Frazier Osborne kick attempt good. TROUSDALE COUNTY 49, USJ 12 

----- 2 plays, 16 yards, TOP 00:45 -----

Frazier Osborne kickoff 41 yards to the USJ19, out-of-bounds, USJ ball on USJ35.

U 1-10 U35 USJ drive start at 01:07 (3rd).

U 1-10 U35 A.J. Reed rush for loss of 1 yard to the USJ34 (Michael Scruggs; Daniel Towns).

U 2-11 U34 Ryan November rush up middle for 6 yards to the USJ40 (John Carey).

====END OF 3rd QUARTER==== TROUSDALE COUNTY 49, USJ 12

```
Play-by-Play Summary (4th quarter)
U 3-5 U40
            Start of 4th quarter, clock 12:00.
     U 3-5 U40
                 A.J. Reed pass incomplete to Brennan Berg.
     U 4-5 U40
                 A.J. Reed punt 33 yards to the TC27, D. Harper return to the TC27,
                  fumble by D. Harper recovered by USJ Tripp Tucker at TC26.
----- 3 plays, 5 yards, TOP 01:21 -----
     U 1-10 T26
                 USJ drive start at 11:46 (4th).
     U 1-10 T26
                 A.J. Reed pass complete to Brennan Berg for 11 yards to the TC15, 1ST
                 DOWN USJ (D. Harper; Robert Duncan).
     U 1-10 T15
                 Ryan November rush up middle for 1 yard to the TC14 (Adam Bratton).
     U 2-9 T14 A.J. Reed pass incomplete to Zac Fite.
     U 3-9 T14
                 Tripp Tucker rush right for 5 yards to the TC9, out-of-bounds (Craig
                 Moreland).
     U 4-4 T09
                 A.J. Reed pass complete to Lee Hays for 9 yards to the TCO, 1ST DOWN
                 USJ, TOUCHDOWN, clock 10:38.
                 A.J. Reed pass attempt failed.
                                TROUSDALE COUNTY 49, USJ 18
                                ----- 5 plays, 26 yards, TOP 01:08 ------
                 Brett Teubner kickoff 22 yards to the TC38, on-side kick, recovered by
                  TC on TC38.
 T 1-10 T38
              TROUSDALE COUNTY drive start at 10:36 (4th).
 T 1-10 T38
              Travis Marshall rush right for 39 yards to the USJ23, 1ST DOWN TC
              (Franklin Payne), PENALTY TC clipping 15 yards to the USJ38.
 T 1-25 U38
              1st and 10.
              Eli Sanders rush up middle for 7 yards to the USJ31 (Brennan Berg).
 T 1-10 U38
 T 2-3 U31
              Travis Marshall rush right for 10 yards to the USJ21, 1ST DOWN TC
              (Rob Byrd).
 T 1-10 U21
              Travis Marshall rush over right end for 5 yards to the USJ16 (Russell Cook).
 T 2-5 U16
              Thomas Payne rush left for 6 yards to the USJ10, 1ST DOWN TC (Rob
              Byrd).
              Shawn Vaughn rush left for 10 yards to the USJO, TOUCHDOWN, clock 07:59.
 T 1-G U10
              Frazier Osborne kick attempt good.
                                TROUSDALE COUNTY 56, USJ 18
                                ----- 6 plays, 62 yards, TOP 02:37 -----
              Frazier Osborne kickoff 47 yards to the USJ13, Franklin Payne return 18
              yards to the USJ31 (Eli Sanders).
                 USJ drive start at 07:59 (4th).
     U 1-10 U31
     U 1-10 U31
                 Tripp Tucker rush up middle for no gain to the USJ31 (Clint Anderson).
     U 2-10 U31 Ryan November rush up middle for 5 yards to the USJ36 (James Keller).
     U 3-5 U36 A.J. Reed rush right for 4 yards to the USJ40, out-of-bounds.
     U 4-1 U40 Tripp Tucker rush over right end for 8 yards to the USJ48, 1ST DOWN
                 USJ (John Carey).
     U 1-10 U48 A.J. Reed pass incomplete to Brennan Berg.
                A.J. Reed rush for 3 yards to the TC49 (C. Timberlake).
     U 2-10 U48
     U 3-7 T49 A.J. Reed pass incomplete to Lee Hays (Thomas Payne). U 4-7 T49 A.J. Reed punt 30 yards to the TC19, downed.
----- 7 plays, 20 yards, TOP 02:41 -----
```

- T 1-10 T19 TROUSDALE COUNTY drive start at 05:18 (4th). T 1-10 T19 Eli Sanders rush up middle for 6 yards to the TC25 (Russell Cook; Rob Byrd). T 2-4 T25 Thomas Payne rush left for 75 yards to the USJ0, 1ST DOWN TC, TOUCHDOWN, clock 04:28. Frazier Osborne kick attempt good. \_\_\_\_\_ TROUSDALE COUNTY 63, USJ 18 ----- 2 plays, 81 yards, TOP 00:50 ------Frazier Osborne kickoff 56 yards to the USJ4, Franklin Payne return 18 yards to the USJ22 (Shawn Vaughn). U 1-10 U22 USJ drive start at 04:28 (4th). U 1-10 U22 D. Blankenship rush up middle for no gain to the USJ22 (Michael Scruggs). U 2-10 U22 D. Blankenship rush up middle for 4 yards to the USJ26 (Michael Scruggs; C. Timberlake). U 3-6 U26 A.J. Reed rush right for 5 yards to the USJ31 (C. Timberlake). U 4-1 U31 Ryan November rush up middle for 1 yard to the USJ32, 1ST DOWN **USJ** (John Carey). U 1-10 U32 Tripp Tucker rush up middle for no gain to the USJ32 (Michael Scruggs). Tripp Tucker rush up middle for 11 yards to the USJ43, 1ST DOWN U 2-10 U32 USJ (Thomas Payne; Nick Moore), PENALTY TC face mask 15 yards to the TC42, **1ST DOWN USJ**. 1st and 10. U 1-10 T42
- ----- 8 plays, 43 yards, TOP 04:28 -----

U 3-3 T35 End of 2nd half, clock 00:00.

Keller).

U 1-10 T42

U 2-2 T34

TROUSDALE COUNTY 63, USJ 18

Tripp Tucker rush up middle for 8 yards to the TC34 (R. Woodmore; James

Tripp Tucker rush right for loss of 1 yard to the TC35 (Deion Burnley).

November 7 - December 5, 1997





Notes:

November 8 - December 6, 1996





November 3 - December 1, 1995





November 11 - December 9, 1994





November 12 - December 10, 1993







**CHAMPIONSHIPS** 

# CHAMPIONSHIP 3:30 P.M. Friday, December 10, 1993 Dudley Field Vanderbilt University Stadium

# UNIVERSITY SCHOOL OF JACKSON vs. TROUSDALE COUNTY

SCORE:	TROUSDACE COUNTY	14 USJ 0
FINAL RECORDS: _	TROUSDALE COUNTY UST	
MVP: Offense	: SHERROD HICKS : JASON BROWER (	
ATTENDANCE:	7000 (pst)	

1	2	3	4	TOTAL
0	0	0	14	14
0	0	0	0	0
	0	0 0	0 0 0	0 0 0 0 14

# -SCORING SUMMARY-

PLAYER SCORING AND HOW	QUARTER	EXTRA PT.	TIME REMAINING	KEY PLAY IN DRIVE	SCORE NOW
SHERROD HICKS IS YARO RUN	4	KICK		SHERROD HICKS 33 YARD PUNT RETURN	7-0
DETRIC WOODMORE 10 YARD RUN	4	LAMON T CALHOUN KICK		ROUGHING KICKER KEPT DRIVE ALIVE	14-0
					<del></del>
				-	
		SHERROD HICKS 4	SHERROD HICKS 4 LAMONT CALHOUN KICK	PLAYER SCORING AND HOW QUARTER EXTRA PT. REMAINING  SHERROD HICKS  LAMONT CALHOUN KICK	PLAYER SCORING AND HOW  QUARTER EXTRA PT. REMAINING KEY PLAY IN DRIVE—  SHERROD HICKS  LAMONT CALHOUN KICK  DETRIC WOODMORE  10 YARD RUN  LAMONT CALHOUN KICK  LAMONT CALHOUN KICK  LAMONT CALHOUN KICK  ACIVE

# NCAA QUICKIE STATISTICS

First Quarter

Half

**Third Quarter** 

**Final** 

(Circle One)

T	Δ	A	A
	~	11	/1

l len	/√IAI	
	USJ	Inouspace Co.
	Visitors	Home,
Score	O	
First Downs	6	15
Rushes-Yardage (Net)	27 - 94	56-308
Passing Yardage (Net)	14	
Rushing—Yardage Lost	(-20)	(-7)
*Return Yardage (Net)	1	(63)
Passes—AttCompInt	-9 - 2 - 1	1-0-0
Total Offense—Yards	108	308
Punts (Number-Average)	5 - 35.6	-3 - 27.3
Fumbles—Lost	0 - 0	/_ 0
Penalties-Yards	4-38	-9-63
Possession Time	16:37	31:23
*Poture of Dunta Intercepted De	anno and Ermaldon Ares 1999	

<sup>\*</sup>Return of Punts, Intercepted Passes and Fumbles (not kickoffs).

INDIVIDUAL LEADERS

41.6	1	IND	VIDUA	_ LEADERS			
((30				[ Nous DALE	Coun	てソ	
Visito	'S			Hor		-	
Rushing Att.  URBAN GARRETT 16  JAMES KIRKLAND 6  ALEX LONDE 3	Net Yards 68	0 0 0	Long 15 13	Rushing Att. SHELLOO HICKS 24 DETRIC WOODMONE 24 CAMONT CALHOUN 8	Net Yards 155 10	1 1	Long 20 19
Bon Fornes 2	_6_	0	_5	Danis			
Passing AttCompInt.	Yds / <u> </u>	.TD	Sacks /	Passing AttCompIn		TD O	Sacks 
Pass Receiving No.	Yards	TD O	Long	Pass Receiving No.	Yards	TD	Long
Punting James KIRICLANO	No. 5	Avg. 35.6	Long <del>'</del> <del>'</del> <del>'</del> <del>'</del> <del>'</del> <del>'</del> <del>'</del> <del>'</del> <del>'</del> <del>'</del>	Punting DANY COTHARON	No.	Avg. 27.7	Long 34

#### CLASS A STATE CHAMPIONSHIP

Vanderbilt Stadium

Nashville, TN

TROUSDALE COUNTY vs. UNIVERSITY SCHOOL OF JACKSON

3:30 p.m.

Dec. 10, 1993

University School wins the toss and defers. Trousdale Co. will receive. Kirkland to kick, Hicks back to receive. Hicks returns to the Trousdale 25. TROUSDALE CO. BALL (11:53) Hicks QB Woodmore over left tackle for gain of 13 (Kirkland) FD 1-10-T25 Calhoun up the middle for 7 (Eldridge and Londe) 1-10-T38 2-3-T45 Woodmore tries left again for 5 (Eldridge) FD Woodmore tripped up after gain of 1 (Forbes) 1-10-T50 Hicks runs around right end for gain of 6 (Brower) 2-9-U49 Woodmore tries to break tackle and gets 4 (Haltom) 3-2-U43 Woodmore goes left again and gains 7 (Haltom) 1-10-U39 Hicks keeps and bolts for 10 (Scott) FD 2-3-U32 Penalty before the play. Offsides on TC, loss of 5 1-10-U22 Woodmore up the middle for 6 (Wilson) 1-15-U27 Hicks keeps and scoots left for 4 (Lombe) 2-9-U21 Hicks dropped for loss of 3 (Forbes) 3-5-U17 Hicks pass for Locke broken up in endzone by Haltom 4-8-U20 UNIVERSITY SCHOOL BALL (5:30) J. Kirland QB Garrett breaks many tackles for gain of 15 (Helm) FD 1-10-U20 Garrett up the gut for 3 (Puzzo) 1-10-U35 J.Kirkland around left end for 6 (Cothron) 2-7-U38 Garrett carries for 2 3-1-U44 Kirkland pass complete to Haltom for 5 (Hicks) 1-10-U46 2-5-T49 Garrett takes pitch for 2 (#40) Garrett over left tackle for 3 (#40) 3-3-T47 Penalty. Delay of Game on US. 1-10-T44 J. Kirkland pass incomplete for Haltom 1-15-T49 2-15-T49 Garrett bolts left for 7 (Dean) J. Kirkland bomb incomplete for Haltom 3-8-T42 J. Kirkland 41-yd punt taken by Hicks at 1, returns 15 to 16. 4-8-T42 Penalty on the play. Clipping, 8 yards. TROUSDALE COUNTY BALL (0:43) Calhoun up the middle for 2 (Wilkerson) 1-10-T8 Woodmore bounds up middle for 7 (Brower) 2-8-T10 End of First Quarter, Trousdale County 0, University School 0

```
SECOND QUARTER PLAY BY PLAY
Trousdale ball
3-1-T17
          Woodmore bulls over left tackle for 9 (Wilkerson) FD
1-10-T26
          Woodmore over left tackle for 5 (Patrick)
2-5-T31
          Woodmore fumbles pitch, Hicks recovers for loss of 1
          Calhoun takes handoff and nets 3 (Forbes)
3-6-T30
          Cothron punts 34-yds to Haltom at 33, returns 3 to 36. (Eldridge)
4-3-T33
USJ BALL (9:36) J. Kirkland QB
1-10-U36
         Garrett takes pitch left for 13 (Dean) FD
1-10-U49
          Londe up middle for 4 (#40)
2-6-T47
          J. Kirkland keeps right for 4 (#40)
          Garrett hops over right side for 5 (#40, Cothron) FD
3-2-T43
          Garrett up the middle for 4 (S. Valentine)
1-10-T38
          J. Kirkland eludes rush and scrambles right for 13 (Puzzo) FD
2-6-T34
1-10-T21
          Londe grinds through gut for 3 (T. Towns)
          J. Kirkland dumped for loss of 4 (Evitts)
2-7-T18
3-11-T22
          Garrett accepts pitch right, stacked up for 1 (Locke)
          J. Kirkland 37-yard field goal wide right
4-10-T21
TROUSDALE COUNTY BALL (5:01) Hicks QB
          Woodmore carries for gain of 1 (Brower)
1-10-T21
2-9-T22
          Woodmore angles right for pick up of 15 (J.Kirkland) FD
1-10-T36 Hicks takes handoff for gain of 5 (Wilkerson)
          Cothron gb, Woodmore for 3 (Wilkerson)
2-5-T41
          Cothron qb, Woodmore right for 1 (Garrett)
3-2-T44
          Holding Penalty on TC. 10 yards
          Hicks right for 5 (Brower)
3-11-T35
          Cothron 25-punt fair caught at USJ 35
4-6-T40
UNIVERSITY SCHOOL BALL (2:10) J. Kirkland QB
Timeout Trousdale County
         J. Kirkland pass for McNatt broken up by Dean
1-10-U35
2-10-U35
         Garrett swallowed for loss of 4 (S. Valentine)
          Garrett takes pitch right and gains 9 (#40)
3-14-V31
          J. Kirkland 18-yard punt rolls out at TC 42
4-5-U40
TROUSDALE COUNTY BALL (0:45) Hicks QB
1-10-T42 Woodmore cuts and gains 7 (Brower)
          Hicks keeps and scampers left for 19 (J. Kirkland) FD
2-3-T49
          Timeout Trousdale County (0:32)
1-10-U32
1-10-U32 Hicks takes pitch left for 9 (Haltom)
          Calhoun 40-vard field goal attempt is no good
2-1-U23
END OF FIRST HALF: TROUSDALE COUNTY 0, UNIVERSITY SCHOOL OF JACKSON 0
```

# NCAA QUICKIE STATISTICS

First Quarter

Half

**Third Quarter** 

Final

(Circle One)

# **TEAM**

• •	, ,,,,	
	USJ	TROUSPACE Co.
	Visitors	Home
Score	O	
First Downs	6	7
Rushes-Yardage (Net)	16-86	26 - 150
Passing Yardage (Net)	5	0
Rushing-Yardage Lost	(-8)	(-4)
*Return Yardage (Net)	3	15
Passes-AttCompInt	-4 - 1 - 0	
Total Offense-Yards		150
Punts (Number-Average)	2 - 29.5	2 - 29.5
Fumbles-Lost	$\underline{\hspace{0.1cm}}\mathcal{O}-\mathcal{O}$	-1-0
Penalties-Yards	1 - 5	3 - 23
Possession Time	10:42	13:18
*Detum of Dunta Intercent of D		

\*Return of Punts, Intercepted Passes and Fumbles (not kickoffs).

**INDIVIDUAL LEADERS** 

		1	וטאוו	AIDOAL	- reaneus —		^			
Passing AttCompInt. Yds. TD Lor Comp. AttCompInt. Yds. TD Sack CompInt. Yds. TD Sack CompI			MOUSPALE COUNTY							
***************************************	Visitor	S				Home			/	
GARRETT KIRKLAND	Att.	Net Yards	<u>0</u>	Long	Rushing (NOODMORE HICKS CACHOUN	Att. 14 - 9 - 7	Net Yards 68 70 12	() () ()	Long 13 19 7	
						- 				
	ompInt.	Yds.		Sacks		ompInt.	Yds.	TD Ø	Sacks	
2 I	No.			Long 5	Pass Receiving	No.	Yards	TD	Long	
, -	6		_	 Long 	Punting COTHRON		No.	Avg. 25.5	Long 34	
					0					

```
THIRD QUARTER PLAY BY PLAY
Note: The ubiquitous #40 of first half fame is Sam Cornwell (TCHS)
USJ will receive the second half kickoff. Calhoun kick rolls out of bounds
at the USJ 26. USJ will take the ball at their own 35.
USJ BALL (12:00) J. Kirkland QB
1-10-U35 Forbes cuts over left guard for 5 (Helm)
          Forbes up middle for 1 (T. Towns, Cornwell)
2-5-U40
          Garrett takes pitch right for 1 (Cornwell) Penalty. Holding
3-4-U41
          declined.
          Penalty before the snap, 5 yards on USJ.
4-3-U42
              Kirkland 32-punt taken by Dean at 31, returns 15 to 46
4-8-U37
          J.
     (Haltom)
TROUSDALE BALL (10:23) Cothron QB
          Woodmore around left end for 11 (Eldridge, Wilkerson). Holding
1-10-T46
          on TC. 10 yards.
          Hicks up middle for 4 (Brower)
1-20-T36
          Hicks takes pitch left and runs for 15 (Haltom). Penalty on
2-16-T40
         Trousdale, holding, 10 yards. Calhoun up gut for 3 (Wilson)
2-26-T30
         Hicks spun around after gain of 3 (Haltom)
3-23-T33
         Cothron 23-yd punt downed at USJ 41
4-20-T36
USJ BALL (7:30) J. Kirkland QB
         J. Kirkland pass for Haltom is dropped
1-10-U41
                                  left and dropped for
                                                            gain of
                                                                         (S.
                    takes pitch
2-10-U41
          Garrett
          Valentine, Cothron)
          J. Kirkland sacked for loss of 11 (Evitts)
3-8-U43
          J. Kirkland 44-yd punt taken by Dean at 24, no return (Brower)
4-19-U32
TROUSDALE COUNTY BALL (5:42) Cothron QB
         Hicks felled for no gain (Forbes)
1-10-T24
          Hicks receives pitch left for 9 (J. Kirkland, Patrick)
2-10-T24
          Woodmore through the middle for 4 (Kirkendol) FD
3-1-T33
          Woodmore uses familiar left side for 6 (Wilson)
1-10-T37
          Woodmore, deja vu, left side for 4 (Wilkerson) FD
2-4-T43
          Penalty before snap. Offside on TCHS. 5 yards
1-10-T47
          Hicks follows horde of blockers left for 17 (Kirkendol) FD
1-15-T42
          Calhoun rumbles up middle for 9 (Londe)
1-10-U41
          Hicks takes pitch left and jukes for 20 (Garrett) FD
2-1-U32
          Calhoun dives for 3 (Eldridge)
1-10-U12
          Hicks takes pitch left for 2 (Forbes)
2-7-U9
3-5-U7
END OF THIRD QUARTER, STILL NO SCORE
```

```
FOURTH QUARTER PLAY BY PLAY
TROUSDALE BALL
          Woodmore bores left for pickup of 4 (pile of tacklers)
          Calhoun dives over top for no gain (host of tacklers)
3-5-U7
4-1-U3
UNIVERSITY SCHOOL BALL (11:06) J. Kirkland QB
          Whistle before snap. TCHS, five yard penalty
1-10-U3
          Londe up gut for 4
1-5-U8
          Garrett for loss of one (Evitts)
          J. Kirkland keeps but can't find hole for 1 (Helm)
2-1-U12
              Kirland 43-punt to Hicks at own 45, returns 33 to USJ 22
3-2-U11
4-1-U12
          J.
          (Forbes)
TROUSDALE BALL (8:55) Cothron QB
          Hicks takes pitch right for 1 (Forbes)
1-10-U22
          Hicks angles left for 2 (Brower)
2-9-U21
          Woodmore bounces right for 4 (Brower)
          Hicks streaks around left end for 15-yd Touchdown
3-7-U19
4-3-U15
          Calhoun PAT is good
          Trousdale 7, USJ 0
          Drive: 22 yards in four plays, in 2:01.
          Calhoun kicks off, out of bounds at 30. USJ ball at own 35
USJ BALL (6:54) J. Kirkland QB
         Pass intercepted by Dean at USJ 45
1-10-U35
TROUSDALE COUNTY BALL (6:48) Cothron QB
          Calhoun churns up middle for 2 (Scott)
1-10-U44
          Woodmore stacked up after loss of 1 (Forbes)
2-8-U42
          Hicks tries left side cutback again for 3 (Scott)
3-9-U43
          Penalty on play. Clipping on TCHS, declined.
          Cothron back to punt, 21-yard punt taken at 19 by Haltom, returns
4-6-U40
          three yards to 22 (Evitts). Penalty. Roughing the kicker.
          15 yards, automatic first down
          Woodmore will not go down and gains 19 (J. Kirkland) FD
          Flags before play. TCHS in neutral zone. 5 yards.
1-10-U25
          Woodmore opts for left side and gets 4 (Wilkerson)
1-6-U6
1-11-U11
          Woodmore moves right this time for 2 (Forbes)
2-7-U7
           TIMEOUT USJ, their 1st (2:45)
3-5-U5
           Penalty. False Start. 5 yards
          Woodmore over left tackle for paydirt. 10-yard 10 jaunt
3-5-05
 3-10-U10
           Calhoun kick is good. (2:39)
           TROUSDALE COUNTY 14, USJ 0
           44 yards on 7 plays, 4:09 off the clock
           Calhoun kicks off, downed at 32
USJ BALL (2:39) J. Kirkland QB
           Kirkland pass left complete to Haltom for 9 (Hicks)
 1-10-U32
           Kirkland rolls right pass complete to McNatt for 9.
 2-1-U41
           Penalty. Holding, 13 yards.
           Garrett takes draw up the middle for 6 (Puzzo)
 2-14-U28
           TIMEOUT UNIVERSITY SCHOOL (2:09)
 3-8-U34
           Kirkland throws incomplete for McNatt
 3-8-U34
           Kirkland pass incomplete, intended for McNatt
 4-8-U34
 TROUSDALE COUNTY BALL (1:59) Hicks QB
           Hicks up the gut for 8 (Wilkerson)
 1-10-U34
           Hicks sneaks for gain of 3 (Leslie) FD
 2-2-U26
           Hicks falls on ball for loss of 1
 1-10-U23
 2-11-U24 Hicks kneels for loss of 1 and clock runs out
```

S
C
Ġ
ā
H
מ
Φ
>
S
O
D
7

	0																		
U	SACK			10-1															
<b>1</b> ∇																			
T (	1 -									3									
-	< <	0	N	_	_	_	0	_	0	0		_							
	-	W	W	3	ナ	_	(1)	2	, —	N	_	N							
	OTHER	That -4								MACK Dro-									
(0	OB SACKS			11-															
Statistics	FUMBLE							ţ									•		
SIVE	INT.									1									
Detensive	ASSISTS		=					===											
	TACKLES	111	Ξ	Ξ	11		=	1		<u></u>	_	=	ASSILTED S	29					
	NO.	2	89	61 111	111105	ナ&	17	360	9	122	∞	9	800	2					
18husone Co		MIENTINE	HELM	EVITTS	/owws	LOCKE	PUZZO	CORNWEZL	HICKS	DEAN	WOOD MORE	COTHRON	BARONA						

?
2
5
3
Q
2
D
2
2
-
ב
D
2

-	0,																		
S	SACK																		
AL	Æ																		
0 T	IN																		
_	4	3	_	Q	t	_	3	2	_	0	3	2	0	-	0				
	H	7	N	(4)	9	(2)	2	7	9	t	∞	N	N	0	N				
	OTHER										7 3 less								
20	OB SACKS																		
oransiics	FUMBLE																		
ואועם	INT.																		
רפופוואועם	ASSISTS	111			1111		III				111	=							
70 C	TACKLES	N N			66 BHAIII	111	≢	17 88	王91	MIT	1727		=		=	55			
SCHOOL	NO.	13	7711	76 111	99	111 89	32	20	16	10 1111	24	34	501	~	14				
UNIVERSITY -	PLAYER	50077	LESLIE	W1650N	BROWER	ELDRIDGE	LONDE	WILKERSON	HALTOM	KIRKLAND	FURBES	CARRETT	PATRICK	Mc NATT	KIRKENDOL				

November 13 - December 12, 1992





November 15 - December 14, 1991





November 9 - November 9, 1990





November 10 - December 9, 1989





November 4 - December 3, 1988





November 6 - December 5, 1987



