

Oakland High School Football Murfreesboro, TN



POSTSEASON HISTORY REPORT GENERATED APRIL 23, 2024

# Summary

#### Championship Record: 72-23

Appearances (30): 2023, 2022, 2021, 2020, 2019, 2018, 2017, 2016, 2015, 2014, 2013, 2012, 2011, 2010, 2009, 2008, 2003, 2002, 2001, 2000, 1999, 1998, 1980, 1989, 1987, 1986, 1985, 1984, 1977 Finals Appearances/Runners-up (11): 1984, 1988, 1989, 1998, 2008, 2016, 2018, 2020, 2021, 2022, 2023 Championships (7): 2022, 2021, 2020, 2018, 2008, 1998, 1984

### **Finals Appearances**

Year	Class	Award	Detail
1984	Class AAA	Team Champions	
1988	Class AAA	Team Runner-Up	
1989	Class AAA	Team Runner-Up	
1998	Class 5A	Team Champions	
2008	Class 5A	Team Champions	(14-1)
2016	Class 6A	Team Runner-Up	(14-1)
2018	Class 6A	Team Champions	(14-1)
2020	Class 6A	Team Champions	(15-0)
2021	Class 6A	Team Champions	(15-0)
2022	Class 6A	Team Champions	(14-1)
2023	Class 6A	Team Runner-Up	(12-3)

# Awards

Year	Award	Name	Class
Year	/r. Football Lineman of the	Jack Jones	Class AAA
2014 Tennessee Titans M Year	/r. Football Lineman of the	Jack Jones	Class AAA
2016 Tennessee Titans N	/Ir. Football Back of the Year	JaCoby Stevens	Class 6A
2018 Tennessee Titans M	Ir. Football Kicker of the Year	Garrett Taylor	

#### 2023 Class 6A State Football Playoffs

November 3 - December 2, 2023





#### Notes:

All times are local time. In the first and second rounds the higher seeded team shall be the host school. In the third round and semifinals in odd-numbered years the top team in each bracket shall be the host team. If two teams from the same region meet in the third round, the team seeded higher in the region standings shall host.



Scoring Summary (Final) TSSAA Blue Cross Bowl Houston vs Oakland (Dec 2, 2023 at Chattanooga, TN)



Houston (13-2) vs. Oakland (12-3) Date: Dec 2, 2023 • Site: Chattanooga, TN • Stadium: Finley Stadium Attendance:

Score by Quarters	1	2	3	4	Total
Houston	7	3	0	14	24
Oakland	6	0	3	0	9

Qtr Time	Scoring Play	V-H
1st 02:57	OAKLAND - Morris, Daune 8 yd run (Taylor, Jacob kick failed), 14-57 8:05	0 - 6
00:07	HOUSTON - Jones, Shawne 3 yd pass from Day, Chandler (Jones, Trotter kick), 11-80 2:50	7 - 6
2nd 08:03	HOUSTON - Jones, Trotter 25 yd field goal, 11-42 2:47	10 - 6
3rd 06:45	OAKLAND - Taylor, Jacob 32 yd field goal, 11-59 5:09	10 - 9
4th 11:43	HOUSTON - Sisa, Damon 2 yd run (Jones, Trotter kick), 17-80 7:02	17 - 9
01:16	HOUSTON - Williams, Tony 27 yd interception return (Jones, Trotter kick)	24 - 9

Kickoff time: 7:08 pm • End of Game: 9:32 pm • Total elapsed time: 2:24 Officials: Referee: Dennis Brooks; Umpire: M. Stansberry; Linesman: Garrett Dykes; Line judge: Jeff Dykes; Back judge: Zachery Lawson; Field judge: Ken Clifton; Side judge: Judd Shoun; Center judge: Joel Bowman ECO; Temperature: 61 • Wind: SE 3 MPH • Weather: Light rain Most Valuable Player: Damon Sisa, Houston



### Team Statistics (Final) TSSAA Blue Cross Bowl Houston vs Oakland (Dec 2, 2023 at Chattanooga, TN)



	HOUSTON	
FIRST DOWNS	15	10
Rushing	12	9
Passing	2	1
Penalty	1	0
NET YARDS RUSHING	236	188
Rushing Attempts	44	42
Average Per Rush	5.4	4.5
Rushing Touchdowns	1	1
Yards Gained Rushing	243	211
Yards Lost Rushing	7	23
NET YARDS PASSING	26	14
Completions-Attempts-Int	4-16-1	3-11-3
Average Per Attempt	1.6	1.3
Average Per Completion	6.5	4.7
Passing Touchdowns	1	0
TOTAL OFFENSE YARDS	262	202
Total offense plays	60	53
Average Gain Per Play	4.4	3.8
Fumbles: Number-Lost	1-0	3-1
Penalties: Number-Yards	5-40	7-52
PUNTS-YARDS	2-31	1-46
Average Yards Per Punt	15.5	46.0
Net Yards Per Punt	7.5	39.0
Inside 20	0	0
50+ Yards	0	0
Touchbacks	0	0
Fair catch	0	0
KICKOFFS-YARDS	5-298	3-180
Average Yards Per Kickoff	59.6	60.0
Net Yards Per Kickoff	38.6	40.0
Touchbacks	3	3
Fair Catch Yards	0	0
Punt returns: Number-Yards-TD	1-7-0	1-16-0
Average Per Return	7.0	16.0
Kickoff returns: Number-Yds-TD	0-0-0	2-45-0
Average Per Return	0.0	22.5
Interceptions: Number-Yds-TD	3-79-1	1-0-0
Fumble Returns: Number-Yds-TD	0-0-0	0-0-0
Miscellaneous Yards	0	0
Possession Time	22:56	25:04
1st Quarter	3:48	8:12
2nd Quarter	5:40	6:20
3rd Quarter	6:45	5:15
4th Quarter	6:43	5:17
Third-Down Conversions	3 of 11	3 of 12
Fourth-Down Conversions	2 of 3	2 of 4
Red-Zone Scores-Chances	3-4	2-2
Touchdowns	2-4	1-2
Field goals	1-4	1-2
Sacks By: Number-Yards	3-21	0-0
PAT Kicks	3-3	0-1
Field Goals	1-2	1-1
Points off turnovers	7	0



#### Individual Statistics (Final) TSSAA Blue Cross Bowl Houston vs Oakland (Dec 2, 2023 at Chattanooga, TN)



#### Houston

#### Oakland

Rushing Sisa, Damon Day, Chandler James, L. Davis, M. Allen, Andre TEAM Totals	No. Gain LossNetTDLgAvg3018341791286.0729029094.111201201212.0312012064.01707077.0203-300-1.54424372361285.4	Rushing Morris, Daune Jones, Ashton Creasy, Kyler TEAM <u>Freeman, P.</u> Totals	No. Gain LossNetTDLgAvg24995941143.912701690185.84428340408.5102-200-2.0107-700-7.042211231881404.5
Passing Day, Chandler Waggener, Owen Totals	C-A-IYdsTDLongSack3-15-12511601-1-010104-16-1261160	Passing Freeman, P. Creasy, Kyler Morris, Daune Totals	C-A-IYdsTDLongSack2-7-290611-3-150520-1-000003-11-314063
<u>Receiving</u> Allen, Andre Waggener, Owen Jones, Shawne James, L. Totals	No.         Yards         TD         Long           1         16         0         16           1         6         0         6           1         3         1         3           1         1         0         1           4         26         1         16	Receiving Bullard, Marcus Tutt, Craig <u>Morris, Daune</u> Totals	No.         Yards         TD         Long           1         6         0         6           1         5         0         5           1         3         0         3           3         14         0         6
<u>Punting</u> TEAM <u>Waggener, Owen</u> Totals	No.YdsAvgLongIn20TB100.000013131.0310023115.53100	<u>Punting</u> <u>Taylor, Jacob</u> Totals	No.         Yds         Avg         Long         In20         TB           1         46         46.0         46         0         0           1         46         46.0         46         0         0
<u>Returns</u> Allen, Andre Williams, Tony <u>Sisa, Damon</u> Totals	Punt       Kickoff       Intercept         No       Yds       Lg       No       Yds       Lg         1       7       7       0       0       1       11       11         0       0       0       0       1       27       27         0       0       0       0       0       1       41         1       7       7       0       0       3       79       41	<u>Returns</u> Smith, Korey Tutt, Craig King, Kalijah <u>Ellison, S.</u> Totals	Punt       Kickoff       Intercept         No       Yds       Lg       No       Yds       Lg       No       Yds       Lg         1       16       0       0       0       0       0       0       0       0         0       0       0       1       19       19       0       0       0         0       0       0       1       26       26       0       0       0         0       0       0       0       0       1       0       0       0         1       16       0       2       45       26       1       0       0
<u>Field goals</u> Jones, Trotter Jones, Trotter	OtrTimeDistResult2nd08:0325 yardsGood4th07:2736 yardsMissed	<u>Field goals</u> Taylor, Jacob	OtrTimeDistResult3rd06:4532 yardsGood
<u>Kickoffs</u> Jones, Trotter	No. Yards Avg TB OB 5 298 59.6 3 0	<u>Kickoffs</u> Taylor, Jacob	<u>No. Yards Avg TB OB</u> 3 180 60.0 3 0
<u>All-purpose</u> Sisa, Damon Allen, Andre Day, Chandler Williams, Tony	RunRcvKRPRIRTotal179004122071607114129000290002727	<u>All-purpose</u> Morris, Daune Jones, Ashton Creasy, Kyler King, Kalijah	RunRcvKRPRIRTotal94300976900069340003400260026

FUMBLES: Houston-Sisa, Damon 1-0. Oakland-Jones, Ashton 2-1; Creasy, Kyler 1-0.



#### Defensive Statistics (Final) TSSAA Blue Cross Bowl Houston vs Oakland (Dec 2, 2023 at Chattanooga, TN)



# Houston	Solo	Ast	Total	Sacks-Yds	TFL-Yds	FF	FR-Yds	Int-Yds	BrUp	Blks	QBH
7 Allen, Andre	3	7	6.5	-	-	-	-	1-11	-	-	-
4 Joiner, Jose	3	6	6.0	1.0-7	2.0-10	-	-	-	-	-	-
9 Waggener, Owen	2	6	5.0	-	-	-	-	-	-	-	-
76 Shaw, Travis	2	5	4.5	-	1.0-2	-	-	-	-	-	-
49 Hagan, Garrett	3	2	4.0	-	-	-	-	-	-	-	-
26 Edwards, Tj	1	5	3.5	1.0-8	1.0-8	1	-	-	-	-	1
3 James, L.	2	1	2.5	-	-	-	-	-	-	-	-
17 Humphreys, K.	2	1	2.5	-	-	-	-	-	1	-	-
2 Yarbrough, D.	2	0	2.0	-	-	1	-	-	-	-	-
35 Williams, Chyco	1	2	2.0	-	-	-	-	-	-	-	-
53 Williams, Tony	1	1	1.5	1.0-6	1.0-6	-	1-0	1-27	-	-	-
8 Killebrew, Ben	0	3	1.5	-	-	-	-	-	-	-	1
21 Powell, Tyson	1	0	1.0	-	-	-	-	-	-	-	-
1 Shaw, Trayshon	0	2	1.0	-	-	-	-	-	-	-	1
30 Mims, Gates	0	1	0.5	-	-	-	-	-	-	-	-
10 Sisa, Damon	0	0	0.0	-	-	-	-	1-41	-	-	-
Totals	23	42	44.0	3.0-21	5.0-26	2	1-0	3-79	1	0	3
<u># Oakland</u>	Solo	Ast	Total	Sacks-Yds	TFL-Yds	EE	FR-Yds	Int-Yds	Durlin	<b>D</b> 11	~
			Total	<u>Jucks 103</u>	TIL-TUS		11(-103	IIII-IUS	BrUp	Blks	QBH
41 Johnson, Tre	6	2	7.0	-	2.0-4	<u>-</u>	-	-	Brup -	BIKS -	<u>OBH</u>
3 Ramsey, Gus	6 6			-		- -	-		Brup -	BIKS - -	<u>QBH</u> - -
<ul><li>3 Ramsey, Gus</li><li>2 Ellison, S.</li></ul>	-	2	7.0 7.0 5.5	-		- - -	- - -	-	-	BIKS - -	<u>QBH</u> - -
3 Ramsey, Gus	6	2 2	7.0 7.0	-		- - - -	- - - -	-	-	BIKS - - -	- - - - -
<ul><li>3 Ramsey, Gus</li><li>2 Ellison, S.</li></ul>	6 5	2 2 1	7.0 7.0 5.5	-			- - - - -	-	-	BIKS - - - -	<u>OBH</u>
<ol> <li>Ramsey, Gus</li> <li>Ellison, S.</li> <li>Ellison, Caleb</li> <li>Swader, Carlos</li> <li>Crisp, Bronson</li> </ol>	6 5 3 3 3	2 2 1 5	7.0 7.0 5.5 5.5 4.0 3.5	-		- - - -	- - - - - -	-	-	BIKS - - - - -	 
<ol> <li>Ramsey, Gus</li> <li>Ellison, S.</li> <li>Ellison, Caleb</li> <li>Swader, Carlos</li> </ol>	6 5 3 3 3 2	2 2 1 5 2	7.0 7.0 5.5 5.5 4.0	-		- - - - -	- - - - - - - -	-	-	BIKS - - - - - - - 1	
<ol> <li>Ramsey, Gus</li> <li>Ellison, S.</li> <li>Ellison, Caleb</li> <li>Swader, Carlos</li> <li>Crisp, Bronson</li> </ol>	6 5 3 3 3	2 2 1 5 2 1	7.0 7.0 5.5 5.5 4.0 3.5	-		- - - - - - - -		-	-		
<ol> <li>Ramsey, Gus</li> <li>Ellison, S.</li> <li>Ellison, Caleb</li> <li>Swader, Carlos</li> <li>Crisp, Bronson</li> <li>Smith, Korey</li> </ol>	6 5 3 3 3 2	2 2 1 5 2 1 3	7.0 7.0 5.5 5.5 4.0 3.5 3.5	-				-	-		- - - - - - - - - - - - - - - - - -
<ol> <li>Ramsey, Gus</li> <li>Ellison, S.</li> <li>Ellison, Caleb</li> <li>Swader, Carlos</li> <li>Crisp, Bronson</li> <li>Smith, Korey</li> <li>Norfolk, Q.</li> </ol>	6 5 3 3 3 2 2	2 2 1 5 2 1 3 0	7.0 7.0 5.5 5.5 4.0 3.5 3.5 2.0	-				-			
<ul> <li>3 Ramsey, Gus</li> <li>2 Ellison, S.</li> <li>8 Ellison, Caleb</li> <li>33 Swader, Carlos</li> <li>12 Crisp, Bronson</li> <li>26 Smith, Korey</li> <li>9 Norfolk, Q.</li> <li>1 Tutt, Craig</li> </ul>	6 5 3 3 2 2 2 2	2 2 1 5 2 1 3 0 0	7.0 7.0 5.5 5.5 4.0 3.5 3.5 2.0 2.0	-		-		-			- - - - - - - - - - - - - - - - - - -
<ol> <li>Ramsey, Gus</li> <li>Ellison, S.</li> <li>Ellison, Caleb</li> <li>Swader, Carlos</li> <li>Crisp, Bronson</li> <li>Smith, Korey</li> <li>Norfolk, Q.</li> <li>Tutt, Craig</li> <li>Leflouria, B.</li> </ol>	6 5 3 3 2 2 2 2 1	2 2 1 5 2 1 3 0 0 0	7.0 7.0 5.5 5.5 4.0 3.5 3.5 2.0 2.0 1.0	-			- - - - - - - - - - - - - - - - - - -	-			
<ol> <li>Ramsey, Gus</li> <li>Ellison, S.</li> <li>Ellison, Caleb</li> <li>Swader, Carlos</li> <li>Crisp, Bronson</li> <li>Smith, Korey</li> <li>Norfolk, Q.</li> <li>Tutt, Craig</li> <li>Leflouria, B.</li> <li>Jones, Ashton</li> </ol>	6 5 3 3 2 2 2 2 1 1	2 2 1 5 2 1 3 0 0 0 0 0	7.0 7.0 5.5 5.5 4.0 3.5 3.5 2.0 2.0 1.0 1.0	-				-			
<ol> <li>Ramsey, Gus</li> <li>Ellison, S.</li> <li>Ellison, Caleb</li> <li>Swader, Carlos</li> <li>Crisp, Bronson</li> <li>Smith, Korey</li> <li>Norfolk, Q.</li> <li>Tutt, Craig</li> <li>Leflouria, B.</li> <li>Jones, Ashton</li> <li>Sanders, K.</li> </ol>	6 5 3 3 2 2 2 2 1 1 1 1 0 0	2 2 1 5 2 1 3 0 0 0 0 0 0 0 1 1	7.0 7.0 5.5 5.5 4.0 3.5 3.5 2.0 2.0 1.0 1.0	-				-			
<ol> <li>Ramsey, Gus</li> <li>Ellison, S.</li> <li>Ellison, Caleb</li> <li>Swader, Carlos</li> <li>Crisp, Bronson</li> <li>Smith, Korey</li> <li>Norfolk, Q.</li> <li>Tutt, Craig</li> <li>Leflouria, B.</li> <li>Jones, Ashton</li> <li>Sanders, K.</li> <li>Millsap, Will</li> </ol>	6 5 3 3 2 2 2 2 1 1 1 1 0	2 2 1 5 2 1 3 0 0 0 0 0 0 1	7.0 7.0 5.5 5.5 4.0 3.5 2.0 2.0 1.0 1.0 1.0 0.5	-			- - - - - - - - - - - - - - - - - - -	-			0



#### Drive Chart (By Team) (Final) TSSAA Blue Cross Bowl Houston vs Oakland (Dec 2, 2023 at Chattanooga, TN)



		1		Starte		1		ve End				onsum	
Team	Qtr	Spot	Time		ained	Spot	Time		<i>w</i> lost			- Yds	TOP
HOUSTO	1st	H20	12:00	Kick		H26	11:02	Pu				- 6	0:58
HOUSTO		H20	02:57	Kick		000	00:07		UCHDO			- 80	2:50.
HOUSTO	2nd	H50	10:50	Pun		008	08:03		ELD GOA	۹L		- 42	2:47.
HOUSTO		H28	04:21	Dov	/ns	O48	01:54	Pui				- 24	2:27
HOUSTO		039	00:31	Inte	rception	O30	00:05		erceptio			- 9	0:26
HOUSTO		H20	06:45	Kick	off	000	11:43		UCHDO	WN	17 ·	- 80	7:02.
HOUSTO	4th	026	09:41	Dov	/ns	019	07:27	Mis	sed FG		4 ·	- 7	2:14 .
HOUSTO		H49	05:08	Furr	nble	037	01:50	Do	wns		6	- 14	3:18
HOUSTO		000	01:16	Inte	rception	000	01:16	*TC	UCHDO	WN	0 ·	- 0	0:00
HOUSTO		O43	00:54	Inte	rception	046	00:00	End	d of half		2 ·	- (3)	0:54
					-								
				1st	2nd	3rd	4t	th	1st	2no	d		
Hous	ton			Qtr	Qtr	Qtr	Q	tr	Half	Hal	lf	Total	_
Time	of pos	ssessio	า	03:48	05:40	06:4	5 06:	43	09:28	13:2	28	22:56	_
3rd de	own c	onvers	ions	2-3	0-3	1-3	0-	-2	2-6	1-5	5	3-11	
Avera	ige fie	ld posi	tion	H20	H46	H20	04	40	H35	H50	0	H42	
4th de	own c	onvers	ions	0-0	0-0	2-2	0-	-1	0-0	2-3	3	2-3	
			Drive	Starte				ve End	bed		1	onsum	ed
Team	Qtr	Spot	Time	Obta	ained	Spot	Time		<i>N</i> lost		PI ·	- Yds	TOP
OAKLAN	1st	043	11:02	Pun		H00	02:57		UCHDO	WN		- 57	8:05.
OAKLAN		020	00:07	Kick	off	011	10:50	Pui	nt		3 -	- (9)	1:17
OAKLAN	2nd	020	08:03	Kick	off	H28	04:21	Do	wns		8 -	- 52	3:42
OAKLAN		H36	01:54	Pun	t	H37	00:31	Int	erceptio	n	3 -	- (1)	1:23
OAKLAN		020	00:05	Inte	rception	018	00:00	End	d of half		1 ·	- (2)	0:05
OAKLAN	3rd	027	11:54	Kick	off	H14	06:45	*FII	ELD GOA	۹L	11 ·	- 59	5:09.
OAKLAN	4th	020	11:37	Kick	off	026	09:41	Do	wns		4 ·	- 6	1:56
OAKLAN		020	07:27	Miss	sed FG	H49	05:08	Fur	nble		5 ·	- 31	2:19
OAKLAN		037	01:50	Dov	/ns	031	01:16	Int	erceptio	n	3 -	- (6)	0:34
OAKLAN		020	01:16	Kick	off	020	00:54	Int	erceptio	n	2 ·	- 0	0:22
				1st	2nd	3rd	4t	th	1st	2no	d		
Oakla	and			Qtr	Qtr	Qtr	Q	tr	Half	Hal	lf	Total	
Time	of pos	sessio	n	08:12	06:20	05:1	5 05:	17	14:32	10:3	32	25:04	
3rd de	own c	onvers	ions	2-3	0-4	1-2	0-	-3	2-7	1-5	5	3-12	
Avera	ige fie	ld posi	tion	O31	O34	027	02	24	O33	02	4	029	
4 + 1 = -1		onvers	ione	1-1	1-2	0-0	0-	1	2-3	0-1	1	2-4	



### Drive Chart (By Quarter) (Final) TSSAA Blue Cross Bowl Houston vs Oakland (Dec 2, 2023 at Chattanooga, TN)



			Drive St	arted		Drive	e Ended	Consum	ned
Team	Qtr	Spot	Time	Obtained	Spot	Time	How lost	PI - Yds	TOP
HOUSTO	1st	H20	12:00	Kickoff	H26	11:02	Punt	3 - 6	0:58
OAKLAN		O43	11:02	Punt	HOO	02:57	*TOUCHDOWN	14 - 57	8:05.
HOUSTO		H20	02:57	Kickoff	000	00:07	*TOUCHDOWN	11 - 80	2:50.
OAKLAN		020	00:07	Kickoff	011	10:50	Punt	3 - (9)	1:17
HOUSTO	2nd	H50	10:50	Punt	80O	08:03	*FIELD GOAL	11 - 42	2:47.
OAKLAN		020	08:03	Kickoff	H28	04:21	Downs	8 - 52	3:42
HOUSTO		H28	04:21	Downs	O48	01:54	Punt	5 - 24	2:27
OAKLAN		H36	01:54	Punt	H37	00:31	Interception	3 - (1)	1:23
HOUSTO		039	00:31	Interception	O30	00:05	Interception	3 - 9	0:26
OAKLAN		020	00:05	Interception	018	00:00	End of half	1 - (2)	0:05
OAKLAN	3rd	027	11:54	Kickoff	H14	06:45	*FIELD GOAL	11 - 59	5:09.
HOUSTO		H20	06:45	Kickoff	000	11:43	*TOUCHDOWN	17 - 80	7:02.
OAKLAN	4th	020	11:37	Kickoff	026	09:41	Downs	4 - 6	1:56
HOUSTO		026	09:41	Downs	019	07:27	Missed FG	4 - 7	2:14.
OAKLAN		020	07:27	Missed FG	H49	05:08	Fumble	5 - 31	2:19
HOUSTO		H49	05:08	Fumble	037	01:50	Downs	6 - 14	3:18
OAKLAN		037	01:50	Downs	O31	01:16	Interception	3 - (6)	0:34
HOUSTO		000	01:16	Interception	000	01:16	*TOUCHDOWN	0 - 0	0:00
OAKLAN		020	01:16	Kickoff	020	00:54	Interception	2 - 0	0:22
HOUSTO		043	00:54	Interception	046	00:00	End of half	2 - (3)	0:54



#### Play-by-Play Summary (1st quarter) Houston vs Oakland (Dec 2, 2023 at Chattanooga, TN)



Captains: Oakland, Ellison, Hewitt, Bullard, Smith	
Captains: Houston, Edwards, Robinson, Grant, Shaw	
Oakland wins toss & defers; Houston receives & defends west end zone	
1-10 Houston 40 OAKLAND ball on OAKLAND40.	
Taylor, Jacob kickoff 60 yards to the HOUSTONO, touchback.	
1-10 Houston 20 Day, Chandler pass incomplete to James, L.	
2-10 Houston 20 Sisa, Damon rush for 6 yards to the HOUSTON26 (Millsap, Will; Ellison, Caleb).	
3-4 Houston 26 Day, Chandler pass incomplete to Jones, Shawne (Ellison, S.).	
4-4 Houston 26 Waggener, Owen punt 31 yards to the OAKLAND43, out-of-bounds.	
<i>3 plays, 6 yards, 0:58</i> OAKLAND drive start at 11:02.	
1-10 Oakland 43 Morris, Daune rush for 6 yards to the OAKLAND49 (Waggener, Owen; Allen, Andre).	
2-4 Oakland 49 Morris, Daune rush for 9 yards to the HOUSTON42, 1ST DOWN OAKLAND (Joiner, Jose; Allen,	R1
Andre).	IX I
1-10 Houston 42 Morris, Daune rush for 4 yards to the HOUSTON38 (Williams, Chyco; Edwards, Tj).	
2-6 Houston 38 Jones, Ashton rush for 3 yards to the HOUSTON35 (Williams, Chyco; Killebrew, Ben).	
3-3 Houston 35 Morris, Daune rush for 2 yards to the HOUSTON33 (Joiner, Jose; Hagan, Garrett).	
4-1 Houston 33 Creasy, Kyler rush for 2 yards to the HOUSTON31, 1ST DOWN OAKLAND (Hagan, Garrett).	R2
1-10 Houston 31 Freeman, P. pass complete to Morris, Daune for 3 yards to the HOUSTON28 (Killebrew,	
Ben; Waggener, Owen).	
2-7 Houston 28 Jones, Ashton rush for 7 yards to the HOUSTON21, 1ST DOWN OAKLAND, out-of-bounds (Allen	, R3
Andre).	
1-10 Houston 21 Jones, Ashton rush for loss of 2 yards to the HOUSTON23, fumble by Jones, Ashton	
recovered by OAKLAND Jones, Ashton at HOUSTON22.	
2-11 Houston 22 PENALTY OAKLAND false start 5 yards to the HOUSTON27.	
2-16 Houston 27 Freeman, P. pass complete to Bullard, Marcus for 6 yards to the HOUSTON21 (Allen, Andre).	
3-10 Houston 21 PENALTY HOUSTON encroachment (Humphreys, K.) 5 yards to the HOUSTON16.	
3-5 Houston 16 Creasy, Kyler pass complete to Tutt, Craig for 5 yards to the HOUSTON11, 1ST DOWN OAKLAN	D P4
(Shaw, Travis).	
1-10 Houston 11 Morris, Daune rush for 2 yards to the HOUSTON9 (Allen, Andre; Shaw, Trayshon).	
2-8 Houston 09 Morris, Daune rush for 1 yard to the HOUSTON8 (Humphreys, K.).	
3-7 Houston 08 Morris, Daune rush for 8 yards to the HOUSTONO, 1ST DOWN OAKLAND, TOUCHDOWN, clock 0	2:57R5
1-G Houston 03 Taylor, Jacob kick attempt failed.	
Oakland 6, Houston 0	
14 plays, 57 yards, 8:05	
Taylor, Jacob kickoff 60 yards to the HOUSTONO, touchback.	
HOUSTON drive start at 02:57. 1-10 Houston 20 Sisa, Damon rush for 28 yards to the HOUSTON48, 1ST DOWN HOUSTON, out-of-bounds (Ellison,	R1
	RI
S.). 1-10 Houston 48 Davis, M. rush for 3 yards to the OAKLAND49 (Ellison, Caleb).	
2-7 Oakland 49 Sisa, Damon rush for 4 yards to the OAKLAND45, out-of-bounds (Ramsey, Gus).	
3-3 Oakland 45 Sisa, Damon rush for 15 yards to the OAKLAND30, 1ST DOWN HOUSTON.	R2
1-10 Oakland 30 Day, Chandler pass incomplete to Allen, Andre.	I\Z
2-10 Oakland 30 James, L. rush for 12 yards to the OAKLAND18, 1ST DOWN HOUSTON, out-of-bounds (Ellison,	R3
Caleb).	Ro
1-10 Oakland 18 Sisa, Damon rush for 2 yards to the OAKLAND16 (Ramsey, Gus).	
2-8 Oakland 16 Sisa, Damon rush for 7 yards to the OAKLAND9 (Tutt, Craig).	
3-1 Oakland 09 Sisa, Damon rush for 5 yards to the OAKLAND4, 1ST DOWN HOUSTON (Johnson, Tre).	R4
1-G Oakland 04 Sisa, Damon rush for 1 yard to the OAKLAND3 (Ellison, Caleb; Gainor, Kyrie).	

Oakland 04 Sisa, Damon rush for 1 yard to the OAKLAND3 (Ellison, Caleb; Gainor, Kyrie). Oakland 03 Day, Chandler pass complete to Jones, Shawne for 3 yards to the OAKLAND0, TOUCHDOWN, 1-G 2-G clock 00:07.

Jones, Trotter kick attempt good. Oakland 03 1-G

Houst	on	7,	Oakla	nd	6	
					-	

11 plays, 80 yards, 2:50 Jones, Trotter kickoff 60 yards to the OAKLANDO, touchback.

OAKLAND drive start at 00:07.

1-10 Oakland 20 Jones, Ashton rush for 6 yards to the OAKLAND26 (Allen, Andre) END OF 1st QUARTER: Houston 7, Oakland 6

		Time		1st D	owns	5	Conve	rsions			
Quarter Summary	Score	Poss	R	Р	Х	Т	3rd	4th	Rushing	Passing	Penalties
Houston	7	03:48	4	0	0	4	2-3	0-0	10-83	1-4-0-3	1-5
Oakland	6	08:12	4	1	0	5	2-3	1-1	12-49	3-3-0-14	1-5



#### Quickie Statistics (1st quarter) Houston vs Oakland (Dec 2, 2023 at Chattanooga, TN)



		HOUSTON	OAKLAND
	Score	7	6
	FIRST DOWNS	4	5
	RUSHES-YARDS (NET)	10-83	12-49
	PASSING YDS (NET)	3	14
	Passes Att-Comp-Int	4-1-0	3-3-0
	TOTAL OFFENSE PLAYS-YAR		15-63
	Fumble Returns-Yards	0-0	0-0
	Punt Returns-Yards	0-0	0-0
	Kickoff Returns-Yards	0-0	0-0
	Interception Returns-Yards	0-0	0-0
	Punts (Number-Avg)	1-31.0	0-0.0
	Fumbles-Lost	0-0	1-0
	Penalties-Yards	1-5	1-5
	Possession Time	03:48	08:12
	Third-Down Conversions	2 of 3	2 of 3
	Fourth-Down Conversions	0 of 0	1 of 1
Houston		Oakland	
Rushing	No. Gain Loss Net TD Lg Avg	Rushing	No. Gain Loss Net TD Lg Avg
Sisa, Damon	8 68 0 68 0 28 8.5	Morris, Daune	7 32 0 32 1 9 4.6
James, L.	1 12 0 12 0 12 12.0	Jones, Ashton	4 16 1 15 0 7 3.8
Davis, M.	1 3 0 3 0 3 3.0	Creasy, Kyler	1 2 0 2 0 2 2.0
Passing	C-A-I Yds TD Long Sack	Passing	C-A-I Yds TD Long Sack
Day, Chandler	<u>C-A-I Yds TD Long Sack</u> 1-4-0 3 1 3 0	Freeman, P.	2-2-0 9 0 6 0
Buy, onanaici		Creasy, Kyler	1-1-0 5 0 5 0
Receiving	No. Yards TD Long	Receiving	No. Yards TD Long
Jones, Shawne	1 3 1 3	Bullard, Marcus	1 6 0 6
		Tutt, Craig	1 5 0 5
		Morris, Daune	1 3 0 3
Punting	No. Yds Avg Long In20 TB	Punting	No. Yds Avg Long In20 TB
Waggener, Owen	1 31 31.0 31 0 0		
00			
Punt Returns	<u>No. Yards TD Long</u>	Punt Returns	<u>No. Yards TD Long</u>
Kick Returns	No. Yards TD Long	Kick Returns	No. Yards TD Long
Tackles	UA-A Total Sacks TFL	Tackles	UA-A Total Sacks TFL
Allen, Andre	3-3 4.5 0.0 0.0	Ellison, Caleb	2-2 3.0 0.0 0.0
Hagan, Garrett	1-1 1.5 0.0 0.0	Ramsey, Gus	2-0 2.0 0.0 0.0
Humphreys, K.	1-0 1.0 0.0 0.0	Johnson, Tre	1-0 1.0 0.0 0.0
Shaw, Travis	1-0 1.0 0.0 0.0	Ellison, S.	1-0 1.0 0.0 0.0
Qtr Time	Scoring Play		V-H
1st 02:57	OAKLAND - Morris, Daune 8 yd run (Tay		ed), 14-57 8:05 0 - 6
00:07	HOUSTON - Jones, Shawne 3 yd pass from Day, Chan	dler (Jones, Trotter kick), 1	1-80 2:50 7 - 6



# Play-by-Play Summary (2nd quarter) Houston vs Oakland (Dec 2, 2023 at Chattanooga, TN)



<ul> <li>2-4 Oakland 26 Start of 2nd quarter, clock 12:00.</li> <li>2-4 Oakland 26 Morris, Daune rush for 1 yard to the OAKLAND27 (Allen, Andre; Joiner, Jose), PENALTY OAKLAND holding 10 yards to the OAKLAND16, NO PLAY.</li> </ul>	
<ul> <li>2-14 Oakland 16 Jones, Ashton rush for 2 yards to the OAKLAND18 (Edwards, Tj; Shaw, Trayshon).</li> <li>3-12 Oakland 18 Freeman, P. sacked for loss of 7 yards to the OAKLAND11 (Joiner, Jose).</li> <li>4-19 Oakland 11 Taylor, Jacob punt 46 yards to the HOUSTON43, Allen, Andre return 7 yards to the 50 yardline, out-of-bounds (Leflouria, B.).</li> </ul>	
yardinne, out-or-bounds (Lenouria, B.). 3 plays, minus 9 yards, 1:17	
HOUSTON drive start at 10:50.	
1-10 Houston 50 Sisa, Damon rush for 4 yards to the OAKLAND46 (Johnson, Tre; Smith, Korey). 2-6 Oakland 46 Timeout Houston, clock 10:18.	
<ul> <li>2-6 Oakland 46 Timeout Houston, clock 10:18.</li> <li>2-6 Oakland 46 Day, Chandler pass complete to Waggener, Owen for 6 yards to the OAKLAND40, 1ST DOWN HOUSTON (Ellison, S.).</li> </ul>	P5
1-10 Oakland 40 Sisa, Damon rush for 19 yards to the OAKLAND21 (Crisp, Bronson), PENALTY HOUSTON holding 10 yards to the OAKLAND31.	
1-1 Oakland 31 1st and 1.	
<ul> <li>1-1 Oakland 31 Day, Chandler pass incomplete to Jones, Shawne.</li> <li>2-1 Oakland 31 Sisa, Damon rush for 15 yards to the OAKLAND16, 1ST DOWN HOUSTON (Crisp, Bronson; Ellison, Caleb).</li> </ul>	R6
1-10 Oakland 16 Day, Chandler rush for 2 yards to the OAKLAND14, out-of-bounds (Smith, Korey), PENALTY OAKLAND personal foul 7 yards to the OAKLAND7.	
1-1 Oakland 07 1st and 1. 1-1 Oakland 07 Day, Chandler rush for 1 yard to the OAKLAND6, 1ST DOWN HOUSTON (Swader, Carlos; Ellison,	R7
Caleb).	
1-G Oakland 06 Sisa, Damon rush for 3 yards to the OAKLAND3 (Swader, Carlos), PENALTY HOUSTON holding (Conklin, R.) 10 yards to the OAKLAND16, NO PLAY.	
1-G Oakland 16 Day, Chandler pass incomplete to Allen, Andre.	
2-G Oakland 16 Day, Chandler pass incomplete to Allen, Andre.	
3-G Oakland 16 Day, Chandler pass incomplete to Jones, Shawne (Ellison, S.), PENALTY OAKLAND pass interference 8 yards to the OAKLAND8, NO PLAY.	
3-G Oakland 08 Day, Chandler pass incomplete to Allen, Andre.	
4-G Oakland 08 Jones, Trotter field goal attempt from 25 GOOD, clock 08:03.	
Houston 10, Oakland 6 11 plays, 42 yards, 2:47	
Jones, Trotter kickoff 60 yards to the OAKLANDO, touchback.	
OAKLAND drive start at 08:03.	
1-10 Oakland 20 Morris, Daune rush for 5 yards to the OAKLAND25 (Hagan, Garrett). 2-5 Oakland 25 Morris, Daune rush for 3 yards to the OAKLAND28 (Waggener, Owen).	
3-2 Oakland 28 Morris, Daune rush for 1 yard to the OAKLAND29 (Edwards, Tj; Shaw, Travis).	
4-1 Oakland 29 Creasy, Kyler rush for 40 yards to the HOUSTON31, 1ST DOWN OAKLAND (James, L.).	R6
1-10 Houston 31 Timeout Houston, clock 05:50.	
1-10 Houston 31 Morris, Daune rush for 5 yards to the HOUSTON26 (Allen, Andre; Joiner, Jose). 2-5 Houston 26 Morris, Daune rush for loss of 2 yards to the HOUSTON28 (Shaw, Travis).	
3-7 Houston 28 Creasy, Kyler pass incomplete to Bullard, Marcus.	
4-7 Houston 28 Freeman, P. pass incomplete to Hewitt, Connie, QB hurry by Killebrew, Ben. <i>8 plays, 52 yards, 3:42</i>	
HOUSTON drive start at 04:21. 1-10 Houston 28 Sisa, Damon rush for 3 yards to the HOUSTON31 (Tutt, Craig).	
2-7 Houston 31 Day, Chandler pass complete to Allen, Andre for 16 yards to the HOUSTON47, 1ST DOWN HOUSTON (Ellison, S.).	P8
1-10 Houston 47 Sisa, Damon rush for 1 yard to the HOUSTON48, fumble by Sisa, Damon recovered by HOUSTON Sisa, Damon at HOUSTON47.	
2-10 Houston 47 Sisa, Damon rush for 5 yards to the OAKLAND48 (Crisp, Bronson).	
3-5 Oakland 48 Day, Chandler pass incomplete to Waggener, Owen.	
4-5 Oakland 48 TEAM punt BLOCKED, recovered by OAKLAND Ramsey, Gus at HOUSTON36 (blocked by Smith, Korey).	
<i>5 plays, 24 yards, 2:27</i> OAKLAND drive start at 01:54.	
1-10 Houston 36 Jones, Ashton rush for 1 yard to the HOUSTON35 (Hagan, Garrett).	
2-9 Houston 35 Creasy, Kyler sacked for loss of 8 yards to the HOUSTON43 (Edwards, Tj), fumble by	
Creasy, Kyler recovered by OAKLAND Creasy, Kyler at HOUSTON37. 3-11 Houston 37 Freeman, P. pass intercepted by Sisa, Damon at the HOUSTON20, Sisa, Damon return 41 yard	s
to the OAKLAND39 (Jones, Ashton), QB hurry by Shaw, Trayshon.	-
3 plays, minus 1 yard, 1:23	
HOUSTON drive start at 00:31. 1-10 Oakland 39 Day, Chandler rush for 9 yards to the OAKLAND30 (Norfolk, Q.).	
2-1 Oakland 30 Timeout Houston, clock 00:15.	
2-1 Oakland 30 Day, Chandler pass incomplete to Sisa, Damon (Ellison, S.).	

- 2-1 Oakland 30 Day, Chandler pass incomplete to Sisa, Damon (Ellison, S.).
  3-1 Oakland 30 Day, Chandler pass intercepted by Ellison, S. at the OAKLANDO, Ellison, S. return 0 yards



#### Play-by-Play Summary (2nd quarter) Houston vs Oakland (Dec 2, 2023 at Chattanooga, TN)



to the OAKLANDO, touchback.

3 plays, 9 yards, 0:26

OAKLAND drive start at 00:05.

1-10 Oakland 20 TEAM rush for loss of 2 yards to the OAKLAND18. End of half, clock 00:00.

<i>1 play, minus 2 yards, 0:05</i> END OF 2nd QUARTER: Houston 10, Oakland 6												
END OF 210 QUARTER. HOUSTOFF 10, Oakland 8												
Quarter Summary	Score	Time Poss	R	1st D P	owns X	с Т	Conve 3rd	rsions 4th	Rushing	Passing	Penalties	
Houston Oakland	Ŭ	05:40 06:20	2 1	2 0	0 0	4 1	0-3 0-4	0-0 1-2	9-58 11-44	2-9-1-22 0-3-1-0	2-20 3-25	



# Quickie Statistics (Halftime) Houston vs Oakland (Dec 2, 2023 at Chattanooga, TN)



	HOUSTON	OAKLAND	
Score	10	6	
FIRST DOWNS	8	6	
RUSHES-YARDS (NET)	19-141	23-93	
PASSING YDS (NET)	25	14	
Passes Att-Comp-Int	13-3-1	6-3-1	
TOTAL OFFENSE PLAYS-YAR		29-107	
Fumble Returns-Yards	0-0	0-0	
Punt Returns-Yards	1-7	1-16	
Kickoff Returns-Yards	0-0	0-0	
Interception Returns-Yards	1-41	1-0	
Punts (Number-Avg)	2-15.5	1-46.0	
Fumbles-Lost	1-0	2-0	
Penalties-Yards	3-25	4-30	
Possession Time	09:28	14:32	
Third-Down Conversions Fourth-Down Conversions	2 of 6 0 of 0	2 of 7 2 of 3	
Four the Down Conversions	0 01 0	2 01 3	
Houston	Oakland		
Rushing No. Gain Loss Net TD Lg Avg	Rushing	No. Gain Loss Net	TD Lg Avg
Sisa, Damon 14 114 0 114 0 28 8.1	Morris, Daune	12 46 2 44	<u>1 9 3.7</u>
Day, Chandler 3 12 0 12 0 9 4.0	Creasy, Kyler	3 42 2 40	0 40 13.3
James, L. 1 12 0 12 0 12 12.0	Jones, Ashton	6 19 1 18	0 7 3.0
Davis, M. 1 3 0 3 0 3 3.0	TEAM	1 0 2 -2	0 0 -2.0
Passing C-A-I Yds TD Long Sack	Dassing	C-A-I Yds TD	Long Sack
Passing C-A-I Yds TD Long Sack Day, Chandler 3-13-1 25 1 16 0	<u>Passing</u> Freeman, P.	<u>C-A-I Yds TD</u> 2-4-1 9 0	
	Creasy, Kyler	1-2-0 5 0	
	j,j		
Receiving No. Yards TD Long	Receiving	<u>No. Yards TD L</u>	<u>.ong</u>
Allen, Andre 1 16 0 16	Bullard, Marcus	1 6 0	6
Waggener, Owen 1 6 0 6	Tutt, Craig	1 5 0	5
Jones, Shawne 1 3 1 3	Morris, Daune	1 3 0	3
Punting No. Yds Avg Long In20 TB	Punting	No. Yds Avg Lor	ng In20 TB
Team         1         0         0.0         0         0	Taylor, Jacob		46 0 0
Waggener, Owen 1 31 31.0 31 0 0	- <b>J</b> - <b>i</b>		
Durat Daturana Na Varda TD Lana	Durat Datuma	No Varda TD L	
Punt Returns No. Yards TD Long Allen, Andre 1 7 0 7	Punt Returns Smith, Korey	<u>No. Yards TD Lo</u> 1 16 0	ong 0
Allen, Allure I / 0 /	Smith, Korey	1 18 0	0
Kick Returns No. Yards TD Long	Kick Returns	No. Yards TD L	ong
Tackles UA-A Total Sacks TFL	Tackles	UA-A Total Sacks	
Allen, Andre3-45.00.00.0Hagan, Garrett3-13.50.00.0	Ellison, Caleb	2-4 4.0 0.0 3-0 3.0 0.0	
Hagan, Garrett 3-1 3.5 0.0 0.0 Shaw, Travis 2-1 2.5 0.0 1.0	Ellison, S. Crisp, Bronson	3-0 3.0 0.0 2-1 2.5 0.0	
Joiner, Jose 1-3 2.5 1.0 1.0	Ramsey, Gus	2-0 2.0 0.0	
Joiner, Juse 1 0 2.0 1.0 1.0	Namocy, Ous	2 0 2.0 0.0	. 0.0
Qtr Time Scoring Play			V-H
1st 02:57 OAKLAND - Morris, Daune 8 yd run (Ta			0 - 6
OO: O7 HOUSTON - Jones, Shawne 3 yd pass from Day, Cha		1-80 2:50	7 - 6
2nd 08:03 HOUSTON - Jones, Trotter 25 yd field g	joal, 11-42 2:47		10 - 6



### Play-by-Play Summary (3rd quarter) Houston vs Oakland (Dec 2, 2023 at Chattanooga, TN)



			Start of 3rd quarter, clock 12:00.	
	2-12	Oakland	18 HOUSTON ball on HOUSTON40.	
			Jones, Trotter kickoff 59 yards to the OAKLAND1, King, Kalijah return 26 yards to the	
			OAKLAND27 (Yarbrough, D.).	
OAKL			rt at 11:54.	
			27 Morris, Daune rush for 7 yards to the OAKLAND34 (Joiner, Jose; Waggener, Owen).	
	2-3	Oakland	34 Morris, Daune rush for 10 yards to the OAKLAND44, 1ST DOWN OAKLAND (Allen,	R7
			Andre; Waggener, Owen).	
			44 Jones, Ashton rush for 9 yards to the HOUSTON47 (Allen, Andre; Joiner, Jose).	DO
	2-1		47 Morris, Daune rush for 14 yards to the HOUSTON33, 1ST DOWN OAKLAND, out-of-bounds (James, L.).	K8
	1-10		33 Morris, Daune rush for 1 yard to the HOUSTON32 (Edwards, Tj; Shaw, Travis).	
	2-9	Houston	32 Morris, Daune rush for 8 yards to the HOUSTON24, out-of-bounds (Waggener, Owen).	
	3-1		24 Jones, Ashton rush for 9 yards to the HOUSTON15, 1ST DOWN OAKLAND (Joiner, Jose).	R9
			15 PENALTY OAKLAND false start 5 yards to the HOUSTON20.	
			20 Morris, Daune rush for 2 yards to the HOUSTON18 (Waggener, Owen; Allen, Andre).	
			18 Jones, Ashton rush for 7 yards to the HOUSTON11 (Joiner, Jose; Killebrew, Ben).	
	3-6		11 Morris, Daune rush for loss of 3 yards to the HOUSTON14 (Joiner, Jose).	
	4-9	Houston	14 Taylor, Jacob field goal attempt from 32 GOOD, clock 06:45.	
			Houston 10, Oakland 9	
			11 plays, 59 yards, 5:09	
	TON		Taylor, Jacob kickoff 60 yards to the HOUSTONO, touchback.	
			rt at 06:45.	DO
1-1	υ Ηοι	ISTON 20	Sisa, Damon rush for 14 yards to the HOUSTON34, 1ST DOWN HOUSTON, out-of-bounds (Ramsey, Gus).	R9
1 1		iston 21		
2-4			Sisa, Damon rush for 6 yards to the HOUSTON40 (Sanders, K.). Davis, M. rush for 3 yards to the HOUSTON43 (Smith, Korey).	
2-4			Sisa, Damon rush for 4 yards to the HOUSTON47, 1ST DOWN HOUSTON (Ellison, Caleb).	R10
			Sisa, Damon rush for 12 yards to the OAKLAND41 (Crisp, Bronson), PENALTY HOUSTON holding	RIU
1-1	υ ποι	151011 47	10 yards to the HOUSTON49.	
1-8	Но	iston 10	1st and 8.	
1-8			Day, Chandler pass incomplete to Jones, Shawne.	
2-8			Day, Chandler rush for 7 yards to the OAKLAND44 (Johnson, Tre).	
3-1		kland 44	Sisa, Damon rush for no gain to the OAKLAND44 (Norfolk, Q.).	
4-1		kland 44	Day, Chandler rush for 1 yard to the OAKLAND43, 1ST DOWN HOUSTON (Swader, Carlos).	R11
		kland 43	Day, Chandler pass incomplete to Allen, Andre (Tutt, Craig).	
			Sisa, Damon rush for 5 yards to the OAKLAND38 (Johnson, Tre).	
3-5		kland 38	Sisa, Damon rush for 2 yards to the OAKLAND36 (Swader, Carlos).	
4-3			Day, Chandler rush for 8 yards to the OAKLAND28, 1ST DOWN HOUSTON (Swader, Carlos).	R12
			Sisa, Damon rush for 6 yards to the OAKLAND22 (Ramsey, Gus).	
2-4			Day, Chandler pass incomplete to Allen, Andre, PENALTY OAKLAND pass interference 11 yards	X13
			to the OAKLAND11, 1ST DOWN HOUSTON, NO PLAY.	
1-1	0 Oak	kland 11	Day, Chandler pass incomplete to Allen, Andre, PENALTY OAKLAND pass interference 6 yards	
			to the OAKLAND5, NO PLAY.	
1-4	Oak	kland 05	Sisa, Damon rush for 4 yards to the OAKLAND1, 1ST DOWN HOUSTON (Ramsey, Gus).	R14
			END OF 3rd QUARTER: Houston 10, Oakland 9	

		Time		1st D	owns	5	Conve	ersions			
Quarter Summary	Score	Poss	R	Р	Х	Т	3rd	4th	Rushing	Passing	Penalties
Houston	0	06:45	5	0	1	6	0-0	0-0	13-72	0-2-0-0	1-10
Oakland	3	05:09	3	0	0	3	1-2	0-0	10-64	0-0-0-0	3-22



#### Quickie Statistics (3rd quarter) Houston vs Oakland (Dec 2, 2023 at Chattanooga, TN)



Score         10         9           FIRST DOWNS         14         9           RUSHES-VARDS (NET)         32-213         33-157           PASSING YOS (NET)         25         14           Passes Att-Comp-Int         15-3-1         6-3-1           TOTAL OFFENSE FLAX-VARDS         0-0         0-0           Put Returns-Yards         1-7         1-16           Kickoff Returns-Yards         1-41         1-0           Punt Returns-Yards         1-41         1-0           Punt Returns-Yards         1-6         2-0           Penaltics-Vards         1-6         2-0           Penaltics-Vards         1-6         1-3           Third-Down Conversions         2 of 2         2 of 3           Houston         Cakland         Rushing         No. Gain Loss Net TD Lg Avg           Bay, Chandler         6 2 8         0 2 8 0         7.3           James, L         1 12         0 12 0         12 12.0         Creasy, Kyler         3 42 2         40 0 40 43.3           James, L         1 12 0         12 0         12 0.12 0.0         Caes, Kyler         3 42 2         0 0 6 1           Davis, M.         2 6 0         6 0 3 3.0         TEAM         1 0 2 2			HOUSTON	OAKLAND	
RUSHES-VARDS (NET)         32-213         33-157           PASSING YDS (NET)         25         14           Passes Att-Comp-Int         15-3-1         6-3-1           TOTAL OFENSE PLAYS-YARDS         47-238         39-171           Fumble Returns-Yards         1-7         1-16           Kickoff Returns-Yards         1-41         1-0           Punts (Number-Avg)         2-15.5         1-46.0           Furnbles-Lost         1-0         2-0           Ponatites-Yards         4-35         7-52           Possession Time         16:13         19:41           Third-Down Conversions         2 of 2         2 of 3           Houston         Oakland         0akland           Rushing         No. Gain Loss         Net TD Lg Avg           Sisa, Damon         23         167         0 167         28         7.3           Jay, Chandler         6         28         9         47         Jones, Ashton         9         44         143         9         4.3           Jay, Chandler         3 15         16         0         16         0         5         1           Jay, Chandler         3 15         16         0         6         1	Score			9	
PASSING YDS (NET)         25         14           Passes Att-Comp-Int         15-3-1         6-3-1           TOTAL OFFENSE PLAYS-YARDS         47-238         39-171           Fumble Returns-Yards         0-0         0-0           Punt Returns-Yards         1-7         1-16           Klockoff Returns-Yards         1-41         1-0           Punts (Number-Avg)         2-15.5         1-46.0           Furmbles-Lost         1-0         2-0           Pensess Att Comp-Int         16-13         19:41           Third-Down Conversions         3 of 9         3 of 9           Possession Time         16:13         19:41           Third-Down Conversions         2 of 2         2 of 3           Houston         Oak land         Rushing         No. Gain Loss Net TD Lg Avg           Day, Chandler         6 26         0 28         7.3         Morris, Daune         19         88         83         1 4         4.4           James, L         1 12         0 12         12.0         Creasy, Kyler         3 42         2 40         0 40         13.3           Davis, M.         2 6         0 6         0         3.0         TEAM         1         0         2         0					
Passes Att-Comp-Int         15-3-1         6-3-1           TOTAL OFENSE PLAVS-YARDS         39-171           Fumble Returns-Yards         0-0           Punt Returns-Yards         0-0           Punt Returns-Yards         1-7           Interception Returns-Yards         1-41           I-0         2-0           Penaltics-Yards         1-41           I-0         2-0           Penaltics-Yards         4-35           Ponts (Number-Avg)         2-15.5           Ponts (Number-Avg)         2-15.5           Ponsto (Sumo Conversions         3 of 9           Fourth-Down Conversions         2 of 2           Passes, L.         1 12           I 12         1 2           O 2         2 7           James, L.         1 12           James, L.         1 120		T)			
TOTAL OFFENSE PLAYS-YARDS       47-238       39-171         Fumble Returns-Yards       1-7       1-16         Kickoff Returns-Yards       1-7       1-16         Kickoff Returns-Yards       1-41       1-0         Puntis (Number-Avg)       2-15.5       1-46.0         Furmbles-Lost       1-0       2-0         Possession Time       16:13       19:41         Third-Down Conversions       3 of 9       3 of 9         Possession Time       16:13       19:41         Third-Down Conversions       3 of 9       3 of 9         Sisa, Damon       28       28       9 4.7         James, L       1 12       0 12 0       12.0       Creasy, Kyler       3 4.2       2 40       0 40 13.3         James, L       1 12       0 12 12.0       Creasy, Kyler       1 0 2       2.2       0 0 -2.0         Passing       C-A-1       Yds TD Long Sack       Passing       C-A-1       Yds TD Long Sack         Davis, M.       2       6 0 6       6       1 0       2.2       0 0 6       1         Vaggener, Owen       1 6 0       6       1       1 6       6       6       1         Jones					
Fumble Returns-Yards       0-0       0-0         Punt Returns-Yards       1-7       1-16         Kickoff Returns-Yards       1-41       1-0         Punt Returns-Yards       1-41       1-0         Punts (Number-Avg)       2-15.5       1-46.0         Fumbles-Lost       1-0       2-0         Penaties-Vards       4-35       7-52         Possession Time       16:13       19:41         Third-Down Conversions       2 of 2       2 of 3         Houston       Rushing       No. Gain Loss Net TD Lg Avg       Rushing       No Gain Loss Net TD Lg Avg         James, L       1 12       0 12 0 12 12.0       Crasy, Kyler       3 42 2       2 0 0 40 13.3         Davis, M.       2 6       0 6       3 3.0       TEAM       1 0 2 -2 0 0 -2.0         Passing       C-A-I       Yds TD Long Sack       Passing       C-A-I       Yds TD Long Sack         Day, Chandler       3-15-1       25       1 16       0       6       1 5 0       5         Passing       C-A-I       Yds TD Long Sack       Preeman, P.       2-4-1       9 0 6 1       1         Day, Chandler       3-15-1       25       1 60       6       1       2       0 0					
Punt Returns-Yards         1-7         1-16           Kickoff Returns-Yards         0-0         1-26           Interception Returns-Yards         1-41         1-0           Punts (Number-Avg)         2-15.5         1-46.0           Punts (Number-Avg)         2-15.5         1-46.0           Punts (Number-Avg)         2-15.5         1-46.0           Prossession Time         16:13         19:41           Third-Down Conversions         3 of 9         3 of 9           Jags, Chandler         6         28 0         9 4.7           Jags, Chandler         6         28 0         9 4.7           James, L.         1         12         0         12           Day, Chandler         6         0         0         3.0         TEAM           Day, Chandler         3.0         1         0         2         0         0           Day, Chandler         3.15         1         6         0         6         1         0         2         0         0         2           Day, Chandler         1         10         0         1         0         0         6         1           Day, Chandler         3.15         1		YS-YARD			
Kickoff Returns-Yards         0-0         1-26           Interception Returns-Yards         1-41         1-0           Punts (Number-Avg)         2-15.5         1-46.0           Furmbles-Lost         1-0         2-0           Penalties-Yards         4-35         7-52           Possession Time         16:13         19:41           Third-Down Conversions         2 of 2         2 of 3           Houston         Oakland         Rushing         No. Gain Loss Net TD Lg Avg           Sisa, Damo         23 167         0 167         0 28         7.3           Morris, Daune         19         88         5         83         114         4.4           Day, Chandler         6         28         0         9         4.7         Jones, Ashton         9         44         1         43<					
$ \begin{array}{ c c c c c c c c c c c c c c c c c c c$					
$\begin{array}{c c c c c c c c c c c c c c c c c c c $		ards			
$ \begin{array}{c ccccccccccccccccccccccccccccccccccc$		arus			
Penalties-Yards       4-35       7-52         Possession Time       16:13       19:41         Third-Down Conversions       2 of 2       2 of 3         Houston       Oakland         Rushing       No. Gain Loss       Net TD       Lg Avg         Sisa, Damon       23       167       0       167       0       2 87.3         James, L.       1       12       0       12       12       0       2 4.7         James, L.       1       12       0       12       12       12       12       0       2 4.7         James, L.       1       12       0       12       12       12       14       4.4         Day, Chandler       2-4       0       10       2       -2       0       0       -2.0         Passing       C-A-I       Yds       TD Long       Sack       Passing       C-A-I       Yds       TD Long       Sack         Passing       C-A-I       Yds       TD Long       Sack       Passing       C-A-I       Yds       TD Long       Sack         Margener, Owen       1       3       1       3       Marris, Daune       1       3       0 <th< td=""><td></td><td></td><td></td><td></td><td></td></th<>					
$ \begin{array}{c c c c c c c c c c c c c c c c c c c $					
Fourth-Down Conversions         2 of 2         2 of 3           Houston         Oakland           Rushing         No. Gain Loss         Net TD         Lg Avg           Sisa Damon         23 167         0 167         0 28         7.3           Day, Chandler         6 28         0 28         0 28         0 7.3           James, L.         1         12         0 12         0 12         0 21         12.0         Creasy, Kyler         3 42         2 40         0 40         13.3           Davis, M.         2         6         0         6         0 3         3.0         TEAM         1         0 2         -2.0         0         -2.0           Passing         C-A-I         Yds <td< th="">         Long Sack         Passing         C-A-I         Yds<td< th="">         Long Sack           Day, Chandler         3-15-1         25         1         16         0         6         1         7.3           Bay, Chandler         No. Yards<td< th="">         Long         Baseing         C-A-I         Yds<td< th="">         Long Sack           Passing         C-A-I         Yds<td< th="">         Long         Baseing         C-A-I         Yds<td< th="">         Long         Sack           Allen, A</td<></td<></td<></td<></td<></td<>	Possession Time		16:13	19:41	
HoustonOaklandRushingNo. Gain LossNet TDLg AvgSisa, Damon2316701670287.3Day, Chandler628028094.7James, L.11201201212.0PassingC-A-IYdsTDLongSackDay, Chandler3-15-1251160PassingC-A-IYdsTDLongSackDay, Chandler3-15-1251160PassingC-A-IYdsTDLongSackDay, Chandler3-15-1251160CesityNo. YardsTDLongBasingC-A-IViggener, Owen1606110000Magener, Owen160613130PuntingNo. YardsTDLongHerth100.00Waggener, Owen131310Punt ReturnsNo. YardsTDLongAllen, Andre177Punt ReturnsNo. YardsTDNo. YardsTDLongKick ReturnsNo. YardsTDNo. YardsTDLongKick ReturnsNo. YardsTDNo. YardsTDLongKing, Kalijah126	Third-Down Conversior	าร		3 of 9	
Rushing         No. Gain Loss         Net TD         Lg         Avg         Rushing         No. Gain Loss         Net TD         Lg         Avg           Sisa, Damon         23         167         0         167         0         28         7.3         Morris, Daune         19         88         5         83         1         14         4.4           Day, Chandler         6         28         0         9         4.7         Jones, Ashton         9         44         1         43         0         9         4.8           James, L.         1         12         0         12         12         0         12         10         0         2         40         0         40         13.3           Davis, M.         2         6         0         6         0         3         0         7         TEAM         1         0         2         -2         0         0         1.3           Davis, Mainer         3         1         1         6         0         6         1         Creasy, Kyler         1         -2.4         1         0         0         5         1           Allen, Andre         1         1	Fourth-Down Conversion	ons	2 of 2	2 of 3	
Rushing         No. Gain Loss         Net TD         Lg         Avg         Rushing         No. Gain Loss         Net TD         Lg         Avg           Sisa, Damon         23         167         0         167         0         28         7.3         Morris, Daune         19         88         5         83         1         14         4.4           Day, Chandler         6         28         0         9         4.7         Jones, Sahton         9         44         1         43         0         9         4.8           James, L.         1         12         0         12         12         12         Creasy, Kyler         3         42         2         40         0         40         13.3           Davis, M.         2         6         0         6         0         3         0         TEAM         1         0         2         -2         0         0         13.3           Davis, M.         2         6         0         6         0         1         14         0         1         2         -2         0         0         0         1         1         0         0         3         1         1	Houston		Oakland		
Sisa, Damon       23       167       0       167       0       28       7.3       Morris, Daune       19       88       5       83       1       14       4.4         Day, Chandler       6       28       0       28       0       9       4.7       Jones, Ashton       9       44       1       43       0       9       4.8         James, L.       1       12       0       12       0       12       0       12       0       22       40       0       40       13.3         Davis, M.       2       6       0       6       0       3       3.0       TEAM       1       0       2       -2       0       0       -2.0         Passing       C-A-I       Yds       TD       Long       Sack       Freeman, P.       2-4-1       9       0       6       1       Creasy, Kyler       1-2-0       5       0       5       1         Receiving       No.       Yards       TD       Long       Receiving       No.       Yards       TD       Long         Allen, Andre       1       0       0.0       0       0       0       0       0					
$\begin{array}{c ccccccccccccccccccccccccccccccccccc$					
James, L.       1       12       0       12       0       12       12       0       72       0       12       12       12       0       12       10       12       12       12       10       12 <t< td=""><td></td><td></td><td></td><td></td><td></td></t<>					
Davis, M.       2       6       0       6       0       3       3.0       TEAM       1       0       2       -2       0       0       -2.0         Passing       C-A-I       Yds <td< th="">       Long       Sack       Passing       C-A-I       Yds<td< th="">       Long       Sack         Day, Chandler       3-15-1       25       1       16       0       6       1       C-A-I       Yds<td< th="">       Long       Sack         Allen, Andre       1       16       0       16       0       6       1       Creasy, Kyler       1-2-0       5       0       5       1         Jones, Shawne       1       6       0       6       1       1       0       0       6       1         Jones, Shawne       1       3       1       3       Marcus       1       6       0       6       1       1       0       0       3         Punting       No.       Yds       Avg Long       In20       TB       Punting       No.       Yards       TD       Long         Margener, Owen       1       31       31.0       31       0       0         Punt Returns       &lt;</td<></td<></td<>					
Passing         C-A-I         Yds TD Long Sack         Passing         C-A-I         Yds TD Long Sack           Day, Chandler         3-15-1         25         1         16         0         1         12-0         5         0         5         1           Receiving         No. Yards         TD         Long         Receiving         No. Yards         TD         Long         Bullard, Marcus         1         6         0         6         1           Allen, Andre         1         16         0         16         Bullard, Marcus         1         6         0         6         1         0         3           Jones, Shawne         1         3         1         3         Morris, Daune         1         3         0         3           Punting         No.         Yards         TD         Long         Morris, Daune         1         46         46.0         40         0         0           Waggener, Owen         1         31         31.0         31         0         0         0         0         0         0         0         0         0         0         0         0         0         0         0         0         0					
Day, Chandler       3-15-1       25       1       16       0       Freeman, P. Creasy, Kyler       2-4-1       9       0       6       1         Receiving       No. Yards       TD       Long       Image: Comparison of the comparison o		010	,		
Creasy, Kyler       1-2-0       5       0       5       1         Receiving       No. Yards       TD       Long       Receiving       No. Yards       TD       Long         Allen, Andre       1       16       0       16       0       16       Bullard, Marcus       1       6       0       6         Jones, Shawne       1       3       1       3       1       3       Morris, Daune       1       3       0       3         Punting       No.       Yds       Avg Long       In20       TB       Punting       No.       Yds       Avg Long       In20       TB         TEAM       1       0       0.0       <					
Receiving         No. Yards         TD         Long           Allen, Andre         1         1         0         16         Bullard, Marcus         1         6         0         6           Waggener, Owen         1         6         0         6         Tutt, Craig         1         5         0         5           Jones, Shawne         1         3         1         3         Morris, Daune         1         3         0         3           Punting         No.         Yds         Avg Long In20         TB         Morris, Daune         1         3         0         3           Punting         No.         Yds         Avg Long In20         TB         Punting         No.         Yds         Avg Long In20         TB           TEAM         1         0         0.0         0         0         0         1         46         46.0         46         0         0           Waggener, Owen         1         31         31.0         31         0         0         No.         Yards         TD         Long         Smith, Korey         1         16         0         0           Allen, Andre         3-7         6.5 <t< td=""><td>Day, Chandler 3-15-1 25 1 16</td><td></td><td></td><td></td><td></td></t<>	Day, Chandler 3-15-1 25 1 16				
Allen, Andre       1       16       0       16       Bullard, Marcus       1       6       0       6         Waggener, Owen       1       6       0       6       Tutt, Craig       1       5       0       5         Jones, Shawne       1       3       1       3       Morris, Daune       1       3       0       3         Punting       No.       Yds       Avg Long In20       TB       Punting       No.       Yds       Avg Long In20       TB         TEAM       1       0       0.0       0       0       0       Taylor, Jacob       1       46       46.0       46       0       0         Waggener, Owen       1       31       31.0       31       0       0       Taylor, Jacob       1       46       46.0       46       0       0         Punt Returns       No. Yards       TD       Long       Mith, Korey       1       16       0       0         Kick Returns       No.       Yards       TD       Long       Kick Returns       No. Yards       TD       Long         Joiner, Jose       3-6       6.0       1.0       2.0       Ellison, Caleb       3-4			Creasy, Kyler	1-2-0	5 0 5 1
Allen, Andre       1       16       0       16       Bullard, Marcus       1       6       0       6         Waggener, Owen       1       6       0       6       Tutt, Craig       1       5       0       5         Jones, Shawne       1       3       1       3       Morris, Daune       1       3       0       3         Punting       No.       Yds       Avg Long In20       TB       Punting       No.       Yds       Avg Long In20       TB         TEAM       1       0       0.0       0       0       0       Taylor, Jacob       1       46       46.0       46       0       0         Waggener, Owen       1       31       31.0       31       0       0       Taylor, Jacob       1       46       46.0       46       0       0         Punt Returns       No. Yards       TD       Long       Mith, Korey       1       16       0       0         Kick Returns       No.       Yards       TD       Long       Kick Returns       No. Yards       TD       Long         Joiner, Jose       3-6       6.0       1.0       2.0       Ellison, Caleb       3-4	Receiving No. Yards TD Long		Receiving	No. Yards	TD Long
Waggener, Owen Jones, Shawne       1       6       0       6       Tutt, Craig Morris, Daune       1       5       0       5         Punting TEAM       No.       Yds       Avg Long In20       TB No       Punting       No.       Yds       Avg Long In20       TB TB         Punting TEAM       1       0       0.0       0 </td <td></td> <td></td> <td></td> <td></td> <td></td>					
Punting       No.       Yds       Avg       Long       In 20       TB       Punting       No.       Yds       Avg       Long       In 20       TB         TEAM       1       0       0.0       0       0       0       0       1       46       46.0       46       0       0         Waggener, Owen       1       31       31.0       31       0 <td></td> <td></td> <td></td> <td>1 5</td> <td>0 5</td>				1 5	0 5
TEAM       1       0       0.0       0       0       0       Taylor, Jacob       1       46       46.0       46       0       0         Waggener, Owen       1       31       31.0       31       0       0       0       1       46       46.0       46       0       0         Punt Returns       No. Yards       TD       Long       Punt Returns       No. Yards       TD       Long       Smith, Korey       1       16       0       0         Kick Returns       No. Yards       TD       Long       Kick Returns       No. Yards       TD       Long         Kick Returns       No. Yards       TD       Long       Kick Returns       No. Yards       TD       Long         King, Kalijah       1       26       0       26         Tackles       UA-A       Total       Sacks       TFL       Tackles       UA-A       Total       Sacks       TFL         Allen, Andre       3-7       6.5       0.0       0.0       Ramsey, Gus       5-0       5.0       0.0       0.0         Waggener, Owen       2-5       4.5       0.0       0.0       Crisp, Bronson       3-1       3.5       0.0	Jones, Shawne 1 3 1 3		Morris, Daune	1 3	0 3
TEAM       1       0       0.0       0       0       0       Taylor, Jacob       1       46       46.0       46       0       0         Waggener, Owen       1       31       31.0       31       0       0       0       1       46       46.0       46       0       0         Punt Returns       No. Yards       TD       Long       Punt Returns       No. Yards       TD       Long       Smith, Korey       1       16       0       0         Kick Returns       No. Yards       TD       Long       Kick Returns       No. Yards       TD       Long         Kick Returns       No. Yards       TD       Long       Kick Returns       No. Yards       TD       Long         King, Kalijah       1       26       0       26         Tackles       UA-A       Total       Sacks       TFL       Tackles       UA-A       Total       Sacks       TFL         Allen, Andre       3-7       6.5       0.0       0.0       Ramsey, Gus       5-0       5.0       0.0       0.0         Waggener, Owen       2-5       4.5       0.0       0.0       Crisp, Bronson       3-1       3.5       0.0	Punting No Vds Ava Long Ln2	) TR	Punting	No Vds	Ava Long In20 TR
Waggener, Owen       1       31       31.0       31       0       0         Punt Returns       No.       Yards       TD       Long       Punt Returns       No.       Yards       TD       Long         Allen, Andre       1       7       0       7       Punt Returns       No.       Yards       TD       Long         Kick Returns       No.       Yards       TD       Long       Kick Returns       No.       Yards       TD       Long         Kick Returns       No.       Yards       TD       Long       Kick Returns       No.       Yards       TD       Long         Allen, Andre       3-7       6.5       0.0       0.0       Ramsey, Gus       5-0       5.0       0.0       0.0         Joiner, Jose       3-6       6.0       1.0       2.0       Ellison, Caleb       3-4       5.0       0.0       0.0         Waggener, Owen       2-5       4.5       0.0       0.0       Crisp, Bronson       3-1       3.5       0.0       0.0         Magan, Garrett       3-1       3.5       0.0       0.0       Crisp, Bronson       3-1       3.5       0-0       0.0         Magan, Garett <th< td=""><td></td><td></td><td></td><td></td><td></td></th<>					
Allen, Andre       1       7       0       7       Smith, Korey       1       16       0       0         Kick Returns       No. Yards       TD       Long       Kick Returns       No. Yards       TD       Long         Kick Returns       No. Yards       TD       Long       Kick Returns       No. Yards       TD       Long         Main       1       26       0       26       26         Tackles       UA-A       Total       Sacks       TFL       Ramsey, Gus       5-0       5.0       0.0       0.0         Joiner, Jose       3-6       6.0       1.0       2.0       Ellison, Caleb       3-4       5.0       0.0       0.0         Waggener, Owen       2-5       4.5       0.0       0.0       Johnson, Tre       3-1       3.5       0.0       0.0         Hagan, Garrett       3-1       3.5       0.0       0.0       Crisp, Bronson       3-1       3.5       0.0       0.0         Ot       Time       Scoring Play       V-H         1st       02:57       OAKLAND - Morris, Daune 8 yd run (Taylor, Jacob kick failed), 14-57 8:05       0 - 6         OD: 07       HOUSTON - Jones, Shawne 3 yd pass from Day, Chandler (Jones, Trot					
Allen, Andre       1       7       0       7       Smith, Korey       1       16       0       0         Kick Returns       No. Yards       TD       Long       Kick Returns       No. Yards       TD       Long         Kick Returns       No. Yards       TD       Long       Kick Returns       No. Yards       TD       Long         Main       1       26       0       26       26         Tackles       UA-A       Total       Sacks       TFL       Ramsey, Gus       5-0       5.0       0.0       0.0         Joiner, Jose       3-6       6.0       1.0       2.0       Ellison, Caleb       3-4       5.0       0.0       0.0         Waggener, Owen       2-5       4.5       0.0       0.0       Johnson, Tre       3-1       3.5       0.0       0.0         Hagan, Garrett       3-1       3.5       0.0       0.0       Crisp, Bronson       3-1       3.5       0.0       0.0         Ot       Time       Scoring Play       V-H         1st       02:57       OAKLAND - Morris, Daune 8 yd run (Taylor, Jacob kick failed), 14-57 8:05       0 - 6         OD: 07       HOUSTON - Jones, Shawne 3 yd pass from Day, Chandler (Jones, Trot			Durat Data was		
Kick Returns         No. Yards         TD         Long           Kick Returns         No. Yards         TD         Long           King, Kalijah         1         26         0         26           Tackles         UA-A         Total         Sacks         TFL         Tackles         UA-A         Total         Sacks         TFL           Allen, Andre         3-7         6.5         0.0         0.0         Ramsey, Gus         5-0         5.0         0.0         0.0           Joiner, Jose         3-6         6.0         1.0         2.0         Ellison, Caleb         3-4         5.0         0.0         0.0           Waggener, Owen         2-5         4.5         0.0         0.0         Crisp, Bronson         3-1         3.5         0.0         0.0           Hagan, Garrett         3-1         3.5         0.0         0.0         Crisp, Bronson         3-1         3.5         0.0         0.0           Magan, Garrett         Scoring Play         V-H         V-H         V-H         V-H         V-H           1st         02:57         OAKLAND - Morris, Daune 8 yd run (Taylor, Jacob kick failed), 14-57 8:05         0 - 6         0 - 6           2nd         08:03 <td></td> <td></td> <td></td> <td></td> <td></td>					
Tackles         UA-A         Total         Sacks         TFL         Ramsey, Gus         5-0         5.0         0.			Simili, Korcy	1 10	0 0
Tackles         UA-A         Total         Sacks         TFL         Tackles         UA-A         Total         Sacks         TFL           Allen, Andre         3-7         6.5         0.0         0.0         Ramsey, Gus         5-0         5.0         0.0         0.0           Joiner, Jose         3-6         6.0         1.0         2.0         Ellison, Caleb         3-4         5.0         0.0         0.0           Waggener, Owen         2-5         4.5         0.0         0.0         Johnson, Tre         3-1         3.5         0.0         0.0           Hagan, Garrett         3-1         3.5         0.0         0.0         Crisp, Bronson         3-1         3.5         0.0         0.0           Otr         Time         Scoring Play         V-H	Kick Returns No. Yards TD Long				
Allen, Andre       3-7       6.5       0.0       0.0       Ramsey, Gus       5-0       5.0       0.0       0.0         Joiner, Jose       3-6       6.0       1.0       2.0       Ellison, Caleb       3-4       5.0       0.0       0.0         Waggener, Owen       2-5       4.5       0.0       0.0       Johnson, Tre       3-1       3.5       0.0       0.0         Hagan, Garrett       3-1       3.5       0.0       0.0       Crisp, Bronson       3-1       3.5       0.0       0.0         Otr       Time       Scoring Play       V-H         1st       02:57       OAKLAND - Morris, Daune 8 yd run (Taylor, Jacob kick failed), 14-57 8:05       0 - 6         00:07       HOUSTON - Jones, Shawne 3 yd pass from Day, Chandler (Jones, Trotter kick), 11-80 2:50       7 - 6         2nd       08:03       HOUSTON - Jones, Trotter 25 yd field goal, 11-42 2:47       10 - 6			King, Kalijah	1 26	0 26
Allen, Andre       3-7       6.5       0.0       0.0       Ramsey, Gus       5-0       5.0       0.0       0.0         Joiner, Jose       3-6       6.0       1.0       2.0       Ellison, Caleb       3-4       5.0       0.0       0.0         Waggener, Owen       2-5       4.5       0.0       0.0       Johnson, Tre       3-1       3.5       0.0       0.0         Hagan, Garrett       3-1       3.5       0.0       0.0       Crisp, Bronson       3-1       3.5       0.0       0.0         Otr       Time       Scoring Play       V-H         1st       02:57       OAKLAND - Morris, Daune 8 yd run (Taylor, Jacob kick failed), 14-57 8:05       0 - 6         00:07       HOUSTON - Jones, Shawne 3 yd pass from Day, Chandler (Jones, Trotter kick), 11-80 2:50       7 - 6         2nd       08:03       HOUSTON - Jones, Trotter 25 yd field goal, 11-42 2:47       10 - 6	Tacklos IIA A Total Sacks TE	-1	Tacklos		I Sacks TEI
Joiner, Jose       3-6       6.0       1.0       2.0       Ellison, Caleb       3-4       5.0       0.0       0.0         Waggener, Owen       2-5       4.5       0.0       0.0       Johnson, Tre       3-1       3.5       0.0       0.0         Hagan, Garrett       3-1       3.5       0.0       0.0       Crisp, Bronson       3-1       3.5       0.0       0.0         Otr       Time       Scoring Play       V-H         1st       02:57       OAKLAND - Morris, Daune 8 yd run (Taylor, Jacob kick failed), 14-57 8:05       0 - 6         00:07       HOUSTON - Jones, Shawne 3 yd pass from Day, Chandler (Jones, Trotter kick), 11-80 2:50       7 - 6         2nd       08:03       HOUSTON - Jones, Trotter 25 yd field goal, 11-42 2:47       10 - 6					
Waggener, Owen Hagan, Garrett       2-5       4.5       0.0       0.0       Johnson, Tre       3-1       3.5       0.0       0.0         Hagan, Garrett       3-1       3.5       0.0       0.0       Crisp, Bronson       3-1       3.5       0.0       0.0         Otr       Time       Scoring Play       V-H         1st       02:57       OAKLAND - Morris, Daune 8 yd run (Taylor, Jacob kick failed), 14-57 8:05       0 - 6         00:07       HOUSTON - Jones, Shawne 3 yd pass from Day, Chandler (Jones, Trotter kick), 11-80 2:50       7 - 6         2nd       08:03       HOUSTON - Jones, Trotter 25 yd field goal, 11-42 2:47       10 - 6					
Hagan, Garrett       3-1       3.5       0.0       0.0       Crisp, Bronson       3-1       3.5       0.0       0.0         Otr       Time       Scoring Play       V-H         1st       02:57       OAKLAND - Morris, Daune 8 yd run (Taylor, Jacob kick failed), 14-57 8:05       0 - 6         00:07       HOUSTON - Jones, Shawne 3 yd pass from Day, Chandler (Jones, Trotter kick), 11-80 2:50       7 - 6         2nd       08:03       HOUSTON - Jones, Trotter 25 yd field goal, 11-42 2:47       10 - 6					
1st02:57OAKLAND - Morris, Daune 8 yd run (Taylor, Jacob kick failed), 14-57 8:050 - 600:07HOUSTON - Jones, Shawne 3 yd pass from Day, Chandler (Jones, Trotter kick), 11-80 2:507 - 62nd08:03HOUSTON - Jones, Trotter 25 yd field goal, 11-42 2:4710 - 6					
1st02:57OAKLAND - Morris, Daune 8 yd run (Taylor, Jacob kick failed), 14-57 8:050 - 600:07HOUSTON - Jones, Shawne 3 yd pass from Day, Chandler (Jones, Trotter kick), 11-80 2:507 - 62nd08:03HOUSTON - Jones, Trotter 25 yd field goal, 11-42 2:4710 - 6					
O0: 07HOUSTON - Jones, Shawne 3 yd pass from Day, Chandler (Jones, Trotter kick), 11-80 2:507 - 62nd08: 03HOUSTON - Jones, Trotter 25 yd field goal, 11-42 2:4710 - 6		run (Tavlo	or. Jacob kick faile	ed), 14-57 8:05	<u> </u>
2nd 08:03 HOUSTON - Jones, Trotter 25 yd field goal, 11-42 2:47 10 - 6					
3rd         06:45         OAKLAND - Taylor, Jacob 32 yd field goal, 11-59 5:09         10 - 9	2nd 08:03 HOUSTON - Jones, Trotter 25 y	/d field goa	al, 11-42 2:47		10 - 6
	3rd 06:45 OAKLAND - Taylor, Jacob 32 yc	d field goal	l, 11-59 5:09		10 - 9



Houston

Oakland

#### Play-by-Play Summary (4th quarter) Houston vs Oakland (Dec 2, 2023 at Chattanooga, TN)



1-G Oakland 01 Start of 4th quarter, clock 12:00.	
1-G Oakland 01 PENALTY HOUSTON false start 5 yards to the OAKLAND6. 1-G Oakland 06 Sisa, Damon rush for 4 yards to the OAKLAND2 (Johnson, Tre; Ramsey, Gus).	
2-G Oakland 02 Sisa, Damon rush for 2 yards to the OAKLANDO, TOUCHDOWN, clock 11:43.	
1-G Oakland 03 Jones, Trotter kick attempt good. Houston 17, Oakland 9	
<i>17 plays, 80 yards, 7:08</i>	
Jones, Trotter kickoff 59 yards to the OAKLAND1, Tutt, Craig return 19 yards to the	
OAKLAND20 (Powell, Tyson). OAKLAND drive start at 11:37.	
1-10 Oakland 20 Morris, Daune rush for 2 yards to the OAKLAND22 (Humphreys, K.).	
<ul> <li>2-8 Oakland 22 Morris, Daune rush for 3 yards to the OAKLAND25 (Humphreys, K.; Shaw, Travis).</li> <li>3-5 Oakland 25 Morris, Daune rush for 1 yard to the OAKLAND26 (Williams, Tony; Shaw, Travis).</li> </ul>	
4-4 Oakland 26 Morris, Daune pass incomplete to Bullard, Marcus.	
<i>4 plays, 6 yards, 1:56</i> HOUSTON drive start at 09:41.	
1-10 Oakland 26 Sisa, Damon rush for 3 yards to the OAKLAND23 (Swader, Carlos; Ellison, Caleb).	
<ul> <li>2-7 Oakland 23 Davis, M. rush for 6 yards to the OAKLAND17 (Johnson, Tre).</li> <li>3-1 Oakland 17 Sisa, Damon rush for loss of 2 yards to the OAKLAND19 (Johnson, Tre).</li> </ul>	
4-3 Oakland 19 Jones, Trotter field goal attempt from 36 MISSED - wide left, spot at OAKLAND20, clock	
07:27. 4 plana - 7 warda - 2:14	
<i>4 plays, 7 yards, 2:14</i> OAKLAND drive start at 07:27.	
1-10 Oakland 20 Jones, Ashton rush for 9 yards to the OAKLAND29 (Mims, Gates; Hagan, Garrett).	D10
2-1 Oakland 29 Morris, Daune rush for 1 yard to the OAKLAND30, 1ST DOWN OAKLAND (Shaw, Travis; Edwards, Tj).	R10
1-10 Oakland 30 Jones, Ashton rush for 4 yards to the OAKLAND34 (Waggener, Owen; James, L.).	
<ul> <li>2-6 Oakland 34 Morris, Daune rush for 4 yards to the OAKLAND38 (Williams, Chyco).</li> <li>3-2 Oakland 38 Jones, Ashton rush for 18 yards to the HOUSTON44, fumble forced by Yarbrough, D., fumble</li> </ul>	
by Jones, Ashton recovered by HOUSTON Williams, Tony at HOUSTON49.	
<i>5 plays, 31 yards, 2:19</i> HOUSTON drive start at 05:08.	
1-10 Houston 49 Sisa, Damon rush for 4 yards to the OAKLAND47 (Ramsey, Gus; Smith, Korey).	
2-6 Oakland 47 Allen, Andre rush for 7 yards to the OAKLAND40, 1ST DOWN HOUSTON (Ellison, S.). 1-10 Oakland 40 Sisa, Damon rush for 3 yards to the OAKLAND37 (Ramsey, Gus).	R15
2-7 Oakland 37 Timeout Oakland, clock 03:38.	
<ul> <li>2-7 Oakland 37 Sisa, Damon rush for loss of 2 yards to the OAKLAND39 (Johnson, Tre).</li> <li>3-9 Oakland 39 Day, Chandler rush for 1 yard to the OAKLAND38 (Ellison, S.; Smith, Korey).</li> </ul>	
4-8 Oakland 38 Timeout Houston, clock 01:59.	
4-8 Oakland 38 Waggener, Owen pass complete to James, L. for 1 yard to the OAKLAND37 (Ellison, S.).	
<i>6 plays, 14 yards, 3:18</i> OAKLAND drive start at 01:50.	
1-10 Oakland 37 Creasy, Kyler sacked for loss of 6 yards to the OAKLAND31 (Williams, Tony).	
2-16 Oakland 31 Timeout Oakland, clock 01:38. 2-16 Oakland 31 Freeman, P. pass incomplete to Morris, Daune.	
3-16 Oakland 31 Creasy, Kyler pass intercepted by Williams, Tony at the OAKLAND27, Williams, Tony return	
27 yards to the OAKLANDO, TOUCHDOWN, clock 01:16, QB hurry by Edwards, Tj. <i>3 plays, minus 6 yards, 0:34</i>	
1-G Oakland 03 Jones, Trotter kick attempt good.	
Houston 24, Oakland 9 Jones, Trotter kickoff 60 yards to the OAKLANDO, touchback.	
OAKLAND drive start at 01:16.	
1-10 Oakland 20 Freeman, P. pass incomplete to Runyan, Tayron (Humphreys, K.). 2-10 Oakland 20 Freeman, P. pass intercepted by Allen, Andre at the HOUSTON46, Allen, Andre return 11	
yards to the OAKLAND43.	
<i>2 plays, 0 yards, 0:22</i> HOUSTON drive start at 00:54.	
1-10 Oakland 43 TEAM rush for loss of 1 yard to the OAKLAND44.	
2-11 Oakland 44 TEAM rush for loss of 2 yards to the OAKLAND46. End of game, clock 00:00.	
2 plays, minus 3 yards, 0:54	
FINAL SCORE: Houston 24, Oakland 9	
Time 1st Downs Conversions	
Quarter Summary     Score     Poss     R     P     X     T     3rd     4th     Rushing     Passing     Penalties       Houston     14     06:40     1     0     0     1     0.2     0.1     12:22     1     1     0.1     1     5	

0 0

0 0 1

1

1

14 06:49

0 05:11

0-2

0-3

1

0-1

0-1

12-23

9-31

1-1-0-1

0-5-2-0

1-5

0-0



Houston Rushing

Davis, M.

James, L.

Passing

Receiving

James, L. Puntina

Allen, Andre

Sisa, Damon

Day, Chandler

Day, Chandler

Waggener, Owen

Waggener, Owen

Jones, Shawne

# Quickie Statistics (4th quarter) Houston vs Oakland (Dec 2, 2023 at Chattanooga, TN)



	HOUSTON	OAKLAND	
Score	24	9	
FIRST DOWNS	15	10	
RUSHES-YARDS (NET)	44-236	42-188	
PASSING YDS (NET)	26	14	
Passes Att-Comp-Int	16-4-1	11-3-3	
TOTAL OFFENSE PLAYS-YARI	DS 60-262	53-202	
Fumble Returns-Yards	0-0	0-0	
Punt Returns-Yards	1-7	1-16	
Kickoff Returns-Yards	0-0	2-45	
Interception Returns-Yards	3-79	1-0	
Punts (Number-Avg)	2-15.5	1-46.0	
Fumbles-Lost	1-0	3-1	
Penalties-Yards	5-40	7-52	
Possession Time	23:02	24:52	
Third-Down Conversions	3 of 11	3 of 12	
Fourth-Down Conversions	2 of 3	2 of 4	
	Oakland		
No. Gain Loss Net TD Lg Avg	Rushing	No. Gain L	oss Net TD Lg Avg
30 183 4 179 1 28 6.0	Morris, Daune	24 99	5 94 1 14 3.9
7 29 0 29 0 9 4.1	Jones, Ashton	12 70	1 69 0 18 5.8
3 12 0 12 0 6 4.0	Creasy, Kyler	4 42	8 34 0 40 8.5
1 12 0 12 0 12 12.0	TEAM	1 0	2 -2 0 0 -2.0
C-A-I Yds TD Long Sack	Passing	C-A-I	Yds TD Long Sack
3-15-1 25 1 16 0	Freeman, P.	2-7-2	9 0 6 1
1-1-0 1 0 1 0	Creasy, Kyler	1-3-1	5 0 5 2
No. Yards TD Long	Receiving	No. Yard	s TD Long
1 16 0 16	Bullard, Marcus		6 0 6
1 6 0 6	Tutt, Craig		5 0 5
1 3 1 3	Morris, Daune	1	3 0 3
1 1 0 1			
No. Yds Avg Long In20 TB	Punting	No. Yds	Avg Long In20 TB

	0
TEAM 1 0 0.0 0 0 0	
Punt Returns No. Yards TD Long Punt Returns No. Yards TD Long	
Allen, Andre         1         7         0         7         Smith, Korey         1         16         0         0	
Kick Returns No. Yards TD Long Kick Returns No. Yards TD Long	
Tutt, Craig 1 19 0 19	
King, Kalijah 1 26 0 26	
Tackles UA-A Total Sacks TFL Tackles UA-A Total Sacks TFL	
Allen, Andre 3-7 6.5 0.0 0.0 Ramsey, Gus 6-2 7.0 0.0 0.0	
Joiner, Jose 3-6 6.0 1.0 2.0 Johnson, Tre 6-2 7.0 0.0 2.0	
Waggener, Owen 2-6 5.0 0.0 0.0 Ellison, S. 5-1 5.5 0.0 0.0	
Shaw, Travis 2-5 4.5 0.0 1.0 Ellison, Caleb 3-5 5.5 0.0 0.0	
Otr Time Scoring Play V-H	
1st 02:57 OAKLAND - Morris, Daune 8 yd run (Taylor, Jacob kick failed), 14-57 8:05 0 - 6	>
00: 07 HOUSTON - Jones, Shawne 3 yd pass from Day, Chandler (Jones, Trotter kick), 11-80 2:50 7 - 6	,
2nd 08:03 HOUSTON - Jones, Trotter 25 yd field goal, 11-42 2:47 10 - 6	6
3rd 06: 45 OAKLAND - Taylor, Jacob 32 yd field goal, 11-59 5:09 10 - 9	9

HOUSTON - Sisa, Damon 2 yd run (Jones, Trotter kick), 17-80 7:08 HOUSTON - Williams, Tony 27 yd interception return (Jones, Trotter kick) 11:43 17 - 9 4th 24 - 9 01:16



3-6

6.0

Joiner, Jose

# Quickie Statistics (Final) Houston vs Oakland (Dec 2, 2023 at Chattanooga, TN)



2.0

		HOUSTON	OAKLAND	
	Score	24	9	
	FIRST DOWNS	15	10	
	RUSHES-YARDS (NET)	44-236	42-188	
	PASSING YDS (NET)	26	14	
	Passes Att-Comp-Int	16-4-1	11-3-3	
	TOTAL OFFENSE PLAYS-YAR	DS 60-262	53-202	
	Fumble Returns-Yards	0-0	0-0	
	Punt Returns-Yards	1-7	1-16	
	Kickoff Returns-Yards	0-0	2-45	
	Interception Returns-Yards	3-79	1-0	
	Punts (Number-Avg)	2-15.5	1-46.0	
	Fumbles-Lost	1-0	3-1	
	Penalties-Yards	5-40	7-52	
	Possession Time	22:56	25:04	
	Third-Down Conversions	3 of 11	3 of 12	
	Fourth-Down Conversions	2 of 3	2 of 4	
	Red-Zone Scores-Chances	3-4	2-2	
Houston		Oakland		
Rushing	No. Gain Loss Net TD Lg Avg	Rushing	No. Gain L	oss Net TD Lg Avg
Sisa, Damon	30 183 4 179 1 28 6.0	Morris, Daune	24 99	5 94 1 14 3.9
Day, Chandler	7 29 0 29 0 9 4.1	Jones, Ashton	12 70	1 69 0 18 5.8
Davis, M.	3 12 0 12 0 6 4.0	Creasy, Kyler	4 42	8 34 0 40 8.5
James, L.	1 12 0 12 0 12 12.0	TEAM	1 0	2 -2 0 0 -2.0
Passing	C-A-I Yds TD Long Sack	Passing	<u>C-A-I</u>	Yds TD Long Sack
Day, Chandler	3-15-1 25 1 16 0	Freeman, P.	2-7-2	9 0 6 1
Waggener, Owen	1-1-0 1 0 1 0	Creasy, Kyler	1-3-1	5 0 5 2
Receiving	No. Yards TD Long	Receiving	No. Yaro	ls TD Long
Allen, Andre	1 16 0 16	Bullard, Marcus	1	6 0 6
Waggener, Owen	1 6 0 6	Tutt, Craig	1	5 0 5
Jones, Shawne	1 3 1 3	Morris, Daune	1	3 0 3
James, L.	1 1 0 1			
Punting	<u>No. Yds Avg Long In20 TB</u>	Punting	No. Yds	Avg Long In20 TB
Waggener, Owen	1 31 31.0 31 0 0	Taylor, Jacob	1 46	46.0 46 0 0
TEAM	1 0 0.0 0 0 0			
During Distance		Durat Datuma		
Punt Returns	No. Yards TD Long	Punt Returns	No. Yard	
Allen, Andre	1 7 0 7	Smith, Korey	1 1	6 0 0
Kick Returns	No. Yards TD Long	Kick Returns	No. Yard	ls TD Long
RICK RCturns	NO: TATUS TE LONG	Tutt, Craig		9 0 19
		King, Kalijah		6 0 26
		g, ranjari	. 2	
Tackles	UA-A Total Sacks TFL	Tackles	UA-A To	tal Sacks TFL
Allen, Andre	3-7 6.5 0.0 0.0	Ramsey, Gus	6-2 7	7.0 0.0 0.0
lainar laca	26 60 10 20	Johnson Tro	4 2 -	

JUILICI, JUJC	5.0	0.0	1.0	2.0	JOHHJOH, 110	0 2	7.0	0.0	2.0	
Waggener, O	wen 2-6	5.0	0.0	0.0	Ellison, S.	5-1	5.5	0.0	0.0	
Shaw, Travis	2-5	4.5	0.0	1.0	Ellison, Caleb	3-5	5.5	0.0	0.0	
Qtr Tim	e Scoring	Play							V-H	
1st 02:	57 OAKLAN	D - Morri	s, Daune	8 yd run (	Taylor, Jacob kick faile	ed), 14-57	8:05		0 - 6	
00:	07 HOUSTON	HOUSTON - Jones, Shawne 3 yd pass from Day, Chandler (Jones, Trotter kick), 11-80 2:50 7								
2nd 08:	03 HOUSTC	HOUSTON - Jones, Trotter 25 yd field goal, 11-42 2:47 10								
3rd 06:	45 OAKLAN	D - Taylo	r, Jacob 3	32 yd field	goal, 11-59 5:09				10 - 9	
4th 11:	43 HOUSTC	N - Sisa,	Damon 2	2 yd run (J	ones, Trotter kick), 17	-80 7:02			17 - 9	
01:	16 HOUSTC	N - Willia	ms, Tony	/ 27 yd int	erception return (Jone	s, Trotter	kick)		24 - 9	

Johnson, Tre

6-2

7.0

0.0


2.0

1.0

#### 2022 Class 6A State Football Playoffs

November 4 - December 3, 2022





#### Notes:

All times are local time. In the first and second rounds the higher seeded team shall be the host school. In the third round and semifinals in even-numbered years the bottom team in each bracket shall be the host team. If two teams from the same region meet in the third round, the team seeded higher in the region standings shall host.



Scoring Summary (Final) TSSAA Blue Cross Bowl Oakland vs Beech (Dec. 3, 2022 at Chattanooga, Tenn.)



Oakland (14-1) vs. Beech (13-2) Date: Dec. 3, 2022 • Site: Chattanooga, Tenn. • Stadium: Finley Stadium Attendance:

Score by Quarters	1	2	3	4	Total
Oakland	7	7	28	0	42
Beech	0	6	0	0	6

Qtr Time	Scoring Play	V-H
1st 07:53	OAKLAND - Bell, Mason 3 yd run (Taylor, Jacob kick), 8-40 4:07	7 - 0
2nd 04:51	OAKLAND - Taylor, Eric 11 yd run (Taylor, Jacob kick), 16-91 8:02	14 - 0
00:28	BEECH - Sheely, Trent 9 yd pass from Courtney, Jp (Krall, Nicholas kick failed), 11-77 4:11	14 - 6
3rd 07:27	OAKLAND - Taylor, Eric 1 yd run (Taylor, Jacob kick), 4-96 1:33	21 - 6
04:30	OAKLAND - Taylor, Eric 4 yd run (Taylor, Jacob kick), 3-17 1:16	28 - 6
03:00	OAKLAND - Taylor, Eric 4 yd run (Taylor, Jacob kick), 2-5 0:45	35 - 6
00:21	OAKLAND - Jackson, Quincy 57 yd pass from Hewitt, Kade (Taylor, Jacob kick), 1-57 0:12	42 - 6

Kickoff time: 7:28 pm • End of Game: 9:39 pm • Total elapsed time: 2:11 Officials: Referee: William Plantz; Umpire: Brian Grooms; Linesman: Kenny Brewer; Line judge: Mike Perham; Back judge: Todd Jones; Field judge: Edward Arnell; Side judge: Shawn Johnson; Center judge: R. Morgan - ECO; Temperature: 54 • Wind: NE 6 mph • Weather: Mostly Cloudy Most outstanding player: Eric Taylor, Oakland



### Team Statistics (Final) TSSAA Blue Cross Bowl Oakland vs Beech (Dec. 3, 2022 at Chattanooga, Tenn.)



	OAKLAND	BEECH
FIRST DOWNS	15	15
Rushing	13	9
Passing	1	3
Penalty	1	3
NET YARDS RUSHING	277	121
Rushing Attempts	39	44
Average Per Rush	7.1	2.8
Rushing Touchdowns	5	0
Yards Gained Rushing	279	176
Yards Lost Rushing	2	55
NET YARDS PASSING	65	78
Completions-Attempts-Int	3-5-0	4-11-0
Average Per Attempt	13.0	7.1
Average Per Completion	21.7	19.5
Passing Touchdowns	1	1
TOTAL OFFENSE YARDS	342	199
Total offense plays	44	55
Average Gain Per Play	7.8	3.6
Fumbles: Number-Lost	0-0	3-1
Penalties: Number-Yards	5-46	3-13
PUNTS-YARDS	0-0	3-97
Average Yards Per Punt	0.0	32.3
Net Yards Per Punt	0.0	32.3
Inside 20	0	1
50+ Yards	0	0
Touchbacks	0	0
Fair catch	0	0
KICKOFFS-YARDS	7-414	2-82
Average Yards Per Kickoff	59.1	41.0
Net Yards Per Kickoff	40.1	19.0
Touchbacks	3	0
Fair Catch Yards	0	0
Punt returns: Number-Yards-TD	0-0-0	0-0-0
Average Per Return	0.0	0.0
Kickoff returns: Number-Yds-TD	2-44-0	4-73-0
Average Per Return	22.0	18.2
Interceptions: Number-Yds-TD	0-0-0	0-0-0
Fumble Returns: Number-Yds-TD	0-0-0	0-0-0
Miscellaneous Yards	0	0
Possession Time	18:40	29:20
1st Quarter	6:02	5:58
2nd Quarter	7:37	4:23
3rd Quarter	3:46	8:14
4th Quarter	1:15	10:45
Third-Down Conversions	2 of 6	5 of 13
Fourth-Down Conversions	1 of 2	2 of 5
Red-Zone Scores-Chances	5-5	1-3
Touchdowns	5-5	1-3
Field goals	0-5	0-3
Sacks By: Number-Yards	1-8	0-0
PAT Kicks	6-6	0-1
Field Goals	0-0	0-0
Points off turnovers	7	0



#### Individual Statistics (Final) TSSAA Blue Cross Bowl Oakland vs Beech (Dec. 3, 2022 at Chattanooga, Tenn.)



#### Oakland

#### Beech

Rushing Taylor, Eric Hewitt, Kade Puckett, C.J. James, Khalil Bell, Mason <u>TEAM</u> Totals	No. Gain Loss         Net         TD         Lg         Avg           18         175         0         175         4         83         9.7           8         33         0         33         0         8         4.1           3         25         0         25         0         20         8.3           5         23         0         23         0         8         4.6           4         23         0         23         1         9         5.8           1         0         2         -2         0         0         -2.0           39         279         2         277         5         83         7.1	Rushing Johnson, Darius Courtney, Jp Law, Justyce Sheely, Trent TEAM Thieman, Caden Totals	No. Gain LossNetTDLgAvg2212201220175.510450450244.54981060.21-10-100-1.03023-2300-7.74124-2301-5.844176551210242.8
Passing Hewitt, Kade Totals	C-A-IYdsTDLongSack3-5-06515703-5-0651570	Passing Law, Justyce Courtney, Jp Totals	C-A-IYdsTDLongSack3-9-06904311-2-091904-11-0781431
<u>Receiving</u> Jackson, Quincy Bullard, Marcus <u>Hill, Tamari</u> Totals	No.         Yards         TD         Long           1         57         1         57           1         7         0         7           1         1         0         1           3         65         1         57	Receiving Brown, Cooper Nix, Tyler Sheely, Trent Thieman, Caden Totals	No.YardsTDLong14304312002019191606478143
<u>Punting</u> Totals	No.         Yds         Avg         Long         In20         TB           0         0         0.0         0         0         0	<u>Punting</u> Courtney, Jp Totals	No.YdsAvgLongIn20TB39732.3451039732.34510
<u>Returns</u> Hill, Tamari <u>Taylor, Eric</u> Totals	Punt       Kickoff       Intercept         No       Yds       Lg       No       Yds       Lg       No       Yds       Lg         0       0       0       1       15       15       0       0       0         0       0       0       1       29       29       0       0       0         0       0       0       2       44       29       0       0       0	<u>Returns</u> Stanberry, R. Johnson, Darius Totals	Punt       Kickoff       Intercept         No Yds       Lg       No Yds       Lg       No Yds       Lg         0       0       0       3       59       21       0       0       0         0       0       0       1       14       14       0       0       0         0       0       0       4       73       21       0       0       0
Field goals	Qtr Time Dist Result	Field goals	Qtr Time Dist Result
Kickoffs	No. Yards Avg TB OB	Kickoffs	No. Yards Avg TB OB
Taylor, Jacob	7 414 59.1 3 0	Krall, Nicholas	2 82 41.0 0 0

FUMBLES: Oakland-None. Beech-Thieman, Caden 1-0; TEAM 1-1; Sheely, Trent 1-0.



#### Defensive Statistics (Final) TSSAA Blue Cross Bowl Oakland vs Beech (Dec. 3, 2022 at Chattanooga, Tenn.)



# Oakland	Solo	Ast	Total	Sacks-Yds	TFL-Yds	FF	FR-Yds	Int-Yds	BrUp	Blks	QBH
23 Franklin, J.	7	3	8.5	_	-	-	-	-	-	-	-
33 Hepborn, Nathan	2	6	5.0	-	2.0-2	1	-	-	-	-	-
74 Hewitt, Duce	2	4	4.0	0.5-4	0.5-4	-	-	-	-	-	-
26 Smith, Korey	2	3	3.5	-	0.5-1	-	-	-	-	-	1
21 Oldham, Dreveon	2	3	3.5	-	-	-	-	-	-	-	-
96 Rodgers, M.	1	5	3.5	-	0.5-1	-	-	-	-	-	-
20 Burrell, Ethan	0	6	3.0	-	0.5-1	-	-	-	-	-	-
99 Owens, Ian	0	5	2.5	-	0.5-0	-	-	-	-	-	2
3 Bell, Mason	1	2	2.0	-	-	-	1-0	-	-	-	-
24 Lisenbee, Q.	1	2	2.0	-	-	-	-	-	-	-	-
9 Floyd, Cameron	1	1	1.5	-	-	-	-	-	-	-	-
7 Haynesworth, A.	1	1	1.5	-	-	-	-	-	-	-	-
5 Taylor, Eric	0	3	1.5	0.5-4	0.5-4	-	-	-	-	-	1
13 Johnson, Tre	1	0	1.0	-	1.0-3	-	-	-	-	-	-
44 Buntyn, J.	1	0	1.0	-	-	-	-	-	-	-	-
19 Ramsey, Gus	0	2	1.0	-	-	-	-	-	-	-	-
6 Lovinski, Max	0	1	0.5	-	-	-	-	-	-	-	-
16 Ellison, Caleb	0	1	0.5	-	-	-	-	-	-	-	-
50 Norfolk, Q.	0	1	0.5	-	-	-	-	-	-	-	-
14 Gaiter, Bryson	0	1	0.5	-	-	-	-	-	-	-	-
Totals	22	50	47.0	1.0-8	6.0-16	1	1-0	0-0	0	0	4
# Beech	Solo	Ast		Sacks-Yds	TFL-Yds	FF	FR-Yds	Int-Yds	BrUp	Blks	QBH
37 Watson, Noah	4	3	5.5	-	-	-	-	-	-	-	-
1 Thieman, Caden	4	2	5.0	-	-	-	-	-	-	-	-
7 Courtney, Jp	2	4	4.0	-	-	-	-	-	-	-	-
0 Nix, Tyler	3	1	3.5	-	-	-	-	-	-	-	-
13 Hanks, Bronco	2	3	3.5	-	-	-	-	-	-	-	-
64 Lunsford, Andre	2	0	2.0	-	-	-	-	-	-	-	-
2 Lee, Jordan	1	2	2.0	-	-	-	-	-	-	-	-
26 Johnson, Darius	1	2	2.0	-	-	-	-	-	-	-	-
70 Sorenson, M.	1	1	1.5	-	-	-	-	-	-	-	-
70 Sorenson, M. 54 Nelson, Camron	1 1	1 1	1.5	-	-	-	-	-	-	-	-
54 Nelson, Camron 28 Chalfont, Rylan	1 0		1.5 1.5			-			-	- -	-
54 Nelson, Camron 28 Chalfont, Rylan 14 Stanberry, R.	1 0 1	1	1.5 1.5 1.0	-		-	-	-	-	-	
54 Nelson, Camron 28 Chalfont, Rylan 14 Stanberry, R. 44 Layhew, Luke	1 0 1 1	1 3 0 0	1.5 1.5 1.0 1.0	-		-	-	-	-	-	-
<ul> <li>54 Nelson, Camron</li> <li>28 Chalfont, Rylan</li> <li>14 Stanberry, R.</li> <li>44 Layhew, Luke</li> <li>5 Harris, Kajuan</li> </ul>	1 0 1	1 3 0	1.5 1.5 1.0 1.0 1.0	- -		-	-	- -	- - 1	-	
<ul> <li>54 Nelson, Camron</li> <li>28 Chalfont, Rylan</li> <li>14 Stanberry, R.</li> <li>44 Layhew, Luke</li> <li>5 Harris, Kajuan</li> <li>74 Overstreet, B.</li> </ul>	1 0 1 1 0 0	1 3 0 0 2 1	1.5 1.5 1.0 1.0 1.0 0.5	- -		-	-	- -	- - 1	-	
<ul> <li>54 Nelson, Camron</li> <li>28 Chalfont, Rylan</li> <li>14 Stanberry, R.</li> <li>44 Layhew, Luke</li> <li>5 Harris, Kajuan</li> </ul>	1 0 1 1 0	1 3 0 0 2	1.5 1.5 1.0 1.0 1.0	- - - -	- - - - - - - - - - - - - - - 0.0-0	-	-	- -	- - 1		- - - - - - - - - -



4th down conversions

0-1

1-1

#### Drive Chart (By Team) (Final) TSSAA Blue Cross Bowl Oakland vs Beech (Dec. 3, 2022 at Chattanooga, Tenn.)



Drive Started							Drive Ended				Consumed		
Team	Qtr	Spot	Time	Obt	ained	Spot	Time	F	low lost		PI -	Yds	TOP
OAKLAN	1st	B40	12:00	) Kic	koff	B00	07:53	*	TOUCHDO\	ΝN	8 -	40	4:07.
OAKLAN		B40	05:02	Pur	nt	B31	04:00	[	Downs		4 -	9	1:02
OAKLAN		009	00:53	8 Pur	nt	B00	04:51	*	TOUCHDO\	ΝN	16 -	91	8:02.
OAKLAN	2nd	022	00:20	) Kic	koff	050	00:00	E	End of half		3 -	28	0:20
OAKLAN	3rd	004	09:00	Dov	wns	B00	07:27	*	TOUCHDO\	ΝN	4 -	96	1:33.
OAKLAN		B17	05:46	Dov	wns	B00	04:30	*	TOUCHDO\	ΝN	3 -	17	1:16.
OAKLAN		B05	03:45	Fur	nble	B00	03:00	*	TOUCHDO\	ΝN	2 -	5	0:45.
OAKLAN		043	00:33	B Pur	nt	B00	00:21	*	TOUCHDO\	ΝN	1 -	57	0:12
OAKLAN	4th	007	01:15	Do	wns	006	00:00	E	End of half		3 -	(1)	1:15
		•				•							
				1st	2nd	3rc	4 4	th	1st	2nd	b		
Oakl	and			Qtr	Qtr	Qtr	- C	2tr	Half	Hal	f	Total	
Time	of pos	sessio	n	06:02	07:37	03:4	6 01	:15	13:39	05:0	)1 <sup>·</sup>	18:40	
3rd d	own c	onvers	ions	0-2	2-3	0-C	) ()	)-1	2-5	0-1	l	2-6	
Avera	age fie	ld posi	tion	O43	022	B44	1 O	07	037	040	6	042	

			Drive	Started		Dri∖	ve Ended	Consum	Consumed		
Team	Qtr	Spot	Time	Obtained	Spot	Time	How lost	PI - Yds	TOP		
BEECH	1st	B20	07:53	Kickoff	B12	05:02	Punt	4 - (8)	2:51		
BEECH		B31	04:00	Downs	B46	00:53	Punt	6 - 15	3:07		
BEECH	2nd	B23	04:39	Kickoff	000	00:28	*TOUCHDOWN	11 - 77	4:11.		
BEECH	3rd	B21	11:53	Kickoff	004	09:00	Downs	8 - 75	2:53.		
BEECH		B20	07:19	Kickoff	B17	05:46	Downs	4 - (3)	1:33		
BEECH		B20	04:30	Kickoff	B05	03:45	Fumble	2 - (15)	0:45		
BEECH		B15	02:52	Kickoff	B33	00:33	Punt	6 - 18	2:19		
BEECH		B20	00:21	Kickoff	007	01:15	Downs	14 - 73	11:0.		

0-0

0-0

1-2

0-0

1-2

	1st	2nd	3rd	4th	1st	2nd	
Beech	Qtr	Qtr	Qtr	Qtr	Half	Half	Total
Time of possession	05:58	04:23	08:14	10:45	10:21	18:59	29:20
3rd down conversions	1-3	1-2	2-5	1-3	2-5	3-8	5-13
Average field position	B25	B23	B19	-	B24	B19	B21
4th down conversions	0-0	1-1	0-2	1-2	1-1	1-4	2-5



### Drive Chart (By Quarter) (Final) TSSAA Blue Cross Bowl Oakland vs Beech (Dec. 3, 2022 at Chattanooga, Tenn.)



			Drive S	tarted		Driv	e Ended	Consum	ned
Team	Qtr	Spot	Time	Obtained	Spot	Time	How lost	PI - Yds	TOP
OAKLAN	1st	B40	12:00	Kickoff	B00	07:53	*TOUCHDOWN	8 - 40	4:07.
BEECH		B20	07:53	Kickoff	B12	05:02	Punt	4 - (8)	2:51
OAKLAN		B40	05:02	Punt	B31	04:00	Downs	4 - 9	1:02
BEECH		B31	04:00	Downs	B46	00:53	Punt	6 - 15	3:07
OAKLAN		009	00:53	Punt	B00	04:51	*TOUCHDOWN	16 - 91	8:02.
BEECH	2nd	B23	04:39	Kickoff	000	00:28	*TOUCHDOWN	11 - 77	4:11.
OAKLAN		022	00:20	Kickoff	O50	00:00	End of half	3 - 28	0:20
BEECH	3rd	B21	11:53	Kickoff	O04	09:00	Downs	8 - 75	2:53.
OAKLAN		004	09:00	Downs	B00	07:27	*TOUCHDOWN	4 - 96	1:33.
BEECH		B20	07:19	Kickoff	B17	05:46	Downs	4 - (3)	1:33
OAKLAN		B17	05:46	Downs	B00	04:30	*TOUCHDOWN	3 - 17	1:16.
BEECH		B20	04:30	Kickoff	B05	03:45	Fumble	2 - (15)	0:45
OAKLAN		B05	03:45	Fumble	B00	03:00	*TOUCHDOWN	2 - 5	0:45.
BEECH		B15	02:52	Kickoff	B33	00:33	Punt	6 - 18	2:19
OAKLAN		O43	00:33	Punt	B00	00:21	*TOUCHDOWN	1 - 57	0:12
BEECH		B20	00:21	Kickoff	007	01:15	Downs	14 - 73	11:0.
OAKLAN	4th	007	01:15	Downs	006	00:00	End of half	3 - (1)	1:15



Play-by-Play Summary (1st quarter) Oakland vs Beech (Dec. 3, 2022 at Chattanooga, Tenn.)



Captair	ns: Beech. Nix	, Courtney, Hanks, Overstreet							
,		Taylor, Floyd, Hewitt, Bowman							
Oaklan	d wins toss &	will receive: Beech to defend west goal							
1-10	Oakland 40	BEECH ball on BEECH40.							
		Krall, Nicholas kickoff 29 yards to the OAKLAND31, Taylor, Eric return 29 yards to the							
		BEECH40 (Thieman, Caden).							
	Beech 40	Bell, Mason rush for 9 yards to the BEECH31 (Watson, Noah).							
2-1	Beech 31	Taylor, Eric rush for 7 yards to the BEECH24, 1ST DOWN OAKLAND (Watson, Noah; Chalfont,	R1						
	Rylan).								
	Beech 24	Taylor, Eric rush for 5 yards to the BEECH19 (Nix, Tyler).							
2-5	Beech 19	Taylor, Eric rush for 6 yards to the BEECH13, 1ST DOWN OAKLAND (Nix, Tyler; Nelson,	R2						
	<b>D</b>	Camron).							
	Beech 13	Taylor, Eric rush for 2 yards to the BEECH11 (Overstreet, B.; Hanks, Bronco).							
2-8	Beech 11	Hewitt, Kade pass complete to Hill, Tamari for 1 yard to the BEECH10, out-of-bounds							
27	Deceb 10	(Courtney, Jp).							
3-7	Beech 10	Hewitt, Kade rush for 4 yards to the BEECH6 (Courtney, Jp).	Х3						
4-3	Beech 06 Beech 03	PENALTY BEECH encroachment 3 yards to the BEECH3, 1ST DOWN OAKLAND. Bell, Mason rush for 3 yards to the BEECH0, TOUCHDOWN, clock 07:53.	Χ3						
	Beech 03	Taylor, Jacob kick attempt good.							
1-0	Deech 03	Oakland 7, Beech 0							
		8 plays, 40 yards, 4:07							
		Taylor, Jacob kickoff 60 yards to the BEECHO, touchback.							
BEECH	drive start a								
	1-10 Beech 2		R1						
	1-10 Beech 3								
	2-10 Beech 3	Thieman, Caden rush for loss of 1 yard to the BEECH32, fumble forced by Hepborn, Nathan,							
		fumble by Thieman, Caden recovered by BEECH Law, Justyce at BEECH10.							
	3-33 Beech 1								
	3-38 Beech (								
	4-31 Beech 1	5,11 5							
		4 plays, minus 8 yards, 2:51							
	ND drive sta								
	Beech 40	Puckett, C.J. rush for 2 yards to the BEECH38 (Nelson, Camron).							
2-8		Hewitt, Kade pass incomplete to Hill, Tamari (Stanberry, R.).							
3-8		Hewitt, Kade rush for no gain to the BEECH38 (Hanks, Bronco).							
4-8	Beech 38	Hewitt, Kade pass complete to Bullard, Marcus for 7 yards to the BEECH31 (Thieman,							
		Caden; Lee, Jordan).							
DEECU	drive start	<i>4 plays, 9 yards, 1:02</i>							
	drive start a 1-10 Beech 3								
	2-3 Beech 3								
	3-3 Beech 3		R2						
	1-10 Beech 4		N2						
	2-9 Beech 4								
	3-7 Beech 4								
	4-7 Beech 4								
		6 plays, 15 yards, 3:07							
OAKLA	ND drive sta								
		Hewitt, Kade rush for 5 yards to the OAKLAND14 (Thieman, Caden).							
2-5	Oakland 14	Hewitt, Kade rush for 7 yards to the OAKLAND21, 1ST DOWN OAKLAND (Watson, Noah).	R4						
		END OF 1st QUARTER: Oakland 7, Beech 0							

		Time		1st D	owns	5	Conve	rsions			
Quarter Summary	Score	Poss	R	Р	Х	Т	3rd	4th	Rushing	Passing	Penalties
Oakland	7	06:02	3	0	1	4	0-2	0-1	11-50	2-3-0-8	0-0
Beech	0	05:58	2	0	0	2	1-3	0-0	8-12	0-2-0-0	2-8



#### Quickie Statistics (1st quarter) Oakland vs Beech (Dec. 3, 2022 at Chattanooga, Tenn.)



		OAKLAND	BEECH
	Score	7	0
	FIRST DOWNS	4	2
	RUSHES-YARDS (NET)	11-50	8-12
	PASSING YDS (NET)	8	0
	Passes Att-Comp-Int	3-2-0	2-0-0
	TOTAL OFFENSE PLAYS-YAR	DS 14-58	10-12
	Fumble Returns-Yards	0-0	0-0
	Punt Returns-Yards	0-0	0-0
	Kickoff Returns-Yards	1-29	0-0
	Interception Returns-Yards	0-0	0-0
	Punts (Number-Avg)	0-0.0	2-36.5
	Fumbles-Lost	0-0	1-0
	Penalties-Yards	0-0	2-8
	Possession Time	06:02	05:58
	Third-Down Conversions	0 of 2	1 of 3
	Fourth-Down Conversions	0 of 1	0 of 0
Oakland		Beech	
Rushing	No. Gain Loss Net TD Lg Avg	Rushing	No. Gain Loss Net TD Lg Avg
Taylor, Eric	4 20 0 20 0 7 5.0	Johnson, Darius	3 25 0 25 0 13 8.3
Hewitt, Kade	4 16 0 16 0 7 4.0	Courtney, Jp	3 10 0 10 0 7 3.3
Bell, Mason	2 12 0 12 1 9 6.0	Thieman, Caden	2 0 23 -23 0 0-11.5
Puckett, C.J.	1 2 0 2 0 2 2.0		
Passing	C-A-I Yds TD Long Sack	Passing	C-A-I Yds TD Long Sack
Hewitt, Kade	2-3-0 8 0 7 0	Law, Justyce	0-2-0 0 0 0 0
		Lan, daoijoo	
Receiving	No. Yards TD Long	Receiving	No. Yards TD Long
Bullard, Marcus	1 7 0 7		
Hill, Tamari	1 1 0 1		
Punting	No. Yds Avg Long In20 TB	Punting	No. Yds Avg Long In20 TB
		Courtney, Jp	2 73 36.5 45 1 0
Punt Returns	No. Yards TD Long	Punt Returns	No. Yards TD Long
	No. Taras TD Long		No. Taras indicating
Kick Returns	<u>No. Yards TD Long</u>	Kick Returns	No. Yards TD Long
Taylor, Eric	1 29 0 29		
<b>J</b>			
Tackles	UA-A Total Sacks TFL	Tackles	UA-A Total Sacks TFL
Franklin, J.	3-0 3.0 0.0 0.0	Thieman, Caden	2-1 2.5 0.0 0.0
Hepborn, Nathan	1-3 2.5 0.0 1.0	Watson, Noah	2-1 2.5 0.0 0.0
Bell, Mason	1-0 1.0 0.0 0.0	Courtney, Jp	2-0 2.0 0.0 0.0
Burrell, Ethan	0-2 1.0 0.0 0.0	Hanks, Bronco	1-1 1.5 0.0 0.0
Qtr Time	Scoring Play		\/_H
1st 07:53	OAKLAND - Bell, Mason 3 yd run (Taylo	r Jacob kick) 8-40	<u>4.07</u> <u>7 - 0</u>
131 07.00			



## Play-by-Play Summary (2nd quarter) Oakland vs Beech (Dec. 3, 2022 at Chattanooga, Tenn.)



1-10 Oakland 21 Start of 2nd guarter, clock 12:00.	
1-10 Oakland 21 Start of 2nd quarter, clock 12.00. 1-10 Oakland 21 Taylor, Eric rush for 8 yards to the OAKLAND29 (Thieman, Caden).	
2-2 Oakland 29 Taylor, Eric rush for 8 yards to the OAKLAND37, 1ST DOWN OAKLAND (Thieman, Caden).	R5
1-10 Oakland 37 Bell, Mason rush for 7 yards to the OAKLAND44 (Watson, Noah; Courtney, Jp).	
2-3 Oakland 44 Hewitt, Kade rush for 2 yards to the OAKLAND46 (Lunsford, Andre).	D (
3-1 Oakland 46 Taylor, Eric rush for 4 yards to the 50 yardline, 1ST DOWN OAKLAND (Watson, Noah). 1-10 Oakland 50 Hewitt, Kade rush for 3 yards to the BEECH47 (Sorenson, M.).	R6
2-7 Beech 47 Taylor, Eric rush for 6 yards to the BEECH47 (Solenson, M.).	
3-1 Beech 41 Taylor, Eric rush for no gain to the BEECH41.	
4-1 Beech 41 Timeout Oakland, clock 07:37.	
4-1 Beech 41 Taylor, Eric rush for 6 yards to the BEECH35, 1ST DOWN OAKLAND (Lee, Jordan).	R7
1-10 Beech 35 Taylor, Eric rush for 7 yards to the BEECH28 (Johnson, Darius).	DO
2-3 Beech 28 Taylor, Eric rush for 4 yards to the BEECH24, 1ST DOWN OAKLAND, out-of-bounds (Nix, Tyler).	R8
1-10 Beech 24 Taylor, Eric rush for 9 yards to the BEECH15 (Nix, Tyler).	
2-1 Beech 15 Hewitt, Kade rush for 4 yards to the BEECH11, 1ST DOWN OAKLAND (Watson, Noah; Courtney,	R9
.(qL	
1-10 Beech 11 Taylor, Eric rush for 11 yards to the BEECH0, 1ST DOWN OAKLAND, TOUCHDOWN, clock 04:51.	R10
1-G Beech 03 Taylor, Jacob kick attempt good. Oakland 14, Beech 0	
16 plays, 91 yards, 8:14	
Taylor, Jacob kickoff 58 yards to the BEECH2, Stanberry, R. return 21 yards to the	
BEECH23 (Buntyn, J.).	
BEECH drive start at 04:39.	
1-10 Beech 23 Johnson, Darius rush for 8 yards to the BEECH31 (Smith, Korey). 2-2 Beech 31 Johnson, Darius rush for 17 yards to the BEECH48, 1ST DOWN BEECH (Lisenbee, Q.).	20
<ul> <li>2-2 Beech 31 Johnson, Darius rush for 17 yards to the BEECH48, 1ST DOWN BEECH (Lisenbee, Q.).</li> <li>1-10 Beech 48 Johnson, Darius rush for 8 yards to the OAKLAND44 (Franklin, J.; Bell, Mason).</li> </ul>	R3
2-2 Oakland 44 Johnson, Darius rush for 1 yard to the OAKLAND43 (Burrell, Ethan; Franklin, J.).	
3-1 Oakland 43 Courtney, Jp rush for 3 yards to the OAKLAND40, 1ST DOWN BEECH (Hewitt, Duce; Hepborn,	R4
Nathan).	
1-10 Oakland 40 Law, Justyce pass incomplete to Nix, Tyler, PENALTY OAKLAND holding 10 yards to the	X5
OAKLAND30, 1ST DOWN BEECH, NO PLAY. 1-10 Oakland 30 Courtney, Jp rush for no gain to the OAKLAND30 (Owens, Ian; Floyd, Cameron).	
2-10 Oakland 30 Johnson, Darius rush for 1 yard to the OAKLAND29 (Rodgers, M.; Oldham, Dreveon).	
3-9 Oakland 29 TEAM rush for loss of 2 yards to the OAKLAND31 (Smith, Korey; Rodgers, M.).	
4-11 Oakland 31 Timeout Beech, clock 00:50.	
4-11 Oakland 31 Law, Justyce pass complete to Nix, Tyler for 20 yards to the OAKLAND11, 1ST DOWN BEECH,	P6
out-of-bounds. <i>Sideline warning, Beech</i>	
1-10 Oakland 11 Courtney, Jp rush for 2 yards to the OAKLAND9 (Hewitt, Duce).	
2-8 Oakland 09 Timeout Beech, clock 00:35.	
2-8 Oakland 09 Courtney, Jp pass complete to Sheely, Trent for 9 yards to the OAKLANDO, 1ST DOWN BEECH,	P7
TOUCHDOWN, clock 00:28.	
1-G Oakland 03 Krall, Nicholas kick attempt failed. Oakland 14, Beech 6	
11 plays, 77 yards, 4:19	
Krall, Nicholas kickoff 53 yards to the OAKLAND7, Hill, Tamari return 15 yards to the	
OAKLAND22 (Layhew, Luke).	
OAKLAND drive start at 00:20.	
1-10 Oakland 22 Hewitt, Kade pass incomplete to Jackson, Quincy. 2-10 Oakland 22 James, Khalil rush for 8 yards to the OAKLAND30 (Johnson, Darius; Harris, Kajuan).	
3-2 Oakland 30 Puckett, C.J. rush for 20 yards to the 50 yardline, 1ST DOWN OAKLAND (Harris,	R11
Kajuan; Johnson, Darius).	
End of half, clock 00:00.	
<i>3 plays, 28 yards, 0:20</i>	
END OF 2nd QUARTER: Oakland 14, Beech 6	
Time 1st Downs Conversions	
Quarter Summary Score Poss R P X T 3rd 4th Rushing Passing Penalties	
Oakland 7 07:41 7 0 0 7 2-3 1-1 16-107 0-1-0-0 1-10	
Beech 6 04:19 2 2 1 5 1-2 1-1 9-38 2-2-0-29 0-0	



#### Quickie Statistics (Halftime) Oakland vs Beech (Dec. 3, 2022 at Chattanooga, Tenn.)



		OAKLAND	BEECH	
	Score	14	6	
	FIRST DOWNS	11	7	
	RUSHES-YARDS (NET)	27-157	17-50	
	PASSING YDS (NET)	8	29	
	Passes Att-Comp-Int	4-2-0	4-2-0	
	TOTAL OFFENSE PLAYS-YAR		21-79	
	Fumble Returns-Yards	0-0	0-0	
	Punt Returns-Yards	0-0	0-0	
	Kickoff Returns-Yards	2-44	1-21	
	Interception Returns-Yards	0-0	0-0	
	Punts (Number-Avg)	0-0.0	2-36.5	
	Fumbles-Lost	0-0	1-0	
	Penalties-Yards	1-10	2-8	
	Possession Time	13:43	10:17	
	Third-Down Conversions	2 of 5	2 of 5	
	Fourth-Down Conversions	1 of 2	1 of 1	
Oakland		Beech		
Rushing	No. Gain Loss Net TD Lg Avg	Rushing	No. Gain Loss No	et TD Lg Avg
Taylor, Eric	14 83 0 83 1 11 5.9	Johnson, Darius		50 0 17 7.5
Hewitt, Kade	7 25 0 25 0 7 3.6	Courtney, Jp		15 0 7 2.5
Puckett, C.J.	2 22 0 22 0 20 11.0	TEAM		-2 0 0 -2.0
Bell, Mason	3 19 0 19 1 9 6.3	Thieman, Caden	2 0 23 -2	23 0 0-11.5
Passing	CAL Vds TD Long Sack	Passing	C-A-I Yds	TD Long Sack
Hewitt, Kade	<u>C-A-I Yds TD Long Sack</u> 2-4-0 8 0 7 0	Law, Justyce	1-3-0 20	0 20 0
newitt, Rade	2+0 00 7 0	Courtney, Jp	1-1-0 9	1 9 0
		oour they, sp	110 /	1 , 0
Receiving	No. Yards TD Long	Receiving	No. Yards TD	Long
Bullard, Marcus	1 7 0 7	Nix, Tyler	1 20 0	20
Hill, Tamari	1 1 0 1	Sheely, Trent	1 9 1	9
Punting	No. Yds Avg Long In20 TB	Punting	No. Yds Avg	Long In20 TB
Funning	NO. TUS AVY LONG THEO TO	Courtney, Jp	2 73 36.5	<u>Long In20 TB</u> 45 1 0
		courtiley, sp	2 75 50.5	40 1 0
Punt Returns	No. Yards TD Long	Punt Returns	No. Yards TD	Long
Kick Returns	No. Yards TD Long	Kick Returns	No. Yards TD	Long
Taylor, Eric	1 29 0 29	Stanberry, R.	1 21 0	21
Hill, Tamari	1 15 0 15			
Tackles	UA-A Total Sacks TFL	Tackles		icks TFL
Franklin, J.	3-2 4.0 0.0 0.0	Watson, Noah	4-3 5.5	0.0 0.0
Hepborn, Nathan	1-4 3.0 0.0 1.0	Thieman, Caden	4-1 4.5	0.0 0.0
Smith, Korey	1-1 1.5 0.0 0.5	Nix, Tyler	3-1 3.5	0.0 0.0
Bell, Mason	1-1 1.5 0.0 0.0	Courtney, Jp	2-2 3.0	0.0 0.0
Otr Time	Scoring Play			νц
<u>Qtr Time</u> 1st 07:53	Scoring Play OAKLAND - Bell, Mason 3 yd run (Taylo	r Jacob kick) 8-40	4.07	<u> </u>
2nd 04:51	OAKLAND - Taylor, Eric 11 yd run (Tayl			14 - 0
00:28	BEECH - Sheely, Trent 9 yd pass from Courtney, Jp (K			14 - 6



Play-by-Play Summary (3rd quarter) Oakland vs Beech (Dec. 3, 2022 at Chattanooga, Tenn.)



Start of 3rd quarter, clock 12:00.	
1-10 Oakland 50 OAKLAND ball on OAKLAND40. Taylor, Jacob kickoff 59 yards to the BEECH1, Stanberry, R. return 20 yards to the	
BEECH21 (Ramsey, Gus; Ellison, Caleb).	
BEECH drive start at 11:53.	NO
1-10 Beech 21 Johnson, Darius rush for 12 yards to the BEECH33, 1ST DOWN BEECH (Smith, Korey), PENALTY OAKLAND personal foul 15 yards to the BEECH48, 1ST DOWN BEECH.	Х9
1-10 Beech 48 1st and 10. 1-10 Beech 48 Johnson, Darius rush for no gain to the BEECH48 (Hepborn, Nathan; Owens, Ian).	
2-10 Beech 48 Johnson, Darius rush for 2 yards to the 50 yardline (Franklin, J.).	
3-8 Beech 50 Courtney, Jp rush for 24 yards to the OAKLAND26, 1ST DOWN BEECH, out-of-bounds, PENALTY OAKLAND personal foul 13 yards to the OAKLAND13, 1ST DOWN BEECH.	X11
1-10 Oakland 13 1st and 10.	
<ul> <li>1-10 Oakland 13 Courtney, Jp pass incomplete to Hanks, Bronco.</li> <li>2-10 Oakland 13 Johnson, Darius rush for 6 yards to the OAKLAND7, out-of-bounds (Franklin, J.; Smith, Kanada)</li> </ul>	
Korey). 3-4 Oakland 07 Johnson, Darius rush for 1 yard to the OAKLAND6 (Hewitt, Duce).	
4-3 Oakland 06 Timeout Beech, clock 09:08.	
4-3 Oakland 06 Courtney, Jp rush for 2 yards to the OAKLAND4 (Smith, Korey; Norfolk, Q.). 8 plays, 75 yards, 2:53	
OAKLAND drive start at 09:00.	D10
1-10 Oakland 04 Taylor, Eric rush for 83 yards to the BEECH13, 1ST DOWN OAKLAND (Stanberry, R.). 1-10 Beech 13 Hewitt, Kade rush for 8 yards to the BEECH5 (Lunsford, Andre).	R12
2-2 Beech 05 Bell, Mason rush for 4 yards to the BEECH1, 1ST DOWN OAKLAND (Courtney, Jp;Lee, Jordan).	R13
<ul> <li>1-G Beech 01 Taylor, Eric rush for 1 yard to the BEECH0, TOUCHDOWN, clock 07:27.</li> <li>1-G Beech 03 Taylor, Jacob kick attempt good.</li> </ul>	
Oakland 21, Beech 6	
<i>4 plays, 96 yards, 1:41</i>	
Taylor, Jacob kickoff 58 yards to the BEECH2, Stanberry, R. return 18 yards to the BEECH20 (Haynesworth, A.).	
BEECH drive start at 07:19.	
1-10 Beech 20 Thieman, Caden rush for loss of 1 yard to the BEECH19 (Hepborn, Nathan).	
<ul> <li>2-11 Beech 19 Law, Justyce pass incomplete to Brown, Cooper, QB hurry by Owens, Ian.</li> <li>3-11 Beech 19 Courtney, Jp rush for 1 yard to the BEECH20 (Floyd, Cameron).</li> </ul>	
4-10 Beech 20 TEAM rush for loss of 3 yards to the BEECH17 (Johnson, Tre).	
<i>4 plays, minus 3 yards, 1:33</i> OAKLAND drive start at 05:46.	
1-10 Beech 17 James, Khalil rush for 6 yards to the BEECH11 (Sorenson, M.; Chalfont, Rylan).	
2-4 Beech 11 James, Khalil rush for 7 yards to the BEECH4, 1ST DOWN OAKLAND (Thieman, Caden; Chalfont,	R14
Rylan). 1-G Beech 04 Taylor, Eric rush for 4 yards to the BEECH0, TOUCHDOWN, clock 04:30.	
1-G Beech 03 Taylor, Jacob kick attempt good.	
Oakland 28, Beech 6	
<i>3 plays, 17 yards, 1:16</i> Taylor, Jacob kickoff 60 yards to the BEECH0, touchback.	
BEECH drive start at 04:30.	
<ul> <li>1-10 Beech 20 Johnson, Darius rush for 3 yards to the BEECH23 (Rodgers, M.; Oldham, Dreveon).</li> <li>2-7 Beech 23 TEAM rush for loss of 6 yards to the BEECH17, fumble by TEAM recovered by OAKLAND Bell,</li> </ul>	
Mason at BEECH5. <i>2 plays, minus 15 yards, 0:45</i>	
OAKLAND drive start at 03:45.	
1-G Beech 05 James, Khalil rush for 1 yard to the BEECH4 (Hanks, Bronco; Courtney, Jp).	
2-G Beech 04 Taylor, Eric rush for 4 yards to the BEECH0, TOUCHDOWN, clock 03:00. 1-G Beech 03 Taylor, Jacob kick attempt good.	
Oakland 35, Beech 6	
2 plays, 5 yards, 0:53	
Taylor, Jacob kickoff 59 yards to the BEECH1, Johnson, Darius return 14 yards to the BEECH15 (Ramsey, Gus; Haynesworth, A.).	
BEECH drive start at 02:52.	
<ul> <li>1-10 Beech 15 Johnson, Darius rush for 3 yards to the BEECH18 (Oldham, Dreveon; Owens, Ian).</li> <li>2-7 Beech 18 Law, Justyce rush for 6 yards to the BEECH24.</li> </ul>	
3-1 Beech 24 Johnson, Darius rush for 6 yards to the BEECH30, 1ST DOWN BEECH (Burrell, Ethan; Owens,	R12
Ian). 1-10 Beech 30 Law, Justyce pass incomplete to Hanks, Bronco.	
<ul><li>1-10 Beech 30 Law, Justyce pass incomplete to Hanks, Bronco.</li><li>2-10 Beech 30 Law, Justyce rush for 3 yards to the BEECH33 (Oldham, Dreveon).</li></ul>	
3-7 Beech 33 Law, Justyce pass incomplete to Thieman, Caden, QB hurry by Taylor, Eric.	
4-7 Beech 33 Courtney, Jp punt 24 yards to the OAKLAND43, out-of-bounds.	
<i>6 plays, 18 yards, 2:19</i> OAKLAND drive start at 00:33	



#### Play-by-Play Summary (3rd quarter) Oakland vs Beech (Dec. 3, 2022 at Chattanooga, Tenn.)



P15

# 1-10 Oakland 43 Hewitt, Kade pass complete to Jackson, Quincy for 57 yards to the BEECHO, 1ST DOWN OAKLAND, TOUCHDOWN, clock 00:21. 1-G Beech 03 Taylor, Jacob kick attempt good.

I-G Deech US	Taylor, Jacob Kick attempt good.							
	Oakland 42, Beech 6							
	1 play, 57 yards, 0:12							
	Taylor, Jacob kickoff 60 yards to the BEECHO, touchback.							
BEECH drive start	t at 00:21.							
	END OF 3rd QUARTER: Oakland 42, Beech 6							
	Time 1st Downs Conversions							

		Time		ISCO	owns	5	Conve	rsions			
Quarter Summary	Score	Poss	R	Р	Х	Т	3rd	4th	Rushing	Passing	Penalties
Oakland Beech			-	1 0	-	4 5	0-0 2-5	0-0 0-2	9-118 16-47	1-1-0-57 0-4-0-0	2-28 0-0



#### Quickie Statistics (3rd quarter) Oakland vs Beech (Dec. 3, 2022 at Chattanooga, Tenn.)



	OAKLAND	BEECH								
Score	42	6								
FIRST DOWNS	15	12								
RUSHES-YARDS (NET)	36-275	33-97								
PASSING YDS (NET)	65	29								
Passes Att-Comp-Int	5-3-0	8-2-0								
TOTAL OFFENSE PLAYS-YAR	RDS 41-340	41-126								
Fumble Returns-Yards	0-0	0-0								
Punt Returns-Yards	0-0	0-0								
Kickoff Returns-Yards	2-44	4-73								
Interception Returns-Yards	0-0	0-0								
Punts (Number-Avg)	0-0.0	3-32.3								
Fumbles-Lost	0-0	2-1								
Penalties-Yards	3-38	2-8								
Possession Time	17:45	18:08								
Third-Down Conversions	2 of 5	4 of 10								
Fourth-Down Conversions	1 of 2	1 of 3								
Oakland	Beech									
Rushing No. Gain Loss Net TD Lg Avg	Rushing	No. Gain Loss Net	TD Lg Avg							
Taylor, Eric         18         175         0         175         4         83         9.7	Johnson, Darius	16 93 0 93	0 17 5.8							
Hewitt, Kade 8 33 0 33 0 8 4.1	Courtney, Jp	9 42 0 42	0 24 4.7							
Bell, Mason423023195.8Puckett, C.J.22202202011.0	Law, Justyce TEAM	2 9 0 9 3 0 23 -23	0 6 4.5 0 0 -7.7							
Puckett, C.J. 2 22 0 22 0 20 11.0		5 0 25 -25	0 0 -7.7							
Passing C-A-I Yds TD Long Sack	Passing	C-A-I Yds TD	Long Sack							
Hewitt, Kade 3-5-0 65 1 57 0	Law, Justyce	1-6-0 20 0	20 0							
	Courtney, Jp	1-2-0 9 1	9 0							
Receiving No. Yards TD Long	Receiving	No. Yards TD L	ong							
Jackson, Quincy 1 57 1 57	Nix, Tyler	1 20 0	20							
Bullard, Marcus 1 7 0 7	Sheely, Trent	1 9 1	9							
Hill, Tamari 1 1 0 1										
Punting No. Yds Avg Long In20 TB	Punting	No. Yds Avg Lor	ng In20 TB							
	Courtney, Jp		45 1 0							
Dunt Daturna No. Varda TD Lang	Dunt Daturna	No Varda TD I	000							
Punt Returns No. Yards TD Long	Punt Returns	No. Yards TD L	ong							
Kick Returns No. Yards TD Long	Kick Returns	No. Yards TD L	ong							
Hill, Tamari 1 15 0 15	Stanberry, R.	3 59 0	21							
Taylor, Eric 1 29 0 29	Johnson, Darius	1 14 0	14							
Tackles UA-A Total Sacks TFL	Tackles	UA-A Total Sacks	s TFL							
Franklin, J. 4-3 5.5 0.0 0.0	Watson, Noah	4-3 5.5 0.0								
Hepborn, Nathan 2-5 4.5 0.0 2.0	Thieman, Caden	4-2 5.0 0.0								
Smith, Korey 2-3 3.5 0.0 0.5	Courtney, Jp	2-4 4.0 0.0								
Hewitt, Duce 2-1 2.5 0.0 0.0	Nix, Tyler	3-1 3.5 0.0								
Otr Time Seering Diev										
<u>Otr Time Scoring Play</u> 1st 07:53 OAKLAND - Bell, Mason 3 yd run (Taylo	r Jacob kick) 8 10	4.07	<u> </u>							
	OAKLAND - Bell, Mason 3 yd run (Taylor, Jacob kick), 8-40 4:07 7 OAKLAND - Taylor, Eric 11 yd run (Taylor, Jacob kick), 16-91 8:14 14									
	BEECH - Sheely, Trent 9 yd pass from Courtney, Jp (Krall, Nicholas kick failed), 11-77 4:19 14 - 6									
3rd 07:27 OAKLAND - Taylor, Eric 1 yd run (Taylo			21 - 6							
04:30 OAKLAND - Taylor, Eric 4 yd run (Taylo	r, Jacob kick), 3-17	1:16	28 - 6							
03:00 OAKLAND - Taylor, Eric 4 yd run (Taylo			35 - 6							
OO: 21 OAKLAND - Jackson, Quincy 57 yd pass from Hewitt,	Kade (Taylor, Jacob kick), 1-	b/ 0:12	42 - 6							



Play-by-Play Summary (4th quarter) Oakland vs Beech (Dec. 3, 2022 at Chattanooga, Tenn.)



	1-10	Beech 20	Start of 4th quarter, clock 12:00.	
	1-10	Beech 20	Johnson, Darius rush for 6 yards to the BEECH26 (Rodgers, M.).	
	2-4	Beech 26	Johnson, Darius rush for 7 yards to the BEECH33, 1ST DOWN BEECH (Burrell, Ethan; Lisenbee,	R13
			Q.).	
	1-10	Beech 33	Johnson, Darius rush for 3 yards to the BEECH36 (Franklin, J.).	
	2-7	Beech 36	Law, Justyce pass complete to Thieman, Caden for 6 yards to the BEECH42, out-of-bounds	
			(Franklin, J.).	
	3-1	Beech 42	Johnson, Darius rush for 3 yards to the BEECH45, 1ST DOWN BEECH (Lisenbee, Q.; Rodgers,	R14
			M.).	
	1-10	Beech 45	Thieman, Caden rush for 1 yard to the BEECH46 (Taylor, Eric; Hepborn, Nathan).	
	2-9	Beech 46	Law, Justyce pass incomplete to Thieman, Caden, QB hurry by Owens, Ian.	
	3-9	Beech 46	Johnson, Darius rush for 6 yards to the OAKLAND48 (Franklin, J.).	
	4-3	Oakland 48	Timeout Beech, clock 06:19.	
	4-3	Oakland 48	Timeout Oakland, clock 06:19.	
	4-3	Oakland 48	PENALTY BEECH false start 5 yards to the BEECH47.	
	4-8	Beech 47	Law, Justyce pass complete to Brown, Cooper for 43 yards to the OAKLAND10, 1ST DOWN BEECH	P15
			(Bell, Mason; Gaiter, Bryson), PENALTY OAKLAND holding declined.	
	1-G	Oakland 10		
	2-G	Oakland 07	Johnson, Darius rush for 4 yards to the OAKLAND3 (Hewitt, Duce; Rodgers, M.).	
	3-G	Oakland 03	Law, Justyce sacked for loss of 8 yards to the OAKLAND11 (Taylor, Eric; Hewitt, Duce),	
			PENALTY OAKLAND face mask 5 yards to the OAKLAND6.	
	3-G	Oakland 06		
	3-G	Oakland 06	Sheely, Trent rush for no gain to the OAKLAND6, fumble by Sheely, Trent recovered by	
			BEECH Sheely, Trent at OAKLAND6, Sheely, Trent for loss of 1 yard to the OAKLAND7	
			(Burrell, Ethan; Owens, Ian).	
	4-G	Oakland 07	Law, Justyce rush for no gain to the OAKLAND7 (Oldham, Dreveon).	
			14 plays, 73 yards, 11:06	
		Irive start at		
			IALTY OAKLAND sideline interference 3 yards to the OAKLAND4.	
			nes, Khalil rush for 1 yard to the OAKLAND5 (Hanks, Bronco).	
			kett, C.J. rush for 3 yards to the OAKLAND8 (Hanks, Bronco; Rives, Mason).	
3-9			eout Oakland, clock 00:12.	
3-9	Oak		M rush for loss of 2 yards to the OAKLAND6.	
		End	l of game, clock 00:00	

End of game, clock 00:00.

3 plays, minus 1 yard, 1:15												
	FINAL SCORE: Oakland 42, Beech 6											
		Time		1st D	owns	5	Conve	rsions				
Quarter Summary	Score	Poss	R	Р	Х	Т	3rd	4th	Rushing	Passing	Penalties	
Oakland	0	01:15	0	0	0	0	0-1	0-0	3-2	0-0-0-0	2-8	
Beech	0	10:45	2	1	0	3	1-3	1-2	11-24	2-3-0-49	1-5	



#### Quickie Statistics (4th quarter) Oakland vs Beech (Dec. 3, 2022 at Chattanooga, Tenn.)



42 - 6

		OAKLAND	BEECH							
	Score	42	6							
	FIRST DOWNS	15	15							
	RUSHES-YARDS (NET)	39-277	44-121							
	PASSING YDS (NET)	65	78							
	Passes Att-Comp-Int	5-3-0	11-4-0							
	TOTAL OFFENSE PLAYS-YAR		55-199							
	Fumble Returns-Yards	0-0	0-0							
	Punt Returns-Yards	0-0	0-0							
	Kickoff Returns-Yards	2-44	4-73							
	Interception Returns-Yards	0-0	0-0							
	Punts (Number-Avg)	0-0.0	3-32.3							
	Fumbles-Lost	0-0	3-1							
	Penalties-Yards	5-46	3-13							
	Possession Time	19:00	28:53							
	Third-Down Conversions	2 of 6	5 of 13							
	Fourth-Down Conversions	1 of 2	2 of 5							
Oakland		Beech								
Rushing	No. Gain Loss Net TD Lg Avg	Rushing	No. Gain Loss Net	D Lg Avg						
Taylor, Eric	18 175 0 175 4 83 9.7	Johnson, Darius	22 122 0 122	0 17 5.5						
Hewitt, Kade	8 33 0 33 0 8 4.1	Courtney, Jp	10 45 0 45	0 24 4.5						
Puckett, C.J.	3 25 0 25 0 20 8.3	Law, Justyce	4 9 8 1	0 6 0.2						
Bell, Mason	4 23 0 23 1 9 5.8	Sheely, Trent	1 -1 0 -1	0 0 -1.0						
Dassing	CAL Vds TD Long Sack	Passing	C-A-I Yds TD	Long Sack						
<u>Passing</u> Hewitt, Kade	<u>C-A-I Yds TD Long Sack</u> 3-5-0 65 1 57 0	Law, Justyce	<u>C-A-I Yds TD</u> 3-9-0 69 0	43 1						
newitt, Kade		Courtney, Jp	1-2-0 9 1	9 0						
Receiving	No. Yards TD Long	Receiving	No. Yards TD Lo	ong						
Jackson, Quincy	1 57 1 57	Brown, Cooper	1 43 0	43						
Bullard, Marcus	1 7 0 7	Nix, Tyler	1 20 0	20						
Hill, Tamari	1 1 0 1	Sheely, Trent	1 9 1	9						
		Thieman, Caden	1 6 0	6						
Punting	No. Yds Avg Long In20 TB	Punting	No. Yds Avg Lon	g In20 TB						
<u>r unting</u>	NO. TUS AVY LONG THEO TO	Courtney, Jp	<u>3 97 32.3 4</u>							
			0 // 02/0 /							
Punt Returns	No. Yards TD Long	Punt Returns	No. Yards TD Lo	ong						
Kick Returns	No. Yards TD Long	Kick Returns	No. Yards TD Lo	ng						
Hill, Tamari	1 15 0 15	Stanberry, R.	3 59 0	21						
Taylor, Eric	1 29 0 29	Johnson, Darius	1 14 0	14						
Tackles	UA-A Total Sacks TFL	Tackles	UA-A Total Sacks	TFL						
Franklin, J.	7-3 8.5 0.0 0.0	Watson, Noah	4-3 5.5 0.0	0.0						
Hepborn, Nathan	2-6 5.0 0.0 2.0	Thieman, Caden	4-2 5.0 0.0	0.0						
Hewitt, Duce	2-4 4.0 0.5 0.5	Courtney, Jp	2-4 4.0 0.0	0.0						
Smith, Korey	2-3 3.5 0.0 0.5	Nix, Tyler	3-1 3.5 0.0	0.0						
Otr Time	Scoring Dlay									
<u>Qtr Time</u> 1st 07:53	Scoring Play OAKLAND - Bell, Mason 3 vd run (Taylo	r Jacob kick) 8-10	4.02	<u>V-H</u> 7 - 0						
2nd 04:51										
00:28	BEECH - Sheely, Trent 9 yd pass from Courtney, Jp (K			14 - 0 14 - 6						
3rd 07:27	OAKLAND - Taylor, Eric 1 yd run (Taylo			21 - 6						
04:30	OAKLAND - Taylor, Eric 4 yd run (Taylo	r, Jacob kick), 3-17	1:16	28 - 6						
03:00	OAKLAND - Taylor, Eric 4 yd run (Taylo		:53	35 - 6						
00.01	OAKLAND Lookeen Outpour 57 us noos from Llouitt	(and (Taular Jacab Kiak) 1	1 / /	10 /						

OO: 21 OAKLAND - Jackson, Quincy 57 yd pass from Hewitt, Kade (Taylor, Jacob kick), 1-57 0:12

#### 2021 Class 6A State Football Playoffs

November 5 - December 4, 2021





#### Notes:

All times are local time. In the first and second rounds the higher seeded team shall be the host school. In the third round and semifinals in odd-numbered years the top team in each bracket shall be the host team. If two teams from the same region meet in the third round, the team seeded higher in the region standings shall host.

#### Scoring Summary (Final) TSSAA Blue Cross Bowl SUMMIT vs OAKLAND (Dec 4, 2021 at Chattanooga, TN)

SUMMIT (14-1) vs. OAKLAND (15-0) Date: Dec 4, 2021 • Site: Chattanooga, TN • Stadium: Finley Stadium Attendance:

Score by Quarters	1	2	3	4	Total
SUMMIT	6	6	6	8	26
OAKLAND	14	14	0	15	43

Qtr	Time	Scoring Play	V-H
1st	07:27	SUMMIT - Wade, Keaton 17 yd run (Crane, Ryan kick failed), 9-79 4:33	6 - 0
	04:23	OAKLAND - James, Jordan 29 yd run (Rogers, Avery kick), 6-62 2:56	6 - 7
	00:59	OAKLAND - Patterson, A. 71 yd pass from Hewitt, Kade (Rogers, Avery kick), 1-71 0:10	6 - 14
2nd	06:46	SUMMIT - Wade, Destin 2 yd run (Wade, Destin rush failed), 14-80 6:13	12 - 14
	03:23	OAKLAND - James, Jordan 5 yd run (Rogers, Avery kick), 8-53 3:14	12 - 21
	00:24	OAKLAND - James, Khalil 14 yd pass from Hewitt, Kade (Rogers, Avery kick), 6-66 1:08	12 - 28
3rd	03:58	SUMMIT - Wade, Destin 2 yd run (Hollis, D. pass failed), 11-55 5:30	18 - 28
4th	11:13	OAKLAND - Patterson, A. 8 yd run (Rogers, Avery kick), 6-82 1:11	18 - 35
	10:05	SUMMIT - Pierce, Brady 69 yd pass from Wade, Destin (Wade, Destin rush), 3-80 1:08	26 - 35
	04:03	OAKLAND - Patterson, A. 5 yd run (James, Jordan pass from Patterson, A.), 12-73 5:55	26 - 43

Kickoff time: 7:07 pm • End of Game: 9:37 pm • Total elapsed time: 2:30 Officials: Referee: David Viar; Umpire: Russell Martin; Linesman: Lance Hamilton; Line judge: N. Bullington; Back judge: Stacey Rymer; Field judge: Andrew Barr; Side judge: Jim Thompson; Center judge: Olis Tucker ECO; Temperature: 66 • Wind: WSW 2 • Weather: Cloudy Most valuable player: Jordan James, Oakland

## Team Statistics (Final) TSSAA Blue Cross Bowl SUMMIT vs OAKLAND (Dec 4, 2021 at Chattanooga, TN)

	SUMMIT	OAKLAND
FIRST DOWNS	20	25
Rushing	13	20
Passing	6	5
Penalty	1	0
NET YARDS RUSHING	247	348
Rushing Attempts	39	45
Average Per Rush	6.3	7.7
Rushing Touchdowns	3	4
Yards Gained Rushing	253	360
Yards Lost Rushing	6	12
NET YARDS PASSING	137	160
Completions-Attempts-Int	8-19-1	6-9-1
Average Per Attempt	7.2	17.8
Average Per Completion	17.1	26.7
Passing Touchdowns	1	2
TOTAL OFFENSE YARDS	384	508
Total offense plays	58	54
Average Gain Per Play	6.6	9.4
Fumbles: Number-Lost	1-0	1-0
Penalties: Number-Yards	4-36	4-55
PUNTS-YARDS	1-32	1-17
Average Yards Per Punt	32.0	17.0
Net Yards Per Punt	28.0	17.0
Inside 20	0	0
50+ Yards	0	0
Touchbacks	0	0
Fair catch	0	0
KICKOFFS-YARDS	5-242	7-391
Average Yards Per Kickoff	48.4	55.9
Net Yards Per Kickoff	29.6	35.1
Touchbacks	2	4
Fair Catch Yards Punt returns: Number-Yards-TD	0	0
	0-0-0	1-4-0
Average Per Return	0.0 3-65-0	4.0 3-54-0
Kickoff returns: Number-Yds-TD	3-65-0	3-54-0 18.0
Average Per Return Interceptions: Number-Yds-TD	1-2-0	1-0-0
Fumble Returns: Number-Yds-TD	0-0-0	0-0-0
Miscellaneous Yards	0-0-0	0-0-0
Possession Time	24:45	23:15
1st Quarter	8:46	3:14
2nd Quarter	7:29	4:31
3rd Quarter	6:28	5:32
4th Quarter	2:02	9:58
Third-Down Conversions	6 of 10	4 of 7
Fourth-Down Conversions	1 of 3	1 of 1
Red-Zone Scores-Chances	3-4	4-4
Touchdowns	3-4	4-4
Field goals	0-4	0-4
Sacks By: Number-Yards	0-0	0-0
PAT Kicks	0-1	5-5
Field Goals	0-0	0-0
Points off turnovers	0	0
· · · · · · · ·	Ū	-

## Individual Statistics (Final) TSSAA Blue Cross Bowl SUMMIT vs OAKLAND (Dec 4, 2021 at Chattanooga, TN)

#### SUMMIT

#### OAKLAND

Rushing Wade, Destin Wade, Keaton <u>Pierce, Brady</u> Totals	No. Gain LossNetTDLgAvg2716831652326.19721711177.93132110133.73925362473326.3	<u>Rushing</u> James, Jordan Patterson, A. Hewitt, Kade James, Khalil <u>TEAM</u> Totals	No. Gain LossNetTDLgAvg2723422322298.61411031072227.62140140117.01202022.0107-700-7.045360123484297.7
Passing Wade, Destin Totals	C-A-IYdsTDLongSack8-19-113716908-19-11371690	Passing Hewitt, Kade Totals	C-A-IYdsTDLongSack6-9-116027106-9-11602710
<u>Receiving</u> Pierce, Brady Harvey, Austin Shake, Tanner King, Brandon Totals	No.YardsTDLong49616922601711001015058137169	<u>Receiving</u> James, Jordan Horton, Isaiah Patterson, A. James, Khalil Totals	No.YardsTDLong2570322180141711711141146160271
Punting Pierce, Brady Totals	No.         Yds         Avg         Long         In20         TB           1         32         32.0         32         0         0           1         32         32.0         32         0         0	Punting Rogers, Avery Totals	No.YdsAvgLongIn20TB11717.0170011717.01700
<u>Returns</u> King, Brandon McNeilly, Luke <u>Turner, Jacob</u> Totals	Punt       Kickoff       Intercept         No Yds       Lg       No Yds       Lg       No Yds       Lg         0       0       0       2       53       39       0       0       0         0       0       0       1       12       12       0       0       0         0       0       0       0       0       0       1       2       2         0       0       0       3       65       39       1       2       2	<u>Returns</u> James, Jordan Horton, Isaiah Bell, Mason King, Dylan Taylor, Eric Totals	Punt       Kickoff       Intercept         No       Yds       Lg       No       Yds       Lg         1       4       0       0       0       0       0         0       0       0       1       19       19       0       0       0         0       0       0       1       15       15       0       0       0         0       0       0       1       20       0       1       0       0         0       0       0       1       20       0       0       0       0         0       0       0       1       20       0       0       0       0         0       0       0       1       20       0       0       0         1       4       4       3       54       20       1       0       0
Field goals	Qtr Time Dist Result	Field goals	Qtr Time Dist Result
<u>Kickoffs</u> Hall, James Arrington, T.	No.         Yards         Avg         TB         OB           3         172         57.3         2         0           2         70         35.0         0         0	<u>Kickoffs</u> Rogers, Avery	<u>No. Yards Avg TB OB</u> 7 391 55.9 4 0
<u>All-purpose</u> Wade, Destin Pierce, Brady Wade, Keaton King, Brandon	RunRcvKRPRIRTotal165000016511960001077100007105530058	<u>All-purpose</u> James, Jordan Patterson, A. Horton, Isaiah Taylor, Eric	RunRcvKRPRIRTotal232570402931077100017801819003700200020

FUMBLES: SUMMIT-Pierce, Brady 1-0. OAKLAND-TEAM 1-0.

#### Defensive Statistics (Final) TSSAA Blue Cross Bowl SUMMIT vs OAKLAND (Dec 4, 2021 at Chattanooga, TN)

# SUMMIT	Solo	Ast	Total	Sacks-Yds	TFL-Yds	FF	FR-Yds	Int-Yds	BrUp	Blks	QBH
13 Pierce, Brady	11	4	13.0	-	-	-	-	-	-	-	-
17 Byrd, Aden	6	3	7.5	-	-	-	-	-	-	-	-
11 Jameson, Finley	4	6	7.0	-	1.0-1	-	-	-	-	-	-
7 Wade, Keaton	3	4	5.0	-	0.5-1	-	-	-	-	-	-
34 Turner, Jacob	2	4	4.0	-	-	-	-	1-2	-	-	-
23 Felts, Noah	3	0	3.0	-	-	-	-	-	-	-	-
3 Hendrix, Brady	1	2	2.0	-	-	-	-	-	-	-	-
21 Dippold, John	1	2	2.0	-	0.5-1	-	-	-	-	-	-
42 Reed, Maddox	1	1	1.5	-	1.0-2	-	-	-	-	-	-
5 Harvey, Austin	1	0	1.0	-	-	-	-	-	-	-	-
26 Hill, Jack	0	1	0.5	-	-	-	-	-	-	-	-
74 Hill, Thad	0	1	0.5	-	-	-	-	-	-	-	-
55 Sloan, John	0	1	0.5	-	-	-	-	-	-	-	-
54 Fuller, Colin	0	1	0.5	-	-	-	-	-	-	-	-
Totals	33	30	48.0	0.0-0	3.0-5	0	0-0	1-2	0	0	0
# OAKLAND	Solo	Ast		Sacks-Yds	TFL-Yds	FF	FR-Yds	Int-Yds	BrUp	Blks	QBH
5 Taylor, Eric	8	1	8.5	-	1.0-3	-	-	-	1	-	3
9 Gaines, Theron	6	5	8.5	-	-	-	-	-	-	-	-
12 Ellison, S.	4	2	5.0	-	1.0-1	-	-	-	-	-	-
6 King, Dylan	4	2	5.0	-	-	-	-	1-0	-	-	-
13 Bullard, Adrien	2	3	3.5	-	-	-	-	-	-	-	-
21 McLaurin, Ethan	2	1	2.5	-	1.0-1	-	-	-	-	-	-
33 Hepborn, Nathan	2	1	2.5	-	-	-	-	-	-	-	-
27 Lilly, Chandler	2	1	2.5	-	-	1	-	-	1	-	-
26 Smith, Korey	1	3	2.5	-	1.0-1	-	-	-	-	-	-
11 Cole, Caleb	1	2	2.0	-	-	-	-	-	-	-	-
7 Horton, Isaiah	1	1	1.5	-	-	-	-	-	-	-	-
54 Burrell, Brian	1	0	1.0	-	-	-	-	-	-	-	-
24 Gordan, Jesiah	1	0	1.0	_			_	_	_	_	-
Totals	35	22	46.0	0.0-0	4.0-6	- 1	0-0	1-0	2	0	3

## Drive Chart (By Team) (Final) TSSAA Blue Cross Bowl SUMMIT vs OAKLAND (Dec 4, 2021 at Chattanooga, TN)

			e Starteo	k		Drive	e Ended		Consum	ied
<u>Team</u> Q <sup>.</sup>		ot Time	Obta	ined	Spot	Time	How lost		PI - Yds	TOP
SUMMIT 1s		12:00	Kick	off	000	07:27	*TOUCHDO	WN	9 - 79	4:33.
SUMMIT	S45		Kick	off	029	01:09	Downs		7 - 26	3:05
SUMMIT	S20		Kick	off	000	06:46	*TOUCHDO	WN	14 - 80	6:13 .
SUMMIT 2r				off	S38	01:32	Punt		4 - 18	1:51
SUMMIT	S20			off	S20	00:00	End of half	•	1 - 0	0:24
SUMMIT 3r					000	03:58	*TOUCHDO	WN	11 - 55	5:30.
SUMMIT	S50			rception	018	00:24	Downs		5 - 32	0:58.
SUMMIT 4t			Kick	off	000	10:05	*TOUCHDO	WN	3 - 80	1:08
SUMMIT	S43	03:52	Kick	off	O44	03:09	Interceptio	n	4 - 13	0:43
			1st	2nd	3rd			2nd	b	
SUMMI			Qtr	Qtr	Qtr			Hal		
Time of	possess	sion	08:46	07:29	06:2		2 16:15	08:3	30 24:45	
3rd dow			2-3	2-3	1-3		4-6	2-4		
Average	field po	osition	S28	S20	S47			S39		
4th dow	n conve	rsions	0-1	0-0	1-2	0-0	0-1	1-2	2 1-3	
		Dala	Chamba	-1		Dation	Eve al a al			I
Taama			e Started				Ended		Consum PI - Yds	
Team Q			Obta		Spot	Time	How lost			
OAKLAN 1s OAKLAN	t 038			~ff				14/01		TOP
	0.00				S00	04:23	*TOUCHDO		6 - 62	2:56
	029	01:09	Dow	ns	S00 S00	04:23 00:59	*TOUCHDO *TOUCHDO	WN	6 - 62 1 - 71	2:56 0:10
OAKLAN 2r	d 047	01:09 06:37	Dow Kicke	ns off	S00 S00 S00	04:23 00:59 03:23	*TOUCHDO *TOUCHDO *TOUCHDO	WN WN	6 - 62 1 - 71 8 - 53	2:56 0:10 3:14.
OAKLAN 2r OAKLAN	d 047 034	01:09 06:37 01:32	Dow Kicko Punt	ns off	S00 S00 S00 S00	04:23 00:59 03:23 00:24	*TOUCHDO *TOUCHDO *TOUCHDO *TOUCHDO	WN WN	6 - 62 1 - 71 8 - 53 6 - 66	2:56 0:10 3:14 . 1:08 .
OAKLAN 2r OAKLAN OAKLAN 3r	d 047 034 d 020	01:09 06:37 01:32 12:00	Dow Kicko Punt Kicko	ns off off	S00 S00 S00 S00 O38	04:23 00:59 03:23 00:24 09:28	*TOUCHDO *TOUCHDO *TOUCHDO *TOUCHDO Punt	WN WN WN	6 - 62 1 - 71 8 - 53 6 - 66 4 - 18	2:56 0:10 3:14 1:08 2:32
OAKLAN 2r OAKLAN 3r OAKLAN 3r	d 047 034 d 020 020	<ul> <li>01:09</li> <li>06:37</li> <li>01:32</li> <li>12:00</li> <li>03:58</li> </ul>	Dow Kicko Punt Kicko Kicko	ns off off	S00 S00 S00 S00 O38 O34	04:23 00:59 03:23 00:24 09:28 01:22	*TOUCHDO *TOUCHDO *TOUCHDO *TOUCHDO Punt Interceptio	WN WN WN	6 - 62 1 - 71 8 - 53 6 - 66 4 - 18 5 - 14	2:56 0:10 3:14 1:08 2:32 2:36
OAKLAN 2r OAKLAN 3r OAKLAN 3r OAKLAN OAKLAN	d 047 034 d 020 020 018	<ul> <li>01:09</li> <li>06:37</li> <li>01:32</li> <li>12:00</li> <li>03:58</li> <li>00:24</li> </ul>	Dow Kicke Punt Kicke Kicke Dow	ns off off off ns	S00 S00 S00 S00 O38 O34 S00	04:23 00:59 03:23 00:24 09:28 01:22 11:13	*TOUCHDO *TOUCHDO *TOUCHDO *TOUCHDO Punt Interceptio *TOUCHDO	WN WN WN m WN	6 - 62 1 - 71 8 - 53 6 - 66 4 - 18 5 - 14 6 - 82	2:56 0:10 3:14. 1:08. 2:32 2:36 1:11.
OAKLAN 2r OAKLAN 3r OAKLAN 0 OAKLAN 0 OAKLAN 4t	d 047 034 d 020 020 018 h 027	<ul> <li>01:09</li> <li>06:37</li> <li>01:32</li> <li>12:00</li> <li>03:58</li> <li>00:24</li> <li>09:58</li> </ul>	Dow Kicke Punt Kicke Kicke Dow Kicke	ns off off off ns off	S00 S00 S00 O38 O34 S00 S00	04:23 00:59 03:23 00:24 09:28 01:22 11:13 04:03	*TOUCHDO *TOUCHDO *TOUCHDO *TOUCHDO Punt Interceptio *TOUCHDO *TOUCHDO	WN WN WN WN WN	6 - 62 1 - 71 8 - 53 6 - 66 4 - 18 5 - 14 6 - 82 12 - 73	2:56 0:10 3:14. 1:08. 2:32 2:36 1:11. 5:55.
OAKLAN 2r OAKLAN 3r OAKLAN 3r OAKLAN OAKLAN	d 047 034 d 020 020 018	<ul> <li>01:09</li> <li>06:37</li> <li>01:32</li> <li>12:00</li> <li>03:58</li> <li>00:24</li> <li>09:58</li> </ul>	Dow Kicke Punt Kicke Kicke Dow Kicke	ns off off off ns	S00 S00 S00 S00 O38 O34 S00	04:23 00:59 03:23 00:24 09:28 01:22 11:13	*TOUCHDO *TOUCHDO *TOUCHDO *TOUCHDO Punt Interceptio *TOUCHDO	WN WN WN WN WN	6 - 62 1 - 71 8 - 53 6 - 66 4 - 18 5 - 14 6 - 82	2:56 0:10 3:14. 1:08. 2:32 2:36 1:11.
OAKLAN 2r OAKLAN 3r OAKLAN 0 OAKLAN 0 OAKLAN 4t	d 047 034 d 020 020 018 h 027	<ul> <li>01:09</li> <li>06:37</li> <li>01:32</li> <li>12:00</li> <li>03:58</li> <li>00:24</li> <li>09:58</li> </ul>	Dow Kicke Punt Kicke Kicke Dow Kicke	ns off off off ns off cception	S00 S00 S00 O38 O34 S00 S00 S34	04:23 00:59 03:23 00:24 09:28 01:22 11:13 04:03 00:00	*TOUCHDO *TOUCHDO *TOUCHDO *TOUCHDO Punt Interceptio *TOUCHDO *TOUCHDO End of half	WN WN WN WN WN	6 - 62 1 - 71 8 - 53 6 - 66 4 - 18 5 - 14 6 - 82 12 - 73 6 - 59	2:56 0:10 3:14. 1:08. 2:32 2:36 1:11. 5:55.
OAKLAN 2r OAKLAN 3r OAKLAN 0 OAKLAN 0 OAKLAN 4t OAKLAN	d 047 034 d 020 020 018 h 027 007	<ul> <li>01:09</li> <li>06:37</li> <li>01:32</li> <li>12:00</li> <li>03:58</li> <li>00:24</li> <li>09:58</li> </ul>	Dow Kicko Punt Kicko Kicko Dow Kicko Inter	ns off off off ns off cception 2nd	S00 S00 S00 O38 O34 S00 S00 S34 S1d	04:23 00:59 03:23 00:24 09:28 01:22 11:13 04:03 00:00 4th	*TOUCHDO *TOUCHDO *TOUCHDO Punt Interceptio *TOUCHDO End of half	WN WN WN WN 2nd	6 - 62 1 - 71 8 - 53 6 - 66 4 - 18 5 - 14 6 - 82 12 - 73 6 - 59	2:56 0:10 3:14. 1:08. 2:32 2:36 1:11. 5:55.
OAKLAN 2r OAKLAN 3r OAKLAN OAKLAN OAKLAN 4t OAKLAN	d 047 034 d 020 020 018 h 027 007	<ul> <li>01:09</li> <li>06:37</li> <li>01:32</li> <li>12:00</li> <li>03:58</li> <li>00:24</li> <li>09:58</li> <li>03:09</li> </ul>	Dow Kicko Punt Kicko Kicko Dow Kicko Inter 1st Qtr	ns off off ns off cception 2nd Qtr	S00 S00 S00 O38 O34 S00 S00 S34 3rd Qtr	04:23 00:59 03:23 00:24 09:28 01:22 11:13 04:03 00:00 4th Qtr	*TOUCHDO *TOUCHDO *TOUCHDO Punt Interceptic *TOUCHDO *TOUCHDO End of half 1st Half	WN WN m WN WN 2nd Hal	6 - 62 1 - 71 8 - 53 6 - 66 4 - 18 5 - 14 6 - 82 12 - 73 6 - 59 d f Total	2:56 0:10 3:14. 1:08. 2:32 2:36 1:11. 5:55.
OAKLAN 2r OAKLAN 3r OAKLAN 0 OAKLAN 0 OAKLAN 4t OAKLAN 4t OAKLAN	d 047 034 020 020 018 n 027 007	0 01:09 06:37 01:32 0 12:00 0 03:58 00:24 09:58 03:09	Dow Kicko Punt Kicko Kicko Dow Kicko Inter 1st <u>Qtr</u> 03: 14	ns off off ns off rception 2nd Qtr 04: 31	S00 S00 S00 O38 O34 S00 S00 S34 3rd <u>Otr</u> 05:3	04: 23 00: 59 03: 23 00: 24 09: 28 01: 22 11: 13 04: 03 00: 00 4th <u>Qtr</u> 2 09: 5	*TOUCHDO *TOUCHDO *TOUCHDO Punt Interceptio *TOUCHDO *TOUCHDO End of half 1st Half 8 07:45	WN WN MN WN WN 2nd Hal 15:3	6 - 62 1 - 71 8 - 53 6 - 66 4 - 18 5 - 14 6 - 82 12 - 73 6 - 59 d <u>f Total</u> 30 23:15	2:56 0:10 3:14. 1:08. 2:32 2:36 1:11. 5:55.
OAKLAN 2r OAKLAN 3r OAKLAN 0 OAKLAN 0 OAKLAN 4t OAKLAN 4t OAKLAN 1 Time of 3rd dow	d 047 032 d 020 018 n 027 007	0 01:09 06:37 01:32 0 12:00 0 03:58 00:24 09:58 03:09	Dow Kicke Punt Kicke Dow Kicke Inter 1st Otr 03: 14 1-1	ns off off off off rception 2nd Qtr 04:31 1-1	S00 S00 S00 O38 O34 S00 S00 S34 3rd Qtr 05:3 0-2	04: 23 00: 59 03: 23 00: 24 09: 28 01: 22 11: 13 04: 03 00: 00 4th Qtr 2 09: 5 2-3	*TOUCHDO *TOUCHDO *TOUCHDO Punt Interceptic *TOUCHDO *TOUCHDO End of half 1st Half 8 07:45 2-2	WN WN WN WN 2nd Hal 15:3 2-5	6 - 62 1 - 71 8 - 53 6 - 66 4 - 18 5 - 14 6 - 82 12 - 73 6 - 59 d <u>15 - Total</u> 30 23:15 5 - 4-7	2:56 0:10 3:14. 1:08. 2:32 2:36 1:11. 5:55.
OAKLAN 2r OAKLAN 3r OAKLAN 0 OAKLAN 0 OAKLAN 4t OAKLAN 4t OAKLAN	d 047 034 d 020 020 018 n 027 007	0 01:09 06:37 01:32 0 12:00 0 03:58 00:24 09:58 03:09	Dow Kicko Punt Kicko Kicko Dow Kicko Inter 1st <u>Qtr</u> 03: 14	ns off off ns off rception 2nd Qtr 04: 31	S00 S00 S00 O38 O34 S00 S00 S34 3rd <u>Otr</u> 05:3	04: 23 00: 59 03: 23 00: 24 09: 28 01: 22 11: 13 04: 03 00: 00 4th Qtr 2 09: 5 2-3 0 017	*TOUCHDO *TOUCHDO *TOUCHDO Punt Interceptic *TOUCHDO *TOUCHDO End of half 1st Half 8 07:45 2-2	WN WN MN WN WN 2nd Hal 15:3	6 - 62 1 - 71 8 - 53 6 - 66 4 - 18 5 - 14 6 - 82 12 - 73 6 - 59 d <u>f Total</u> 30 23:15 5 4-7 8 026	2:56 0:10 3:14. 1:08. 2:32 2:36 1:11. 5:55.

## Drive Chart (By Quarter) (Final) TSSAA Blue Cross Bowl SUMMIT vs OAKLAND (Dec 4, 2021 at Chattanooga, TN)

			Drive St	arted		Drive	e Ended	Consum	ied
Team	Qtr	Spot	Time	Obtained	Spot	Time	How lost	PI - Yds	TOP
SUMMIT	1st	S21	12:00	Kickoff	000	07:27	*TOUCHDOWN	9 - 79	4:33 .
OAKLAN		O38	07:19	Kickoff	S00	04:23	*TOUCHDOWN	6 - 62	2:56
SUMMIT		S45	04:14	Kickoff	029	01:09	Downs	7 - 26	3:05
OAKLAN		029	01:09	Downs	S00	00:59	*TOUCHDOWN	1 - 71	0:10
SUMMIT		S20	00:59	Kickoff	000	06:46	*TOUCHDOWN	14 - 80	6:13.
OAKLAN	2nd	047	06:37	Kickoff	S00	03:23	*TOUCHDOWN	8 - 53	3:14.
SUMMIT		S20	03:23	Kickoff	S38	01:32	Punt	4 - 18	1:51
OAKLAN		O34	01:32	Punt	S00	00:24	*TOUCHDOWN	6 - 66	1:08.
SUMMIT		S20	00:24	Kickoff	S20	00:00	End of half	1 - 0	0:24
OAKLAN	3rd	020	12:00	Kickoff	O38	09:28	Punt	4 - 18	2:32
SUMMIT		S45	09:28	Punt	000	03:58	*TOUCHDOWN	11 - 55	5:30.
OAKLAN		020	03:58	Kickoff	O34	01:22	Interception	5 - 14	2:36
SUMMIT		S50	01:22	Interception	018	00:24	Downs	5 - 32	0:58.
OAKLAN		018	00:24	Downs	S00	11:13	*TOUCHDOWN	6 - 82	1:11.
SUMMIT	4th	S20	11:13	Kickoff	000	10:05	*TOUCHDOWN	3 - 80	1:08
OAKLAN		027	09:58	Kickoff	S00	04:03	*TOUCHDOWN	12 - 73	5:55.
SUMMIT		S43	03:52	Kickoff	O44	03:09	Interception	4 - 13	0:43
OAKLAN		007	03:09	Interception	S34	00:00	End of half	6 - 59	3:09

# Play-by-Play Summary (1st quarter) SUMMIT vs OAKLAND (Dec 4, 2021 at Chattanooga, TN)

Container Ookland 1		
	0, 2, 11, 9 Summit 13, 1, 7, 67 ad will receive; Oakland to defend east goal	
	OAKLAND ball on OAKLAND40.	
	Rogers, Avery kickoff 53 yards to the SUMMIT7, King, Brandon return 14 yards to the	
	SUMMIT21 (Hepborn, Nathan; Gaines, Theron).	
1-10 Summit 21	Wade, Destin rush for 5 yards to the SUMMIT26 (King, Dylan).	
2-5 Summit 26 3-5 Summit 26	Wade, Destin pass incomplete to Pierce, Brady (Taylor, Eric). Wade, Destin pass complete to Shake, Tanner for 10 yards to the SUMMIT36, 1ST DOWN SUMMIT	P1
5-5 Summer 20	(Taylor, Eric; Gaines, Theron).	ΡI
1-10 Summit 36		
2-6 Summit 40		P2
	SUMMIT (Taylor, Eric).	
1-10 Oakland 46	Wade, Keaton rush for 13 yards to the OAKLAND33, 1ST DOWN SUMMIT (Horton, Isaiah; Bullard, Adrien).	R3
1-10 Oakland 33	Wade, Destin rush for 6 yards to the OAKLAND27 (Gaines, Theron; Bullard, Adrien).	
2-4 Oakland 27	Wade, Destin rush for 5 yards to the OAKLAND22, 1ST DOWN SUMMIT (Gaines, Theron; McLaurin,	R4
1 10 Oakland 22	Ethan). Pierce, Brady rush for 10 yards to the OAKLAND12, out-of-bounds (Smith, Korey), PENALTY	
	SUMMIT holding 10 yards to the OAKLAND32, NO PLAY, PENALTY OAKLAND personal foul 15 yards	
	to the OAKLAND17, NO PLAY.	
	Wade, Keaton rush for 17 yards to the OAKLANDO, 1ST DOWN SUMMIT, TOUCHDOWN, clock 07:27.	R5
1-G Oakland 03	Crane, Ryan kick attempt failed. SUMMIT 6, OAKLAND 0	
	9 plays, 79 yards, 4:41	
	Arrington, T. kickoff 37 yards to the OAKLAND23, Bell, Mason return 15 yards to the	
	OAKLAND38 (Fuller, Colin;Turner, Jacob).	
OAKLAND drive sta		
	1 38 Patterson, A. rush for 9 yards to the OAKLAND47 (Hendrix, Brady; Byrd, Aden).	D1
2-1 Oakland	1 47 James, Jordan rush for 4 yards to the SUMMIT49, 1ST DOWN OAKLAND (Jameson, Finley; Turner, Jacob).	R1
1-10 Summit	Patterson, A. rush for loss of 1 yard to the 50 yardline (Jameson, Finley).	
	1 50 James, Jordan rush for 6 yards to the SUMMIT44 (Wade, Keaton).	
	Patterson, A. rush for 15 yards to the SUMMIT29, 1ST DOWN OAKLAND (Pierce, Brady).	R2
1-10 Summit		23R3
	duct penalty against Oakland enforced on kickoff	
1-G Summit	03 Rogers, Avery kick attempt good. OAKLAND 7, SUMMIT 6	
1-G Oakland	4 40 PENALTY OAKLAND unsportsmanlike conduct (James, Jordan) 15 yards to the OAKLAND25.	
	6 plays, 62 yards, 3:05	
	Rogers, Avery kickoff 42 yards to the SUMMIT33, McNeilly, Luke return 12 yards to the SUMMIT45 (King, Dylan).	
SUMMIT drive star		
	Wade, Destin rush for 3 yards to the SUMMIT48 (King, Dylan; Bullard, Adrien).	
	Wade, Destin pass incomplete to King, Brandon.	
3-7 Summit 48	Wade, Destin pass complete to Harvey, Austin for 17 yards to the OAKLAND35, 1ST DOWN SUMMIT (King, Dylan).	P6
1-10 Oakland 35	Wade, Destin pass incomplete to Pierce, Brady.	
	Wade, Destin rush for 3 yards to the OAKLAND32 (McLaurin, Ethan).	
	Wade, Destin rush for 3 yards to the OAKLAND29 (Gaines, Theron).	
	PENALTY SUMMIT false start (Sloan, Sam) 5 yards to the OAKLAND34.	
4-9 Oakland 34	Wade, Destin rush for 5 yards to the OAKLAND29 (Gaines, Theron).	
OAKLAND drive sta	7 <i>plays, 26 yards, 3:05</i>	
	1 29 Hewitt, Kade pass complete to Patterson, A. for 71 yards to the SUMMITO, 1ST DOWN	P4
	OAKLAND, TOUCHDOWN, clock 00:59.	
1-G Summit	03 Rogers, Avery kick attempt good.	
	OAKLAND 14, SUMMIT 6	
	<i>1 play, 71 yards, 0:10</i> Rogers, Avery kickoff 60 yards to the SUMMITO, touchback.	
SUMMIT drive star		
	Wade, Keaton rush for 9 yards to the SUMMIT29 (Ellison, S.).	
2-1 Summit 29	Wade, Destin pass complete to Pierce, Brady for 2 yards to the SUMMIT31, 1ST DOWN SUMMIT	Ρ7
	(Hepborn, Nathan).	
	END OF 1st QUARTER: OAKLAND 14, SUMMIT 6	

# Play-by-Play Summary (1st quarter) SUMMIT vs OAKLAND (Dec 4, 2021 at Chattanooga, TN)

		Time		1st D	owns	5	Convers	sions			
Quarter Summary	Score	Poss	R	Р	Х	Т	3rd	4th	Rushing	Passing	Penalties
SUMMIT	6	08:45	3	4	0	7	2-3	0-1	11-73	4-7-0-43	2-15
OAKLAND	14	03:15	3	1	0	4	1-1	0-0	6-62	1-1-0-71	2-30

### Quickie Statistics (1st quarter) SUMMIT vs OAKLAND (Dec 4, 2021 at Chattanooga, TN)

	SUMMIT	OAKLAND
Score	6	14
FIRST DOWNS	7	4
RUSHES-YARDS (NET)	11-73	6-62
PASSING YDS (NET)	43	71
Passes Att-Comp-Int	7-4-0	1-1-0
TOTAL OFFENSE PLAYS-YARDS	18-116	7-133
Fumble Returns-Yards	0-0	0-0
Punt Returns-Yards	0-0	0-0
Kickoff Returns-Yards	2-26	1-15
Interception Returns-Yards	0-0	0-0
Punts (Number-Avg)	0-0.0	0-0.0
Fumbles-Lost	0-0	0-0
Penalties-Yards	2-15	2-30
Possession Time	08:45	03:15
Third-Down Conversions	2 of 3	1 of 1
Fourth-Down Conversions	0 of 1	0 of 0

OAKLAND

#### SUMMIT

Rushing	No. Gain Loss Net TD Lg Avg	Rushing No. Gain Loss Net TD Lg Avg
Wade, Keaton	4 43 0 43 1 17 10.8	James, Jordan 3 39 0 39 1 29 13.0
Wade, Destin	7 30 0 30 0 6 4.3	Patterson, A. 3 24 1 23 0 15 7.7
Passing	C-A-I Yds TD Long Sack	Passing C-A-I Yds TD Long Sack
Wade, Destin	4-7-0 43 0 17 0	Hewitt, Kade 1-1-0 71 1 71 0
Receiving	No. Yards TD Long	Receiving No. Yards TD Long
Pierce, Brady	2 16 0 14	Patterson, A. 1 71 1 71
Harvey, Austin	1 17 0 17	
Shake, Tanner	1 10 0 10	
Punting	No. Yds Avg Long In20 TB	Punting No. Yds Avg Long In20 TB
Punt Returns	No. Yards TD Long	Punt Returns No. Yards TD Long
Kick Returns	No. Yards TD Long	Kick Returns No. Yards TD Long
McNeilly, Luke	<u>No. Yards TD Long</u> 1 12 0 12	<u>Kick Returns No. Yards TD Long</u> Bell, Mason 1 15 0 15
		Dell, Masoli I IS U IS
King, Brandon	1 14 0 14	
Tackles	UA-A Total Sacks TFL	Tackles UA-A Total Sacks TFL
Jameson, Finley	1-1 1.5 0.0 1.0	Gaines, Theron 2-4 4.0 0.0 0.0
Wade, Keaton	1-0 1.0 0.0 0.0	King, Dylan 3-1 3.5 0.0 0.0
Pierce, Brady	1-0 1.0 0.0 0.0	Taylor, Eric 2-1 2.5 0.0 0.0
Turner, Jacob	0-2 1.0 0.0 0.0	Hepborn, Nathan 1-1 1.5 0.0 0.0
Turner, Jacob	0-2 1.0 0.0 0.0	
Qtr Time	Scoring Play	V-H
1st 07:27	SUMMIT - Wade, Keaton 17 yd run (Cra	
04:23	OAKLAND - James, Jordan 29 yd run (R	
00:59	OAKLAND - Patterson, A. 71 yd pass from Hewitt, Kad	

## Play-by-Play Summary (2nd quarter) SUMMIT vs OAKLAND (Dec 4, 2021 at Chattanooga, TN)

1 10 0	Chart of 2nd monthly clash 12,00	
	Start of 2nd quarter, clock 12:00. Wade, Keaton rush for loss of 1 yard to the SUMMIT30 (Ellison, S.).	
	Wade, Destin rush for 16 yards to the SUMMIT46, 1ST DOWN SUMMIT (Horton, Isaiah).	R8
1-10 Summit 46		
2-10 Summit 46	Wade, Destin pass complete to Wade, Keaton for 18 yards to the OAKLAND36, out-of-bounds	
2-26 Summit 30	(Horton, Isaiah), PENALTY SUMMIT holding 16 yards to the SUMMIT30, NO PLAY. Wade, Destin rush for 4 yards to the SUMMIT34 (Gaines, Theron).	
	Wade, Destin rush for 32 yards to the OAKLAND34, 1ST DOWN SUMMIT (Ellison, S.).	R9
	Wade, Keaton rush for 6 yards to the OAKLAND28 (Cole, Caleb).	,
	Pierce, Brady rush for 13 yards to the OAKLAND15, 1ST DOWN SUMMIT (Taylor, Eric).	R10
	Pierce, Brady rush for loss of 1 yard to the OAKLAND16 (Smith, Korey).	
	Wade, Destin pass incomplete to Harvey, Austin. Wade, Keaton rush for 13 yards to the OAKLAND3, 1ST DOWN SUMMIT, out-of-bounds (Smith,	R11
J-TT Oakianu TO	Korey; Lilly, Chandler).	
1-G Oakland 03	Wade, Destin rush for 1 yard to the OAKLAND2 (Hepborn, Nathan).	
2-G Oakland 02	Wade, Destin rush for 2 yards to the OAKLANDO, TOUCHDOWN, clock 06:46.	
1-G Oakland 03	Wade, Destin rush attempt failed.	
	OAKLAND 14, SUMMIT 12 14 plays, 80 yards, 6:22	
	Arrington, T. kickoff 33 yards to the OAKLAND27, Taylor, Eric return 20 yards to the	
	OAKLAND47 (Turner, Jacob; Hill, Jack).	
OAKLAND drive sta		
	147 Patterson, A. rush for 4 yards to the SUMMIT49, out-of-bounds (Pierce, Brady).	
2-6 Summit		R5
1-10 Summit 2-12 Summit		
3-6 Summit		R6
1-10 Summit		
2-4 Summit		R7
1-G Summit	Brady). 05 James, Jordan rush for 5 yards to the SUMMITO, TOUCHDOWN, clock 03:23.	
1-G Summit	5	
	OAKLAND 21, SUMMIT 12	
	8 plays, 53 yards, 3:14	
	<i>8 plays, 53 yards, 3:14</i> Rogers, Avery kickoff 60 yards to the SUMMITO, touchback.	
SUMMIT drive star	<i>8 plays, 53 yards, 3:14</i> Rogers, Avery kickoff 60 yards to the SUMMITO, touchback. at 03:23.	 R12
1-10 Summit 20	<i>8 plays, 53 yards, 3:14</i> Rogers, Avery kickoff 60 yards to the SUMMITO, touchback. : at 03:23. Wade, Destin rush for 19 yards to the SUMMIT39, 1ST DOWN SUMMIT (Gordan, Jesiah).	R12
1-10 Summit 20 1-10 Summit 39 2-10 Summit 39	<i>8 plays, 53 yards, 3:14</i> Rogers, Avery kickoff 60 yards to the SUMMITO, touchback. : at 03:23. Wade, Destin rush for 19 yards to the SUMMIT39, 1ST DOWN SUMMIT (Gordan, Jesiah). Wade, Destin pass incomplete to Wade, Keaton, QB hurry by Taylor, Eric. Wade, Destin rush for no gain to the SUMMIT39 (Gaines, Theron; Cole, Caleb).	R12
1-10 Summit 20 1-10 Summit 39 2-10 Summit 39 3-10 Summit 39	<i>8 plays, 53 yards, 3:14</i> Rogers, Avery kickoff 60 yards to the SUMMITO, touchback. : at 03:23. Wade, Destin rush for 19 yards to the SUMMIT39, 1ST DOWN SUMMIT (Gordan, Jesiah). Wade, Destin pass incomplete to Wade, Keaton, QB hurry by Taylor, Eric. Wade, Destin rush for no gain to the SUMMIT39 (Gaines, Theron; Cole, Caleb). Pierce, Brady rush for loss of 1 yard to the SUMMIT38 (McLaurin, Ethan).	R12
1-10 Summit 20 1-10 Summit 39 2-10 Summit 39 3-10 Summit 39 4-11 Summit 38	<i>B plays, 53 yards, 3:14</i> Rogers, Avery kickoff 60 yards to the SUMMITO, touchback. : at 03:23. Wade, Destin rush for 19 yards to the SUMMIT39, 1ST DOWN SUMMIT (Gordan, Jesiah). Wade, Destin pass incomplete to Wade, Keaton, QB hurry by Taylor, Eric. Wade, Destin rush for no gain to the SUMMIT39 (Gaines, Theron; Cole, Caleb). Pierce, Brady rush for loss of 1 yard to the SUMMIT38 (McLaurin, Ethan). Timeout OAKLAND, clock 01:42.	R12
1-10 Summit 20 1-10 Summit 39 2-10 Summit 39 3-10 Summit 39	<i>B plays, 53 yards, 3:14</i> Rogers, Avery kickoff 60 yards to the SUMMITO, touchback. : at 03:23. Wade, Destin rush for 19 yards to the SUMMIT39, 1ST DOWN SUMMIT (Gordan, Jesiah). Wade, Destin pass incomplete to Wade, Keaton, QB hurry by Taylor, Eric. Wade, Destin rush for no gain to the SUMMIT39 (Gaines, Theron; Cole, Caleb). Pierce, Brady rush for loss of 1 yard to the SUMMIT38 (McLaurin, Ethan). Timeout OAKLAND, clock 01:42. Pierce, Brady punt 32 yards to the OAKLAND30, James, Jordan return 4 yards to the	R12
1-10 Summit 20 1-10 Summit 39 2-10 Summit 39 3-10 Summit 39 4-11 Summit 38	<i>B plays, 53 yards, 3:14</i> Rogers, Avery kickoff 60 yards to the SUMMITO, touchback. : at 03:23. Wade, Destin rush for 19 yards to the SUMMIT39, 1ST DOWN SUMMIT (Gordan, Jesiah). Wade, Destin pass incomplete to Wade, Keaton, QB hurry by Taylor, Eric. Wade, Destin rush for no gain to the SUMMIT39 (Gaines, Theron; Cole, Caleb). Pierce, Brady rush for loss of 1 yard to the SUMMIT38 (McLaurin, Ethan). Timeout OAKLAND, clock 01:42.	R12
1-10 Summit 20 1-10 Summit 39 2-10 Summit 39 3-10 Summit 39 4-11 Summit 38 4-11 Summit 38	<i>B plays, 53 yards, 3:14</i> Rogers, Avery kickoff 60 yards to the SUMMITO, touchback. at 03:23. Wade, Destin rush for 19 yards to the SUMMIT39, 1ST DOWN SUMMIT (Gordan, Jesiah). Wade, Destin pass incomplete to Wade, Keaton, QB hurry by Taylor, Eric. Wade, Destin rush for no gain to the SUMMIT39 (Gaines, Theron; Cole, Caleb). Pierce, Brady rush for loss of 1 yard to the SUMMIT38 (McLaurin, Ethan). Timeout OAKLAND, clock 01:42. Pierce, Brady punt 32 yards to the OAKLAND30, James, Jordan return 4 yards to the OAKLAND34 (Byrd, Aden). <i>A plays, 18 yards, 1:51</i> rt at 01:32.	R12
1-10 Summit 20 1-10 Summit 39 2-10 Summit 39 3-10 Summit 39 4-11 Summit 38 4-11 Summit 38 OAKLAND drive sta 1-10 Oakland	<i>B plays, 53 yards, 3:14</i> Rogers, Avery kickoff 60 yards to the SUMMIT0, touchback. at 03:23. Wade, Destin rush for 19 yards to the SUMMIT39, 1ST DOWN SUMMIT (Gordan, Jesiah). Wade, Destin pass incomplete to Wade, Keaton, QB hurry by Taylor, Eric. Wade, Destin rush for no gain to the SUMMIT39 (Gaines, Theron; Cole, Caleb). Pierce, Brady rush for loss of 1 yard to the SUMMIT38 (McLaurin, Ethan). Timeout OAKLAND, clock 01:42. Pierce, Brady punt 32 yards to the OAKLAND30, James, Jordan return 4 yards to the OAKLAND34 (Byrd, Aden). <i>A plays, 18 yards, 1:51</i> rt at 01:32. 34 James, Jordan rush for 5 yards to the OAKLAND39 (Jameson, Finley).	R12
1-10 Summit 20 1-10 Summit 39 2-10 Summit 39 3-10 Summit 39 4-11 Summit 38 4-11 Summit 38 0AKLAND drive sta 1-10 Oakland 2-5 Oakland	B plays, 53 yards, 3:14         Rogers, Avery kickoff 60 yards to the SUMMIT0, touchback.         : at 03:23.         Wade, Destin rush for 19 yards to the SUMMIT39, 1ST DOWN SUMMIT (Gordan, Jesiah).         Wade, Destin pass incomplete to Wade, Keaton, QB hurry by Taylor, Eric.         Wade, Destin rush for no gain to the SUMMIT39 (Gaines, Theron; Cole, Caleb).         Pierce, Brady rush for loss of 1 yard to the SUMMIT38 (McLaurin, Ethan).         Timeout OAKLAND, clock 01:42.         Pierce, Brady punt 32 yards to the OAKLAND30, James, Jordan return 4 yards to the OAKLAND34 (Byrd, Aden). <i>4 plays, 18 yards, 1:51</i> rt at 01:32.         134 James, Jordan rush for 5 yards to the OAKLAND39 (Jameson, Finley).         139 Timeout OAKLAND, clock 01:24.	
1-10 Summit 20 1-10 Summit 39 2-10 Summit 39 3-10 Summit 39 4-11 Summit 38 4-11 Summit 38 0AKLAND drive sta 1-10 Oakland 2-5 Oakland 2-5 Oakland	B plays, 53 yards, 3:14         Rogers, Avery kickoff 60 yards to the SUMMIT0, touchback.         : at 03:23.         Wade, Destin rush for 19 yards to the SUMMIT39, 1ST DOWN SUMMIT (Gordan, Jesiah).         Wade, Destin rush for 19 yards to the SUMMIT39 (Gaines, Theron; Cole, Caleb).         Wade, Destin rush for no gain to the SUMMIT38 (McLaurin, Ethan).         Pierce, Brady rush for loss of 1 yard to the SUMMIT38 (McLaurin, Ethan).         Timeout OAKLAND, clock 01:42.         Pierce, Brady punt 32 yards to the OAKLAND30, James, Jordan return 4 yards to the OAKLAND34 (Byrd, Aden). <i>A plays, 18 yards, 1:51</i> rt at 01:32.         134 James, Jordan rush for 5 yards to the OAKLAND39 (Jameson, Finley).         139 James, Jordan rush for 8 yards to the OAKLAND47, 1ST DOWN OAKLAND (Turner, Jacob).	R12
1-10 Summit 20 1-10 Summit 39 2-10 Summit 39 3-10 Summit 39 4-11 Summit 38 4-11 Summit 38 0AKLAND drive sta 1-10 Oakland 2-5 Oakland 1-10 Oakland	B plays, 53 yards, 3:14         Rogers, Avery kickoff 60 yards to the SUMMIT0, touchback.         : at 03:23.         Wade, Destin rush for 19 yards to the SUMMIT39, 1ST DOWN SUMMIT (Gordan, Jesiah).         Wade, Destin pass incomplete to Wade, Keaton, QB hurry by Taylor, Eric.         Wade, Destin rush for no gain to the SUMMIT39 (Gaines, Theron; Cole, Caleb).         Pierce, Brady rush for loss of 1 yard to the SUMMIT38 (McLaurin, Ethan).         Timeout OAKLAND, clock 01:42.         Pierce, Brady punt 32 yards to the OAKLAND30, James, Jordan return 4 yards to the OAKLAND34 (Byrd, Aden). <i>4 plays, 18 yards, 1:51</i> rt at 01:32.         134 James, Jordan rush for 5 yards to the OAKLAND39 (Jameson, Finley).         139 Timeout OAKLAND, clock 01:24.	
1-10 Summit 20 1-10 Summit 39 2-10 Summit 39 3-10 Summit 39 4-11 Summit 38 4-11 Summit 38 0AKLAND drive sta 1-10 Oakland 2-5 Oakland 1-10 Oakland 2-10 Oakland	& plays, 53 yards, 3:14         Rogers, Avery kickoff 60 yards to the SUMMIT0, touchback.         : at 03:23.         Wade, Destin rush for 19 yards to the SUMMIT39, 1ST DOWN SUMMIT (Gordan, Jesiah).         Wade, Destin pass incomplete to Wade, Keaton, QB hurry by Taylor, Eric.         Wade, Destin rush for no gain to the SUMMIT39 (Gaines, Theron; Cole, Caleb).         Pierce, Brady rush for loss of 1 yard to the SUMMIT38 (McLaurin, Ethan).         Timeout OAKLAND, clock 01:42.         Pierce, Brady punt 32 yards to the OAKLAND30, James, Jordan return 4 yards to the OAKLAND34 (Byrd, Aden). <i>A plays, 18 yards, 1:51</i> rt at 01:32.         134 James, Jordan rush for 5 yards to the OAKLAND39 (Jameson, Finley).         139 James, Jordan rush for 5 yards to the OAKLAND47, 1ST DOWN OAKLAND (Turner, Jacob).         147 Hewitt, Kade pass incomplete to James, Jordan for 25 yards to the SUMMIT28, 1ST DOWN OAKLAND, out-of-bounds (Dippold, John).	R8 P9
1-10 Summit 20 1-10 Summit 39 2-10 Summit 39 3-10 Summit 39 4-11 Summit 38 4-11 Summit 38 0AKLAND drive sta 1-10 Oakland 2-5 Oakland 1-10 Oakland	<ul> <li><i>B plays, 53 yards, 3:14</i></li> <li>Rogers, Avery kickoff 60 yards to the SUMMIT0, touchback.</li> <li>at 03:23.</li> <li>Wade, Destin rush for 19 yards to the SUMMIT39, 1ST DOWN SUMMIT (Gordan, Jesiah).</li> <li>Wade, Destin pass incomplete to Wade, Keaton, QB hurry by Taylor, Eric.</li> <li>Wade, Destin rush for no gain to the SUMMIT39 (Gaines, Theron; Cole, Caleb).</li> <li>Pierce, Brady rush for loss of 1 yard to the SUMMIT38 (McLaurin, Ethan).</li> <li>Timeout OAKLAND, clock 01:42.</li> <li>Pierce, Brady punt 32 yards to the OAKLAND30, James, Jordan return 4 yards to the OAKLAND34 (Byrd, Aden).</li> <li><i>A plays, 18 yards, 1:51</i></li> <li>rt at 01:32.</li> <li>14 James, Jordan rush for 5 yards to the OAKLAND39 (Jameson, Finley).</li> <li>19 Timeout OAKLAND, clock 01:24.</li> <li>19 James, Jordan rush for 8 yards to the OAKLAND47, 1ST DOWN OAKLAND (Turner, Jacob).</li> <li>147 Hewitt, Kade pass incomplete to James, Jordan for 25 yards to the SUMMIT28, 1ST DOWN OAKLAND, out-of-bounds (Dippold, John).</li> <li>28 Hewitt, Kade pass complete to Horton, Isaiah for 14 yards to the SUMMIT14, 1ST DOWN</li> </ul>	R8
1-10 Summit 20 1-10 Summit 39 2-10 Summit 39 3-10 Summit 39 4-11 Summit 38 4-11 Summit 38 OAKLAND drive sta 1-10 Oakland 2-5 Oakland 2-10 Oakland 2-10 Oakland 1-10 Summit	<ul> <li>8 plays, 53 yards, 3:14</li> <li>Rogers, Avery kickoff 60 yards to the SUMMIT0, touchback.</li> <li>at 03:23.</li> <li>Wade, Destin rush for 19 yards to the SUMMIT39, 1ST DOWN SUMMIT (Gordan, Jesiah).</li> <li>Wade, Destin pass incomplete to Wade, Keaton, QB hurry by Taylor, Eric.</li> <li>Wade, Destin rush for no gain to the SUMMIT39 (Gaines, Theron; Cole, Caleb).</li> <li>Pierce, Brady rush for loss of 1 yard to the SUMMIT38 (McLaurin, Ethan).</li> <li>Timeout OAKLAND, clock 01:42.</li> <li>Pierce, Brady punt 32 yards to the OAKLAND30, James, Jordan return 4 yards to the OAKLAND34 (Byrd, Aden).</li> <li><i>4 plays, 18 yards, 1:51</i></li> <li>rt at 01:32.</li> <li>134 James, Jordan rush for 5 yards to the OAKLAND39 (Jameson, Finley).</li> <li>139 Timeout OAKLAND, clock 01:24.</li> <li>139 James, Jordan rush for 8 yards to the OAKLAND47, 1ST DOWN OAKLAND (Turner, Jacob).</li> <li>147 Hewitt, Kade pass incomplete to James, Jordan for 25 yards to the SUMMIT28, 1ST DOWN OAKLAND, out-of-bounds (Dippold, John).</li> <li>28 Hewitt, Kade pass complete to Horton, Isaiah for 14 yards to the SUMMIT14, 1ST DOWN OAKLAND (Pierce, Brady; Turner, Jacob).</li> </ul>	R8 P9 P10
1-10 Summit 20 1-10 Summit 39 2-10 Summit 39 3-10 Summit 39 4-11 Summit 38 4-11 Summit 38 0AKLAND drive sta 1-10 Oakland 2-5 Oakland 1-10 Oakland 2-10 Oakland	<ul> <li>8 plays, 53 yards, 3:14</li> <li>Rogers, Avery kickoff 60 yards to the SUMMIT0, touchback.</li> <li>at 03:23.</li> <li>Wade, Destin rush for 19 yards to the SUMMIT39, 1ST DOWN SUMMIT (Gordan, Jesiah).</li> <li>Wade, Destin pass incomplete to Wade, Keaton, QB hurry by Taylor, Eric.</li> <li>Wade, Destin rush for no gain to the SUMMIT39 (Gaines, Theron; Cole, Caleb).</li> <li>Pierce, Brady rush for loss of 1 yard to the SUMMIT38 (McLaurin, Ethan).</li> <li>Timeout OAKLAND, clock 01:42.</li> <li>Pierce, Brady punt 32 yards to the OAKLAND30, James, Jordan return 4 yards to the OAKLAND34 (Byrd, Aden).</li> <li><i>4 plays, 18 yards, 1:51</i></li> <li>rt at 01:32.</li> <li>134 James, Jordan rush for 5 yards to the OAKLAND39 (Jameson, Finley).</li> <li>139 Timeout OAKLAND, clock 01:24.</li> <li>139 James, Jordan rush for 8 yards to the OAKLAND47, 1ST DOWN OAKLAND (Turner, Jacob).</li> <li>147 Hewitt, Kade pass incomplete to James, Jordan for 25 yards to the SUMMIT28, 1ST DOWN OAKLAND, out-of-bounds (Dippold, John).</li> <li>28 Hewitt, Kade pass complete to Horton, Isaiah for 14 yards to the SUMMIT14, 1ST DOWN OAKLAND (Pierce, Brady; Turner, Jacob).</li> </ul>	R8 P9
1-10 Summit 20 1-10 Summit 39 2-10 Summit 39 3-10 Summit 39 4-11 Summit 38 4-11 Summit 38 OAKLAND drive sta 1-10 Oakland 2-5 Oakland 2-10 Oakland 2-10 Oakland 1-10 Summit	<ul> <li><i>8 plays, 53 yards, 3:14</i></li> <li>Rogers, Avery kickoff 60 yards to the SUMMIT0, touchback.</li> <li>at 03:23.</li> <li>Wade, Destin rush for 19 yards to the SUMMIT39, 1ST DOWN SUMMIT (Gordan, Jesiah).</li> <li>Wade, Destin pass incomplete to Wade, Keaton, QB hurry by Taylor, Eric.</li> <li>Wade, Destin rush for no gain to the SUMMIT39 (Gaines, Theron; Cole, Caleb).</li> <li>Pierce, Brady rush for loss of 1 yard to the SUMMIT38 (McLaurin, Ethan).</li> <li>Timeout OAKLAND, clock 01:42.</li> <li>Pierce, Brady punt 32 yards to the OAKLAND30, James, Jordan return 4 yards to the OAKLAND34 (Byrd, Aden).</li> <li><i>A plays, 18 yards, 1:51</i></li> <li>rt at 01:32.</li> <li><i>A plays, 18 yards, 1:51</i></li> <li>rt at 01:32.</li> <li>James, Jordan rush for 5 yards to the OAKLAND39 (Jameson, Finley).</li> <li>Timeout OAKLAND, clock 01:24.</li> <li>James, Jordan rush for 8 yards to the OAKLAND47, 1ST DOWN OAKLAND (Turner, Jacob).</li> <li>Hewitt, Kade pass complete to James, Jordan for 25 yards to the SUMMIT28, 1ST DOWN OAKLAND, out-of-bounds (Dippold, John).</li> <li>Hewitt, Kade pass complete to Horton, Isaiah for 14 yards to the SUMMIT14, 1ST DOWN OAKLAND (Pierce, Brady; Turner, Jacob).</li> <li>Hewitt, Kade pass complete to James, Khalil for 14 yards to the SUMMIT0, 1ST DOWN OAKLAND, TOUCHDOWN, clock 00:24.</li> <li>Rogers, Avery kick attempt good.</li> </ul>	R8 P9 P10
1-10 Summit 20 1-10 Summit 39 2-10 Summit 39 3-10 Summit 39 4-11 Summit 38 4-11 Summit 38 0AKLAND drive sta 1-10 Oakland 2-5 Oakland 2-5 Oakland 1-10 Oakland 1-10 Summit 1-10 Summit	<ul> <li>8 plays, 53 yards, 3:14</li> <li>Rogers, Avery kickoff 60 yards to the SUMMIT0, touchback.</li> <li>(at 03:23.</li> <li>Wade, Destin rush for 19 yards to the SUMMIT39, 1ST DOWN SUMMIT (Gordan, Jesiah).</li> <li>Wade, Destin rush for no gain to the SUMMIT39 (Gaines, Theron; Cole, Caleb).</li> <li>Pierce, Brady rush for loss of 1 yard to the SUMMIT38 (McLaurin, Ethan).</li> <li>Timeout OAKLAND, clock 01:42.</li> <li>Pierce, Brady punt 32 yards to the OAKLAND30, James, Jordan return 4 yards to the OAKLAND34 (Byrd, Aden).</li> <li><i>A plays, 18 yards, 1:51</i></li> <li>rt at 01:32.</li> <li>rt at 01:32.</li> <li>James, Jordan rush for 5 yards to the OAKLAND39 (Jameson, Finley).</li> <li>James, Jordan rush for 5 yards to the OAKLAND47, 1ST DOWN OAKLAND (Turner, Jacob).</li> <li>Hewitt, Kade pass complete to James, Jordan for 25 yards to the SUMMIT28, 1ST DOWN OAKLAND, out-of-bounds (Dippold, John).</li> <li>Hewitt, Kade pass complete to Horton, Isaiah for 14 yards to the SUMMIT14, 1ST DOWN OAKLAND (Pierce, Brady; Turner, Jacob).</li> <li>Hewitt, Kade pass complete to James, Khalil for 14 yards to the SUMMIT0, 1ST DOWN OAKLAND, 1ST DOWN OAKLAND, 1ST DOWN OAKLAND, 100CHDOWN, clock 00:24.</li> <li>Rogers, Avery kick attempt good.</li> </ul>	R8 P9 P10
1-10 Summit 20 1-10 Summit 39 2-10 Summit 39 3-10 Summit 39 4-11 Summit 38 4-11 Summit 38 0AKLAND drive sta 1-10 Oakland 2-5 Oakland 2-5 Oakland 1-10 Oakland 1-10 Summit 1-10 Summit	<i>B plays, 53 yards, 3:14</i> Rogers, Avery kickoff 60 yards to the SUMMITO, touchback. : at 03:23. Wade, Destin rush for 19 yards to the SUMMIT39, 1ST DOWN SUMMIT (Gordan, Jesiah). Wade, Destin pass incomplete to Wade, Keaton, QB hurry by Taylor, Eric. Wade, Destin rush for no gain to the SUMMIT39 (Gaines, Theron; Cole, Caleb). Pierce, Brady rush for loss of 1 yard to the SUMMIT38 (McLaurin, Ethan). Timeout OAKLAND, clock 01:42. Pierce, Brady punt 32 yards to the OAKLAND30, James, Jordan return 4 yards to the OAKLAND34 (Byrd, Aden). <i>A plays, 18 yards, 1:51</i> rt at 01:32. 134 James, Jordan rush for 5 yards to the OAKLAND39 (Jameson, Finley). 139 James, Jordan rush for 8 yards to the OAKLAND47, 1ST DOWN OAKLAND (Turner, Jacob). 147 Hewitt, Kade pass incomplete to Horton, Isaiah. 147 Hewitt, Kade pass complete to James, Jordan for 25 yards to the SUMMIT28, 1ST DOWN OAKLAND, out-of-bounds (Dippold, John). 28 Hewitt, Kade pass complete to Horton, Isaiah for 14 yards to the SUMMIT14, 1ST DOWN OAKLAND (Pierce, Brady;Turner, Jacob). 14 Hewitt, Kade pass complete to James, Khalil for 14 yards to the SUMMIT0, 1ST DOWN OAKLAND, TOUCHDOWN, clock 00:24. 03 Rogers, Avery kick attempt good. 04KLAND 28, SUMMIT 12 6 plays, 66 yards, 1:08	R8 P9 P10
1-10 Summit 20 1-10 Summit 39 2-10 Summit 39 3-10 Summit 39 4-11 Summit 38 4-11 Summit 38 0AKLAND drive sta 1-10 Oakland 2-5 Oakland 2-5 Oakland 1-10 Oakland 1-10 Summit 1-10 Summit	8 plays, 53 yards, 3:14         Rogers, Avery kickoff 60 yards to the SUMMIT0, touchback.         : at 03:23.         Wade, Destin rush for 19 yards to the SUMMIT39, 1ST DOWN SUMMIT (Gordan, Jesiah).         Wade, Destin pass incomplete to Wade, Keaton, QB hurry by Taylor, Eric.         Wade, Destin rush for no gain to the SUMMIT39 (Gaines, Theron; Cole, Caleb).         Pierce, Brady rush for loss of 1 yard to the SUMMIT38 (McLaurin, Ethan).         Timeout OAKLAND, clock 01:42.         Pierce, Brady punt 32 yards to the OAKLAND30, James, Jordan return 4 yards to the OAKLAND34 (Byrd, Aden). <i>A plays, 18 yards, 1:51</i> rt at 01:32. <i>A plays, 18 yards, 1:51</i> Timeout OAKLAND, clock 01:24.         James, Jordan rush for 5 yards to the OAKLAND47, 1ST DOWN OAKLAND (Turner, Jacob).	R8 P9 P10
1-10 Summit 20 1-10 Summit 39 2-10 Summit 39 3-10 Summit 39 4-11 Summit 38 4-11 Summit 38 0AKLAND drive sta 1-10 Oakland 2-5 Oakland 1-10 Oakland 2-10 Oakland 1-10 Summit 1-10 Summit 1-10 Summit 1-10 Summit	8 plays, 53 yards, 3:14         Rogers, Avery kickoff 60 yards to the SUMMIT0, touchback.         : at 03:23.         Wade, Destin rush for 19 yards to the SUMMIT39, 1ST DOWN SUMMIT (Gordan, Jesiah).         Wade, Destin pass incomplete to Wade, Keaton, QB hurry by Taylor, Eric.         Wade, Destin rush for no gain to the SUMMIT39 (Gaines, Theron; Cole, Caleb).         Pierce, Brady rush for loss of 1 yard to the SUMMIT38 (McLaurin, Ethan).         Timeout OAKLAND, clock 01:42.         Pierce, Brady punt 32 yards to the OAKLAND30, James, Jordan return 4 yards to the OAKLAND34 (Byrd, Aden). <i>A plays, 18 yards, 1:51</i> rt at 01:32. <i>A plays, 18 yards, 1:51</i> Timeout OAKLAND, clock 01:24.         James, Jordan rush for 5 yards to the OAKLAND47, 1ST DOWN OAKLAND (Turner, Jacob).	R8 P9 P10
1-10 Summit 20 1-10 Summit 39 2-10 Summit 39 3-10 Summit 39 4-11 Summit 38 4-11 Summit 38 0AKLAND drive sta 1-10 Oakland 2-5 Oakland 1-10 Oakland 2-10 Oakland 1-10 Summit 1-10 Summit 1-10 Summit 1-10 Summit	8 plays, 53 yards, 3:14         Rogers, Avery kickoff 60 yards to the SUMMIT0, touchback.         : at 03:23.         Wade, Destin rush for 19 yards to the SUMMIT39, 1ST DOWN SUMMIT (Gordan, Jesiah).         Wade, Destin rush for 19 yards to the SUMMIT39 (Gaines, Theron: Cole, Caleb).         Pierce, Brady rush for loss of 1 yard to the SUMMIT38 (McLaurin, Ethan).         Timeout OAKLAND, clock 01:42.         Pierce, Brady punt 32 yards to the OAKLAND30, James, Jordan return 4 yards to the OAKLAND34 (Byrd, Aden).         4 plays, 18 yards, 1:51         rt at 01:32.         134 James, Jordan rush for 5 yards to the OAKLAND39 (Jameson, Finley).         39 James, Jordan rush for 5 yards to the OAKLAND47, 1ST DOWN OAKLAND (Turner, Jacob).         47 Hewitt, Kade pass incomplete to James, Jordan for 25 yards to the SUMMIT28, 1ST DOWN OAKLAND, out-of-bounds (Dippold, John).         28 Hewitt, Kade pass complete to James, Khalil for 14 yards to the SUMMIT14, 1ST DOWN OAKLAND, TOUCHDOWN, clock 00:24.         03 Rogers, Avery kickoff 60 yards to the SUMMIT 12         04KLAND, TOUCHDOWN, clock 00:24.         03 Rogers, Avery kickoff 60 yards to the SUMMIT 12         04KLAND, TOUCHDOWN, clock 00:24.         03 Rogers, Avery kickoff 60 yards to the SUMMIT0, touchback.         : at 00:24.         Wade, Destin rush for no gain to the SUMMIT20 (Gaines, Theron).         End of half, clock 00:00.	R8 P9 P10
1-10 Summit 20 1-10 Summit 39 2-10 Summit 39 3-10 Summit 39 4-11 Summit 38 4-11 Summit 38 0AKLAND drive sta 1-10 Oakland 2-5 Oakland 1-10 Oakland 2-10 Oakland 1-10 Summit 1-10 Summit 1-10 Summit 1-10 Summit	<i>B plays, 53 yards, 3:14</i> cat 03:23.Wade, Destin rush for 19 yards to the SUMMIT39, 1ST DOWN SUMMIT (Gordan, Jesiah).Wade, Destin pass incomplete to Wade, Keaton, QB hurry by Taylor, Eric.Wade, Destin rush for no gain to the SUMMIT39 (Gaines, Theron; Cole, Caleb).Pierce, Brady rush for loss of 1 yard to the SUMMIT38 (McLaurin, Ethan).Timeout OAKLAND, clock 01:42.Pierce, Brady punt 32 yards to the OAKLAND30, James, Jordan return 4 yards to theOAKLAND34 (Byrd, Aden). <i>A plays, 18 yards, 1:51</i> rt at 01:32.34 James, Jordan rush for 5 yards to the OAKLAND39 (Jameson, Finley).39 Timeout OAKLAND, clock 01:24.39 James, Jordan rush for 5 yards to the OAKLAND39 (Jameson, Finley).19 James, Jordan rush for 8 yards to the OAKLAND47, 1ST DOWN OAKLAND (Turner, Jacob).47 Hewitt, Kade pass incomplete to Horton, Isaiah.47 Hewitt, Kade pass complete to James, Jordan for 25 yards to the SUMMIT28, 1ST DOWN OAKLAND, out-of-bounds (Dippold, John).28 Hewitt, Kade pass complete to Horton, Isaiah for 14 yards to the SUMMIT0, 1ST DOWN OAKLAND (Pierce, Brady:Turner, Jacob).OAKLAND 28, SUMMIT 12 6 plays, 66 yards, 1:08 Rogers, Avery kick attempt qood.OAKLAND 28, SUMMIT 12 6 plays, 66 yards, 1:08 Rogers, Avery kickoff 60 yards to the SUMMIT0, touchback.: at 00:24.Wade, Destin rush for no gain to the SUMMIT20 (Gaines, Theron).	R8 P9 P10

# Play-by-Play Summary (2nd quarter) SUMMIT vs OAKLAND (Dec 4, 2021 at Chattanooga, TN)

		Time		1st D	owns	;	Convers	ions			
Quarter Summary	Score	Poss	R	Ρ	Х	Т	3rd	4th	Rushing	Passing	Penalties
SUMMIT	6	07:38	5	0	0	5	2-3	0-0	15-103	0-2-0-0	1-16
OAKLAND	14	04:22	4	3	0	7	1-1	0-0	10-66	3-4-0-53	0-0

# Quickie Statistics (Halftime) SUMMIT vs OAKLAND (Dec 4, 2021 at Chattanooga, TN)

	SUMMIT	OAKLAND
Score	12	28
FIRST DOWNS	12	11
RUSHES-YARDS (NET)	26-176	16-128
PASSING YDS (NET)	43	124
Passes Att-Comp-Int	9-4-0	5-4-0
TOTAL OFFENSE PLAYS-YARDS	35-219	21-252
Fumble Returns-Yards	0-0	0-0
Punt Returns-Yards	0-0	1-4
Kickoff Returns-Yards	2-26	2-35
Interception Returns-Yards	0-0	0-0
Punts (Number-Avg)	1-32.0	0-0.0
Fumbles-Lost	0-0	0-0
Penalties-Yards	3-31	2-30
Possession Time	16:23	07:37
Third-Down Conversions	4 of 6	2 of 2
Fourth-Down Conversions	0 of 1	0 of 0

OAKLAND

#### SUMMIT

Rushing	No. Gain Loss Net TD Lg Avg	Rushing I	No. Gain Loss Ne	
Wade, Destin	16 104 0 104 1 32 6.5	James, Jordan	10 74 2 72	2 2 29 7.2
Wade, Keaton	7 62 1 61 1 17 8.7	Patterson, A.	6 57 1 56	5 0 22 9.3
Pierce, Brady	3 13 2 11 0 13 3.7			
Passing	C-A-I Yds TD Long Sack	Passing	C-A-I Yds T	D Long Sack
Wade, Destin	4-9-0 43 0 17 0	Hewitt, Kade	4-5-0 124	2 71 0
				_ /. 0
Receiving	No. Yards TD Long	Receiving	No. Yards TD	Long
Pierce, Brady	2 16 0 14	Patterson, A.	1 71 1	71
Harvey, Austin	1 17 0 17	James, Jordan	1 25 0	25
Shake, Tanner	1 10 0 10	James, Khalil	1 14 1	14
onake, runner	1 10 0 10	Horton, Isaiah	1 14 0	14
			1 14 0	17
Punting	No. Yds Avg Long In20 TB	Punting I	No. Yds Avg L	ong In20 TB
Pierce, Brady	1 32 32.0 32 0 0	<u>i unting</u>		ong mzo rb
Ficice, Drady	1 52 52.0 52 0 0			
Punt Returns	No. Yards TD Long	Punt Returns	No. Yards TD	Long
		James, Jordan	1 4 0	4
Kick Returns	No. Yards TD Long	Kick Returns	No. Yards TD	Long
McNeilly, Luke	1 12 0 12	Bell, Mason	1 15 0	15
King, Brandon	1 14 0 14	Taylor, Eric	1 20 0	20
rang, brandon		10,000, 2000	. 20 0	20
Tackles	UA-A Total Sacks TFL	Tackles	UA-A Total Sac	ks TFL
Pierce, Brady	3-2 4.0 0.0 0.0	Gaines, Theron	4-5 6.5 (	0.0 0.0
Turner, Jacob	1-4 3.0 0.0 0.0	Taylor, Eric	4-1 4.5 (	0.0 0.0
Jameson, Finley	2-1 2.5 0.0 1.0	King, Dylan		0.0 0.0
Byrd, Aden	2-1 2.5 0.0 0.0	Ellison, S.		0.0 1.0
Qtr Time	Scoring Play			V-H
1st 07:27	SUMMIT - Wade, Keaton 17 yd run (Cra	ne, Ryan kick failed),	9-79 4:41	6 - 0
04:23	OAKLAND - James, Jordan 29 yd run (R			6 - 7
00:59	OAKLAND - Patterson, A. 71 yd pass from Hewitt, Kade			6 - 14
2nd 06:46	SUMMIT - Wade, Destin 2 yd run (Wade			12 - 14
03:23	OAKLAND - James, Jordan 5 yd run (Ro			12 - 21
00:24	OAKLAND - James, Khalil 14 yd pass from Hewitt, Kad			12 - 28
00.24	or include Samos, knain 14 ya passironi newill, kau			12 - 20

# Play-by-Play Summary (3rd quarter) SUMMIT vs OAKLAND (Dec 4, 2021 at Chattanooga, TN)

<ul> <li>Hall, James kickoff 60 yards to the OAKLANDD, touchback.</li> <li>OAKLAND (here start at 12:00.</li> <li>1-10 Oakland 20 James, Jordan rush for 13 yards to the OAKLAND33, IST DOWN OAKLAND (Byrd, Aden).</li> <li>2-6 Oakland 37 Patterson, A. rush for loss of 2 yards to the OAKLAND38 (Jameson, Finley Wade, Keaton).</li> <li>2-6 Oakland 38 Rogers, Avery punt 17 yards to the OAKLAND38 (Jameson, Finley Wade, Keaton).</li> <li>4-5 Oakland 35 James, Jordan rush for 3 yards to the OAKLAND38 (Jameson, Finley Wade, Keaton).</li> <li>4-5 Oakland 35 James, Jordan rush for 3 yards to the OAKLAND38 (Jameson, Finley Wade, Keaton).</li> <li>4-5 Oakland 40 Wade, Destin pass complete to King, Brandon for 5 yards to the 50 yardline.</li> <li>2-10 Oakland 41 Wade, Destin nuch for 4 yards to the OAKLAND21 (Toylor, Finley).</li> <li>2-10 Oakland 41 Wade, Destin nuch for no gain to the OAKLAND21 (Toylor, Finley).</li> <li>2-10 Oakland 30 Wade, Destin rush for no gain to the OAKLAND20 vul-of-bounds (Gaines, Theron), PENALTY VIS OAKLAND30, IST DOWN SUMMIT.</li> <li>2-10 Oakland 30 Wade, Destin rush for 1 yards to the OAKLAND20, Vul-of-bound (Gaines, Theron), PENALTY X15 OAklaND3 (Wade, Destin rush for 1 yards to the OAKLAND20, SI DOWN SUMMIT.</li> <li>2-10 Oakland 14 Wade, Destin rush for 13 yards to the OAKLAND3, IST DOWN SUMMIT.</li> <li>2-10 Oakland 14 Wade, Destin rush for 13 yards to the OAKLAND20, SI DOWN SUMMIT.</li> <li>2-10 Oakland 14 Wade, Destin rush for 15 yards to the OAKLAND20, SI DOWN SUMMIT.</li> <li>2-10 Oakland 14 Wade, Destin rush for 15 yards to the OAKLAND20, Hurry by Taylor, Finle.</li> <li>2-6 Oakland 60 Wade, Keaton rush for 1 yards to the OAKLAND20, Caleb: Ellison, S.).</li> <li>2-6 Oakland 60 Wade, Destin rush for 1 syrds to the OAKLAND20, Hurry by Taylor, Finle.</li> <li>2-6 Oakland 60 Wade, Destin rush for 19 yards to the OAKLAND20, Hurry by Taylor, Finle.</li> <li>2-6 Oakland 25 James, Jordan rush for 14 yards to the OAK</li></ul>	2-10 Summit 20 SUMMIT ball on SUMMIT40.		
<ul> <li>1-10 Oakland 20 James, Jordan rush for 13 yards to the OAKLAND33, 1ST DOWN OAKLAND (Byrd, Aden).</li> <li>P12</li> <li>P14</li> <li>P14</li> <li>P14</li> <li>P14</li> <li>P14</li> <li>P14</li> <li>P24</li> <li>P2</li></ul>	Hall, James kickoff 60 yards to the OAKLANDO, touchback.		
<ul> <li>1-10 Oakland 33 James, Jordan rush for 14 yards to the OAKLAND37 (Jameson, Finley: Wade, Keaton).</li> <li>3-8 Oakland 35 James, Jordan rush for 3 yards to the OAKLAND38 (Jameson, Finley: Wade, Keaton).</li> <li>4-5 Oakland 38 Regers, Avery punt 17 yards to the OAKLAND38 (Jameson, Finley: Wade, Keaton).</li> <li>4-5 Oakland 38 Regers, Avery punt 17 yards to the OAKLAND37 (Taylor, Fic).</li> <li>3-2 Oakland 41 Wade, Destin rush for 3 yards to the OAKLAND47 (Taylor, Fic).</li> <li>3-2 Oakland 41 Wade, Destin rush for 3 yards to the OAKLAND47 (Taylor, Fic).</li> <li>3-2 Oakland 41 Wade, Destin rush for 4 yards to the OAKLAND30 (Bullard, Adrien).</li> <li>3-10 Oakland 30 Wade, Destin rush for 1 yards to the OAKLAND30 (Bullard, Adrien).</li> <li>3-10 Oakland 30 Wade, Destin rush for 1 yards to the OAKLAND30 (Bullard, Adrien).</li> <li>3-10 Oakland 30 Wade, Destin rush for 1 yards to the OAKLAND30 (Bullard, Adrien).</li> <li>3-10 Oakland 30 Wade, Destin rush for 1 yards to the OAKLAND3, IST DOWN SUMMIT (King, Dylan: Smith, OAklaND30 (Bullard, Adrien).</li> <li>3-10 Oakland 41 Wade, Destin rush for 11 yards to the OAKLAND3, IST DOWN SUMMIT, (King, Dylan: Smith, Korey).</li> <li>1-10 Oakland 14 Wade, Destin rush for 11 yards to the OAKLAND6 (Taylor, Fric).</li> <li>3-6 Oakland 50 Wade, Destin rush for 12 yards to the OAKLAND6, Taylor, Fric.</li> <li>3-6 Oakland 50 Wade, Destin rush for 2 yards to the OAKLAND5 (Salmes, Theron), PENALTY XIS OAKLAND 6 Wade, Destin rush for 12 yards to the OAKLAND6, Taylor, Fric.</li> <li>3-6 Oakland 50 Wade, Destin rush for 2 yards to the OAKLAND6, Taylor, Fric.</li> <li>3-6 Oakland 50 Wade, Destin rush for 12 yards to the OAKLAND5 (Salmeson, Finley).</li> <li>3-6 Oakland 50 Wade, Destin rush for 2 yards to the OAKLAND6 (Taylor, Fric).</li> <li>4-6 Oakland 50 Wade, Destin rush for 2 yards to the OAKLAND5 (Salmeson, Finley).</li> <li>3-6 Oakland 20 Hollis, D. pass attempt falled.</li> <li>0AKLAND</li></ul>			
<ul> <li>2-6 Oakland 37 Patterson, A. rush for loss of 2 yards to the OAKLAND38 (ameson, Finley: Wade, Keaton, ).</li> <li>4-5 Oakland 38 Rogers, Avery punt 17 yards to the SUMMIT45, out.of-bounds.</li> <li>4-5 Oakland 38 Rogers, Avery punt 17 yards to the SUMMIT45, out.of-bounds.</li> <li>4-5 Oakland 38 Rogers, Avery punt 17 yards to the SUMMIT45, out.of-bounds.</li> <li>4-5 Oakland 38 Rogers, Avery punt 17 yards to the SUMMIT45, out.of-bounds.</li> <li>4-5 Oakland 48 Rogers, Avery punt 17 yards to the SUMMIT45, out.of-bounds.</li> <li>2-6 Summit 50 Wade, Destin rush for 5 yards to the OAKLAND31 (King, Dylan).</li> <li>R13</li> <li>1-10 Oakland 41 Wade, Destin pass complete to Pierce, Brady for 10 yards to the OAKLAND31, fumble forced</li> <li>P14 by Uity, Chandler, Imple by Pierce, Brady for 10 yards to the OAKLAND31, fumble forced</li> <li>P14 Doakland 30 Wade, Destin rush for no gain to the OAKLAND30 (Bullard, Adrien).</li> <li>2-10 Oakland 30 Wade, Destin rush for no gain to the OAKLAND30 (Bullard, Adrien).</li> <li>2-10 Oakland 14 Hade, Destin rush for 11 yards to the OAKLAND3, 1ST DOWN SUMMIT.</li> <li>1-10 Oakland 14 Wade, Destin rush for 11 yards to the OAKLAND3, 1ST DOWN SUMMIT, King, Dylan; Smith, Korey).</li> <li>1-6 Oakland 03 Wade, Destin rush for As yards to the OAKLAND6 (Taylor, Eric).</li> <li>2-6 Oakland 04 Wade, Destin rush for 4 yards to the OAKLAND5 (Taylor, Eric).</li> <li>2-6 Oakland 04 Wade, Destin rush for 5 yards to the OAKLAND5 (Sugards, 5.3).</li> <li>1-10 Oakland 21 Holls, D. pass attempt failed.</li> <li>1-10 Oakland 23 Holls, D. pass, Jordan rush for 5 yards to the OAKLAND2 (Jawres, Finley).</li> <li>1-10 Oakland 23 James, Jordan rush for 5 yards to the OAKLAND3, TDOWN SUMMIT Stallen (Pierce, Brady).</li> <li>2-10 Oakland 24 Holls, D. pass, attempt failed.</li> <li>1-10 Oakland 24 Holls, D. pass attempt failed.</li> <li>1-10 Oakland 25 James, Jordan rush for 5 yards to the OAKLAND3, TDOWN O</li></ul>		R12	
<ul> <li>3-8 Oakland 35 James, Jordan rush for 3 yards to the OAKLAND38 (Jameson, Finley, Wade, Keaton).</li> <li>4-5 Oakland 38 Rogers, Avery punt 17 yards to the SUMMIT 5, out-of-bounds.</li> <li>4-7 Oakland 38 Rogers, Avery punt 17 yards to the OAKLAND4, Taylor, Fric).</li> <li>3-2 Oakland 41 Wade, Destin pass complete to King, Brandon for 5 yards to the 50 yardline.</li> <li>2-5 Summit 50 Wade, Destin rush for 3 yards to the OAKLAND41, TST DOWN SUMMIT (King, Dylan).</li> <li>R13</li> <li>1-10 Oakland 41 Wade, Destin pass complete to Pierce, Brady for 10 yards to the OAKLAND3, IST, Immble forced P14 by Lilly, Chandler, fumble by Pierce, Brady recovered by SUMMIT Harvey, Austin at OAKLAND30 Wade, Destin rush for 1 og aln to the OAKLAND30 (Bullard, Adrien).</li> <li>2-10 Oakland 30 Wade, Destin rush for 10 yards to the OAKLAND30 (Bullard, Adrien).</li> <li>2-10 Oakland 14 Wade, Destin rush for 11 yards to the OAKLAND30, USUMMIT (King, Dylan: Smith, Korey).</li> <li>1-10 Oakland 14 Wade, Destin rush for 10 say to the OAKLAND3, TST DOWN SUMMIT, King, Dylan: Smith, Karey).</li> <li>1-6 Oakland 03 Wade, Destin rush for loss of 3 yards to the OAKLAND3, TDOWN SUMMIT, King, Dylan: Smith, Karey).</li> <li>1-6 Oakland 14 Wade, Destin rush for loss of 3 yards to the OAKLAND3, TDOWN SUMMIT, King, Dylan: Smith, Karey).</li> <li>1-6 Oakland 03 Wade, Destin rush for 2 kards to the OAKLAND2 (Cole, Caleb: Elison, S.).</li> <li>4-6 Oakland 04 Wade, Destin rush for 2 byards to the OAKLAND2, TDOWN, Lick 03:58.</li> <li>1-6 Oakland 03 Hollis, D, pass attempt failed.</li> <li>110 Oakland 20 James, Jordan rush for 5 yards to the OAKLAND2 (Sumeson, Finley).</li> <li>2-5 Oakland 04 Wade, Destin rush for 2 yards to the OAKLAND25 (Jameson, Finley).</li> <li>2-5 Oakland 25 James, Jordan rush for 12 yards to the OAKLAND24, TST DOWN OAKLAND James, Jordan at OAKLAND32.</li> <li>110 Oakland 21 James, Jordan rush for 12 yards to the OAKLAND24, TST DOWN OAKLAND James,</li></ul>			
<ul> <li>4-5 0akland 38 Rogers, Avery punt 17 yards to the SUMMIT45, out-of-bounds. <i>Aplays</i>: 78 yards 2:32</li> <li>SUMMIT drive start at 09:28. 1-10 Summit 45 Wade, Destin pass complete to King. Brandon for 5 yards to the 50 yardline. 2-5 Summit 50 Wade, Destin rush for 3 yards to the 0AKLAND47 (Taylor, Fric). 3-2 0akland 41 Wade, Destin nush for 6 yards to the 0AKLAND41, TST DOWN SUMMIT (King, Dylan). R13 1-10 0akland 41 Wade, Destin rush for 10 the 0AKLAND30 (Bullard, Adrien). 2-10 0akland 30 Wade, Destin rush for 1 yard to the 0AKLAND30 (Bullard, Adrien). 2-10 0akland 30 Wade, Destin rush for 11 yards to the 0AKLAND30 (Bullard, Adrien). 2-10 0akland 41 1st and 10. 1-10 0akland 41 tist and 10. 1-10 0akland 41 tist and 10. 1-10 0akland 41 tist and 10. 1-10 0akland 41 Wade, Destin rush for 11 yards to the 0AKLAND30 (Bullard, Adrien). 2-6 0akland 03 Wade, Destin rush for 11 yards to the 0AKLAND3, 1ST DOWN SUMMIT. 1-10 0akland 41 Wade, Destin rush for 1 yards to the 0AKLAND2, out-of-bounds (Gialer, Eric). 2-6 0akland 05 Wade, Destin rush for 1 yards to the 0AKLAND2 (Dole, Clabe, Ellison, S.). 4-6 0akland 02 Wade, Destin rush for 2 yards to the 0AKLAND2 (Dole, Clabe, Ellison, S.). 4-6 0akland 02 Wade, Destin rush for 2 yards to the 0AKLAND2 (Dole, Clabe, Ellison, S.). 4-6 0akland 02 Wade, Destin rush for 5 yards to the 0AKLAND2 (Dole, Clabe, Ellison, S.). 4-6 0akland 02 James, Jordan rush for 5 yards to the 0AKLAND2 (Dole, Clabe, Ellison, S.). 4-10 0akland 20 James, Jordan rush for 5 yards to the 0AKLAND2 (Slameson, Finley). 1-10 0akland 20 James, Jordan rush for 1 yards to the 0AKLAND39, IST DOWN 0AKLAND James, Jordan at 0AKLAND32. 2-17 0akland 31 Hewitt, Kade pass intercepted by Urrner, Jacob return 2 yards to the 0AKLAND39, IST DOWN 0AKLAND James, Jordan at 0AKLAND32. 2-17 0akland 34 Hewitt, Kade pass intercepted by Urrner, Jacob return 2 yards to the 0AKLAND39. 3-10 0akland 34 Hewitt, Kade pass incomplete to King, Brandon. 2-10 0akland 34 Wade, Destin pass incomplete to King, Br</li></ul>			
<ul> <li><i>4 plays</i>; <i>18 yards</i>; <i>2:32</i></li> <li>SUMMIT drive start at 09:28.</li> <li>1-10 Summit 50 Wade, Destin pass complete to King, Brandon for 5 yards to the 50 yardline.</li> <li>2-5 Summit 50 Wade, Destin rush for 3 yards to the OAKLAND41, 1ST DOWN SUMMIT (King, Dylan).</li> <li>R13</li> <li>1-10 Oakland 41 Wade, Destin pass complete to therce, Brady recovered by SUMMIT Harvey, Austin at OAKLAND30 Wade, Destin rush for no gain to the OAKLAND30 (to 10 yards to the OAKLAND31, Tumbre forced P14 by Lilly, Chandler, fumble by Pierce, Brady recovered by SUMMIT Harvey, Austin at OAKLAND30 Wade, Destin rush for no gain to the OAKLAND30 (Bullard, Adrien).</li> <li>2-10 Oakland 30 Wade, Destin rush for 11 yards to the OAKLAND30 (Bullard, Adrien).</li> <li>2-10 Oakland 14 Made, Destin rush for 11 yards to the OAKLAND3, IST DOWN SUMMIT.</li> <li>1-10 Oakland 14 Made, Destin rush for 11 yards to the OAKLAND2, other Eric).</li> <li>2-G Oakland 03 Wade, Destin rush for 11 yards to the OAKLAND2 (ref. C. Edeb, Ellison, S.).</li> <li>1-10 Oakland 14 Made, Destin rush for 19 yards to the OAKLAND2 (Cole, Caleb, Ellison, S.).</li> <li>4-G Oakland 04 Wade, Destin rush for 2 yards to the OAKLAND2 (Cole, Caleb, Ellison, S.).</li> <li>4-G Oakland 04 Wade, Exeton rush for 2 yards to the OAKLAND2 (Cole, Caleb, Ellison, S.).</li> <li>4-G Oakland 02 Wade, Destin rush for 5 yards to the OAKLAND2 (Cole, Caleb, Ellison, S.).</li> <li>4-G Oakland 03 Wade, Reaton rush for 4 yards to the OAKLAND2, S. 2000, S.5.8.</li> <li>1-10 Oakland 20 James, Jordan rush for 5 yards to the OAKLAND2, S. 2000, S.5.8.</li> <li>1-10 Oakland 33 TEAM rush for no gain to the OAKLAND3, ST DOWN OAKLAND James, Jordan at 0AKLAND32.</li> <li>2-5 Oakland 25 James, Jordan rush for 4 yards to the OAKLAND34.</li> <li>1-10 Oakland 31 TEAM rush for no gain to the OAKLAND34.</li> <li>1-10 Oakland 32 James, Jordan rush for 14 yards to the OAKLAND35.</li> <li>1-10 Oakland 32 James, Jordan r</li></ul>			
<ul> <li>SUMMIT drive start at 09:28.</li> <li>1-00 Summit 45 Wade, Destin pass complete to King, Brandon for 5 yards to the 50 yardline.</li> <li>2-5 Summit 50 Wade, Destin rush for 3 yards to the OAKLAND41, 1ST DOWN SUMMIT (King, Dylan).</li> <li>R13</li> <li>1-10 Oakland 41 Wade, Destin rush for 6 yards to the OAKLAND41, 1ST DOWN SUMMIT Harvey, Austin at OAKLAND30, 1ST DOWN SUMMIT.</li> <li>1-10 Oakland 30 Wade, Destin rush for 1 yard to the OAKLAND30 (Bullard, Adrien).</li> <li>2-10 Oakland 30 Wade, Destin rush for 1 yard to the OAKLAND29, out-of-bounds (Gaines, Theron), PENALTY X15 OAKLAND 20 and 44.</li> <li>1-10 Oakland 14 tst and 10.</li> <li>1-10 Oakland 14 tst and 10.</li> <li>1-10 Oakland 14 Wade, Destin rush for 11 yards to the OAKLAND3, IST DOWN SUMMIT.</li> <li>1-10 Oakland 14 Wade, Destin rush for 11 yards to the OAKLAND3, FIF DOWN SUMMIT.</li> <li>1-10 Oakland 14 Wade, Destin rush for 11 yards to the OAKLAND3, IST DOWN SUMMIT.</li> <li>1-10 Oakland 14 Wade, Destin rush for 11 yards to the OAKLAND2.</li> <li>1-26 Oakland 05 Wade, Destin rush for 2 yards to the OAKLAND2.</li> <li>1-30 Oakland 64 Wade, Destin rush for 2 yards to the OAKLAND2.</li> <li>1-10 Oakland 14 Wade, Destin rush for 2 yards to the OAKLAND2.</li> <li>1-10 Oakland 02 Wade, Destin rush for 5 yards to the OAKLAND2.</li> <li>1-10 Oakland 03 Hollis, D. pass attempt failed.</li> <li>1/ <i>Joys S5 30</i></li> <li>1-10 Oakland 25 James, Jordan rush for 5 yards to the OAKLAND25.</li> <li>1-10 Oakland 25 James, Jordan rush for 5 yards to the OAKLAND25.</li> <li>1-10 Oakland 25 James, Jordan rush for 5 yards to the OAKLAND25.</li> <li>1-10 Oakland 25 James, Kinkli rush for 2 yards to the OAKLAND25.</li> <li>1-10 Oakland 25 James, Jordan rush for 5 yards to the OAKLAND25.</li> <li>1-10 Oakland 21 James, Jordan rush for 2 yards to the OAKLAND24.</li> <li>1-10 Oakland 21 James, Kikuli rush for 2 yards to the OAKLAND24.</li> <li>1-10 Oaklan</li></ul>	4-5 Oakland 38 Rogers, Avery punt 17 yards to the SUMMIT45, out-of-bounds.		
<ul> <li>1-10 Summit 5 Wade, Destin pass complete to King, Brandon for 5 yards to the S0 yardline.</li> <li>2-5 Summit 50 Wade, Destin rush for 3 yards to the OAKLAND47 (Taylor, Eric).</li> <li>3-2 Oakland 41 Wade, Destin pass complete to Pierce, Brady for 10 yards to the OAKLAND31, fumble forced P14 by Lilly, Chandier, fumble by Pierce, Brady recovered by SUMMIT Harvey, Austin at OAKLAND30 and Wade, Destin rush for no gain to the OAKLAND29, out-of-bounds (Gaines, Theron), PENALTY X15 OAKLAND delt, Destin rush for no gain to the OAKLAND29, out-of-bounds (Gaines, Theron), PENALTY X15 OAKLAND delt, Destin rush for no gain to the OAKLAND29, out-of-bounds (Gaines, Theron), PENALTY X15 OAKLAND delt, Destin rush for 1 yards to the OAKLAND29, out-of-bounds (Gaines, Theron), PENALTY X15 OAKLAND delt, Destin rush for 11 yards to the OAKLAND2, Out-of-bounds (Gaines, Theron), PENALTY X15 OAKLAND delt, Destin rush for 11 yards to the OAKLAND2 (Cale): Ellison, S1, Cale).</li> <li>1-10 Oakland 14 Wade, Destin rush for 11 yards to the OAKLAND4 (Taylor, Eric).</li> <li>2-6 Oakland 05 Wade, Destin rush for 1 yards to the OAKLAND5 (Cale): Ellison, S1, Cale).</li> <li>2-6 Oakland 06 Wade, Bestin rush for 2 yards to the OAKLAND2 (Cale): Ellison, S1, Cale).</li> <li>2-6 Oakland 02 Wade, Destin rush for 2 yards to the OAKLAND2 (Cale): Ellison, S1, Cale).</li> <li>2-6 Oakland 02 Wade, Destin rush for 5 yards to the OAKLAND2 (Cale): Ellison, S1, Cale).</li> <li>2-7 Oakland 20 James, Jordan rush for 1 yards to the OAKLAND2 (Line S0, S8.</li> <li>1-10 Oakland 20 James, Jordan rush for 5 yards to the OAKLAND2 (Jameson, Finley).</li> <li>2-5 Oakland 20 James, Jordan rush for 5 yards to the OAKLAND23, F370 Hall, James Kickoff 60 yards to the OAKLAND23, IST DOWN OAKLAND (Pierce, Brady).</li> <li>3-15 Oakland 31 James, Jordan rush for 2 yards to the OAKLAND24, Turner, Jacob return 2 yards to the OAKLAND34, S17 DOWN OAKLAND (Pierce, Brady).</li> <li>3-10 Oakland 32 James, Jordan rush for 2 y</li></ul>			
<ul> <li>2-5 Summit 50 Wade, Destin rush for 3 yards to the OAKLAND41, 1ST DOWN SUMMIT (King, Dylan). R13</li> <li>1-10 Oakland 41 Wade, Destin pass complete to Pierce, Brady for 10 yards to the OAKLAND31, fumble forced P14 by Ully, Chandler, fumble by Pierce, Brady recovered by SUMMIT Harvey, Austin at OAKLAND30, 1ST DOWN SUMMIT.</li> <li>1-10 Oakland 30 Wade, Destin rush for 10 gard to the OAKLAND30 (Bullard, Adrien).</li> <li>2-10 Oakland 30 Wade, Destin rush for 10 gard to the OAKLAND30, Gullard, Adrien).</li> <li>2-10 Oakland 14 Tist and 10.</li> <li>1-10 Oakland 14 Wade, Destin rush for 1 yards to the OAKLAND3, IST DOWN SUMMIT.</li> <li>1-10 Oakland 14 Wade, Destin rush for 10 yards to the OAKLAND3, ULL, ST DOWN SUMMIT.</li> <li>1-10 Oakland 14 Wade, Destin rush for 10 yards to the OAKLAND4, IST DOWN SUMMIT.</li> <li>1-10 Oakland 14 Wade, Destin rush for loss of 3 yards to the OAKLAND5 (Taylor, Eric).</li> <li>2-6 Oakland 03 Wade, Destin rush for 2 yards to the OAKLAND5 (Caleb: Elliosn, S.).</li> <li>4-6 Oakland 04 Wade, Keaton rush for 2 yards to the OAKLAND2, OLUCHDOWN, clock 03:58.</li> <li>1-6 Oakland 20 Wade, Eastin rush for 5 yards to the OAKLAND2, TOUCHDOWN, clock 03:58.</li> <li>1-6 Oakland 23 Hollis, D. pass attempt failed.</li> <li>0AKLAND28, SUMMIT 18</li> <li>11.0 Oakland 24 James, Jordan rush for 5 yards to the OAKLAND2, ULCHDOWN, clock 03:58.</li> <li>1-10 Oakland 25 James, Jordan rush for 5 yards to the OAKLAND2, TOUCHDOWN, Clock 03:58.</li> <li>1-10 Oakland 25 James, Jordan rush for 14 yards to the OAKLAND2, SUMMIT 18</li> <li>11.10 Oakland 26 James, Jordan rush for 14 yards to the OAKLAND27.</li> <li>11.10 Oakland 27 James, Jordan rush for 14 yards to the OAKLAND27.</li> <li>11.10 Oakland 28 James, Jordan rush for 14 yards to the OAKLAND27.</li> <li>11.10 Oakland 32 James, Jordan rush for 14 yards to the OAKLAND27.</li> <li>11.10 Oakland 32 James, Stroamplete to King, Brandon.</li> <li>11.10 Oaklan</li></ul>			
<ul> <li>3-2 Oakland 47 Wade, Destin rush for 6 yards to the OAKLAND21, 15T DOWN SUMMIT (King, Dylan). R13</li> <li>1-10 Oakland 41 Wade, Destin pass complete to Pierce, Brady for 10 yards to the OAKLAND31, fumble forced by Lilly, Chandler, fumble by Pierce, Brady recovered by SUMMIT Harvey, Austin at OAKLAND30 Wade, Destin rush for 1 yard to the OAKLAND30 (Bullard, Adrien).</li> <li>2-10 Oakland 30 Wade, Destin rush for 1 yards to the OAKLAND3, 15T DOWN SUMMIT.</li> <li>1-10 Oakland 14 1st and 10.</li> <li>1-10 Oakland 14 Wade, Destin rush for 1 yards to the OAKLAND3, 1ST DOWN SUMMIT. (King, Dylan; Smith, Korey).</li> <li>1-6 Oakland 14 Wade, Destin rush for 1 by ards to the OAKLAND3, ST DOWN SUMMIT (King, Dylan; Smith, Korey).</li> <li>1-6 Oakland 06 Wade, Destin rush for 2 yards to the OAKLAND6 (Taylor, Eric).</li> <li>2-6 Oakland 06 Wade, Destin rush for 2 yards to the OAKLAND2, OB, Caleb; Ellison, S.).</li> <li>4-6 Oakland 02 Wade, Destin rush for 2 yards to the OAKLAND0, TOUCHDOWN, clock 03:58.</li> <li>1-6 Oakland 02 Wade, Destin rush for 5 yards to the OAKLAND2, functhback.</li> <li>OAKLAND 28, SUMMIT 18</li> <li><i>I 1 Jalys, 55 30</i></li> <li>Hall, James kickoff 60 yards to the OAKLAND2, functhback.</li> <li>OAKLAND 23, James, Jordan rush for 2 yards to the OAKLAND2, functhback.</li> <li>OAKLAND 37 TEAM rush for 12 yards to the OAKLAND3, fumble by TEAM recovered by OAKLAND James, Jordan at OAKLAND32.</li> <li>2-17 Oakland 30 James, Jordan rush for 2 yards to the OAKLAND39, IST DOWN OAKLAND (Pierce, Brady).</li> <li>3-15 Oakland 34 Hewitt, Kade pass intercepted by Turner, Jacob at the OAKLAND4, Turner, Jacob return 2 yards to the OAKLAND34 (Pierce, Brady).</li> <li>3-15 Oakland 34 Hewitt, Kade pass intercepted by Turner, Jacob at the OAKLAND4, Turner, Jacob return 2 yards to the OAKLAND44, Burner, Jacob return 2 yards to the OAKLAND454.</li> <li>SUMMIT drive start at 01:22.</li> <li>1-10 Oakland 39</li> <li>1-10 Oakland 30</li></ul>			
1-10       Oakland 41       Wade, Destin pass complete to Pierce, Brady for 10 yards to the OAKLAND31, fumble forced by Ully, Chandler, fumble by Pierce, Brady recovered by SUMMIT Harvey. Austin at OAKLAND30, 1ST DOWN SUMMIT.       P14         1-10       Oakland 30       Wade, Destin rush for 1 yard to the OAKLAND30, Bullard, Adrien).       X15         2-10       Oakland 14       1st and 10.       Nade. Destin rush for 1 yards to the OAKLAND3, 1ST DOWN SUMMIT.       X15         1-10       Oakland 14       1st and 10.       Nade. Destin rush for 11 yards to the OAKLAND6 (Taylor, Eric).       X15         2-6       Oakland 03       Wade, Destin rush for loss of 3 yards to the OAKLAND6 (Taylor, Eric).       X16         2-6       Oakland 06       Wade, Destin rush for 4 yards to the OAKLAND2 (Cole, Caleb: Ellison, S.).       X16         4-6       Oakland 06       Wade, Destin rush for 4 yards to the OAKLAND0.       NockLAND0.       X16         1-10       Oakland 04       Wade, Destin rush for 4 yards to the OAKLAND0.       Y17 plays. 55 yards 5.30       Y17 plays. 55 yards 5.30         1-6       Oakland 02       James, Jordan rush for 5 yards to the OAKLAND25 (Jameson, Finley).       Y1 plays. JST DOWN OAKLAND (Pierce, Brady).       R13         1-10       Oakland 20       James, Jordan rush for 5 yards to the OAKLAND24 (Pierce, Brady).       R13         1-10       Oakland 20       James, Jordan rush for	2-5 Summit 50 Wade, Destin rush for 3 yards to the OAKLAND47 (Taylor, Eric).		
by Lilly, Chandler, fumble by Pierce, Brady recovered by SUMMIT Harvey, Austin at OAKLAND30, IST DOWN SUMMIT. 1-10 Oakland 30 Wade, Destin rush for no gain to the OAKLAND30 (Bullard, Adrien). 2-10 Oakland 30 Wade, Destin rush for 1 yards to the OAKLAND29, out-of-bounds (Gaines, Theron), PENALTY OAKLAND gersonal foul 15 yards to the OAKLAND3, 1ST DOWN SUMMIT. 1-10 Oakland 14 1st and 10. 1-10 Oakland 14 Wade, Destin rush for 11y ards to the OAKLAND3, 1ST DOWN SUMMIT (King, Dylan; Smith, Korey). 1-6 Oakland 06 Wade, Destin rush for 11 yards to the OAKLAND6 (Taylor, Eric). 2-6 Oakland 06 Wade, Destin rush for 2 yards to the OAKLAND2 (Laylor, Eric). 2-6 Oakland 00 Wade, Destin rush for 2 yards to the OAKLAND2 (Laylor, Eric). 2-6 Oakland 00 Wade, Destin rush for 2 yards to the OAKLAND2 (Laylor, Eric). 2-6 Oakland 02 Wade, Destin rush for 2 yards to the OAKLAND2 (Laylor, Eric). 2-6 Oakland 02 Wade, Destin rush for 2 yards to the OAKLAND2 (Laylor, Eric). 2-6 Oakland 02 Wade, Destin rush for 2 yards to the OAKLAND2 (Laylor, Eric). 2-6 Oakland 02 Wade, Destin rush for 2 yards to the OAKLAND2, Tuchback. 0-AKLAND 21 James kickoff 60 yards to the OAKLAND2 (Laylor, Eric). 2-5 Oakland 02 James, Jordan rush for 5 yards to the OAKLAND2 (Jameson, Finley). 2-5 Oakland 2 James, Jordan rush for 5 yards to the OAKLAND3, furbloack. 0-AKLAND James, Jordan rush for 14 yards to the OAKLAND3, Finley DWN OAKLAND (Pierce, Brady). 3-15 Oakland 31 TEM rush for 2 yards to the OAKLAND39, furble by TEM recovered by OAKLAND James, Jordan at OAKLAND32. 2-17 Oakland 32 James, K-Baill rush for 2 yards to the OAKLAND34 (Pierce, Brady). 3-15 Oakland 34 Hewitt, Kade pass intercepted by Turner, Jacob at the OAKLAND AT, Turner, Jacob return 2 yards to the OAKLAND46 (Burrel), Brandon. 3-10 Oakland 34 Hewitt, Kade pass intercepted by Turner, Jacob XUMMIT sideline interference 5 yards to the 50 yardline, 1st and 10, SUMMIT ball on 50 yardline. 3-6 Jakland 24 Timeout SUMMIT, clock 01:08. 3-10 Oakland 24 Wade, Destin rush for 26 yard			
OAKLAND30, 1ST DOWN SÜMMIT.         1-10       Oakland 30       Wade, Destin rush for 1 yard to the OAKLAND30 (Bullard, Adrien).         2-10       Oakland 30       Wade, Destin rush for 1 yard to the OAKLAND3, 1ST DOWN SUMMIT.         1-10       Oakland 14       Ist and 10.         1-11       Oakland 14       Wade, Destin rush for 11 yards to the OAKLAND3, 1ST DOWN SUMMIT.       R16         1-10       Oakland 14       Wade, Destin rush for 1 yards to the OAKLAND6 (Taylor, Eric).       R16         2-6       Oakland 60       Wade, Destin rush for 4 yards to the OAKLAND2 (Cole, Caleb Ellison, S.).       R16         3-6       Oakland 60       Wade, Destin rush for 4 yards to the OAKLAND2 (Cole, Caleb Ellison, S.).       R1         4-6       Oakland 03       Holls, D. pass attempt failed.       DALAND 28, SUMMI T 18       T1 polys. 55 yards, 5.30         1-10       Oakland 20       James, Jordan rush for 5 yards to the OAKLAND39, 1ST DOWN OAKLAND (Pierce, Brady).       R13         1-10       Oakland 32       James, Jordan rush for 5 yards to the OAKLAND39, 1ST DOWN OAKLAND (Pierce, Brady).       R17         2-5       Oakland 32       James, Jordan rush for 2 yards to the OAKLAND39, 1ST DOWN OAKLAND (Pierce, Brady).       R13         1-10       Oakland 32       James, Jordan rush for 14 yards to the OAKLAND39, 1ST DOWN OAKLAND (Pierce, Brady).       R13		P14	
<ul> <li>1-10 Cakland 30 Wade, Destin rush for no gain to the OAKLAND30 (Bullard, Adrien).</li> <li>2-10 Cakland 30 Wade, Destin rush for 1 yards to the OAKLAND29, out-of-bounds (Gaines, Theron), PENALTY X15 OAKLAND personal foul 15 yards to the OAKLAND14, 1ST DOWN SUMMIT.</li> <li>1-10 Cakland 14 1st and 10.</li> <li>1-10 Cakland 14 Wade, Destin rush for 11 yards to the OAKLAND3, IST DOWN SUMMIT (King, Dylan: Smith, Korey).</li> <li>1-6 Cakland 06 Wade, Destin pass incomplete to Pierce, Brady, OB hurry by Taylor, Eric.</li> <li>3-6 Cakland 06 Wade, Destin rush for 4 yards to the OAKLAND2 (Cole, Caleb Ellison, S.).</li> <li>4-6 Cakland 06 Wade, Destin rush for 2 yards to the OAKLAND2 (Cole, Caleb Ellison, S.).</li> <li>4-6 Cakland 02 Wade, Destin rush for 2 yards to the OAKLAND2 (Cole, Caleb Ellison, S.).</li> <li>4-6 Cakland 03 Hollis, D. pass attempt failed.</li> <li>OAKLAND 28, SUMMIT 18</li> <li>110 Cakland 25 James, Jordan rush for 5 yards to the OAKLAND25 (Jameson, Finley).</li> <li>2-5 Cakland 25 James, Jordan rush for 14 yards to the OAKLAND39, 1ST DOWN OAKLAND (Pierce, Brady).</li> <li>3-15 Oakland 25 James, Khalil rush for 12 yards to the OAKLAND34, Pierce, Brady).</li> <li>3-15 Oakland 32 James, Khalil rush for 2 yards to the OAKLAND34, Pierce, Brady).</li> <li>3-15 Oakland 34 Hewitt, Kade pass intercepted by Turner, Jacob at the OAKLAND47, Turner, Jacob return 2 yards to the OAKLAND45 (Burrell, Brian), PENALTY SUMMIT sideline interference 5 yards to the 50 yardline. Ist and 10, SUMMIT bill on 50 yardline.</li> <li>5 <i>Splays</i>. <i>14 yards</i>. <i>2:36</i></li> <li>SUMMIT drive start at 01:22.</li> <li>1-10 Oakland 24 Wade, Destin pass incomplete to King, Brandon.</li> <li>2-10 Oakland 24 Wade, Destin rush for 26 yards to the OAKLAND24, IST DOWN SUMMIT (Ellison, S.).</li> <li>1-10 Oakland 18 James, Jordan rush for 50 yards to the OAKLAND4, Turner, Jacob return 2 yards to the OAKLAND45 (Burrell, Briand).</li> <li>2-10 Oakland 24</li></ul>			
<ul> <li>2-10 Oakland 30 Wade, Destin rush for 1 yard to the OAKLAND29, out-of-bounds (Gaines, Theron), PENALTY X15 OAKLAND personal foul 15 yards to the OAKLAND14, 1ST DOWN SUMMIT.</li> <li>1-10 Oakland 14 1st and 10.</li> <li>1-10 Oakland 14 1st and 10.</li> <li>1-10 Oakland 14 1st and 10.</li> <li>1-10 Oakland 14 Wade, Destin rush for 1 yards to the OAKLAND3, 1ST DOWN SUMMIT (King, Dylan: Smith, Korey).</li> <li>1-6 Oakland 03 Wade, Destin rush for loss of 3 yards to the OAKLAND6 (Taylor, Eric).</li> <li>2-6 Oakland 06 Wade, Keaton rush for 4 yards to the OAKLAND2 (Cole, Caleb: Ellison, S.).</li> <li>4-6 Oakland 06 Wade, Keaton rush for 4 yards to the OAKLAND2 (Cole, Caleb: Ellison, S.).</li> <li>4-6 Oakland 02 Wade, Destin rush for 4 yards to the OAKLAND2 (Cole, Caleb: Ellison, S.).</li> <li>4-6 Oakland 03 Hollis, D. pass attempt failed.</li> </ul> <i>OAKLAND 28, SUMMIT 18 17 parys, 55 yards, 5:30</i> Hall, James kickoff 60 yards to the OAKLAND25 (Jameson, Finley). 2-5 Oakland 20 James, Jordan rush for 5 yards to the OAKLAND39, 1ST DOWN OAKLAND (Pierce, Brady). 8.13 1-10 Oakland 32 James, Jordan rush for 2 yards to the OAKLAND34 (Pierce, Brady). 3.15 Oakland 32 James, Khalil rush for 2 yards to the OAKLAND34 (Pierce, Brady). 3.15 Oakland 32 James, Khalil rush for 2 yards to the OAKLAND34 (Pierce, Brady). 3.15 Oakland 32 Hewitt, Kade pass intercepted by Turner, Jacob at the OAKLAND4, Turner, Jacob return 2 yards to the OAKLAND45 (Burrells, Frian), PENALTY SUMMIT Sideline interference 5 yards to the 50 yardline. <i>5 plays, 14 yards, 2:36</i> SUMMIT drive start at 01:22. 5.10 Oakland 24 Wade, Destin pass incomplete to King, Brandon. 2.10 Oakland 24 Wade, Destin pass incomplete to King, Brandon. 2.10 Oakland 24 Wade, Destin pass incomplete to King, Brandon. 2.10 Oakland 18 Wade, Destin pass incomplete to King, Brandon. 2.10 Oakland 18 Wade, Destin pass incomplete to King, Brandon. 3.4 Oakland 18 Wade, Des	OAKLAND30, 1ST DOWN SUMMIT.		
OAKLAND personal foul 15 yards to the OAKLAND14, 1ST DOWN SUMMIT.       1-10         1-10       Oakland 14       Wade, Destin rush for 11 yards to the OAKLAND3, 1ST DOWN SUMMIT (King, Dylan; Smith, Korey).       R16         1-6       Oakland 04       Wade, Destin rush for loss of 3 yards to the OAKLAND6 (Taylor, Eric).       2-6         2-6       Oakland 06       Wade, Destin rush for yards to the OAKLAND2 (Cole, Caleb: Ellison, S.).       4-6         3-6       Oakland 02       Wade, Destin rush for 2 yards to the OAKLAND0, TOUCHDOWN, clock 03:58.       1-6         1-6       Oakland 03       Hollis, D. pass attempt failed.       0AKLAND 28, SUMMIT 18 <i>TO plays, 55 yards, 5:30</i> Hall, James kickoff 60 yards to the OAKLAND25 (Jameson, Finley).         2-5       Oakland 20       James, Jordan rush for 5 yards to the OAKLAND39, 1ST DOWN OAKLAND (Pierce, Brady).       R13         1-10       Oakland 32       James, Jordan rush for 14 yards to the OAKLAND39, 1ST DOWN OAKLAND (Pierce, Brady).       R13         1-10       Oakland 32       James, Jordan rush for 2 yards to the OAKLAND34 (Pierce, Brady).       R13         1-10       Oakland 32       James, Khaili rush for 2 yards to the OAKLAND34 (Pierce, Brady).       R13         3-15       Oakland 32       James, Khaili rush for 2 yards to the OAKLAND34 (Pierce, Brady).       Splays, 14 yards, 2:36			
<ul> <li>1-10 Oakland 14 1st and 10.</li> <li>1-10 Oakland 14 Wade, Destin rush for 11 yards to the OAKLAND3, 1ST DOWN SUMMIT (King, Dylan; Smith, Korey).</li> <li>1-6 Oakland 03 Wade, Destin rush for loss of 3 yards to the OAKLAND6 (Taylor, Eric).</li> <li>2-6 Oakland 06 Wade, Keaton rush for 4 yards to the OAKLAND2 (Cole, Cale): Ellison, S.).</li> <li>3-6 Oakland 06 Wade, Eeaton rush for 4 yards to the OAKLAND2 (Cole, Cale): Ellison, S.).</li> <li>4-6 Oakland 03 Hollis, D. pass attempt failed.</li> <li>OAKLAND 28, SUMMIT 18</li> <li>OAKLAND drive start at 03:58.</li> <li>1-10 Oakland 20 James, Jordan rush for 5 yards to the OAKLAND25 (Jameson, Finley).</li> <li>2-5 Oakland 20 James, Jordan rush for 5 yards to the OAKLAND25 (Jameson, Finley).</li> <li>2-5 Oakland 20 James, Jordan rush for 5 yards to the OAKLAND25 (Jameson, Finley).</li> <li>2-5 Oakland 27 James, Jordan rush for 14 yards to the OAKLAND34 (Pierce, Brady).</li> <li>1-10 Oakland 39 TEAM rush for o 2 yards to the OAKLAND34 (Pierce, Brady).</li> <li>3-15 Oakland 34 Hewitt, Kade pass intercepted by Turner, Jacob at the OAKLAND47, Turner, Jacob return 2 yards to the OAKLAND45 (Burrell, Brian), PENALTY SUMMIT Sideline interference 5 yards to the 50 yards.</li> <li>SUMMIT drive start at 01:22.</li> <li>1-10 Summit 50 Wade, Destin rush for 26 yards to the OAKLAND24, 1ST DOWN SUMMIT (Ellison, S.).</li> <li>R17</li> <li>1-10 Oakland 24 Wade, Destin pass incomplete to King, Brandon.</li> <li>2-10 Oakland 24 Wade, Destin pass incomplete to King, Brandon.</li> <li>2-10 Oakland 24 Wade, Destin pass incomplete to King, Brandon.</li> <li>2-10 Oakland 14 Hewitt, for 52 yards to the OAKLAND18 (Bullard, Adrien).</li> <li>3-10 Oakland 24 Wade, Destin pass incomplete to King, Brandon.</li> <li>2-10 Oakland 18 Wade, Destin pass incomplete to King, Brandon.</li> <li>2-10 Oakland 24 Wade, Keaton rush for 26 yards to the OAKLAND18 (Bullard, Adrien).</li> <li>3-10 Oakland 18 Wade, Destin pass incomplete to King, Brandon.</li> <li>2-10 Oakland 18 Wade, Destin pass incomple</li></ul>	2-10 Oakland 30 Wade, Destin rush for 1 yard to the OAKLAND29, out-of-bounds (Gaines, Theron), PENALTY	X15	
1-10       Oakland 14       Wade, Destin rush for 11 yards to the OAKLAND3, 1ST DOWN SUMMIT (King, Dylan; Smith, Korey).       R16         1-G       Oakland 03       Wade, Destin rush for loss of 3 yards to the OAKLAND6 (Taylor, Eric).       2-G         2-G       Oakland 06       Wade, Destin rush for loss of 4 yards to the OAKLAND2 (Cole, Caleb: Ellison, S.).       4-G         3-G       Oakland 03       Holls, D. pass attempt failed.       5-D         OAKLAND 28, SUMMIT 18         17 / plays, 55 yards, 5-30         Hall, James kickoff 60 yards to the OAKLAND2 (Jameson, Finley).         2-5       Oakland 20       James, Jordan rush for 15 yards to the OAKLAND39, IST DOWN OAKLAND (Pierce, Brady).       R13         1-10       Oakland 32       James, Jordan rush for 14 yards to the OAKLAND39, IST DOWN OAKLAND (Pierce, Brady).       R13         1-10       Oakland 32       James, Jordan rush for 14 yards to the OAKLAND34 (Pierce, Brady).       R13         1-10       Oakland 32       James, Khaili rush for 2 yards to the OAKLAND34 (Pierce, Brady).       R13         3-15       Oakland 34       Hewitt, Kade pass intercepted by Turner, Jacob at the OAKLAND47, Turner, Jacob return 2       yards to the OAKLAND45 (Burlell, Brian), PieNALTY SUMMIT sidelline interference 5 yards to the 50 yardline. <i>S plays, 14 yards, 2:36</i> Hewitt, Kade pass intercepted by Turner,	OAKLAND personal foul 15 yards to the OAKLAND14, 1ST DOWN SUMMIT.		
Korey).         1-G Oakland 03 Wade, Destin rush for loss of 3 yards to the OAKLAND6 (Taylor, Eric).         2-G Oakland 06 Wade, Lestin rush for 4 yards to the OAKLAND2 (Cole, Caleb: Ellison, S.).         3-G Oakland 02 Wade, Lestin rush for 2 yards to the OAKLAND2 (Cole, Caleb: Ellison, S.).         4-G Oakland 03 Hollis, D. pass attempt failed.         Image: Colspan="2">Colspan="2"Colspan="2">Colspan="2"Colspan="2"Colspan="2">Colspan="2"Colspan="2"Colspan="2">Colspan="2"Cols	1-10 Oakland 14 1st and 10.		
<ul> <li>1-G Oakland 03 Wade, Destin rush for loss of 3 yards to the OAKLAND6 (Taylor, Eric.)</li> <li>2-G Oakland 06 Wade, Destin pass incomplete to Pierce, Brady, OB hurry by Taylor, Eric.</li> <li>3-G Oakland 06 Wade, Keaton rush for 2 yards to the OAKLAND2 (Cole, Caleb:Ellison, S.).</li> <li>4-G Oakland 02 Wade, Destin rush for 2 yards to the OAKLAND0, TOUCHDOWN, clock 03:58.</li> <li>1-G Oakland 03 Hollis, D. pass attempt failed.</li> </ul> <i>17 plays, 55 yards, 5:30</i> Hall, James kickoff 60 yards to the OAKLAND2, (Cole, Caleb:Ellison, S.). Hall, James kickoff 60 yards to the OAKLAND2, touchback. OAKLAND drive start at 03:58. 1-10 Oakland 20 James, Jordan rush for 5 yards to the OAKLAND39, IST DOWN OAKLAND (Pierce, Brady). 2-5 Oakland 25 James, Jordan rush for 14 yards to the OAKLAND39, IST DOWN OAKLAND (Pierce, Brady). 2-17 Oakland 23 James, Jordan rush for 2 yards to the OAKLAND39, IST DOWN OAKLAND James, Jordan at OAKLAND32. 2-17 Oakland 32 James, Khalii rush for 2 yards to the OAKLAND34 (Pierce, Brady). 3-15 Oakland 34 Hewitt, Kade pass intercepted by Turner, Jacob the OAKLAND47, Turner, Jacob return 2 yards to the OAKLAND45, Ustrell, Brian), PENALTY SUMMIT sideline interference 5 yards to the 50 yardline, 1st and 10, SUMMIT ball on 50 yardline. <i>5 plays, 71 yards, 2:36</i> SUMMIT drive start at 01:22. 1-10 Oakland 24 Timeout SUMMIT, clock 01:08. 2-10 Oakland 24 Timeout SUMMIT, clock 01:08. 2-10 Oakland 24 Wade, Destin pass incomplete to King, Brandon. 2-10 Oakland 18 Wade, Destin pass incomplete to King, Brandon. 3-10 Oakland 18 Wade, Destin pass incomplete to King, Brandon. <i>5 plays, 32 yards, 0:58</i> OAKLAND 41 Wade, Destin pass incomplete to King, Brandon. 3-10 Oakland 24 Timeout SUMMIT, clock 01:08. 2-10 Oakland 24 Wade, Destin pass incomplete to King, Brandon. 3-10 Oakland 18 Wade, Destin pass incomplete to King, Brandon. <i>5 plays, 32 yards, 0:58</i> O	1-10 Oakland 14 Wade, Destin rush for 11 yards to the OAKLAND3, 1ST DOWN SUMMIT (King, Dylan; Smith,	R16	
<ul> <li>2-G Oakland 06 Wade, Destin pass incomplete to Pierce, Brady, OB hurry by Taylor, Eric.</li> <li>3-G Oakland 02 Wade, Destin rush for 2 yards to the OAKLAND2 (Cole, Caleb;Ellison, S.).</li> <li>4-G Oakland 02 Wade, Destin rush for 2 yards to the OAKLAND. TOUCHDOWN, clock 03:58.</li> <li>1-G Oakland 03 Hollis, D. pass attempt failed.</li> <li>OAKLAND 2, SUMMIT 18 <i>T1 plays, 55 yards, 5:30</i> Hall, James kickoff 60 yards to the OAKLAND25 (Jameson, Finley).</li> <li>2-5 Oakland 20 James, Jordan rush for 5 yards to the OAKLAND39, TST DOWN OAKLAND (Pierce, Brady). R13 1-10 Oakland 20 James, Jordan rush for 14 yards to the OAKLAND39, TST DOWN OAKLAND (Pierce, Brady). R13 1-10 Oakland 32 James, Jordan rush for 12 yards to the OAKLAND39, TST DOWN OAKLAND (Pierce, Brady).</li> <li>2-17 Oakland 32 James, Khalii rush for no gain to the OAKLAND39, TST DOWN OAKLAND AKLAND James, Jordan at OAKLAND32.</li> <li>2-17 Oakland 32 James, Khalii rush for 12 yards to the OAKLAND34 (Pierce, Brady).</li> <li>3-15 Oakland 34 Hewitt, Kade pass intercepted by Turner, Jacob at the OAKLAND47, Turner, Jacob return 2 yards to the OAKLAND45 (Burrell, Brian), PENALTY SUMMIT sideline interference 5 yards to the 50 yardline, 1st and 10, SUMMIT ball on SOyradline.</li> <li><i>Splays, 14 yards, 2:36</i></li> </ul> SUMMIT drive start at 01:22. 1-10 Oakland 24 Wade, Destin pass incomplete to King, Brandon. 2-10 Oakland 24 Wade, Destin pass incomplete to King, Brandon. 2-10 Oakland 18 Wade, Destin pass incomplete to King, Brandon. <i>Splays, 32 yards, 0:58</i> OAKLAND drive start at 00:24. 1-10 Oakland 18 Wade, Destin pass incomplete to King, Brandon. <i>Splays, 32 yards, 0:58</i> OAKLAND 41 B Wade, Destin pass incomplete to King, Brandon. <i>Splays, 32 yards, 0:58</i> OAKLAND 41 B Wade, Destin pass incomplete to King, Brandon, OB hurry by Taylor, Eric. 4-4 Oakland 18 Wade, Destin pass incomplete to King, Brandon. <i>Splays, 32 yards, 0:58</i> OAKLAND drive start at 00	Korey).		
<ul> <li>3-G Oakland 06 Wade, Keaton rush for 2 yards to the OAKLANDZ (Cole, Caleb; Ellison, S.).</li> <li>4-G Oakland 02 Wade, Destin rush for 2 yards to the OAKLANDD, TOUCHDOWN, clock 03:58.</li> <li>1-G Oakland 03 Hollis, D. pass attempt failed.</li> <li>OAKLAND 28, SUMMIT 18</li> <li>OAKLAND 28, SUMMIT 18</li> <li><i>17 plays, 55 yards, 5:30</i></li> <li>Hall, James kickoff 60 yards to the OAKLANDD, touchback.</li> <li>OAKLAND drive start at 03:58.</li> <li>1-10 Oakland 20 James, Jordan rush for 5 yards to the OAKLAND25 (Jameson, Finley).</li> <li>2-5 Oakland 25 James, Jordan rush for 14 yards to the OAKLAND39, IST DOWN OAKLAND (Pierce, Brady).</li> <li>1-10 Oakland 20 James, Khalil rush for 2 yards to the OAKLAND39, IST DOWN OAKLAND James, Jordan at OAKLAND32.</li> <li>2-17 Oakland 32 James, Khalil rush for 2 yards to the OAKLAND34 (Pierce, Brady).</li> <li>3-15 Oakland 34 Hewitt, Kade pass intercepted by Turner, Jacob at the OAKLAND47, Turner, Jacob return 2 yards to the OAKLAND45 (Burrell, Brian), PENALTY SUMMIT sideline interference 5 yards to the 50 yardline. <i>5 plays, 14 yards, 2:36</i></li> <li>SUMMIT drive start at 01:22.</li> <li>1-10 Summit 50 Wade, Destin rush for 2 byrds to the OAKLAND4, IST DOWN SUMMIT (Ellison, S.).</li> <li>Plays, <i>14 yards, 2:36</i></li> <li>SUMMIT drive start at 01:20.</li> <li><i>5 plays, 14 yards, 2:36</i></li> <li>SUMMIT drive start at 01:20.</li> <li><i>5 plays, 14 yards, 2:36</i></li> <li>SUMMIT drive start at 01:20.</li> <li><i>5 plays, 14 yards, 2:36</i></li> <li>SUMMIT drive start at 01:20.</li> <li><i>5 plays, 32 yards, 0:58</i></li> <li>OAKLAND 24 Wade, Destin pass incomplete to King, Brandon.</li> <li>2-10 Oakland 24 Wade, Destin pass incomplete to King, Brandon.</li> <li><i>5 plays, 32 yards, 0:58</i></li> <li>OAKLAND 18 Wade, Destin pass incomplete to King, Brandon.</li> <li><i>5 plays, 32 yards, 0:58</i></li> <li>OAKLAND 18 Wade, Destin pass incomplete to King, Brandon.</li> <li><i>5 plays, 32 yards, 0:58</i></li> <li>OAKLAND 18 James, Jordan rush for 26 yards to the OAKLAND44, 1ST DOWN OAKLAND, out-of-bo</li></ul>	1-G Oakland 03 Wade, Destin rush for loss of 3 yards to the OAKLAND6 (Taylor, Eric).		
<ul> <li>4.G Oakland 02 Wade, Destin rush for 2 ýards to the OAKLAND0, TOUCHDOWN, clock 03:58.</li> <li>1.G Oakland 03 Hollis, D. pass attempt failed.</li> <li>OAKLAND 28, SUMMIT 18 <ul> <li><i>11 plays, 55 yards, 5:30</i></li> <li>Hall, James kickoff 60 yards to the OAKLAND25 (Jameson, Finley).</li> <li>2.5 Oakland 20 James, Jordan rush for 5 yards to the OAKLAND25 (Jameson, Finley).</li> <li>2.5 Oakland 25 James, Jordan rush for 14 yards to the OAKLAND39, 1ST DOWN OAKLAND (Pierce, Brady).</li> <li>R13 T-10 Oakland 39 TEAM rush for no gain to the OAKLAND39, fumble by TEAM recovered by OAKLAND James, Jordan at OAKLAND32.</li> <li>2.17 Oakland 32 James, Khalil rush for 2 yards to the OAKLAND34 (Pierce, Brady).</li> <li>3.15 Oakland 34 Hewitt, Kade pass intercepted by Turner, Jacob at the OAKLAND47, Turner, Jacob return 2 yards to the OAKLAND45 (Burrell, Brian), PENALTY SUMMIT sideline interference 5 yards to the 5 yards to the OAKLAND45, <i>2:36</i></li> </ul> SUMMIT drive start at 01:22. <ul> <li>1-10 Summit 50</li> <li>Vade, Destin pass incomplete to King, Brandon.</li> <li>2-10 Oakland 24 Wade, Leaton rush for 26 yards to the OAKLAND18 (Bullard, Adrien).</li> <li>3.4 Oakland 18 Wade, Destin pass incomplete to King, Brandon.</li> <li>2-10 Oakland 18 Wade, Destin pass incomplete to King, Brandon.</li> <li>3.4 Oakland 18 Wade, Destin pass incomplete to King, Brandon.</li> <li>3.4 Oakland 18 Wade, Destin pass incomplete to King, Brandon.</li> <li>3.4 Oakland 18 Wade, Destin pass incomplete to King, Brandon.</li> <li>3.4 Oakland 18 Wade, Destin pass incomplete to King, Brandon.</li> <li>3.10 Oakland 18 James, Jordan rush for 26 yards to the OAKLAND14, 1ST DOWN OAKLAND, out-of-bounds (Pierce, Brady).</li> <li>1.10 Oakland 18 James, Jordan rush for 15 yards to the SUMMIT41, 1ST DOWN OAKLAND, out-of-bounds (Pierce, Brady).</li> <li>1.10 Oakland 44 James, Jordan rush for 15 yards to the SUMMIT41, 1ST DOWN OAKLAND, out-of-bounds (Pierce, Brady).</li> <li>1.10 Oakland 14 James, Jordan rush for 15 yards to the SUMMIT41, 1ST</li></ul></li></ul>	2-G Oakland 06 Wade, Destin pass incomplete to Pierce, Brady, QB hurry by Taylor, Eric.		
1-G       Oakland 03       Hollis, D. pass attempt failed.         11 plays, 55 yards, 5:30         Hall, James kickoff 60 yards to the OAKLAND0, touchback.         OAKLAND drive start at 03:58.         1-10 Oakland 20 James, Jordan rush for 5 yards to the OAKLAND25 (Jameson, Finley).         2-5 Oakland 25 James, Jordan rush for 14 yards to the OAKLAND39, 1ST DOWN OAKLAND (Pierce, Brady).         R13         1-10 Oakland 20 James, Jordan rush for 14 yards to the OAKLAND39, fumble by TEAM recovered by OAKLAND James, Jordan at OAKLAND32.         2-17 Oakland 32 James, Khalil rush for 2 yards to the OAKLAND34 (Pierce, Brady).         3-15 Oakland 32 James, Khalil rush for 2 yards to the OAKLAND34 (Pierce, Brady).         3-15 Oakland 32 James, Khalil rush for 2 yards to the OAKLAND47, Turner, Jacob return 2 yards to the OAKLAND45 (Burrell, Brian), PENALTY SUMMIT sideline interference 5 yards to the 50 yardline.         5 plays. 14 yards, 2:36         SUMMIT drive start at 01:22.         1-10 Summit 50       Wade, Destin rush for 6 yards to the OAKLAND48 (Bullard, Adrien).         2-10 Oakland 24       Wade, Destin pass incomplete to King, Brandon.         2-10 Oakland 24       Wade, Destin pass incomplete to King, Brandon.         2-10 Oakland 24       Wade, Destin pass incomplete to King, Brandon. <td c<="" td=""><td>3-G Oakland 06 Wade, Keaton rush for 4 yards to the OAKLAND2 (Cole, Caleb, Ellison, S.).</td><td></td></td>	<td>3-G Oakland 06 Wade, Keaton rush for 4 yards to the OAKLAND2 (Cole, Caleb, Ellison, S.).</td> <td></td>	3-G Oakland 06 Wade, Keaton rush for 4 yards to the OAKLAND2 (Cole, Caleb, Ellison, S.).	
OAKLAND 28, SUMMIT 18 <i>T1 plays, 55.30</i> Hall, James kickoff 60 yards to the OAKLAND0, touchback.           OAKLAND drive start at 03:58.         1-10 Oakland 20 James, Jordan rush for 5 yards to the OAKLAND25 (Jameson, Finley).         2.5           2.5         Oakland 25 James, Jordan rush for 14 yards to the OAKLAND39, 1ST DOWN OAKLAND (Pierce, Brady).         R13           1-10 Oakland 25 James, Jordan rush for 14 yards to the OAKLAND39, fumble by TEAM recovered by OAKLAND James, Jordan at OAKLAND32         2.17           2.10 Oakland 32 James, Khalli rush for 2 yards to the OAKLAND34 (Pierce, Brady).         3.15           3.15 Oakland 34 Hewitt, Kade pass intercepted by Turner, Jacob at the OAKLAND47, Turner, Jacob return 2 yards to the OAKLAND45 (Burrell, Brian), PENALTY SUMMIT sideline interference 5 yards to the 50 yardline.           5 plays, 14 yards, 2:36         5           SUMMIT drive start at 01:22.         1-10 Summit 50           1-10 Oakland 24         Wade, Destin rush for 26 yards to the OAKLAND24, 1ST DOWN SUMMIT (Ellison, S.).           2-10 Oakland 24         Wade, Destin pass incomplete to King, Brandon.           2-10 Oakland 24         Wade, Keaton rush for 6 yards to the OAKLAND18 (Bullard, Adrien).           3-4         Oakland 18         Wade, Destin pass incomplete to King, Brandon.           5 <i>plays, 32 yards, 0:58</i> OAKLAND drive start at 00:24.         5 <i>plays, 32 yards, 0:58</i> OAKLAND 18	4-G Oakland 02 Wade, Destin rush for 2 yards to the OAKLANDO, TOUCHDOWN, clock 03:58.		
11 plays, 55 yards, 5:30         Hall, James kickoff 60 yards to the OAKLAND0, touchback.         OAKLAND drive start at 03:58.         1-10 Oakland 20 James, Jordan rush for 5 yards to the OAKLAND25 (Jameson, Finley).         2-5 Oakland 25 James, Jordan rush for 14 yards to the OAKLAND39, IST DOWN OAKLAND (Pierce, Brady).         R13         1-10 Oakland 20 James, Jordan rush for 14 yards to the OAKLAND39, IST DOWN OAKLAND (Pierce, Brady).         1-10 Oakland 39 TEAM rush for no gain to the OAKLAND39, fumble by TEAM recovered by OAKLAND James, Jordan at OAKLAND32.         2-17 Oakland 32 James, Khalil rush for 2 yards to the OAKLAND34 (Pierce, Brady).         3-15 Oakland 34 Hewitt, Kade pass intercepted by Turner, Jacob at the OAKLAND47, Turner, Jacob return 2 yards to the OAKLAND45 (Burreil, Brian), PENALTY SUMMIT sideline interference 5 yards to the 50 yardline.         5 plays, 14 yards, 2:36         SUMMIT drive start at 01:22.         1-10 Summit 50 Wade, Destin rush for 26 yards to the OAKLAND24, 1ST DOWN SUMMIT (Ellison, S.).         R17         1-10 Oakland 24 Wade, Keaton rush for 6 yards to the OAKLAND18 (Bullard, Adrien).         2-10 Oakland 24 Wade, Keaton rush for 6 yards to the OAKLAND18 (Bullard, Adrien).         3-2 plays, 32 yards, 0:58         OAKLAND drive start at 00:24. <td colspa<="" td=""><td>1-G Oakland 03 Hollis, D. pass attempt failed.</td><td></td></td>	<td>1-G Oakland 03 Hollis, D. pass attempt failed.</td> <td></td>	1-G Oakland 03 Hollis, D. pass attempt failed.	
<ul> <li>Hall, James kickoff 60 yards to the OAKLANDÖ, touchback.</li> <li>OAKLAND drive start at 03:58.</li> <li>1-10 Oakland 20 James, Jordan rush for 5 yards to the OAKLAND25 (Jameson, Finley).</li> <li>2-5 Oakland 25 James, Jordan rush for 14 yards to the OAKLAND39, 1ST DOWN OAKLAND (Pierce, Brady).</li> <li>R13</li> <li>1-10 Oakland 32 James, Khalil rush for 2 yards to the OAKLAND34 (Pierce, Brady).</li> <li>3-15 Oakland 34 Hewitt, Kade pass intercepted by Turner, Jacob at the OAKLAND47, Turner, Jacob return 2 yards to the OAKLAND45 (Burrell, Brian), PENALTY SUMMIT sideline interference 5 yards to the 50 yardline, 1st and 10, SUMMIT bial on 50 yardline.</li> <li><i>SUMMIT</i> drive start at 01:22.</li> <li>1-10 Oakland 24 Wade, Destin pass incomplete to King, Brandon.</li> <li>2-10 Oakland 24 Timeout SUMMIT, clock 01:08.</li> <li>2-10 Oakland 18 Wade, Destin pass incomplete to King, Brandon.</li> <li><i>S plays, 32 yards, 0:58</i></li> <li>OAKLAND drive start at 00:24.</li> <li>1-10 Oakland 18 Wade, Destin pass incomplete to King, Brandon.</li> <li><i>S plays, 32 yards, 0:58</i></li> <li>OAKLAND drive start at 00:24.</li> <li>1-10 Oakland 18 James, Jordan rush for 26 yards to the OAKLAND44, 1ST DOWN OAKLAND, out-of-bounds (Pierce, Brady).</li> <li>1-10 Oakland 44 James, Jordan rush for 15 yards to the SUMMIT41, 1ST DOWN OAKLAND, out-of-bounds (Felts, Noah).</li> <li>1-10 Summit 41 James, Jordan rush for 17 yards to the SUMMIT24, 1ST DOWN OAKLAND (Felts, Noah).</li> </ul>			
<ul> <li>OAKLAND drive start at 03:58.</li> <li>1-10 Oakland 20 James, Jordan rush for 5 yards to the OAKLAND25 (Jameson, Finley).</li> <li>2-5 Oakland 25 James, Jordan rush for 14 yards to the OAKLAND39, 1ST DOWN OAKLAND (Pierce, Brady).</li> <li>1-10 Oakland 39 TEAM rush for no gain to the OAKLAND39, fumble by TEAM recovered by OAKLAND James, Jordan at OAKLAND32.</li> <li>2-17 Oakland 32 James, Khalil rush for 2 yards to the OAKLAND34 (Pierce, Brady).</li> <li>3-15 Oakland 34 Hewitt, Kade pass intercepted by Turner, Jacob at the OAKLAND47, Turner, Jacob return 2 yards to the OAKLAND45 (Burrell, Brian), PENALTY SUMMIT sideline interference 5 yards to the 50 yardline, 1st and 10, SUMMIT ball on 50 yardline.</li> <li>5 <i>Dalays, 14 yards, 2:36</i></li> <li>SUMMIT drive start at 01:22.</li> <li>1-10 Summit 50 Wade, Destin pass incomplete to King, Brandon.</li> <li>2-10 Oakland 24 Wade, Keaton rush for 6 yards to the OAKLAND18 (Bullard, Adrien).</li> <li>3-4 Oakland 18 Wade, Destin pass incomplete to King, Brandon.</li> <li>5 <i>Jalays, 32 yards, 0:58</i></li> <li>OAKLAND drive start at 00:24.</li> <li>1-10 Oakland 18 James, Jordan rush for 26 yards to the OAKLAND44, 1ST DOWN OAKLAND, out-of-bounds (Pierce, Brady).</li> <li>1-10 Oakland 14 James, Jordan rush for 15 yards to the SUMMIT41, 1ST DOWN OAKLAND, out-of-bounds (Felts, Noah).</li> <li>1-10 Summit 41 James, Jordan rush for 17 yards to the SUMMIT24, 1ST DOWN OAKLAND (Felts, Noah).</li> </ul>	11 plays, 55 yards, 5:30		
<ul> <li>1-10 Oakland 20 James, Jordan rush for 5 yards to the OAKLAND25 (Jameson, Finley).</li> <li>2-5 Oakland 25 James, Jordan rush for 14 yards to the OAKLAND39, 1ST DOWN OAKLAND (Pierce, Brady).</li> <li>1-10 Oakland 39 TEAM rush for no gain to the OAKLAND39, fumble by TEAM recovered by OAKLAND James, Jordan at OAKLAND32.</li> <li>2-17 Oakland 32 James, Khalil rush for 2 yards to the OAKLAND34 (Pierce, Brady).</li> <li>3-15 Oakland 34 Hewitt, Kade pass intercepted by Turner, Jacob at the OAKLAND47, Turner, Jacob return 2 yards to the OAKLAND45 (Burrell, Brian), PENALTY SUMMIT sideline interference 5 yards to the 50 yardline, 1st and 10, SUMMIT ball on 50 yardline.</li> <li><i>S plays, 14 yards, 2:36</i></li> </ul> SUMMIT drive start at 01:22. <ul> <li>1-10 Summit 50 Wade, Destin pass incomplete to King, Brandon.</li> <li>2-10 Oakland 24 Wade, Destin pass incomplete to King, Brandon.</li> <li>2-10 Oakland 18 Wade, Destin pass incomplete to King, Brandon.</li> <li><i>S plays, 32 yards, 0:58</i></li> </ul> OAKLAND drive start at 00:24. <ul> <li>1-10 Oakland 18 James, Jordan rush for 26 yards to the OAKLAND44, 1ST DOWN OAKLAND, out-of-bounds (Felts, Noah).</li> <li>1-10 Summit 41 James, Jordan rush for 15 yards to the SUMMIT41, 1ST DOWN OAKLAND, out-of-bounds (Felts, Noah). R14</li></ul>	Hall, James kickoff 60 yards to the OAKLANDO, touchback.		
<ul> <li>2-5 Oakland 25 James, Jordan rush for 14 yards to the OAKLAND39, 1ST DOWN OAKLAND (Pierce, Brady).</li> <li>1-10 Oakland 39 TEAM rush for no gain to the OAKLAND39, fumble by TEAM recovered by OAKLAND James, Jordan at OAKLAND32.</li> <li>2-17 Oakland 32 James, Khalil rush for 2 yards to the OAKLAND34 (Pierce, Brady).</li> <li>3-15 Oakland 34 Hewitt, Kade pass intercepted by Turner, Jacob at the OAKLAND47, Turner, Jacob return 2 yards to the OAKLAND45 (Burrell, Brian), PENALTY SUMMIT sideline interference 5 yards to the OAKLAND45 (Burrell, Brian), PENALTY SUMMIT sideline interference 5 yards to the 50 yardline, <i>5 plays, 14 yards, 2:36</i></li> <li>SUMMIT drive start at 01:22.</li> <li>1-10 Summit 50 Wade, Destin rush for 26 yards to the OAKLAND24, 1ST DOWN SUMMIT (Ellison, S.).</li> <li>2-10 Oakland 24 Wade, Destin pass incomplete to King, Brandon.</li> <li>2-10 Oakland 24 Wade, Lestin pass incomplete to King, Brandon.</li> <li>2-10 Oakland 18 Wade, Destin pass incomplete to King, Brandon.</li> <li><i>5 plays, 32 yards, 0:58</i></li> <li>OAKLAND drive start at 00:24.</li> <li>1-10 Oakland 18 James, Jordan rush for 26 yards to the OAKLAND44, 1ST DOWN OAKLAND, out-of-bounds (Pierce, Brady).</li> <li>1-10 Oakland 14 James, Jordan rush for 15 yards to the SUMMIT41, 1ST DOWN OAKLAND, out-of-bounds (Felts, Noah).</li> <li>1-10 Summit 41 James, Jordan rush for 17 yards to the SUMMIT24, 1ST DOWN OAKLAND (Felts, Noah).</li> </ul>			
<ul> <li>1-10 Oakland 39 TEAM rush for no gain to the OAKLAND39, fumble by TEAM recovered by OAKLAND James, Jordan at OAKLAND32.</li> <li>2-17 Oakland 32 James, Khalli rush for 2 yards to the OAKLAND34 (Pierce, Brady).</li> <li>3-15 Oakland 32 Hewitt, Kade pass intercepted by Turner, Jacob at the OAKLAND47, Turner, Jacob return 2 yards to the OAKLAND45 (Burrell, Brian), PENALTY SUMMIT sideline interference 5 yards to the 50 yardline, 1st and 10, SUMMIT ball on 50 yardline. 5 plays, 14 yards, 2:36</li> <li>SUMMIT drive start at 01:22.</li> <li>1-10 Summit 50 Wade, Destin rush for 26 yards to the OAKLAND24, 1ST DOWN SUMMIT (Ellison, S.).</li> <li>1-10 Oakland 24 Wade, Destin pass incomplete to King, Brandon.</li> <li>2-10 Oakland 24 Wade, Destin pass incomplete to King, Brandon.</li> <li>2-10 Oakland 24 Wade, Destin pass incomplete to King, Brandon.</li> <li>2-10 Oakland 18 Wade, Destin pass incomplete to King, Brandon.</li> <li>3-4 Oakland 18 Wade, Destin pass incomplete to King, Brandon.</li> <li>5 plays, 32 yards, 0:58</li> <li>OAKLAND drive start at 00:24.</li> <li>1-10 Oakland 18 James, Jordan rush for 26 yards to the OAKLAND44, 1ST DOWN OAKLAND, out-of-bounds (Pierce, Brady).</li> <li>1-10 Oakland 44 James, Jordan rush for 15 yards to the SUMMIT41, 1ST DOWN OAKLAND, out-of-bounds (Felts, Noah).</li> <li>1-10 Summit 41 James, Jordan rush for 17 yards to the SUMMIT24, 1ST DOWN OAKLAND (Felts, Noah).</li> </ul>	OAKLAND drive start at 03:58.		
at OAKLAND32. 2-17 Oakland 32 James, Khalil rush for 2 yards to the OAKLAND34 (Pierce, Brady). 3-15 Oakland 34 Hewitt, Kade pass intercepted by Turner, Jacob at the OAKLAND47, Turner, Jacob return 2 yards to the OAKLAND45 (Burrell, Brian), PENALTY SUMMIT sideline interference 5 yards to the 50 yardline, 1st and 10, SUMMIT ball on 50 yardline. <i>5 plays, 14 yards, 2:36</i> SUMMIT drive start at 01:22. 1-10 Oakland 24 Wade, Destin rush for 26 yards to the OAKLAND24, 1ST DOWN SUMMIT (Ellison, S.). 1-10 Oakland 24 Wade, Destin pass incomplete to King, Brandon. 2-10 Oakland 24 Wade, Keaton rush for 6 yards to the OAKLAND18 (Bullard, Adrien). 3-4 Oakland 18 Wade, Destin pass incomplete to King, Brandon. <i>5 plays, 32 yards, 0:58</i> OAKLAND drive start at 00:24. 1-10 Oakland 18 James, Jordan rush for 26 yards to the OAKLAND44, 1ST DOWN OAKLAND, out-of-bounds (Felts, Noah). 1-10 Summit 41 James, Jordan rush for 17 yards to the SUMMIT24, 1ST DOWN OAKLAND (Felts, Noah). 1-10 Summit 41 James, Jordan rush for 17 yards to the SUMMIT24, 1ST DOWN OAKLAND (Felts, Noah). 1-10 Summit 41 James, Jordan rush for 17 yards to the SUMMIT24, 1ST DOWN OAKLAND (Felts, Noah). 1-10 Summit 41 James, Jordan rush for 17 yards to the SUMMIT24, 1ST DOWN OAKLAND (Felts, Noah). 1-10 Summit 41 James, Jordan rush for 17 yards to the SUMMIT24, 1ST DOWN OAKLAND (Felts, Noah). 1-10 Summit 41 James, Jordan rush for 17 yards to the SUMMIT24, 1ST DOWN OAKLAND (Felts, Noah). 1-10 Summit 41 James, Jordan rush for 17 yards to the SUMMIT24, 1ST DOWN OAKLAND (Felts, Noah). 2-10 Summit 41 James, Jordan rush for 17 yards to the SUMMIT24, 1ST DOWN OAKLAND (Felts, Noah). 2-10 Summit 41 James, Jordan rush for 17 yards to the SUMMIT24, 1ST DOWN OAKLAND (Felts, Noah). 2-10 Summit 41 James, Jordan rush for 17 yards to the SUMMIT24, 1ST DOWN OAKLAND (Felts, Noah). 3-10 Summit 41 James, Jordan rush for 17 yards to the SUMMIT24, 1ST DOWN OAKLAND (Felts, Noah).	OAKLAND drive start at 03:58. 1-10 Oakland 20 James, Jordan rush for 5 yards to the OAKLAND25 (Jameson, Finley).		
<ul> <li>2-17 Oakland 32 James, Khalil rush for 2 yards to the OAKLAND34 (Pierce, Brady).</li> <li>3-15 Oakland 34 Hewitt, Kade pass intercepted by Turner, Jacob at the OAKLAND47, Turner, Jacob return 2 yards to the OAKLAND45 (Burrell, Brian), PENALTY SUMMIT sideline interference 5 yards to the 50 yardline, 1st and 10, SUMMIT ball on 50 yardline.</li> <li>SUMMIT drive start at 01:22.</li> <li>1-10 Summit 50 Wade, Destin rush for 26 yards to the OAKLAND24, 1ST DOWN SUMMIT (Ellison, S.).</li> <li>2-10 Oakland 24 Wade, Destin pass incomplete to King, Brandon.</li> <li>2-10 Oakland 24 Wade, Keaton rush for 6 yards to the OAKLAND18 (Bullard, Adrien).</li> <li>3-4 Oakland 18 Wade, Destin pass incomplete to King, Brandon, QB hurry by Taylor, Eric.</li> <li>4-4 Oakland 18 Wade, Destin pass incomplete to King, Brandon.</li> <li><i>S plays, 32 yards, 0:58</i></li> <li>OAKLAND drive start at 00:24.</li> <li>1-10 Oakland 18 James, Jordan rush for 26 yards to the OAKLAND44, 1ST DOWN OAKLAND, out-of-bounds (Pierce, Brady).</li> <li>1-10 Oakland 44 James, Jordan rush for 15 yards to the SUMMIT41, 1ST DOWN OAKLAND, out-of-bounds (Felts, Noah).</li> <li>1-10 Summit 41 James, Jordan rush for 17 yards to the SUMMIT24, 1ST DOWN OAKLAND (Fielts, Noah).</li> </ul>	OAKLAND drive start at 03:58. 1-10 Oakland 20 James, Jordan rush for 5 yards to the OAKLAND25 (Jameson, Finley). 2-5 Oakland 25 James, Jordan rush for 14 yards to the OAKLAND39, 1ST DOWN OAKLAND (Pierce, Brady).		
<ul> <li>3-15 Oakland 34 Hewitt, Kade pass intercepted by Turner, Jacob at the OAKLAND47, Turner, Jacob return 2 yards to the OAKLAND45 (Burrell, Brian), PENALTY SUMMIT sideline interference 5 yards to the 50 yardline. <i>5 plays, 14 yards, 2:36</i></li> <li>SUMMIT drive start at 01:22.</li> <li>1-10 Summit 50 Wade, Destin rush for 26 yards to the OAKLAND24, 1ST DOWN SUMMIT (Ellison, S.). R17</li> <li>1-10 Oakland 24 Wade, Destin pass incomplete to King, Brandon.</li> <li>2-10 Oakland 24 Timeout SUMMIT, clock 01:08.</li> <li>2-10 Oakland 24 Wade, Keaton rush for 6 yards to the OAKLAND18 (Bullard, Adrien).</li> <li>3-4 Oakland 18 Wade, Destin pass incomplete to King, Brandon. <i>5 plays, 32 yards, 0:58</i></li> <li>OAKLAND drive start at 00:24.</li> <li>1-10 Oakland 18 James, Jordan rush for 26 yards to the SUMMIT41, 1ST DOWN OAKLAND, out-of-bounds (Felts, Noah).</li> <li>1-10 Summit 41 James, Jordan rush for 17 yards to the SUMMIT24, 1ST DOWN OAKLAND (Felts, Noah).</li> </ul>	OAKLAND drive start at 03:58. 1-10 Oakland 20 James, Jordan rush for 5 yards to the OAKLAND25 (Jameson, Finley). 2-5 Oakland 25 James, Jordan rush for 14 yards to the OAKLAND39, 1ST DOWN OAKLAND (Pierce, Brady). 1-10 Oakland 39 TEAM rush for no gain to the OAKLAND39, fumble by TEAM recovered by OAKLAND James,		
yards to the OAKLAND45 (Burrell, Brian), PENALTY SUMMIT sideline interference 5 yards to the 50 yardline, 1st and 10, SUMMIT ball on 50 yardline. <i>5 plays, 14 yards, 2:36</i> SUMMIT drive start at 01:22. 1-10 Summit 50 Wade, Destin rush for 26 yards to the OAKLAND24, 1ST DOWN SUMMIT (Ellison, S.). R17 1-10 Oakland 24 Wade, Destin pass incomplete to King, Brandon. 2-10 Oakland 24 Timeout SUMMIT, clock 01:08. 2-10 Oakland 24 Wade, Keaton rush for 6 yards to the OAKLAND18 (Bullard, Adrien). 3-4 Oakland 18 Wade, Destin pass incomplete to King, Brandon, OB hurry by Taylor, Eric. 4-4 Oakland 18 Wade, Destin pass incomplete to King, Brandon. <i>5 plays, 32 yards, 0:58</i> OAKLAND drive start at 00:24. 1-10 Oakland 18 James, Jordan rush for 26 yards to the OAKLAND44, 1ST DOWN OAKLAND, out-of-bounds R14 (Pierce, Brady). 1-10 Oakland 44 James, Jordan rush for 15 yards to the SUMMIT41, 1ST DOWN OAKLAND, out-of-bounds (Felts, Noah). 1-10 Summit 41 James, Jordan rush for 17 yards to the SUMMIT24, 1ST DOWN OAKLAND (Felts, Noah).	<ul> <li>OAKLAND drive start at 03:58.</li> <li>1-10 Oakland 20 James, Jordan rush for 5 yards to the OAKLAND25 (Jameson, Finley).</li> <li>2-5 Oakland 25 James, Jordan rush for 14 yards to the OAKLAND39, 1ST DOWN OAKLAND (Pierce, Brady).</li> <li>1-10 Oakland 39 TEAM rush for no gain to the OAKLAND39, fumble by TEAM recovered by OAKLAND James, at OAKLAND32.</li> </ul>		
the 50 yardline, 1st and 10, SUMMIT ball on 50 yardline.       5 plays, 14 yards, 2:36         SUMMIT drive start at 01:22.       1-10 Summit 50 Wade, Destin rush for 26 yards to the OAKLAND24, 1ST DOWN SUMMIT (Ellison, S.).       R17         1-10 Oakland 24 Wade, Destin pass incomplete to King, Brandon.       2-10 Oakland 24 Timeout SUMMIT, clock 01:08.       R17         2-10 Oakland 24 Wade, Keaton rush for 6 yards to the OAKLAND18 (Bullard, Adrien).       3-4 Oakland 18 Wade, Destin pass incomplete to King, Brandon, QB hurry by Taylor, Eric.       4-4 Oakland 18 Wade, Destin pass incomplete to King, Brandon.         5 plays, 32 yards, 0:58       5000000000000000000000000000000000000	<ul> <li>OAKLAND drive start at 03:58.</li> <li>1-10 Oakland 20 James, Jordan rush for 5 yards to the OAKLAND25 (Jameson, Finley).</li> <li>2-5 Oakland 25 James, Jordan rush for 14 yards to the OAKLAND39, 1ST DOWN OAKLAND (Pierce, Brady).</li> <li>1-10 Oakland 39 TEAM rush for no gain to the OAKLAND39, fumble by TEAM recovered by OAKLAND James, at OAKLAND32.</li> <li>2-17 Oakland 32 James, Khalil rush for 2 yards to the OAKLAND34 (Pierce, Brady).</li> </ul>		
5 plays, 14 yards, 2:36         SUMMIT drive start at 01:22.         1-10 Summit 50 Wade, Destin rush for 26 yards to the OAKLAND24, 1ST DOWN SUMMIT (Ellison, S.).         1-10 Oakland 24 Wade, Destin pass incomplete to King, Brandon.         2-10 Oakland 24 Timeout SUMMIT, clock 01:08.         2-10 Oakland 24 Wade, Keaton rush for 6 yards to the OAKLAND18 (Bullard, Adrien).         3-4 Oakland 18 Wade, Destin pass incomplete to King, Brandon, QB hurry by Taylor, Eric.         4-4 Oakland 18 Wade, Destin pass incomplete to King, Brandon.         5 plays, 32 yards, 0:58         OAKLAND drive start at 00:24.         1-10 Oakland 44 James, Jordan rush for 26 yards to the OAKLAND44, 1ST DOWN OAKLAND, out-of-bounds (Pierce, Brady).         1-10 Oakland 44 James, Jordan rush for 15 yards to the SUMMIT41, 1ST DOWN OAKLAND, out-of-bounds (Felts, Noah).         1-10 Summit 41 James, Jordan rush for 17 yards to the SUMMIT24, 1ST DOWN OAKLAND (Felts, Noah).	<ul> <li>OAKLAND drive start at 03:58.</li> <li>1-10 Oakland 20 James, Jordan rush for 5 yards to the OAKLAND25 (Jameson, Finley).</li> <li>2-5 Oakland 25 James, Jordan rush for 14 yards to the OAKLAND39, 1ST DOWN OAKLAND (Pierce, Brady).</li> <li>1-10 Oakland 39 TEAM rush for no gain to the OAKLAND39, fumble by TEAM recovered by OAKLAND James, at OAKLAND32.</li> <li>2-17 Oakland 32 James, Khalil rush for 2 yards to the OAKLAND34 (Pierce, Brady).</li> <li>3-15 Oakland 34 Hewitt, Kade pass intercepted by Turner, Jacob at the OAKLAND47, Turner, Jacob return 2</li> </ul>		
SUMMIT drive start at 01:22.       1-10 Summit 50 Wade, Destin rush for 26 yards to the OAKLAND24, 1ST DOWN SUMMIT (Ellison, S.).       R17         1-10 Oakland 24 Wade, Destin pass incomplete to King, Brandon.       2-10 Oakland 24 Timeout SUMMIT, clock 01:08.       R17         2-10 Oakland 24 Wade, Keaton rush for 6 yards to the OAKLAND18 (Bullard, Adrien).       3-4 Oakland 18 Wade, Destin pass incomplete to King, Brandon.       8         3-4 Oakland 18 Wade, Destin pass incomplete to King, Brandon.       5 plays, 32 yards, 0:58       8         OAKLAND drive start at 00:24.       1-10 Oakland 18 James, Jordan rush for 26 yards to the OAKLAND44, 1ST DOWN OAKLAND, out-of-bounds (Pierce, Brady).       R14         1-10 Oakland 44 James, Jordan rush for 15 yards to the SUMMIT41, 1ST DOWN OAKLAND, out-of-bounds (Felts, Noah).       R15	<ul> <li>OAKLAND drive start at 03:58.</li> <li>1-10 Oakland 20 James, Jordan rush for 5 yards to the OAKLAND25 (Jameson, Finley).</li> <li>2-5 Oakland 25 James, Jordan rush for 14 yards to the OAKLAND39, 1ST DOWN OAKLAND (Pierce, Brady).</li> <li>1-10 Oakland 39 TEAM rush for no gain to the OAKLAND39, fumble by TEAM recovered by OAKLAND James, at OAKLAND32.</li> <li>2-17 Oakland 32 James, Khalil rush for 2 yards to the OAKLAND34 (Pierce, Brady).</li> <li>3-15 Oakland 34 Hewitt, Kade pass intercepted by Turner, Jacob at the OAKLAND47, Turner, Jacob return 2 yards to the OAKLAND45 (Burrell, Brian), PENALTY SUMMIT sideline interference 5 yards to</li> </ul>		
1-10       Summit 50       Wade, Destin rush for 26 yards to the OAKLAND24, 1ST DOWN SUMMIT (Ellison, S.).       R17         1-10       Oakland 24       Wade, Destin pass incomplete to King, Brandon.       2-10         2-10       Oakland 24       Timeout SUMMIT, clock 01:08.       2-10         2-10       Oakland 24       Wade, Keaton rush for 6 yards to the OAKLAND18 (Bullard, Adrien).       3-4         3-4       Oakland 18       Wade, Destin pass incomplete to King, Brandon, QB hurry by Taylor, Eric.       4-4         4-4       Oakland 18       Wade, Destin pass incomplete to King, Brandon.       5 plays, 32 yards, 0:58         OAKLAND drive start at 00:24.       1-10       Oakland 18       James, Jordan rush for 26 yards to the OAKLAND44, 1ST DOWN OAKLAND, out-of-bounds (Pierce, Brady).       R14         1-10       Oakland 44       James, Jordan rush for 15 yards to the SUMMIT41, 1ST DOWN OAKLAND, out-of-bounds (Felts, Noah).       R15         1-10       Summit 41       James, Jordan rush for 17 yards to the SUMMIT24, 1ST DOWN OAKLAND (Felts, Noah).       R16	<ul> <li>OAKLAND drive start at 03:58.</li> <li>1-10 Oakland 20 James, Jordan rush for 5 yards to the OAKLAND25 (Jameson, Finley).</li> <li>2-5 Oakland 25 James, Jordan rush for 14 yards to the OAKLAND39, 1ST DOWN OAKLAND (Pierce, Brady).</li> <li>1-10 Oakland 39 TEAM rush for no gain to the OAKLAND39, fumble by TEAM recovered by OAKLAND James, at OAKLAND32.</li> <li>2-17 Oakland 32 James, Khalil rush for 2 yards to the OAKLAND34 (Pierce, Brady).</li> <li>3-15 Oakland 34 Hewitt, Kade pass intercepted by Turner, Jacob at the OAKLAND47, Turner, Jacob return 2 yards to the OAKLAND45 (Burrell, Brian), PENALTY SUMMIT sideline interference 5 yards to</li> </ul>		
1-10       Oakland 24       Wade, Destin pass incomplete to King, Brandon.         2-10       Oakland 24       Timeout SUMMIT, clock 01:08.         2-10       Oakland 24       Wade, Keaton rush for 6 yards to the OAKLAND18 (Bullard, Adrien).         3-4       Oakland 18       Wade, Destin pass incomplete to King, Brandon, QB hurry by Taylor, Eric.         4-4       Oakland 18       Wade, Destin pass incomplete to King, Brandon.         5       plays, 32 yards, 0:58         OAKLAND drive start at 00:24.       1-10         1-10       Oakland 18         James, Jordan rush for 26 yards to the OAKLAND44, 1ST DOWN OAKLAND, out-of-bounds (Felts, Noah).         1-10       Summit 41         James, Jordan rush for 17 yards to the SUMMIT24, 1ST DOWN OAKLAND (Felts, Noah).	<ul> <li>OAKLAND drive start at 03:58.</li> <li>1-10 Oakland 20 James, Jordan rush for 5 yards to the OAKLAND25 (Jameson, Finley).</li> <li>2-5 Oakland 25 James, Jordan rush for 14 yards to the OAKLAND39, 1ST DOWN OAKLAND (Pierce, Brady).</li> <li>1-10 Oakland 39 TEAM rush for no gain to the OAKLAND39, fumble by TEAM recovered by OAKLAND James, at OAKLAND32.</li> <li>2-17 Oakland 32 James, Khalil rush for 2 yards to the OAKLAND34 (Pierce, Brady).</li> <li>3-15 Oakland 34 Hewitt, Kade pass intercepted by Turner, Jacob at the OAKLAND47, Turner, Jacob return 2 yards to the OAKLAND45 (Burrell, Brian), PENALTY SUMMIT sideline interference 5 yards to the 50 yardline, 1st and 10, SUMMIT ball on 50 yardline.</li> </ul>		
<ul> <li>2-10 Oakland 24 Timeout SUMMIT, clock 01:08.</li> <li>2-10 Oakland 24 Wade, Keaton rush for 6 yards to the OAKLAND18 (Bullard, Adrien).</li> <li>3-4 Oakland 18 Wade, Destin pass incomplete to King, Brandon, QB hurry by Taylor, Eric.</li> <li>4-4 Oakland 18 Wade, Destin pass incomplete to King, Brandon. 5 plays, 32 yards, 0:58</li> <li>OAKLAND drive start at 00:24.</li> <li>1-10 Oakland 18 James, Jordan rush for 26 yards to the OAKLAND44, 1ST DOWN OAKLAND, out-of-bounds (Pierce, Brady).</li> <li>1-10 Oakland 44 James, Jordan rush for 15 yards to the SUMMIT41, 1ST DOWN OAKLAND, out-of-bounds (Felts, Noah).</li> <li>1-10 Summit 41 James, Jordan rush for 17 yards to the SUMMIT24, 1ST DOWN OAKLAND (Felts, Noah).</li> </ul>	<ul> <li>OAKLAND drive start at 03:58.</li> <li>1-10 Oakland 20 James, Jordan rush for 5 yards to the OAKLAND25 (Jameson, Finley).</li> <li>2-5 Oakland 25 James, Jordan rush for 14 yards to the OAKLAND39, 1ST DOWN OAKLAND (Pierce, Brady).</li> <li>1-10 Oakland 39 TEAM rush for no gain to the OAKLAND39, fumble by TEAM recovered by OAKLAND James, at OAKLAND32.</li> <li>2-17 Oakland 32 James, Khalil rush for 2 yards to the OAKLAND34 (Pierce, Brady).</li> <li>3-15 Oakland 34 Hewitt, Kade pass intercepted by Turner, Jacob at the OAKLAND47, Turner, Jacob return 2 yards to the OAKLAND45 (Burrell, Brian), PENALTY SUMMIT sideline interference 5 yards to the 50 yardline, 1st and 10, SUMMIT ball on 50 yardline.</li> <li>5 plays, 14 yards, 2:36</li> </ul>	Jordan	
<ul> <li>2-10 Oakland 24 Wade, Keaton rush for 6 yards to the OAKLAND18 (Bullard, Adrien).</li> <li>3-4 Oakland 18 Wade, Destin pass incomplete to King, Brandon, QB hurry by Taylor, Eric.</li> <li>4-4 Oakland 18 Wade, Destin pass incomplete to King, Brandon. 5 plays, 32 yards, 0:58</li> <li>OAKLAND drive start at 00:24.</li> <li>1-10 Oakland 18 James, Jordan rush for 26 yards to the OAKLAND44, 1ST DOWN OAKLAND, out-of-bounds (Pierce, Brady).</li> <li>1-10 Oakland 44 James, Jordan rush for 15 yards to the SUMMIT41, 1ST DOWN OAKLAND, out-of-bounds (Felts, Noah).</li> <li>1-10 Summit 41 James, Jordan rush for 17 yards to the SUMMIT24, 1ST DOWN OAKLAND (Felts, Noah).</li> </ul>	<ul> <li>OAKLAND drive start at 03:58.</li> <li>1-10 Oakland 20 James, Jordan rush for 5 yards to the OAKLAND25 (Jameson, Finley).</li> <li>2-5 Oakland 25 James, Jordan rush for 14 yards to the OAKLAND39, 1ST DOWN OAKLAND (Pierce, Brady).</li> <li>1-10 Oakland 39 TEAM rush for no gain to the OAKLAND39, fumble by TEAM recovered by OAKLAND James, at OAKLAND32.</li> <li>2-17 Oakland 32 James, Khalil rush for 2 yards to the OAKLAND34 (Pierce, Brady).</li> <li>3-15 Oakland 34 Hewitt, Kade pass intercepted by Turner, Jacob at the OAKLAND47, Turner, Jacob return 2 yards to the OAKLAND45 (Burrell, Brian), PENALTY SUMMIT sideline interference 5 yards to the 50 yardline, 1st and 10, SUMMIT ball on 50 yardline.</li> <li><i>S plays, 14 yards, 2:36</i></li> <li>SUMMIT drive start at 01:22.</li> <li>1-10 Summit 50 Wade, Destin rush for 26 yards to the OAKLAND24, 1ST DOWN SUMMIT (Ellison, S.).</li> </ul>	Jordan	
<ul> <li>3-4 Oakland 18 Wade, Destin pass incomplete to King, Brandon, QB hurry by Taylor, Eric.</li> <li>4-4 Oakland 18 Wade, Destin pass incomplete to King, Brandon. 5 plays, 32 yards, 0:58</li> <li>OAKLAND drive start at 00:24.</li> <li>1-10 Oakland 18 James, Jordan rush for 26 yards to the OAKLAND44, 1ST DOWN OAKLAND, out-of-bounds (Pierce, Brady).</li> <li>1-10 Oakland 44 James, Jordan rush for 15 yards to the SUMMIT41, 1ST DOWN OAKLAND, out-of-bounds (Felts, Noah).</li> <li>1-10 Summit 41 James, Jordan rush for 17 yards to the SUMMIT24, 1ST DOWN OAKLAND (Felts, Noah).</li> </ul>	<ul> <li>OAKLAND drive start at 03:58.</li> <li>1-10 Oakland 20 James, Jordan rush for 5 yards to the OAKLAND25 (Jameson, Finley).</li> <li>2-5 Oakland 25 James, Jordan rush for 14 yards to the OAKLAND39, 1ST DOWN OAKLAND (Pierce, Brady).</li> <li>1-10 Oakland 39 TEAM rush for no gain to the OAKLAND39, fumble by TEAM recovered by OAKLAND James, at OAKLAND32.</li> <li>2-17 Oakland 32 James, Khalil rush for 2 yards to the OAKLAND34 (Pierce, Brady).</li> <li>3-15 Oakland 34 Hewitt, Kade pass intercepted by Turner, Jacob at the OAKLAND47, Turner, Jacob return 2 yards to the OAKLAND45 (Burrell, Brian), PENALTY SUMMIT sideline interference 5 yards to the 50 yardline, 1st and 10, SUMMIT ball on 50 yardline.</li> <li><i>S plays, 14 yards, 2:36</i></li> <li>SUMMIT drive start at 01:22.</li> <li>1-10 Summit 50 Wade, Destin rush for 26 yards to the OAKLAND24, 1ST DOWN SUMMIT (Ellison, S.).</li> <li>1-10 Oakland 24 Wade, Destin pass incomplete to King, Brandon.</li> </ul>	Jordan	
<ul> <li>4-4 Oakland 18 Wade, Destin pass incomplete to King, Brandon. 5 plays, 32 yards, 0:58</li> <li>OAKLAND drive start at 00:24.</li> <li>1-10 Oakland 18 James, Jordan rush for 26 yards to the OAKLAND44, 1ST DOWN OAKLAND, out-of-bounds (Pierce, Brady).</li> <li>1-10 Oakland 44 James, Jordan rush for 15 yards to the SUMMIT41, 1ST DOWN OAKLAND, out-of-bounds (Felts, Noah).</li> <li>1-10 Summit 41 James, Jordan rush for 17 yards to the SUMMIT24, 1ST DOWN OAKLAND (Felts, Noah).</li> </ul>	<ul> <li>OAKLAND drive start at 03:58.</li> <li>1-10 Oakland 20 James, Jordan rush for 5 yards to the OAKLAND25 (Jameson, Finley).</li> <li>2-5 Oakland 25 James, Jordan rush for 14 yards to the OAKLAND39, 1ST DOWN OAKLAND (Pierce, Brady).</li> <li>1-10 Oakland 39 TEAM rush for no gain to the OAKLAND39, fumble by TEAM recovered by OAKLAND James, at OAKLAND32.</li> <li>2-17 Oakland 32 James, Khalil rush for 2 yards to the OAKLAND34 (Pierce, Brady).</li> <li>3-15 Oakland 34 Hewitt, Kade pass intercepted by Turner, Jacob at the OAKLAND47, Turner, Jacob return 2 yards to the OAKLAND45 (Burrell, Brian), PENALTY SUMMIT sideline interference 5 yards to the 50 yardline, 1st and 10, SUMMIT ball on 50 yardline.</li> <li><i>SUMMIT</i> drive start at 01:22.</li> <li>1-10 Summit 50 Wade, Destin rush for 26 yards to the OAKLAND24, 1ST DOWN SUMMIT (Ellison, S.).</li> <li>1-10 Oakland 24 Wade, Destin pass incomplete to King, Brandon.</li> <li>2-10 Oakland 24 Timeout SUMMIT, clock 01:08.</li> </ul>	Jordan	
<i>5 plays, 32 yards, 0:58</i> OAKLAND drive start at 00:24. 1-10 Oakland 18 James, Jordan rush for 26 yards to the OAKLAND44, 1ST DOWN OAKLAND, out-of-bounds (Pierce, Brady). 1-10 Oakland 44 James, Jordan rush for 15 yards to the SUMMIT41, 1ST DOWN OAKLAND, out-of-bounds (Felts, R15 Noah). <u>1-10 Summit 41 James, Jordan rush for 17 yards to the SUMMIT24, 1ST DOWN OAKLAND (Felts, Noah).</u>	<ul> <li>OAKLAND drive start at 03:58.</li> <li>1-10 Oakland 20 James, Jordan rush for 5 yards to the OAKLAND25 (Jameson, Finley).</li> <li>2-5 Oakland 25 James, Jordan rush for 14 yards to the OAKLAND39, 1ST DOWN OAKLAND (Pierce, Brady).</li> <li>1-10 Oakland 39 TEAM rush for no gain to the OAKLAND39, fumble by TEAM recovered by OAKLAND James, at OAKLAND32.</li> <li>2-17 Oakland 32 James, Khalil rush for 2 yards to the OAKLAND34 (Pierce, Brady).</li> <li>3-15 Oakland 34 Hewitt, Kade pass intercepted by Turner, Jacob at the OAKLAND47, Turner, Jacob return 2 yards to the OAKLAND45 (Burrell, Brian), PENALTY SUMMIT sideline interference 5 yards to the 50 yardline, 1st and 10, SUMMIT ball on 50 yardline.</li> <li><i>SUMMIT</i> drive start at 01:22.</li> <li>1-10 Summit 50 Wade, Destin rush for 26 yards to the OAKLAND24, 1ST DOWN SUMMIT (Ellison, S.).</li> <li>1-10 Oakland 24 Wade, Destin pass incomplete to King, Brandon.</li> <li>2-10 Oakland 24 Wade, Keaton rush for 6 yards to the OAKLAND18 (Bullard, Adrien).</li> </ul>	Jordan	
OAKLAND drive start at 00:24.       1-10 Oakland 18 James, Jordan rush for 26 yards to the OAKLAND44, 1ST DOWN OAKLAND, out-of-bounds R14 (Pierce, Brady).       R14         1-10 Oakland 44 James, Jordan rush for 15 yards to the SUMMIT41, 1ST DOWN OAKLAND, out-of-bounds (Felts, Noah).       R15         1-10 Summit 41 James, Jordan rush for 17 yards to the SUMMIT24, 1ST DOWN OAKLAND (Felts, Noah).       R16	<ul> <li>OAKLAND drive start at 03:58.</li> <li>1-10 Oakland 20 James, Jordan rush for 5 yards to the OAKLAND25 (Jameson, Finley).</li> <li>2-5 Oakland 25 James, Jordan rush for 14 yards to the OAKLAND39, 1ST DOWN OAKLAND (Pierce, Brady).</li> <li>1-10 Oakland 39 TEAM rush for no gain to the OAKLAND39, fumble by TEAM recovered by OAKLAND James, at OAKLAND32.</li> <li>2-17 Oakland 32 James, Khalil rush for 2 yards to the OAKLAND34 (Pierce, Brady).</li> <li>3-15 Oakland 34 Hewitt, Kade pass intercepted by Turner, Jacob at the OAKLAND47, Turner, Jacob return 2 yards to the OAKLAND45 (Burrell, Brian), PENALTY SUMMIT sideline interference 5 yards to the 50 yardline, 1st and 10, SUMMIT ball on 50 yardline.</li> <li>5 plays, 14 yards, 2:36</li> <li>SUMMIT drive start at 01:22.</li> <li>1-10 Summit 50 Wade, Destin rush for 26 yards to the OAKLAND24, 1ST DOWN SUMMIT (Ellison, S.).</li> <li>1-10 Oakland 24 Wade, Destin pass incomplete to King, Brandon.</li> <li>2-10 Oakland 24 Wade, Keaton rush for 6 yards to the OAKLAND18 (Bullard, Adrien).</li> <li>3-4 Oakland 18 Wade, Destin pass incomplete to King, Brandon, QB hurry by Taylor, Eric.</li> </ul>	Jordan	
1-10       Oakland 18       James, Jordan rush for 26 yards to the OAKLAND44, 1ST DOWN OAKLAND, out-of-bounds       R14         (Pierce, Brady).       1-10       Oakland 44       James, Jordan rush for 15 yards to the SUMMIT41, 1ST DOWN OAKLAND, out-of-bounds (Felts, Noah).       R15         1-10       Summit 41       James, Jordan rush for 17 yards to the SUMMIT24, 1ST DOWN OAKLAND (Felts, Noah).       R16	<ul> <li>OAKLAND drive start at 03:58.</li> <li>1-10 Oakland 20 James, Jordan rush for 5 yards to the OAKLAND25 (Jameson, Finley).</li> <li>2-5 Oakland 25 James, Jordan rush for 14 yards to the OAKLAND39, 1ST DOWN OAKLAND (Pierce, Brady).</li> <li>1-10 Oakland 39 TEAM rush for no gain to the OAKLAND39, fumble by TEAM recovered by OAKLAND James, at OAKLAND32.</li> <li>2-17 Oakland 32 James, Khalil rush for 2 yards to the OAKLAND34 (Pierce, Brady).</li> <li>3-15 Oakland 34 Hewitt, Kade pass intercepted by Turner, Jacob at the OAKLAND47, Turner, Jacob return 2 yards to the OAKLAND45 (Burrell, Brian), PENALTY SUMMIT sideline interference 5 yards to the 50 yardline, 1st and 10, SUMMIT ball on 50 yardline.</li> <li>5 plays, 14 yards, 2:36</li> <li>SUMMIT drive start at 01:22.</li> <li>1-10 Summit 50 Wade, Destin rush for 26 yards to the OAKLAND24, 1ST DOWN SUMMIT (Ellison, S.).</li> <li>1-10 Oakland 24 Wade, Destin pass incomplete to King, Brandon.</li> <li>2-10 Oakland 24 Wade, Keaton rush for 6 yards to the OAKLAND18 (Bullard, Adrien).</li> <li>3-4 Oakland 18 Wade, Destin pass incomplete to King, Brandon, QB hurry by Taylor, Eric.</li> </ul>	Jordan	
(Pierce, Brady). 1-10 Oakland 44 James, Jordan rush for 15 yards to the SUMMIT41, 1ST DOWN OAKLAND, out-of-bounds (Felts, R15 Noah). 1-10 Summit 41 James, Jordan rush for 17 yards to the SUMMIT24, 1ST DOWN OAKLAND (Felts, Noah). R16	<ul> <li>OAKLAND drive start at 03:58.</li> <li>1-10 Oakland 20 James, Jordan rush for 5 yards to the OAKLAND25 (Jameson, Finley).</li> <li>2-5 Oakland 25 James, Jordan rush for 14 yards to the OAKLAND39, 1ST DOWN OAKLAND (Pierce, Brady).</li> <li>1-10 Oakland 39 TEAM rush for no gain to the OAKLAND39, fumble by TEAM recovered by OAKLAND James, at OAKLAND32.</li> <li>2-17 Oakland 32 James, Khalil rush for 2 yards to the OAKLAND34 (Pierce, Brady).</li> <li>3-15 Oakland 34 Hewitt, Kade pass intercepted by Turner, Jacob at the OAKLAND47, Turner, Jacob return 2 yards to the OAKLAND45 (Burrell, Brian), PENALTY SUMMIT sideline interference 5 yards to the 50 yardline, 1st and 10, SUMMIT ball on 50 yardline.</li> <li><i>5 plays, 14 yards, 2:36</i></li> <li>SUMMIT drive start at 01:22.</li> <li>1-10 Summit 50 Wade, Destin rush for 26 yards to the OAKLAND24, 1ST DOWN SUMMIT (Ellison, S.).</li> <li>1-10 Oakland 24 Wade, Destin pass incomplete to King, Brandon.</li> <li>2-10 Oakland 24 Wade, Lestin pass incomplete to King, Brandon.</li> <li>2-10 Oakland 18 Wade, Destin pass incomplete to King, Brandon.</li> <li><i>5 plays, 32 yards, 0:58</i></li> </ul>	Jordan	
1-10       Oakland 44       James, Jordan rush for 15 yards to the SUMMIT41, 1ST DOWN OAKLAND, out-of-bounds (Felts, R15 Noah).       R15         1-10       Summit 41       James, Jordan rush for 17 yards to the SUMMIT24, 1ST DOWN OAKLAND (Felts, Noah).       R16	<ul> <li>OAKLAND drive start at 03:58.</li> <li>1-10 Oakland 20 James, Jordan rush for 5 yards to the OAKLAND25 (Jameson, Finley).</li> <li>2-5 Oakland 25 James, Jordan rush for 14 yards to the OAKLAND39, IST DOWN OAKLAND (Pierce, Brady).</li> <li>1-10 Oakland 39 TEAM rush for no gain to the OAKLAND39, fumble by TEAM recovered by OAKLAND James, at OAKLAND32.</li> <li>2-17 Oakland 32 James, Khalil rush for 2 yards to the OAKLAND34 (Pierce, Brady).</li> <li>3-15 Oakland 34 Hewitt, Kade pass intercepted by Turner, Jacob at the OAKLAND47, Turner, Jacob return 2 yards to the OAKLAND45 (Burrell, Brian), PENALTY SUMMIT sideline interference 5 yards to the 50 yardline, 1st and 10, SUMMIT ball on 50 yardline.</li> <li><i>Splays, 14 yards, 2:36</i></li> <li>SUMMIT drive start at 01:22.</li> <li>1-10 Summit 50 Wade, Destin rush for 26 yards to the OAKLAND24, 1ST DOWN SUMMIT (Ellison, S.).</li> <li>1-10 Oakland 24 Timeout SUMMIT, clock 01:08.</li> <li>2-10 Oakland 24 Wade, Keaton rush for 6 yards to the OAKLAND18 (Bullard, Adrien).</li> <li>3-4 Oakland 18 Wade, Destin pass incomplete to King, Brandon, <i>Splays, 32 yards, 0:58</i></li> <li>OAKLAND drive start at 00:24.</li> </ul>	Jordan R17	
Noah). 1-10 Summit 41 James, Jordan rush for 17 yards to the SUMMIT24, 1ST DOWN OAKLAND (Felts, Noah). R16	<ul> <li>OAKLAND drive start at 03:58.</li> <li>1-10 Oakland 20 James, Jordan rush for 5 yards to the OAKLAND25 (Jameson, Finley).</li> <li>2-5 Oakland 25 James, Jordan rush for 14 yards to the OAKLAND39, IST DOWN OAKLAND (Pierce, Brady).</li> <li>1-10 Oakland 39 TEAM rush for no gain to the OAKLAND39, fumble by TEAM recovered by OAKLAND James, at OAKLAND32.</li> <li>2-17 Oakland 32 James, Khalil rush for 2 yards to the OAKLAND34 (Pierce, Brady).</li> <li>3-15 Oakland 34 Hewitt, Kade pass intercepted by Turner, Jacob at the OAKLAND47, Turner, Jacob return 2 yards to the OAKLAND45 (Burrell, Brian), PENALTY SUMMIT sideline interference 5 yards to the 50 yardline, 1st and 10, SUMMIT ball on 50 yardline.</li> <li><i>Splays, 14 yards, 2:36</i></li> <li>SUMMIT drive start at 01:22.</li> <li>1-10 Summit 50 Wade, Destin rush for 26 yards to the OAKLAND24, 1ST DOWN SUMMIT (Ellison, S.).</li> <li>1-10 Oakland 24 Timeout SUMMIT, clock 01:08.</li> <li>2-10 Oakland 24 Wade, Keaton rush for 6 yards to the OAKLAND18 (Bullard, Adrien).</li> <li>3-4 Oakland 18 Wade, Destin pass incomplete to King, Brandon, <i>Splays, 32 yards, 0:58</i></li> <li>OAKLAND drive start at 00:24.</li> </ul>	Jordan R17	
1-10 Summit 41 James, Jordan rush for 17 yards to the SUMMIT24, 1ST DOWN OAKLAND (Felts, Noah). R16	<ul> <li>OAKLAND drive start at 03:58.         <ol> <li>1-10 Oakland 20 James, Jordan rush for 5 yards to the OAKLAND25 (Jameson, Finley).</li> <li>2-5 Oakland 25 James, Jordan rush for 14 yards to the OAKLAND39, 1ST DOWN OAKLAND (Pierce, Brady).</li> <li>1-10 Oakland 39 TEAM rush for no gain to the OAKLAND39, fumble by TEAM recovered by OAKLAND James, at OAKLAND32.</li> <li>2-17 Oakland 32 James, Khalil rush for 2 yards to the OAKLAND34 (Pierce, Brady).</li> <li>3-15 Oakland 34 Hewitt, Kade pass intercepted by Turner, Jacob at the OAKLAND47, Turner, Jacob return 2 yards to the OAKLAND45 (Burrell, Brian), PENALTY SUMMIT sideline interference 5 yards to the 50 yardline, 1st and 10, SUMMIT ball on 50 yardline.</li> <li>5 plays, 14 yards, 2:36</li> </ol> </li> <li>SUMMIT drive start at 01:22.</li> <li>1-10 Summit 50 Wade, Destin rush for 26 yards to the OAKLAND24, 1ST DOWN SUMMIT (Ellison, S.).</li> <li>1-10 Oakland 24 Wade, Destin pass incomplete to King, Brandon.</li> <li>2-10 Oakland 24 Wade, Destin pass incomplete to King, Brandon.</li> <li>3-4 Oakland 18 Wade, Destin pass incomplete to King, Brandon.</li> <li>5 plays, 32 yards, 0:58</li> <li>OAKLAND drive start at 00:24.</li> <li>1-10 Oakland 18 James, Jordan rush for 26 yards to the OAKLAND18 (Bullard, Adrien).</li> <li>3-4 Oakland 18 James, Jordan rush for 26 yards to the OAKLAND18, 0:58</li> <li>OAKLAND drive start at 00:24.</li> <li>1-10 Oakland 18 James, Jordan rush for 26 yards to the OAKLAND44, 1ST DOWN OAKLAND, out-of-bounds (Pierce, Brady).</li> </ul>	Jordan R17 R14	
	<ul> <li>OAKLAND drive start at 03:58.</li> <li>1-10 Oakland 20 James, Jordan rush for 5 yards to the OAKLAND25 (Jameson, Finley).</li> <li>2-5 Oakland 25 James, Jordan rush for 14 yards to the OAKLAND39, 1ST DOWN OAKLAND (Pierce, Brady).</li> <li>1-10 Oakland 39 TEAM rush for no gain to the OAKLAND39, fumble by TEAM recovered by OAKLAND James, at OAKLAND32.</li> <li>2-17 Oakland 32 James, Khalil rush for 2 yards to the OAKLAND34 (Pierce, Brady).</li> <li>3-15 Oakland 34 Hewitt, Kade pass intercepted by Turner, Jacob at the OAKLAND47, Turner, Jacob return 2 yards to the OAKLAND45 (Burrell, Brian), PENALTY SUMMIT sideline interference 5 yards to the 50 yardline, 1st and 10, SUMMIT ball on 50 yardline.</li> <li><i>5 plays, 14 yards, 2:36</i></li> <li>SUMMIT drive start at 01:22.</li> <li>1-10 Summit 50 Wade, Destin rush for 26 yards to the OAKLAND24, 1ST DOWN SUMMIT (Ellison, S.).</li> <li>1-10 Oakland 24 Wade, Destin pass incomplete to King, Brandon.</li> <li>2-10 Oakland 18 Wade, Destin pass incomplete to King, Brandon.</li> <li><i>5 plays, 32 yards, 0:58</i></li> <li>OAKLAND drive start at 00:24.</li> <li>1-10 Oakland 18 James, Jordan rush for 26 yards to the OAKLAND44, 1ST DOWN OAKLAND, out-of-bounds (Pierce, Brady).</li> <li>1-10 Oakland 44 James, Jordan rush for 15 yards to the SUMMIT41, 1ST DOWN OAKLAND, out-of-bounds (Pierce, Brady).</li> </ul>	Jordan R17 R14	
END OF 3rd QUARTER: OAKLAND 28, SUMMIT 18	<ul> <li>OAKLAND drive start at 03:58.</li> <li>1-10 Oakland 20 James, Jordan rush for 5 yards to the OAKLAND25 (Jameson, Finley).</li> <li>2-5 Oakland 25 James, Jordan rush for 14 yards to the OAKLAND39, 1ST DOWN OAKLAND (Pierce, Brady).</li> <li>1-10 Oakland 39 TEAM rush for no gain to the OAKLAND39, fumble by TEAM recovered by OAKLAND James, at OAKLAND32.</li> <li>2-17 Oakland 32 James, Khalil rush for 2 yards to the OAKLAND34 (Pierce, Brady).</li> <li>3-15 Oakland 34 Hewitt, Kade pass intercepted by Turner, Jacob at the OAKLAND47, Turner, Jacob return 2 yards to the OAKLAND45 (Burrell, Brian), PENALTY SUMMIT sideline interference 5 yards to the 50 yardline. <i>5 plays, 14 yards, 2:36</i></li> <li>SUMMIT drive start at 01:22.</li> <li>1-10 Summit 50 Wade, Destin rush for 26 yards to the OAKLAND24, 1ST DOWN SUMMIT (Ellison, S.).</li> <li>1-10 Oakland 24 Wade, Keaton rush for 6 yards to the OAKLAND18 (Bullard, Adrien).</li> <li>3-4 Oakland 18 Wade, Destin pass incomplete to King, Brandon. <i>5 plays, 32 yards, 0:58</i></li> <li>OAKLAND drive start at 00:24.</li> <li>1-10 Oakland 18 James, Jordan rush for 26 yards to the OAKLAND44, 1ST DOWN OAKLAND, out-of-bounds (Pierce, Brady).</li> <li>1-10 Oakland 14 James, Jordan rush for 26 yards to the OAKLAND44, 1ST DOWN OAKLAND, out-of-bounds (Pierce, Brady).</li> <li>1-10 Oakland 14 James, Jordan rush for 15 yards to the SUMMIT41, 1ST DOWN OAKLAND, out-of-bounds (Pierce, Brady).</li> </ul>	Jordan R17 R14 elts, R15	
	<ul> <li>OAKLAND drive start at 03:58.</li> <li>1-10 Oakland 20 James, Jordan rush for 5 yards to the OAKLAND25 (Jameson, Finley).</li> <li>2-5 Oakland 25 James, Jordan rush for 14 yards to the OAKLAND39, 1ST DOWN OAKLAND (Pierce, Brady).</li> <li>1-10 Oakland 39 TEAM rush for no gain to the OAKLAND39, fumble by TEAM recovered by OAKLAND James, at OAKLAND32.</li> <li>2-17 Oakland 32 James, Khalil rush for 2 yards to the OAKLAND34 (Pierce, Brady).</li> <li>3-15 Oakland 34 Hewitt, Kade pass intercepted by Turner, Jacob at the OAKLAND47, Turner, Jacob return 2 yards to the OAKLAND45 (Burrell, Brian), PENALTY SUMMIT sideline interference 5 yards to the 50 yardline, 1st and 10, SUMMIT ball on 50 yardline.</li> <li><i>5 plays, 14 yards, 2:36</i></li> <li>SUMMIT drive start at 01:22.</li> <li>1-10 Summit 50 Wade, Destin rush for 26 yards to the OAKLAND24, 1ST DOWN SUMMIT (Ellison, S.).</li> <li>1-10 Oakland 24 Wade, Destin pass incomplete to King, Brandon.</li> <li>2-10 Oakland 18 Wade, Destin pass incomplete to King, Brandon.</li> <li>3-4 Oakland 18 Wade, Destin pass incomplete to King, Brandon, OB hurry by Taylor, Eric.</li> <li>4-4 Oakland 18 Wade, Destin pass incomplete to King, Brandon.</li> <li><i>5 plays, 32 yards, 0:58</i></li> <li>OAKLAND drive start at 00:24.</li> <li>1-10 Oakland 18 James, Jordan rush for 26 yards to the OAKLAND44, 1ST DOWN OAKLAND, out-of-bounds (Pierce, Brady).</li> <li>1-10 Oakland 14 James, Jordan rush for 15 yards to the SUMMIT41, 1ST DOWN OAKLAND, out-of-bounds (Noah).</li> <li>1-10 Summit 41 James, Jordan rush for 17 yards to the SUMMIT24, 1ST DOWN OAKLAND, out-of-bounds (Pierce, Brady).</li> </ul>	Jordan R17 R14 elts, R15	

		Time		1st D	owns	5	Conve	rsions			
Quarter Summary	Score	Poss	R	Р	Х	Т	3rd	4th	Rushing	Passing	Penalties
SUMMIT	6	06:28	3	1	1	5	1-3	1-2	10-56	2-6-0-16	1-5
OAKLAND	0	05:32	5	0	0	5	0-2	0-0	11-90	0-1-1-0	1-15

### Quickie Statistics (3rd quarter) SUMMIT vs OAKLAND (Dec 4, 2021 at Chattanooga, TN)

	SUMMIT	OAKLAND
Score	18	28
FIRST DOWNS	17	16
RUSHES-YARDS (NET)	36-232	27-218
PASSING YDS (NET)	59	124
Passes Att-Comp-Int	15-6-0	6-4-1
TOTAL OFFENSE PLAYS-YARDS	51-291	33-342
Fumble Returns-Yards	0-0	0-0
Punt Returns-Yards	0-0	1-4
Kickoff Returns-Yards	2-26	2-35
Interception Returns-Yards	1-2	0-0
Punts (Number-Avg)	1-32.0	1-17.0
Fumbles-Lost	1-0	1-0
Penalties-Yards	4-36	3-45
Possession Time	22:51	13:09
Third-Down Conversions	5 of 9	2 of 4
Fourth-Down Conversions	1 of 3	0 of 0

OAKLAND

#### SUMMIT

3010110111		UARLAND	
Rushing	No. Gain Loss Net TD Lg Avg	Rushing No. Gain Loss	Net TD Lg Avg
Wade, Destin	24 153 3 150 2 32 6.2		169 2 29 9.4
Wade, Keaton	9 72 1 71 1 17 7.9	Patterson, A. 7 57 3	54 0 22 7.7
Pierce, Brady	3 13 2 11 0 13 3.7	James, Khalil 1 2 0	2 0 2 2.0
rioroo, Brady		TEAM 1 0 7	-7 0 0 -7.0
			, , , , , , , , , , ,
Passing	C-A-I Yds TD Long Sack	Passing C-A-I Yds	TD Long Sack
Wade, Destin	6-15-0 59 0 17 0	Hewitt, Kade 4-6-1 124	
Receiving	No. Yards TD Long	Receiving No. Yards T	D Long
Pierce, Brady	3 27 0 14	Patterson, A. 1 71	1 71
Harvey, Austin	1 17 0 17		0 25
Shake, Tanner	1 10 0 10		1 14
King, Brandon	1 5 0 5		0 14
Punting	No. Yds Avg Long In20 TB	Punting No. Yds Avg	<u>g Long In20 TB</u>
Pierce, Brady	1 32 32.0 32 0 0	Rogers, Avery 1 17 17.0	) 17 0 0
. 5		5 . 5	
Punt Returns	No. Yards TD Long	Punt Returns No. Yards TI	D Long
	<u></u>	James, Jordan 1 4	0 4
Kick Returns	No. Yards TD Long	Kick Returns No. Yards TI	D Long
McNeilly, Luke	1 12 0 12	Bell, Mason 1 15	0 15
King, Brandon	1 14 0 14	Taylor, Eric 1 20	0 20
Ū.		5	
Tackles	UA-A Total Sacks TFL		Sacks TFL
Pierce, Brady	6-2 7.0 0.0 0.0	Gaines, Theron 5-5 7.5	0.0 0.0
Jameson, Finley	3-3 4.5 0.0 1.0	Taylor, Eric 6-1 6.5	0.0 1.0
Byrd, Aden	3-1 3.5 0.0 0.0	King, Dylan 4-2 5.0	0.0 0.0
Turner, Jacob	1-4 3.0 0.0 0.0	Ellison, S. 4-1 4.5	0.0 1.0
Qtr Time	Scoring Play		V-H
1st 07:27	SUMMIT - Wade, Keaton 17 yd run (Cra	ne, Ryan kick failed), 9-79 4:41	6 - 0
04:23	OAKLAND - James, Jordan 29 yd run (R	ogers, Avery kick), 6-62 3:05	6 - 7
00:59	OAKLAND - Patterson, A. 71 yd pass from Hewitt, Kade	e (Rogers, Avery kick), 1-71 0:10	6 - 14
2nd 06:46	SUMMIT - Wade, Destin 2 yd run (Wade		12 - 14
03:23	OAKLAND - James, Jordan 5 yd run (Ro		12 - 21
00:24	OAKLAND - James, Khalil 14 yd pass from Hewitt, Kad		12 - 28
3rd 03:58	SUMMIT - Wade, Destin 2 yd run (Hollis		18 - 28
0.4 00.00			

# Play-by-Play Summary (4th quarter) SUMMIT vs OAKLAND (Dec 4, 2021 at Chattanooga, TN)

	Summit Summit	4 James, Jordan rush for 16 yards to the SUMMIT8, 1ST DOWN OAKLAND, out-of-bounds (B	Syrd, R
1-G .	Summit	Aden). 8 James, Jordan rush for no gain to the SUMMIT8 (Reed, Maddox; Wade, Keaton).	
	Summit		
1-G \$	Summit		
		OAKLAND 35, SUMMIT 18	
		<i>6 plays, 82 yards, 1:11</i> Rogers, Avery kickoff 60 yards to the SUMMITO, touchback.	
UMMIT driv	ve start		
		Vade, Destin rush for 8 yards to the SUMMIT28 (Ellison, S.; Smith, Korey).	
		Vade, Destin rush for 3 yards to the SUMMIT31, 1ST DOWN SUMMIT (Gaines, Theron).	R
1-10 Sumr	mit 31	Vade, Destin pass complete to Pierce, Brady for 69 yards to the OAKLANDO, 1ST DOWN SUMMIT, TOUCHDOWN, clock 10:05.	P
1-G Oakla	and 03	Vade, Destin rush attempt good.	
		OAKLAND 35, SUMMIT 26	
		3 plays, 80 yards, 1:15	
		Hall, James kickoff 52 yards to the OAKLAND8, Horton, Isaiah return 19 yards to the	
AKLAND dr	ivo sta	DAKLAND27 (Turner, Jacob).	
		27 James, Jordan rush for 6 yards to the OAKLAND33 (Turner, Jacob; Byrd, Aden), PENALTY	
		OAKLAND holding 10 yards to the OAKLAND17, NO PLAY.	
	Dakland		
1-20 (	Dakland	7 Hewitt, Kade pass complete to Horton, Isaiah for 4 yards to the OAKLAND21 (Hendrix,	
2 16 (	Jakland	Brady; Sloan, John). 21 Hewitt, Kade pass incomplete to James, Khalil.	
		Hewitt, Kade pass incomplete to James, Jordan for 32 yards to the SUMMIT47, 1ST DOWN	Р
0.0	ounding	OAKLAND (Pierce, Brady).	
	Summit	7 Patterson, A. rush for no gain to the SUMMIT47 (Wade, Keaton).	
	Summit	7 James, Jordan rush for 8 yards to the SUMMIT39 (Byrd, Aden).	
	Summit Summit		R
	Summit		rd, R
210	Samme	Aden).	ia, it
	Summit		
	Summit		
	Summit Summit		< 01.03 D
	Summit		τ04.03. R
	Garrine	OAKLAND 43, SUMMIT 26	
		12 plays, 73 yards, 6:06	
		Rogers, Avery kickoff 56 yards to the SUMMIT4, King, Brandon return 39 yards to the	
JMMIT driv	o start	SUMMIT43 (Lilly, Chandler).	
		Vade, Destin pass incomplete to Shake, Tanner.	
2-10 Sum	mit 43	Vade, Destin pass complete to Harvey, Austin for 9 yards to the OAKLAND48, out-of-bounds	
		Taylor, Eric).	
		Vade, Destin rush for 4 yards to the OAKLAND44, 1ST DOWN SUMMIT (Taylor, Eric).	R
1-10 Oakla	and 44	Vade, Destin pass intercepted by King, Dylan at the OAKLAND7, King, Dylan return 0 yards o the OAKLAND7 (Harvey, Austin) (Lilly, Chandler).	
		4 plays, 13 yards, 0:43	
AKLAND dr	ive sta		
1-10 (	Dakland	07 Patterson, A. rush for 15 yards to the OAKLAND22, 1ST DOWN OAKLAND (Pierce, Brady; B	Byrd, F
		Aden).	_
	Dakland Dakland	Hewitt, Kade rush for 11 yards to the OAKLAND33, 1ST DOWN OAKLAND (Pierce, Brady).	R
	Jakland Dakland		y). R
	Dakland		<i>;;</i> .
		7 Patterson, A. rush for 13 yards to the SUMMIT34, 1ST DOWN OAKLAND (Pierce, Brady).	R
		End of game, clock 00:00.	
		6 plays, 59 yards, 3:09 FINAL SCORE: OAKLAND 43, SUMMIT 26	

		Time		1st D	owns	5	Conve	rsions			
Quarter Summary	Score	Poss	R	Ρ	Х	Т	3rd	4th	Rushing	Passing	Penalties
SUMMIT	8	01:58	2	1	0	3	1-1	0-0	3-15	2-4-1-78	0-0
OAKLAND	15	10:02	8	1	0	9	2-3	1-1	18-130	2-3-0-36	1-10

# Quickie Statistics (4th quarter) SUMMIT vs OAKLAND (Dec 4, 2021 at Chattanooga, TN)

	SUMMIT	OAKLAND
Score	26	43
FIRST DOWNS	20	25
RUSHES-YARDS (NET)	39-247	45-348
PASSING YDS (NET)	137	160
Passes Att-Comp-Int	19-8-1	9-6-1
TOTAL OFFENSE PLAYS-YARDS	58-384	54-508
Fumble Returns-Yards	0-0	0-0
Punt Returns-Yards	0-0	1-4
Kickoff Returns-Yards	3-65	3-54
Interception Returns-Yards	1-2	1-0
Punts (Number-Avg)	1-32.0	1-17.0
Fumbles-Lost	1-0	1-0
Penalties-Yards	4-36	4-55
Possession Time	24:49	23:11
Third-Down Conversions	6 of 10	4 of 7
Fourth-Down Conversions	1 of 3	1 of 1

#### SUMMIT

SUMMI T <u>Rushing</u> Wade, Destin Wade, Keaton Pierce, Brady	No. Gain LossNetTDLgAvg2716831652326.19721711177.93132110133.7	James, Jordan 2 Patterson, A. 1 Hewitt, Kade	o. <u>Gain Loss Net TD</u> 27 234 2 232 2 14 110 3 107 2 2 14 0 14 0 1 2 0 2 0	29 8.6 22 7.6 11 7.0		
<u>Passing</u> Wade, Destin	<u>C-A-I Yds TD Long Sack</u> 8-19-1 137 1 69 0		C-A-I         Yds         TD         Lo           6-9-1         160         2	ong Sack 71 0		
<u>Receiving</u> Pierce, Brady Harvey, Austin Shake, Tanner King, Brandon	No.YardsTDLong4961692260171100101505	<u>Receiving N</u> James, Jordan Horton, Isaiah Patterson, A. James, Khalil	No.         Yards         TD         Long           2         57         0         3           2         18         0         1           1         71         1         7           1         14         1         1	2 4 1		
<u>Punting</u> Pierce, Brady	No.         Yds         Avg         Long         In20         TB           1         32         32.0         32         0         0	Punting No Rogers, Avery	o. Yds Avg Long 1 17 17.0 17	<u>In20 TB</u> 0 0		
Punt Returns	No. Yards TD Long	Punt Returns N James, Jordan	lo. Yards TD Long 1 4 0	<u>)</u> 4		
Kick Returns King, Brandon McNeilly, Luke	No. Yards TD Long 2 53 0 39 1 12 0 12	<u>Kick Returns N</u> Bell, Mason Horton, Isaiah	<u>lo. Yards TD Long</u> 1 15 0 19 1 19 0 19	5		
<u>Tackles</u> Pierce, Brady Byrd, Aden Jameson, Finley Wade, Keaton	UA-ATotalSacksTFL11-413.00.00.06-37.50.00.04-67.00.01.03-45.00.00.5	Taylor, Eric8Gaines, Theron6King, Dylan4	A-ATotalSacks3-18.50.06-58.50.04-25.00.04-25.00.0	TFL 1.0 0.0 0.0 1.0		
Otr         Time           1st         07:27           04:23         00:59           2nd         06:46           03:23         00:24           3rd         03:58           4th         11:13	07:27       SUMMIT - Wade, Keaton 17 yd run (Crane, Ryan kick failed), 9-79 4:41       6 - 0         04:23       OAKLAND - James, Jordan 29 yd run (Rogers, Avery kick), 6-62 3:05       6 - 7         00:59       OAKLAND - Patterson, A. 71 yd pass from Hewitt, Kade (Rogers, Avery kick), 1-71 0:10       6 - 14         06:46       SUMMIT - Wade, Destin 2 yd run (Wade, Destin rush failed), 14-80 6:22       12 - 14         03:23       OAKLAND - James, Jordan 5 yd run (Rogers, Avery kick), 8-53 3:14       12 - 21         00:24       OAKLAND - James, Khalil 14 yd pass from Hewitt, Kade (Rogers, Avery kick), 6-66 1:08       12 - 28         03:58       SUMMIT - Wade, Destin 2 yd run (Hollis, D. pass failed), 11-55 5:30       18 - 28					
10:05 04:03	SUMMIT - Pierce, Brady 69 yd pass from Wade, Destin OAKLAND - Patterson, A. 5 yd run (James, Jordan pas			26 - 35 26 - 43		

#### 2020 Class 6A State Football Playoffs

November 6 - December 5, 2020





#### Notes:

All times are local time. In the first and second rounds the higher seeded team shall be the host school. In the third round and semifinals in even-numbered years the bottom team in each bracket shall be the host team. If two teams from the same region meet in the third round, the team seeded higher in the region standings shall host.

#### Scoring Summary (Final) Oakland vs Brentwood (Dec 5, 2020 at Cookeville, Tenn.)

Oakland (15-0) vs. Brentwood (11-4) Date: Dec 5, 2020 • Site: Cookeville, Tenn. • Stadium: Tucker Stadium Attendance: 3544

Score by Quarters	1	2	3	4	Total
Oakland	28	14	7	7	56
Brentwood	6	6	6	15	33

Qtr	Time	Scoring Play	V-H
1st	06:42	OAKLAND - James, Jordan 3 yd run (Turk, Michael kick), 9-65 3:52	7 - 0
	04:03	BRNTWOOD - Walton, Aaron 55 yd pass from Granzow, Cade (Day, Thomas kick failed), 5-74 2:33	7 - 6
	03:39	OAKLAND - James, Jordan 81 yd run (Rogers, Avery kick failed), 1-81 0:23	13 - 6
	03:22	OAKLAND - Patterson, A. 31 yd run (Dobbs, Bryson pass from Schlacter, Ian), 1-31 0:09	21 - 6
	00:31	OAKLAND - James, Jordan 4 yd run (Rogers, Avery kick), 4-14 1:42	28 - 6
2nd	08:47	BRNTWOOD - Walton, Aaron 11 yd pass from Granzow, Cade (Granzow, Cade pass failed), 1-11 0:04	28 - 12
	07:48	OAKLAND - James, Jordan 59 yd run (Rogers, Avery kick), 2-59 0:56	35 - 12
	00:51	OAKLAND - James, Jordan 2 yd run (Rogers, Avery kick), 8-67 3:09	42 - 12
3rd	04:31	BRNTWOOD - Walters, Luke 14 yd pass from Granzow, Cade (Granzow, Cade pass failed), 6-44 1:48	42 - 18
	00:14	OAKLAND - James, Jordan 5 yd run (Rogers, Avery kick), 9-71 4:10	49 - 18
4th	04:51	OAKLAND - Patterson, A. 14 yd run (Rogers, Avery kick), 10-70 4:53	56 - 18
	02:42	BRNTWOOD - Walton, Aaron 52 yd pass from White, Davis (Merrill, W. pass from White, Davis), 3-75 2:02	56 - 26
	00:58	BRNTWOOD - Hirschman, Mac 8 yd pass from White, Davis (Day, Thomas kick), 4-38 1:41	56 - 33

Kickoff time: 7:09 pm • End of Game: 9:56 pm • Total elapsed time: 2:47
Officials: Referee: Michael Smith; Umpire: Chris Warwick; Linesman: Shawn Wilson; Line judge: Adam Minner; Back judge: Darryl O'Neal; Field judge: Paul Romero; Side judge: A. Thomas; Center judge: Hillard/Wilson;
Temperature: 37 • Wind: ESE 0 • Weather: Clear
Oakland 42 points in half new record (previous record 38)
Previous Bishop Byrne, 2002; Brentwood Acad., 1981

Most outstanding player: Jordan James, Oakland

# Team Statistics (Final) Oakland vs Brentwood (Dec 5, 2020 at Cookeville, Tenn.)

	OAKLAND	BRNTWO
FIRST DOWNS	21	17
Rushing	18	4
Passing	3	12
Penalty	0	1
NET YARDS RUSHING	468	55
Rushing Attempts	46	15
Average Per Rush	10.2	3.7
Rushing Touchdowns	8	0
Yards Gained Rushing	480	73
Yards Lost Rushing	12	18
NET YARDS PASSING	86	310
Completions-Attempts-Int	10-16-1	25-41-2
Average Per Attempt	5.4	7.6
Average Per Completion	8.6	12.4
Passing Touchdowns	0	5
TOTAL OFFENSE YARDS	554	365
Total offense plays	62	56
Average Gain Per Play	8.9	6.5
Fumbles: Number-Lost	1-1	1-1
Penalties: Number-Yards	5-45	6-33
PUNTS-YARDS	1-36	3-140
Average Yards Per Punt	36.0	46.7
Net Yards Per Punt	36.0	45.3
Inside 20	0	2
50+ Yards	0	1
Touchbacks	0	0
Fair catch	1	0
KICKOFFS-YARDS	9-500	4-171
Average Yards Per Kickoff	55.6	42.8
Net Yards Per Kickoff	33.0	34.5
Touchbacks	1	0
Fair Catch Yards	0	0
Punt returns: Number-Yards-TD	1-4-0	0-0-0
Average Per Return	4.0	0.0
Kickoff returns: Number-Yds-TD	3-33-0	8-183-0
Average Per Return	11.0 2-64-0	22.9
Interceptions: Number-Yds-TD Fumble Returns: Number-Yds-TD	0-0-0	1-24-0 1-8-0
Miscellaneous Yards	_	-
Possession Time	0 26:57	0 21:03
1st Quarter	6:15	5:45
2nd Quarter	5:55	6:05
3rd Quarter	8:56	3:04
4th Quarter	5:51	6:09
Third-Down Conversions	6 of 9	5 of 10
Fourth-Down Conversions	1 of 2	0 of 2
Red-Zone Scores-Chances	5-5	3-4
Touchdowns	5-5	3-4
Field goals	0-5	0-4
Sacks By: Number-Yards	2-14	1-8
PAT Kicks	6-7	1-8
Field Goals	0-0	0-0
Points off turnovers	15	12
	1 J	ΙZ

## Individual Statistics (Final) Oakland vs Brentwood (Dec 5, 2020 at Cookeville, Tenn.)

#### Oakland

#### Brentwood

Rushing James, Jordan Patterson, A. Schlacter, Ian Manning, Kobe James, Khalil Totals	No. Gain Loss         Net         TD         Lg         Avg           23         230         4         226         6         81         9.8           18         176         0         176         2         32         9.8           3         64         8         56         0         33         18.7           1         7         0         7         0         7         7.0           1         3         0         3         0         3         3.0           46         480         12         468         8         81         10.2	RushingNo. Gain LossNetTDLgAvgGranzow, Cade6434390206.5Walters, Luke519019073.8Collins, Scott211011085.5White, Davis2014-1400-7.0Totals157318550203.7
<u>Passing</u> <u>Schlacter, Ian</u> Totals	C-A-IYdsTDLongSack10-16-186026110-16-1860261	PassingC-A-IYdsTDLongSackGranzow, Cade20-32-21863550White, Davis5-9-01242522Totals25-41-23105552
Receiving Patterson, A. Horton, Isaiah James, Jordan Dobbs, Bryson Thorpe, Cassius <u>Schlacter, Ian</u> Totals	No.YardsTDLong4180828091260261240241808120261086026	ReceivingNo.YardsTDLongWalters, Luke843114Walton, Aaron6164355Merrill, W.573038Collins, Scott52208Hirschman, Mac1818Totals25310555
<u>Punting</u> Dobbs, Bryson Totals	No.         Yds         Avg         Long         In20         TB           1         36         36.0         36         0         0           1         36         36.0         36         0         0	PuntingNo.YdsAvgLongIn20TBWeber, Tanner314046.75020Totals314046.75020
Returns James, Jordan Horton, Isaiah Patterson, X. Totals	Punt       Kickoff       Intercept         No       Yds       Lg       No       Yds       Lg       No       Yds       Lg         1       4       4       2       29       24       0       0       0         0       0       0       0       0       0       2       64       41         0       0       0       1       4       4       0       0       0         1       4       4       3       33       24       2       64       41	Punt         Kickoff         Intercept           Returns         No Yds         Lg No Yds         Lg No Yds         Lg           Merrill, W.         0         0         2         49         29         0         0           Brock, Jake         0         0         0         0         1         24         24           Howse, John         0         0         0         8         183         29         1         24         24
<u>Field goals</u> <u>Kickoffs</u> Turk, Michael	<u>Qtr Time Dist Result</u> <u>No. Yards Avg TB OB</u> 1 60 60.0 1 0	<u>Field goals Qtr Time Dist Result</u> <u>Kickoffs No. Yards Avg TB OB</u> Day, Thomas 4 171 42.8 0 1
All-purpose James, Jordan Patterson, A. Horton, Isaiah Schlacter, Ian	Run         Rcv         KR         PR         IR         Total           226         26         29         4         0         285           176         18         0         0         0         194           0         8         0         0         64         72           56         2         0         0         58	All-purposeRunRcvKRPRI RTotalWalton, Aaron016400164Howse, John0013400134Merrill, W.0734900122Walters, Luke19430062

FUMBLES: Oakland-James, Jordan 1-1. Brentwood-Howse, John 1-1.

### Defensive Statistics (Final) Oakland vs Brentwood (Dec 5, 2020 at Cookeville, Tenn.)

# Oakland	Solo	Ast	Total S	Sacks-Yds	TFL-Yds	FF	FR-Yds	Int-Yds	BrUp	Blks	QBH
26 McGhee, A.	5	1	5.5	-	-	-	-	-	1	-	_
23 Franklin, J.	5	0	5.0	-	-	-	1-0	-	-	-	-
22 Taylor, Eric	4	1	4.5	-	-	-	-	-	-	-	-
9 Gaines, Theron	4	1	4.5	0.5-3	1.5-7	1	-	-	-	-	-
6 King, Dylan	4	1	4.5	-	_	-	-	-	-	-	-
21 McLaurin, Ethan	3	0	3.0	-	-	-	-	-	-	-	1
18 Patterson, X.	3	0	3.0	-	-	-	-	-	-	-	-
15 Manning, Kobe	2	2	3.0	0.5-3	0.5-3	-	-	-	-	-	1
38 Gordan, Jesiah	2	0	2.0	-	-	-	-	-	-	-	-
7 Horton, Isaiah	2	0	2.0	-	-	-	-	2-64	-	-	-
2 James, Jordan	1	0	1.0	-	-	-	-	-	-	-	-
8 Schlacter, Ian	1	0	1.0	-	-	-	-	-	-	-	1
30 James, Freddie	1	0	1.0	-	-	-	-	-	-	-	-
13 Bullard, Adrien	1	0	1.0	-	-	-	-	-	-	-	-
24 Ellison, S.	1	0	1.0	-	-	-	-	-	-	-	-
32 Thorpe, Cassius	0	1	0.5	0.5-4	0.5-4	-	-	-	-	-	-
84 Myers, Braxton	0	1	0.5	0.5-4	0.5-4	-	-	-	-	-	-
11 Cole, Caleb	0	0	0.0	-	-	-	-	-	-	-	1
Totals	39	8	43.0	2.0-14	3.0-18	1	1-0	2-64	1	0	4
# Brentwood				Sacks-Yds	TFL-Yds	FF	FR-Yds	Int-Yds		Blks	QBH
14 Patton, Carter	7	3	8.5	Sacks-Yds -	TFL-Yds -	FF -	FR-Yds -	-	1	Blks -	<u>QBH</u> -
14 Patton, Carter 8 Brock, Jake	7 5	3 4	8.5 7.0	Sacks-Yds - -	-	FF - -	FR-Yds - -	<u>Int-Yds</u> - 1-24		Blks - -	<u>QBH</u> - -
<ul><li>14 Patton, Carter</li><li>8 Brock, Jake</li><li>26 Donelson, S.</li></ul>	7 5 3	3 4 7	8.5 7.0 6.5	Sacks-Yds - - -	- - 0.5-1	FF - -	FR-Yds - - -	-	1	BIks - -	<u>QBH</u> - -
<ul><li>14 Patton, Carter</li><li>8 Brock, Jake</li><li>26 Donelson, S.</li><li>30 Morales, Joe</li></ul>	7 5 3 3	3 4 7 3	8.5 7.0 6.5 4.5	-	-	FF - - -	FR-Yds - - - -	-	1	BIks - - -	<u>QBH</u> - - -
<ul><li>14 Patton, Carter</li><li>8 Brock, Jake</li><li>26 Donelson, S.</li><li>30 Morales, Joe</li><li>2 Howse, John</li></ul>	7 5 3 3 4	3 4 7 3 0	8.5 7.0 6.5 4.5 4.0	-	- - 0.5-1	FF - - - -	FR-Yds - - - - -	-	1	Blks - - - -	<u>OBH</u> - - - -
<ul> <li>14 Patton, Carter</li> <li>8 Brock, Jake</li> <li>26 Donelson, S.</li> <li>30 Morales, Joe</li> <li>2 Howse, John</li> <li>33 Wilhelm, Hayden</li> </ul>	7 5 3 3 4 1	3 4 7 3 0 5	8.5 7.0 6.5 4.5 4.0 3.5	- - - - -	- 0.5-1 1.0-1 - -	FF - - - - -	FR-Yds - - - - - -	- 1-24 - -	1 1 - - -	Blks - - - - - -	<u>QBH</u> - - - - -
<ul> <li>14 Patton, Carter</li> <li>8 Brock, Jake</li> <li>26 Donelson, S.</li> <li>30 Morales, Joe</li> <li>2 Howse, John</li> <li>33 Wilhelm, Hayden</li> <li>63 Lowe, James</li> </ul>	7 5 3 4 1 2	3 4 7 3 0 5 2	8.5 7.0 6.5 4.5 4.0 3.5 3.0		- - 0.5-1	FF - - - - - - -	FR-Yds - - - - - - - -	- 1-24 - -	1	Blks - - - - - - - -	<u>OBH</u> - - - - - -
<ul> <li>14 Patton, Carter</li> <li>8 Brock, Jake</li> <li>26 Donelson, S.</li> <li>30 Morales, Joe</li> <li>2 Howse, John</li> <li>33 Wilhelm, Hayden</li> <li>63 Lowe, James</li> <li>18 Hailey, Nick</li> </ul>	7 5 3 4 1 2 2	3 4 7 3 0 5	8.5 7.0 6.5 4.5 4.0 3.5 3.0 3.0	- - - - -	- 0.5-1 1.0-1 - 1.5-8 -	FF - - - - - - - - - - -	FR-Yds - - - - - - - - - - - - -	- 1-24 - -	1 1 - - -	Blks 	<u>OBH</u> - - - - - - -
<ul> <li>14 Patton, Carter</li> <li>8 Brock, Jake</li> <li>26 Donelson, S.</li> <li>30 Morales, Joe</li> <li>2 Howse, John</li> <li>33 Wilhelm, Hayden</li> <li>63 Lowe, James</li> <li>18 Hailey, Nick</li> <li>20 Brummett, Baker</li> </ul>	7 5 3 4 1 2 2 1	3 4 7 3 0 5 2 2 4	8.5 7.0 6.5 4.5 4.0 3.5 3.0 3.0 3.0 3.0	- - - - -	- 0.5-1 1.0-1 - -	FF - - - - - - - - - - - - - - - - - -	FR-Yds - - - - - - - - - - - - - - - -	- 1-24 - -	1 1 - - -	BIks - - - - - - - - - - - - - - - - - - -	<u>OBH</u> - - - - - - - - - -
<ul> <li>14 Patton, Carter</li> <li>8 Brock, Jake</li> <li>26 Donelson, S.</li> <li>30 Morales, Joe</li> <li>2 Howse, John</li> <li>33 Wilhelm, Hayden</li> <li>63 Lowe, James</li> <li>18 Hailey, Nick</li> <li>20 Brummett, Baker</li> <li>21 Walters, Luke</li> </ul>	7 5 3 4 1 2 2 1 1	3 4 7 3 0 5 2 2 4 2 4 2	8.5 7.0 6.5 4.5 4.0 3.5 3.0 3.0 3.0 2.0	- - - - 1.0-8	- 0.5-1 1.0-1 - 1.5-8 -		- - - - - -	- 1-24 - -	1 - - - 1 -		<u>OBH</u> - - - - - - - - - - - - - - - - - - -
<ul> <li>14 Patton, Carter</li> <li>8 Brock, Jake</li> <li>26 Donelson, S.</li> <li>30 Morales, Joe</li> <li>2 Howse, John</li> <li>33 Wilhelm, Hayden</li> <li>63 Lowe, James</li> <li>18 Hailey, Nick</li> <li>20 Brummett, Baker</li> <li>21 Walters, Luke</li> <li>44 Carter, Seth</li> </ul>	7 5 3 4 1 2 2 1 1 1	3 4 7 3 0 5 2 2 2 4 2 2 4 2 2	8.5 7.0 6.5 4.5 3.0 3.0 3.0 3.0 2.0 2.0	- - - - 1.0-8	- 0.5-1 1.0-1 - 1.5-8 -		- - - - - -	- 1-24 - -	1 - - - 1 -		<u>OBH</u> - - - - - - - - - - - - - - - - - - -
<ul> <li>14 Patton, Carter</li> <li>8 Brock, Jake</li> <li>26 Donelson, S.</li> <li>30 Morales, Joe</li> <li>2 Howse, John</li> <li>33 Wilhelm, Hayden</li> <li>63 Lowe, James</li> <li>18 Hailey, Nick</li> <li>20 Brummett, Baker</li> <li>21 Walters, Luke</li> <li>44 Carter, Seth</li> <li>83 Whitby, Parker</li> </ul>	7 5 3 4 1 2 2 1 1 1 1 1	3 4 7 3 0 5 2 2 4 2 4 2 2 1	8.5 7.0 6.5 4.5 3.0 3.0 3.0 3.0 2.0 2.0 1.5	- - - - - 1.0-8 - - -	- 0.5-1 1.0-1 - 1.5-8 -		- - - - - -	- 1-24 - -	1 - - - 1 -		<u>OBH</u> - - - - - - - - - - - - - - - - - - -
<ul> <li>14 Patton, Carter</li> <li>8 Brock, Jake</li> <li>26 Donelson, S.</li> <li>30 Morales, Joe</li> <li>2 Howse, John</li> <li>33 Wilhelm, Hayden</li> <li>63 Lowe, James</li> <li>18 Hailey, Nick</li> <li>20 Brummett, Baker</li> <li>21 Walters, Luke</li> <li>44 Carter, Seth</li> <li>83 Whitby, Parker</li> <li>45 Rich, Spencer</li> </ul>	7 5 3 4 1 2 2 1 1 1 1 1 1 1	3 4 7 3 0 5 2 2 4 2 2 4 2 2 1 1	8.5 7.0 6.5 4.0 3.5 3.0 3.0 3.0 2.0 2.0 1.5 1.5	- - - - - 1.0-8 - - -	- 0.5-1 1.0-1 - 1.5-8 -			- 1-24 - -	1 - - - 1 -		<u>OBH</u> - - - - - - - - - - - - - - - - - - -
<ul> <li>14 Patton, Carter</li> <li>8 Brock, Jake</li> <li>26 Donelson, S.</li> <li>30 Morales, Joe</li> <li>2 Howse, John</li> <li>33 Wilhelm, Hayden</li> <li>63 Lowe, James</li> <li>18 Hailey, Nick</li> <li>20 Brummett, Baker</li> <li>21 Walters, Luke</li> <li>44 Carter, Seth</li> <li>83 Whitby, Parker</li> <li>45 Rich, Spencer</li> <li>82 Labreche, JP</li> </ul>	7 5 3 4 1 2 2 1 1 1 1 1 1 0	3 4 7 3 0 5 2 2 4 2 4 2 2 1	$\begin{array}{c} 8.5 \\ 7.0 \\ 6.5 \\ 4.5 \\ 4.0 \\ 3.5 \\ 3.0 \\ 3.0 \\ 3.0 \\ 2.0 \\ 2.0 \\ 1.5 \\ 1.5 \\ 1.5 \end{array}$	- - - - - - 1.0-8 - - - - - -	- 0.5-1 1.0-1 - - 1.5-8 - 1.0-1 - - - -			- 1-24 - - - - - - - - - - - - - - - -	1 - - - 1 -		OBH - - - - - - - - - - - - - - - - - - -
<ul> <li>14 Patton, Carter</li> <li>8 Brock, Jake</li> <li>26 Donelson, S.</li> <li>30 Morales, Joe</li> <li>2 Howse, John</li> <li>33 Wilhelm, Hayden</li> <li>63 Lowe, James</li> <li>18 Hailey, Nick</li> <li>20 Brummett, Baker</li> <li>21 Walters, Luke</li> <li>44 Carter, Seth</li> <li>83 Whitby, Parker</li> <li>45 Rich, Spencer</li> <li>82 Labreche, JP</li> <li>57 Connor, Luke</li> </ul>	7 5 3 4 1 2 2 1 1 1 1 1 1 0 1	3 4 7 3 0 5 2 2 4 2 2 4 2 2 1 1 3 0	$\begin{array}{c} 8.5 \\ 7.0 \\ 6.5 \\ 4.5 \\ 4.0 \\ 3.5 \\ 3.0 \\ 3.0 \\ 3.0 \\ 2.0 \\ 2.0 \\ 1.5 \\ 1.5 \\ 1.5 \\ 1.0 \end{array}$	- - - - - - 1.0-8 - - - - - -	- 0.5-1 1.0-1 - - 1.5-8 - 1.0-1 - - - -			- 1-24 - - - - - - - - - - - - - - - -	1 - - - 1 -		<u>OBH</u> - - - - - - - - - - - - - - - - - - -
<ul> <li>14 Patton, Carter</li> <li>8 Brock, Jake</li> <li>26 Donelson, S.</li> <li>30 Morales, Joe</li> <li>2 Howse, John</li> <li>33 Wilhelm, Hayden</li> <li>63 Lowe, James</li> <li>18 Hailey, Nick</li> <li>20 Brummett, Baker</li> <li>21 Walters, Luke</li> <li>44 Carter, Seth</li> <li>83 Whitby, Parker</li> <li>45 Rich, Spencer</li> <li>82 Labreche, JP</li> <li>57 Connor, Luke</li> <li>37 Walters, Leland</li> </ul>	7 5 3 4 1 2 2 1 1 1 1 1 1 0 1 0	3 4 7 3 0 5 2 2 4 2 2 4 2 2 1 1 3 0 1	$\begin{array}{c} 8.5 \\ 7.0 \\ 6.5 \\ 4.5 \\ 4.0 \\ 3.5 \\ 3.0 \\ 3.0 \\ 3.0 \\ 2.0 \\ 2.0 \\ 1.5 \\ 1.5 \\ 1.5 \\ 1.5 \\ 1.0 \\ 0.5 \end{array}$	- - - - - - 1.0-8 - - - - - -	- 0.5-1 1.0-1 - - 1.5-8 - 1.0-1 - - - -		- - - - - - - - - - - - - - - - - - -	- 1-24 - - - - - - - - - - - - - - - -	1 - - - 1 -		OBH - - - - - - - - - - - - - - - - - - -
<ul> <li>14 Patton, Carter</li> <li>8 Brock, Jake</li> <li>26 Donelson, S.</li> <li>30 Morales, Joe</li> <li>2 Howse, John</li> <li>33 Wilhelm, Hayden</li> <li>63 Lowe, James</li> <li>18 Hailey, Nick</li> <li>20 Brummett, Baker</li> <li>21 Walters, Luke</li> <li>44 Carter, Seth</li> <li>83 Whitby, Parker</li> <li>45 Rich, Spencer</li> <li>82 Labreche, JP</li> <li>57 Connor, Luke</li> <li>37 Walters, Leland</li> <li>35 Hanley, Henry</li> </ul>	7 5 3 4 1 2 2 1 1 1 1 1 1 0 1 0 0 0 0	3 4 7 3 0 5 2 2 4 2 2 4 2 2 1 1 3 0 1 1	$\begin{array}{c} 8.5 \\ 7.0 \\ 6.5 \\ 4.5 \\ 4.0 \\ 3.5 \\ 3.0 \\ 3.0 \\ 3.0 \\ 2.0 \\ 2.0 \\ 1.5 \\ 1.5 \\ 1.5 \\ 1.5 \\ 1.5 \\ 1.5 \\ 1.5 \\ 0.5 \\ 0.5 \end{array}$	- - - - - - 1.0-8 - - - - - -	- 0.5-1 1.0-1 - - 1.5-8 - 1.0-1 - - - -		- - - - - - - - - - - - - - - - - - -	- 1-24 - - - - - - - - - - - - - - - -	1 - - - 1 -		OBH - - - - - - - - - - - - - - - - - - -
<ul> <li>14 Patton, Carter</li> <li>8 Brock, Jake</li> <li>26 Donelson, S.</li> <li>30 Morales, Joe</li> <li>2 Howse, John</li> <li>33 Wilhelm, Hayden</li> <li>63 Lowe, James</li> <li>18 Hailey, Nick</li> <li>20 Brummett, Baker</li> <li>21 Walters, Luke</li> <li>44 Carter, Seth</li> <li>83 Whitby, Parker</li> <li>45 Rich, Spencer</li> <li>82 Labreche, JP</li> <li>57 Connor, Luke</li> <li>37 Walters, Leland</li> </ul>	7 5 3 4 1 2 2 1 1 1 1 1 1 0 1 0	3 4 7 3 0 5 2 2 4 2 2 4 2 2 1 1 3 0 1	$\begin{array}{c} 8.5 \\ 7.0 \\ 6.5 \\ 4.5 \\ 4.0 \\ 3.5 \\ 3.0 \\ 3.0 \\ 3.0 \\ 2.0 \\ 2.0 \\ 1.5 \\ 1.5 \\ 1.5 \\ 1.5 \\ 1.0 \\ 0.5 \end{array}$	- - - - - - - - - - - - - - - - - - -	- 0.5-1 1.0-1 - - 1.5-8 - 1.0-1 - - - -	- - - - - - - - - - - - - - - - - - -	- - - - - - - - - - - - - - - - - - -	- 1-24 - - - - - - - - - - - - - - - -	1 - - - 1 -		<u>OBH</u>

# Drive Chart (By Team) (Final) Oakland vs Brentwood (Dec 5, 2020 at Cookeville, Tenn.)

Drive Started						Drive	e Ended	Consum	ed
Team	Qtr	Spot	Time	Obtained	Spot	Time	How lost	PI - Yds	TOP
OAKLAN	1st	O35	10:34	Punt	B00	06:42	*TOUCHDOWN	9 - 65	3:52.
OAKLAN		019	03:54	Kickoff	B00	03:31	*TOUCHDOWN	1 - 81	0:23
OAKLAN		B31	03:31	Fumble	B00	03:22	*TOUCHDOWN	1 - 31	0:09
OAKLAN		B14	02:13	Interception	B00	00:31	*TOUCHDOWN	4 - 14	1:42.
OAKLAN	2nd	012	09:45	Punt	013	08:51	Interception	2 - 1	0:54
OAKLAN		041	08:44	Kickoff	B00	07:48	*TOUCHDOWN	2 - 59	0:56
OAKLAN		050	06:10	Interception	B46	05:17	Downs	4 - 4	0:53
OAKLAN		O33	04:00	Downs	B00	00:51	*TOUCHDOWN	8 - 67	3:09.
OAKLAN	3rd	014	11:54	Kickoff	O33	09:41	Punt	4 - 19	2:13
OAKLAN		015	08:39	Punt	B48	06:19	Fumble	6 - 37	2:20
OAKLAN		029	04:24	Kickoff	B00	00:14	*TOUCHDOWN	9 - 71	4:10.
OAKLAN	4th	030	09:44	Downs	B00	04:51	*TOUCHDOWN	10 - 70	4:53.
OAKLAN		045	00:58	Kickoff	050	00:00	End of half	2 - 5	0:58

	1st	2nd	3rd	4th	1st	2nd	
Oakland	Qtr	Qtr	Qtr	Qtr	Half	Half	Total
Time of possession	06:15	05:55	08:56	05:51	12:10	14:47	26:57
3rd down conversions	1-1	1-2	3-4	1-2	2-3	4-6	6-9
Average field position	B48	O34	019	O37	O43	026	O36
4th down conversions	0-0	0-1	0-0	1-1	0-1	1-1	1-2

Drive Started						Drive	e Ended	Consumed		
Team	Qtr	Spot	Time	Obtained	Spot	Time	How lost	PI - Yds	TOP	
BRNTWC	) 1st	B20	12:00	Kickoff	B25	10:34	Punt	3 - 5	1:26	
BRNTWC	)	B26	06:36	Kickoff	000	04:03	*TOUCHDOWN	5 - 74	2:33	
BRNTWC	)	B28	03:39	Kickoff	B31	03:31	Fumble	0 - 3	0:08	
BRNTWC	)	B26	03:15	Kickoff	B21	02:13	Interception	2 - (5)	1:02	
BRNTWC	)	B27	00:25	Kickoff	B42	09:45	Punt	5 - 15	2:40	
BRNTWC	) 2nd	011	08:51	Interception	000	08:47	*TOUCHDOWN	1 - 11	0:04.	
BRNTWC	)	B29	07:43	Kickoff	B49	06:10	Interception	3 - 20	1:33	
BRNTWC	)	B46	05:17	Downs	O33	04:00	Downs	7 - 21	1:17	
BRNTWC	)	B31	00:43	Kickoff	B41	00:00	End of half	3 - 10	0:43	
BRNTWC	) 3rd	B31	09:41	Punt	B35	08:39	Punt	3 - 4	1:02	
BRNTWC	)	O44	06:19	Fumble	000	04:31	*TOUCHDOWN	6 - 44	1:48.	
BRNTWC	)	B28	00:07	Kickoff	030	09:44	Downs	11 - 42	2:23.	
BRNTWC	) 4th	B25	04:44	Kickoff	000	02:42	*TOUCHDOWN	3 - 75	2:02	
BRNTWC	)	O38	02:39	Kickoff	000	00:58	*TOUCHDOWN	4 - 38	1:41.	

	1st	2nd	3rd	4th	1st	2nd	
Brentwood	Qtr	Qtr	Qtr	Qtr	Half	Half	Total
Time of possession	05:45	06:05	03:04	06:09	11:50	09:13	21:03
3rd down conversions	1-2	2-4	0-1	2-3	3-6	2-4	5-10
Average field position	B24	B48	B38	B43	B36	B40	B38
4th down conversions	0-0	0-1	0-0	0-1	0-1	0-1	0-2

# Drive Chart (By Quarter) (Final) Oakland vs Brentwood (Dec 5, 2020 at Cookeville, Tenn.)

			Drive S	tarted		Driv	e Ended	Consum	ned
Team	Qtr	Spot	Time	Obtained	Spot	Time	How lost	PI - Yds	TOP
BRNTWO	1st	B20	12:00	Kickoff	B25	10:34	Punt	3 - 5	1:26
OAKLAN		O35	10:34	Punt	B00	06:42	*TOUCHDOWN	9 - 65	3:52.
BRNTWO		B26	06:36	Kickoff	000	04:03	*TOUCHDOWN	5 - 74	2:33
OAKLAN		019	03:54	Kickoff	B00	03:31	*TOUCHDOWN	1 - 81	0:23
BRNTWO		B28	03:39	Kickoff	B31	03:31	Fumble	0 - 3	0:08
OAKLAN		B31	03:31	Fumble	B00	03:22	*TOUCHDOWN	1 - 31	0:09
BRNTWO		B26	03:15	Kickoff	B21	02:13	Interception	2 - (5)	1:02
OAKLAN		B14	02:13	Interception	B00	00:31	*TOUCHDOWN	4 - 14	1:42.
BRNTWO		B27	00:25	Kickoff	B42	09:45	Punt	5 - 15	2:40
OAKLAN	2nd	012	09:45	Punt	013	08:51	Interception	2 - 1	0:54
BRNTWO		011	08:51	Interception	000	08:47	*TOUCHDOWN	1 - 11	0:04 .
OAKLAN		041	08:44	Kickoff	B00	07:48	*TOUCHDOWN	2 - 59	0:56
BRNTWO		B29	07:43	Kickoff	B49	06:10	Interception	3 - 20	1:33
OAKLAN		050	06:10	Interception	B46	05:17	Downs	4 - 4	0:53
BRNTWO		B46	05:17	Downs	O33	04:00	Downs	7 - 21	1:17
OAKLAN		O33	04:00	Downs	B00	00:51	*TOUCHDOWN	8 - 67	3:09.
BRNTWO		B31	00:43	Kickoff	B41	00:00	End of half	3 - 10	0:43
OAKLAN	3rd	014	11:54	Kickoff	O33	09:41	Punt	4 - 19	2:13
BRNTWO		B31	09:41	Punt	B35	08:39	Punt	3 - 4	1:02
OAKLAN		015	08:39	Punt	B48	06:19	Fumble	6 - 37	2:20
BRNTWO		O44	06:19	Fumble	000	04:31	*TOUCHDOWN	6 - 44	1:48.
OAKLAN		029	04:24	Kickoff	B00	00:14	*TOUCHDOWN	9 - 71	4:10.
BRNTWO		B28	00:07	Kickoff	O30	09:44	Downs	11 - 42	2:23 .
OAKLAN	4th	O30	09:44	Downs	B00	04:51	*TOUCHDOWN	10 - 70	4:53.
BRNTWO		B25	04:44	Kickoff	000	02:42	*TOUCHDOWN	3 - 75	2:02
BRNTWO		O38	02:39	Kickoff	000	00:58	*TOUCHDOWN	4 - 38	1:41.
OAKLAN		045	00:58	Kickoff	050	00:00	End of half	2 - 5	0:58

#### Play-by-Play Summary (1st quarter) Oakland vs Brentwood (Dec 5, 2020 at Cookeville, Tenn.)

Captains: Brentwood, Walker Merrill; Oakland, Victor Stephenson Oakland wins toss, defers choice; Brentwood receives, defends north go 1-10 Oakland 40 OAKLAND ball on OAKLAND40. Turk, Michael kickoff 60 yards to the BRNTWOODO, touchback. 1-10 Brntwood 20 PENALTY BRNTWOOD delay of game 5 yards to the BRNTWOOD15. 1-15 Brntwood 15 Walters, Luke rush for 2 yards to the BRNTWOOD17 (McLaurin, Ethan). 2-13 Brntwood 17 Granzow, Cade rush for 3 yards to the BRNTWOOD20 (Gaines, Theron). 3-10 Brntwood 20 Granzow, Cade pass complete to Walters, Luke for 5 yards to the BRNTWOOD25, out-of-bounds (Taylor, Eric). 4-5 Brntwood 25 Weber, Tanner punt 44 yards to the OAKLAND31, James, Jordan return 4 yards to the OAKLAND35 (Patton, Carter). 3 plays, 5 yards, 1:26 OAKLAND drive start at 10:34. 1-10 Oakland 35 James, Jordan rush for 5 yards to the OAKLAND40 (Lowe, James). 2-5 Oakland 40 James, Jordan rush for 7 yards to the OAKLAND47, 1ST DOWN OAKLAND (Patton, Carter; Lowe, R1 James) Schlacter, Ian pass complete to Patterson, A. for 8 yards to the BRNTWOOD45 (Hailey, 1-10 Oakland 47 Nick). Sideline warning - Brentwood 2-2 Brntwood 45 Schlacter, Ian pass complete to Patterson, A. for 3 yards to the BRNTWOOD42, 1ST DOWN P2 OAKLAND (Wilhelm, Hayden). 1-10 Brntwood 42 Patterson, A. rush for 3 yards to the BRNTWOOD39 (Brummett, Baker; Morales, Joe). Brntwood 39 James, Jordan rush for loss of 1 yard to the BRNTWOOD40 (Morales, Joe) 2-7 Brntwood 40 Schlacter, Ian rush for 33 yards to the BRNTWOOD7, 1ST DOWN OAKLAND, out-of-bounds 3-8 R3 (Patton, Carter; Brummett, Baker). 1-G Brntwood 07 Patterson, A. rush for 4 yards to the BRNTWOOD3 (Brummett, Baker; Donelson, S.). 2-G Brntwood 03 James, Jordan rush for 3 yards to the BRNTWOOD0, TOUCHDOWN, clock 06:42. Brntwood 03 PENALTY BRNTWOOD encroachment 2 yards to the BRNTWOOD1. 1-G 1-G Brntwood 01 Turk, Michael kick attempt good. Oakland 7, Brentwood 0 9 plays, 65 yards, 3:58 Rogers, Avery kickoff 53 yards to the BRNTWOOD7, Howse, John return 19 yards to the BRNTWOOD26 (Gaines, Theron). BRENTWOOD drive start at 06:36. 1-10 Brntwood 26 Granzow, Cade pass complete to Merrill, W. for 6 yards to the BRNTWOOD32 (Manning, Kobe; McGhee, A.). 2-4 Brntwood 32 Granzow, Cade rush for 3 yards to the BRNTWOOD35 (McLaurin, Ethan). 3-1 Brntwood 35 Granzow, Cade pass complete to Merrill, W. for 3 yards to the BRNTWOOD38, 1ST DOWN P1 BRNTWOOD (Taylor, Eric). 1-10 Brntwood 38 Granzow, Cade pass complete to Collins, Scott for 7 yards to the BRNTWOOD45 (Franklin, J.). 2 - 3Brntwood 45 Granzow, Cade pass complete to Walton, Aaron for 55 yards to the OAKLANDO, 1ST DOWN P2 BRNTWOOD, TOUCHDOWN, clock 04:03. Oakland 03 Day, Thomas kick attempt failed 1-G Oakland 7, Brentwood 6 5 plays, 74 yards, 2:42 Day, Thomas kickoff 45 yards to the OAKLAND15, Patterson, X. return 4 yards to the OAKLAND19 (Walters, Luke; Labreche, JP). OAKLAND drive start at 03:54. 1-10 Oakland 19 James, Jordan rush for 81 yards to the BRNTWOOD0, 1ST DOWN OAKLAND, TOUCHDOWN, clock R4 03:39 1-G Brntwood 03 Rogers, Avery kick attempt failed. Oakland 13, Brentwood 6 1 play, 81 yards, 0:15 Rogers, Avery kickoff 54 yards to the BRNTWOOD6, Howse, John return 22 yards to the BRNTWOOD28, fumble forced by Gaines, Theron, fumble by Howse, John recovered by OAKLAND Franklin, J. at BRNTWOOD31. OAKLAND drive start at 03:31, OAKLAND ball on BRNTWOOD31. 1-10 Brntwood 31 Patterson, A. rush for 31 yards to the BRNTWOOD0, 1ST DOWN OAKLAND, TOUCHDOWN, clock R5 03:22 Brntwood 03 Schlacter, Ian pass attempt to Dobbs, Bryson good. 1-G Oakland 21, Brentwood 6 1 play, 31 yards, 0:16 Rogers, Avery kickoff 57 yards to the BRNTWOOD3, Howse, John return 23 yards to the BRNTWOOD26 (McGhee, A.). BRENTWOOD drive start at 03:15. 1-10 Brntwood 26 Granzow, Cade pass complete to Collins, Scott for no gain to the BRNTWOOD26 (McGhee, A.). 2-10 Brntwood 26 Granzow, Cade rush for 14 yards to the BRNTWOOD40, out-of-bounds (King, Dylan), PENALTY BRNTWOOD illegal formation 5 yards to the BRNTWOOD21, NO PLAY.

#### Play-by-Play Summary (1st quarter) Oakland vs Brentwood (Dec 5, 2020 at Cookeville, Tenn.)

2-15 Brntwood 21 Granzow, Cade pass intercepted by Horton, Isaiah at the BRNTWOOD37, Horton, Isaiah return 23 yards to the BRNTWOOD14 (Connor, Luke).

2 plays, minus 5 yards, 1:02

OAKLAND drive start at 02:13.

1-10 Brntwood 14 James, Jordan rush for 2 yards to the BRNTWOOD12 (Donelson, S.; Carter, Seth).

2-8 Brntwood 12 James, Jordan rush for 9 yards to the BRNTWOOD3, 1ST DOWN OAKLAND (Hailey, Nick; Wilhelm, R6 Hayden).

1-G Brntwood 03 James, Jordan rush for loss of 1 yard to the BRNTWOOD4 (Donelson, S.; Lowe, James).

2-G Brntwood 04 James, Jordan rush for 4 yards to the BRNTWOOD0, TOUCHDOWN, clock 00:31.

1-G Brntwood 03 Rogers, Avery kick attempt good.

Uakiand 28, Brentwood 6							
4 plays, 14 yards, 1:48							
Rogers, Avery kickoff 59 yards to the BRNTWOOD1, Howse, John return 26 yards to the							
BRNTWOOD27 (King, Dylan).							
start at 00.2E							

BRENTWOOD drive start at 00:25.

1-10 Brntwood 27 Granzow, Cade pass complete to Collins, Scott for 6 yards to the BRNTWOOD33,

out-of-bounds (Gordan, Jesiah).

2-4 Brntwood 33 Collins, Scott rush for 3 yards to the BRNTWOOD36 (Manning, Kobe).

END OF 1st QUARTER: Oakland 28, Brentwood 6

		Time		1st D	owns	5	Conve	rsions			
Quarter Summary	Score	Poss	R	Р	Х	Т	3rd	4th	Rushing	Passing	Penalties
Oakland	28	06:17	5	1	0	6	1-1	0-0	13-180	2-2-0-11	0-0
Brentwood	6	05:43	0	2	0	2	1-2	0-0	4-11	7-8-1-82	3-12

## Quickie Statistics (1st quarter) Oakland vs Brentwood (Dec 5, 2020 at Cookeville, Tenn.)

	<u></u>		BRNTWOO
	Score	28	6
	FIRST DOWNS	6	2
	RUSHES-YARDS (NET)	13-180	4-11
	PASSING YDS (NET)	11	82
	Passes Att-Comp-Int	2-2-0	8-7-1
	TOTAL OFFENSE PLAYS-YAR		12-93
	Fumble Returns-Yards	0-0	0-0
	Punt Returns-Yards	1-4	0-0
	Kickoff Returns-Yards	1-4	4-93
	Interception Returns-Yards	1-23 0-0.0	0-0
	Punts (Number-Avg)		1-44.0
	Fumbles-Lost	0-0	1-1
	Penalties-Yards	0-0	3-12
	Possession Time Third-Down Conversions	06:17	05:43 1 of 2
		1 of 1	
	Fourth-Down Conversions	0 of 0	0 of 0
Oakland		Brentwood	
Rushing	No. Gain Loss Net TD Lg Avg	Rushing	No. Gain Loss Net TD Lg Avg
James, Jordan	9 111 2 109 3 81 12.1	Granzow, Cade	2 6 0 6 0 3 3.0
Patterson, A.	3 38 0 38 1 31 12.7	Collins, Scott	1 3 0 3 0 3 3.0
Schlacter, Ian	1 33 0 33 0 33 33.0	Walters, Luke	1 2 0 2 0 2 2.0
Dessing		Dessing	CAL Vdc TD Long Sock
Passing Schlacter, Ian	<u>C-A-I Yds TD Long Sack</u> 2-2-0 11 0 8 0	<u>Passing</u> Granzow, Cade	<u>C-A-I Yds TD Long Sack</u> 7-8-1 82 1 55 0
Schlacter, Tah	2-2-0 11 0 8 0	Granzow, Caue	7-8-1 62 1 55 0
Receiving	<u>No. Yards TD Long</u>	Receiving	<u>No. Yards TD Long</u>
Patterson, A.	2 11 0 8	Collins, Scott	3 13 0 7
		Merrill, W.	2 9 0 6
		Walton, Aaron	1 55 1 55
		Walters, Luke	1 5 0 5
Punting	No. Yds Avg Long In20 TB	Punting	No. Yds Avg Long In20 TB
<u>r anting</u>		Weber, Tanner	1 44 44.0 44 0 0
Punt Returns	No. Yards TD Long	Punt Returns	<u>No. Yards TD Long</u>
James, Jordan	1 4 0 4		
Kiel Deturne	No Varda TD Lang	Kiel Deturne	No Varda TD Large
Kick Returns Patterson, X.	No. Yards TD Long	Kick Returns Howse, John	No. Yards TD Long 4 93 0 26
	1 4 0 4	Howse, John	4 95 0 20
Tackles	UA-A Total Sacks TFL	Tackles	UA-A Total Sacks TFL
Gaines, Theron	3-0 3.0 0.0 0.0	Lowe, James	1-2 2.0 0.0 0.5
McGhee, A.	2-1 2.5 0.0 0.0	Patton, Carter	1-2 2.0 0.0 0.0
Taylor, Éric	2-0 2.0 0.0 0.0	Wilhelm, Hayden	1-1 1.5 0.0 0.0
McLaurin, Ethan	2-0 2.0 0.0 0.0	Morales, Joe	1-1 1.5 0.0 1.0
<u>Qtr</u> Time	Scoring Play		V-H
1st 06:42	OAKLAND - James, Jordan 3 yd run (Tu	rk, Michael kick), 9-	
04:03	BRNTWOOD - Walton, Aaron 55 yd pass from Granzov		
03:39	OAKLAND - James, Jordan 81 yd run (R		
03:22	OAKLAND - Patterson, A. 31 yd run (Dobbs, Bryson pa		
00.21	OAKLAND James Jordan 4 vd run (Po	aors Avory kick) 1	1/1/10 20 6

00:31 OAKLAND - James, Jordan 4 yd run (Rogers, Avery kick), 4-14 1:48

28 - 6

## Play-by-Play Summary (2nd quarter) Oakland vs Brentwood (Dec 5, 2020 at Cookeville, Tenn.)

		d 36 Start of 2nd quarter, clock 12:00. d 36 Granzow, Cade rush for 3 yards to the BRNTWOOD39 (Franklin, J.), PENALTY BRNTWOOD holding 11 yards to the BRNTWOOD25, NO PLAY.	
3	-12 Brntwoo	d 25 Granzow, Cade pass incomplete to Walton, Aaron, PENALTY OAKLAND pass interference 15 yards to the BRNTWOOD40, 1ST DOWN BRNTWOOD, NO PLAY.	Х3
1	-10 Brntwoo	d 40 Granzow, Cade pass incomplete to Merrill, W	
		d 40 Granzow, Cade pass complete to Collins, Scott for 1 yard to the BRNTWOOD41 (Franklin, J.).	
		d 41 Granzow, Cade pass complete to Walters, Luke for 1 yard to the BRNTWOOD42 (Franklin, J.). d 42 Weber, Tanner punt 46 yards to the OAKLAND12, downed.	
4	-o DITILWUU	5 plays, 15 yards, 2:40	
OAKLAN	ID drive sta	, , , , , , , , , , , , , , , , , , , ,	
		James, Jordan rush for 1 yard to the OAKLAND13 (Brock, Jake; Patton, Carter).	
2-9	Uakiand 13	Schlacter, Ian pass intercepted by Brock, Jake at the OAKLAND35, Brock, Jake return 24 yards to the OAKLAND11 (James, Jordan).	
BRENTV	VOOD drive	<i>2 plays, 1 yard, 0:54</i> start at 08:51.	
		11 Granzow, Cade pass complete to Walton, Aaron for 11 yards to the OAKLANDO, 1ST DOWN	Ρ4
		BRNTWOOD, TOUCHDOWN, clock 08:47.	
1	-G Oakland	03 Granzow, Cade pass attempt failed, PENALTY BRNTWOOD ineligible downfield on pass declined. Oakland 28, Brentwood 12	
		1 play, 11 yards, 0:07	
		Weber, Tanner kickoff 17 yards to the OAKLAND43, on-side kick, recovered by OAKLAND Floyd, Cameron on OAKLAND41.	
	ID drive sta		
		James, Jordan rush for no gain to the OAKLAND41 (Patton, Carter). James, Jordan rush for 59 yards to the BRNTWOOD0, 1ST DOWN OAKLAND, TOUCHDOWN, clock	R7
2 10		07:48.	107
1-G	Brntwood 03	Rogers, Avery kick attempt good.	
		Oakland 35, Brentwood 12 2 plays, 59 yards, 1:01	
		Rogers, Avery kickoff 50 yards to the BRNTWOOD10, Howse, John return 19 yards to the BRNTWOOD29 (King, Dylan).	
		start at 07:43.	
1	-10 Brntwoo	d 29 Granzow, Cade pass complete to Merrill, W. for 13 yards to the BRNTWOOD42, 1ST DOWN BRNTWOOD (McGhee, A.).	P5
1	-10 Brntwoo	d 42 Walters, Luke rush for 7 yards to the BRNTWOOD49 (McGhee, A.).	
		d 49 Granzow, Cade pass intercepted by Horton, Isaiah at the OAKLAND9, Horton, Isaiah return 41 yards to the 50 yardline (Walters, Luke).	
		3 plays, 20 yards, 1:33	
	ID drive sta		
		Patterson, A. rush for 4 yards to the BRNTWOOD46 (Brock, Jake; Rich, Spencer). Schlacter, Ian pass incomplete to Horton, Isaiah.	
		Schlacter, Ian pass incomplete to Taylor, Eric (Brock, Jake).	
		Schlacter, Ian pass incomplete to Patterson, A	
		<i>4 plays, 4 yards, 0:53</i>	
		start at 05:17. d 46 Granzow, Cade pass complete to Walters, Luke for 5 yards to the OAKLAND49 (Taylor, Eric).	
		49 Granzow, Cade pass incomplete to Merrill, W	
3	-5 Oakland	49 Granzow, Cade pass complete to Walton, Aaron for 13 yards to the OAKLAND36, 1ST DOWN	P6
1	10 Ookland	BRNTWOOD, out-of-bounds (Patterson, X.).	
		<ul> <li>Granzow, Cade pass incomplete to Merrill, W</li> <li>Granzow, Cade rush for 3 yards to the OAKLAND33, out-of-bounds (Patterson, X.).</li> </ul>	
		33 Granzow, Cade pass incomplete to Merrill, W., QB hurry by Cole, Caleb.	
		33 Timeout Brentwood, clock 04:06.	
4	-7 Oakland	33 Granzow, Cade pass incomplete to Davis, Jacob, QB hurry by Manning, Kobe.	
OAKLAN	ID drive sta	<i>7 plays, 21 yards, 1:17</i> rt at 04:00.	
		James, Jordan rush for 3 yards to the OAKLAND36 (Morales, Joe).	
		Schlacter, Ian pass complete to Patterson, A. for no gain to the OAKLAND36 (Morales, Joe).	ПО
3-7	Uakianu 30	Schlacter, Ian pass complete to James, Jordan for 26 yards to the BRNTWOOD38, 1ST DOWN OAKLAND (Brock, Jake).	P8
1-10	Brntwood 38	Schlacter, Ian pass complete to Horton, Isaiah for 9 yards to the BRNTWOOD29 (Howse, John).	
2-1	Brntwood 29	James, Jordan rush for 11 yards to the BRNTWOOD18, 1ST DOWN OAKLAND (Brummett, Baker; Wilhelm, Hayden).	R9
1-10	Brntwood 18	James, Jordan rush for 13 yards to the BRNTWOOD5, 1ST DOWN OAKLAND (Patton, Carter).	R10
1-G	Brntwood 05	James, Jordan rush for 3 yards to the BRNTWOOD2 (Brock, Jake; Wilhelm, Hayden).	
2-G 1-G		James, Jordan rush for 2 yards to the BRNTWOOD0, TOUCHDOWN, clock 00:51. Rogers, Avery kick attempt good.	
1-0	Entwood 03	Regers, Avery Rick attempt good.	

#### Play-by-Play Summary (2nd quarter) Oakland vs Brentwood (Dec 5, 2020 at Cookeville, Tenn.)

#### Oakland 42, Brentwood 12

*8 plays, 67 yards, 3:17* Rogers, Avery kickoff 58 yards to the BRNTWOOD2, Merrill, W. return 29 yards to the BRNTWOOD31 (Franklin, J.).

BRENTWOOD drive start at 00:43.

1-10 Brntwood 31 Granzow, Cade rush for loss of 4 yards to the BRNTWOOD27 (Gaines, Theron).

2-14 Brntwood 27 Granzow, Cade pass complete to Walters, Luke for 7 yards to the BRNTWOOD34, out-of-bounds.

3-7 Brntwood 34 Granzow, Cade pass complete to Walters, Luke for 7 yards to the BRNTWOOD41, 1ST DOWN Ρ7 BRNTWOOD (Horton, Isaiah).

End of half, clock 00:00.

3 plays, 10 yards, 0:43
END OF 2nd QUARTER: Oakland 42, Brentwood 12

		Time		1st D	owns	5	Conve	rsions			
Quarter Summary	Score	Poss	R	Р	Х	Т	3rd	4th	Rushing	Passing	Penalties
Oakland	14	06:05	3	1	0	4	1-2	0-1	9-96	3-7-1-35	1-15
Brentwood	6	05:55	0	4	1	5	2-4	0-1	3-6	8-14-1-58	1-11

# Quickie Statistics (Halftime) Oakland vs Brentwood (Dec 5, 2020 at Cookeville, Tenn.)

	OAKLAND	BRNTWOO
Score	42	12
FIRST DOWNS	10	7
RUSHES-YARDS (NET)	22-276	7-17
PASSING YDS (NET)	46	140
Passes Att-Comp-Int	9-5-1	22-15-2
TOTAL OFFENSE PLAYS-YARDS	31-322	29-157
Fumble Returns-Yards	0-0	0-0
Punt Returns-Yards	1-4	0-0
Kickoff Returns-Yards	1-4	6-141
Interception Returns-Yards	2-64	1-24
Punts (Number-Avg)	0-0.0	2-45.0
Fumbles-Lost	0-0	1-1
Penalties-Yards	1-15	4-23
Possession Time	12:22	11:38
Third-Down Conversions	2 of 3	3 of 6
Fourth-Down Conversions	0 of 1	0 of 1

#### Oakland

Oakland Rushing James, Jordan Patterson, A. Schlacter, Ian	No. Gain Loss         Net         TD         Lg         Avg           17         203         2         201         5         81         11.8           4         42         0         42         1         31         10.5           1         33         0         33         0         33         33.0	Walters, Luke2Granzow, Cade4Collins, Scott1	9 4 5 3 0 3	$\begin{array}{cccc} 0 & 7 & 4.5 \\ 0 & 3 & 1.2 \\ 0 & 3 & 3.0 \end{array}$
<u>Passing</u> Schlacter, Ian	<u>C-A-I Yds TD Long Sack</u> 5-9-1 46 0 26 0		<u>C-A-I Yds TD I</u> 5-22-2 140 2	<u>ong Sack</u> 55 0
<u>Receiving</u> Patterson, A. James, Jordan Horton, Isaiah	No. Yards TD Long 3 11 0 8 1 26 0 26 1 9 0 9	Receiving No Walters, Luke Collins, Scott Walton, Aaron Merrill, W.	5 25 0 4 14 0 3 79 2	ng 7 7 55 13
Punting	No. Yds Avg Long In20 TB	Punting No Weber, Tanner 2	<u> </u>	
Punt Returns James, Jordan	No. Yards TD Long 1 4 0 4		o. Yards TD Lor	
Kick Returns Patterson, X.	<u>No. Yards TD Long</u> 1 4 0 4	Howse, John		n <u>g</u> 26 29
Tackles	UA-A Total Sacks TFL	Tackles UA		TFL
McGhee, A.	4-1 4.5 0.0 0.0	Patton, Carter 3-		0.0
Gaines, Theron	4-0 4.0 0.0 1.0	Morales, Joe 3-		1.0
Franklin, J. Taylor, Eric	4-04.00.00.03-03.00.00.0	Wilhelm, Hayden 1- Brock, Jake 1-		0.0 0.0
<u>Qtr Time</u>	Scoring Play			V-H
1st 06:42	OAKLAND - James, Jordan 3 yd run (Tu			7 - 0
04:03	BRNTWOOD - Walton, Aaron 55 yd pass from Granzov			7 - 6
03:39	OAKLAND - James, Jordan 81 yd run (R		1-81 0:15	13 - 6
03:22	OAKLAND - Patterson, A. 31 yd run (Dobbs, Bryson pa		. 40	21 - 6
00:31 2nd 08:47	OAKLAND - James, Jordan 4 yd run (Ro BRNTWOOD - Walton, Aaron 11 yd pass from Granzov			28 - 6 28 - 12
2nd 08:47 07:48	OAKLAND - James, Jordan 59 yd run (R			35 - 12
00:51	OAKLAND - James, Jordan 2 yd run (Ro			42 - 12
00101		<u></u> ,,,,,,,		

## Play-by-Play Summary (3rd quarter) Oakland vs Brentwood (Dec 5, 2020 at Cookeville, Tenn.)

Start of 3rd quarter, clock 12:00.	
1-10 Brntwood 41 BRNTWOOD ball on BRNTWOOD40.	
Day, Thomas kickoff 51 yards to the OAKLAND9, James, Jordan return 5 yards to the	
OAKLAND drive start at 11:54	
OAKLAND drive start at 11:54. 1-10 Oakland 14 James, Jordan rush for 12 yards to the OAKLAND26, 1ST DOWN OAKLAND, out-of-bounds (Howse,	R11
John).	
1-10 Oakland 26 PENALTY OAKLAND false start 5 yards to the OAKLAND21.	
1-15 Oakland 21 Patterson, A. rush for 1 yard to the OAKLAND22 (Donelson, S.; Morales, Joe).	
2-14 Oakland 22 Patterson, A. rush for 3 yards to the OAKLAND25 (Wilhelm, Hayden; Whitby, Parker). 3-11 Oakland 25 Schlacter, Ian pass complete to Thorpe, Cassius for 8 yards to the OAKLAND33 (Brock,	
Jake).	
4-3 Oakland 33 Dobbs, Bryson punt 36 yards to the BRNTWOOD31, fair catch by Merrill, W 4 plays, 19 yards, 2:13	
BRENTWOOD drive start at 09:41.	
1-10 Brntwood 31 Walters, Luke rush for 4 yards to the BRNTWOOD35 (Manning, Kobe).	
<ul> <li>2-6 Brntwood 35 Granzow, Cade pass incomplete to Walton, Aaron.</li> <li>3-6 Brntwood 35 Granzow, Cade pass incomplete to Walters, Luke.</li> </ul>	
4-6 Brntwood 35 Weber, Tanner punt 50 yards to the OAKLAND15, out-of-bounds.	
3 plays, 4 yards, 1:02	
OAKLAND drive start at 08:39.	
1-10 Oakland 15 James, Jordan rush for 8 yards to the OAKLAND23 (Brock, Jake; Labreche, JP). 2-2 Oakland 23 Patterson, A. rush for 3 yards to the OAKLAND26, 1ST DOWN OAKLAND (Donelson, S.).	R12
1-10 Oakland 26 Schlacter, Ian pass incomplete to Horton, Isaiah (Patton, Carter).	RIZ
2-10 Oakland 26 James, Jordan rush for no gain to the OAKLAND26 (Hailey, Nick).	
3-10 Oakland 26 Patterson, A. rush for 28 yards to the BRNTWOOD46, 1ST DOWN OAKLAND, out-of-bounds	R13
(Patton, Carter).	
1-10 Brntwood 46 James, Jordan rush for 3 yards to the BRNTWOOD43, fumble forced by Rich, Spencer, fumble by James, Jordan recovered by BRNTWOOD Labreche, JP at BRNTWOOD48, Labreche, JP for 8	
yards to the OAKLAND44 (Schlacter, Ian).	
6 plays, 37 yards, 2:20	
BRENTWOOD drive start at 06:19, BRNTWOOD ball on OAKLAND44.	
1-10 Oakland 44 Granzow, Cade pass complete to Collins, Scott for 8 yards to the OAKLAND36 (Patterson, X.).	
2-2 Oakland 36 Walters, Luke rush for 2 yards to the OAKLAND34, 1ST DOWN BRNTWOOD (King, Dylan).	R8
1-10 Oakland 34 Granzow, Cade pass incomplete to Merrill, W.	
2-10 Oakland 34 Granzow, Cade rush for 20 yards to the OAKLAND14, 1ST DOWN BRNTWOOD (Horton, Isaiah).	R9
1-10 Oakland 14 Granzow, Cade pass incomplete to Walton, Aaron, QB hurry by Schlacter, Ian.	D10
2-10 Oakland 14 Granzow, Cade pass complete to Walters, Luke for 14 yards to the OAKLANDO, 1ST DOWN BRNTWOOD, TOUCHDOWN, clock 04:31.	P10
1-G Oakland 03 Granzow, Cade pass attempt failed.	
Oakland 42, Brentwood 18	
6 plays, 44 yards, 1:55	
Day, Thomas kickoff 55 yards to the OAKLAND5, James, Jordan return 24 yards to the OAKLAND29 (Gwaltney, Kade; Hanley, Henry).	
OAKLAND drive start at 04:24.	
1-10 Oakland 29 Patterson, A. rush for 32 yards to the BRNTWOOD39, 1ST DOWN OAKLAND, out-of-bounds	R14
(Brock, Jake).	
<ul> <li>1-10 Brntwood 39 Patterson, A. rush for 5 yards to the BRNTWOOD34 (Patton, Carter).</li> <li>2-5 Brntwood 34 Schlacter, Ian sacked for loss of 8 yards to the BRNTWOOD42 (Lowe, James).</li> </ul>	
<ul> <li>2-5 Brntwood 34 Schlacter, Ian sacked for loss of 8 yards to the BRNTWOOD42 (Lowe, James).</li> <li>3-13 Brntwood 42 Schlacter, Ian pass complete to Dobbs, Bryson for 24 yards to the BRNTWOOD18, 1ST DOWN</li> </ul>	P15
OAKLAND (Patton, Carter).	115
1-10 Brntwood 18 Patterson, A. rush for no gain to the BRNTWOOD18 (Donelson, S.).	
2-10 Brntwood 18 James, Jordan rush for 2 yards to the BRNTWOOD16 (Brock, Jake), PENALTY OAKLAND holding	
(Keating, Peter) 12 yards to the BRNTWOOD28. 2-20 Brntwood 28 Schlacter, Ian pass complete to Patterson, A. for 13 yards to the BRNTWOOD15 (Brock,	
Jake; Donelson, S.), PENALTY OAKLAND holding (Keating, Peter) 8 yards to the BRNTWOOD36,	
NO PLAY.	
2-28 Brntwood 36 Schlacter, Ian pass incomplete to Taylor, Eric.	
3-28 Brntwood 36 Schlacter, Ian rush for 31 yards to the BRNTWOOD5, 1ST DOWN OAKLAND (Patton, Carter).	R16
<ul> <li>1-G Brntwood 05 1st and 5.</li> <li>1-G Brntwood 05 James, Jordan rush for 5 yards to the BRNTWOOD0, TOUCHDOWN, clock 00:14.</li> </ul>	
1-G Brntwood 03 Rogers, Avery kick attempt good.	
Oakland 49, Brentwood 18	
9 plays, 71 yards, 4:17	
Rogers, Avery kickoff 54 yards to the BRNTWOOD6, Howse, John return 22 yards to the	
BRNTWOOD28 (King, Dylan). BRENTWOOD drive start at 00:07.	

BRENTWOOD drive start at 00:07.

1-10 Brntwood 28 Timeout Brentwood, clock 00:07.

#### Play-by-Play Summary (3rd quarter) Oakland vs Brentwood (Dec 5, 2020 at Cookeville, Tenn.)

1-10 Brntwood 28 Granzow, Cade pass complete to Merrill, W. for 13 yards to the BRNTWOOD41, 1ST DOWN P11 BRNTWOOD, out-of-bounds (Taylor, Eric). 1-10 Brntwood 41 Walters, Luke rush for 4 yards to the BRNTWOOD45 (Franklin, J.). END OF 3rd QUARTER: Oakland 49, Brentwood 18 Time 1st Downs Conversions Quarter Summary Score Rushing Passing Penalties Poss R Ρ Х Т 3rd 4th Oakland 7 08:50 5 1 0 6 3-4 0-0 15-120 2-4-0-32 3-25

0-1

0-0

4-30

3-7-0-35

0-0

Brentwood

6 03:04

2 2 0 4

## Quickie Statistics (3rd quarter) Oakland vs Brentwood (Dec 5, 2020 at Cookeville, Tenn.)

	OAKLAND	BRNTWOO
Score	49	18
FIRST DOWNS	16	11
RUSHES-YARDS (NET)	37-396	11-47
PASSING YDS (NET)	78	175
Passes Att-Comp-Int	13-7-1	29-18-2
TOTAL OFFENSE PLAYS-YARDS	50-474	40-222
Fumble Returns-Yards	0-0	1-8
Punt Returns-Yards	1-4	0-0
Kickoff Returns-Yards	3-33	7-163
Interception Returns-Yards	2-64	1-24
Punts (Number-Avg)	1-36.0	3-46.7
Fumbles-Lost	1-1	1-1
Penalties-Yards	4-40	4-23
Possession Time	21:12	14:42
Third-Down Conversions	5 of 7	3 of 7
Fourth-Down Conversions	0 of 1	0 of 1

Brentwood

#### Oakland

Oukland		DICITIWOOD	
Rushing	No. Gain Loss Net TD Lg Avg	Rushing No. Gain Loss	Net TD Lg Avg
James, Jordan	23 230 4 226 6 81 9.8	Granzow, Cade 5 29 4	
Patterson, A.	11 114 0 114 1 32 10.4	Walters, Luke 5 19 0	19 0 7 3.8
Schlacter, Ian	3 64 8 56 0 33 18.7	Collins, Scott 1 3 0	
Passing	C-A-I Yds TD Long Sack	Passing C-A-I Yo	ds TD Long Sack
Schlacter, Ian	7-13-1 78 0 26 1		75 3 55 0
Schlacter, Tah	7-13-1 70 0 20 1		/5 5 55 0
Receiving	No. Yards TD Long	Receiving No. Yards	TD Long
Patterson, A.	3 11 0 8	Walters, Luke 6 39	1 14
James, Jordan	1 26 0 26	Collins, Scott 5 22	0 8
Dobbs, Bryson	1 24 0 24	Merrill, W. 4 35	0 13
Horton, Isaiah	1 24 0 24 1 9 0 9	Walton, Aaron 3 79	2 55
HUI LUIT, ISalah	1 9 0 9	Walton, Aaron 5 79	2 55
Punting	No Vdc Ava Long Lo20 TP	Punting No. Yds Av	a long loop TR
Dobbs, Bryson	<u>No. Yds Avg Long In20 TB</u> 1 36 36.0 36 0 0	PuntingNo.YdsAvWeber, Tanner314046	vg Long In20 TB 0.7 50 2 0
DODDS, BLYSON	1 30 30.0 30 0 0		5.7 50 2 0
Dunt Doturne	No Vorde TD Long	Punt Returns No. Yards	
Punt Returns	<u>No. Yards TD Long</u> 1 4 0 4	Punt Returns No. Yards	TD Long
James, Jordan	1 4 0 4		
Kick Doturno	No Vordo TD Long	Kick Doturne No. Vorde	
Kick Returns James, Jordan	<u>No. Yards TD Long</u> 2 29 0 24	Kick Returns No. Yards Howse, John 6 134	TD Long 0 26
Patterson, X.	1 4 0 4	Merrill, W. 1 29	0 29
Tackles	UA-A Total Sacks TFL	Tackles UA-A Total	Sacks TFL
Franklin, J.	5-0 5.0 0.0 0.0	Patton, Carter 7-3 8.5	0.0 0.0
McGhee, A.		Brock, Jake 4-4 6.0	0.0 0.0
Gaines, Theron	4-0 4.0 0.0 1.0	Morales, Joe 3-2 4.0	0.0 1.0
Taylor, Eric	4-0 4.0 0.0 0.0	Donelson, S. 2-4 4.0	0.0 0.5
Otr Time	Secring Diay		
<u>Qtr Time</u> 1st 06:42	Scoring Play OAKLAND - James, Jordan 3 yd run (Tu	rk Michael Kick) 0 45 2 59	<u> </u>
04:03	BRNTWOOD - Walton, Aaron 55 yd pass from Granzov		7 - 6
03:39	OAKLAND - James, Jordan 81 yd run (R		13 - 6
03:22	OAKLAND - Patterson, A. 31 yd run (Dobbs, Bryson pa		21 - 6
00:31	OAKLAND - James, Jordan 4 yd run (Ro		28 - 6
2nd 08:47	BRNTWOOD - Walton, Aaron 11 yd pass from Granzov		28 - 12
07:48	OAKLAND - James, Jordan 59 yd run (R		35 - 12
00:51	OAKLAND - James, Jordan 2 yd run (Ro		42 - 12
3rd 04:31	BRNTWOOD - Walters, Luke 14 yd pass from Granzow		42 - 18
00:14	OAKLAND - James, Jordan 5 yd run (Ro	gers, Avery kick), 9-71 4:17	49 - 18

## Play-by-Play Summary (4th quarter) Oakland vs Brentwood (Dec 5, 2020 at Cookeville, Tenn.)

	2-6		5 Start of 4th quarter, clock 12:00.	D10
	2-6 1-10		5 Collins, Scott rush for 8 yards to the OAKLAND47, 1ST DOWN BRNTWOOD (McLaurin, Ethan). Granzow, Cade pass incomplete to Walters, Luke, QB hurry by McLaurin, Ethan.	R12
		Oakland 47	Granzow, Cade pass complete to Walters, Luke for 1 yard to the OAKLAND46 (McGhee, A.).	
	3-9	Oakland 46	Granzow, Cade pass complete to Walton, Aaron for 10 yards to the OAKLAND36, 1ST DOWN	P13
	1-10	Oakland 36	BRNTWOOD, out-of-bounds. Granzow, Cade rush for 14 yards to the OAKLAND22, 1ST DOWN BRNTWOOD (King, Dylan; Taylor,	R14
	1-10	Oakland 22	Eric). White, Davis pass complete to Walters, Luke for 3 yards to the OAKLAND19, out-of-bounds (Bullard, Adrien).	
	2-7	Oakland 19	Timeout Oakland, clock 10:44.	
	2-7	Oakland 19	White, Davis sacked for loss of 6 yards to the OAKLAND25 (Gaines, Theron; Manning, Kobe).	
			White, Davis pass incomplete to Merrill, W. (McGhee, A.).	
			PENALTY BRNTWOOD delay of game 5 yards to the OAKLAND30. White, Davis pass incomplete to Merrill, W	
		eanana ee	11 plays, 42 yards, 2:23	
		rive start at		
			eout Oakland, clock 09:43. terson, A. rush for 2 yards to the OAKLAND32 (Donelson, S.;Labreche, JP).	
2-8			terson, A. rush for 6 yards to the OAKLAND32 (Donelson, S.; Wilhelm, Hayden).	
3-2	Oak	and 38 Patt	terson, A. rush for 11 yards to the OAKLAND49, 1ST DOWN OAKLAND (Whitby, Parker).	R17
			terson, A. rush for 14 yards to the BRNTWOOD37, 1ST DOWN OAKLAND (Howse, John).	R18
1 - 1	0 Brn		lacter, Ian pass complete to Patterson, A. for 7 yards to the BRNTWOOD30, -of-bounds (Howse, John).	
2-3	Brn		lacter, Ian pass complete to Horton, Isaiah for loss of 1 yard to the BRNTWOOD31	
		•	ummett, Baker).	
3-4	Brn		lacter, Ian pass complete to Schlacter, Ian for 2 yards to the BRNTWOOD29 (Donelson,	
4-2	Brn	,	(Lowe, James). terson, A. rush for 4 yards to the BRNTWOOD25, 1ST DOWN OAKLAND (Brock, Jake).	R19
			terson, A. rush for 11 yards to the BRNTWOOD14, 1ST DOWN OAKLAND (Hailey,	R20
			k;Morales, Joe).	
1-1	0 Brn	twood 14 Pati 04:	terson, A. rush for 14 yards to the BRNTWOODO, 1ST DOWN OAKLAND, TOUCHDOWN, clock	R21
1-G	Brn		jers, Avery kick attempt good.	
			Oakland 56, Brentwood 18	
		Poo	<i>10 plays, 70 yards, 5:00</i> gers, Avery kickoff 55 yards to the BRNTWOOD5, Merrill, W. return 20 yards to the	
			NTWOOD25 (James, Freddie).	
BREN	TWOC	D drive star		
			White, Davis pass incomplete to Collins, Scott.	
	2-10	Brntwood 25	White, Davis pass complete to Walton, Aaron for 23 yards to the BRNTWOOD48, 1ST DOWN BRNTWOOD (Ellison, S.).	P15
	1-10	Brntwood 48	White, Davis pass complete to Walton, Aaron for 52 yards to the OAKLANDO, 1ST DOWN	P16
			BRNTWOOD, TOUCHDOWN, clock 02:42.	
	1-G		Timeout Brentwood, clock 02:42.	
	1-G	Oakland 03	White, Davis pass attempt to Merrill, W. good. Oakland 56, Brentwood 26	
			3 plays, 75 yards, 2:05	
			Day, Thomas kickoff 20 yards to the OAKLAND40, on-side kick, recovered by BRNTWOOD	
		D drive star	Walters, Luke on OAKLAND38.	
DRLIN				
	1-10		White, Davis pass incomplete to Walton, Aaron,	
			White, Davis pass incomplete to Walton, Aaron. White, Davis sacked for loss of 8 yards to the OAKLAND46 (Thorpe, Cassius; Myers, Braxton).	
	2-10	Oakland 38	White, Davis sacked for loss of 8 yards to the OAKLAND46 (Thorpe, Cassius; Myers, Braxton). White, Davis pass complete to Merrill, W. for 38 yards to the OAKLAND8, 1ST DOWN BRNTWOOD	P17
	2-10 3-18	Oakland 38 Oakland 46	White, Davis sacked for loss of 8 yards to the OAKLAND46 (Thorpe, Cassius; Myers, Braxton). White, Davis pass complete to Merrill, W. for 38 yards to the OAKLAND8, 1ST DOWN BRNTWOOD (Gordan, Jesiah).	P17
	2-10 3-18 1-G	Oakland 38 Oakland 46 Oakland 08	White, Davis sacked for loss of 8 yards to the OAKLAND46 (Thorpe, Cassius; Myers, Braxton). White, Davis pass complete to Merrill, W. for 38 yards to the OAKLAND8, 1ST DOWN BRNTWOOD (Gordan, Jesiah). Timeout Brentwood, clock 01:06.	P17
	2-10 3-18	Oakland 38 Oakland 46 Oakland 08	White, Davis sacked for loss of 8 yards to the OAKLAND46 (Thorpe, Cassius; Myers, Braxton). White, Davis pass complete to Merrill, W. for 38 yards to the OAKLAND8, 1ST DOWN BRNTWOOD (Gordan, Jesiah).	P17
	2-10 3-18 1-G	Oakland 38 Oakland 46 Oakland 08	<ul> <li>White, Davis sacked for loss of 8 yards to the OAKLAND46 (Thorpe, Cassius; Myers, Braxton).</li> <li>White, Davis pass complete to Merrill, W. for 38 yards to the OAKLAND8, 1ST DOWN BRNTWOOD (Gordan, Jesiah).</li> <li>Timeout Brentwood, clock 01:06.</li> <li>White, Davis pass complete to Hirschman, Mac for 8 yards to the OAKLAND0, TOUCHDOWN, clock 00:58.</li> <li>Day, Thomas kick attempt good.</li> </ul>	P17
	2-10 3-18 1-G 1-G	Oakland 38 Oakland 46 Oakland 08 Oakland 08	White, Davis sacked for loss of 8 yards to the OAKLAND46 (Thorpe, Cassius; Myers, Braxton). White, Davis pass complete to Merrill, W. for 38 yards to the OAKLAND8, 1ST DOWN BRNTWOOD (Gordan, Jesiah). Timeout Brentwood, clock 01:06. White, Davis pass complete to Hirschman, Mac for 8 yards to the OAKLAND0, TOUCHDOWN, clock 00:58. Day, Thomas kick attempt good. Oakland 56, Brentwood 33	P17
	2-10 3-18 1-G 1-G	Oakland 38 Oakland 46 Oakland 08 Oakland 08	White, Davis sacked for loss of 8 yards to the OAKLAND46 (Thorpe, Cassius; Myers, Braxton). White, Davis pass complete to Merrill, W. for 38 yards to the OAKLAND8, 1ST DOWN BRNTWOOD (Gordan, Jesiah). Timeout Brentwood, clock 01:06. White, Davis pass complete to Hirschman, Mac for 8 yards to the OAKLAND0, TOUCHDOWN, clock 00:58. Day, Thomas kick attempt good. Oakland 56, Brentwood 33 <i>4 plays, 38 yards, 1:41</i>	P17
	2-10 3-18 1-G 1-G <u>1-G</u>	Oakland 38 Oakland 46 Oakland 08 Oakland 08 Oakland 03	White, Davis sacked for loss of 8 yards to the OAKLAND46 (Thorpe, Cassius; Myers, Braxton). White, Davis pass complete to Merrill, W. for 38 yards to the OAKLAND8, 1ST DOWN BRNTWOOD (Gordan, Jesiah). Timeout Brentwood, clock 01:06. White, Davis pass complete to Hirschman, Mac for 8 yards to the OAKLAND0, TOUCHDOWN, clock 00:58. Day, Thomas kick attempt good. Oakland 56, Brentwood 33 <i>4 plays, 38 yards, 1:41</i> Day, Thomas kickoff 20 yards to the OAKLAND40, out-of-bounds, PENALTY BRNTWOOD illegal procedure 5 yards to the OAKLAND45, 1st and 10, OAKLAND ball on OAKLAND45.	P17
	2-10 3-18 1-G 1-G <u>1-G</u>	Oakland 38 Oakland 46 Oakland 08 Oakland 08 Oakland 03	White, Davis sacked for loss of 8 yards to the OAKLAND46 (Thorpe, Cassius; Myers, Braxton). White, Davis pass complete to Merrill, W. for 38 yards to the OAKLAND8, 1ST DOWN BRNTWOOD (Gordan, Jesiah). Timeout Brentwood, clock 01:06. White, Davis pass complete to Hirschman, Mac for 8 yards to the OAKLAND0, TOUCHDOWN, clock 00:58. Day, Thomas kick attempt good. Oakland 56, Brentwood 33 <i>4 plays, 38 yards, 1:41</i> Day, Thomas kickoff 20 yards to the OAKLAND40, out-of-bounds, PENALTY BRNTWOOD illegal procedure 5 yards to the OAKLAND45, 1st and 10, OAKLAND ball on OAKLAND45. t 00:58.	P17
1-1	2-10 3-18 1-G 1-G <u>1-G</u> AND c	Oakland 38 Oakland 46 Oakland 08 Oakland 08 Oakland 03 drive start at	White, Davis sacked for loss of 8 yards to the OAKLAND46 (Thorpe, Cassius; Myers, Braxton). White, Davis pass complete to Merrill, W. for 38 yards to the OAKLAND8, 1ST DOWN BRNTWOOD (Gordan, Jesiah). Timeout Brentwood, clock 01:06. White, Davis pass complete to Hirschman, Mac for 8 yards to the OAKLAND0, TOUCHDOWN, clock 00:58. Day, Thomas kick attempt good. Oakland 56, Brentwood 33 <i>4 plays, 38 yards, 1:41</i> Day, Thomas kickoff 20 yards to the OAKLAND40, out-of-bounds, PENALTY BRNTWOOD illegal procedure 5 yards to the OAKLAND45, 1st and 10, OAKLAND ball on OAKLAND45. t 00:58. JALTY OAKLAND substitution infraction 5 yards to the OAKLAND40.	P17
1-1	2-10 3-18 1-G <u>1-G</u> AND c 0 Oak 5 Oak	Oakland 38 Oakland 46 Oakland 08 Oakland 08 Oakland 03 drive start at sland 45 PEN sland 40 Mar	White, Davis sacked for loss of 8 yards to the OAKLAND46 (Thorpe, Cassius; Myers, Braxton). White, Davis pass complete to Merrill, W. for 38 yards to the OAKLAND8, 1ST DOWN BRNTWOOD (Gordan, Jesiah). Timeout Brentwood, clock 01:06. White, Davis pass complete to Hirschman, Mac for 8 yards to the OAKLAND0, TOUCHDOWN, clock 00:58. Day, Thomas kick attempt good. Oakland 56, Brentwood 33 <i>4 plays, 38 yards, 1:41</i> Day, Thomas kickoff 20 yards to the OAKLAND40, out-of-bounds, PENALTY BRNTWOOD illegal procedure 5 yards to the OAKLAND45, 1st and 10, OAKLAND ball on OAKLAND45. t 00:58.	P17
1-1 1-1	2-10 3-18 1-G <u>1-G</u> AND c 0 Oak 5 Oak	Oakland 38 Oakland 46 Oakland 08 Oakland 08 Oakland 03 Coakland 03 Coakland 40 Cland 45 PEN Cland 40 Mar	White, Davis sacked for loss of 8 yards to the OAKLAND46 (Thorpe, Cassius; Myers, Braxton). White, Davis pass complete to Merrill, W. for 38 yards to the OAKLAND8, 1ST DOWN BRNTWOOD (Gordan, Jesiah). Timeout Brentwood, clock 01:06. White, Davis pass complete to Hirschman, Mac for 8 yards to the OAKLAND0, TOUCHDOWN, clock 00:58. Day, Thomas kick attempt good. Oakland 56, Brentwood 33 <i>A plays, 38 yards, 1:41</i> Day, Thomas kickoff 20 yards to the OAKLAND40, out-of-bounds, PENALTY BRNTWOOD illegal procedure 5 yards to the OAKLAND45, 1st and 10, OAKLAND ball on OAKLAND45. t 00:58. JALTY OAKLAND substitution infraction 5 yards to the OAKLAND40. nning, Kobe rush for 7 yards to the OAKLAND47 (Carter, Seth; Donelson, S.).	P17

# Play-by-Play Summary (4th quarter) Oakland vs Brentwood (Dec 5, 2020 at Cookeville, Tenn.)

FINAL SCORE: Oakland 56, Brentwood 33											
Our star Comment	Casara	Time			1st Downs		Conversions		Duching		Develtion
Quarter Summary	Score	Poss	R	Р	Х		3rd	4th	Rushing	Passing	Penalties
Oakland	7	05:58	5	0	0	5	1-2	1-1	9-72	3-3-0-8	1-5
Brentwood	15	06:02	2	4	0	6	2-3	0-1	4-8	7-12-0-135	2-10

# Quickie Statistics (4th quarter) Oakland vs Brentwood (Dec 5, 2020 at Cookeville, Tenn.)

		OAKLAND	BRNTWOO
	Score	56	33
	FIRST DOWNS	21	17
	RUSHES-YARDS (NET)	46-468	15-55
	PASSING YDS (NET)	86	310
	Passes Att-Comp-Int	16-10-1	41-25-2
	TOTAL OFFENSE PLAYS-YAR		56-365
	Fumble Returns-Yards	0-0	1-8
	Punt Returns-Yards	1-4	0-0
	Kickoff Returns-Yards	3-33	8-183
	Interception Returns-Yards	2-64	1-24
	Punts (Number-Avg)	1-36.0	3-46.7
	Fumbles-Lost	1-1	1-1
	Penalties-Yards	5-45	6-33
	Possession Time	27:10	20:44
	Third-Down Conversions	6 of 9	5 of 10
	Fourth-Down Conversions	1 of 2	0 of 2
Oakland		Brentwood	
Rushing	No. Gain Loss Net TD Lg Avg	Rushing	No. Gain Loss Net TD Lg Avg
James, Jordan	23 230 4 226 6 81 9.8	Granzow, Cade	6 43 4 39 0 20 6.5
Patterson, A.	18 176 0 176 2 32 9.8	Walters, Luke	5 19 0 19 0 7 3.8
Schlacter, Ian	3 64 8 56 0 33 18.7	Collins, Scott	2 11 0 11 0 8 5.5
Manning, Kobe	1 7 0 7 0 7 7.0	White, Davis	2 0 14 -14 0 0 -7.0
Passing	C-A-I Yds TD Long Sack	Passing	C-A-I Yds TD Long Sack
Schlacter, Ian	10-16-1 86 0 26 1	Granzow, Cade	20-32-2 186 3 55 0
		White, Davis	5-9-0 124 2 52 2
Dessiving	No Vordo TD Long	Dessiving	No Vordo TD Long
Receiving	<u>No. Yards TD Long</u> 4 18 0 8	<u>Receiving</u> Walters, Luke	No. Yards TD Long 8 43 1 14
Patterson, A. Horton, Isaiah	4 18 0 8 2 8 0 9	Walton, Aaron	6 164 3 55
James, Jordan			0 104 3 33
	1 26 0 26	Morrill W	5 73 0 38
	$\begin{array}{cccccccccccccccccccccccccccccccccccc$	Merrill, W. Collins Scott	5 73 0 38 5 22 0 8
Dobbs, Bryson	1 26 0 26 1 24 0 24	Merrill, W. Collins, Scott	5 73 0 38 5 22 0 8
Dobbs, Bryson	1 24 0 24	Collins, Scott	5 22 0 8
Dobbs, Bryson <u>Punting</u>		Collins, Scott	
Dobbs, Bryson	1 24 0 24 No. Yds Avg Long In20 TB	Collins, Scott	5 22 0 8 No. Yds Avg Long In20 TB
Dobbs, Bryson <u>Punting</u>	1 24 0 24 No. Yds Avg Long In20 TB	Collins, Scott	5 22 0 8 No. Yds Avg Long In20 TB
Dobbs, Bryson <u>Punting</u> Dobbs, Bryson	1 24 0 24 <u>No. Yds Avg Long In20 TB</u> 1 36 36.0 36 0 0	Collins, Scott <u>Punting</u> Weber, Tanner	5         22         0         8           No.         Yds         Avg         Long         In20         TB           3         140         46.7         50         2         0
Dobbs, Bryson <u>Punting</u> Dobbs, Bryson <u>Punt Returns</u> James, Jordan	1         24         0         24           No.         Yds         Avg         Long         In20         TB           1         36         36.0         36         0         0           No.         Yards         TD         Long           1         4         0         4	Collins, Scott <u>Punting</u> Weber, Tanner <u>Punt Returns</u>	5       22       0       8         No.       Yds       Avg       Long       In20       TB         3       140       46.7       50       2       0         No.       Yards       TD       Long
Dobbs, Bryson Punting Dobbs, Bryson Punt Returns James, Jordan Kick Returns	1       24       0       24         No.       Yds       Avg       Long       In20       TB         1       36       36.0       36       0       0         No.       Yards       TD       Long         1       4       0       4         No.       Yards       TD       Long	Collins, Scott Punting Weber, Tanner Punt Returns Kick Returns	5       22       0       8         No.       Yds       Avg       Long       In20       TB         3       140       46.7       50       2       0         No.       Yards       TD       Long         No.       Yards       TD       Long
Dobbs, Bryson Punting Dobbs, Bryson Punt Returns James, Jordan Kick Returns James, Jordan	1       24       0       24         No.       Yds       Avg       Long       In20       TB         1       36       36.0       36       0       0         No.       Yards       TD       Long         1       4       0       4         No.       Yards       TD       Long         2       29       0       24	Collins, Scott Punting Weber, Tanner Punt Returns Kick Returns Howse, John	5       22       0       8         No.       Yds       Avg       Long       In20       TB         3       140       46.7       50       2       0         No.       Yards       TD       Long         No.       Yards       TD       Long         6       134       0       26
Dobbs, Bryson Punting Dobbs, Bryson Punt Returns James, Jordan Kick Returns	1       24       0       24         No.       Yds       Avg       Long       In20       TB         1       36       36.0       36       0       0         No.       Yards       TD       Long         1       4       0       4         No.       Yards       TD       Long	Collins, Scott Punting Weber, Tanner Punt Returns Kick Returns	5       22       0       8         No.       Yds       Avg       Long       In20       TB         3       140       46.7       50       2       0         No.       Yards       TD       Long         No.       Yards       TD       Long
Dobbs, Bryson <u>Punting</u> Dobbs, Bryson <u>Punt Returns</u> James, Jordan <u>Kick Returns</u> James, Jordan Patterson, X.	1     24     0     24       No.     Yds     Avg     Long     In20     TB       1     36     36.0     36     0     0       No.     Yards     TD     Long       1     4     0     4       No.     Yards     TD     Long       2     29     0     24       1     4     0     4	Collins, Scott <u>Punting</u> Weber, Tanner <u>Punt Returns</u> <u>Kick Returns</u> Howse, John Merrill, W.	5       22       0       8         No.       Yds       Avg       Long       In20       TB         3       140       46.7       50       2       0         No.       Yards       TD       Long         No.       Yards       TD       26         2       49       0       29
Dobbs, Bryson Punting Dobbs, Bryson Punt Returns James, Jordan Kick Returns James, Jordan Patterson, X. Tackles	1       24       0       24         No.       Yds       Avg       Long       In20       TB         1       36       36.0       36       0       0         No.       Yards       TD       Long         1       4       0       4         No.       Yards       TD       Long         2       29       0       24         1       4       0       4         UA-A       Total       Sacks       TFL	Collins, Scott <u>Punting</u> Weber, Tanner <u>Punt Returns</u> <u>Kick Returns</u> Howse, John Merrill, W. <u>Tackles</u>	5       22       0       8         No.       Yds       Avg       Long       1n20       TB         3       140       46.7       50       2       0         No.       Yards       TD       Long       10         No.       Yards       TD       Long       10         No.       Yards       TD       Long       10         0       134       0       26       2       49       0       29         UA-A       Total       Sacks       TFL       10       10       10
Dobbs, Bryson Punting Dobbs, Bryson Punt Returns James, Jordan Kick Returns James, Jordan Patterson, X. Tackles McGhee, A.	1       24       0       24         No.       Yds       Avg       Long       In20       TB         1       36       36.0       36       0       0         No.       Yards       TD       Long         1       4       0       4         No.       Yards       TD       Long         2       29       0       24         1       4       0       4         UA-A       Total       Sacks       TFL         5-1       5.5       0.0       0.0	Collins, Scott <u>Punting</u> Weber, Tanner <u>Punt Returns</u> <u>Kick Returns</u> Howse, John Merrill, W. <u>Tackles</u> Patton, Carter	5       22       0       8         No.       Yds       Avg       Long       1n20       TB         3       140       46.7       50       2       0         No.       Yards       TD       Long       10       10         No.       Yards       TD       Long       10       10         No.       Yards       TD       Long       10       10         0       2       49       0       26       2       10         UA-A       Total       Sacks       TFL       7-3       8.5       0.0       0.0
Dobbs, Bryson Punting Dobbs, Bryson Punt Returns James, Jordan Kick Returns James, Jordan Patterson, X. Tackles	1       24       0       24         No.       Yds       Avg       Long       In20       TB         1       36       36.0       36       0       0         No.       Yards       TD       Long         1       4       0       4         No.       Yards       TD       Long         2       29       0       24         1       4       0       4         UA-A       Total       Sacks       TFL	Collins, Scott <u>Punting</u> Weber, Tanner <u>Punt Returns</u> <u>Kick Returns</u> Howse, John Merrill, W. <u>Tackles</u>	5       22       0       8         No.       Yds       Avg       Long       1n20       TB         3       140       46.7       50       2       0         No.       Yards       TD       Long       10         No.       Yards       TD       Long       10         No.       Yards       TD       Long       10         0       134       0       26       2       49       0       29         UA-A       Total       Sacks       TFL       10       10       10
Dobbs, Bryson Punting Dobbs, Bryson Punt Returns James, Jordan Kick Returns James, Jordan Patterson, X. Tackles McGhee, A. Franklin, J.	$\begin{array}{c c c c c c c c c c c c c c c c c c c $	Collins, Scott <u>Punting</u> Weber, Tanner <u>Punt Returns</u> <u>Kick Returns</u> Howse, John Merrill, W. <u>Tackles</u> Patton, Carter	5       22       0       8         No.       Yds       Avg       Long       1n20       TB         3       140       46.7       50       2       0         No.       Yards       TD       Long       1       1         0       26       2       49       0       29       1         UA-A       Total       Sacks       TFL       1       1         7-3       8.5       0.0       0.0       0.0       0.0         5-4       7.0       0.0       0.0       0.0       0.0
Dobbs, Bryson Punting Dobbs, Bryson Punt Returns James, Jordan Kick Returns James, Jordan Patterson, X. Tackles McGhee, A. Franklin, J. Qtr Time	1       24       0       24         No.       Yds       Avg       Long       In20       TB         1       36       36.0       36       0       0         No.       Yards       TD       Long         1       4       0       4         No.       Yards       TD       Long         2       29       0       24         1       4       0       4         UA-A       Total       Sacks       TFL         5-1       5.5       0.0       0.0         5-0       5.0       0.0       0.0	Collins, Scott <ul> <li><u>Punting</u></li> <li>Weber, Tanner</li> <li><u>Punt Returns</u></li> <li><u>Kick Returns</u></li> <li><u>Howse, John</u></li> <li>Merrill, W.</li> <li><u>Tackles</u></li> <li>Patton, Carter</li> <li>Brock, Jake</li> </ul>	5       22       0       8         No.       Yds       Avg       Long       1n20       TB         3       140       46.7       50       2       0         No.       Yards       TD       Long       1       1         0       26       2       49       0       29       1         UA-A       Total       Sacks       TFL       1       1         7-3       8.5       0.0       0.0       1       1         5-4       7.0       0.0       0.0       1       1
Dobbs, Bryson Punting Dobbs, Bryson Punt Returns James, Jordan Kick Returns James, Jordan Patterson, X. Tackles McGhee, A. Franklin, J. Otr Time 1st 06:42	1       24       0       24         No.       Yds       Avg       Long       In20       TB         1       36       36.0       36       0       0         No.       Yards       TD       Long         1       4       0       4         No.       Yards       TD       Long         2       29       0       24         1       4       0       4         UA-A       Total       Sacks       TFL         5-1       5.5       0.0       0.0         5-0       5.0       0.0       0.0         Scoring Play       OAKLAND - James, Jordan 3 yd run (Tur)	Collins, Scott <u>Punting</u> Weber, Tanner <u>Punt Returns</u> <u>Kick Returns</u> Howse, John Merrill, W. <u>Tackles</u> Patton, Carter Brock, Jake  rk, Michael kick), 9-	5       22       0       8         No.       Yds       Avg       Long       In20       TB         3       140       46.7       50       2       0         No.       Yards       TD       Long         No.       Yards       TD       Long         6       134       0       26         2       49       0       29         UA-A       Total       Sacks       TFL         7-3       8.5       0.0       0.0         5-4       7.0       0.0       0.0         V-H
Dobbs, Bryson Punting Dobbs, Bryson Punt Returns James, Jordan Kick Returns James, Jordan Patterson, X. Tackles McGhee, A. Franklin, J. Otr Time 1st 06:42 04:03	1       24       0       24         No.       Yds       Avg       Long       In 20       TB         1       36       36.0       36       0       0         No.       Yards       TD       Long         1       4       0       4         No.       Yards       TD       Long         2       29       0       24         1       4       0       4         UA-A       Total       Sacks       TFL         5-1       5.5       0.0       0.0         5-0       5.0       0.0       0.0         Scoring Play       OAKLAND - James, Jordan 3 yd run (Tur         BRNTWOOD - Walton, Aaron 55 yd pass from Granzov       10	Collins, Scott <u>Punting</u> Weber, Tanner <u>Punt Returns</u> <u>Kick Returns</u> Howse, John Merrill, W. <u>Tackles</u> Patton, Carter Brock, Jake  rk, Michael kick), 9-w, Cade (Day, Thomas kick	5       22       0       8         No.       Yds       Avg       Long       1n20       TB         3       140       46.7       50       2       0         No.       Yards       TD       Long         No.       Yards       TD       Long         6       134       0       26         2       49       0       29         UA-A       Total       Sacks       TFL         7-3       8.5       0.0       0.0         5-4       7.0       0.0       0.0         V-H         -65       3:58       7 - 0         .failed), 5-74       2:42       7 - 6
Dobbs, Bryson Punting Dobbs, Bryson Punt Returns James, Jordan Kick Returns James, Jordan Patterson, X. Tackles McGhee, A. Franklin, J. Otr Time 1st 06:42 04:03 03:39	1       24       0       24         No.       Yds       Avg       Long       In20       TB         1       36       36.0       36       0       0         No.       Yards       TD       Long         1       4       0       4         No.       Yards       TD       Long         1       4       0       4         No.       Yards       TD       Long         2       29       0       24         1       4       0       4         UA-A       Total       Sacks       TFL         5-1       5.5       0.0       0.0         5-0       5.0       0.0       0.0         Scoring Play       Values, Jordan 3 yd run (Tur         0AKLAND - James, Jordan 3 yd run (R       0AKLAND - James, Jordan 81 yd run (R	Collins, Scott <u>Punting</u> Weber, Tanner <u>Punt Returns</u> <u>Kick Returns</u> Howse, John Merrill, W. <u>Tackles</u> Patton, Carter Brock, Jake  rk, Michael kick), 9-w, Cade (Day, Thomas kick ogers, Avery kick fa	$\begin{array}{c ccccccccccccccccccccccccccccccccccc$
Dobbs, Bryson Punting Dobbs, Bryson Punt Returns James, Jordan Kick Returns James, Jordan Patterson, X. Tackles McGhee, A. Franklin, J. Otr Time 1st 06:42 04:03 03:39 03:22	1       24       0       24         No.       Yds       Avg       Long       In20       TB         1       36       36.0       36       0       0         No.       Yards       TD       Long         1       4       0       4         No.       Yards       TD       Long         2       29       0       24         1       4       0       4         UA-A       Total       Sacks       TFL         5-1       5.5       0.0       0.0         5-0       5.0       0.0       0.0         Scoring Play       OAKLAND - James, Jordan 3 yd run (Tur         0AKLAND - James, Jordan 81 yd run (R       0AKLAND - Patterson, A. 31 yd run (Dobbs, Bryson pa	Collins, Scott <u>Punting</u> Weber, Tanner <u>Punt Returns</u> <u>Kick Returns</u> Howse, John Merrill, W. <u>Tackles</u> Patton, Carter Brock, Jake  rk, Michael kick), 9-w, Cade (Day, Thomas kick ogers, Avery kick fa ss from Schlacter, Ian), 1-3	$\begin{array}{c ccccccccccccccccccccccccccccccccccc$
Dobbs, Bryson Punting Dobbs, Bryson Punt Returns James, Jordan Kick Returns James, Jordan Patterson, X. Tackles McGhee, A. Franklin, J. Otr Time 1st 06:42 04:03 03:39 03:22 00:31	1       24       0       24         No.       Yds       Avg       Long       In20       TB         1       36       36.0       36       0       0         No.       Yards       TD       Long         1       4       0       4         No.       Yards       TD       Long         2       29       0       24         1       4       0       4         UA-A       Total       Sacks       TFL         5-1       5.5       0.0       0.0         5-0       5.0       0.0       0.0         Scoring Play       OAKLAND - James, Jordan 3 yd run (Tur         0AKLAND - James, Jordan 81 yd run (R       0AKLAND - James, Jordan 81 yd run (R         0AKLAND - Patterson, A. 31 yd run (Dobbs, Bryson pa       0AKLAND - James, Jordan 4 yd run (R	Collins, Scott <u>Punting</u> Weber, Tanner <u>Punt Returns</u> <u>Kick Returns</u> <u>Kick Returns</u> <u>Howse, John</u> Merrill, W. <u>Tackles</u> Patton, Carter Brock, Jake  rk, Michael kick), 9-w, Cade (Day, Thomas kick ogers, Avery kick fa ss from Schlacter, Ian), 1-3 gers, Avery kick), 4	$\begin{array}{c ccccccccccccccccccccccccccccccccccc$
Dobbs, Bryson Punting Dobbs, Bryson Punt Returns James, Jordan Kick Returns James, Jordan Patterson, X. Tackles McGhee, A. Franklin, J. Qtr Time 1st 06:42 04:03 03:39 03:22 00:31	1       24       0       24         No.       Yds       Avg       Long       In 20       TB         1       36       36.0       36       0       0         No.       Yards       TD       Long         1       4       0       4         No.       Yards       TD       Long         2       29       0       24         1       4       0       4         UA-A       Total       Sacks       TFL         5-1       5.5       0.0       0.0         5-0       5.0       0.0       0.0         Scoring Play       OAKLAND - James, Jordan 3 yd run (Tur         0AKLAND - James, Jordan 81 yd run (R       0AKLAND - James, Jordan 81 yd run (R         0AKLAND - James, Jordan 81 yd run (R       0AKLAND - James, Jordan 4 yd run (R         0AKLAND - James, Jordan 4 yd run (R       0AKLAND - James, Jordan 11 yd pass from Granzov	Collins, Scott <u>Punting</u> Weber, Tanner <u>Punt Returns</u> <u>Kick Returns</u> Howse, John Merrill, W. <u>Tackles</u> Patton, Carter Brock, Jake  rk, Michael kick), 9- w, Cade (Day, Thomas kick ogers, Avery kick fa ss from Schlacter, Ian), 1-3 gers, Avery kick), 4 w, Cade (Granzow, Cade pa	$\begin{array}{c ccccccccccccccccccccccccccccccccccc$
Dobbs, Bryson  Punting Dobbs, Bryson  Punt Returns James, Jordan  Kick Returns James, Jordan Patterson, X.  Tackles  McGhee, A. Franklin, J.  Otr Time 1st 06:42 04:03 03:39 03:22 00:31 2nd 08:47	1       24       0       24         No.       Yds       Avg       Long       In20       TB         1       36       36.0       36       0       0         No.       Yards       TD       Long         1       4       0       4         No.       Yards       TD       Long         2       29       0       24         1       4       0       4         UA-A       Total       Sacks       TFL         5-1       5.5       0.0       0.0         5-0       5.0       0.0       0.0         Scoring Play       OAKLAND - James, Jordan 3 yd run (Tur         0AKLAND - James, Jordan 81 yd run (R       0AKLAND - James, Jordan 81 yd run (R         0AKLAND - Patterson, A. 31 yd run (Dobbs, Bryson pa       0AKLAND - James, Jordan 4 yd run (R	Collins, Scott <u>Punting</u> Weber, Tanner <u>Punt Returns</u> <u>Kick Returns</u> <u>Kick Returns</u> <u>Howse, John</u> Merrill, W. <u>Tackles</u> Patton, Carter Brock, Jake  rk, Michael kick), 9- w, Cade (Day, Thomas kick ogers, Avery kick fa ss from Schlacter, Ian), 1-3 gers, Avery kick), 4 w, Cade (Granzow, Cade pa ogers, Avery kick),	$\begin{array}{c ccccccccccccccccccccccccccccccccccc$
Dobbs, Bryson  Punting Dobbs, Bryson  Punt Returns James, Jordan  Kick Returns James, Jordan Patterson, X.  Tackles  McGhee, A. Franklin, J.  Otr Time 1st 06:42 04:03 03:39 03:22 00:31 2nd 08:47 07:48	1       24       0       24         No.       Yds       Avg       Long       In20       TB         1       36       36.0       36       0       0         No.       Yards       TD       Long         1       4       0       4         No.       Yards       TD       Long         1       4       0       4         No.       Yards       TD       Long         2       29       0       24         1       4       0       4         UA-A       Total       Sacks       TFL         5-1       5.5       0.0       0.0         5-0       5.0       0.0       0.0         Scoring Play       Values, Jordan 3 yd run (Tur         OAKLAND - James, Jordan 3 yd run (Ro       0         OAKLAND - James, Jordan 4 yd run (Ro       0         OAKLAND - James, Jordan 4 yd run (Ro       0         BRNTWOOD - Walton, Aaron 11 yd pass from Granzov       0         OAKLAND - James, Jordan 7 yd run (Ro       0         BRNTWOOD - Walton, Aaron 11 yd pass from Granzov       0         OAKLAND - James, Jordan 79 yd run (Ro         BRNTWOOD - Walton, A	Collins, Scott <u>Punting</u> Weber, Tanner <u>Punt Returns</u> <u>Kick Returns</u> Howse, John Merrill, W. <u>Tackles</u> Patton, Carter Brock, Jake  rk, Michael kick), 9- w, Cade (Day, Thomas kick ogers, Avery kick fa ss from Schlacter, Ian), 1-3 gers, Avery kick), 4 w, Cade (Granzow, Cade pa ogers, Avery kick), 8	$\begin{array}{c ccccccccccccccccccccccccccccccccccc$

 3rd
 04:31
 BRNTWOOD - Walters, Luke 14 yd pass from Granzow, Cade (Granzow, Cade pass failed), 6-44 1:55
 42 - 18

 00:14
 OAKLAND - James, Jordan 5 yd run (Rogers, Avery kick), 9-71 4:17
 49 - 18

 4th
 04:51
 OAKLAND - Patterson, A. 14 yd run (Rogers, Avery kick), 10-70 5:00
 56 - 18

 02:42
 BRNTWOOD - Walton, Aaron 52 yd pass from White, Davis (Merrill, W. pass from White, Davis), 3-75 2:05
 56 - 26

 00:58
 BRNTWOOD - Hirschman, Mac 8 yd pass from White, Davis (Day, Thomas kick), 4-38 1:41
 56 - 33

# Quickie Statistics (Final) Oakland vs Brentwood (Dec 5, 2020 at Cookeville, Tenn.)

			RENTWOO
	Score	OAKLAND 56	BRNTWOO 33
	FIRST DOWNS	21	17
	RUSHES-YARDS (NET)	46-468	15-55
	PASSING YDS (NET)	86	310
	Passes Att-Comp-Int	16-10-1	41-25-2
	TOTAL OFFENSE PLAYS-YAR	DS 62-554	56-365
	Fumble Returns-Yards	0-0	1-8
	Punt Returns-Yards	1-4	0-0
	Kickoff Returns-Yards	3-33	8-183
	Interception Returns-Yards	2-64	1-24
	Punts (Number-Avg)	1-36.0	3-46.7
	Fumbles-Lost	1-1	1-1
	Penalties-Yards Possession Time	5-45 26:57	6-33 21:03
	Third-Down Conversions	6 of 9	5 of 10
	Fourth-Down Conversions	1 of 2	0 of 2
	Red-Zone Scores-Chances	5-5	3-4
		0.0	
Oakland		Brentwood	
Rushina	No. Gain Loss Net TD Lg Avg	Rushing	No. Gain Loss Net TD Lg Avg
James, Jordan	23 230 4 226 6 81 9.8	Granzow, Cade	6 43 4 39 0 20 6.5
Patterson, A.	18 176 0 176 2 32 9.8	Walters, Luke	5 19 0 19 0 7 3.8
Schlacter, Ian	3 64 8 56 0 33 18.7	Collins, Scott	2 11 0 11 0 8 5.5
Manning, Kobe	1 7 0 7 0 7 7.0	White, Davis	2 0 14 -14 0 0 -7.0
<b>D</b>			
Passing Sablaster Jan	<u>C-A-I Yds TD Long Sack</u> 10-16-1 86 0 26 1	Passing	C-A-I Yds TD Long Sack
Schlacter, Ian	10-16-1 86 0 26 1	Granzow, Cade White, Davis	20-32-2 186 3 55 0 5-9-0 124 2 52 2
		writte, Davis	5-9-0 124 2 52 2
Receiving	No. Yards TD Long	Receiving	No. Yards TD Long
Patterson, A.	4 18 0 8	Walters, Luke	8 43 1 14
Horton, Isaiah	2 8 0 9	Walton, Aaron	6 164 3 55
James, Jordan	1 26 0 26	Merrill, W.	5 73 0 38
Dobbs, Bryson	1 24 0 24	Collins, Scott	5 22 0 8
Punting	No. Yds Avg Long In20 TB	Punting	No Vdc Ava Long Lo20 TP
Dobbs, Bryson	<u>No. Yds Avg Long In20 TB</u> 1 36 36.0 36 0 0	Weber, Tanner	<u>No. Yds Avg Long In20 TB</u> 3 140 46.7 50 2 0
D0003, D1y3011	1 30 30.0 30 0 0	Weber, Tarmer	3 140 40.7 30 2 0
Punt Returns	No. Yards TD Long	Punt Returns	No. Yards TD Long
James, Jordan	1 4 0 4		
Kick Returns	No. Yards TD Long	Kick Returns	No. Yards TD Long
James, Jordan	2 29 0 24	Howse, John	6 134 0 26
Patterson, X.	1 4 0 4	Merrill, W.	2 49 0 29
Tackles	UA-A Total Sacks TFL	Tackles	UA-A Total Sacks TFL
McGhee, A.	5-1 5.5 0.0 0.0	Patton, Carter	7-3 8.5 0.0 0.0
Franklin, J.	5-0 5.0 0.0 0.0	Brock, Jake	5-4 7.0 0.0 0.0
<u>Qtr Time</u>	Scoring Play		V-H
1st 06:42	OAKLAND - James, Jordan 3 yd run (Tur		
04:03 03:39	BRNTWOOD - Walton, Aaron 55 yd pass from Granzov OAKLAND - James, Jordan 81 yd run (R		
03:39	OAKLAND - James, Jordan ar yd run (R OAKLAND - Patterson, A. 31 yd run (Dobbs, Bryson pa		
00:31	OAKLAND - James, Jordan 4 yd run (Ro		
2nd 08:47	BRNTWOOD - Walton, Aaron 11 yd pass from Granzov		
07:48	OAKLAND - James, Jordan 59 yd run (R		
00:51	OAKLAND - James, Jordan 2 yd run (Ro		
3rd 04:31	BRNTWOOD - Walters, Luke 14 yd pass from Granzow	r, Cade (Granzow, Cade pa	ss failed), 6-44 1:48 42 - 18
00:14	OAKLAND - James, Jordan 5 yd run (Ro		
4th 04:51	OAKLAND - Patterson, A. 14 yd run (Ro		
02:42	BRNTWOOD - Walton, Aaron 52 yd pass from White, D		
00:58	BRNTWOOD - Hirschman, Mac 8 yd pass from White, I	Davis (Day, Thomas Kick), 4	4-38 1:41 56 - 33

# 2019 Class 6A State Football Playoffs

November 8 - December 7, 2019





#### Notes:

All times are local time. In the first and second rounds the higher seeded team shall be the host school. In the third round and semifinals in odd-numbered years the top team in each bracket shall be the host team. If two teams from the same region meet in the third round, the team seeded higher in the region standings shall host.

# 2018 Class 6A State Football Playoffs

November 2 - November 29, 2018





#### Notes:

All times are local time. In the first and second rounds the higher seeded team shall be the host school. In the third round and semifinals in even-numbered years the bottom team in each bracket shall be the host team. If two teams from the same region meet in the third round, the team seeded higher in the region standings shall host.

# Scoring Summary (Final) 2018 TSSAA Blue Cross Bowl Oakland vs Whitehaven (Nov 29, 2018 at Cookeville, Tenn.)

Oakland (14-1) vs. Whitehaven (11-4) Date: Nov 29, 2018 • Site: Cookeville, Tenn. • Stadium: Tucker Stadium Attendance:

Score by Quarters	1	2	3	4	Total
Oakland	7	10	3	17	37
Whitehaven	0	0	0	0	0

Otr Time Scoring Play	V-H
1st 06:22 OAKLAND - Myers, Xavier 3 yd run (Taylor, Garrett kick), 9-50 4:22	7 - 0
2nd 05:44 OAKLAND - Taylor, Garrett 29 yd field goal, 9-30 3:37	10 - 0
01:25 OAKLAND - Wilson, Mookie 1 yd run (Taylor, Garrett kick), 7-67 2:55	17 - 0
3rd 01:39 OAKLAND - Taylor, Garrett 31 yd field goal, 9-35 5:04	20 - 0
4th 07:53 OAKLAND - Cantrell, C. 0 yd fumble recovery (Taylor, Garrett kick), 9-58 4:09	27 - 0
07:21 OAKLAND - Taylor, Garrett 39 yd field goal, 4-0 0:22	30 - 0
03:42 OAKLAND - Jefferson, J. 2 yd run (Taylor, Garrett kick), 6-23 2:56	37 - 0

Kickoff time: 7:07 pm • End of Game: 9:39 • Total elapsed time: 2:32 Officials: Referee: Brian Story; Umpire: Deno Devers; Linesman: Seth Hudson; Line judge: Rico Greene; Back judge: J. McWhirter; Field judge: T. McWhirter; Side judge: Jim Jobe; Center judge: Winters/Sueiro; Temperature: 47 • Wind: SE@5 • Weather: Showers MVP: #26 Xavier Myers (Oakland)

# Team Statistics (Final) 2018 TSSAA Blue Cross Bowl Oakland vs Whitehaven (Nov 29, 2018 at Cookeville, Tenn.)

	OAKLAND	WHAVEN
FIRST DOWNS	23	3
Rushing	15	2
Passing	4	1
Penalty	4	0
NET YARDS RUSHING	225	53
Rushing Attempts	57	15
Average Per Rush	3.9	3.5
Rushing Touchdowns	4	0
Yards Gained Rushing	251	57
Yards Lost Rushing	26	4
NET YARDS PASSING	97	28
Completions-Attempts-Int	9-15-1	7-23-1
Average Per Attempt	6.5	1.2
Average Per Completion	10.8	4.0
Passing Touchdowns	0	0
TOTAL OFFENSE YARDS	322	81
Total offense plays	72	38
Average Gain Per Play	4.5	2.1
Fumbles: Number-Lost	3-1	2-1
Penalties: Number-Yards	4-25	9-57
PUNTS-YARDS	0-0	7-238
Average Yards Per Punt	0.0	34.0
Net Yards Per Punt	0.0	32.1
Inside 20	0	0
50+ Yards	0	1
Touchbacks	0	0
Fair catch	0	3
KICKOFFS-YARDS	8-480	1-56
Average Yards Per Kickoff	60.0	56.0
Net Yards Per Kickoff	40.0	31.0
Touchbacks	8	0
Fair Catch Yards	0	0
Punt returns: Number-Yards-TD	1-13-0	0-0-0
Average Per Return	13.0	0.0
Kickoff returns: Number-Yds-TD	1-25-0	0-0-0
Average Per Return	25.0 1-10-0	0.0 1-9-0
Interceptions: Number-Yds-TD		
Fumble Returns: Number-Yds-TD	0-0-0	0-0-0
Miscellaneous Yards	0 34:14	0
Possession Time		13:46
1st Quarter	9:07	2:53
2nd Quarter	9:03 8:39	2:57
3rd Quarter		3:21
4th Quarter	7:25	4:35
Third-Down Conversions Fourth-Down Conversions	7 of 15	2 of 11
	1 of 2	0 of 1
Red-Zone Scores-Chances	6-7	0-0
Touchdowns	4-7	0-0
Field goals	2-7	0-0
Sacks By: Number-Yards	2-3	1-6
PAT Kicks	4-4	0-0
Field Goals	3-3	0-0
Points off turnovers	6	0

# Individual Statistics (Final) 2018 TSSAA Blue Cross Bowl Oakland vs Whitehaven (Nov 29, 2018 at Cookeville, Tenn.)

## Oakland

## Whitehaven

Rushing Myers, Xavier Jefferson, J. Wilson, Mookie Washington, W. Linnell, Brevin TEAM <u>Cantrell, C.</u> Totals	No. Gain Loss         Net         TD         Lg         Avg           29         113         6         107         1         19         3.7           11         71         5         66         1         25         6.0           8         53         0         53         1         20         6.6           2         8         0         8         0         7         4.0           4         6         6         0         0         3         0.0           3         0         9         -9         0         0         -3.0           0         0         0         1         0         0.0           57         251         26         225         4         25         3.9	Rushing Taylor, Marcus Sneed, Cameron Harris, K. <u>Martin, Jared</u> Totals	No. Gain LossNetTDLgAvg3290290169.7822022072.83633061.0101-100-1.015574530163.5
<u>Passing</u> Linnell, Brevin <u>Wilson, Mookie</u> Totals	C-A-IYdsTDLongSack9-14-19702510-1-000009-15-1970251	Passing Harris, K. Totals	C-A-IYdsTDLongSack7-23-1280927-23-128092
<u>Receiving</u> Jefferson, J. Washington, W. <u>Myers, Xavier</u> Totals	No.YardsTDLong5400123480251909997025	<u>Receiving</u> Boddie, Devin Mullins, Keveon Totals	No. YardsTDLong416093120872809
<u>Punting</u> Totals	No. Yds Avg Long In20 TB 0 0 0.0 0 0 0	<u>Punting</u> McDonald, T. Totals	No.         Yds         Avg         Long         In20         TB           7         238         34.0         54         0         0           7         238         34.0         54         0         0
<u>Returns</u> Washington, W. <u>Buczynski, Q.</u> Totals	Punt       Kickoff       Intercept         No       Yds       Lg       No       Yds       Lg       No       Yds       Lg         1       13       13       1       25       25       0       0       0         0       0       0       0       0       1       10       10         1       13       13       1       25       25       1       10       10	<u>Returns</u> <u>Hunter, Tyler</u> Totals	Punt     Kickoff     Intercept       No Yds     Lg     No Yds     Lg       0     0     0     0     1     9       0     0     0     0     0     1     9
<u>Field goals</u> Taylor, Garrett Taylor, Garrett Taylor, Garrett	QtrTimeDistResult2nd05:4429 yardsGood3rd01:3931 yardsGood4th07:2139 yardsGood	Field goals	<u>Qtr Time Dist Result</u>
<u>Kickoffs</u> Taylor, Garrett	<u>No. Yards Avg TB OB</u> 8 480 60.0 8 0	<u>Kickoffs</u> Anne, Mamadou	No. Yards Avg TB OB 1 56 56.0 0 0
<u>All-purpose</u> Myers, Xavier Jefferson, J. Washington, W. Wilson, Mookie	RunRcvKRPRIRTotal107900116664000106848251309453000053	<u>All-purpose</u> Taylor, Marcus Sneed, Cameron Boddie, Devin Mullins, Keveon	RunRcvKRPRIRTotal290002922000022016001601200012

FUMBLES: Oakland-Myers, Xavier 1-1; Linnell, Brevin 1-0; TEAM 1-0. Whitehaven-Boddie, Devin 1-1; Taylor, Marcus 1-0.

# Defensive Statistics (Final) 2018 TSSAA Blue Cross Bowl Oakland vs Whitehaven (Nov 29, 2018 at Cookeville, Tenn.)

# Oakland	Solo	Ast	Total S	Sacks-Yds	TFL-Yds	FF	FR-Yds	Int-Yds	BrUp	Blks	QBH
9 Randolph, Tekoy	2	3	3.5	1.0-2	1.0-2	1	-	-	1	-	-
6 Jefferson, J.	2	2	3.0	-	-	1	-	-	1	-	-
36 Moore, Aaron	1	4	3.0	-	0.5-1	-	-	-	-	-	2
14 Goodrich, K.	2	1	2.5	-	-	-	-	-	-	-	1
25 Pannell, Tim	1	2	2.0	-	-	-	-	-	-	-	-
16 Anderson, D.D.	1	1	1.5	-	-	-	-	-	-	-	-
68 Willard, Jalyn	1	1	1.5	-	-	-	-	-	-	-	-
26 Myers, Xavier	1	0	1.0	-	-	-	-	-	-	-	-
77 Ellis, Ethan	1	0	1.0	-	-	-	-	-	-	-	-
17 Willis, Eddie	1	0	1.0	-	-	-	-	-	-	-	-
7 Anderson, J.	0	2	1.0	0.5-1	0.5-1	-	-	-	1	-	-
40 Thorpe, Cassius	0	1	0.5	-	0.5-0	-	-	-	-	-	-
10 Buczynski, Q.	0	1	0.5	0.5-0	0.5-0	-	-	1-10	-	-	-
T TEAM	0	0	0.0	-	-	-	1-0	-	-	-	-
5 Washington, W.	0	0	0.0	-	-	-	-	-	1	-	-
Totals	13	18	22.0	2.0-3	3.0-4	2	1-0	1-10	4	0	3
# Whitehaven	Solo			Sacks-Yds	TFL-Yds	FF	FR-Yds	Int-Yds	BrUp	Blks	QBH
6 Gray, Joshua	8	7	11.5	Sacks-Yds -	TFL-Yds 0.5-0	FF -	FR-Yds -	Int-Yds -	-	Blks -	<u>QBH</u>
6 Gray, Joshua 1 Eason, Bryson	8 5	7 9	11.5 9.5	Sacks-Yds - -		FF - -	FR-Yds - -	Int-Yds - -	BrUp - 1	Blks - -	<u>QBH</u> - -
<ol> <li>6 Gray, Joshua</li> <li>1 Eason, Bryson</li> <li>3 McDonald, T.</li> </ol>	8 5 7	7 9 4	11.5 9.5 9.0	-	0.5-0 - -	FF - - -	FR-Yds - - -	Int-Yds - - -	-	BIks - -	<u>QBH</u> - -
<ol> <li>6 Gray, Joshua</li> <li>1 Eason, Bryson</li> <li>3 McDonald, T.</li> <li>2 French, M.</li> </ol>	8 5	7 9 4 5	11.5 9.5 9.0 8.5	-	0.5-0 - - 1.5-3	FF - - -	FR-Yds - - - -	Int-Yds - - - -	-	Blks - - -	<u>QBH</u> - - -
<ol> <li>6 Gray, Joshua</li> <li>1 Eason, Bryson</li> <li>3 McDonald, T.</li> <li>2 French, M.</li> <li>22 Hall, Antonio</li> </ol>	8 5 7 6 4	7 9 4 5 3	11.5 9.5 9.0 8.5 5.5	- -	0.5-0 - -	FF - - - -	FR-Yds - - - - -	<u>Int-Yds</u> - - - -	-	Blks - - - -	<u>QBH</u> - - - -
<ol> <li>6 Gray, Joshua</li> <li>1 Eason, Bryson</li> <li>3 McDonald, T.</li> <li>2 French, M.</li> <li>22 Hall, Antonio</li> <li>24 Boyd, Maceo</li> </ol>	8 5 7 6 4 3	7 9 4 5 3 2	11.5 9.5 9.0 8.5 5.5 4.0		0.5-0 - 1.5-3 0.5-2 -	FF - - - - -	FR-Yds - - - - - -	- - - - -	-	Blks - - - - - -	<u>QBH</u> - - - -
<ul> <li>6 Gray, Joshua</li> <li>1 Eason, Bryson</li> <li>3 McDonald, T.</li> <li>2 French, M.</li> <li>22 Hall, Antonio</li> <li>24 Boyd, Maceo</li> <li>5 Hunter, Tyler</li> </ul>	8 5 7 6 4 3 2	7 9 4 5 3 2 4	11.5 9.5 9.0 8.5 5.5 4.0 4.0		0.5-0 - - 1.5-3	FF - - - - -	FR-Yds - - - - - - - -	<u>Int-Yds</u> - - - - - - - - - - - - - - 9-9	-	Blks - - - - - - - -	<u>OBH</u> - - - - - -
<ul> <li>6 Gray, Joshua</li> <li>1 Eason, Bryson</li> <li>3 McDonald, T.</li> <li>2 French, M.</li> <li>22 Hall, Antonio</li> <li>24 Boyd, Maceo</li> <li>5 Hunter, Tyler</li> <li>54 Malone, Jalil</li> </ul>	8 5 7 6 4 3	7 9 4 5 3 2	11.5 9.5 9.0 8.5 5.5 4.0 4.0 2.0	- - - - - - - - -	0.5-0 - 1.5-3 0.5-2 - 0.5-2 -	FF - - - - - - - - -	FR-Yds - - - - - - - - - - - - -	- - - - -	-	Blks 	<u>OBH</u> - - - - - - - -
<ul> <li>6 Gray, Joshua</li> <li>1 Eason, Bryson</li> <li>3 McDonald, T.</li> <li>2 French, M.</li> <li>22 Hall, Antonio</li> <li>24 Boyd, Maceo</li> <li>5 Hunter, Tyler</li> <li>54 Malone, Jalil</li> <li>36 Whitmore, A.</li> </ul>	8 5 7 6 4 3 2	7 9 4 5 3 2 4	11.5 9.5 9.0 8.5 5.5 4.0 4.0 2.0 2.0	- - - - -	0.5-0 - 1.5-3 0.5-2 -	FF - - - - - - - - - - - - - -	FR-Yds - - - - - - - - - - - - - - - -	- - - - -	-	Blks 	<u>QBH</u> - - - - - - - - - - - - - - -
<ul> <li>6 Gray, Joshua</li> <li>1 Eason, Bryson</li> <li>3 McDonald, T.</li> <li>2 French, M.</li> <li>22 Hall, Antonio</li> <li>24 Boyd, Maceo</li> <li>5 Hunter, Tyler</li> <li>54 Malone, Jalil</li> </ul>	8 5 7 6 4 3 2 1	7 9 4 5 3 2 4 2	11.5 9.5 9.0 8.5 5.5 4.0 4.0 2.0	- - - - - - - - -	0.5-0 - 1.5-3 0.5-2 - 0.5-2 -	FF - - - - - - - - - - - - - -	FR-Yds - - - - - - - - - - - - - - - - - - -	- - - - -	-	Blks 	<u>OBH</u> - - - - - - - - - - - - - - - - - - -
<ul> <li>6 Gray, Joshua</li> <li>1 Eason, Bryson</li> <li>3 McDonald, T.</li> <li>2 French, M.</li> <li>22 Hall, Antonio</li> <li>24 Boyd, Maceo</li> <li>5 Hunter, Tyler</li> <li>54 Malone, Jalil</li> <li>36 Whitmore, A.</li> </ul>	8 5 7 6 4 3 2 1 1	7 9 4 5 3 2 4 2 2 2	11.5 9.5 9.0 8.5 5.5 4.0 4.0 2.0 2.0	- - - - - - - - -	0.5-0 - 1.5-3 0.5-2 - 0.5-2 -	FF - - - - - - - - - - - - - - - - - -	FR-Yds - - - - - - - - - - - - - - - - - - -	- - - - -	-	Blks 	<u>OBH</u> - - - - - - - - - - - - - - - - - - -
<ul> <li>6 Gray, Joshua</li> <li>1 Eason, Bryson</li> <li>3 McDonald, T.</li> <li>2 French, M.</li> <li>22 Hall, Antonio</li> <li>24 Boyd, Maceo</li> <li>5 Hunter, Tyler</li> <li>54 Malone, Jalil</li> <li>36 Whitmore, A.</li> <li>11 Sneed, Cameron</li> <li>81 Thornton, M.</li> <li>4 Boddie, Devin</li> </ul>	8 5 7 6 4 3 2 1 1 1	7 9 4 5 3 2 4 2 2 0 0 0 0	11.5 9.5 9.0 8.5 5.5 4.0 4.0 2.0 2.0 1.0 1.0 1.0	- - - - - - - - -	0.5-0 - 1.5-3 0.5-2 - 0.5-2 -	FF - - - - - - - - - - - - - - - - - -	- - - - - - - - - - - - - - -	- - - - -	-	Blks 	<u>OBH</u> - - - - - - - - - - - - - - - - - - -
<ul> <li>6 Gray, Joshua</li> <li>1 Eason, Bryson</li> <li>3 McDonald, T.</li> <li>2 French, M.</li> <li>22 Hall, Antonio</li> <li>24 Boyd, Maceo</li> <li>5 Hunter, Tyler</li> <li>54 Malone, Jalil</li> <li>36 Whitmore, A.</li> <li>11 Sneed, Cameron</li> <li>81 Thornton, M.</li> <li>4 Boddie, Devin</li> <li>55 Walker, Zyon</li> </ul>	8 5 7 6 4 3 2 1 1 1 1	7 9 4 5 3 2 4 2 2 0 0 0 0 2	11.5 9.5 9.0 8.5 5.5 4.0 4.0 2.0 2.0 1.0 1.0	- - - - - - - - -	0.5-0 - 1.5-3 0.5-2 - 0.5-2 -	FF - - - - - - - - - - - - - - - - - -	FR-Yds - - - - - - - - - - - - - - - - - - -	- - - - -	-	Blks 	<u>OBH</u> - - - - - - - - - - - - - - - - - - -
<ul> <li>6 Gray, Joshua</li> <li>1 Eason, Bryson</li> <li>3 McDonald, T.</li> <li>2 French, M.</li> <li>22 Hall, Antonio</li> <li>24 Boyd, Maceo</li> <li>5 Hunter, Tyler</li> <li>54 Malone, Jalil</li> <li>36 Whitmore, A.</li> <li>11 Sneed, Cameron</li> <li>81 Thornton, M.</li> <li>4 Boddie, Devin</li> <li>55 Walker, Zyon</li> <li>51 Bradley, Jarred</li> </ul>	8 5 7 6 4 3 2 1 1 1 1 1 1 0 0	7 9 4 5 3 2 4 2 2 0 0 0 0 2 2	$\begin{array}{c} 11.5 \\ 9.5 \\ 9.0 \\ 8.5 \\ 5.5 \\ 4.0 \\ 4.0 \\ 2.0 \\ 2.0 \\ 1.0 \\ 1.0 \\ 1.0 \\ 1.0 \\ 1.0 \\ 1.0 \\ 1.0 \end{array}$	- - - - - - 1.0-6 - - -	0.5-0 - 1.5-3 0.5-2 - 0.5-2 -		- - - - - - - - - - - - - - -	- - - - - - - - - - - - - - - - - - -	-	Blks 	<u>OBH</u> - - - - - - - - - - - - - - - - - - -
<ul> <li>6 Gray, Joshua</li> <li>1 Eason, Bryson</li> <li>3 McDonald, T.</li> <li>2 French, M.</li> <li>22 Hall, Antonio</li> <li>24 Boyd, Maceo</li> <li>5 Hunter, Tyler</li> <li>54 Malone, Jalii</li> <li>36 Whitmore, A.</li> <li>11 Sneed, Cameron</li> <li>81 Thornton, M.</li> <li>4 Boddie, Devin</li> <li>55 Walker, Zyon</li> <li>51 Bradley, Jarred</li> <li>20 Frazier, Jamal</li> </ul>	8 5 7 6 4 3 2 1 1 1 1 1 1 0 0 0	7 9 4 5 3 2 4 2 2 0 0 0 0 2 2 0	$\begin{array}{c} 11.5\\ 9.5\\ 9.0\\ 8.5\\ 5.5\\ 4.0\\ 4.0\\ 2.0\\ 2.0\\ 1.0\\ 1.0\\ 1.0\\ 1.0\\ 1.0\\ 1.0\\ 0.0\\ \end{array}$	- - - - - - 1.0-6 - - - - - - - - - - - -	0.5-0 - - 1.5-3 0.5-2 - - 1.0-6 - - - - - - -		- - - - - - - - - - - - - - - - - - -	- - - - - - - - - - - - - - - - - - -			- - - - - - - - - - - - - - - - - - -
<ul> <li>6 Gray, Joshua</li> <li>1 Eason, Bryson</li> <li>3 McDonald, T.</li> <li>2 French, M.</li> <li>22 Hall, Antonio</li> <li>24 Boyd, Maceo</li> <li>5 Hunter, Tyler</li> <li>54 Malone, Jalil</li> <li>36 Whitmore, A.</li> <li>11 Sneed, Cameron</li> <li>81 Thornton, M.</li> <li>4 Boddie, Devin</li> <li>55 Walker, Zyon</li> <li>51 Bradley, Jarred</li> </ul>	8 5 7 6 4 3 2 1 1 1 1 1 1 0 0	7 9 4 5 3 2 4 2 2 0 0 0 0 2 2	$\begin{array}{c} 11.5 \\ 9.5 \\ 9.0 \\ 8.5 \\ 5.5 \\ 4.0 \\ 4.0 \\ 2.0 \\ 2.0 \\ 1.0 \\ 1.0 \\ 1.0 \\ 1.0 \\ 1.0 \\ 1.0 \\ 1.0 \end{array}$	- - - - - - 1.0-6 - - -	0.5-0 - 1.5-3 0.5-2 - 0.5-2 -		- - - - - - - - - - - - - - - - - - -	- - - - - - - - - - - - - - - - - - -			

# Participation Report (Final) 2018 TSSAA Blue Cross Bowl Oakland vs Whitehaven (Nov 29, 2018 at Cookeville, Tenn.)

Oakland: 2-Linnell, Brevin, 4-Wilson, Mookie, 5-Washington, W., 6-Jefferson, J., 7-Anderson, J., 9-Randolph, Tekoy, 10-Buczynski, Q., 14-Goodrich, K., 16-Anderson, D.D., 17-Willis, Eddie, 21-Cantrell, C., 25-Pannell, Tim, 26-Myers, Xavier, 36-Moore, Aaron, 40-Thorpe, Cassius, 68-Willard, Jalyn, 77-Ellis, Ethan, 95-Taylor, Garrett.

Whitehaven: 1-Eason, Bryson, 2-French, M., 3-McDonald, T., 4-Boddie, Devin, 5-Hunter, Tyler, 6-Gray, Joshua, 11-Sneed, Cameron, 12-Harris, K., 14-Mullins, Keveon, 20-Frazier, Jamal, 22-Hall, Antonio, 24-Boyd, Maceo, 28-Taylor, Marcus, 36-Whitmore, A., 41-Martin, Jared, 51-Bradley, Jarred, 54-Malone, Jalil, 55-Walker, Zyon, 81-Thornton, M., 98-Anne, Mamadou.

# Drive Chart (By Team) (Final) 2018 TSSAA Blue Cross Bowl Oakland vs Whitehaven (Nov 29, 2018 at Cookeville, Tenn.)

		Drive	Started	ł		Drive	e Ended		Consum	ned
Team Qtr	Spot	Time	Obta		Spot	Time	How lost	1	PI - Yds	TOP
OAKLAN 1st	050	10:44	Punt		W00	06:22	*TOUCHDOV	٧N	9 - 50	4:22.
OAKLAN	W36	06:00	Punt		W40	05:55	Fumble		1 - (4)	0:05
OAKLAN	030	04:40	Punt		W01	10:18	Downs		12 - 69	6:22.
OAKLAN 2nd	W42	09:21	Punt		W12	05:44	*FIELD GOA	L	9 - 30	3:37.
OAKLAN	033	04:20	Punt		WOO	01:25	*TOUCHDOV		7 - 67	2:55.
OAKLAN	027	00:49	Punt		024	00:00	End of half		2 - (3)	0:49
OAKLAN 3rd	034	12:00	Kicko	off	046	08:27	Interceptior	ו	7 - 12	3:33
OAKLAN	W49	06:43	Fum		W14	01:39	*FIELD GOA		9 - 35	5:04.
OAKLAN	042	00:02	Punt		W00	07:53	*TOUCHDOV		9 - 58	4:09.
OAKLAN 4th	W22	07:43		ception	W22	07:21	*FIELD GOA		4 - 0	0:22
OAKLAN	W23	06:38	Dow		W00	03:42	*TOUCHDOV		6 - 23	2:56.
			1st	2nd	3rd	4th	1st	2nd	b	
Oakland			Qtr	Qtr	Qtr	Qtr		Hal		
Time of pos	ssessio	า (	09:07	09:03	08:39			16:0		
3rd down c			4-4	1-4	1-4	1-3		2-7		
Average fie	eld posi	tion	O48	039	042	W23		W4	4 049	
4th down c			0-0	0-1	1-1	0-0	0-1	1-1		
		Drive	Started	k		Drive	e Ended		Consum	ned
Team Qtr	Spot	Time	Obta	ined	Spot	Time	How lost		PI - Yds	TOP
WHAVEN 1st	W20	12:00	Kicko	off	W21	10:44	Punt		3 - 1	1:16
WHAVEN	W20	06:22	Kicko	off	W20	06:00	Punt		3 - 0	0:22
WHAVEN	W40	05:55	Fum	ole	W49	04:40	Punt		3 - 9	1:15
WHAVEN 2nd	W01	10:18	Dow	าร	W08	09:21	Punt		3 - 7	0:57
WHAVEN	W20	05:44	Kicko	off	W27	04:20	Punt		3 - 7	1:24
WHAVEN	W20	01:25	Kicko	hff						
WHAVEN 3rd				Л	W19	00:49	Punt		3 - (1)	0:36
	W35	12:00		ession	W35	12:00	Kickoff		0 - 0	0:36 0:00
WHAVEN	W35 W46	12:00 08:27	Poss						• •	
			Poss	ession ception	W35	12:00	Kickoff		0 - 0	0:00
WHAVEN	W46	08:27	Poss Inter	ession ception off	W35 W49	12:00 06:43	Kickoff Fumble	٦	0 - 0 3 - 3	0:00 1:44
WHAVEN WHAVEN	W46 W20	08:27 01:39	Poss Inter Kicko	ession ception off off	W35 W49 W27	12:00 06:43 00:02	Kickoff Fumble Punt	١	0 - 0 3 - 3 6 - 7	0:00 1:44 1:37
WHAVEN WHAVEN WHAVEN 4th	W46 W20 W20	08:27 01:39 07:53	Poss Inter Kicko Kicko	ession reeption off off	W35 W49 W27 W20	12:00 06:43 00:02 07:43	Kickoff Fumble Punt Interceptior	١	0 - 0 3 - 3 6 - 7 1 - 0	0:00 1:44 1:37 0:10
WHAVEN WHAVEN WHAVEN 4th WHAVEN	W46 W20 W20 W20	08:27 01:39 07:53 07:21	Poss Inter Kicko Kicko Kicko	ession reeption off off	W35 W49 W27 W20 W23	12:00 06:43 00:02 07:43 06:38	Kickoff Fumble Punt Interception Downs	٦	0 - 0 3 - 3 6 - 7 1 - 0 4 - 3	0:00 1:44 1:37 0:10 0:43
WHAVEN WHAVEN WHAVEN 4th WHAVEN	W46 W20 W20 W20	08:27 01:39 07:53 07:21	Poss Inter Kicko Kicko Kicko	ession reeption off off	W35 W49 W27 W20 W23	12:00 06:43 00:02 07:43 06:38	Kickoff Fumble Punt Interceptior Downs End of half	ו 2nc	$\begin{array}{r} 0 & - & 0 \\ 3 & - & 3 \\ 6 & - & 7 \\ 1 & - & 0 \\ 4 & - & 3 \\ 6 & - & 28 \end{array}$	0:00 1:44 1:37 0:10 0:43
WHAVEN WHAVEN WHAVEN 4th WHAVEN	W46 W20 W20 W20 W20	08:27 01:39 07:53 07:21 03:42	Possa Inter Kicka Kicka Kicka 1st Qtr	ession ception off off off off	W35 W49 W27 W20 W23 W48	12:00 06:43 00:02 07:43 06:38 00:00	Kickoff Fumble Punt Interception Downs End of half		0 - 0 3 - 3 6 - 7 1 - 0 4 - 3 6 - 28	0:00 1:44 1:37 0:10 0:43
WHAVEN WHAVEN 4th WHAVEN WHAVEN	W46 W20 W20 W20 W20	08:27 01:39 07:53 07:21 03:42	Possa Inter Kicka Kicka Kicka Ist Qtr D2: 53	ession ception off off off off 2nd	W35 W49 W27 W20 W23 W48	12:00 06:43 00:02 07:43 06:38 00:00 4th Qtr	Kickoff Fumble Punt Interceptior Downs End of half 1st Half 5 05:50	2nd	0 - 0 3 - 3 6 - 7 1 - 0 4 - 3 6 - 28 d f Total	0:00 1:44 1:37 0:10 0:43
WHAVEN WHAVEN 4th WHAVEN WHAVEN <u>WHAVEN</u>	W46 W20 W20 W20 W20	08: 27 01: 39 07: 53 07: 21 03: 42	Possa Inter Kicka Kicka Kicka Ist Otr D2: 53 0-3	ession rception off off off off 2nd Qtr	W35 W49 W27 W20 W23 W48 3rd <u>Otr</u> 03:2 1-3	12:00 06:43 00:02 07:43 06:38 00:00 4th <u>Otr</u> 1 04:3 1-2	Kickoff Fumble Punt Interception Downs End of half 1st Half 5 05:50 0-6	2nd Hal 07:5 2-5	0 - 0 3 - 3 6 - 7 1 - 0 4 - 3 6 - 28 d <u>f Total</u> 56 13:46 5 2-11	0:00 1:44 1:37 0:10 0:43
WHAVEN WHAVEN 4th WHAVEN WHAVEN <u>Whitehave</u> Time of pos	W46 W20 W20 W20 W20 W20	08:27 01:39 07:53 07:21 03:42	Possa Inter Kicka Kicka Kicka Ist Qtr D2: 53	ession ception off off off off 2nd Qtr 02:57	W35 W49 W27 W20 W23 W48 3rd <u>Qtr</u> 03:2	12:00 06:43 00:02 07:43 06:38 00:00 4th <u>Otr</u> 1 04:3 1-2	Kickoff Fumble Punt Interception Downs End of half 1st Half 5 05:50 0-6	2nd Hal 07:5	0 - 0 3 - 3 6 - 7 1 - 0 4 - 3 6 - 28 d <u>f Total</u> 56 13:46 5 2-11	0:00 1:44 1:37 0:10 0:43

0-0

4th down conversions

0-0

0-0

0-1

0-0

0-1

0-1

# Drive Chart (By Quarter) (Final) 2018 TSSAA Blue Cross Bowl Oakland vs Whitehaven (Nov 29, 2018 at Cookeville, Tenn.)

	Drive Started					Driv	e Ended	Consum	ned
Team	Qtr	Spot	Time	Obtained	Spot	Time	How lost	PI - Yds	TOP
WHAVEN	l 1st	W20	12:00	Kickoff	W21	10:44	Punt	3 - 1	1:16
OAKLAN		050	10:44	Punt	W00	06:22	*TOUCHDOWN	9 - 50	4:22.
WHAVEN	J	W20	06:22	Kickoff	W20	06:00	Punt	3 - 0	0:22
OAKLAN		W36	06:00	Punt	W40	05:55	Fumble	1 - (4)	0:05
WHAVEN	J	W40	05:55	Fumble	W49	04:40	Punt	3 - 9	1:15
OAKLAN		O30	04:40	Punt	W01	10:18	Downs	12 - 69	6:22.
WHAVEN	l 2nd	W01	10:18	Downs	W08	09:21	Punt	3 - 7	0:57
OAKLAN		W42	09:21	Punt	W12	05:44	*FIELD GOAL	9 - 30	3:37.
WHAVEN	J	W20	05:44	Kickoff	W27	04:20	Punt	3 - 7	1:24
OAKLAN		O33	04:20	Punt	W00	01:25	*TOUCHDOWN	7 - 67	2:55.
WHAVEN	J	W20	01:25	Kickoff	W19	00:49	Punt	3 - (1)	0:36
OAKLAN		027	00:49	Punt	O24	00:00	End of half	2 - (3)	0:49
WHAVEN	l 3rd	W35	12:00	Possession	W35	12:00	Kickoff	0 - 0	0:00
OAKLAN		O34	12:00	Kickoff	046	08:27	Interception	7 - 12	3:33
WHAVEN	J	W46	08:27	Interception	W49	06:43	Fumble	3 - 3	1:44
OAKLAN		W49	06:43	Fumble	W14	01:39	*FIELD GOAL	9 - 35	5:04.
WHAVEN	J	W20	01:39	Kickoff	W27	00:02	Punt	6 - 7	1:37
OAKLAN		O42	00:02	Punt	W00	07:53	*TOUCHDOWN	9 - 58	4:09.
WHAVEN	l 4th	W20	07:53	Kickoff	W20	07:43	Interception	1 - 0	0:10
OAKLAN		W22	07:43	Interception	W22	07:21	*FIELD GOAL	4 - 0	0:22
WHAVEN	J	W20	07:21	Kickoff	W23	06:38	Downs	4 - 3	0:43
OAKLAN		W23	06:38	Downs	W00	03:42	*TOUCHDOWN	6 - 23	2:56.
WHAVEN	١	W20	03:42	Kickoff	W48	00:00	End of half	6 - 28	3:42

Play-by-Play Summary (1st quarter) Oakland vs Whitehaven (Nov 29, 2018 at Cookeville, Tenn.)

Captains for Whitehaven: 5, 9, 15, 64	
Captains for Oakland: 2,5,63,21	
Whitehaven has won the toss and will receive the football.	
Oakland will defend the south end zone.	
Taylor, Garrett kickoff 60 yards to the WHAVENO, touchback.	
1-10 Whaven 20 Sneed, Cameron rush for no gain to the WHAVEN20 (Willard, Jalyn). 2-10 Whaven 20 Harris, K. sacked for loss of 2 yards to the WHAVEN18 (Anderson, J.; Randolph, Tekoy).	
3-12 Whaven 18 Harris, K. pass complete to Mullins, Keveon for 3 yards to the WHAVEN21, out-of-bound	
4-9 Whaven 21 McDonald, T. punt 29 yards to the 50 yardline, fair catch by Washington, W	13.
<i>3 plays, 1 yard, 1:16</i>	
OAKLAND drive start at 10:44.	
1-10 Oakland 50 PENALTY WHAVEN encroachment 5 yards to the WHAVEN45.	
1-5 Whaven 45 Myers, Xavier rush for 9 yards to the WHAVEN36, 1ST DOWN OAKLAND (McDonald, T.).	R1
1-10 Whaven 36 Jefferson, J. rush for 2 yards to the WHAVEN34 (Gray, Joshua).	
2-8 Whaven 34 Myers, Xavier rush for 2 yards to the WHAVEN32 (Hunter, Tyler; Gray, Joshua).	
3-6 Whaven 32 Linnell, Brevin pass complete to Washington, W. for 14 yards to the WHAVEN18, 1ST DOWN	I P2
OAKLAND (Gray, Joshua).	
1-10 Whaven 18 Jefferson, J. rush for 5 yards to the WHAVEN13 (Gray, Joshua; Boyd, Maceo).	
2-5 Whaven 13 Myers, Xavier rush for no gain to the WHAVEN13 (French, M.).	
3-5 Whaven 13 PENALTY WHAVEN encroachment (French, M.) 5 yards to the WHAVEN8, 1ST DOWN OAKLAN	ND. X3
1-G Whaven 08 Linnell, Brevin rush for 2 yards to the WHAVEN6 (Hunter, Tyler). 2-G Whaven 06 Myers, Xavier rush for 3 yards to the WHAVEN3 (Malone, Jalil).	
3-G Whaven 03 Myers, Xavier rush for 3 yards to the WHAVENS (Malone, Jain).	
1-G Whaven 03 Taylor, Garrett kick attempt good.	
Oakland 7, Whitehaven 0	
9 plays, 50 yards, 4:22	
Taylor, Garrett kickoff 60 yards to the WHAVENO, touchback.	
WHITEHAVEN drive start at 06:22.	
1-10 Whaven 20 Harris, K. pass incomplete to Mullins, Keveon.	
2-10 Whaven 20 Harris, K. pass incomplete to Mullins, Keveon (Anderson, J.).	
3-10 Whaven 20 Harris, K. pass incomplete to Mullins, Keveon.	
4-10 Whaven 20 McDonald, T. punt 16 yards to the WHAVEN36, downed.	
<i>3 plays, 0 yards, 0:22</i>	
OAKLAND drive start at 06:00. 1-10 Whaven 36 Myers, Xavier rush for loss of 2 yards to the WHAVEN38, fumble by Myers, Xavier recovered	4
by WHAVEN Walker, Zyon at WHAVEN40.	•
1 play, minus 4 yards, 0:05	
WHITEHAVEN drive start at 05:55.	
1-10 Whaven 40 Harris, K. pass complete to Mullins, Keveon for 8 yards to the WHAVEN48 (Pannell, Tim)	).
2-2 Whaven 48 Harris, K. pass complete to Mullins, Keveon for 1 yard to the WHAVEN49 (Goodrich,	
K.; Moore, Aaron).	
3-1 Whaven 49 Sneed, Cameron rush for no gain to the WHAVEN49 (Jefferson, J.; Moore, Aaron).	
4-1 Whaven 49 Timeout Whitehaven, clock 04:49.	
4-1 Whaven 49 McDonald, T. punt 34 yards to the OAKLAND17, Washington, W. return 13 yards to the	
OAKLAND30 (Boyd, Maceo).	
<i>3 plays, 9 yards, 1:15</i> OAKLAND drive start at 04:40.	
1-10 Oakland 30 Linnell, Brevin pass complete to Washington, W. for 25 yards to the WHAVEN45, 1ST DOWN	P4
OAKLAND (McDonald, T.).	17
1-10 Whaven 45 Myers, Xavier rush for 14 yards to the WHAVEN31, 1ST DOWN OAKLAND, out-of-bounds	R5
(McDonald, T.).	110
1-10 Whaven 31 PENALTY OAKLAND false start 5 yards to the WHAVEN36.	
1-15 Whaven 36 Myers, Xavier rush for 4 yards to the WHAVEN32 (Eason, Bryson; Hunter, Tyler).	
2-11 Whaven 32 Linnell, Brevin pass complete to Jefferson, J. for 10 yards to the WHAVEN22 (McDonald,	
T.;Hall, Antonio).	
3-1 Whaven 22 Myers, Xavier rush for 5 yards to the WHAVEN17, 1ST DOWN OAKLAND (Eason, Bryson).	R6
1-10 Whaven 17 Myers, Xavier rush for 8 yards to the WHAVEN9 (French, M.).	
2-2 Whaven 09 Linnell, Brevin pass complete to Randolph, Tekoy for 9 yards to the WHAVENO, clock 01:35,	
PENALTY OAKLAND ineligible downfield on pass 5 yards to the WHAVEN14, NO PLAY.	
<ul> <li>2-7 Whaven 14 Myers, Xavier rush for 6 yards to the WHAVEN8 (French, M.).</li> <li>3-1 Whaven 08 Myers, Xavier rush for 5 yards to the WHAVEN3, 1ST DOWN OAKLAND (McDonald, T.; Malon)</li> </ul>	e, R7
3-1 Whaven 08 Myers, Xavier rush for 5 yards to the WHAVEN3, 1ST DOWN OAKLAND (McDonald, T.; Malon Jalil).	с, К/
<u>1-G Whaven 03 Myers, Xavier rush for no gain to the WHAVEN3 (French, M.).</u>	
END OF 1st QUARTER: Oakland 7, Whitehaven 0	

# Play-by-Play Summary (1st quarter) Oakland vs Whitehaven (Nov 29, 2018 at Cookeville, Tenn.)

		Time		1st D	owns	5	Convers	sions			
Quarter Summary	Score	Poss	R	Р	Х	Т	3rd	4th	Rushing	Passing	Penalties
Oakland	7	09:07	4	2	1	7	2-2	0-0	16-64	3-3-0-49	2-10
Whitehaven	0	02:53	0	0	0	0	0-3	0-0	3-(-2)	3-6-0-12	2-10

# Quickie Statistics (1st quarter) Oakland vs Whitehaven (Nov 29, 2018 at Cookeville, Tenn.)

		OAKLAND	WHAVEN					
	Score	7	0					
	FIRST DOWNS	FIRST DOWNS 7						
	RUSHES-YARDS (NET)							
		PASSING YDS (NET) 49						
	Passes Att-Comp-Int	3-3-0	6-3-0					
	TOTAL OFFENSE PLAYS-YAR		9-10					
	Fumble Returns-Yards	0-0	0-0					
	Punt Returns-Yards	1-13	0-0					
	Kickoff Returns-Yards	0-0	0-0					
	Interception Returns-Yards	0-0	0-0					
	Punts (Number-Avg)	0-0.0	3-26.3					
	Fumbles-Lost	1-1	0-0					
	Penalties-Yards	2-10	2-10					
	Possession Time	09:07	02:53					
	Third-Down Conversions	4 of 4	0 of 3					
	Fourth-Down Conversions	0 of 0	0 of 0					
Oakland		Whitehaven						
Rushing	No. Gain Loss Net TD Lg Avg	Rushing	No. Gain Loss Net TD Lg Avg					
Myers, Xavier	13 59 4 55 1 14 4.2	Sneed, Cameron	2 0 0 0 0 0 0.0					
Jefferson, J.	2 7 0 7 0 5 3.5	Harris, K.	1 0 2 -2 0 0 -2.0					
Linnell, Brevin	1 2 0 2 0 2 2.0							
Passing	C-A-I Yds TD Long Sack	Passing	C-A-I Yds TD Long Sack					
Linnell, Brevin	3-3-0 49 0 25 0	Harris, K.	<u>3-6-0 12 0 8 1</u>					
Ennien, Brevin								
Receiving	No. Yards TD Long	Receiving	No. Yards TD Long					
Washington, W.	2 39 0 25	Mullins, Keveon	No. Yards TD Long 3 12 0 8					
Jefferson, J.	1 10 0 10							
Punting	No. Yds Avg Long In20 TB	Punting	No. Yds Avg Long In20 TB					
		McDonald, T.	3 79 26.3 34 0 0					
Punt Returns	<u>No. Yards TD Long</u> 1 13 0 13	Punt Returns	No. Yards TD Long					
Washington, W.	1 13 0 13							
Kick Returns	No. Yards TD Long	Kick Returns	No. Yards TD Long					
KICK KCturns	No. Talds TD Long	KICK KCturns	NO. Talds TD Long					
Tackles	UA-A Total Sacks TFL	Tackles	UA-A Total Sacks TFL					
Willard, Jalyn	1-0 1.0 0.0 0.0	French, M.	4-0 4.0 0.0 0.0					
Pannell, Tim	1-0 1.0 0.0 0.0	McDonald, T.	3-2 4.0 0.0 0.0					
Moore, Aaron	0-2 1.0 0.0 0.0	Gray, Joshua	2-2 3.0 0.0 0.0					
Randolph, Tekoy	0-1 0.5 0.5 0.5	Hunter, Tyler	1-2 2.0 0.0 0.0					
Qtr Time	Scoring Play		V-H					
1st 06:22	OAKLAND - Myers, Xavier 3 yd run (Tay	/lor, Garrett kick), 9	-50 4:22 7 - 0					

# Play-by-Play Summary (2nd quarter) Oakland vs Whitehaven (Nov 29, 2018 at Cookeville, Tenn.)

	Start of 2nd quarter, clock 12:00.	
	Myers, Xavier rush for no gain to the WHAVEN3 (Eason, Bryson; Walker, Zyon).	
	Myers, Xavier rush for 2 yards to the WHAVEN1 (Eason, Bryson; Bradley, Jarred).	
4-G Whaven 01	Myers, Xavier rush for no gain to the WHAVEN1 (Eason, Bryson; Gray, Joshua).	
	12 plays, 69 yards, 6:22	
WHITEHAVEN drive		
	01 Harris, K. rush for 6 yards to the WHAVEN7 (Goodrich, K.).	
2-4 Whaven	07 PENALTY WHAVEN false start (Hamilton, C.) 3 yards to the WHAVEN4.	
2-7 Whaven	04 Harris, K. pass incomplete to Boddie, Devin.	
	04 Timeout Whitehaven, clock 09:34.	
3-7 Whaven	04 Harris, K. pass complete to Boddie, Devin for 4 yards to the WHAVEN8 (Anderson, D.D.).	
4-3 Whaven	08 McDonald, T. punt 34 yards to the WHAVEN42, fair catch by Washington, W	
	3 plays, 7 yards, 0:57	
OAKLAND drive sta	rt at 09:21.	
1-10 Whaven 42	Myers, Xavier rush for 2 yards to the WHAVEN40 (Hunter, Tyler; Boyd, Maceo).	
2-8 Whaven 40	Jefferson, J. rush for 25 yards to the WHAVEN15, 1ST DOWN OAKLAND (McDonald, T.).	R8
1-10 Whaven 15	Myers, Xavier rush for 2 yards to the WHAVEN13 (Boyd, Maceo).	
	Jefferson, J. rush for 3 yards to the WHAVEN10 (Eason, Bryson).	
	TEAM rush for loss of 7 yards to the WHAVEN17, fumble by TEAM recovered by OAKLAND	
	Linnell, Brevin at WHAVEN16.	
4-11 Whaven 16	Taylor, Garrett field goal attempt from 33 MISSED - wide left,, clock 06:42, PENALTY	Х9
	WHAVEN personal foul 8 yards to the WHAVEN8, 1ST DOWN OAKLAND, NO PLAY.	
1-G Whaven 08	Jefferson, J. rush for loss of 4 yards to the WHAVEN12 (Hunter, Tyler; Hall, Antonio).	
	Linnell, Brevin pass incomplete to Randolph, Tekoy (Eason, Bryson).	
	Linnell, Brevin pass incomplete to Jefferson, J	
	Taylor, Garrett field goal attempt from 29 GOOD, clock 05:44.	
	Oakland 10, Whitehaven 0	
	Taylor, Garrett kickoff 59 yards to the WHAVEN1, Mullins, Keveon return to the WHAVEN36	
	(Sibert, Malik), PENALTY WHAVEN holding off-setting, PENALTY OAKLAND personal foul	
	off-setting, NO PLAY.	
	9 plays, 30 yards, 3:37	
	Taylor, Garrett kickoff 60 yards to the WHAVENO, touchback.	
WHITEHAVEN drive		
	20 Harris, K. pass incomplete to Frazier, Mose.	
	20 Sneed, Cameron rush for 6 yards to the WHAVEN26 (Randolph, Tekoy).	
	26 Sneed, Cameron rush for 1 yard to the WHAVEN27 (Moore, Aaron).	
	27 McDonald, T. punt 40 yards to the OAKLAND33, fair catch by Washington, W.	
	3 plays, 7 yards, 1:24	
OAKLAND drive sta		
	Linnell, Brevin pass complete to Jefferson, J. for 12 yards to the OAKLAND45, 1ST DOWN	P10
	OAKLAND (Hall, Antonio).	110
1-10 Oakland 45	Myers, Xavier rush for 19 yards to the WHAVEN36, 1ST DOWN OAKLAND (Boyd, Maceo).	R11
	Wilson, Mookie rush for 20 yards to the WHAVEN36, 1ST DOWN OAKLAND (McDonald, T.).	R11
	Jefferson, J. rush for 11 yards to the WHAVEN5, 1ST DOWN OAKLAND (McDonald, 1.).	R12
		K I J
	Timeout Whitehaven, clock 02:50. Wilson, Mookie rush for 3 yards to the WHAVEN2 (Eason, Bryson; McDonald, T.).	
	Myers, Xavier rush for 1 yard to the WHAVEN1 (Eason, Bryson; Bradley, Jarred).	
	Wilson, Mookie rush for 1 yard to the WHAVENO, TOUCHDOWN, clock 01:25.	
1-G Whaven 03	Taylor, Garrett kick attempt good.	
	Oakland 17, Whitehaven 0	
	7 plays, 67 yards, 2:55	
	Taylor, Garrett kickoff 60 yards to the WHAVENO, touchback.	
WHITEHAVEN drive		
1-10 Whaven		
	pass declined.	
2-10 Whaven		
	19 Timeout Oakland, clock 01:11.	
3-11 Whaven	19 Harris, K. pass incomplete to Boddie, Devin, QB hurry by Moore, Aaron.	
4-11 Whaven	19 McDonald, T. punt 54 yards to the OAKLAND27, downed.	
	3 plays, minus 1 yard, 0:36	
OAKLAND drive sta	rt at 00:49.	
1-10 Oakland 27	TEAM rush for loss of 2 yards to the OAKLAND25.	
	TEAM rush for loss of 1 yard to the OAKLAND24.	
	End of half, clock 00:00.	
	2 plays, minus 3 yards, 0:49	
	END OF 2nd QUARTER: Oakland 17, Whitehaven 0	

# Play-by-Play Summary (2nd quarter) Oakland vs Whitehaven (Nov 29, 2018 at Cookeville, Tenn.)

		Time		1st D	owns	5	Conversi	ons			
Quarter Summary	Score	Poss	R	Р	Х	Т	3rd ⊿	4th	Rushing	Passing	Penalties
Oakland	10	09:03	4	1	1	6		)-1	17-76	1-3-0-12	0-0
Whitehaven	0	02:57	0	0	0	0	0-3 (	0-0	4-12	1-5-0-4	2-11

# Quickie Statistics (Halftime) Oakland vs Whitehaven (Nov 29, 2018 at Cookeville, Tenn.)

		OAKLAND	WHAVEN
	Score	17	0
	FIRST DOWNS	13	0
	RUSHES-YARDS (NET)	33-140	7-10
	PASSING YDS (NET)	61	16
	Passes Att-Comp-Int	6-4-0	11-4-0
	TOTAL OFFENSE PLAYS-YAR		18-26
	Fumble Returns-Yards	0-0	0-0
	Punt Returns-Yards	1-13	0-0
	Kickoff Returns-Yards	0-0	0-0
	Interception Returns-Yards	0-0	0-0
	Punts (Number-Avg)	0-0.0	6-34.5
	Fumbles-Lost	2-1	0-0
	Penalties-Yards	2-10	4-21
	Possession Time	18:10	05:50
	Third-Down Conversions	5 of 8	0 of 6
	Fourth-Down Conversions	0 of 1	0 of 0
Oakland		Whitehaven	
Rushing	No. Gain Loss Net TD Lg Avg	Rushing	No. Gain Loss Net TD Lg Avg
Myers, Xavier	20 85 4 81 1 19 4.1	Sneed, Cameron	4 7 0 7 0 6 1.8
Jefferson, J.	6 46 4 42 0 25 7.0	Harris, K.	3 6 3 3 0 6 1.0
Wilson, Mookie	3 24 0 24 1 20 8.0		
Linnell, Brevin	1 2 0 2 0 2 2.0		
Passing	C-A-I Yds TD Long Sack	Passing	C-A-I Yds TD Long Sack
Linnell, Brevin	4-6-0 61 0 25 0	Harris, K.	4-11-0 16 0 8 2
Ennien, Drevin			
Receiving	No. Yards TD Long	Receiving	No. Yards TD Long
Washington, W.	2 39 0 25	Mullins, Keveon	3 12 0 8
Jefferson, J.	2 22 0 12	Boddie, Devin	1 4 0 4
Punting	No. Yds Avg Long In20 TB	Punting	No. Yds Avg Long In20 TB
		McDonald, T.	6 207 34.5 54 0 0
Dunt Daturna	No Varda TD Lang	Dunt Daturna	No Varda TD Lana
Punt Returns Washington, W.	No. Yards TD Long 1 13 0 13	Punt Returns	No. Yards TD Long
washington, w.	1 13 0 13		
Kick Returns	No. Yards TD Long	Kick Returns	No. Yards TD Long
Tackles	UA-A Total Sacks TFL	Tackles	UA-A Total Sacks TFL
Moore, Aaron	1-2 2.0 0.0 0.0	McDonald, T.	5-3 6.5 0.0 0.0
Randolph, Tekoy	1-2 2.0 0.0 0.0 1.0 1.0	Eason, Bryson	2-6 5.0 0.0 0.0
Goodrich, K.	1-1 1.5 0.0 0.0	French, M.	4-0 4.0 0.0 0.0
Pannell, Tim	1-0 1.0 0.0 0.0	Boyd, Maceo	3-2 4.0 0.0 0.0

Pannell, Tim	1-0	1.0	0.0	0.0	Boyd, Maceo	3-2	4.0	0.0	0.0
Qtr Time	Scoring P	lay							V-H
1st 06:22	OAKLAND	) - Myers	s, Xavier	3 yd run (	Taylor, Garrett kick), 9	-50 4:22			7 - 0
2nd 05:44	OAKLAND - Taylor, Garrett 29 yd field goal, 9-30 3:37								
01:25	OAKLAND	) - Wilso	n, Mookie	e 1 yd run	(Taylor, Garrett kick),	7-67 2:55			17 - 0

# Play-by-Play Summary (3rd quarter) Oakland vs Whitehaven (Nov 29, 2018 at Cookeville, Tenn.)

Start of 3rd quarter, clock 12:00. 3-13 Oakland 24 Change of possession, WHAVEN ball on WHAVEN35, 1st and 10. WHITEHAVEN drive start at 12:00. Anne, Mamadou kickoff 56 yards to the OAKLAND9, Washington, W. return 25 yards to the
OAKLAND34 (Hall, Antonio). OAKLAND drive start at 12:00. 1-10 Oakland 34 Wilson, Mookie rush for 3 yards to the OAKLAND37 (Eason, Bryson; Walker, Zyon). 2-7 Oakland 37 Myers, Xavier rush for 6 yards to the OAKLAND43 (Gray, Joshua).
3-1 Oakland 43 Linnell, Brevin rush for 3 yards to the OAKLAND46, 1ST DOWN OAKLAND (French, M.; Whitmore, R14 A.).
<ul> <li>1-10 Oakland 46 Jefferson, J. rush for 13 yards to the WHAVEN41, 1ST DOWN OAKLAND (Hall, Antonio).</li> <li>1-10 Whaven 41 Myers, Xavier rush for loss of 2 yards to the WHAVEN43 (French, M.).</li> <li>2-12 Whaven 43 PENALTY OAKLAND false start (Randolph, Tekoy) 5 yards to the WHAVEN48.</li> <li>2-17 Whaven 48 Linnell, Brevin sacked for loss of 6 yards to the OAKLAND46 (Whitmore, A.).</li> <li>3-23 Oakland 46 Linnell, Brevin pass intercepted by Frazier, Jamal at the WHAVEN37, Hunter, Tyler return 9 yards to the WHAVEN46 (Myers, Xavier).</li> </ul>
WHITEHAVEN drive start at 08:27.
<ul> <li>1-10 Whaven 46 Sneed, Cameron rush for 7 yards to the OAKLAND47 (Goodrich, K.).</li> <li>2-3 Oakland 47 Sneed, Cameron rush for 4 yards to the OAKLAND43 (Buczynski, Q.; Moore, Aaron), PENALTY WHAVEN holding 9 yards to the WHAVEN44, NO PLAY.</li> </ul>
<ul> <li>2-12 Whaven 44 Sneed, Cameron rush for 2 yards to the WHAVEN46 (Jefferson, J.).</li> <li>3-10 Whaven 46 Harris, K. pass complete to Boddie, Devin for 2 yards to the WHAVEN48, fumble forced by Randolph, Tekoy, fumble by Boddie, Devin recovered by OAKLAND TEAM at WHAVEN49.</li> <li>3 plays, 3 yards, 1:44</li> </ul>
OAKLAND drive start at 06:43.
<ul> <li>1-10 Whaven 49 Timeout Whitehaven, clock 06:43.</li> <li>1-10 Whaven 49 Wilson, Mookie rush for 14 yards to the WHAVEN35, 1ST DOWN OAKLAND (Eason, R16 Bryson; McDonald, T.).</li> </ul>
1-10 Whaven 35 Jefferson, J. rush for 4 yards to the WHAVEN31 (Gray, Joshua).
2-6 Whaven 31 Wilson, Mookie rush for 2 yards to the WHAVEN29 (Hunter, Tyler).
3-4 Whaven 29 Myers, Xavier rush for 3 yards to the WHAVEN26 (French, M.; Gray, Joshua). 4-1 Whaven 26 Timeout Oakland, clock 03:52.
4-1 Whaven 26 Jefferson, J. rush for 6 yards to the WHAVEN20, 1ST DOWN OAKLAND (McDonald, T.).
1-10 Whaven 20 Jefferson, J. rush for loss of 1 yard to the WHAVEN21 (French, M.; Gray, Joshua).
2-11 Whaven 21 Wilson, Mookie rush for 7 yards to the WHAVEN14 (Gray, Joshua).
3-4 Whaven 14 Myers, Xavier rush for no gain to the WHAVEN14 (Eason, Bryson; Whitmore, A.).
4-4 Whaven 14 Taylor, Garrett field goal attempt from 31 GOOD, clock 01:39. Oakland 20, Whitehaven 0
9 plays, 35 yards, 5:04
Taylor, Garrett kickoff 60 yards to the WHAVENO, touchback.
WHITEHAVEN drive start at 01:39.
1-10 Whaven 20 Sneed, Cameron rush for 3 yards to the WHAVEN23 (Jefferson, J.; Willard, Jalyn).
2-7 Whaven 23 Harris, K. pass complete to Boddie, Devin for no gain to the WHAVEN23 (Anderson,
J.;Pannell, Tim). 3-7 Whaven 23 Harris, K. pass complete to Boddie, Devin for 9 yards to the WHAVEN32, 1ST DOWN WHAVEN P1 (Willis, Eddie).
1-10 Whaven 32 PENALTY WHAVEN false start (James, Jeremiah) 5 yards to the WHAVEN27.
1-15 Whaven 27 Harris, K. pass incomplete to Sneed, Cameron (Randolph, Tekoy).
<ul> <li>2-15 Whaven 27 Harris, K. pass incomplete to Exom, Joshua.</li> <li>3-15 Whaven 27 Harris, K. pass incomplete to Exom, Joshua, QB hurry by Goodrich, K., QB hurry by Moore, Aaron.</li> </ul>
4-15 Whaven 27 McDonald, T. punt 31 yards to the OAKLAND42, downed. <i>6 plays, 7 yards, 1:37</i>
OAKLAND drive start at 00:02.
1-10 Oakland 42 Myers, Xavier rush for 1 yard to the OAKLAND43 (Gray, Joshua).
END OF 3rd QUARTER: Oakland 20, Whitehaven 0

		Time		1st D	owns	5	Conver	sions			
Quarter Summary	Score	Poss	R	Ρ	Х	Т	3rd	4th	Rushing	Passing	Penalties
Oakland	3	08:39	4	0	0	4	1-4	1-1	15-53	0-1-1-0	1-5
Whitehaven	0	03:21	0	1	0	1	1-3	0-0	3-12	3-6-0-12	2-14

# Quickie Statistics (3rd quarter) Oakland vs Whitehaven (Nov 29, 2018 at Cookeville, Tenn.)

		OAKLAND	WHAVEN
	Score	20	0
	FIRST DOWNS	17	1
	RUSHES-YARDS (NET)	48-193	10-22
	PASSING YDS (NET)	61	28
	Passes Att-Comp-Int	7-4-1	17-7-0
	TOTAL OFFENSE PLAYS-YAR	DS 55-254	27-50
	Fumble Returns-Yards	0-0	0-0
	Punt Returns-Yards	1-13	0-0
	Kickoff Returns-Yards	1-25	0-0
	Interception Returns-Yards	0-0	1-9
	Punts (Number-Avg)	0-0.0	7-34.0
	Fumbles-Lost	2-1	1-1
	Penalties-Yards	3-15	6-35
	Possession Time	26:49	09:11
	Third-Down Conversions	6 of 12	1 of 9
	Fourth-Down Conversions	1 of 2	0 of 0
Oakland		Whitehaven	
	No Collega Not TD La Ave		No. Coline Loope Neth TD Los Aven
<u>Rushing</u> Myers, Xavier	No. Gain Loss Net TD Lg Avg 25 95 6 89 1 19 3.6	<u>Rushing</u> Sneed, Cameron	No. Gain Loss Net TD Lg Avg 7 19 0 19 0 7 2.7
Jefferson, J.	25 95 6 89 1 19 3.6 10 69 5 64 0 25 6.4	Harris, K.	7 19 0 19 0 7 2.7 3 6 3 3 0 6 1.0
Wilson, Mookie	7 50 0 50 1 20 7.1		3 0 3 3 0 0 1.0
Linnell, Brevin	3 5 6 -1 0 3 -0.3		
Passing	C-A-I Yds TD Long Sack	Passing	C-A-I Yds TD Long Sack
Linnell, Brevin	C-A-I         Yds         TD         Long         Sack           4-7-1         61         0         25         1	Harris, K.	7-17-0 28 0 9 2
Receiving	No. Yards TD Long	Receiving	No. Yards TD Long
Washington, W.	2 39 0 25	Boddie, Devin	4 16 0 9
Jefferson, J.	2 22 0 12	Mullins, Keveon	3 12 0 8
Punting	<u>No. Yds Avg Long In20 TB</u>	Punting MaDamald	No. Yds Avg Long In20 TB 7 238 34.0 54 0 0
		McDonald, T.	7 238 34.0 54 0 0
Dunt Doturne	No Varda TD Lang	Dupt Doturpo	No. Yards TD Long
Punt Returns Washington, W.	No. Yards TD Long	Punt Returns	No. Yards TD Long
washington, w.	1 13 0 13		
Kick Returns	No. Yards TD Long	Kick Returns	No. Yards TD Long
Washington, W.	1 25 0 25	Rick Returns	No. Taras TD Long
Washington, W.			
Tackles	UA-A Total Sacks TFL	Tackles	UA-A Total Sacks TFL
Randolph, Tekoy	2-2 3.0 1.0 1.0	Gray, Joshua	6-5 8.5 0.0 0.5
Goodrich, K.	2-1 2.5 0.0 0.0	McDonald, T.	6-4 8.0 0.0 0.0
Jefferson, J.	1-2 2.0 0.0 0.0	French, M.	5-3 6.5 0.0 1.5
Moore, Aaron	1-2 2.0 0.0 0.0	Eason, Bryson	2-9 6.5 0.0 0.0

Qtr	Time	Scoring Play	V-H
1st	06:22	OAKLAND - Myers, Xavier 3 yd run (Taylor, Garrett kick), 9-50 4:22	7 - 0
2nd	05:44	OAKLAND - Taylor, Garrett 29 yd field goal, 9-30 3:37	10 - 0
	01:25	OAKLAND - Wilson, Mookie 1 yd run (Taylor, Garrett kick), 7-67 2:55	17 - 0
3rd	01:39	OAKLAND - Taylor, Garrett 31 yd field goal, 9-35 5:04	20 - 0

# Play-by-Play Summary (4th quarter) Oakland vs Whitehaven (Nov 29, 2018 at Cookeville, Tenn.)

2-9		Start of 4th quarter, clock 12:00.	
2-9 3-2		Washington, W. rush for 7 yards to the 50 yardline (Gray, Joshua). Myers, Xavier rush for 7 yards to the WHAVEN43, 1ST DOWN OAKLAND (French, M.; Gray,	R18
J-Z	Oakiana 50	Joshua).	IX I U
1-10	Whaven 43	Linnell, Brevin pass complete to Washington, W. for 9 yards to the WHAVEN34 (Boddie,	
		Devin).	
2-1	Whaven 34	Linnel, Brevin pass complete to Myers, Xavier for 9 yards to the WHAVEN25, 1ST DOWN	P19
		OAKLAND (French, M.; Gray, Joshua).	
1-10	Whaven 25	Linnell, Brevin pass complete to Jefferson, J. for 2 yards to the WHAVEN23 (McDonald, T.).	
	Whaven 23		X20
		Myers, Xavier rush for 2 yards to the WHAVEN9 (French, M.).	
2-8	Whaven 09	Linnell, Brevin pass incomplete to Randolph, Tekoy, PENALTY WHAVEN pass interference 5	
2.2		yards to the WHAVEN4, NO PLAY.	D01
2-3		Wilson, Mookie rush for 3 yards to the WHAVEN1, 1ST DOWN OAKLAND (Eason, Bryson).	R21
1-G	Whaven 01	Linnell, Brevin rush for no gain to the WHAVEN1, fumble by Linnell, Brevin recovered by OAKLAND Cantrell, C. at WHAVENO, TOUCHDOWN, clock 07:53.	
1-G	Whaven 03	Taylor, Garrett kick attempt good.	
1-0	Whaven 05	Oakland 27, Whitehaven 0	
		9 plays, 58 yards, 4:09	
		Taylor, Garrett kickoff 60 yards to the WHAVENO, touchback.	
WHITE	HAVEN drive	e start at 07:53.	
1	1-10 Whaven	20 Harris, K. pass intercepted by Buczynski, Q. at the WHAVEN32, Buczynski, Q. return 10	
		yards to the WHAVEN22 (Sneed, Cameron).	
		1 play, 0 yards, 0:10	
	ND drive sta		
1-10	Whaven 22	Wilson, Mookie pass incomplete.	
		Linnell, Brevin pass incomplete to Washington, W	
		Linnell, Brevin pass incomplete to Washington, W	
4-10	whaven 22	Taylor, Garrett field goal attempt from 39 GOOD, clock 07:21.	
		Oakland 30, Whitehaven 0 4 plays, 0 yards, 0:22	
		Taylor, Garrett kickoff 60 yards to the WHAVENO, touchback.	
WHITE	HAVEN drive	e start at 07:21.	
		20 Sneed, Cameron rush for 3 yards to the WHAVEN23 (Randolph, Tekoy; Pannell, Tim).	
		1 23 Harris, K. pass incomplete to Boddie, Devin.	
		23 Harris, K. pass incomplete to Exom, Joshua.	
		23 Harris, K. pass incomplete to Exom, Joshua (Jefferson, J.).	
		4 plays, 3 yards, 0:43	
	ND drive sta		
		Myers, Xavier rush for 8 yards to the WHAVEN15 (Eason, Bryson).	
		Myers, Xavier rush for 1 yard to the WHAVEN14 (Hall, Antonio; Malone, Jalil).	
3-1	Whaven 14	Washington, W. rush for 1 yard to the WHAVEN13, out-of-bounds (Gray, Joshua), PENALTY	
2 10		OAKLAND holding 10 yards to the WHAVEN23.	
	Whaven 23		
3-10	whaven 23	Linnell, Brevin pass complete to Jefferson, J. for 7 yards to the WHAVEN16 (Thornton, M.), QB hurry by Bradley, Jarred.	
4-3	Whaven 16		X22
	Whaven 11		ΛZZ
2-1		Timeout Oakland, clock 03:45.	
2-1		Jefferson, J. rush for 2 yards to the WHAVENO, 1ST DOWN OAKLAND, TOUCHDOWN, clock 03:42.	R23
1-G		Taylor, Garrett kick attempt good.	
		Oakland 37, Whitehaven 0	
		6 plays, 23 yards, 2:56	
		Taylor, Garrett kickoff 60 yards to the WHAVENO, touchback.	
		e start at 03:42.	
		20 Taylor, Marcus rush for 3 yards to the WHAVEN23 (Ellis, Ethan).	
		123 Harris, K. pass incomplete to Boddie, Devin.	
3	3-7 Whaven	Taylor, Marcus rush for 16 yards to the WHAVEN39, 1ST DOWN WHAVEN (Anderson, D.D.; Moore,	R2
-	1 10 Mbayan	Aaron). 20. Harris K. pass incomplete to Frazier, Mass (Washington, W.)	
		<ul> <li>Harris, K. pass incomplete to Frazier, Mose (Washington, W.).</li> <li>Taylor, Marcus rush for 5 yards to the WHAVEN44, fumble forced by Jefferson, J., fumble</li> </ul>	R3
2		by Taylor, Marcus recovered by WHAVEN James, Jeremiah at WHAVEN49, 1ST DOWN WHAVEN.	113
1	1-10 Whaven		
		End of game, clock 00:00.	
		6 plays, 28 yards, 3:42	
		FINAL SCORE: Oakland 37, Whitehaven 0	
-			

# Play-by-Play Summary (4th quarter) Oakland vs Whitehaven (Nov 29, 2018 at Cookeville, Tenn.)

		Time		1st D	owns	5	Convers	sions			
Quarter Summary	Score	Poss	R	Ρ	Х	Т	3rd	4th	Rushing	Passing	Penalties
Oakland Whitehaven	• •		3	1	2	6		0-0	9-32 5-21	5-8-0-36	1-10 3-22
Whitehaven	0	04:35	2	0	0	2	1-2	0-1	5-31	0-6-1-0	3-2

# Quickie Statistics (4th quarter) Oakland vs Whitehaven (Nov 29, 2018 at Cookeville, Tenn.)

	OAKLAND	WHAVEN
Score	37	0
FIRST DOWNS	23	3
RUSHES-YARDS (NET)	57-225	15-53
PASSING YDS (NET)	97	28
Passes Att-Comp-Int	15-9-1	23-7-1
TOTAL OFFENSE PLAYS-YARDS	72-322	38-81
Fumble Returns-Yards	0-0	0-0
Punt Returns-Yards	1-13	0-0
Kickoff Returns-Yards	1-25	0-0
Interception Returns-Yards	1-10	1-9
Punts (Number-Avg)	0-0.0	7-34.0
Fumbles-Lost	3-1	2-1
Penalties-Yards	4-25	9-57
Possession Time	34:14	13:46
Third-Down Conversions	7 of 15	2 of 11
Fourth-Down Conversions	1 of 2	0 of 1

#### Oakland

Oakland Rushing Myers, Xavier Jefferson, J. Wilson, Mookie Washington, W.	No. Gain Loss         Net         TD         Lg         Avg           29         113         6         107         1         19         3.7           11         71         5         66         1         25         6.0           8         53         0         53         1         20         6.6           2         8         0         8         0         7         4.0	Whitehaven Rushing Taylor, Marcus Sneed, Cameron Harris, K. Martin, Jared	No. Gain Loss         Net         TD           3         29         0         29         0           8         22         0         22         0           3         6         3         3         0           1         0         1         -1         0	16 9.7 7 2.8 6 1.0 0 -1.0
<u>Passing</u> Linnell, Brevin Wilson, Mookie	C-A-I         Yds         TD         Long         Sack           9-14-1         97         0         25         1           0-1-0         0         0         0         0	<u>Passing</u> Harris, K.	<u>C-A-I Yds TD Lo</u> 7-23-1 28 0	9 2
Receiving Jefferson, J. Washington, W. Myers, Xavier	No. Yards TD Long 5 40 0 12 3 48 0 25 1 9 0 9	<u>Receiving</u> Boddie, Devin Mullins, Keveon		<u>-1</u> 
Punting	<u>No. Yds Avg Long In20 TB</u>	<u>Punting</u> McDonald, T.	No.         Yds         Avg         Long           7         238         34.0         54	<u>In20 TB</u> 0 0
Punt Returns Washington, W.	<u>No. Yards TD Long</u> 1 13 0 13	Punt Returns	No. Yards TD Long	1
Kick Returns Washington, W.	No. Yards TD Long 1 25 0 25	Kick Returns	No. Yards TD Long	1
Tackles Randolph, Tekoy Jefferson, J. Moore, Aaron Goodrich, K.	UA-ATotalSacksTFL2-33.51.01.02-23.00.00.01-43.00.00.52-12.50.00.0	<u>Tackles</u> Gray, Joshua Eason, Bryson McDonald, T. French, M.	UA-ATotalSacks8-711.50.05-99.50.07-49.00.06-58.50.0	TFL 0.5 0.0 0.0 1.5
Qtr         Time           1st         06:22           2nd         05:44           01:25	Scoring Play OAKLAND - Myers, Xavier 3 yd run (Tay OAKLAND - Taylor, Garrett 29 yd field g OAKLAND - Wilson, Mookie 1 yd run (Ta	joal, 9-30 3:37 aylor, Garrett kick), 7		V-H 7 - 0 10 - 0 17 - 0
3rd         01:39           4th         07:53           07:21         03:42	OAKLAND - Taylor, Garrett 31 yd field g OAKLAND - Cantrell, C. 0 yd fumble rec OAKLAND - Taylor, Garrett 39 yd field g OAKLAND - Jefferson, J. 2 yd run (Taylo	overy (Taylor, Garrei Joal, 4-0 0:22	·	20 - 0 27 - 0 30 - 0 37 - 0

# Quickie Statistics (Final) Oakland vs Whitehaven (Nov 29, 2018 at Cookeville, Tenn.)

		OAKLAND	<u>WHAVEN</u>	
	Score	37	0	
	FIRST DOWNS	23	3	
	RUSHES-YARDS (NET)	57-225	15-53	
	PASSING YDS (NET)	97	28	
	Passes Att-Comp-Int	15-9-1	23-7-1	
	TOTAL OFFENSE PLAYS-YAR		38-81	
	Fumble Returns-Yards	0-0	0-0	
	Punt Returns-Yards	1-13	0-0	
	Kickoff Returns-Yards	1-25	0-0	
	Interception Returns-Yards	1-10	1-9	
	Punts (Number-Avg)	0-0.0	7-34.0	
	Fumbles-Lost	3-1	2-1	
	Penalties-Yards	4-25	9-57	
	Possession Time	34:14	13:46	
	Third-Down Conversions	7 of 15	2 of 11	
	Fourth-Down Conversions	1 of 2	0 of 1	
	Red-Zone Scores-Chances	6-7	0-0	
Oakland		Whitehaven		
Rushing	No. Gain Loss Net TD Lg Avg	Rushing	No. Gain Loss Net TD	Lg Avg
Myers, Xavier	29 113 6 107 1 19 3.7	Taylor, Marcus		16 9.7
Jefferson, J.	11 71 5 66 1 25 6.0	Sneed, Cameron	8 22 0 22 0	7 2.8
Wilson, Mookie	8 53 0 53 1 20 6.6	Harris, K.	3 6 3 3 0	6 1.0
Washington, W.	2 8 0 8 0 7 4.0	Martin, Jared	1 0 1 -1 0	0 -1.0
Passing	C-A-I Yds TD Long Sack	Passing	<u>C-A-I Yds TD Lon</u> 7-23-1 28 0	<u>g Sack</u>
Linnell, Brevin	9-14-1 97 0 25 1	Harris, K.	7-23-1 28 0	9 2
Wilson, Mookie	0-1-0 0 0 0 0			
Receiving	No. Yards TD Long	Receiving	No. Yards TD Long	
Jefferson, J.	5 40 0 12	Boddie, Devin	4 16 0 9	
Washington, W.	3 48 0 25	Mullins, Keveon	3 12 0 8	
Myers, Xavier	1 9 0 9		0 12 0 0	
<b>j</b> = = = ; = = = = = = =				
Punting	<u>No. Yds Avg Long In20 TB</u>	Punting	No. Yds Avg Long Ir	<u>n20 TB</u>
		McDonald, T.	7 238 34.0 54	0 0
Punt Returns	No. Yards TD Long	Punt Returns	No. Yards TD Long	
Washington, W.	1 13 0 13			
Kick Poturps	No. Yards TD Long	Kick Poturns	No Vards TD Long	
Kick Returns Washington, W.	No. Yards TD Long 1 25 0 25	Kick Returns	No. Yards TD Long	
washington, w.	1 25 0 25			
Tackles	UA-A Total Sacks TFL	Tackles	UA-A Total Sacks	TFL
Randolph, Tekoy	2-3 3.5 1.0 1.0	Gray, Joshua	8-7 11.5 0.0	0.5
Jefferson, J.	2-2 3.0 0.0 0.0	Eason, Bryson	5-9 9.5 0.0	0.0
Moore, Aaron	1-4 3.0 0.0 0.5	McDonald, T.	7-4 9.0 0.0	0.0
Goodrich, K.	2-1 2.5 0.0 0.0	French, M.	6-5 8.5 0.0	1.5
<b>-</b> · · · · ·				
<u>Qtr Time</u>	Scoring Play		50.4.22	<u>V-H</u>
1st 06:22	OAKLAND - Myers, Xavier 3 yd run (Tay	/IOF, Garrett KICK), 9	-50 4:22	7 - 0
2nd 05:44	OAKLAND - Taylor, Garrett 29 yd field g			10 - 0
01:25	OAKLAND - Wilson, Mookie 1 yd run (Ta			17 - 0
3rd 01:39	OAKLAND - Taylor, Garrett 31 yd field g	Juai, 9-35 5:04		20 - 0

3rd OAKLAND - Cantrell, C. 0 yd fumble recovery (Taylor, Garrett kick), 9-58 4:09 27 - 0 07:53 4th OAKLAND - Taylor, Garrett 39 yd field goal, 4-0 0:22 30 - 0 07:21 03:42 OAKLAND - Jefferson, J. 2 yd run (Taylor, Garrett kick), 6-23 2:56 37 - 0

# 2017 Class 6A State Football Playoffs

November 3 - December 1, 2017





#### Notes:

All times are local time. In the first and second rounds the higher seeded team shall be the host school. In the third round and semifinals in odd-numbered years the top team in each bracket shall be the host team. If two teams from the same region meet in the third round, the team seeded higher in the region standings shall host.

# 2016 Class 6A State Football Playoffs

November 4 - December 3, 2016





#### Notes:

All times are local time. In all play-off games the higher seed shall host in the first, second, and third round of the playoffs. In the semifinals in even-numbered years the bottom team in each bracket shall be the host team. If two teams from the same region meet in the semifinal round, the team seeded higher in the region standings shall host.

# OAKLAND VS. WHITEHAVEN CLASS 6A PLAYOFFS



12/3/2016 Tucker Stadium - Cookeville, Tenn.

# **FINAL STATS**

12

# Whitehaven (15-0)

# **Oakland** (14-1)

Oakland (14-1) vs. Whitehaven (15-0) Date: 12/3/2016 • Site: Cookeville, Tenn. • Stadium: Tucker Stadium Attendance: 0 • Start Time: 7:07 • Duration: 2:38

#### Scoring Summary(Final) Oakland vs. Whitehaven (12/3/2016 at Cookeville, Tenn.)

Oakland (14-1) vs. Whitehaven (15-0) Date: 12/3/2016 • Site: Cookeville, Tenn. • Stadium: Tucker Stadium Attendance: 0

Score by Quarters	1	2	3	4	Total
Oakland	9	0	0	0	9
Whitehaven	0	0	0	12	12

Qtr	Time	Scoring Play	V-H
1st	07:06	OAK - La. Patterson 1 yd TD RUSH (KICK by Sears), 7-32 2:50	7-0
1st	05:40	OAK - TEAM 1 yd SAF	9-0
4th	06:56	WHITE - Watkins 5 yd TD RUSH 14-64 2:35	9-6
4th	02:01	WHITE - Mosby 3 yd TD RUSH 5-80 1:56	9-12

Kickoff time: 7:07 • End of Game: 9:45 • Total elapsed time: 2:38 Officials: Referee: Rick Pearson; Umpire: Darryl Keckler; Linesman: C. Humphreys; Line judge: Dan Taylor; Back judge: Larry Whaley; Field judge: Shawn Johnson; Side judge: T. McClain; Scorer: ; Temperature: 40 • Wind: 3 NE • Weather: Cold, Cloudy

# Team Statistics(Final) Oakland vs. Whitehaven (12/3/2016 at Cookeville, Tenn.)

	ΟΑΚ	WHITE
FIRST DOWNS	14	11
Rushing	8	6
Passing	4	5
Penalty	2	0
NET YARDS RUSHING	131	251
Rushing Attempts	38	39
Average Per Rush	3.4	6.4
Rushing Touchdowns	1	2
Yards Gained Rushing	143	260
Yards Lost Rushing	12	9
NET YARDS PASSING	58	48
Completions-Attempts-Int	8-15-1	6-15-0
Average Per Attempt	3.9	3.2
Average Per Completion	7.3	8
Passing Touchdowns	0	0
TOTAL OFFENSIVE YARDS	189	299
Total offensive plays	53	54
Average Gain Per Play	3.6	5.5
Fumbles: Number-Lost	1-1	1-1
Penalties: Number-Yards	9-73	13-73
PUNTS-YARDS	6-224	5-149
Average Yards Per Punt	37.3	29.8
Net Yards Per Punt	36.5	29.8
Inside 20	2	1
50+ Yards	0	0
Touchbacks	0	0
Fair catch	0	1
KICKOFFS-YARDS	2-115	4-132
Average Yards Per Kickoff	57.5	33
Net Yards Per Kickoff	43	30
Touchbacks	0	0
Punt returns: Number-Yards-TD	0-0-0	3-5-0
Average Per Return	0	1.7
Kickoff returns: Number-Yards-TD	4-29-0	2-12-0
Average Per Return	7.3	6
Interceptions: Number-Yards-TD	0-0-0	1-39-0
Fumble Returns: Number-Yards	1-0	1-0
Miscellaneous Yards	0	0
Possession Time	25:48	22:12
1st Quarter	04:31	07:29
2nd Quarter	06:47	05:13
3rd Quarter	07:41	04:19
4th Quarter	06:49	05:11
Third-Down Conversions	3 of 11	4 of 13
Fourth-Down Conversions	0 of 1	2 of 2
Red Zone Scores-Chances	1 of 1	2 of 2
Touchdowns	1	2
Field Goals	0 of 0	0 of 0
Sacks By: Number-Yards	0-0	1-4
PAT Kicks	1-1	0-1
Field Goals Points off turnovers	of	of
	0	0

# Individual Statistics(Final) Oakland vs. Whitehaven (12/3/2016 at Cookeville, Tenn.)

## Oakland

Rushing	No	b. G	ain	Lo	ss I	let	TD	Lg	Av	/g
La. Patterson	2	3	94		6	88	1	12	3	.8
Snelling		3	17		0	17	0	11	5	.7
Roper		6	18		3	15	0	8	2	.5
Matthews		5	14		1	13	0	8	2	.6
TEAM		1	0		2	-2	0	0	-	-2
Totals	3	38	143		12 3	131	1	12	3	.4
Passing	C-A	A-1		Yds	TD	L	.ong		Sac	:k
Matthews	8-15	5-1		58	0		14			1
Totals	8-15	5-1		58	0		14			1
Receiving		No.		Yard	5 T	D	Lo	ng	Τg	gt
Stevens		4		1	7	0		14		6
Reed		1		12	2	0		12		1
Rooks		1		1	1	0		11		2
Gamble		1		9	9	0		9		3
Onwumere		1		9	9	0		9		1
Totals		8		5	8	0		14	1	13
Punting	No.	Yd	S	Avg	I	ong	J	In20	) Т	В
Taylor	6	22	4	37.3		4	5	2	2	0
Totals	6	22	4	37.3		4	5	2	2	0
		Punt		Ki	ckof	F	In	terc	ept	
Returns	No	Yds	Lg		Yds		No	Yc		_g
La. Patterson	0	0	0	1	11	11	0		0	0
Stevens	0	0	0	1	18	18	0		0	0
B. Turner	0	0	0	1	0	0	0		0	0
Cauthen	0	0	0	1	0	0	0		0	0
Totals	0	0	0	4	29	18	0		0	0
Field goals		Qtr	Ti	me	Dis	st	Re	sult		
Kickoffs	No.	Yard	ls		A	vg	т	в	ОВ	
Sears	2	115 y	/arc	ls	5	7.5	0		0	
All-purpose		Rur	า	Rcv	KR	PR	IR		Tot	al
La. Patterson		88	3	0	11	C	0		ç	99
Stevens		(	)	17	18	0	0		-	35
Snelling		17	7	0	0	0	0		1	17
Roper		1	5	0	0	C	0		-	15

FUMBLES: Oakland- Matthews 1-1 . Whitehaven- Mosby 1-1 .

## Whitehaven

Rushing	N	о.	Gain	Lo	oss	Net	TD	Lg	Avg
Watkins	2	23	135	5	2	133	1	41	5.8
Mosby		8	113	3	0	113	1	60	14.1
Cason		3	7	,	0	7	0	4	2.3
Witherspoon		3	5	5	0	5	0	3	1.7
TEAM		1	0	)	2	-2	0	0	-2
A. Harris		1	0	)	5	-5	0	0	-5
Totals	3	39	260	)	9	251	2	60	6.4
Passing	C-A	-1	١	ŕds	TD	I	ong		Sack
Mosby	6-15	<b>-</b> 0		48	0		21		0
Totals	6-15	i-0		48	0		21		0
Receiving		No.		Yarc	ls	TD	Lo	ng	Tgt
M. Johnson		3			L4	0		10	5
Richardson		2		3	32	0		21	5
Garrett		1			2	0		2	2
Totals		6		4	18	0		21	15
Punting	No.	v	ds	Ave		Lon		In20	тв
Miller	4		.07	26.	-	4		1	0
Gee	4	-	42	26. 42.	-	4	_	1	0
Gee	T T		42	42.	0		2	0	
Totolo	5	1	40	20	0	1	2	1	
Totals	5	1	49	29.	8	4	2	1	0
	P	unt		Ki	ckol	ff	Int	terce	0
Totals <b>Returns</b>	P	_	49 Lg			ff	_	_	0
	P	unt		Ki	ckof Yds	ff	Int	terce Yd:	0
Returns	P	unt Yds	Lg	Ki No	ckof Yds	ff 5 Lg	In No	terce Yd:	0 ept s Lg
<b>Returns</b> M. Johnson	<b>P</b> <b>No</b>	unt Yds 10	<b>Lg</b>	Ki No 2	ckof Yds (	ff <b>Lg</b> 0 0 0 0 0 0	Int No 0 1	terce Yd:	0 <b>s Lg</b> 0 0 0 0
<b>Returns</b> M. Johnson Richardson	<b>P</b> <b>No</b> 1 1 1 0	unt Yds 10 -5	Lg 10 0 0	<b>Ki</b> <b>No</b> 2 0 0 0	ckof Yds (	<b>ff</b> <b>Lg</b> 0 0 0 0 0 0 2 9	Int No 0	terce Yds ( 39	0 <b>s Lg</b> 0 0 0 0
<b>Returns</b> M. Johnson Richardson R. Williams	Po No 1 1 1	unt Yds 10 -5 0	<b>Lg</b> 10 0	<b>Ki</b> <b>No</b> 2 0 0	ckof Yds ( (	<b>ff</b> <b>Lg</b> 0 0 0 0 0 0 2 9	Int No 0 1	terce Yds ( 39	0 <b>pt</b> <b>5 Lg</b> 0 0 0 0 9 39 0 0
<b>Returns</b> M. Johnson Richardson R. Williams Miller	<b>P</b> <b>No</b> 1 1 1 0	unt Yds 10 -5 0 0	Lg 10 0 0 10	<b>Ki</b> <b>No</b> 2 0 0 0	<b>ckof</b> Yds ( ( ( 12 12	<b>ff</b> <b>Lg</b> 0 0 0 0 0 0 2 9	Int No 0 1 0 1	terce Yd: ( 39	0 <b>pt</b> <b>s Lg</b> 0 0 0 0 9 39 0 0
Returns M. Johnson Richardson R. Williams Miller Totals	<b>P</b> <b>No</b> 1 1 1 0	unt Yds 10 -5 0 0 5	Lg 10 0 0 10 r Ti	Ki No 2 0 0 0 2	<b>ckof</b> Yds ( ( ( 12 12	ff       s     Lg       0     0       0     0       0     0       0     0       2     9	Int No 0 1 0 1	terce Yd: ( ( 39 ( 39 ( 39 ( 39) ( 3)) ( 3)) ( 3)) ( ( ( )))) ( ())) ())) ())) ())) ())) ())) ())) ()))) ())) ()))	0 <b>pt</b> <b>s Lg</b> 0 0 0 0 9 39 0 0
Returns M. Johnson Richardson R. Williams Miller Totals Field goals	P No 1 1 1 1 3	unt Yds 10 -5 0 0 5 Qt Yar	Lg 10 0 0 10 r Ti	Ki No 2 0 0 0 2 2 me	<b>ckof</b> Yds ( ( ( 12 12	if <b>Lg</b> <b>0</b> 0 0 0 0 0 2 9 2 9 0 0 0 0 0 0 0 0 0 0 0 0 0	Int No 0 1 0 1 Re	terce Yd: ( ( 39 ( 39 ( 39 ( 39) ( 3)) ( 3)) ( 3)) ( ( ( )))) ( ())) ())) ())) ())) ())) ())) ())) ()))) ())) ()))	0 <b>s Lg</b> 0 0 0 0 9 39 0 0 9 39 0 0 9 39 0 0 0 0 9 39
Returns M. Johnson Richardson R. Williams Miller Totals Field goals Kickoffs	Pr No 1 1 1 0 3 8 No.	unt Yds 10 -5 0 0 5 Qt Yar	Lg 10 0 0 10 rr Ti rds	Ki No 2 0 0 0 2 2 me	<b>ckof</b> Yds ( ( ( 12 12	ff <b>Lg</b> 0 0 0 0 0 0 2 9 2 9 0 1 5 <b>Avg</b> 33	Int No 0 1 0 1 Re T 0	terce Yds ( ( 39 ( 39 ( 39 ( 39 ( 39 ( 39 ( 39) ( 3)) ( ( 3)) ( ( ( )))) ( ())) ()))	0 <b>s Lg</b> 0 0 0 0 9 39 0 0 9 39 0 0 9 39 0 0 0 0 9 39
Returns M. Johnson Richardson R. Williams Miller Totals Field goals Kickoffs Brewer	Pr No 1 1 1 0 3 8 No.	unt Yds 10 -5 0 0 5 Qt Yar 132 Rt	Lg 10 0 0 10 rr Ti rds	Ki No 2 0 0 2 2 me	ckof Yds ( ( 12 12	ff       5     Lg       0     0       0     0       0     0       2     9       0     9       2     9       0     0       0     0       2     9       0     0       0     0       2     9       0     0       0     0       2     9       0     0       0     0       10     0       2     9       0     0       10     0       2     9       0     0       10     0       2     9       0     0       10     0       2     9       0     0       0     0       2     9       0     0       0     0       10     0       10     0       10     0       10     0       10     0       10     0       10     0       10     0       10     0       10     0       10<	Int No 0 1 0 1 0 1 <b>Re</b> 0 <b>I</b> R	terce Yds ( ( 3? ( 3? sult B C 0	0 <b>pt</b> <b>s Lg</b> 0 0 0 0 9 39 0 0 9 39 0 0 9 39 0 0 9 39 0 0 9 39
Returns M. Johnson Richardson R. Williams Miller Totals Field goals Kickoffs Brewer All-purpose	Pr No 1 1 1 0 3 8 No.	unt Yds 10 -5 0 0 5 Qt 132 Ru 132	Lg 10 0 10 10 rds yarc un	Ki No 2 0 0 2 me	ckof Yds ( ( ( 12 12 C	ff       5     Lg       0     0       0     0       0     0       2     9       Dist       Avg       33       Arg       0     0	Int No 0 1 0 1 0 1 <b>Re</b> 0 <b>IR</b> 0	terce Yds ( ( 39 ( 39 sult B 0 1	0 pt s Lg 0 0 0 0 9 39 0 0 0 0 9 39 0 0 0 0 0 0 0 0 0 0 0 0 0 0 0
ReturnsM. JohnsonRichardsonR. WilliamsMillerTotalsField goalsKickoffsBrewerAll-purposeWatkins	Pr No 1 1 1 0 3 8 No.	unt Yds 10 -5 0 0 5 Qt 132 Ru 132	Lg 10 0 10 10 10 rds rds yarc un 33	Ki No 2 0 0 2 me ds Rcv 0	CK01 Yds (( () () () () () () () () () () () ()	ff       5     Lg       0     0       0     0       0     0       2     9       Dist       Avg       33       A PR       0     0       0     0	Int No 0 0 1 0 1 1 0 1 <b>Re</b> <b>T</b> 0 0 <b>I</b> <b>R</b>	terce Yds ( ( 39 ( 39 sult B 0 1	0           opt           s         Lg           0         0           0         0           9         39           0         0           9         39           0         0           9         39           0         0           9         39           0         0           0         0           9         39           0         0           0         0           0         0           0         39           0         0           0         0           0         0           0         0           0         0           0         0           0         0           0         0           0         0           0         0           0         0           0         0           0         0           0         0           0         0           0         0

				( (12/3	efensive St Dakland vs. 3/2016 at Co	Whitehav ookeville,	ven Ten	-				
	Oakland	Solo		Total	Sacks-Yds	TFL-Yds	FF	FR-Yds	Int-Yds	BrUp	Blks	QBH
	Cauthen	6		12	-	-	-	1-0	-	-	-	-
	B. Turner	5		9	-	-	-	-	-	-	-	-
	Cantrell	4	-	7	-	1.0-2	-	-	-	-	-	2
99	Onwumere	5		6	-	-	1	-	-	1	-	-
3	Moton	4	1	5	-	-	-	-	-	1	-	-
	Oliver	1	4	5	-	-	-	-	-	-	-	-
4	La. Patterson	3	1	4	-	-	-	-	-	-	-	-
	Stevens	3	0	3	-	2.0-6	-	-	-	-	-	-
63	Li. Patterson	2	0	2	-	-	-	-	-	-	-	-
11	Gamble	1	0	1	-	-	-	-	-	1	-	-
14	Reed				-	-	-	-	-	1	-	-
ТМ	TEAM				-	-	-	-	-	-	-	-
	Totals	34	20	54	0-0	3.0-8	1	1-0	0-0	4	0	2
#	Whitehaven	Solo	Ast	Total	Sacks-Yds	TFL-Yds	FF	FR-Yds	Int-Yds	BrUp	Blks	QBH
6	Tillman	4	2	6	-	-	-	-	-	-	-	-
20	Eason	5	1	6	-	2.0-6	-	-	-	-	-	1
1	Smith	2	3	5	-	-	-	1-0	-	-	-	-
4	Wilson	3	2	5	1.0-4	1.0-4	1	-	-	-	-	-
19	R. Williams	4	1	5	-	-	-	-	1-39	-	-	-
	Thacker	3	2	5	-	1.0-3	-	-	-	-	-	-
22	Miller	3	1	4	-	-	-	-	-	-	-	-
23	Gray	3	0	3	-	1.0-8	-	-	-	-	-	-
72	Whitfield	3	0	3	-	-	-	-	-	-	-	-
5	Jab. Malone	2	0	2	-	-	-	-	-	-	-	-
42	Calhoun	1	1	2	-	-	-	-	-	-	-	1
9	Garrett	1	0	1	-	-	-	-	-	-	-	-
10	A. Johnson	1	0	1	-	-	-	-	-	-	-	-
50	Walton	0	1	1	-	-	-	-	-	-	-	-
64	Geter	1	0	1	-	-	-	-	-	-	-	-
92	D. Robinson	1	0	1	-	-	-	-	-	-	-	-
85	Whitmore				-	-	-	-	-	1	-	1
	Totals	37	14	51	1-4	5.0-21	1	1-0	1-39	1	0	3

### Participation Report(Final) Oakland vs. Whitehaven (12/3/2016 at Cookeville, Tenn.)

Oaklar	nd		White	haven	aven		
Pos	##	OFFENSE	 Pos	##	OFFENSE		
Pos	##	DEFENSE	Pos	##	DEFENSE		

**Oakland:** 3-Moton; 4-La. Patterson; 6-Oliver; 7-Stevens; 10-Matthews; 11-Gamble; 14-Reed; 15-Rooks; 20-B. Turner; 21-Cantrell; 22-Roper; 26-Sears; 28-Cauthen; 33-Snelling; 63-Li. Patterson; 95-Taylor; 99-Onwumere;

Whitehaven: 1-Smith; 2-M. Johnson; 3-A. Harris; 4-Wilson; 5-Jab. Malone; 6-Tillman; 8-Mosby; 9-Garrett; 10-A. Johnson; 11-Watkins; 12-Richardson; 19-R. Williams; 20-Eason; 22-Miller; 23-Gray; 24-Cason; 25-Witherspoon; 28-Thacker; 30-Gee; 42-Calhoun; 50-Walton; 64-Geter; 72-Whitfield; 85-Whitmore; 92-D. Robinson; 98-Brewer;

# Drive Chart (By Team)(Final) Oakland vs. Whitehaven (12/3/2016 at Cookeville, Tenn.)

			Drive Sta	arted		Drive En	ded	Consumed		
Team	Qtr	Spot	Time	Obtained	Spot	Time	How lost	Pl-Yds	ТОР	
OAK	1st	WHITE32	09:56	PUNT	WHITE00	07:06	*TD	7 - 32	2:50	
OAK	1st	WHITE49	05:40	КО	WHITE47	03:59	PUNT	3 - 2	1:41	
OAK	2nd	OAK11	09:27	PUNT	OAK17	06:19	PUNT	6 - 6	3:08	
OAK	2nd	OAK32	04:49	PUNT	WHITE44	01:23	PUNT	8 - 24	3:26	
OAK	2nd	OAK21	00:13	FUMB	OAK19	00:00	HALF	12	0:13	
OAK	3rd	OAK33	12:00	КО	OAK32	09:52	PUNT	31	2:08	
OAK	3rd	OAK44	07:31	PUNT	WHITE24	02:41	INT	8 - 32	4:50	
OAK	3rd	OAK20	00:43	PUNT	OAK45	09:31	PUNT	7 - 25	3:12	
OAK	4th	OAK24	06:56	КО	OAK43	03:57	PUNT	5 - 19	2:59	
OAK	4th	OAK34	02:01	КО	WHITE46	00:40	FUMB	5 - 20	1:21	

	1st	2nd	3rd	4th	1st	2nd	
Oakland	Qtr	Qtr	Qtr	Qtr	Half	Half	Total
Time of possession	04:31	06:47	07:41	06:49	11:18	14:30	25:48
3rd down conversions	1-2	1-3	0-2	1-4	2-5	1-6	3-11
4th down conversions	0-0	0-0	0-0	0-1	0-0	0-1	0-1

	Drive Started			arted		Drive En	Cons	Consumed		
Team	Qtr	Spot	Time	Obtained	Spot	Time	How lost	Pl-Yds	ТОР	
WHITE	1st	WHITE02	12:00	КО	WHITE23	09:56	PUNT	3 - 21	2:04	
WHITE	1st	WHITE03	07:06	КО	WHITE00	05:40	*SAF	33	1:26	
WHITE	1st	WHITE02	03:59	PUNT	WHITE50	09:27	PUNT	12 - 48	6:32	
WHITE	2nd	WHITE50	06:19	PUNT	OAK49	04:49	PUNT	3 - 1	1:30	
WHITE	2nd	WHITE07	01:23	PUNT	OAK21	00:13	FUMB	7 - 72	1:10	
WHITE	3rd	WHITE40	12:00	POSS	WHITE40	12:00	КО	0 - 0	0:00	
WHITE	3rd	WHITE20	09:52	PUNT	WHITE14	07:31	PUNT	36	2:21	
WHITE	3rd	WHITE36	02:41	INT	WHITE38	00:43	PUNT	3 - 2	1:58	
WHITE	4th	WHITE36	09:31	PUNT	OAK00	06:56	*TD	14 - 64	2:35	
WHITE	4th	WHITE20	03:57	PUNT	OAK00	02:01	*TD	5 - 80	1:56	
WHITE	4th	WHITE46	00:40	FUMB	WHITE44	00:00	HALF	12	0:40	

	1st	2nd	3rd	4th	1st	2nd	
Whitehaven	Qtr	Qtr	Qtr	Qtr	Half	Half	Total
Time of possession	07:29	05:13	04:19	05:11	12:42	9:30	22:12
3rd down conversions	0-2	3-6	0-2	1-3	3-8	1-5	4-13
4th down conversions	0-0	0-0	0-0	2-2	0-0	2-2	2-2

# Drive Chart (By Quarter)(Final) Oakland vs. Whitehaven (12/3/2016 at Cookeville, Tenn.)

			Drive Sta	rted		Drive En	Cons	umed	
Team	Qtr	Spot	Time	Obtained	Spot	Time	How lost	Pl-Yds	ТОР
WHITE	1st	WHITE02	12:00	КО	WHITE23	09:56	PUNT	3 - 21	2:04
OAK	1st	WHITE32	09:56	PUNT	WHITE00	07:06	*TD	7 - 32	2:50
WHITE	1st	WHITE03	07:06	КО	WHITE00	05:40	*SAF	33	1:26
OAK	1st	WHITE49	05:40	КО	WHITE47	03:59	PUNT	3 - 2	1:41
WHITE	1st	WHITE02	03:59	PUNT	WHITE50	09:27	PUNT	12 - 48	6:32
OAK	2nd	OAK11	09:27	PUNT	OAK17	06:19	PUNT	6 - 6	3:08
WHITE	2nd	WHITE50	06:19	PUNT	OAK49	04:49	PUNT	3 - 1	1:30
OAK	2nd	OAK32	04:49	PUNT	WHITE44	01:23	PUNT	8 - 24	3:26
WHITE	2nd	WHITE07	01:23	PUNT	OAK21	00:13	FUMB	7 - 72	1:10
OAK	2nd	OAK21	00:13	FUMB	OAK19	00:00	HALF	12	0:13
WHITE	3rd	WHITE40	12:00	POSS	WHITE40	12:00	КО	0 - 0	0:00
OAK	3rd	OAK33	12:00	КО	OAK32	09:52	PUNT	31	2:08
WHITE	3rd	WHITE20	09:52	PUNT	WHITE14	07:31	PUNT	36	2:21
OAK	3rd	OAK44	07:31	PUNT	WHITE24	02:41	INT	8 - 32	4:50
WHITE	3rd	WHITE36	02:41	INT	WHITE38	00:43	PUNT	3 - 2	1:58
OAK	3rd	OAK20	00:43	PUNT	OAK45	09:31	PUNT	7 - 25	3:12
WHITE	4th	WHITE36	09:31	PUNT	OAK00	06:56	*TD	14 - 64	2:35
OAK	4th	OAK24	06:56	КО	OAK43	03:57	PUNT	5 - 19	2:59
WHITE	4th	WHITE20	03:57	PUNT	OAK00	02:01	*TD	5 - 80	1:56
OAK	4th	OAK34	02:01	КО	WHITE46	00:40	FUMB	5 - 20	1:21
WHITE	4th	WHITE46	00:40	FUMB	WHITE44	00:00	HALF	12	0:40

## Play-by-Play Summary (1st quarter) Oakland vs. Whitehaven (12/3/2016 at Cookeville, Tenn.)

Captain	Captains for Whitehaven: 64, 1, 22, 11								
Captains	s for Oaklan	d: 28, 7, 6, 4							
Whiteha	iven has woi	n the toss and has elected to receive the football.							
		Sears kickoff 58 yards to the WHITE2, M. Johnson return 0 yards to the WHITE2, Miller for 9 yards to the							
		WHITE11, Miller for 3 yards to the WHITE14 (Moton).							
		Mosby rush for 2 yards to the WHITE16 (Cauthen).							
2-8		Cason rush for 3 yards to the WHITE19 (La. Patterson).							
3-5		Watkins rush for 4 yards to the WHITE23 (La. Patterson).							
4-1	WHITE23	Miller punt 9 yards to the WHITE32, out-of-bounds.							
		3 plays, 9 yards, 2:04							
OAKLA	ND drive st	art at 09:56.							
1-10	WHITE32	La. Patterson rush for 4 yards to the WHITE28 (D. Robinson).							
2-6	WHITE28	La. Patterson rush for 4 yards to the WHITE24 (Calhoun).							
3-2	WHITE24	Roper rush for 8 yards to the WHITE16, 1ST DOWN OAK (Jab. Malone).	R						
1-10	WHITE16	La. Patterson rush for 1 yard to the WHITE15 (Wilson;Thacker).							
2-9	WHITE15	Matthews pass complete to Onwumere for 9 yards to the WHITE6, 1ST DOWN OAK (Jab. Malone), PENALTY	Р						
		WHITE personal foul (D. Jackson) 3 yards to the WHITE3.							
1st and	З.								
1-0		Timeout Whitehaven, clock 07:52.							
1-0	WHITE03								
2-0	WHITE01	La. Patterson rush for 1 yard to the WHITE0, TOUCHDOWN, clock 07:06.							
1-0	WHITE03	Sears kick attempt good.							

#### Oakland 7, Whitehaven 0

7 plays, 32 yards, 2:50

Sears kickoff 57 yards to the WHITE3, M. Johnson return 0 yards to the WHITE3, out-of-bounds.

#### WHITEHAVEN drive start at 07:06.

- 1-10 WHITE03 Timeout Whitehaven, clock 07:04.
- 1-10 WHITE03 Watkins rush for 2 yards to the WHITE5 (Cauthen).
- 2-8 WHITE05 PENALTY WHITE false start (Whitfield) 2 yards to the WHITE3.
- 2-10 WHITE03 PENALTY WHITE delay of game 1 yards to the WHITE2.
- 2-11 WHITE02 PENALTY WHITE false start 1 yards to the WHITE1.
- 2-12 WHITE01 Mosby pass incomplete to Richardson.

3-12 WHITE01 Mosby pass complete to M. Johnson for loss of 1 yard to the WHITE0 (Stevens), TEAM safety, clock 05:40.

## Oakland 9, Whitehaven 0

3 plays, -3 yards, 1:26

Brewer kickoff 47 yards to the OAK33, Stevens return 18 yards to the WHITE49, out-of-bounds (A. Johnson).

#### OAKLAND drive start at 05:40.

- 1-10 WHITE49 Snelling rush for 1 yard to the WHITE48 (Wilson;Calhoun).
- 2-9 WHITE48 La. Patterson rush for 1 yard to the WHITE47 (Whitfield).
- 3-8 WHITE47 Matthews pass incomplete to Gamble.
- 4-8 WHITE47 Taylor punt 45 yards to the WHITE2, downed.

3 plays, 2 yards, 1:41

R

R

#### WHITEHAVEN drive start at 03:59.

- 1-10 WHITE02 Mosby pass incomplete to Richardson.
- 2-10 WHITE02 Witherspoon rush for 3 yards to the WHITE5 (Cauthen; B. Turner).
- 3-7 WHITE05 Watkins rush for 14 yards to the WHITE19, 1ST DOWN WHITE (Moton;Cauthen).
- 1-10 WHITE19 Watkins rush for 7 yards to the WHITE26 (La. Patterson).
- 2-3 WHITE26 Witherspoon rush for 1 yard to the WHITE27 (Onwumere).
- 3-2 WHITE27 Mosby rush for 3 yards to the WHITE30, 1ST DOWN WHITE (Cantrell).
- 1-10 WHITE30 Witherspoon rush for 1 yard to the WHITE31 (Onwumere).
- 2-9 WHITE31 Watkins rush for 1 yard to the WHITE32 (Cantrell;Cauthen).

#### END OF 1st QUARTER: Oakland 9, Whitehaven 0

		Time	1st Downs		Conve	rsions					
Quarter Summary	Score	Poss	R	Ρ	Х	т	3rd	4th	Rushing	Passing	Penalties
Oakland	9	04:31	1	1	0	2	1-2	0-0	8-22	1-2-0-9	0-0
Whitehaven	0	07:29	2	0	0	2	0-2	0-0	11-41	1-3-01	4-7

# Quickie Statistics (1st Quarter only) Oakland vs. Whitehaven (12/3/2016 at Cookeville, Tenn.)

	OAK	WHITE
Score	9	0
FIRST DOWNS	2	2
RUSHES-YARDS (NET)	8-22	11-41
PASSING-YARDS (NET)	9	-1
Passes Att-Comp-Int	2-1-0	3-1-0
TOTAL OFFENSE PLAYS-YARDS	10-31	14-40
Fumble Returns-Yards	0-0	0-0
Punt Returns-Yards	0-0	0-0
Kickoff Returns-Yards	1-18	2-12
Interception Returns-Yards	0-0	0-0
Punts (Number-Avg)	1-45.0	1-9.0
Fumbles-Lost	0-0	0-0
Penalties-Yards	0-0	4-7
Possession Time	04:31	07:29
Third-Down Conversions	1-2	0-2
Fourth-Down Conversions	0-0	0-0

Whitehaven

# Oakland

Rushing	No.	Gain	Loss	Net	TD	Avg	Lg	Rushing	No.	Gair	Los	s No	et T	D Ave	g Lg
La. Patterson	5	11	0	11	1	2.2	4	Watkins	5	28	3 (	0 2	28	0 5.	6 14
Snelling	1	1	0	1	0	1	1	Mosby	2	5	5 (	0	5	0 2.	53
Roper	2	10	0	10	0	5	8	Cason	1	3		0	3	0 3	33
								Witherspoon	3	ľ.	5	0	5	0 1.	73
Passing	С	-A-I	Yds	TD	Lg	s	ack	Passing	C-/	A-1	Yds	TD	Lg	1	Sack
Matthews	1.	2-0	9	0	9		0	Mosby	1-3	3-0	-1	1	-	L	0
Receiving	r	lo.	Yards	; TI	D	Tgt	Lg	Receiving	N	lo.	Yard	ds	TD	Tgt	Lg
Gamble		0	C	)	0	1		M. Johnson		1		-1	1	1	<b>Lg</b> -1
								Richardson		0		0	0	2	
Punting	No.	Yds	Avg	Lng		In20	тв	Punting	No.	Yds	Avg	Lr	ng	In20	тв
Taylor	1	45	45.0	45		1	0	Miller	1	9	9.0		9	0	0
Punt Returns		M	lo.	Yar	ds	TD	Lg	Punt Returns			No.	Y	ards	TD	Lg
Kick Returns		N	lo.	Yar	ds	TD	Lg	Kick Returns		I	No.	Y	ards	TD	Lg
Stevens			1		18	0	18	M. Johnson			2		0	0	0
Tackles	UA	A	Total		Sacl	cs	TFL	Tackles	UA-A		Total		Sa	cks	TFL
Cauthen		2-3	3.5		0	.0	0.0	Wilson	0-	2	1.0			0.0	0.0
B. Turner		0-1	0.5		0	.0	0.0								
Cantrell		1-1	1.5		0	.0	0.0								
Onwumere		2-0	2.0		0	.0	0.0								

Qtr	Time	Scoring Play	V-H
1st	07:06	OAK - La. Patterson 1 yd TD RUSH (KICK by Sears), 7-32 2:50	7-0
1st	05:40	OAK - TEAM 1 yd SAF	9-0

# Play-by-Play Summary (2nd quarter) Oakland vs. Whitehaven (12/3/2016 at Cookeville, Tenn.)

3-8 3-8 1-10 2-7 3-5 4-4	WHITE32 WHITE44 WHITE47 WHITE49	Start of 2nd quarter, clock 12:00. Mosby rush for 12 yards to the WHITE44, 1ST DOWN WHITE (Oliver;Cantrell). Watkins rush for 3 yards to the WHITE47 (Cauthen). Watkins rush for 2 yards to the WHITE49 (La. Patterson;B. Turner). Mosby rush for 1 yard to the 50 yardline (Cauthen;Onwumere). Miller punt 39 yards to the OAK11, downed. <i>12 plays, 48 yards, 6:32</i>	R
		art at 09:27.	
	OAK11	La. Patterson rush for 5 yards to the OAK16 (Whitfield).	
2-5	OAK16 OAK21	Roper rush for 5 yards to the OAK21, 1ST DOWN OAK (R. Williams).	R R
	OAK21 OAK32	La. Patterson rush for 11 yards to the OAK32, 1ST DOWN OAK (Tillman;R. Williams). La. Patterson rush for no gain to the OAK32 (Wilson).	ĸ
	OAK32	Matthews pass complete to Stevens for 5 yards to the OAK37 (R. Williams).	
3-5	OAK37	PENALTY OAK personal foul (Cauthen) 15 yards to the OAK22.	
	OAK22	PENALTY OAK false start 5 yards to the OAK17.	
	OAK17	Matthews pass incomplete, QB hurry by Calhoun.	
4-25	OAK17	Taylor punt 43 yards to the WHITE40, M. Johnson return 10 yards to the 50 yardline (B. Turner). 6 plays, 6 yards, 3:08	
		e start at 06:19.	
2-6	OAK46	Cason rush for 4 yards to the OAK46 (Li. Patterson). Watkins rush for 2 yards to the OAK44 (Cantrell;Cauthen).	
2-0 3-4	OAK40 OAK44	A. Harris rush for loss of 5 yards to the OAK44 (Cand en, Caudien).	
4-9	OAK49	Miller punt 17 yards to the OAK32, fair catch by Stevens.	
4 5	0/1(45	3 plays, 1 yards, 1:30	
OAKLAN	ND drive st	art at 04:49.	
1-10	OAK32	Matthews pass complete to Gamble for 9 yards to the OAK41 (Tillman).	
2-1	OAK41	La. Patterson rush for 7 yards to the OAK48, 1ST DOWN OAK (Smith).	R
	OAK48	Roper rush for 1 yard to the OAK49 (Tillman;Miller).	
2-9	OAK49	Timeout Oakland, clock 03:05.	
2-9	OAK49	La. Patterson rush for loss of 3 yards to the OAK46 (Eason).	_
	OAK46	Matthews pass complete to Reed for 12 yards to the WHITE42, 1ST DOWN OAK, out-of-bounds.	Р
		La. Patterson rush for 3 yards to the WHITE39 (Miller).	
2-7 3-7		Matthews pass incomplete to Stevens, QB hurry by Eason. PENALTY OAK false start (Gamble) 5 yards to the WHITE44.	
		Matthews pass incomplete to Stevens.	
		Taylor punt 37 yards to the WHITE7, downed.	
4-12	VVIII1244	8 plays, 24 yards, 3:26	
WHITEH	IAVEN driv	e start at 01:23.	
1-10	WHITE07	Watkins rush for 8 yards to the WHITE15 (B. Turner;Oliver).	
2-2		Mosby pass complete to Garrett for 2 yards to the WHITE17, 1ST DOWN WHITE, out-of-bounds.	Р
		Mosby pass incomplete to Watkins, QB hurry by Cantrell.	
		PENALTY WHITE false start 5 yards to the WHITE12.	_
		Watkins rush for 41 yards to the OAK47, 1ST DOWN WHITE, out-of-bounds (Moton).	R
	OAK47	Mosby pass incomplete to Richardson (Moton).	
2-10 3-4	OAK47 OAK41	Watkins rush for 6 yards to the OAK41 (B. Turner). Timeout Whitehaven, clock 00:25.	
3-4 3-4	OAK41 OAK41	Mosby rush for 6 yards to the OAK35, fumble forced by Onwumere, fumble by Mosby recovered by OAK	
5-4		Cauthen at OAK21.	

7 plays, 72 yards, 1:10

#### OAKLAND drive start at 00:13.

1-10OAK21TEAM rush for loss of 2 yards to the OAK19.2-12OAK19End of half, clock 00:00.

1 plays, -2 yards, 0:13

#### END OF 2nd QUARTER: Oakland 9, Whitehaven 0

		Time	1:	st D	ow	ns	Conve	rsions			
Quarter Summary	Score	Poss	R	Ρ	Х	т	3rd	4th	Rushing	Passing	Penalties
Oakland	0	06:47	3	1	0	4	1-3	0-0	9-27	3-6-0-26	3-25
Whitehaven	0	05:13	2	1	0	3	3-6	0-0	11-94	1-3-0-2	1-5

#### Quickie Statistics (Halftime Cumulative) Oakland vs. Whitehaven (12/3/2016 at Cookeville, Tenn.)

	ΟΑΚ	WHITE
Score	9	0
FIRST DOWNS	6	5
RUSHES-YARDS (NET)	17-49	22-135
PASSING-YARDS (NET)	35	1
Passes Att-Comp-Int	8-4-0	6-2-0
TOTAL OFFENSE PLAYS-YARDS	25-84	28-136
Fumble Returns-Yards	1-0	0-0
Punt Returns-Yards	0-0	1-10
Kickoff Returns-Yards	1-18	2-12
Interception Returns-Yards	0-0	0-0
Punts (Number-Avg)	3-85	3-37
Fumbles-Lost	0-0	2-2
Penalties-Yards	3-25	5-12
Possession Time	11:18	12:42
Third-Down Conversions	2-5	3-8
Fourth-Down Conversions	0-0	0-0

Whitehaven

7-0 9-0

# Oakland

Rushing	No	. Gain	Loss	Net	TD	Lg	Avg	Rushing	No.	Gain	Loss	Net	TD	Lg	Avg
La. Patterson	11	L 37	′-3	34	0	11	3.1	Watkins	11	90	0	90	0	41	8.2
Snelling	1	L 1	. 0	1	0	1	1	Mosby	5	24	0	24	0	12	4.8
Roper	2	1 16	0	16	0	8	4	Cason	2	7	0	7	0	4	3.5
								Witherspoon	3	5	0	5	0	3	1.7
Passing	c	:- <b>A</b> -I	Yds	TD	Lg		Sack	Passing	C-	A-I	Yds	TD	Lg		Sack
Matthews	4	-8-0	35	0	12		0	Mosby	2-	6-0	1	0	2		C
Receiving		No.	Yds	TD		Tgt	Lg	Receiving		No.	Yds	тс	)	Tgt	Lg
Stevens		1	5	0		3	5	M. Johnson		1	-1	(	)	1	
Gamble		1	9	0		2	9	Richardson		0	0	(	)	3	
Reed		1	12	0		1	12	Garrett		1	2	(	)	1	2
Punting	No.	Yds	Avg	Lg		In20	тв	Punting	No.	Yds	Avg	Lg		In20	тв
Taylor	3	125	41.7	45		2	0	Miller	3	65	21.7	39		1	0
Punt Returns		I	No.	Yar	ds	TD	Lg	Punt Returns		I	No.	Yar	ds	TD	Lg
-								M. Johnson			1		10	0	
Kick Returns		r	No.	Yar	ds	TD	Lg	Kick Returns		r	lo.	Yaro	ds	TD	Lg
Stevens			1		18	0	18	M. Johnson			2		0	0	
Tackles	UA	-A	Total	I	Sac	ks	TFL	Tackles	UA-A		Total	:	Sac	ks	TFL
Cauthen		3-5	5.5	5	(	0.0	0.0	Tillman	1	-2	2.0		C	0.0	0.0
B. Turner		2-3	3.5	5		0.0	0.0	Eason	1	-0	1.0		C	0.0	1.0
Cantrell		1-3	2.5	5	(	0.0	0.0	Smith	1	-0	1.0		C	0.0	0.0
Onwumere		3-1	3.5	5		0.0	0.0	Wilson	1	-2	2.0		C	0.0	0.0
Qtr Time Sco	oring Pla	ay												`	/-H

1st 07:06 OAK - La. Patterson 1 yd TD RUSH (KICK by Sears), 7-32 2:50 1st 05:40 OAK - TEAM 1 yd SAF

# Quickie Statistics (2nd Quarter only) Oakland vs. Whitehaven (12/3/2016 at Cookeville, Tenn.)

	ΟΑΚ	WHITE
Score	0	0
FIRST DOWNS	4	3
RUSHES-YARDS (NET)	9-27	11-94
PASSING-YARDS (NET)	26	2
Passes Att-Comp-Int	6-3-0	3-1-0
TOTAL OFFENSE PLAYS-YARDS	15-53	14-96
Fumble Returns-Yards	1-0	0-0
Punt Returns-Yards	0-0	1-10
Kickoff Returns-Yards	0-0	0-0
Interception Returns-Yards	0-0	0-0
Punts (Number-Avg)	2-40.0	2-28.0
Fumbles-Lost	0-0	1-1
Penalties-Yards	3-25	1-5
Possession Time	06:47	05:13
Third-Down Conversions	1-3	3-6
Fourth-Down Conversions	0-0	0-0

Whitehaven

#### Oakland

Rushing		lo. G	ain	Loss	Net	TD	Avg		Rushing	No.	Gain	Loss	Net	TD	A	
La. Patterson	N	6	26	-3	23	0	5		Watkins	6	62	0	62	0	Avg 10.3	
Roper		2	20	0	25				Mosby	3	19	0	19	0	6.3	
Noper		۷	0	0	0	0	J	5	Cason	1	4	0	4	0	4	
Passing		C-A-I		Yds	TD	Lg	9	Sack	Passing		C-A-I	Yds	тс	) Lg	:	Sack
Matthews		3-6-0		26	0	12		0	Mosby		1-3-0	2	(			0
Receiving		No.		Yards	T	D	Tgt	Lg	Receiving		No.	Ya	rds	TD	Tgt	Lg
Stevens		1		5	5	0	3	5	Richardson		0		0	0	1	
Gamble		1		9	)	0	1	9	Garrett		1		2	0	1	2
Reed		1		12		0	1	12								
Punting	No.	Yds	;	Avg	Lng		In20	тв	Punting	No.	Yds	Ave	<b>g</b>	Lng	In20	тв
Taylor	2	80	)	40.0	43		1	0	Miller	2	56	28.	0	39	1	0
Punt Returns			N	о.	Yar	ds	TD	Lg	Punt Returns			No.	١	íards	TD	Lg
									M. Johnson			1		10	0	10
Kick Returns			N	0.	Yar	ds	TD	Lg	Kick Returns			No.	١	ards/	TD	Lg
Tackles	ι	JA-A		Total		Sac	ks	TFL	Tackles	UA	-A	Tota	al	Sac	ks	TFL
Cauthen		1-2	2	2.0		(	0.0	0.0	Tillman		1-2	2.	0		0.0	0.0
B. Turner		2-2	2	3.0			0.0	0.0	Eason		1-0	1.	0		0.0	1.0
Cantrell		0-2	2	1.0			0.0	0.0	Smith		1-0	1.			0.0	0.0
Onwumere		1-1	L	1.5		(	0.0	0.0	Wilson		1-0	1.	0		0.0	0.0
Qtr		т	ime		So	orin	ig Pla	у						Ņ	/-н	

#### Play-by-Play Summary (3rd quarter) Oakland vs. Whitehaven (12/3/2016 at Cookeville, Tenn.)

2-12 OAK19 Start of 3rd guarter, clock 12:00.

Change of possession, WHITE ball on WHITE40, 1st and 10.

WHITEHAVEN drive start at 12:00, WHITE ball on WHITE40.

0 plays, 0 yards, 0:00

Brewer kickoff 38 yards to the OAK22, La. Patterson return 11 yards to the OAK33 (Garrett).

#### OAKLAND drive start at 12:00.

- 1-10 OAK33 Roper rush for 2 yards to the OAK35 (Whitfield).
- 2-8 OAK35 La. Patterson rush for 5 yards to the OAK40 (Eason).
- 3-3 OAK40 La. Patterson rush for loss of 3 yards to the OAK37 (Thacker).
- 4-6 OAK37 PENALTY OAK false start 5 yards to the OAK32.
- 4-11 OAK32 Taylor punt 43 yards to the WHITE25, Richardson return -5 yards to the WHITE20 (B. Turner).

3 plays, -1 yards, 2:08

#### WHITEHAVEN drive start at 09:52.

- 1-10 WHITE20 Cason rush for no gain to the WHITE20 (Onwumere).
- 2-10 WHITE20 Watkins rush for loss of 2 yards to the WHITE18 (Cantrell).
- 3-12 WHITE18 Timeout Whitehaven, clock 08:31.
- 3-12 WHITE18 Watkins rush for 6 yards to the WHITE24 (Cantrell).
- 4-6 WHITE24 Miller punt 35 yards to the OAK41, downed, PENALTY WHITE illegal shift 5 yards to the WHITE19, NO PLAY.
- 4-11 WHITE19 PENALTY WHITE false start 5 yards to the WHITE14.
- 4-16 WHITE14 Miller punt 42 yards to the OAK44, downed.

3 plays, -6 yards, 2:21

#### OAKLAND drive start at 07:31.

1-1	.0 OAK44	La. Patterson rush for 5 yards to the OAK49 (R. Williams).	
2-!	5 OAK49	La. Patterson rush for no gain to the OAK49 (Eason).	
3-5	ook49	PENALTY WHITE encroachment 6 yards to the WHITE45, 1ST DOWN OAK.	Е
1-1	.0 WHITE45	La. Patterson rush for 8 yards to the WHITE37 (Wilson).	
2-2	2 WHITE37	La. Patterson rush for 3 yards to the WHITE34, 1ST DOWN OAK (Miller).	R
1-1	.0 WHITE34	La. Patterson rush for 12 yards to the WHITE22, 1ST DOWN OAK (Tillman).	R
1-1	.0 WHITE22	PENALTY OAK false start 5 yards to the WHITE27.	
1-1	.5 WHITE27	La. Patterson rush for 2 yards to the WHITE25 (Smith;Walton).	
2-3	L3 WHITE25	Matthews rush for 1 yard to the WHITE24 (Gray).	
3-2	2 WHITE24	Matthews pass intercepted by R. Williams at the WHITE12, R. Williams return 39 yards to the OAK49, out-of-	
		bounds (Li Patterson) PENALTY WHITE sideline interference 15 yards to the WHITE36. 1st and 10. WHITE ball	

bounds (Li. Patterson), PENALTY WHITE sideline interference 15 yards to the WHITE36, 1st and 10, WHITE ball on WHITE36.

8 plays, 32 yards, 4:50

#### WHITEHAVEN drive start at 02:41.

- 1-10 WHITE36 Watkins rush for 1 yard to the WHITE37 (Oliver; B. Turner).
- 2-9 WHITE37 Watkins rush for 1 yard to the WHITE38 (Cauthen).
- 3-8 WHITE38 Watkins rush for no gain to the WHITE38 (Cauthen; Oliver).
- 4-8 WHITE38 Gee punt 42 yards to the OAK20, out-of-bounds.

3 plays, 2 yards, 1:58

#### OAKLAND drive start at 00:43.

1-10 OAK20 Snelling rush for 11 yards to the OAK31, 1ST DOWN OAK (Gray).

1-10 OAK31 Snelling rush for 5 yards to the OAK36 (Smith;Thacker).

#### END OF 3rd QUARTER: Oakland 9, Whitehaven 0

R

		Time	1:	st D	ow	ns	Conve	ersions			
Quarter Summary	Score	Poss	R	Ρ	Х	т	3rd	4th	Rushing	Passing	Penalties
Oakland	0	07:41	3	0	1	4	0-2	0-0	12-51	0-1-1-0	2-10
Whitehaven	0	04:19	0	0	0	0	0-2	0-0	6-6		4-31

#### **Quickie Statistics (3rd Quarter Cumulative)** Oakland vs. Whitehaven (12/3/2016 at Cookeville, Tenn.)

	ΟΑΚ	WHITE
Score	9	0
FIRST DOWNS	10	5
RUSHES-YARDS (NET)	29-100	28-141
PASSING-YARDS (NET)	35	1
Passes Att-Comp-Int	9-4-1	6-2-0
TOTAL OFFENSE PLAYS-YARDS	38-135	34-142
Fumble Returns-Yards	1-0	0-0
Punt Returns-Yards	0-0	2-5
Kickoff Returns-Yards	2-29	2-12
Interception Returns-Yards	0-0	1-39
Punts (Number-Avg)	4-128	5-79
Fumbles-Lost	0-0	2-2
Penalties-Yards	5-35	9-43
Possession Time	18:59	17:1
Third-Down Conversions	2-7	3-10
Fourth-Down Conversions	0-0	0-0

Whitehaven

# Oakland

Rushing	No	. Gai	n Loss	Net	TD	Lg	Avg	Rushing	No.	Gain	Loss	Net	TD	Lg	Ave
La. Patterson	19	97	2 -6	66	0	12	3.5	Watkins	16	98	-2	96	0	41	
Snelling		31	7 0	17	0	11	5.7	Mosby	5	24	0	24	0	12	4.
Roper		51	в О	18	0	8	3.6	Cason	3	7	0	7	0	4	2.
Matthews		1	1 0	1	0	1	1	Witherspoon	3	5	0	5	0	3	1.
Passing	Ċ	C-A-I	Yds	TD	Lg	:	Sack	Passing	c-	A-I	Yds	TD	Lg		Sac
Matthews		4-9-1	35	0	12		0	Mosby	2-	6-0	1	0	2		
Receiving		No.	Yds	тр	1	Гgt	Lg	Receiving		No.	Yds	тр	)	Tgt	L
Stevens		1	5	0		3	5	M. Johnson		1				1	-
Gamble		1	9	0		2	9	Richardson		0				3	
Reed		1	12	0		1	12	Garrett		1	2	C	)	1	2
Punting	No.	Yds	Avg	Lg		n20	тв	Punting	No.	Yds	Avg	Lg		In20	т
Taylor	4	168	42.0	45	-	2	0	Miller	4	107	26.8	42		1	-
Taylor	-	100	42.0	75		2	Ū	Gee	1	42	42.0	42		0	í
Punt Returns			No.	Yaro	ds	TD	Lg	<b>Punt Returns</b> M. Johnson Richardson		<u> </u>	<b>No.</b> 1 1		<b>ds</b> 10 -5	<b>TD</b> 0 0	1
Punt Returns Kick Returns			No.	Yaro		TD TD	Lg Lg	M. Johnson			1		10 -5	0	1
				Yaro				M. Johnson Richardson			1 1		10 -5	0 0	L <u>q</u> 1( -, L <u>q</u>
<b>Kick Returns</b> Stevens	UA		No.	Yaro	<b>ds</b> 18	<b>TD</b> 0 0	<b>Lg</b> 18	M. Johnson Richardson <b>Kick Returns</b>	UA-A		1 1 No.	Yaro	10 -5	0 0 <b>TD</b> 0	1) - Lç
Kick Returns Stevens La. Patterson Tackles	UA		No. 1 1	Yarc	<b>ds</b> 18 11	<b>TD</b> 0 0	<b>Lg</b> 18 11	M. Johnson Richardson <b>Kick Returns</b> M. Johnson			1 1 <b>No.</b> 2	Yaro	10 -5 <b>1s</b> 0 <b>Sacl</b>	0 0 <b>TD</b> 0	1 - Lı
<b>Kick Returns</b> Stevens La. Patterson <b>Tackles</b> Cauthen	UA	A-A	No. 1 1 Total	Yarc	ds 18 11 Sack	<b>TD</b> 0 0 3	Lg 18 11 TFL	M. Johnson Richardson <b>Kick Returns</b> M. Johnson <b>Tackles</b>	2	1	1 1 <b>No.</b> 2 Total	Yaro	10 -5 ds 0 Sacl	0 0 <b>TD</b> 0 ks	1 - <b>L</b> q <b>TF</b> 0.
<b>Kick Returns</b> Stevens La. Patterson		<b>A-A</b> 4-6	No. 1 1 Total 7.0	Yard	ds 18 11 <b>Sack</b> 0.	<b>TD</b> 0 0 0 <b>cs</b> .0	Lg 18 11 TFL 0.0	M. Johnson Richardson <b>Kick Returns</b> M. Johnson <b>Tackles</b> Tillman	2	-2	1 1 2 Total 3.0	Yaro	10 -5 <b>1s</b> 0 <b>Sacl</b> 0 0	0 0 <b>TD</b> 0 ks	10 - 1
Kick Returns Stevens La. Patterson Tackles Cauthen B. Turner Cantrell	UA	<b>4-A</b> 4-6 3-4	No. 1 1 Total 7.0 5.0	Yarc	<b>ds</b> 18 11 <b>Sack</b> 0. 0.	<b>TD</b> 0 0 0 <b>cs</b> .0 .0 .0	Lg 18 11 TFL 0.0 0.0	M. Johnson Richardson Kick Returns M. Johnson Tackles Tillman Eason	2 3 1	-2 -0	1 1 2 Total 3.0 3.0	Yaro	10 -5 1s 0 Sacl	0 0 <b>TD</b> 0 <b>ks</b> 0.0	1 - Lg TF 0. 1.
Kick Returns Stevens La. Patterson Tackles Cauthen B. Turner Cantrell Onwumere Qtr Time Sco	oring Pla	<b>A-A</b> 4-6 3-4 3-3 4-1 <b>Ay</b>	No. 1 1 Total 7.0 5.0 4.5	Yard	ds 18 11 Sack 0. 0. 0. 0.	<b>TD</b> 0 0 3 3 3 3 3 3 3 3 3 3 3 3 3 3 3 3 3	Lg 18 11 TFL 0.0 0.0 1.0 0.0	M. Johnson Richardson Kick Returns M. Johnson Tackles Tillman Eason Smith Wilson	2 3 1	-2 -0 -2	1 1 2 <b>Total</b> 3.0 3.0 2.0	Yaro	10 -5 1s 0 Sacl	0 0 <b>TD</b> 0 <b>ks</b> 0.0 0.0 0.0 0.0	1 - - - - - - - - - - - - - - - - - - -

# Quickie Statistics (3rd Quarter only) Oakland vs. Whitehaven (12/3/2016 at Cookeville, Tenn.)

	ΟΑΚ	WHITE
Score	0	0
FIRST DOWNS	4	0
RUSHES-YARDS (NET)	12-51	6-6
PASSING-YARDS (NET)	0	
Passes Att-Comp-Int	1-0-1	
TOTAL OFFENSE PLAYS-YARDS	13-51	6-6
Fumble Returns-Yards	0-0	0-0
Punt Returns-Yards	0-0	15
Kickoff Returns-Yards	1-11	0-0
Interception Returns-Yards	0-0	1-39
Punts (Number-Avg)	1-43.0	2-42.0
Fumbles-Lost	0-0	0-0
Penalties-Yards	2-10	4-31
Possession Time	07:41	04:19
Third-Down Conversions	0-2	0-2
Fourth-Down Conversions	0-0	0-0

Whitehaven

# Oakland

Rushing	No			Net		Avg		Rushing	No.	Gain	Loss	Net	TD	Avg	-
La. Patterson	8		35 -3	32	0	4	12	Watkins	5	8	-2	6	0	1.2	
Snelling	2		16 0	16	0	8	11	Cason	1	0	0	0	0	0	)
Roper		1	2 0	2	0	2	2								
Matthews	1	1	1 0	1	0	1	1								
Passing	c	C-A-I	Yds	TD	Lg	ç	ack	Passing		C-A-I	Yds	TD	Lg	9	Sack
Matthews	(	)-1-1	0	0			0								
Receiving		No.	Yards	5 TD	•	Гgt	Lg	Receiving		No.	Yar	ds	TD	Tgt	Lg
Punting	No.	Yds	Avg	Lng	I	n20	тв	Punting	No.	Yds	Avg	Lı	ng	In20	тв
Taylor	1	43	43.0	43		0	0	Miller	1	42	42.0	4	12	0	0
								Gee	1	42	42.0		12	0	0
Punt Returns			No.	Yard	ls	TD	Lg	Punt Returns			No.	Ya	ards	TD	Lg
								Richardson			1		-5	0	-5
Kick Returns			No.	Yard	ls	TD	Lg	Kick Returns			No.	Ya	ards	TD	Lg
La. Patterson			1	1	11	0	11								
Tackles	UA	A-A	Total		Sack	s	TFL	Tackles	UA	-A	Total		Sac	ks	TFL
Cauthen		1-1	1.5		0.	0	0.0	Tillman		1-0	1.0	)		0.0	0.0
B. Turner		1-1	1.5		0.	0	0.0	Eason		2-0	2.0	)		0.0	0.0
Cantrell		2-0	2.0	1	0.	0	1.0	Smith		0-2	1.0	)		0.0	0.0
Onwumere		1-0	1.0	1	0.	0	0.0	Wilson		1-0	1.0	)		0.0	0.0
Qtr		Ti	me	Sce	oring	Pla	y						١	/-Н	

#### Play-by-Play Summary (4th quarter) Oakland vs. Whitehaven (12/3/2016 at Cookeville, Tenn.)

2-5 2-5 3-8 1-10 2-5 2-20 3-9 4-9	OAK36 OAK36 OAK33 OAK44 OAK49 OAK49 OAK34 OAK45 OAK45	<ul> <li>Start of 4th quarter, clock 12:00.</li> <li>Roper rush for loss of 3 yards to the OAK33 (Eason).</li> <li>Matthews pass complete to Rooks for 11 yards to the OAK44, 1ST DOWN OAK.</li> <li>Matthews rush for 5 yards to the OAK49 (Smith;Eason).</li> <li>PENALTY OAK personal foul 15 yards to the OAK34.</li> <li>La. Patterson rush for 11 yards to the OAK45 (Tillman).</li> <li>Matthews pass incomplete to Gamble.</li> <li>Taylor punt 19 yards to the WHITE36, R. Williams return 0 yards to the WHITE36.</li> <li><i>T plays, 25 yards, 3:12</i></li> </ul>	Ρ
WHITEH	IAVEN driv	e start at 09:31.	
1-10	WHITE36	Watkins rush for 8 yards to the WHITE44 (Cauthen).	
2-2	WHITE44	Mosby pass complete to M. Johnson for 5 yards to the WHITE49, 1ST DOWN WHITE.	Р
1-10		Watkins rush for 2 yards to the OAK49 (Onwumere).	
2-8	OAK49	Mosby pass incomplete to M. Johnson.	
3-8	OAK49	Mosby rush for 12 yards to the OAK37, 1ST DOWN WHITE (Oliver).	R
1-10	OAK37	Watkins rush for 6 yards to the OAK31 (Cantrell).	
2-4	OAK31	Mosby pass incomplete to Watkins (Onwumere).	
3-4	OAK31	Mosby pass incomplete to Biggins (Reed).	-
4-4	OAK31	Mosby pass complete to Richardson for 11 yards to the OAK20, 1ST DOWN WHITE, out-of-bounds (Stevens).	Р
1-10		Watkins rush for 4 yards to the OAK16 (Gamble).	
2-6	OAK16	PENALTY WHITE false start 5 yards to the OAK21.	
	OAK21	Mosby pass incomplete to Garrett, QB hurry by Cantrell.	
3-11	OAK21	PENALTY WHITE false start (Sharp) 5 yards to the OAK26.	
3-16	OAK26	Mosby pass incomplete to M. Johnson (Gamble).	-
4-16	OAK26	Mosby pass complete to Richardson for 21 yards to the OAK5, 1ST DOWN WHITE (Moton).	Р
1-0	OAK05	Watkins rush for 5 yards to the OAK0, TOUCHDOWN, clock 06:56.	
1-0	OAK03	Brewer kick attempt failed.	
		Oakland 9, Whitehaven 6	
1-0	WHITE40	PENALTY OAK unsportsmanlike conduct (Moton) 15 yards to the OAK45. 14 plays, 64 yards, 2:35	

Brewer kickoff 21 yards to the OAK24, Cauthen return 0 yards to the OAK24.

#### OAKLAND drive start at 06:56.

1-10 OAK24	Matthews rush for 8 yards to the OAK32 (Tillman).
------------	---

2-2	OAK32	La. Patterson rush for 4 yards to the OAK36, 1ST DOWN OAK, out-of-bounds (Eason).
-----	-------	---

- 1-10 OAK36 La. Patterson rush for 1 yard to the OAK37 (Geter).
- 2-9 OAK37 La. Patterson rush for 6 yards to the OAK43 (Thacker).
- 3-3 OAK43 Matthews rush for no gain to the OAK43 (Smith).
- 4-3 OAK43 Timeout Oakland, clock 04:07.
- 4-3 OAK43 Taylor punt 37 yards to the WHITE20, downed.

5 plays, 19 yards, 2:59

R

R P

#### WHITEHAVEN drive start at 03:57.

VVIIIEI		
1-10	WHITE20	Watkins rush for 6 yards to the WHITE26 (B. Turner).
2-4	WHITE26	PENALTY WHITE false start (Clifton) 5 yards to the WHITE21.
2-9	WHITE21	Mosby rush for 60 yards to the OAK19, 1ST DOWN WHITE, out-of-bounds (Moton).
1-10	OAK19	Mosby pass complete to M. Johnson for 10 yards to the OAK9, 1ST DOWN WHITE (B. Turner).
1-0	OAK09	Watkins rush for 6 yards to the OAK3 (Cauthen).
2-0	OAK03	Mosby rush for 3 yards to the OAK0, TOUCHDOWN, clock 02:01.
1 0	041400	

1-0 OAK03 Brewer kick attempt failed, PENALTY OAK roughing the kicker 2 yards to the OAK1, NO PLAY.

1-0 OAK01 Watkins rush attempt failed.

#### Oakland 9, Whitehaven 12

5 plays, 80 yards, 1:56

Brewer kickoff 26 yards to the OAK34, B. Turner return 0 yards to the OAK34.

#### OAKLAND drive start at 02:01.

•••••			
1-10	OAK34	Matthews pass complete to Stevens for 14 yards to the OAK48, 1ST DOWN OAK (R. Williams), PENALTY WHITE roughing passer 15 yards to the WHITE37, 1ST DOWN OAK.	Ρ
1st and	10.		
1-10	WHITE37	PENALTY OAK false start (Boone) 6 yards to the WHITE43.	
1-16	WHITE43	Matthews pass complete to Stevens for 6 yards to the WHITE37 (Miller).	
2-10	WHITE37	Matthews pass incomplete to Rooks (Whitmore), QB hurry by Whitmore.	
3-10	WHITE37	Matthews pass complete to Stevens for loss of 8 yards to the WHITE45, out-of-bounds (Gray).	
4-18	WHITE45	Timeout Oakland, clock 00:47.	
4-18	WHITE45	Timeout Oakland, clock 00:47.	
4-18	WHITE45	Matthews sacked for loss of 4 yards to the WHITE49 (Wilson), fumble by Matthews recovered by WHITE Smith	
		at WHITE46.	

- WHITEHAVEN drive start at 00:40.1-10WHITE46Timeout Whitehaven, clock 00:40.1-10WHITE46TEAM rush for loss of 2 yards to the WHITE44.2-12WHITE44End of game, clock 00:00.

1 plays, -2 yards, 0:40

Oakland 9, Whitehaven 12											
Time 1st Downs Conversions											
Quarter Summary	Score	Poss	R	Ρ	Х	т	3rd	4th	Rushing	Passing	Penalties
Oakland	0	06:49	1	2	1	4	1-4	0-1	9-31	4-6-0-23	4-38
Whitehaven	12	05:11	2	4	0	6	1-3	2-2	11-110	4-9-0-47	4-30

#### **Quickie Statistics (4th Quarter only)** Oakland vs. Whitehaven (12/3/2016 at Cookeville, Tenn.)

	ΟΑΚ	WHITE
Score	0	12
FIRST DOWNS	4	6
RUSHES-YARDS (NET)	9-31	11-110
PASSING-YARDS (NET)	23	47
Passes Att-Comp-Int	6-4-0	9-4-0
TOTAL OFFENSE PLAYS-YARDS	15-54	20-157
Fumble Returns-Yards	0-0	1-0
Punt Returns-Yards	0-0	1-0
Kickoff Returns-Yards	2-0	0-0
Interception Returns-Yards	0-0	0-0
Punts (Number-Avg)	2-28.0	-
Fumbles-Lost	1-1	0-0
Penalties-Yards	4-38	4-30
Possession Time	06:49	05:11
Third-Down Conversions	1-4	1-3
Fourth-Down Conversions	0-1	2-2

Whitehaven

V-H 9-6 9-12

# Oakland

Rushing	N	lo. Ga	ain Loss	Net	TD	Avg	Lg	Rushing	No.	Gain	Loss	Net	TD	Avg	Lg
.a. Patterson		4 2	22 0	22	0	5.5	11	Watkins	7	37	0	37	1	5.3	
Roper		1	0 -3	-3	0	-3		Mosby	3	75	0	75	1	25	6
Matthews		3	13 0	13	0	4.3	8								
Passing		C-A-I	Yds <sup>-</sup>	TD	Lg	S	ack	Passing		C-A-I	Yds	TD	Lg	9	Sacl
Matthews		4-6-0	19		14		0	Mosby		4-9-0	47	0	21		1
Receiving		No.	Yards	TD	т	gt	Lg	Receiving		No.	Yard	ls	TD	Tgt	L
Stevens		3	12	0		3	14	M. Johnson		2	1	15	0	4	1
Gamble		0	0	0		1		Richardson		2	Э	32	0	2	2
Rooks		1	11	0		2	11	Garrett		0		0	0	1	
Punting	No.	Yds	Avg	Lng	In	20	тв	Punting	No	. Yds	Avg	Lr	ng	In20	т
Taylor	2	56	28.0	37		0	0								
Punt Returns			No.	Yard	s 1	٢D	Lg	Punt Returns			No.	Ya	ards	TD	L
Punt Returns			No.	Yard	s 1	ſD	Lg	<b>Punt Returns</b> R. Williams			<b>No.</b>	Ya	ards 0	<b>TD</b> 0	L
			No.	Yard Yard	-	rd rd	Lg Lg				-				
Kick Returns				Yard	-			R. Williams			1		0	0	
<b>Kick Returns</b> B. Turner			No.	Yard	s 1	ſD	Lg	R. Williams			1		0	0	
<b>Kick Returns</b> B. Turner Cauthen		JA-A	<b>No.</b>	Yard	<b>s 1</b> 0	<b>FD</b> 0 0	<b>Lg</b> 0	R. Williams	UA		1		0	0 <b>TD</b>	L
Kick Returns B. Turner Cauthen Tackles		<b>JA-A</b> 2-0	<b>No.</b> 1 1	Yard	<b>s 1</b> 0 0	<b>D</b> 0 0	<b>Lg</b> 0 0	R. Williams Kick Returns	UA	<b>A</b> 2-0	1 No.	Yi	0 ards Sac	0 <b>TD</b>	L
Kick Returns B. Turner Cauthen Tackles Cauthen			No. 1 1 Total	Yard	s 1 0 0 Sacks	<b>FD</b> 0 0	<b>Lg</b> 0 0 TFL	R. Williams Kick Returns Tackles	UA		1 No. Total	Yi	0 ards Sac	0 TD ks	
Kick Returns B. Turner Cauthen Tackles Cauthen B. Turner		2-0	<b>No.</b> 1 1 <b>Total</b> 2.0	Yard	s 1 0 0 5acks 0.0	<b>FD</b> 0 0	<b>Lg</b> 0 0 <b>TFL</b> 0.0	R. Williams Kick Returns Tackles Tillman	UA	2-0	1 No. Total 2.0	Ya	0 ards Sac	0 TD ks 0.0	L TF 0.
Kick Returns B. Turner Cauthen Tackles Cauthen B. Turner Cantrell		2-0 2-0	No. 1 1 Total 2.0 2.0	Yard	s 1 0 0 5acks 0.0 0.0	<b>FD</b> 0 0 <b>-</b> 0	Lg 0 0 0 <b>TFL</b> 0.0 0.0	R. Williams Kick Returns Tackles Tillman Eason	UA	2-0 2-1	1 No. Total 2.0 2.5	Ya	0 ards Sac	0 TD ks 0.0 0.0	L TF 0. 1.
Kick Returns B. Turner Cauthen Tackles Cauthen B. Turner Cantrell Onwumere	L.	2-0 2-0 1-0 1-0	No. 1 1 Total 2.0 2.0 1.0	Yard	s 1 0 0 5acks 0.0 0.0 0.0	<b>FD</b> 0 0 <b>-</b> 0	Lg 0 0 <b>TFL</b> 0.0 0.0 0.0	R. Williams Kick Returns Tackles Tillman Eason Smith	UA	2-0 2-1 1-1	1 No. Total 2.0 2.5 1.5	Ya	0 ards Sac	0 TD ks 0.0 0.0 0.0 0.0	

4th 02:01 WHITE - Mosby 3 yd TD RUSH 5-80 1:56

# 2015 Class 6A State Football Playoffs

November 6 - December 5, 2015





Notes:

All times are local time. In all play-off games the higher seed shall host in the first, second, and third round of the playoffs. In the semifinals in odd-numbered years the top team in each bracket shall be the host team. If

two teams from the same region meet in the semifinal round, the team seeded higher in the region standings shall host.

November 7 - December 6, 2014





Notes:

November 8 - December 7, 2013





November 2 - December 1, 2012





November 4 - December 3, 2011





November 5 - December 4, 2010





Notes:

November 6 - December 5, 2009





November 7 - December 6, 2008





	Date: De	Oakland ( c 6, 2008 • Site: Murfr	eesboro,	ΤN	<ul> <li>Sta</li> </ul>	dium	: Floyd		dance:			
		Score by Quarte		2	3	4	Score					
		Oakland Franklin	6 7	7 0	0 0	7 6	20 13					
ടററ	RING SUMMA		,	U	U	0	13	,	OAK -FRANK			
		Lee, Keylo 27 yd pass fr	om Nichol	s. Gra	aham	(Char	ouis. Na	than kick)				
				-,				TOP 3:16	0 - 7			
	02:09 OAK	Bass, Sam 44 yd run (H	ass, Sam 44 yd run (Hornsby, Trevor kick failed)									
					11 pla	ys, 84	4 yards,	TOP 6:35	6 - 7			
2nd	06:14 OAK	Bass, Sam 3 yd run (Ho	rnsby, Tre	vor k	ick)							
					4 pla	iys, 1	9 yards,	TOP 1:25	13 - 7			
4th	07:11 FRANK	Ford, Alex 16 yd run (Cł	napuis, Na	than	kick f	ailed)						
					7 pla	ys, 4	5 yards,	TOP 3:13	13 - 13			
	00:09 OAK	Bass, Sam 1 yd run (Ho	rnsby, Tre		-							
					15 pla	ys, 72	2 yards,	TOP 7:02	20 - 13			
	Referee: L. H Martin • Bao Temperature: Offensive M	7:07 PM • End of Game: 9: [utchinson • Umpire: Doug ] ck judge: Scott Held • Field 40 • Wind: 8 at SW • Weat VP: #6 - Sam Bass, Oakland VP: #48 - Nick Gordon, Fran	Dillinger • judge: E. G her: Cloudy	Lines Juthrie	man:	Shelby	Miller •					

# **Team Statistics**

#### Team Statistics (Final) 2008 Blue Cross Bowl

2008 Blue Cross B			
Oakland vs Franklin (Dec 6, 2008 a			V)
Team Totals		FRANK	
FIRST DOWNS	16	15	
Rushing	16	7	
Passing	0	8	
Penalty	0	0	
NET YARDS RUSHING	270	149	
Rushing Attempts	58	26	
Average Per Rush	4.7	5.7	
Rushing Touchdowns	3	1	
Yards Gained Rushing	288	151	
Yards Lost Rushing	18	2	
NET YARDS PASSING	0	129	
Completions-Attempts-Int	0-2-0	10-13-0	
Average Per Attempt	0.0	9.9	
Average Per Completion	0.0	12.9	
Passing Touchdowns	0	1	
TOTAL OFFENSE YARDS	270	278	
Total offense plays	60	39	
Average Gain Per Play	4.5	7.1	
Fumbles: Number-Lost	2-0	2-2	
Penalties: Number-Yards	6-46	3-16	
PUNTS-YARDS	2-65	0-0	
Average Yards Per Punt	32.5	0.0	
Net Yards Per Punt	30.0	0.0	
Inside 20	0	0	
50+ Yards	0	0	
Touchbacks	0	0	
Fair catch	0	0	
KICKOFFS-YARDS	4-132	3-145	
Average Yards Per Kickoff	33.0	48.3	
Net Yards Per Kickoff	25.0	36.7	
Touchbacks	0	0	
Punt returns: Number-Yards-TD	0-0-0	1-5-0	
Average Per Return	0.0	5.0	
Kickoff returns: Number-Yds-TD	3-35-0	4-32-0	
Average Per Return	11.7	8.0	
Interceptions: Number-Yds-TD	0-0-0	0-0-0	
Fumble Returns: Number-Yds-TD	2-56-0	0-0-0	
Miscellaneous Yards	0	0	
Possession Time	29:18	18:33	
1st Quarter	6:35	5:25	
2nd Quarter	8:17	3:43	
3rd Quarter	5:48	6:12	
4th Quarter	8:38	3:13	
Third-Down Conversions	7 of 13		
Fourth-Down Conversions	2 of 3		
Red-Zone Scores-Chances	2-3	1-2	
Sacks By: Number-Yards	0-0	0-0	
PAT Kicks	2-3	1-2	
Field Goals	0-0	0-0	
		-	

**Individual Statistics** 

#### Individual Statistics (Final) 2008 Blue Cross Bowl Oakland vs Franklin (Dec 6, 2008 at Murfreesboro, TN) Oakland Franklin

		annan					
RUSHING	No.	Gain	Loss	Net	TD	Lg	Avg.
Valentine, P.	28	122	5	117	0	16	4.2
Bass, Sam	15	111	0	111	3	44	7.4
Nelson, B.J.	11	48	11	37	0	9	3.4
Frasier, Dre	3	7	0	7	0	3	2.3
TEAM	1	0	2	-2	0	0	-2.0
Totals	58	288	18	18 270		44	4.7
PASSING C	mp-A	tt-In	t Yds	TD	Long	g Sa	ack
Adams, C.	0-2	2-0	0	0	(	С	0
Totals	0-2	2-0	0	0	(	C	0
RECEIVING	No.	Yds 1	ſD Lg				
Totals	0	0	0 0				

No. Yds Avg Long In20 TB

37

37

2

1

3

Kickoffs

No Yds Lg No Yds Lg No Yds Lg

19 16

16 16

35 16

0

0 0

0

0

0 0

0 0

0 0

0 0

0

0 0

0 0

Intercept

0

0 0

0

0

0

0

117

111

56

16

7

-2

305

0

0

65 32.5

2 65 32.5

**Punts** 

0 0

0 0

0

ALL PURPOSE Rush Rcv KR PR IR Total

0

0 0

0 0

0 16

0 0

0 0

0 19

0 35

PUNTING

Nelson, B.J.

Totals...

RETURNS Nelson, B.J.

Wade, Deion

Valentine, P.

Bass, Sam

Nelson, B.J.

Wade, Deion

Frasier, Dre

TEAM

Totals...

Totals...

ALL

2

0

0

0

117

111

37

0

7

-2

270

FIELD GOAL ATTEMPTS

RUSHING	No.	Gain	Loss	Net	TD	Lg	Avg.
Ford, Alex	20	103	1	102	1	16	5.1
Lee, Keylo	6	48	1	47	0	29	7.8
Totals	26	151	2	149	1	29	5.7

	_			_			_
PASSING	Cm	p-Att	-Int	Yds	5 TD	Long	Sac
Nichols, Graham	1	0-13-	0	129	) 1	27	
Totals	1	0-13-	0	129	) 1	27	
RECEIVING	No.	Yds	TD	Lg			
Lee, Keylo	3	50	1	27			
Eaton, Jarriell	3	46	0	17			
Kibler, Danny	1	18	0	18			
Starnes, Jamal	1	9	0	9			
Sellers, Ramsey	1	7	0	7			
Ford, Alex	1	-1	0	0			
Totals	10	129	1	27			
PUNTING No.	Yds	Avg	Lon	g Ir	120	ТВ	
Totals 0	0	0.0		0	0	0	

	F	Pun	ts		K	icko	ffs	5	Int	terce	pt
ALL RETURNS	No	Yd	s I	Lg	No	Yds	5	Lg	No	Yds	Lg
Ford, Alex	1	!	5	5	3	18	3	11	0	0	0
Nathan, Cole	0	(	0	0	1	14	1	14	0	0	0
Totals	1	!	5	5	4	32	2	14	0	0	0
ALL PURPOSE	Ru	sh	Ro	cv	KR	PR	H	<b>२</b> -	Total	1	
Ford, Alex	1	02		-1	18	5	(	0	124		
Lee, Keylo		47	Ę	50	0	0	(	0	97		
Eaton, Jarriell		0	2	46	0	0	(	0	46	•	
Kibler, Danny		0	1	18	0	0	(	0	18	6	
Nathan, Cole		0		0	14	0	(	0	14		
Starnes, Jamal		0		9	0	0	(	0	9	)	
Sellers, Ramsey		0		7	0	0	(	0	7		
Totals	1	49	12	29	32	5	(	0	315		
FIELD GOAL A	TTE	MP	٢S								

KICKOFFS	No.	Yds	ΤВ	ОВ	Avg.	
Hornsby, Trevor	4	132	0	0	33.0	

KICKOFFS	No.	Yds	ΤВ	ОВ	Avg.
Gentry, John	3	145	0	0	48.3

FUMBLES: Oakland-Nelson, B.J. 2-0. Franklin-Lee, Keylo 1-1; Ford, Alex 1-1.

Drive Chart Drive Chart (Final) 2008 Blue Cross Bowl Oakland vs Franklin (Dec 6, 2008 at Murfreesboro, TN)

	Drive Started				Drive Ended					Consumed			
Team	Qtr	Spot	Time	Obtain	ed	Spot	Tim	е	Нο	v Lost	PI-Yds	TOP	RZ
OAK	1st	016	08:44	Kickoff		F00	02:0	9 *	ΤΟ	ICHDOWI	N 11-84	6:35	
OAK	2nd	F40	11:47	Fumble		F20	07:5	1	Dov	/ns	10-20	3:56	#
OAK	2nd	F19	07:39	Fumble		F00	06:1	4 *	ΤΟ	ICHDOWI	N 4-19	1:25	#
OAK	2nd	033	02:56	Downs		O45	00:0	0	End	of half	9-12	2:56	
OAK	3rd	026	12:00	Kickoff		049	06:4	9	Pun	t	8-23	5:11	
OAK	3rd	009	00:37	Downs		013	10:2	4	Pun	t	3-4	2:13	
OAK	4th	028	07:11	Kickoff		F00	00:0	9 *	τοι	ICHDOWI	N 15-72	7:02	#
FRANK	1st	F41	12:00	Kickoff		000	08:4	4 *	TOL	ICHDOWI	N 7-59	3:16	
FRANK	1st	F44	02:09	Kickoff		012	11:4	7	Fum	nble	5-44	2:22	
FRANK	2nd	F20	07:51	Downs		F22	07:3	9	Fum	nble	2-2	0:12	
FRANK	2nd	F27	06:14	Kickoff		O33	02:5	6	Dov	/ns	6-40	3:18	
FRANK	3rd	F40	12:00	Possess	ion	F40	12:0	0	Kick	off	0-0	0:00	
FRANK	3rd	F23	06:49	Punt		009	00:3	7	Dov	/ns	11-68	6:12	#
FRANK	4th	O45	10:24	Punt		000	07:1	1 *	τοι	ICHDOWI	N 7-45	3:13	#
FRANK	4th	F28	00:09	Kickoff		F42	00:0	0	0:0	C	1-14	0:00	
				1st	2n	nd	3rd	4t	h	1st	2nd		
Oakl	and			Qtr	Q	tr	Qtr	Qt	r	Half	Half	Tota	I
Time	of po	ssessi	on	06:35	08:	17 0	5:48	08:3	38	14:52	14:26	29:18	3
3rd D	own	Convei	rsions	1/2	2/	4	1/2	3/5	5	3/6	4/7	7/13	

Arme of possession06:3508:1705:483rd Down Conversions1/22/41/2Average field position016F420174th Down Conversions1/10/10/0

	1st	2nd	3rd	4th	1st	2nd	
Franklin	Qtr	Qtr	Qtr	Qtr	Half	Half	Total
Time of possession	05:25	03:43	06:12	03:13	09:08	09:25	18:33
3rd Down Conversions	1/1	0/1	0/1	2/2	1/2	2/3	3/5
Average field position	F42	F23	F23	O45	F33	F39	F35
4th Down Conversions	0/0	0/1	0/1	0/0	0/1	0/1	0/2

028

1/1

047

1/2

021

1/1

036

2/3

Drive Ch						art (By Quarter)					
		Dri	ve Stai	rted		Driv	еE	Consu			
Team	Qtr	Spot	Time	Obtained	Spot	Time		How Lost	PI-Yds	ТОР	RZ
FRANK	1st	F41	12:00	Kickoff	000	08:44	*	TOUCHDOWN	7-59	3:16	
OAK	1st	016	08:44	Kickoff	F00	02:09	*	TOUCHDOWN	11-84	6:35	
FRANK	1st	F44	02:09	Kickoff	012	11:47		Fumble	5-44	2:22	
OAK	2nd	F40	11:47	Fumble	F20	07:51		Downs	10-20	3:56	#
FRANK	2nd	F20	07:51	Downs	F22	07:39		Fumble	2-2	0:12	
OAK	2nd	F19	07:39	Fumble	F00	06:14	*	TOUCHDOWN	4-19	1:25	#
FRANK	2nd	F27	06:14	Kickoff	O33	02:56		Downs	6-40	3:18	
OAK	2nd	O33	02:56	Downs	045	00:00		End of half	9-12	2:56	
FRANK	3rd	F40	12:00	Possession	F40	12:00		Kickoff	0-0	0:00	
OAK	3rd	026	12:00	Kickoff	049	06:49		Punt	8-23	5:11	
FRANK	3rd	F23	06:49	Punt	009	00:37		Downs	11-68	6:12	#
OAK	3rd	009	00:37	Downs	013	10:24		Punt	3-4	2:13	
FRANK	4th	O45	10:24	Punt	000	07:11	*	TOUCHDOWN	7-45	3:13	#
OAK	4th	028	07:11	Kickoff	F00	00:09	*	TOUCHDOWN	15-72	7:02	#
FRANK	4th	F28	00:09	Kickoff	F42	00:00		0:00	1-14	0:00	

# Defensive Statistics Defensive Statistics (Final) 2008 Blue Cross Bowl Oakland vs Franklin (Dec 6, 2008 at Murfreesboro, TN) ## Oakland Solo Ast Total TFL/Yds FF FR-Yds Int-Yds BrUp Blkd Sack/Yds QBH

##	Oakland	2010	AST	TUtal	IFL/ TUS	FF	FR-TUS	mit-rus	ыор	DIKU	Sack/Yds	ОВН
13	Barnes, Zach	3	4	7								
7	Keeling, Joell	3	2	5	1.0/1							
5	Nelson, B.J.	4		4								
78	Barrett, Derek	3	1	4								
21	Wade, Deion	3	1	4			1-53					
9	Amey, Anthony	2	2	4	1.0/1							
62	McAdoo, Tim	3		3								
57	Murray, Austin	2	1	3								
52	Coffey, Darius		3	3								
6	Bass, Sam	1	1	2	1.0/1							
4	Mayberry, T		2	2								
48	Sharp, Tony		2	2								
8	McAdoo, Darius	1		1		1						
25	Hargis, Jarrod	1		1								
20	Mitchell, Buddy		1	1			1-3					
##	Franklin	Solo	Ast	Total	TFL/Yds	FF	FR-Yds	Int-Yds	BrUp	Blkd	Sack/Yds	QBH
22	Jones, Jonny	5	7	12	0.5/1							
48	Gordon, Nick	7	4	11								
40	Nathan, Cole	6	3	9	1 0 /0							
	Nathan, coic	0	3	9	1.0/3	•	•	•	•	•		•
15	Sellers, Ramsey	6 4	3 4	9 8	1.0/3 1.0/3	1		•	•			·
15 58		-		-		1			· ·	•		•
	Sellers, Ramsey	4	4	8		1	• • •		• • •			· · ·
58	Sellers, Ramsey Wilson, Timmy	4 5	4 1	8 6		1	· · ·	· · ·	• • • •	· · ·	· · ·	· · ·
58 8	Sellers, Ramsey Wilson, Timmy Starnes, Jamal	4 5 4	4 1 2	8 6 6		1	• • • •	· · · ·	· · · ·	· · ·	• • • •	· · ·
58 8 41	Sellers, Ramsey Wilson, Timmy Starnes, Jamal Howard, Hunter	4 5 4 1	4 1 2 3	8 6 6 4		1		• • • • •	· · · · 1	· · · ·	• • • • •	· · · ·
58 8 41 24	Sellers, Ramsey Wilson, Timmy Starnes, Jamal Howard, Hunter Zegel, Daniel	4 5 4 1 2	4 1 2 3 1	8 6 6 4 3		1	• • • • •		· · · 1	· · · ·	• • • • • •	· · · · ·
58 8 41 24 57	Sellers, Ramsey Wilson, Timmy Starnes, Jamal Howard, Hunter Zegel, Daniel Jervis, J.D.	4 5 4 1 2 1	4 1 2 3 1 2	8 6 4 3 3	1.0/3	1		· · · ·	· · · 1 ·	· · · · ·		· · · · · ·
58 8 41 24 57 27	Sellers, Ramsey Wilson, Timmy Starnes, Jamal Howard, Hunter Zegel, Daniel Jervis, J.D. Zegel, Joseph	4 5 4 1 2 1	4 1 2 3 1 2 3	8 6 4 3 3 3	1.0/3	1		· · · · ·		· · · · · · · · · · · · · · · · · · ·	· · · · · ·	· · · · · · · · · · · · · · · · · · ·
58 8 41 24 57 27 54	Sellers, Ramsey Wilson, Timmy Starnes, Jamal Howard, Hunter Zegel, Daniel Jervis, J.D. Zegel, Joseph Woodall, Ben	4 5 4 1 2 1 2	4 1 2 3 1 2 3	8 6 4 3 3 3 2	1.0/3	· 1 · · · · ·		· · · · ·	· · · · · · · · · · · · · · · · · · ·	· · · · · · · · · · · · · · · · · · ·	• • • • • • • • • • • • • • • • • • •	· · · · · · · · · · · · · · · · · · ·
58 8 41 24 57 27 54 28	Sellers, Ramsey Wilson, Timmy Starnes, Jamal Howard, Hunter Zegel, Daniel Jervis, J.D. Zegel, Joseph Woodall, Ben Nall, Hunter	4 5 4 1 2 1 2	4 1 2 3 1 2 3	8 6 4 3 3 3 2 2	1.0/3	· 1 · · · · · · · · · · · · · · · · · ·		· · · · ·	· · · · · · · · · · · · · · · · · · ·		· · · · · · ·	· · · · · · · · · · · · · · · · · · ·
58 8 41 24 57 27 54 28 4	Sellers, Ramsey Wilson, Timmy Starnes, Jamal Howard, Hunter Zegel, Daniel Jervis, J.D. Zegel, Joseph Woodall, Ben Nall, Hunter Ford, Alex	4 5 4 1 2 1 2 1	4 1 2 3 1 2 3	8 6 4 3 3 2 2 1	1.0/3	· 1 · · · · · · · · · · · · · · · · · ·	· · · · · · ·	· · · · · · · ·	· · · · · · · · · · · · · · · · · · ·			· · · · · · · · · · · · · · · · · · ·

# Participation Report

# Participation Report (Final) 2008 Blue Cross Bowl

#### Oakland vs Franklin (Dec 6, 2008 at Murfreesboro, TN)

**Oakland**: 2-Hornsby, Trevor, 4-Mayberry, T, 5-Nelson, B.J., 6-Bass, Sam, 7-Keeling, Joell, 8-McAdoo, Darius, 9-Amey, Anthony, 13-Barnes, Zach, 16-Adams, C., 20-Mitchell, Buddy, 21-Wade, Deion, 25-Hargis, Jarrod, 34-Valentine, P., 39-Frasier, Dre, 48-Sharp, Tony, 52-Coffey, Darius, 57-Murray, Austin, 62-McAdoo, Tim, 78-Barrett, Derek.

**Franklin**: 1-Eaton, Jarriell, 4-Ford, Alex, 5-Lee, Keylo, 8-Starnes, Jamal, 9-Nichols, Graham, 15-Sellers, Ramsey, 16-Chapuis, Nathan, 22-Jones, Jonny, 24-Zegel, Daniel, 27-Zegel, Joseph, 28-Nall, Hunter, 29-See, Jordan, 38-Leach, Brandon, 40-Nathan, Cole, 41-Howard, Hunter, 48-Gordon, Nick, 54-Woodall, Ben, 55-Gentry, John, 57-Jervis, J.D., 58-Wilson, Timmy, 81-Kibler, Danny.

#### **Box Score**

Box Score (Final) Oakland vs Franklin (Dec 6, 2008 at Murfreesboro, TN) Score by Quarters 1 2 3 4 Score \_\_\_\_\_ \_ \_ \_ \_ \_ 6 7 0 7 - 20 Oakland.... Record: (14-1) Franklin..... 7 0 0 6 - 13 Record: (13-2) Scoring Summary: 1st 08:44 FRANK - Lee, Keylo 27 yd pass from Nichols, Graham (Chapuis, Nathan kick), 7-59 3:16, OAK 0 - FRANK 7 02:09 OAK - Bass, Sam 44 yd run (Hornsby, Trevor kick failed), 11-84 6:35, OAK 6 -FRANK 7 2nd 06:14 OAK - Bass, Sam 3 yd run (Hornsby, Trevor kick), 4-19 1:25, OAK 13 - FRANK 7 4th 07:11 FRANK - Ford, Alex 16 yd run (Chapuis, Nathan kick failed), 7-45 3:13, OAK 13 - FRANK 13 00:09 OAK - Bass, Sam 1 yd run (Hornsby, Trevor kick), 15-72 7:02, OAK 20 - FRANK 13 FRANK OAK FIRST DOWNS..... 16 15 RUSHES-YARDS (NET)..... 58-270 26-149 PASSING YDS (NET)..... 0 129 Passes Att-Comp-Int..... 2-0-0 13-10-0 TOTAL OFFENSE PLAYS-YARDS..... 60-270 39-278 Fumble Returns-Yards..... 2-56 0 - 0Punt Returns-Yards..... 0 - 01-5 Kickoff Returns-Yards..... 3-35 4-32 Interception Returns-Yards.... 0-0 0-0 Punts (Number-Avg)..... 2-32.5 0-0.0 Fumbles-Lost.... 2-0 2-2 Penalties-Yards.... 6-46 3-16 Possession Time..... 29:18 18:33 7 of 13 Third-Down Conversions..... 3 of 5 Fourth-Down Conversions..... 2 of 3 0 of 2 Red-Zone Scores-Chances..... 2-3 1-2 0-0 0 - 0Sacks By: Number-Yards..... RUSHING: Oakland-Valentine, P. 28-117; Bass, Sam 15-111; Nelson, B.J. 11-37; Frasier, Dre 3-7; TEAM 1-minus 2. Franklin-Ford, Alex 20-102; Lee, Keylo 6-47. PASSING: Oakland-Adams, C. 0-2-0-0. Franklin-Nichols, Graham 10-13-0-129. RECEIVING: Oakland-. Franklin-Lee, Keylo 3-50; Eaton, Jarriell 3-46; Kibler, Danny 1-18; Starnes, Jamal 1-9; Sellers, Ramsey 1-7; Ford, Alex 1-minus 1. **INTERCEPTIONS:** Oakland-None. Franklin-None. FUMBLES: Oakland-Nelson, B.J. 2-0. Franklin-Ford, Alex 1-1; Lee, Keylo 1-1. Stadium: Floyd Attendance: 0 Kickoff time: 7:07 PM End of Game: 9:28 PM Total elapsed time: 2:21 Officials: Referee: L. Hutchinson; Umpire: Doug Dillinger; Linesman: Shelby Miller; Line judge: Janson Martin; Back judge: Scott Held; Field judge: E. Guthrie ECO; Scorer: Layman/Morris; Temperature: 40 Wind: 8 at SW Weather: Cloudy Offensive MVP: #6 - Sam Bass, Oakland Defensive MVP: #48 - Nick Gordon, Franklin

Oakland vs Franklin (Dec 6, 2008 at Murfreesboro, TN)

SACKS (UA-A): Oakland-None. Franklin-None.

**TACKLES (UA-A):** Oakland-Barnes, Zach 3-4; Keeling, Joell 3-2; Nelson, B.J. 4-0; Barrett, Derek 3-1; Wade, Deion 3-1; Amey, Anthony 2-2; McAdoo, Tim 3-0; Murray, Austin 2-1; Coffey, Darius 0-3; Bass, Sam 1-1; Sharp, Tony 0-2; Mayberry, T 0-2; Hargis, Jarrod 1-0; McAdoo, Darius 1-0; Mitchell, Buddy 0-1. Franklin-Jones, Jonny 5-7; Gordon, Nick 7-4; Nathan, Cole 6-3; Sellers, Ramsey 4-4; Wilson, Timmy 5-1; Starnes, Jamal 4-2; Howard, Hunter 1-3; Zegel, Daniel 2-1; Jervis, J.D. 1-2; Zegel, Joseph 0-3; Woodall, Ben 2-0; Nall, Hunter 0-2; Lee, Keylo 1-0; Ford, Alex 1-0; See, Jordan 1-0; Leach, Brandon 1-0.

#### Player participation:

Oakland: 2-Hornsby, Trevor, 4-Mayberry, T, 5-Nelson, B.J., 6-Bass, Sam, 7-Keeling, Joell, 8-McAdoo, Darius, 9-Amey, Anthony, 13-Barnes, Zach, 16-Adams, C., 20-Mitchell, Buddy, 21-Wade, Deion, 25-Hargis, Jarrod, 34-Valentine, P., 39-Frasier, Dre, 48-Sharp, Tony, 52-Coffey, Darius, 57-Murray, Austin, 62-McAdoo, Tim, 78-Barrett, Derek. Franklin: 1-Eaton, Jarriell, 4-Ford, Alex, 5-Lee, Keylo, 8-Starnes, Jamal, 9-Nichols, Graham, 15-Sellers, Ramsey, 16-Chapuis, Nathan, 22-Jones, Jonny, 24-Zegel, Daniel, 27-Zegel, Joseph, 28-Nall, Hunter, 29-See, Jordan, 38-Leach, Brandon, 40-Nathan, Cole, 41-Howard, Hunter, 48-Gordon, Nick, 54-Woodall, Ben, 55-Gentry, John,

57-Jervis, J.D., 58-Wilson, Timmy, 81-Kibler, Danny.

# Play-by-Play Summary

#### Play-by-Play Summary 2008 Blue Cross Bowl Oakland vs Franklin (Dec 6, 2008 at Murfreesboro, TN) 1st Quarter

	Hornsby, Trevor kickoff 30 yards to the FRANK30, Ford, Alex return 11 yards to the FRANK41
(Mitchell, Buddy; Barne	
	I Ford, Alex rush for 4 yards to the FRANK45 (Barrett, Derek).
	5 Nichols, Graham pass complete to Sellers, Ramsey for 7 yards to the OAK48, <b>1ST DOWN</b>
FRANK (Nelson, B.J.).	
	Ford, Alex rush for 6 yards to the OAK42 (Murray, Austin).
	Nichols, Graham pass complete to Lee, Keylo for 10 yards to the OAK32, <b>1ST DOWN</b>
FRANK (Keeling, Joell)	
	Ford, Alex rush for 6 yards to the OAK26 (Amey, Anthony; Keeling, Joell).
Frank 2-4 at Oak26	
Frank 3-5 at Oak27	Nichols, Graham pass complete to Lee, Keylo for 27 yards to the OAKO, <b>1ST DOWN FRANK</b> ,
TOUCHDOWN, clock 08	
	Chapuis, Nathan kick attempt good. Franklin 7, Oakland 0
	Drive: 7 plays, 59 yards, TOP 03:16
	Gentry, John kickoff 47 yards to the OAK13, Nelson, B.J. return 3 yards to the OAK16 (Leach,
Brandon).	Gentry, John Rickon 47 yards to the OAK13, Nelson, B.J. Teturn 5 yards to the OAK10 (Leach,
Oak 1-10 at Oak16	OAKLAND drive start at 08:44.
Oak 1-10 at Oak16	
Oak 2-6 at Oak20	Valentine, P. rush for 6 yards to the OAK26, <b>1ST DOWN OAK</b> (Zegel, Joseph; Howard,
Hunter).	
Oak 1-10 at Oak26	PENALTY OAK delay of game 5 yards to the OAK21.
Oak 1-15 at Oak21	Valentine, P. rush for no gain to the OAK21 (Sellers, Ramsey).
Oak 2-15 at Oak21	Bass, Sam rush for 9 yards to the OAK30 (Sellers, Ramsey; Zegel, Joseph).
Oak 3-6 at Oak30	Bass, Sam rush for 5 yards to the OAK35 (Wilson, Timmy).
Oak 4-1 at Oak35	Bass, Sam rush for 6 yards to the OAK41, <b>1ST DOWN OAK</b> (Starnes, Jamal; Howard,
Hunter).	
Oak 1-10 at Oak41	Valentine, P. rush for 3 yards to the OAK44 (Zegel, Daniel; Nall, Hunter).
Oak 2-7 at Oak44	Nelson, B.J. rush for 2 yards to the OAK46, fumble forced by Sellers, Ramsey, fumble by
Nelson, B.J. recovered	by OAK TEAM at FRANK46, <b>1ST DOWN OAK</b> .
Oak 1-10 at Frank46	5 Nelson, B.J. rush for 1 yard to the FRANK45 (Woodall, Ben).
Oak 2-9 at Frank45	5 Valentine, P. rush for 1 yard to the FRANK44 (Nathan, Cole).
Oak 3-8 at Frank44	Bass, Sam rush for 44 yards to the FRANKO, <b>1ST DOWN OAK</b> , TOUCHDOWN, clock 02:09.
	Hornsby, Trevor kick attempt failed.
	Franklin 7, Oakland 6
	Drive: 11 plays, 84 yards, TOP 06:35
	Hornsby, Trevor kickoff 30 yards to the FRANK30, Nathan, Cole return 14 yards to the
FRANK44 (Hargis, Jarr	
	FRANKLIN drive start at 02:09.
	PENALTY OAK Encroachment 5 yards to the FRANK49.
	P Ford, Alex rush for 5 yards to the OAK46, <b>1ST DOWN FRANK</b> (Wade, Deion; Coffey, Darius).
	Ford, Alex rush for 13 yards to the OAK33, <b>1ST DOWN FRANK</b> (Wade, Deion).
	Ford, Alex rush for 9 yards to the OAK24 (Nelson, B.J.).
Frank 2-1 at Oak24	<b>J</b>
	Drive: 4 plays, 35 yards, TOP 02:22
	Franklin 7, Oakland 6

Franklin 7, Oakland 6

#### 2nd Quarter

Frank 1-10 at Oak21 Start of 2nd quarter, clock 12:00. Frank 1-10 at Oak21 Lee, Keylo rush for 9 yards to the OAK12, fumble by Lee, Keylo recovered by OAK Wade, Deion at OAK12, Wade, Deion for 53 yards to the FRANK35 (Lee, Keylo). Drive: 5 plays, 44 yards, TOP 02:22 Oak 1-10 at Frank35 OAKLAND drive start at 11:47, OAK ball on FRANK40. Oak 1-10 at Frank40 Valentine, P. rush for 7 yards to the FRANK33 (Gordon, Nick). Oak 2-3 at Frank33 Valentine, P. rush for 10 yards to the FRANK23, **1ST DOWN OAK** (Gordon, Nick). Oak 1-10 at Frank23 Nelson, B.J. rush for 9 yards to the FRANK14 (Zegel, Daniel). Oak 2-1 at Frank14 Bass, Sam rush for 2 yards to the FRANK12, **1ST DOWN OAK** (Gordon, Nick; Jervis, J.D.). Oak 1-10 at Frank12 Valentine, P. rush for 2 yards to the FRANK10 (Jones, Jonny). Oak 2-8 at Frank10 Valentine, P. rush for 5 yards to the FRANK5, clock 09:01, PENALTY OAK holding 10 yards to the FRANK15. Oak 2-13 at Frank15 2nd and 13. Oak 2-13 at Frank15 Bass, Sam rush for 11 yards to the FRANK4 (Starnes, Jamal), PENALTY OAK holding 16 yards to the FRANK20. Oak 2-18 at Frank20 2nd and 18. Oak 2-18 at Frank20 Nelson, B.J. rush for loss of 3 yards to the FRANK23 (Nathan, Cole). Oak 3-21 at Frank23 Timeout Oakland, clock 08:06. Oak 3-21 at Frank23 Adams, C. pass incomplete to Mitchell, Buddy (Zegel, Daniel). Oak 4-21 at Frank23 PENALTY OAK delay of game 5 yards to the FRANK28. Oak 4-26 at Frank28 Nelson, B.J. rush for 8 yards to the FRANK20 (Howard, Hunter; Sellers, Ramsey). Drive: 10 plays, 20 yards, TOP 03:56 Frank 1-10 at Frank20 FRANKLIN drive start at 07:51. Frank 1-10 at Frank20 Nichols, Graham pass incomplete to Maurer, Steven. Frank 2-10 at Frank20 Ford, Alex rush for no gain to the FRANK20, fumble forced by McAdoo, Darius, fumble by Ford, Alex recovered by OAK Mitchell, Buddy at FRANK22, Mitchell, Buddy for 3 yards to the FRANK19 (Ford, Alex). Drive: 2 plays, 2 yards, TOP 00:12 Oak 1-10 at Frank19 OAKLAND drive start at 07:39, OAK ball on FRANK19. Oak 1-10 at Frank19 Valentine, P. rush for 9 yards to the FRANK10 (Gordon, Nick). Oak 2-1 at Frank10 Valentine, P. rush for 3 yards to the FRANK7, **1ST DOWN OAK** (Wilson, Timmy). Oak 1-G at Frank07 Valentine, P. rush for 4 yards to the FRANK3 (Nathan, Cole). Oak 2-G at Frank03 Bass, Sam rush for 3 yards to the FRANK0, TOUCHDOWN, clock 06:14. Hornsby, Trevor kick attempt good. Oakland 13, Franklin 7 Drive: 4 plays, 19 yards, TOP 01:25 Hornsby, Trevor kickoff 34 yards to the FRANK26, Ford, Alex return 1 yards to the FRANK27. Frank 1-10 at Frank27 FRANKLIN drive start at 06:14. Frank 1-10 at Frank27 Ford, Alex rush for 4 yards to the FRANK31 (Amey, Anthony; Bass, Sam). Frank 2-6 at Frank31 Lee, Keylo rush for 29 yards to the OAK40, **1ST DOWN FRANK** (Barnes, Zach). Frank 1-10 at Oak40 Ford, Alex rush for 8 yards to the OAK32 (McAdoo, Tim). Frank 2-2 at Oak32 Lee, Keylo rush for no gain to the OAK32 (Keeling, Joell; Coffey, Darius). Ford, Alex rush for loss of 1 yard to the OAK33 (Amey, Anthony). Frank 3-2 at Oak32 Nichols, Graham pass incomplete to Maurer, Steven. Frank 4-3 at Oak33 Drive: 6 plays, 40 yards, TOP 03:18 Oak 1-10 at Oak33 OAKLAND drive start at 02:56. Oak 1-10 at Oak33 Valentine, P. rush for 2 yards to the OAK35 (Nathan, Cole). Oak 2-8 at Oak35 Frasier, Dre rush for 3 yards to the OAK38 (Nathan, Cole; Jones, Jonny). Oak 3-5 at Oak38 Bass, Sam rush for 6 yards to the OAK44, **1ST DOWN OAK** (Gordon, Nick). Oak 1-10 at Oak44 Nelson, B.J. rush for 5 yards to the OAK49 (Gordon, Nick). Frasier, Dre rush for 2 yards to the FRANK49 (Nathan, Cole; Sellers, Ramsey). Oak 2-5 at Oak49 Oak 3-3 at Frank49 Nelson, B.J. rush for 4 yards to the FRANK45, **1ST DOWN OAK** (Gordon, Nick; Sellers, Ramsey). Oak 1-10 at Frank45 Timeout Oakland, clock 00:16. Oak 1-10 at Frank45 Nelson, B.J. rush for loss of 5 yards to the 50 yardline, fumble by Nelson, B.J. recovered by OAK Bass, Sam at OAK47. Oak 2-18 at Oak47 Timeout Oakland, clock 00:09. Oak 2-18 at Oak47 Adams, C. pass incomplete. Oak 3-18 at Oak47 TEAM rush for loss of 2 yards to the OAK45. Oak 4-20 at Oak45 End of half, clock 00:00. Drive: 9 plays, 12 yards, TOP 02:56 Oakland 13, Franklin 7

#### **3rd Quarter**

Oak 4-20 at Oak45 Start of 3rd quarter, clock 12:00. Oak 4-20 at Oak45 Change of possession, FRANK ball on FRANK40, 1st and 10. Drive: 9 plays, 12 yards, TOP 02:56 Frank 1-10 at Frank40 FRANKLIN drive start at 12:00. Gentry, John kickoff 50 yards to the OAK10, Wade, Deion return 16 yards to the OAK26 (See, Jordan). Oak 1-10 at Oak26 OAKLAND drive start at 12:00. Valentine, P. rush for no gain to the OAK26 (Jones, Jonny). Oak 1-10 at Oak26 Oak 2-10 at Oak26 Valentine, P. rush for 5 yards to the OAK31 (Starnes, Jamal). Oak 3-5 at Oak31 Timeout Franklin, clock 11:06. Oak 3-5 at Oak31 Bass, Sam rush for 7 yards to the OAK38, 1ST DOWN OAK (Zegel, Daniel). Oak 1-10 at Oak38 Valentine, P. rush for 8 yards to the OAK46 (Starnes, Jamal). Oak 2-2 at Oak46 Valentine, P. rush for 4 yards to the 50 yardline, **1ST DOWN OAK** (Jones, Jonny; Wilson, Timmy). Oak 1-10 at Oak50 Bass, Sam rush for no gain to the 50 yardline (Wilson, Timmy), PENALTY OAK IM 5 yards to the OAK45, NO PLAY. Oak 1-15 at Oak45 Valentine, P. rush for loss of 3 yards to the OAK42 (Sellers, Ramsey). Oak 2-18 at Oak42 Nelson, B.J. rush for 5 yards to the OAK47 (Woodall, Ben). Oak 3-13 at Oak47 Bass, Sam rush for 2 yards to the OAK49 (Nathan, Cole). Oak 4-11 at Oak49 Nelson, B.J. punt 28 yards to the FRANK23, downed. Drive: 8 plays, 23 yards, TOP 05:11 Frank 1-10 at Frank23 FRANKLIN drive start at 06:49. Frank 1-10 at Frank23 Nichols, Graham pass complete to Kibler, Danny for 18 yards to the FRANK41, 1ST DOWN FRANK (Wade, Deion). Frank 1-10 at Frank41 PENALTY FRANK illegal procedure 5 yards to the FRANK36. Frank 1-15 at Frank36 Ford, Alex rush for 4 yards to the FRANK40 (McAdoo, Tim). Frank 2-11 at Frank40 Nichols, Graham pass complete to Eaton, Jarriell for 17 yards to the OAK43, 1ST DOWN FRANK (Nelson, B.J.). Frank 1-10 at Oak43 Ford, Alex rush for 1 yard to the OAK42 (Keeling, Joell). Frank 2-9 at Oak42 Nichols, Graham pass complete to Lee, Keylo for 13 yards to the OAK29, **1ST DOWN** FRANK (Wade, Deion). Frank 1-10 at Oak29 Lee, Keylo rush for 4 yards to the OAK25 (Barrett, Derek). Ford, Alex rush for 8 yards to the OAK17, 1ST DOWN FRANK (Murray, Austin). Frank 2-6 at Oak25 Frank 1-10 at Oak17 Lee, Keylo rush for 6 yards to the OAK11 (Barnes, Zach). Frank 2-4 at Oak11 Ford, Alex rush for 1 yard to the OAK10 (Coffey, Darius; Barnes, Zach). Frank 3-3 at Oak10 Lee, Keylo rush for loss of 1 yard to the OAK11 (Bass, Sam). Frank 4-4 at Oak11 Ford, Alex rush for 2 yards to the OAK9 (Mayberry, T; Barrett, Derek). Drive: 11 plays, 68 yards, TOP 06:12 Oak 1-10 at Oak09 OAKLAND drive start at 00:37. Valentine, P. rush for loss of 2 yards to the OAK7 (Jones, Jonny; Zegel, Joseph). Oak 1-10 at Oak09 Drive: 1 plays, minus 2 yards, TOP 02:13 Oakland 13, Franklin 7

#### 4th Quarter

Oak 2-12 at Oak07 Start of 4th quarter, clock 12:00. Oak 2-12 at Oak07 Valentine, P. rush for 1 yard to the OAK8 (Wilson, Timmy). Oak 3-11 at Oak08 Valentine, P. rush for 5 yards to the OAK13 (Gordon, Nick). Oak 4-6 at Oak13 Nelson, B.J. punt 37 yards to the 50 yardline, Ford, Alex return 5 yards to the OAK45 (Sharp, Tony; Barnes, Zach). Drive: 3 plays, 4 yards, TOP 02:13 Frank 1-10 at Oak45 FRANKLIN drive start at 10:24. Frank 1-10 at Oak45 Timeout Franklin, clock 10:24. Frank 1-10 at Oak45 Nichols, Graham pass incomplete to Eaton, Jarriell. Frank 2-10 at Oak45 Nichols, Graham pass complete to Starnes, Jamal for 9 yards to the OAK36 (Nelson, B.J.). Frank 3-1 at Oak36 Ford, Alex rush for 7 yards to the OAK29, 1ST DOWN FRANK (Amey, Anthony). Frank 1-10 at Oak29 PENALTY FRANK false start 6 yards to the OAK35. Frank 1-16 at Oak35 Ford, Alex rush for 3 yards to the OAK32 (McAdoo, Tim). Frank 2-13 at Oak32 Ford, Alex rush for 1 yard to the OAK31 (Mayberry, T; Murray, Austin). Frank 3-12 at Oak31 Nichols, Graham pass complete to Eaton, Jarriell for 15 yards to the OAK16, 1ST DOWN FRANK. Ford, Alex rush for 16 yards to the OAKO, **1ST DOWN FRANK**, TOUCHDOWN, clock 07:11. Frank 1-10 at Oak16 Chapuis, Nathan kick attempt failed. Oakland 13, Franklin 13 Drive: 7 plays, 45 yards, TOP 03:13 Gentry, John kickoff 48 yards to the OAK12, Nelson, B.J. return 16 yards to the OAK28 (Nathan, Cole). Oak 1-10 at Oak28 OAKLAND drive start at 07:11. Oak 1-10 at Oak28 Nelson, B.J. rush for 3 yards to the OAK31 (Sellers, Ramsey). Oak 2-7 at Oak31 Nelson, B.J. rush for 3 yards to the OAK34 (Jones, Jonny). Oak 3-4 at Oak34 Valentine, P. rush for 5 yards to the OAK39, 1ST DOWN OAK (Jervis, J.D.). Oak 1-10 at Oak39 Valentine, P. rush for 11 yards to the 50 yardline, **1ST DOWN OAK** (Nall, Hunter; Starnes, Jamal). Oak 1-10 at Oak50 Bass, Sam rush for 4 yards to the FRANK46 (Wilson, Timmy). Oak 2-6 at Frank46 Valentine, P. rush for 2 yards to the FRANK44 (Jones, Jonny). Oak 3-4 at Frank44 Bass, Sam rush for 7 yards to the FRANK37, **1ST DOWN OAK** (Starnes, Jamal). Oak 1-10 at Frank37 Valentine, P. rush for 2 yards to the FRANK35 (Gordon, Nick). Oak 2-8 at Frank35 Valentine, P. rush for 5 yards to the FRANK30 (Jones, Jonny; Jervis, J.D.). Oak 3-3 at Frank30 Valentine, P. rush for 2 yards to the FRANK28 (Jones, Jonny; Gordon, Nick). Oak 4-1 at Frank28 Bass, Sam rush for 3 yards to the FRANK25, **1ST DOWN OAK** (Jones, Jonny; Gordon, Nick). Oak 1-10 at Frank25 Timeout Oakland, clock 01:28. Oak 1-10 at Frank25 Valentine, P. rush for 16 yards to the FRANK9, **1ST DOWN OAK** (Jones, Jonny), PENALTY FRANK face mask 5 yards to the FRANK4. Oak 1-G at Frank04 1st and 4. Oak 1-G at Frank04 Frasier, Dre rush for 2 yards to the FRANK2 (Nathan, Cole; Jones, Jonny). Oak 2-G at Frank02 Bass, Sam rush for 1 yard to the FRANK1 (Wilson, Timmy). Oak 3-G at Frank01 Timeout Oakland, clock 00:13. Oak 3-G at Frank01 Bass, Sam rush for 1 yard to the FRANK0, TOUCHDOWN, clock 00:09. Hornsby, Trevor kick attempt good. Oakland 20, Franklin 13 Drive: 15 plays, 72 yards, TOP 07:02 Hornsby, Trevor kickoff 38 yards to the FRANK22, Ford, Alex return 6 yards to the FRANK28 (Sharp, Tony; Barnes, Zach). Frank 1-10 at Frank28 FRANKLIN drive start at 00:09. Frank 1-10 at Frank28 Nichols, Graham pass complete to Eaton, Jarriell for 14 yards to the FRANK42, 1ST DOWN FRANK (Barnes, Zach).

Drive: 1 plays, 14 yards, TOP 00:00 Oakland 20, Franklin 13

# Play Breakdown Summary

#### Play Breakdown Summary (Final) 2008 Blue Cross Bowl Oakland vs Franklin (Dec 6, 2008 at Murfreesboro, TN)

	In (Dec 6, 2008 at Murreesboro, TN)
Oakland	Franklin
Down RUN PASS Total	Down RUN PASS Total
OVERALL	OVERALL 26 13 39
1ST DOWN 22 0 22	1ST DOWN 15 4 19
2ND DOWN-SHORT 6 0 6	2ND DOWN-SHORT 2 0 2
2ND DOWN-MIDDLE. 3 0 3	2ND DOWN-MIDDLE 3 3 6
2ND DOWN-LONG 12 1 13	2ND         DOWN-MIDDLE         3         3         6           2ND         DOWN-LONG         2         3         5
3RD DOWN-SHORT 1 0 1	3RD DOWN-SHORT 2 0 2
3RD DOWN-MIDDLE       4       0       4         3RD DOWN-LONG       7       1       8         4TH DOWN       3       0       3	3RD         DOWN-MIDDLE         1         0         1           3RD         DOWN-LONG         0         2         2
3RD DOWN-LONG / I 8	3RD DOWN-LONG 0 2 2
41H DOWN	4TH DOWN 1 1 2
Oakland	Franklin
	Formation RUN PASS Total
Oakland (Sorted by Play type)	
	1 מית זאזראם 10 מים אים 10 מים אים 10 מים אים 10 מים מים 10 מים מים 10 מים מים 10 מים מים מים מים מים מים מים מ
1ST DOWN RUN (22 RUN, 0 PASS)	1ST DOWN PASS
1-10 F19 #34 9 [ ]	
1-15 021 #34 0 [ ]	
1-15 045 #34 -3 [ ]	
1-7 F07 #34 4 [ ]	
1-10 033 #34 2 [ ]	
1-10 F25 #34 16 [ ]	
1-10 038 #34 8 [ ]	
1-10 F12 #34 2 [ ]	
1-10 F37 #34 2 [ ]	
1-10 039 #34 11 [ ]	
1-10 F40 #34 7 [ ]	
1-10 026 #34 0 [ ]	
1-10 041 #34 3 [ ]	
1-10 009 #34 -2 [ ]	
1-4 F04 #39 2 [ ]	
1-10 F46 #5 1 [ ]	
1-10 044 #5 5 [ ]	
1-10 F45 #5 -5 [ ]	
1-10 028 #5 3 [ ]	
1-10 F23 #5 9 [ ]	
1-10 050 #6 4 [ ]	
2ND-SHORT RUN (6 RUN, 0 PASS)	2ND-SHORT PASS
2-1 F10 #34 3 [ ]	ZND SHOKI FASS
2-3 F33 #34 10 [ ]	
2-3 F03 #6 3 [ ]	
2-1 F14 #6 2 [ ]	
2-2 F02 #6 1 [ ]	
	_
2ND-MIDDLE RUN (3 RUN, 0 PASS)	2ND-MIDDLE PASS
2-6 020 #34 6 [ ]	
2-6 F46 #34 2 [ ]	
2-5 049 #39 2 [ ]	
2ND-LONG RUN (12 RUN, 1 PASS)	2ND-LONG PASS
2-12 007 #34 1 [ ]	2-18 047 #16 to # - [ ]
2-9 F45 #34 1 [ ]	
2-8 F10 #34 5 [ ]	
2-8 F35 #34 5 [ ]	
2-10 026 #34 5 [ ]	
2-7 044 #5 2 [ ]	
2-18 F20 #5 -3 [ ]	
2-18 042 #5 5 [ ]	
2-7 031 #5 3 [ ]	

2-13 F15 #6 11 [ ] 2-15 O21 #6 9 [ ]	
3RD-SHORT RUN (1 RUN, 0 PASS) 3-1 F01 #6 1 [ ]	3rd-short pass
3RD-MIDDLE RUN       (4 RUN, 0 PASS)         3-3       F30 #34       2 [         3-4       O34 #34       5 [         3-3       F49 #5       4 [         3-4       F44 #6       7 [	3RD-MIDDLE PASS
3RD-LONG RUN       (7 RUN, 1 PASS)         3-11 008 #34       5 [         3-5 031 #6       7 [         3-13 047 #6       2 [         3-8 F44 #6       44 [         3-5 038 #6       6 [         3-6 030 #6       5 [         3-18 047 #TM       -2 [	3RD-LONG PASS 3-21 F23 #16 to #20 - [ ]
4TH DOWN RUN       (3 RUN, 0 PASS)         4-26 F28 #5       8 [         4-1       035 #6       6 [         4-1       F28 #6       3 [	4TH DOWN PASS
Franklin (Sorted by Play type)	
1ST DOWN RUN (15 RUN, 4 PASS) $1-5$ F49 #4       5 [ $1-10$ 016 #4       16 [ $1-10$ 032 #4       6 [ $1-16$ 035 #4       3 [ $1-16$ 035 #4       1 $1-10$ 040 #4       8 [ $1-15$ F36 #4       4 [ $1-10$ 043 #4       1 $1-10$ 043 #4       1 $1-10$ 043 #4       1 $1-10$ 048 #4       6 [ $1-10$ 048 #4       1 $1-10$ 046 #4       13 [ $1-10$ 046 #4       13 [ $1-10$ 017 #5       6 [ $1-10$ 029 #5       4 [ $1-10$ 021 #5       9 [ $2ND$ SHOPT DIN       (2 DIN       0 DASS)	1ST DOWN PASS 1-10 F28 #9 to #1 14 [ ] 1-10 045 #9 to #1 - [ ] 1-10 F20 #9 to #45 - [ ] 1-10 F23 #9 to #81 18 [ ]
2ND-SHORT RUN       (2 RUN, 0 PASS)         2-1       024 #4       3 [         2-2       032 #5       0 [	2ND-SHORT PASS
2ND-MIDDLE RUN (3 RUN, 3 PASS)         2-6 025 #4       8 [ ]         2-4 011 #4       1 [ ]         2-6 F31 #5       29 [ ]	2ND-MIDDLE PASS         2-6       F45 #9 to #15       7 [ ]         2-4       O26 #9 to #4       -1 [ ]         2-4       O42 #9 to #5       10 [ ]
2ND-LONG RUN       (2 RUN, 3 PASS)         2-10 F20 #4       0 [ ]         2-13 O32 #4       1 [ ]	2ND-LONG PASS         2-11 F40 #9 to #1       17 [         2-9 042 #9 to #5       13 [         2-10 045 #9 to #8       9 [
3RD-SHORT RUN (2 RUN, 0 PASS)         3-2 032 #4       -1 [ ]         3-1 036 #4       7 [ ]	3RD-SHORT PASS
3RD-MIDDLE RUN (1 RUN, 0 PASS)         3-3 010 #5 -1 [ ]	3RD-MIDDLE PASS
3RD-LONG RUN (0 RUN, 2 PASS)	3RD-LONG PASS         3-12 031 #9 to #1       15 [         3-5 027 #9 to #5       27 [
4TH DOWN RUN         (1 RUN, 1 PASS)           4-4         011 #4         2 [         ]	4TH DOWN PASS 4-3 033 #9 to #45 - [ ]

November 7 - December 6, 2003





Notes:

November 8 - December 7, 2002





November 2 - December 1, 2001





November 3 - December 2, 2000





Notes:

November 5 - December 4, 1999






Notes:

November 6 - December 5, 1998





Notes:

#### **Box Score**

Box Score (Final) Oakland vs Hendersonville (Dec 05, 1998 at Nashville, Tenn.) 1 2 3 4 Score by Quarters Score \_\_\_\_\_ \_\_\_ \_\_ \_\_ \_\_ \_\_\_\_ Oakland..... 13 13 13 7 - 46 Record: (13-2) Hendersonville..... 0 10 8 6 - 24 Record: (12-3) Scoring Summary: 1st 10:52 OHS - Wardell Alsup 56 yd pass from Robbie Knight (Colby Wright kick), 3 plays, 68 yards, TOP 1:08, OHS 7 - HHS 0 03:10 OHS - Roland Ogletree 22 yd run (Colby Wright kick failed), 11 plays, 78 yards, TOP 4:19, OHS 13 - HHS 0 2nd 10:05 HHS - Jeremy Willis 28 yd field goal, 11 plays, 52 yards, TOP 5:05, OHS 13 - HHS 3 03:09 OHS - Roland Ogletree 3 yd run (Colby Wright kick), 14 plays, 71 yards, TOP 6:56, OHS 20 - HHS 3 02:53 HHS - Ryan Alexander 96 yd kickoff return (Jeremy Willis kick), , OHS 20 - HHS 10 00:06 OHS - Wardell Alsup 7 yd pass from Robbie Knight (Colby Wright kick failed), 9 plays, 88 yards, TOP 2:47. OHS 26 - HHS 10 3rd 09:45 OHS - Roland Ogletree 2 yd run (Alvin McDermott rush failed), 8 plays, 51 yards, TOP 2:11, OHS 32 - HHS 10 07:17 HHS - Kelly Hamilton 1 yd run (Justin Wall rush), 5 plays, 67 yards, TOP 2:28, OHS 32 - HHS 18 02:01 OHS - James Smith 24 yd punt return (Colby Wright kick), , OHS 39 - HHS 18 4th 10:12 OHS - Alvin McDermott 16 yd run (Colby Wright kick), 7 plays, 53 yards, TOP 2:42, OHS 46 - HHS 18 00:00 HHS - Kelly Hamilton 65 yd run, 6 plays, 78 yards, TOP 2:53, OHS 46 - HHS 24 OHS HHS 27 10 FIRST DOWNS..... RUSHES-YARDS (NET)..... 48-261 36-221 PASSING YDS (NET)..... 234 40

Passes Att-Comp-Int	19-16-0	7-2-0
TOTAL OFFENSE PLAYS-YARDS	67-495	43-261
Fumble Returns-Yards	0-0	0-0
Punt Returns-Yards	1-24	0-0
Kickoff Returns-Yards	3-35	8-194
Interception Returns-Yards	0-0	0-0
Punts (Number-Avg)	1-31.0	3-22.3
Fumbles-Lost	1-0	1-1
Penalties-Yards	10-82	4-25
Possession Time	27:18	20:42
Sacks By: Number-Yards	3-27	0-0

RUSHING: Oakland-Roland Ogletree 18-96; Robbie Knight 10-70; D. Hathaway 9-46; Alvin McDermott 6-37; D. Savannah 4-13; Matt King 1-minus 1. Hendersonville-Kenny Louallen 11-93; Kelly Hamilton 8-62; Justin Wall 6-23; Ryan Alexander 4-22; Kory Hamilton 3-11; Hollingsworth 1-9; Kurt Wanless 3-1.

PASSING: Oakland-Robbie Knight 16-19-0-234. Hendersonville-Kelly Hamilton 2-6-0-40; Desmond Walls 0-1-0-0.

RECEIVING: Oakland-Wardell Alsup 9-139; Desmond Rhodes 3-51; Roland Ogletree 2-23; Jeremy Harrison 1-17; Alvin McDermott 1-4. Hendersonville-Ryan Alexander 1-32; Justin Wall 1-8.

INTERCEPTIONS: Oakland-None. Hendersonville-None.

Attendance: 14500 Stadium: Vanderbilt Stadium Kickoff time: 7:40 pm End of Game: 10 pm Total elapsed time: 2:20 Officials: Referee: Eddie Kessler; Umpire: Glen Wiggins; Linesman: Kenneth Craft; Line judge: C. Cranford; Back judge: R. Hazelwood; Scorer: Brent Ross; Temperature: 50 Wind: S 5-10 Weather: Night

Offensive MVP: Robbie Knight, Oakland Defensive MVP: Aaron Wells, Oakland

Oakland vs Hendersonville (Dec 05, 1998 at Nashville, Tenn.)

**SACKS (UA-A):** Oakland-Aaron Wells 2-0; Cory Hixson 1-0. Hendersonville-None.

**TACKLES (UA-A):** Oakland-Jeremy Harrison 1-7; Desmond Rhodes 4-3; Aaron Wells 3-3; Cory Hixson 4-1; James Smith 2-2; Newt Ealy 1-3; Alvin McDermott 2-1; Mason Jones 1-2; D. Savannah 1-1; Chad Pfalmer 0-2; Gabriel Batten 0-2; Wardell Alsup 1-0; V. Stevenson 1-0; Tee Thompson 1-0; Colby Wright 1-0; Jeremy Spivey 1-0; Jeff Weaver 1-0; Jamie Mallette 1-0; Brett Trott 0-1. Hendersonville-Adam Nunley 5-8; Hollingsworth 6-5; Josh Clark 1-9; Kenny Louallen 3-5; Josh Schmitt 3-4; Gary Sanders 2-4; Jeremy Wortham 1-4; Desmond Walls 2-2; Ryan Alexander 2-2; R. Dinwiddie 1-2; David Huntsman 0-3; Jeff Bonner 0-3; Andy Stewart 2-0; Michael Burnett 0-2; Eric Haag 0-1.

Player participation:

Oakland: 3-Alvin McDermott, 4-Jeremy Harrison, 5-D. Hathaway, 8-Roland Ogletree, 10-James Smith, 11-Robbie Knight,

12-Wardell Alsup, 13-Desmond Rhodes, 14-Matt King, 15-V. Stevenson, 19-Colby Wright, 23-D. Savannah, 28-Tee Thompson,

31-Aaron Wells, 35-Cory Hixson, 41-Chad Pfalmer, 45-Mason Jones, 47-Jamie Mallette, 50-Jeff Weaver, 54-Gabriel Batten,

64-Newt Ealy, 65-Jeremy Spivey, 74-Brett Trott.

Hendersonville: 1-Justin Wall, 3-Ryan Alexander, 4-Hollingsworth, 5-Kory Hamilton, 10-Kelly Hamilton, 11-Josh Schmitt,

12-Desmond Walls, 14-Jeremy Willis, 16-Josh Clark, 20-Andy Stewart, 24-Kurt Wanless, 33-Kenny Louallen, 51-Adam Nunley,

53-Michael Burnett, 54-Eric Haag, 55-Jeff Bonner, 61-David Huntsman, 72-Jeremy Wortham, 78-Gary Sanders, 85-Eric Biggs,

89-R. Dinwiddie.

# Play-by-Play Summary (1st Quarter)

0 1-10 040	Hendersonville wins toss, defers. Oakland receives, defends north goal HHS ball on HHS40.
0 1-10 032	Jeremy Willis kickoff 38 yards to the OHS22, D. Hathaway return 10 yards to the OHS32 (Josh Schmitt;Jeff Bonner). Robbie Knight pass complete to Wardell Alsup for 5 yards to the OHS37.
0 2-5 037	Roland Ogletree rush over left tackle for 7 yards to the OHS44, <b>1ST DOWN</b> OHS (Adam Nunley).
0 1-10 044	Robbie Knight pass complete to Wardell Alsup for 56 yards to the HHSO, <b>1ST DOWN OHS</b> , TOUCHDOWN, clock 10:52. Colby Wright kick attempt good.
	OAKLAND 7, HENDERSONVILLE 0
	3 plays, 68 yards, TOP 01:08
	Colby Wright kickoff 49 yards to the HHS11, Ryan Alexander return 9 yards to the HHS20 (V. Stevenson).
H 1-10	
Н 1-10 : Н 2-10 :	
н 2-10 н 3-7	
11 5 7 .	HHS (Mason Jones; Jeremy Harrison).
H 1-10 1	H31 Ryan Alexander rush left for 13 yards to the HHS44, <b>1ST DOWN HHS</b>
н 1-10 1	(James Smith). H44 Kelly Hamilton pass incomplete to Josh Schmitt.
н 1-10 н 2-10	
11 2 10	Wells; Jeremy Harrison).
H 3-9 H 4-8	H45 Kenny Louallen rush up middle for 1 yard to the HHS46 (Mason Jones).
	/ prays, 20 yarus, 10P 03.23
0 1-10 022	OAKLAND drive start at 07:29 (1st).
0 1-10 022	D. Hathaway rush for 3 yards to the OHS25 (Gary Sanders).
0 2-7 025	Robbie Knight rush over left guard for 9 yards to the OHS34, <b>1ST DOWN</b>
0 1-10 034	<b>OHS</b> (Josh Clark;Hollingsworth). Roland Ogletree rush left for no gain to the OHS34 (Josh Clark).
0 2 - 10 034 0 2 - 10 034	Robbie Knight pass incomplete to Jeremy Harrison (Josh Clark).
0 3-10 034	Robbie Knight pass complete to Roland Ogletree for 13 yards to the OHS47,
0 1-10 047	<b>1ST DOWN OHS</b> (Josh Clark;Hollingsworth). Roland Ogletree rush right for 9 yards to the HHS44 (Desmond Walls;Josh
0 0 1 1144	Clark).
O 2-1 H44	D. Hathaway rush up middle for 3 yards to the HHS41, <b>1ST DOWN OHS</b> (Adam Nunley;Eric Haag).
O 1-10 H41	D. Hathaway rush over left guard for 3 yards to the HHS38 (Josh Clark;Adam
	Nunley).
О 2-7 Н38	Robbie Knight rush for 8 yards to the HHS30, <b>1ST DOWN OHS</b> (Andy Stewart).
O 1-10 H30	Robbie Knight rush for 8 yards to the HHS22 (Kenny Louallen).
O 2-2 H22	Roland Ogletree rush right for 22 yards to the HHSO, <b>1ST DOWN OHS</b> ,
	TOUCHDOWN, clock 03:10.
	Colby Wright kick attempt failed.
	OAKLAND 13, HENDERSONVILLE 0

Colby Wright kickoff 52 yards to the HHS8, Ryan Alexander return 29 yards to the HHS37 (Colby Wright).

- H 1-10 H37 HENDERSONVILLE drive start at 03:10 (1st).
- H 1-10 H37 Kenny Louallen rush up middle for 1 yard to the HHS38 (Desmond Rhodes;Newt Ealy).
- H 2-9 H38 Ryan Alexander rush left for 6 yards to the HHS44, out-of-bounds (Aaron Wells), *PENALTY OHS personal foul 15 yards to the OHS41,* **1ST DOWN HHS**.
- H 1-10 041 1st and 10.
- H 1-10 O41 Justin Wall rush for 2 yards to the OHS39 (Mason Jones; Jeremy Harrison).
- H 2-8 O39 Kenny Louallen rush over left guard for 1 yard to the OHS38 (Aaron Wells;Newt Ealy).
- H 3-7 O38 Kelly Hamilton rush right for 11 yards to the OHS27, **1ST DOWN HHS** (James Smith; Desmond Rhodes).
- H 1-10 027 Kenny Louallen rush over right tackle for 7 yards to the OHS20 (Cory Hixson).
- H 2-3 O20 Kenny Louallen rush over left guard for 6 yards to the OHS14, **1ST** DOWN HHS (Desmond Rhodes).

=====END OF 1st QUARTER===== OAKLAND 13, HENDERSONVILLE 0

### Play-by-Play Summary (2nd quarter)

	Summary (2nd quarter)
H 1-10 014 S H 1-10 C	Start of 2nd quarter, clock 12:00. D14 Kelly Hamilton rush for no gain to the OHS14 (Desmond Rhodes;Jeremy
	Harrison).
H 2-10 C	
Н 3-15 С	D19 Ryan Alexander rush for 8 yards to the OHS11 (Jeremy Harrison).
Н 4-7 С	D11 Jeremy Willis field goal attempt from 28 GOOD, clock 10:05.
	OAKLAND 13, HENDERSONVILLE 3
	11 plays, 52 yards, TOP 05:05
	Jeremy Willis kickoff 49 yards to the OHS11, Desmond Rhodes return 18
	yards to the OHS29.
0 1-10 029	OAKLAND drive start at 10:05 (2nd).
0 1-10 029	Robbie Knight rush to the OHS27, fumble by Robbie Knight recovered by OHS Robbie Knight at OHS25.
0 2-14 025	D. Hathaway rush for 4 yards to the OHS29 (Adam Nunley).
0 3-10 029	Robbie Knight pass complete to Desmond Rhodes for 15 yards to the OHS44,
	1ST DOWN OHS (Josh Schmitt).
0 1-10 044	Alvin McDermott rush for loss of 2 yards to the OHS42 (Desmond Walls), <i>PENALTY OHS holding 12 yards to the OHS32</i> , NO PLAY.
0 1-22 032	Robbie Knight pass complete to Alvin McDermott for 4 yards to the OHS36 (Adam Nunley).
0 2-18 036	PENALTY HHS Encroachment 5 yards to the OHS41.
0 2-13 041	Robbie Knight pass complete to Wardell Alsup for 12 yards to the HHS47
0 3-1 н47	(Desmond Walls;Ryan Alexander). Roland Ogletree rush over right tackle for 4 yards to the HHS43, <b>1ST DOWN</b>
0 5 1 1147	OHS (Jeremy Wortham; Kenny Louallen).
О 1-10 Н43	PENALTY HHS Encroachment 5 yards to the HHS38.
O 1-5 H38	Robbie Knight pass complete to Wardell Alsup for 14 yards to the HHS24, <b>1ST DOWN OHS</b> (Hollingsworth).
O 1-10 H24	Robbie Knight rush up middle for 1 yard to the HHS23 (Adam Nunley;Jeremy Wortham).
O 2-9 H23	Robbie Knight rush for 7 yards to the HHS16 (Adam Nunley;Jeff Bonner).
O 3-2 H16	Roland Ogletree rush for 4 yards to the HHS12, <b>1ST DOWN OHS</b> (Jeremy Wortham).
O 1-10 H12	Timeout Oakland, clock 04:32.
O 1-10 H12	D. Hathaway rush over left tackle for 1 yard to the HHS11 (Jeremy
O 2-9 H11	Wortham;Adam Nunley). Roland Ogletree rush left for 9 yards to the HHS2, <b>1ST DOWN OHS</b> ,
0 1 9 1111	out-of-bounds (Hollingsworth).
0 1-G H02	Roland Ogletree rush over left tackle for loss of 1 yard to the HHS3 (Kenny Louallen).
O 2-G H03	Roland Ogletree rush over left tackle for 3 yards to the HHSO, TOUCHDOWN, clock 03:09.
	Colby Wright kick attempt good.
	OAKLAND 20, HENDERSONVILLE 3
	=======================================
	14 plays, 71 yards, TOP 06:56
	Colby Wright kickoff 56 yards to the HHS4, Ryan Alexander return 96 yards to
	the OHSO, TOUCHDOWN, clock 02:53. Jeremy Willis kick attempt good.
	====================================

OAKLAND 20, HENDERSONVILLE 10

	Jeremy Willis kickoff 55 yards to the OHS5, Desmond Rhodes return 7
	yards to the OHS12, out-of-bounds (Desmond Walls).
0 1-10 012	OAKLAND drive start at 02:53 (2nd).
0 1-10 012	Robbie Knight pass incomplete to Wardell Alsup (Josh Schmitt).
0 2-10 012	Robbie Knight rush left for 13 yards to the OHS25, <b>1ST DOWN OHS</b> (Ryan
	Alexander).
0 1-10 025	D. Hathaway rush over right guard for 4 yards to the OHS29 (Kenny Louallen;Josh Schmitt).
0 2-6 029	Robbie Knight pass complete to Desmond Rhodes for 4 yards to the OHS33
	(Hollingsworth).
0 3-2 033	Alvin McDermott rush right for 4 yards to the OHS37, <b>1ST DOWN OHS</b> (Adam Nunley).
0 1-10 037	Robbie Knight pass complete to Wardell Alsup for 12 yards to the OHS49, <b>1ST DOWN OHS</b> , out-of-bounds.
0 1-10 049	Robbie Knight pass complete to Desmond Rhodes for 32 yards to the HHS19, <b>1ST DOWN OHS</b> (Desmond Walls).
О 1-10 Н19	Timeout Oakland, clock 00:25.
O 1-10 H19	Robbie Knight pass complete to Jeremy Harrison for 17 yards to the HHS2,
	1ST DOWN OHS (Josh Schmitt).
0 1-G H02	Timeout Oakland, clock 00:18.
O 1-G H02	Robbie Knight pass complete to Jeremy Harrison for 2 yards to the HHSO, clock 00:10, <i>PENALTY OHS illegal formation 5 yards to the HHS7</i> , NO PLAY.
O 1-G H07	Robbie Knight pass complete to Wardell Alsup for 7 yards to the HHSO, TOUCHDOWN, clock 00:06, <i>PENALTY HHS pass interference declined</i> . Colby Wright kick attempt failed.
	OAKLAND 26, HENDERSONVILLE 10
	Colby Wright kickoff 22 yards to the OHS40, out-of-bounds, <i>PENALTY OHS illegal procedure 5 yards to the OHS35</i> , NO PLAY. 9 plays, 88 yards, TOP 02:47
	Colby Wright kickoff 29 yards to the HHS36, Andy Stewart return 5 yards to the HHS41.
H 1-10	H41 HENDERSONVILLE drive start at 00:06 (2nd).

- H 1-10 H41 Kelly Hamilton pass complete to Ryan Alexander for 32 yards to the OHS27, **1ST DOWN HHS** (Desmond Rhodes).
- H 1-10 027 End of 1st half, clock 00:00. Hendersonville receives. Oakland kick and defends south goal.

====END OF 2nd QUARTER===== OAKLAND 26, HENDERSONVILLE 10

### Play-by-Play Summary (3rd quarter)

	Summary (Sru quarter) Start of 3rd quarter, clock 12:00, OHS ball on OHS40.
	Colby Wright kickoff 57 yards to the OHS40, out-of-bounds, PENALTY OHS
	illegal procedure 5 yards to the OHS35, NO PLAY.
	1 plays, 32 yards, TOP 00:10
	Colby Wright kickoff 20 yards to the HHS45, Eric Biggs return to the OHS49,
	fumble by Eric Biggs recovered by OHS Chad Pfalmer at OHS49.
0 1-10 049	OAKLAND drive start at 11:56 (3rd).
0 1-10 049	PENALTY OHS substitution infraction 5 yards to the OHS44.
0 1-15 044	Roland Ogletree rush right for 5 yards to the OHS49, clock 11:43, PENALTY
	OHS holding 10 yards to the OHS39.
0 1-20 039	1st and 20.
0 1-20 039	Robbie Knight rush for 20 yards to the HHS41, <b>1ST DOWN OHS</b> ,
	out-of-bounds.
O 1-10 H41	Robbie Knight pass complete to Wardell Alsup for 15 yards to the HHS26,
	1ST DOWN OHS (Adam Nunley).
O 1-10 H26	Robbie Knight pass complete to Wardell Alsup for 10 yards to the HHS16,
	1ST DOWN OHS, out-of-bounds (Hollingsworth).
O 1-10 H16	Timeout Hendersonville, clock 10:56.
O 1-10 H16	Robbie Knight rush draw play for 5 yards to the HHS11 (Jeremy Wortham;Adam
	Nunley).
O 2-5 H11	Alvin McDermott rush right for 6 yards to the HHS5, 1ST DOWN OHS
	(Gary Sanders; Ryan Alexander).
O 1-G H05	Roland Ogletree rush up middle for 3 yards to the HHS2 (Gary Sanders; Josh
0 2-G H02	Clark).
0 2-G H02	Roland Ogletree rush over left guard for 2 yards to the HHSO, TOUCHDOWN, clock 09:45.
	Alvin McDermott rush attempt failed.
	OAKLAND 32, HENDERSONVILLE 10
	8 plays, 51 yards, TOP 02:11
	o plays, 51 yalds, 10P 02.11
	Colby Wright kickoff 47 yards to the HHS13, Hollingsworth return 20 yards t the HHS33 (Alvin McDermott).
H 1-10 1	
H 1-10 I	
11 1 10 1	Pfalmer).
Н 2-6 1	
	DOWN HHS (Desmond Rhodes).
H 1-G (	005 Kenny Louallen rush over right tackle for 3 yards to the OHS2 (Jeremy
	Harrison;Cory Hixson).
H 2-G (	002 Justin Wall rush right for 1 yard to the OHS1 (Newt Ealy).
H 3-G (	001 Kelly Hamilton rush quarterback sneek for 1 yard to the OHSO, TOUCHDOWN
	clock 07:17.
	Justin Wall rush attempt good.
	OAKLAND 32, HENDERSONVILLE 18
	=======================================
	5 plays, 67 yards, TOP 02:28
	Jeremy Willis kickoff 60 yards to the OHS0, touchback.
0 1-10 020	OAKLAND drive start at 07:17 (3rd).
0 1-10 020	Roland Ogletree rush right for 2 yards to the OHS22 (Kenny Louallen; Gary
	Sanders).
0 2-8 022	Robbie Knight pass complete to Wardell Alsup for 8 yards to the OHS30,
	1ST DOWN OHS (Hollingsworth).
o 1 10	

0 1-10 030 D. Hathaway rush over right guard for 16 yards to the OHS46 (Ryan

Alexander), PENALTY OHS clipping 15 yards to the OHS31. 0 1-9 031 1st and 9. 0 1-9 031 Roland Ogletree rush for 2 yards to the OHS33 (Hollingsworth). 0 2-7 033 Robbie Knight pass complete to Roland Ogletree for 10 yards to the OHS43, 1ST DOWN OHS, out-of-bounds (Kenny Louallen). 0 1-10 043 Roland Ogletree rush right for no gain to the OHS43 (Josh Schmitt). Robbie Knight pass incomplete to Wardell Alsup (Hollingsworth). 0 2-10 043 0 3-10 043 Roland Ogletree rush over left end for 9 yards to the HHS48 (Michael Burnett; Josh Schmitt). O 4-1 H48 PENALTY OHS delay of game 5 yards to the OHS47. Colby Wright punt 31 yards to the HHS22, fair catch by Josh Schmitt. 0 4-6 047 ----- 8 plays, 27 yards, TOP 03:39 ------Н 1-10 Н22 HENDERSONVILLE drive start at 03:38 (3rd). H 1-10 H22 Justin Wall rush reverse for 9 yards to the HHS31, out-of-bounds (Cory Hixson). Н 2-1 Н31 Kelly Hamilton sacked for loss of 10 yards to the HHS21 (Aaron Wells). Н 3-11 Н21 Kenny Louallen rush over right guard for 4 yards to the HHS25 (James Smith; Jeremy Harrison). Jeremy Willis punt -1 yards to the HHS24, James Smith return 24 yards to Н 4-7 Н25 the HHS0, TOUCHDOWN, clock 02:01. ------ 3 plays, 3 yards, TOP 01:37 ------

Colby Wright kick attempt good.

OAKLAND 39, HENDERSONVILLE 18

Colby Wright kickoff 51 yards to the HHS9, Justin Wall return 15 yards to the HHS24 (Alvin McDermott). H 1-10 H24 HENDERSONVILLE drive start at 02:01 (3rd). H 1-10 H24 Kelly Hamilton pass incomplete to Josh Schmitt, PENALTY HHS ineligible downfield on pass 5 yards to the HHS19, NO PLAY. H 1-15 H19 Kelly Hamilton pass incomplete to Kenny Louallen (Jeremy Harrison). H 2-15 H19 Kelly Hamilton screen pass complete to Justin Wall for 8 yards to the HHS27 (Cory Hixson), PENALTY HHS holding 10 yards to the HHS17. H 2-17 H17 2nd and 17. H 2-17 H17 Kelly Hamilton pass incomplete to Justin Wall. H 3-17 H17 Kelly Hamilton pass incomplete to Josh Schmitt. H 4-17 H17 Jeremy Willis punt 36 yards to the OHS47, downed. ------ 4 plays, minus 7 yards, TOP 01:07 ------0 1-10 047 OAKLAND drive start at 00:54 (3rd). 0 1-10 047 D. Hathaway rush for 3 yards to the OHS50 (Michael Burnett; Gary Sanders). 0 2-7 050 Alvin McDermott rush over right guard for 5 yards to the HHS45 (Adam Nunley; Hollingsworth).

> ====END OF 3rd QUARTER===== OAKLAND 39, HENDERSONVILLE 18

### Play-by-Play Summary (4th quarter)

	Summary (4th quarter)
О 3-2 Н45	
O 1-10 H41	<b>OHS</b> (Kenny Louallen;Josh Clark). Roland Ogletree rush over left tackle for 6 yards to the HHS35 (Kenny
0 1-10 H41	
02-4 Н35	Louallen;Hollingsworth). Roland Ogletree rush over left tackle for 10 yards to the HHS25, <b>1ST DOWN</b>
0 2-4 133	OHS (Hollingsworth; R. Dinwiddie).
О 1-10 Н25	D. Hathaway rush over left tackle for 9 yards to the HHS16 (R.
0 1 10 1125	Dinwiddie; Adam Nunley).
0 2-1 H16	Alvin McDermott rush over left end for 16 yards to the HHSO, <b>1ST DOWN</b>
0 2 1 1110	OHS, TOUCHDOWN, clock 10:12.
	Colby Wright kick attempt good.
	OAKLAND 46, HENDERSONVILLE 18
	7 plays, 53 yards, TOP 02:42
	Colby Wright kickoff 50 yards to the HHS10, Justin Wall return 14 yards to
	the HHS24 (Alvin McDermott;D. Savannah).
H 1-10	
H 1-10	
	Pfalmer; Aaron Wells).
Н 2-6	
Н 3-2	
TT 1 10	(Desmond Rhodes). H44 Kory Hamilton rush for 4 yards to the HHS48.
H 1-10 H 2-6	
н 2-0	Ealy; Gabriel Batten).
Н 3-3	
H 4-14	
	7 plays, 10 yards, TOP 03:43
О 1-10 Н34	OAKLAND drive start at 06:29 (4th).
O 1-10 H34	Robbie Knight rush over right guard for 3 yards to the HHS31 (Gary Sanders).
O 2-7 H31	D. Savannah rush for 6 yards to the HHS25 (Josh Clark;Josh Schmitt).
O 3-1 H25	Alvin McDermott rush over left tackle for 2 yards to the HHS23, <b>1ST DOWN</b>
	OHS (Josh Clark;David Huntsman).
O 1-10 H23	D. Savannah rush for 2 yards to the HHS21 (Jeff Bonner;David Huntsman).
O 2-8 H21	D. Savannah rush for 2 yards to the HHS19 (R. Dinwiddie).
O 3-6 H19	D. Savannah rush up middle for 3 yards to the HHS16 (David Huntsman;Josh
	Clark).
0 4-3 H16	PENALTY OHS false start 5 yards to the HHS21.
O 4-8 H21	5 1 1 1
н 1-10	7 plays, 12 yards, TOP 03:36
H 1-10 H 1-10	
н 1-10 н 2-7	
11 2 /	(Tee Thompson).
н 1-10	
н 2-14	-
Н 3-7	
н 4-9	
	TOUCHDOWN, clock 00:00.
	OAKLAND 46, HENDERSONVILLE 24
H 1-G	
	6 plays, 78 yards, TOP 02:53
	======FINAL SCORE=======
	OAKLAND 46, HENDERSONVILLE 24

November 9 - November 9, 1990





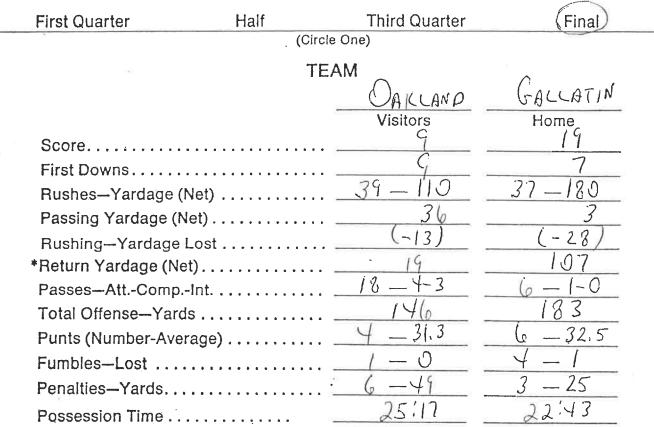
Notes:

November 10 - December 9, 1989





# NCAA QUICKIE STATISTICS



\*Return of Punts, Intercepted Passes and Fumbles (not kickoffs).

OAKLAND	INDIVIDUA	LLEADERS GALLATIN
Visitors		Home
Rushing Att. Yards JERAME [HOMPSON 20 67 AL MITCHELL 10 36	TD Long 0 15 0 9	Rushing Att. Net MARKELL RILE 13 20 7 50 MARK MEMURAY 8 78 1 51 ROBERT RUGAN 11 38 0 11
Passing AttCompInt. Yds. ALMITCHELL 17-4-3 36 MANTY GOLOGN 1-0-0 0	TD Sacks 0 0 0	Passing AttCompInt. Yds. TD Sacks <u>RICE 5.0.0 0 0 4</u> <u>MARIC MEINWAY 1.1.0 3 0 0</u>
Pass Receiving No. Yards MARTY GOLDEN 2. 33 Atom Gran	TD Long 0 (3	Pass Receiving No. Yards TD Long BRIAN NUSSBAUR 1 3 0 3
DANIEL RIGGS 1 10	0 10	
Punting No. GANTH PETRICLI Y	Avg. Long 31.3 34	Punting No. Avg. Long <u>CHNIS ROGERS</u> <u>4</u> 31.5 <u>47</u> BRYCE BLEXANDER <u>2</u> 34.5 <u>47</u>
Copyright 1984 National Collegiate Athletic Association $AH \rightarrow 12,000$		MUP- MARKELL RICE - GALLATIN

TEAMS	. 1	2	3	4	TOTAL
GALLATIN	(0	6	7	0	19
MURF. OAKLAND	0	3	6	0	9

# -SCORING SUMMARY-

PLAYER SCORING AND HOW	QUARTER	EXTRA PT.	TIME REMAINING	KEY PLAY IN DRIVE-	SCORE NOW
MARKELL RICE 33 yord run	1	KILIK FAILED	10:58	33 yards 1 play	6-0
GARTH PETRILLI 40 YARE FG	2		2:20		6-3
MARK MEMURRY I YARD RUN	2	PASS FAILED	:39	54 yards 4 plays	12-3
MARKELL RICE 50 YARD RUN	3	EVAN HJERPE KILK	/://	61 yards 2 plays	19-3
P.J. DANIELS 98 YARD KO RETURN	3	RUN. FAILEP	10'54		19-9
	157				
	MARKELL RICE 33 YARD NUM GARTH PETRILLI 40 YARF FG MARIC MEMURRY I YARD RUN MARKELL RICE 50 YARD RUN P.J. DANIELS 98 YARD KO RETURN	MARKELL RICE 33 Yord run GARTH PETRILLI 40 YARE FG MARIK MEMURRY 1 YARD RUN MARKELL RICE 50 YARD RUN P.J. DANIELS 2	MARKELL RICE 1 KILK 33 YARD RUN 1 FAILED GARTH PETRILLI 40 YARE FG 2 - MARIC MEMURRY 2 PASS I YARD RUN 2 FAILED MARKELL RICE 3 EVAN HJERPE ICICK 3 RUN 98 YARD KO RETURN 3 FAILED 1 YARD KO RETURN 3 FAILED	PLAYER SCORING AND HOW QUARTER EXTRA PT. REMAINING MARKELL RICE 33 YARD RUN 1 FAILED 10:58 GARTH PETRILLI 40 YARE FG 2 - 2:20 MARIC MEMURRY 2 PASS I YARD RUN 2 FAILED :39 MARKELL RICE 50 YARD RUN 3 FAILED 10:54 9 YARD KO RETURN 3 FAILED 10:54 98 YARD KO RETURN 3 FAILED 10:54	PLAYER SCORING AND HOW QUARTER EXTRA PT. REMAINING KEY PLAY IN DRIVE- MARKELL RILLE 33 YARD RUN 1 FAILED 10:58 I PLAY GARTH PETRILLI 40 YAKE FG 2 - 2:20 MARIC MEMURRY 1 YARD RUN 2 FAILED :39 54 YARDS 1 YARD RUN 2 FAILED :39 54 YARDS MARKELL RILE 50 YARD RUN 3 FAILED 10:54 9 JARD KO RETURN 3 FAILED 10:54 9 YARD KO RETURN 3 FAILED 10:54

# NCAA QUICKIE STATISTICS

1987

-	First Quarter	(Half)	Third Quarter	Final
		(Cir	cle One)	
	N.	т	EAM	
			MURF. OAILLAND Visitors	GALLAT UN Home
	Score		3	12
	First Downs		5	2
	Rushes—Yardage (	Net)	24 - 57	14 - 80
	Passing Yardage (N	let)	23	3
	Rushing-Yardage		1 (0)	(-19)
	*Return Yardage (Ne	t)	0	53
	Passes-AttComp.	-Int	7 _3-1	5-1-0
	Total Offense-Yard	S	80	83
	Punts (Number-Aver	age)	3 _ 28.7	2 - 38.0
	Fumbles-Lost		-1 - 0	2 - 0
	Penalties-Yards		:_2 10	1 - 5
	Possession Time.		15:15	8:45

\*Return of Punts, Intercepted Passes and Fumbles (not kickoffs).

0.000		IND	IVIDUAL	LEADERS			
UAILLA				GALL	ATIN		
Visitor				Hom	е		
Rushing Att. JEROME HOMPSON 13	Net Yards <u>3</u> 9	TD ()	Long 15	Rushing Att. MARKELL RILE 5	Net Yards 之()	TD (	Long 34
AL MITCHELL Y	12	0	<u> </u>	ROBERT ROLAN 3	10	0	5
		<u> </u>		MARK MEMULAY 4	56	_/	5.1
				· · · · · · · · · · · · · · · · · · ·	<u>-</u>	<u> </u>	•
Passing AttCompInt: ACMITCHELC 7 3 1	Yds. 23	.TD	Sacks	Passing AttCompInt		TD	Sacks
H-MITCHELL 7-3-1			_0_	MARKELLRICE 4.0.0	0		
		· 0		MARK MERLINY 1-1-0		0	<u> </u>
Pass Receiving No. MARTY GOLDEN 1 DANIEL RIEGS 1	Yards 10 10	TD	Long <u>/ 0</u> / 0	Pass Receiving No. BRIAN Nors BAUM 1	Yards 	TD 0	Long 3
			÷				
Punting GARTH PETRICCI	No. 3	Avg. 28.7	Long 37	Punting CHAIS ROGERS	No.	Avg. 38.0	Long 47

Copyright 1984 National Collegiate Athletic Association

					הפופו	lisive	oralistics	S			1				
											┝━-	н 0	AL	S	
+ PLAYER	NO.		TACKLES		ASSISTS	INT.	FUMBLE RECOVERY	QB SACKS	OTHER	H	A	INT	FR	SACK	0
MARIUN MLMUARY	5	-	-	=						~	Ч				
NELSON HARPER	٩	T								2	~				
POMAN ANDRENS	65	Ξ		=						t	- 2				1
PARMELL BAIS	<del>т</del>	UI III	un							2	. 0				
ERIK DILLER	42	_		_						> rd	0		1		
SHANE BROWN	41	=	ii.	11	H					7					
JASNA SCOTT	35		11							- 7	c				
CHAIS LEE	2	_		-	v	-						7-27			
JHAWM BANKS	16					(10 yet rot)						21-12			
JASON ABBOTT	17									1	- 1	2			
DWAYNE SHERLIN	12	11		1					נרור נס)	m					BIK
CHARLES BRINKLEY	43						-	-	-	1 -			_		R
BRENT TIONERL				0											
DEWATING SLOTT	トレ									- (	> -				Τ
Mark McCurry	9										- 0				Τ
MARIGUL RICE .	01	1/1 1/1													1
LEON HARALS	11										1 7			12	
SHAWW GREGORY	67									. 7	5 -				
										)	-				
2											-				
						+		-		+	+	+	-		Τ

**Defensive Statistics** 

.

	0																			
C,							7													
	E E																			
L L																				
<u> </u>	A	1	_	-	0		7	Ъ	}	7	З	0	_	4	Ч					
	F	4	7	4	-	S	9	00	1	~	3			Z	0					
	OTHER																			
(0)	QB SACKS						1 1													
<b>Defensive Statistics</b>	FUMBLE RECOVERY													-						1
sive	INT.																			
Defen	ASSISTS				-		=			E	1111	Ŕ		MI	<b>V</b> 11					
	TACKLES	11 11	11			1 (01	1 1111	111 1774			~									
	NO.	64 1	72	44	40	08	18	50	7	6-	01	21	•37	Ч						
<	MURF. VAKLAND PLAYER	PAND WATSON	WAYNE BARNETT	HARRY MARUN	Dow DWPLASS	DAMIEL RICOS	SHAWN RICHARDON	ANTAONY MITCHELL	TRACT L'E	MACTY COLDEN	AL MITHELL	D. J. DANIELS	Tony MEERS	NOAH PRATER	CHARLES TREECU		-			7.

November 4 - December 3, 1988





November 6 - December 5, 1987





November 7 - December 6, 1986



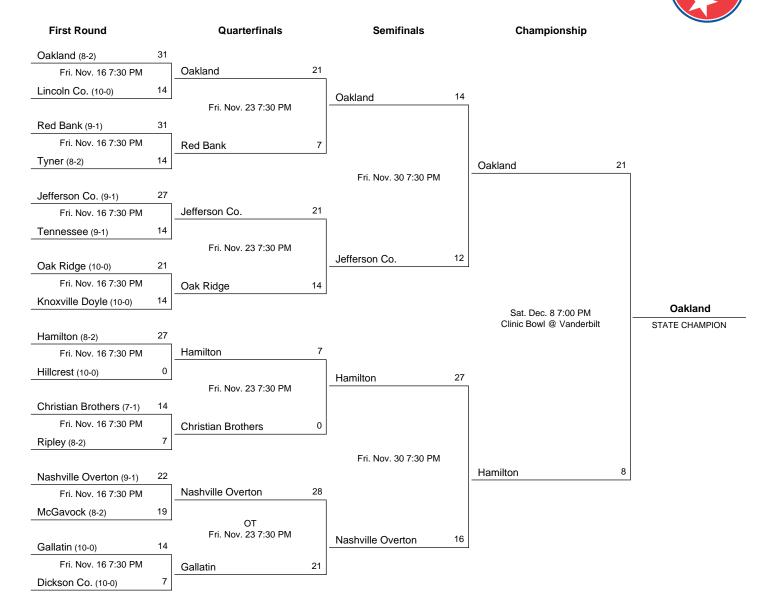


November 8 - December 7, 1985





November 16 - December 8, 1984



Notes:

Oakland

# Dames Howse MVP NCAA QUICKIE STATISTICS

First Quarter	Half		Third Quarter		(Final)				
Eto 1000	0	(Circl	e One)						
Est. CROWD 8,000	>	TE	AM						
			Hamilton	Dal	kland				
			Visitors	the second se	lome				
Score					<u>//</u>				
First Downs			/5		/	-11			
Rushes—Yardage (Ne	t)		_17-65	44	-13	2			
Passing Yardage (Net	)		166	/	16				
Rushing—Yardage Lo	st								
*Return Yardage (Net)									
Passes-AttCompIn	nt		29 -10-2	_7_	-3	-0			
Total Offense-Yards			231	_2	08				
Punts (Number-Averag	ge)		5-32	5	=3	4			
Fumbles—Lost			3-3	_3_	-2	<u> </u>			
Penalties—Yards			8-65	6	<u> </u>	2			
Possession Time				_					
			asses and Fumbles (not kic	koffs).					
			1						
	IND	IVIDUAI							
			1 Oak	land					
Visitors	t			Home	Net				
Rushing Att. Yard		Long	Rushing	Att.	Yards 89	TD	Long 172		
Ericlee 13 44	1		Dames Howse	$-\frac{\partial \delta}{\partial \theta}$		2	-9		
		• ••••	Ricky Wade	74	48	$\underline{O}$			
							• •••		
					•		·		
Passing AttCompInt. Yds	sTD	Sacks	Passing AttC	ompInt.	Yds.	TD	Sacks		
Ramsey Halley 29-10-2-16			Jimbo Ralsten 7			Õ	ouono		
						3			
Pass Receiving No. Yard	is TD	Long	Pass Receiving	No.	Yards つつ	TD	Long		
Darrell Miller 2 44 Billy Williams 3 39	/- 7	$-\frac{\alpha}{11}$	21		15		·		
	7	$\frac{10}{12}$	Ricky Wade	/	10	<u> </u>			
Decarlo Williams 3 27	<u> </u>	3	Gary Mitchell		33				
Punting No.		Long	Punting		No.	Avg.	Long		
Patrick Perkins 5		41	Mike Young		5	34	47		
						•			

Copyright 1984 National Collegiate Athletic Association

# NCAA QUICKIE STATISTICS


	-		
First Quarter	Half	Third Quarter	Final
	(Cir	rcle One)	
	Т	EAM	
		Hamilton	Onkland
×		Visitors	Home
" Score		O	2
First Downs		4	6
Rushes-Yardage (N	let)	16-26	22-71
Passing Yardage (Ne	et)	_43	61
Rushing—Yardage L	.ost		
*Return Yardage (Net	)	<i>P</i>	
Passes-AttComp	Int	8-31	5-2-0
Total Offense-Yards	<b>3</b>	69	132
Punts (Number-Avera	age)	<u>3-30</u>	2-38
Fumbles-Lost		_3_3_	2-1
Penalties-Yards	• • • • • • • • • • • • • • • • • • • •	_5-25_	2 - 20
Possession Time			

\*Return of Punts, Intercepted Passes and Fumbles (not kickoffs).

Hamitha	LEADERS	
Visitors	Home	
Rushing Att. Yards TD Long Ericlee 11 35 0 9	Rushing Att. Vards TD James Howse 13 48 3 Ricky Wade 7 28	Long 13 7
Passing AttCompInt. Yds. TD Sacks Ramsey Haiky 8-3-1 43.0	Passing AttCompInt. Yds. TD Sa Jimbo Ralston 5-2060	acks
Pass Receiving     No.     Yards     TD     Long       DarrellMiller     1     29     -     -       Decar lo Williams     2     14     11	Pass Receiving No. Yards TD Mike Young 1 28 Gary Mitchell 1 33	Long
Punting Patrick Perkins No. Avg. Long 30 36	Punting No. Avg. Mike Young 2 38	Long 47

Copyright 1984 National Collegiate Athletic Association

### November 11 - December 2, 1977



Notes: