

Alcoa High School Football Alcoa, TN



POSTSEASON HISTORY REPORT

GENERATED APRIL 24, 2024

Summary

Championship Record: 135-15

Appearances (37): 2023, 2022, 2021, 2020, 2019, 2018, 2017, 2016, 2015, 2014, 2013, 2012, 2011, 2010, 2009, 2008, 2007, 2006, 2005, 2004, 2003, 2001, 2000, 1999, 1998, 1997, 1996, 1995, 1993, 1992, 1991, 1990, 1989, 1988, 1979, 1978, 1977

Finals Appearances/Runners-up (24): 1977, 1978, 1979, 1988, 1989, 2000, 2004, 2005, 2006, 2007, 2008, 2009, 2010, 2013, 2014, 2015, 2016, 2017, 2018, 2019, 2020, 2021, 2022, 2023

Championships (22): 2023, 2022, 2021, 2020, 2019, 2018, 2017, 2016, 2015, 2013, 2010, 2009, 2008, 2007, 2006, 2005, 2004, 2000, 1989, 1979, 1978, 1977

Finals Appearances

Year	Class	Award	Detail
1977	Class A	Team Champions	
1978	Class A	Team Champions	
1979	Class A	Team Champions	
1988	Class AA	Team Runner-Up	
1989	Class AA	Team Champions	
2000	Class 2A	Team Champions	(15-0)
2004	Class 2A	Team Champions	(14-1)
2005	Class 2A	Team Champions	(14-1)
2006	Class 2A	Team Champions	(13-2)
2007	Class 2A	Team Champions	(14-1)
2008	Class 2A	Team Champions	(14-1)
2009	Class 3A	Team Champions	(15-0)
2010	Class 3A	Team Champions	(15-0)
2013	Class 3A	Team Champions	(14-1)
2014	Class 3A	Team Runner-Up	(13-2)
2015	Class 3A	Team Champions	(14-1)
2016	Class 3A	Team Champions	(14-1)
2017	Class 3A	Team Champions	(13-2)
2018	Class 3A	Team Champions	(15-0)
2019	Class 3A	Team Champions	(14-1)
2020	Class 3A	Team Champions	(14-1)
2021	Class 3A	Team Champions	(13-1)
2022	Class 3A	Team Champions	(14-1)
2023	Class 3A	Team Champions	(13-1)


Awards

Year	Award	Name	Class
1985 American General Mi	r. Football	Willie Lundy	Class 2A
2001 American General Mi	r. Football Back of the Year	Michael George	Class 2A
2005 American General M Year	r. Football Lineman of the	Brandon Warren	Class 2A
2006 American General Mi	r. Football Back of the Year	Chris Shiverdecker	Class 2A
2007 Tennessee Titans Mr	. Football Back of the Year	Randall Cobb	Class 2A
2008 Tennessee Titans Mr Year	. Football Lineman of the	Tyler Robinson	Class 2A
2010 Tennessee Titans Mr Year	. Football Lineman of the	Darrell Warren	Class AA
2015 Tennessee Titans Mr Year	. Football Lineman of the	Jonathan Decker	Class 3A
2016 Tennessee Titans Mr	. Football Back of the Year	Tykee Kellogg	Class 3A
2018 Tennessee Titans Mr	. Football	Walker Russell	Class 3A
2019 Tennessee Titans Mr	. Football Kicker of the Year	Zeke Rankin	
2020 Tennessee Titans Mr	. Football	Grey Carroll	Class 3A
2021 Tennessee Titans Mr	. Football	Caden Buckles	Class 3A
2022 Tennessee Titans Mr	. Football	Lance Williams	Class 3A

2023 Class 3A State Football Playoffs

November 3 - December 1, 2023





Notes:

All times are local time. In the first and second rounds the higher seeded team shall be the host school. In the third round and semifinals in odd-numbered years the top team in each bracket shall be the host team. If two teams from the same region meet in the third round, the team seeded higher in the region standings shall host.



Scoring Summary (Final) TSSAA Blue Cross Bowl East Nashville vs Alcoa (Dec 1, 2023 at Chattanooga, TN)



East Nashville (12-3) vs. Alcoa (13-1)

Date: Dec 1, 2023 • Site: Chattanooga, TN • Stadium: Finley Stadium

Attendance:

Score by Quarters	1	2	3	4	Total
East Nashville	7	0	0	13	20
Alcoa	14	21	7	0	42

Qtr Time	Scoring Play	V-H
1st 08:50	ALCOA - Jones, Micah 43 yd interception return (Lauderback, B. kick)	0 - 7
03:54	ALCOA - Winton Jr., B. 4 yd pass from Graf, Eli (Lauderback, B. kick), 7-35 2:27	0 - 14
02:28	ENASH - Anderson, Kelan 4 yd run (Kapoor-Aguilar kick), 5-80 1:26	7 - 14
2nd 11:45	ALCOA - Cannon, Elijah 50 yd pass from Graf, Eli (Lauderback, B. kick), 5-66 2:36	7 - 21
06: 41	ALCOA - Blankenship, B. 12 yd pass from Graf, Eli (Lauderback, B. kick), 10-51 3:40	7 - 28
02:27	ALCOA - Graf, Eli 4 yd run (Lauderback, B. kick), 5-20 2:45	7 - 35
3rd 08:29	ALCOA - Scales, Juwelz 2 yd run (Lauderback, B. kick), 3-20 0:55	7 - 42
4th 11:53	ENASH - Lanier, D. 11 yd pass from Covington, D (Kapoor-Aguilar kick), 13-80 8:36	14 - 42
03:16	ENASH - Anderson, Kelan 99 yd run (Kapoor-Aguilar kick failed), 1-99 0:16	20 - 42

Kickoff time: 11:08 am • End of Game: 1:26 pm • Total elapsed time: 2:18

Officials: Referee: Mike Hollowell; Umpire: Charles Grooms; Linesman: Alan Lindsey; Line judge: Wade Denney; Back judge: Tony Mowell; Field judge: Richard Michael;

Side judge: James Wiseman; Center judge: Shane StroudECO;

Temperature: 50 • Wind: s 8 mph • Weather: Cloudy

Most valuable player: Eli Graf, Alcoa

Kelan Anderson (East) 99-yard TD run new state title record



Team Statistics (Final) TSSAA Blue Cross Bowl



East Nashville vs Alcoa (Dec 1, 2023 at Chattanooga, TN)

	ENASH	ALCOA
FIRST DOWNS	14	10
Rushing	13	5
Passing	1	4
Penalty	0	1
NET YARDS RUSHING	314	91
Rushing Attempts	43	29
Average Per Rush	7.3	3.1
Rushing Touchdowns	2	2
Yards Gained Rushing	332	104
Yards Lost Rushing	18	13
NET YARDS PASSING	16	151
Completions-Attempts-Int	3-11-2	10-17-1
Average Per Attempt	1.5	8.9
Average Per Completion	5.3	15.1
Passing Touchdowns	1	3
TOTAL OFFENSE YARDS	330	242
Total offense plays	54	46
Average Gain Per Play	6.1	5.3
Fumbles: Number-Lost	2-1	0-0
Penalties: Number-Yards PUNTS-YARDS	6-45	5-40
	2-54	3-86
Average Yards Per Punt Net Yards Per Punt	27.0 27.0	28.7 24.3
Inside 20	27.0	24.3
50+ Yards	0	0
Touchbacks	0	0
Fair catch	0	0
KICKOFFS-YARDS	3-135	7-370
Average Yards Per Kickoff	45.0	52.9
Net Yards Per Kickoff	39.7	32.9
Touchbacks	0	5
Fair Catch Yards	0	0
Punt returns: Number-Yards-TD	1-13-0	0-0-0
Average Per Return	13.0	0.0
Kickoff returns: Number-Yds-TD	2-40-0	3-16-0
Average Per Return	20.0	5.3
Interceptions: Number-Yds-TD	1-0-0	2-82-1
Fumble Returns: Number-Yds-TD	0-0-0	1-30-0
Miscellaneous Yards	0	0
Possession Time	22:28	25:32
1st Quarter	5:14	6:46
2nd Quarter	2:53	9:07
3rd Quarter	11:05	0:55
4th Quarter	3:16	8:44
Third-Down Conversions	3 of 10	5 of 12
Fourth-Down Conversions	2 of 4	2 of 2
Red-Zone Scores-Chances	2-2	4-4
Touchdowns	2-2	4-4
Field goals	0-2	0-4
Sacks By: Number-Yards	1-1	2-12
PAT Kicks	2-3	6-6
Field Goals	0-0	0-0
Points off turnovers	0	21



Individual Statistics (Final) TSSAA Blue Cross Bowl



East Nashville vs Alcoa (Dec 1, 2023 at Chattanooga, TN)

Fact	Nashvil	16
Fasi	เงลรทงแ	⊓⊢

Rushing	No.	Gain	Loss	Net	TD	Lg	Avg
Anderson, Kelan	25	260	2	258	2	99	10.3
Fuller Jr., K.	4	30	0	30	0	10	7.5
Johnson, Keith	3	22	0	22	0	17	7.3
Lamb, Martez	5	14	4	10	0	5	2.0
Usher, Elijah	3	6	3	3	0	5	1.0
Houston, Jordan	1	0	1	-1	0	0	-1.0
Covington, D	2	0	8	-8	0	0	-4.0
Totals	43	332	18	314	2	99	7.3

Passing	C-A-I	Yds	TD	Long	Sack
Lamb, Martez	2-10-2	5	0	7	1
Covington, D	1-1-0	11	1	11	1
Totals	3-11-2	16	1	11	2

Receiving	No.	Yards	TD	Long
Lanier, D.	2	9	1	11
Houston, Jordan	1	7	0	7
Totals	3	16	1	11

Punting	No.	Yds	Avg	Long	In20	TB
Kapoor-Aguilar	2	54	27.0	32	0	0
Totals	2	54	27.0	32	0	0

	Punt						Intercept		
Returns	No	Yds	Lg	No	Yds	Lg	No	Yds	Lg
Usher, Elijah	1	13	13	0	0	0	0	0	0
Morton, Antoni	0	0	0	0	0	0	1	0	0
Fuller Jr., K.	0	0	0	1	27	27	0	0	0
Anderson, Kelan	0	0	0	1	13	13	0	0	0
Totals	1	13	13	2	40	27	1	0	0

rielu guais	Qti	TITLE	וסוט		KESI	art
			_			
Kickoffs	No.	Yards	Αv	⁄g	TB	<u>OB</u>
Johnson, Keith	1	53	53	.0	0	0
Komisar, J.	2	82	41	.0	0	0
All-purpose	Run	Rcv	KR	PR	ΙR	Tota

All-purpose	Run	Rcv	KR	PR	IR	<u>Total</u>
Anderson, Kelan	258	0	13	0	0	271
Fuller Jr., K.	30	0	27	0	0	57
Johnson, Keith	22	0	Ο	0	0	22
Usher, Elijah	3	0	0	13	0	16

Alcoa

Rushing	No.	Gain l	LOSS	Net	TD	Lg	Avg
Cannon, Elijah	15	44	9	35	0	8	2.3
Scales, Juwelz	7	35	0	35	1	15	5.0
Graf, Eli	6	24	4	20	1	11	3.3
Duggan, Brennen	1	1	0	1	0	1	1.0
Totals	29	104	13	91	2	15	3.1

Passing	C-A-I	Yds	TD	Long	Sack
Graf, Eli	10-17-1	151	3	50	1
Totals	10-17-1	151	3	50	1

Receiving	No.	Yards	TD	Long
Owens, Eli	4	51	0	24
Winton Jr., B.	2	11	1	7
Cannon, Elijah	1	50	1	50
Duggan, Brennen	1	17	Ο	17
Blankenship, B.	1	12	1	12
Scales, Juwelz	1	10	0	10
Totals	10	151	3	50

Punting	No.	Yds	Avg	Long	In20	TB
Graf, Eli	3	86	28.7	40	1	0
Totals	3	86	28.7	40	1	0

		Punt		K	icko	ff	In	terce	ept
Returns	No	Yds	Lg	No	Yds	Lg	No	Yds	Lg
Winton Jr., B.	0	0	0	1	10	10	0	0	0
Cannon, Elijah	0	0	0	1	5	5	0	0	0
Blankenship, B.	0	0	0	1	1	1	0	0	0
Dubose, Demauri	0	0	0	0	0	0	1	39	39
Jones, Micah	0	0	0	0	0	0	1	43	43
Totals	0	0	Э	3	16	10	2	82	43

i leiu guais	Qτι	TITLE	ואוט	Nes	suit	
-						
Kickoffs	No.	Yards	Avg	TB	OB	
Lauderback, B.	7	370	52.9	5	0	

All-purpose	Run	Rcv	KR	PR	ΙR	Total
Cannon, Elijah	35	50	5	0	0	90
Owens, Eli	0	51	Ο	0	0	51
Scales, Juwelz	35	10	0	0	0	45
Jones, Micah	0	0	0	0	43	43

FUMBLES: East Nashville-Lamb, Martez 1-1; Anderson, Kelan 1-0. Alcoa-None.



Totals

Defensive Statistics (Final) TSSAA Blue Cross Bowl East Nashville vs Alcoa (Dec 1, 2023 at Chattanooga, TN)



# East Nashville	Solo	Ast	Total	Sacks-Yds	TFL-Yds	FF	FR-Yds	Int-Yds	BrUp	Blks	QBH
51 Bolling, Malik	2	6	5.0	0.5-0	0.5-0	-	-	-	-	-	-
1 Houston, Jordan	3	1	3.5	-	-	-	-	-	-	-	-
32 Caruthers, I.	2	3	3.5	-	-	-	-	-	-	-	-
40 McGlothen, L.	2	3	3.5	-	1.5-4	-	-	-	-	-	-
26 Anderson, D.	1	5	3.5	-	-	-	-	-	-	-	-
77 Lawson, Ty'rik	1	4	3.0	-	-	-	-	-	-	-	-
10 Curry, Tion	1	3	2.5	0.5-1	1.5-4	-	-	-	-	-	-
53 Boyce, Raeshawn	1	2	2.0	-	0.5-1	-	-	-	-	-	-
9 Bell, Lance	1	2	2.0	-	1.0-4	-	-	-	-	-	-
7 Usher, Elijah	1	1	1.5	-	-	-	-	-	-	-	-
5 Morton, Antoni	1	1	1.5	-	-	-	-	1-0	1	-	-
6 Anderson, Kelan	1	1	1.5	-	-	-	-	-	-	-	-
8 Lamb, Martez	1	Ο	1.0	-	-	-	-	-	-	-	-
49 Anthony, C.	1	0	1.0	-	-	-	-	-	-	-	-
12 Trotter, D.	1	0	1.0	-	-	-	-	-	2	-	-
4 Ceasar, Andrew	0	1	0.5	-	-	-	-	-	-	-	-
44 Williams, Keyon	0	1	0.5	-	-	-	-	-	-	-	-
22 Komisar, J.	0	1	0.5	-	-	-	-	-	-	-	-
57 Alexander, C.	0	1	0.5	-	_	-	-	-	-	-	_
Totals	20	36	38.0	1.0-1	5.0-13	0	0-0	1-0	3	0	0
# Alcoa	Solo	Ast	Total	Sacks-Yds	TFL-Yds	FF	FR-Yds	Int-Yds	BrUp	Blks	QBH
10 McClure, Wyatt	7	5	9.5	-	0.5-1	-	-	-	-	-	_
11 Blankenship, B.	3	6	6.0	-	-	-	-	-	-	-	-
18 Duggan, Brennen	3	2	4.0	1.0-4	1.0-4	1	-	-	-	-	-
9 Jones, Micah	3	2	4.0	-	-	-	-	1-43	-	-	-
44 Owens, Eli	2	4	4.0	-	1.0-2	-	-	-	-	-	_
5 Scales, Juwelz	2	2	3.0	-	-	-	-	-	-	-	-
7 Cannon, Elijah	2	2	3.0	-	-	-	-	-	-	-	-
O Winton Jr., B.	2	2	3.0	-	-	1	-	-	-	-	-
56 Cornett, B.	0	5	2.5	-	-	-	-	-	1	-	-
45 McCord, Joe	2	0	2.0	1.0-8	2.0-11	-	1-30	-	-	-	-
1 Bogan, Kaden	1	2	2.0	-	-	-	-	-	-	-	-
29 Dubose, Demauri	1	1	1.5	-	1.0-2	-	-	1-39	1	-	-
58 McCourt, Rhyin	1	0	1.0	-	-	-	-	-	-	-	-
52 Turner, Jamir	0	1	0.5		0.5-0		-	-		_	-

29

34 46.0

2.0-12

6.0-20

1-30

2-82

2

0



Drive Chart (By Team) (Final) TSSAA Blue Cross Bowl



East Nashville vs Alcoa (Dec 1, 2023 at Chattanooga, TN)

	Drive Started					Drive	e Ended	Consum	ned
Team	Qtr	Spot	Time	Obtained	Spot	Time	How lost	PI - Yds	TOP
ENASH	1st	E41	10:09	Punt	E39	08:50	Interception	3 - (2)	1:19
ENASH		E41	08:43	Kickoff	A33	06:21	Interception	8 - 26	2:22
ENASH		E20	03:54	Kickoff	A00	02:28	*TOUCHDOWN	5 - 80	1:26 .
ENASH	2nd	E20	11:45	Kickoff	E19	10:21	Punt	3 - (1)	1:24
ENASH		E10	06:41	Kickoff	E13	05:12	Punt	3 - 3	1:29
ENASH	3rd	E20	12:00	Kickoff	E50	09:24	Fumble	6 - 30	2:36
ENASH		E20	08:29	Kickoff	A00	11:53	*TOUCHDOWN	13 - 80	8:36 .
ENASH	4th	E45	10:15	Interception	E47	08:19	Downs	4 - 2	1:56
ENASH		E01	03:32	Punt	A00	03:16	*TOUCHDOWN	1 - 99	0:16
ENASH		A31	00:57	Punt	A32	00:00	End of half	2 - (1)	0:57

	1st	2nd	3rd	4th	1st	2nd	
East Nashville	Qtr	Qtr	Qtr	Qtr	Half	Half	Total
Time of possession	05:14	02:53	11:05	03:16	08:07	14:21	22:28
3rd down conversions	1-3	0-3	2-3	0-1	1-6	2-4	3-10
Average field position	E34	E15	E20	E38	E26	E31	E28
4th down conversions	0-1	1-1	1-1	0-1	1-2	1-2	2-4

	Drive Started					Driv	Consum	ned	
Team	Qtr	Spot	Time	Obtained	Spot	Time	How lost	PI - Yds	TOP
ALCOA	1st	A17	12:00	Kickoff	A39	10:09	Punt	4 - 22	1:51
ALCOA		E00	08:50	Interception	E00	08:50	*TOUCHDOWN	0 - 0	0:00
ALCOA		E35	06:21	Interception	E00	03:54	*TOUCHDOWN	7 - 35	2:27 .
ALCOA		A34	02:21	Kickoff	E00	11:45	*TOUCHDOWN	5 - 66	2:36
ALCOA	2nd	A49	10:21	Punt	E00	06:41	*TOUCHDOWN	10 - 51	3:40 .
ALCOA		E20	05:12	Punt	E00	02:27	*TOUCHDOWN	5 - 20	2:45.
ALCOA		A40	02:17	Kickoff	A40	00:00	End of half	6 - 0	2:17
ALCOA	3rd	E20	09:24	Fumble	E00	08:29	*TOUCHDOWN	3 - 20	0:55.
ALCOA	4th	A40	11:50	Kickoff	A44	10:15	Interception	3 - 4	1:35
ALCOA		E47	08:19	Downs	E41	03:32	Punt	6 - 6	4:47
ALCOA		A10	03:09	Kickoff	A18	00:57	Punt	3 - 8	2:12

	1st	2nd	3rd	4th	1st	2nd	
Alcoa	Qtr	Qtr	Qtr	Qtr	Half	Half	Total
Time of possession	06:46	09:07	00:55	08:44	15:53	09:39	25:32
3rd down conversions	2-3	3-5	0-0	0-4	5-8	0-4	5-12
Average field position	A38	E44	E20	A34	A47	A45	A46
4th down conversions	0-0	2-2	0-0	0-0	2-2	0-0	2-2



Drive Chart (By Quarter) (Final) TSSAA Blue Cross Bowl East Nashville vs Alcoa (Dec 1, 2023 at Chattanooga, TN)



	Drive Started				Drive	Consumed			
Team	Qtr	Spot	Time	Obtained	Spot	Time	How lost	PI - Yds	TOP
ALCOA	1st	A17	12:00	Kickoff	A39	10:09	Punt	4 - 22	1:51
ENASH		E41	10:09	Punt	E39	08:50	Interception	3 - (2)	1:19
ALCOA		E00	08:50	Interception	E00	08:50	*TOUCHDOWN	0 - 0	0:00
ENASH		E41	08:43	Kickoff	A33	06:21	Interception	8 - 26	2:22
ALCOA		E35	06:21	Interception	E00	03:54	*TOUCHDOWN	7 - 35	2:27 .
ENASH		E20	03:54	Kickoff	A00	02:28	*TOUCHDOWN	5 - 80	1:26.
ALCOA		A34	02:21	Kickoff	E00	11:45	*TOUCHDOWN	5 - 66	2:36
ENASH	2nd	E20	11:45	Kickoff	E19	10:21	Punt	3 - (1)	1:24
ALCOA		A49	10:21	Punt	E00	06:41	*TOUCHDOWN	10 - 51	3:40 .
ENASH		E10	06:41	Kickoff	E13	05:12	Punt	3 - 3	1:29
ALCOA		E20	05:12	Punt	E00	02:27	*TOUCHDOWN	5 - 20	2:45 .
ALCOA		A40	02:17	Kickoff	A40	00:00	End of half	6 - 0	2:17
ENASH	3rd	E20	12:00	Kickoff	E50	09:24	Fumble	6 - 30	2:36
ALCOA		E20	09:24	Fumble	E00	08:29	*TOUCHDOWN	3 - 20	0:55.
ENASH		E20	08:29	Kickoff	A00	11:53	*TOUCHDOWN	13 - 80	8:36 .
ALCOA	4th	A40	11:50	Kickoff	A44	10:15	Interception	3 - 4	1:35
ENASH		E45	10:15	Interception	E47	08:19	Downs	4 - 2	1:56
ALCOA		E47	08:19	Downs	E41	03:32	Punt	6 - 6	4:47
ENASH		E01	03:32	Punt	A00	03:16	*TOUCHDOWN	1 - 99	0:16
ALCOA		A10	03:09	Kickoff	A18	00:57	Punt	3 - 8	2:12
ENASH		A31	00:57	Punt	A32	00:00	End of half	2 - (1)	0:57



1-10 Alcoa 46

Enash 49

2-5

Play-by-Play Summary (1st quarter) East Nashville vs Alcoa (Dec 1, 2023 at Chattanooga, TN)



Captains: E. Nashville, Houston, Bolling, Usher, Curry Captains: Alcoa, Winton, Cannon, McCord East Nashville wins toss and defers choice, Alcoa defends east goal. 1-10 Enash 40 ENASH ball on ENASH40. Johnson, Keith kickoff 53 yards to the ALCOA7, Winton Jr., B. return 10 yards to the ALCOA17 (Anthony, C.). 1-10 Alcoa 17 Graf, Eli pass complete to Owens, Eli for 15 yards to the ALCOA32, 1ST DOWN ALCOA Р1 (Morton, Antoni). 1-10 Alcoa 32 Graf, Eli pass incomplete to Winton Jr., B. (Trotter, D.). Cannon, Elijah rush for 4 yards to the ALCOA36 (Bolling, Malik; Alexander, C.). 2-10 Alcoa 32 Cannon, Elijah rush for 3 yards to the ALCOA39 (Anderson, Kelan; Bolling, Malik). 3-6 Alcoa 36 4-3 Alcoa 39 Graf, Eli punt 20 yards to the ENASH41, out-of-bounds. 4 plays, 22 yards, 1:51 EAST NASHVILLE drive start at 10:09. Lamb, Martez sacked for loss of 4 yards to the ENASH37 (Duggan, Brennen). 1-10 Enash 41 2-14 Fnash 37 Johnson, Keith rush for 2 yards to the ENASH39 (McClure, Wyatt). 3-12 Enash 39 Lamb, Martez pass intercepted by Jones, Micah at the ENASH43, Jones, Micah return 43 yards to the ENASHO, TOUCHDOWN, clock 08:50. 3 plays, minus 2 yards, 1:19 Lauderback, B. kick attempt good. 1-G Enash 03 Alcoa 7, East Nashville 0 Lauderback, B. kickoff 32 yards to the ENASH28, Anderson, Kelan return 13 yards to the ENASH41 (Cannon, Elijah; Blankenship, B.). EAST NASHVILLE drive start at 08:43. 1-10 Enash 41 Johnson, Keith rush for 17 yards to the ALCOA42, 1ST DOWN ENASH (Blankenship, B.). R1 1-10 Alcoa 42 Johnson, Keith rush for 3 yards to the ALCOA39 (Bogan, Kaden; McClure, Wyatt). 2-7 Alcoa 39 Lamb, Martez pass incomplete to Iriogbe, Victor, dropped pass. 3-7 Alcoa 39 Anderson, Kelan rush for 7 yards to the ALCOA32, 1ST DOWN ENASH (Scales, Juwelz; Cornett, R2 1-10 Alcoa 32 Anderson, Kelan rush for 1 yard to the ALCOA31 (Scales, Juwelz). 2-9 Alcoa 31 Lamb, Martez pass incomplete to Usher, Elijah. 3-9 Alcoa 31 Anderson, Kelan rush for loss of 2 yards to the ALCOA33 (Owens, Eli). 4-11 Alcoa 33 Lamb, Martez pass intercepted by Dubose, Demauri at the ALCOA26, Dubose, Demauri return 39 yards to the ENASH35 (Anderson, Kelan). 8 plays, 26 yards, 2:22 ALCOA drive start at 06:21. 1-10 Enash 35 Graf, Eli pass incomplete to Owens, Eli. Cannon, Elijah rush for 4 yards to the ENASH31 (Curry, Tion; Anderson, D.). 2-10 Enash 35 Graf, Eli rush for 11 yards to the ENASH20, 1ST DOWN ALCOA (Caruthers, L.; Anderson, D.). 3-6 Enash 31 R2 1-10 Enash 20 Graf, Eli pass complete to Owens, Eli for 11 yards to the ENASH9, 1ST DOWN ALCOA (Bell, P3 Lance; Caruthers, I.). Enash 09 Graf, Eli pass incomplete to Cannon, Luke. 1-G PENALTY ENASH encroachment (Lawson, Ty'rik) 5 yards to the ENASH4. 2-G Enash 09 2-G Enash 04 Graf, Eli rush for no gain to the ENASH4 (Caruthers, I.). 3-G Enash 04 Graf, Eli pass complete to Winton Jr., B. for 4 yards to the ENASHO, TOUCHDOWN, clock 1-G Enash 03 Lauderback, B. kick attempt good. Alcoa 14, East Nashville 0 7 plays, 35 yards, 2:27 Lauderback, B. kickoff 60 yards to the ENASHO, touchback. EAST NASHVILLE drive start at 03:54. 1-10 Enash 20 Usher, Elijah rush for 5 yards to the ENASH25 (McClure, Wyatt). 2-5 Enash 25 Anderson, Kelan rush for 48 yards to the ALCOA27, fumble forced by Winton Jr., B., fumble R3 by Anderson, Kelan recovered by ENASH TEAM at ALCOA22, 1ST DOWN ENASH, out-of-bounds. 1-10 Alcoa 22 Fuller Jr., K. rush for 10 yards to the ALCOA12, 1ST DOWN ENASH (Winton Jr., B.). R4 1-10 Alcoa 12 Fuller Jr., K. rush for 8 yards to the ALCOA4 (McClure, Wyatt; Blankenship, B.). 2-2 Alcoa 04 Anderson, Kelan rush for 4 yards to the ALCOA0, 1ST DOWN ENASH, TOUCHDOWN, clock 02:28. R5 1-G Alcoa 03 Kapoor-Aguilar kick attempt good. Alcoa 14, East Nashville 7 5 plays, 80 yards, 1:33 Komisar, J. kickoff 27 yards to the ALCOA33, Blankenship, B. return 1 yards to the ALCOA34 (Ceasar, Andrew; Anderson, D.). ALCOA drive start at 02:21. 1-10 Alcoa 34 Timeout East Nashville, clock 02:21. 1-10 Alcoa 34 Scales, Juwelz rush for 4 yards to the ALCOA38 (Houston, Jordan). Cannon, Elijah rush for 8 yards to the ALCOA46, 1ST DOWN ALCOA (Trotter, D.). 2-6 Alcoa 38 R4

Cannon, Elijah rush for 5 yards to the ENASH49 (Curry, Tion; Boyce, Raeshawn).

Graf, Eli sacked for loss of 1 yard to the 50 yardline (Curry, Tion; Bolling, Malik).

END OF 1st QUARTER: Alcoa 14, East Nashville 7



Play-by-Play Summary (1st quarter) East Nashville vs Alcoa (Dec 1, 2023 at Chattanooga, TN)



		Time		1st D	owns	3	Convers	ions			
Quarter Summary	Score	Poss	R	Ρ	Χ	Т	3rd	4th	Rushing	Passing	Penalties
East Nashville	7	05:14	5	0	0	5	1-3	0-1	12-104	0-4-2-0	1-5
Alcoa	14	06:39	2	2	0	4	2-3	0-0	9-38	3-6-0-30	0-0



Quickie Statistics (1st quarter) East Nashville vs Alcoa (Dec 1, 2023 at Chattanooga, TN)



	ENASH	ALCOA
Score	7	14
FIRST DOWNS	5	4
RUSHES-YARDS (NET)	12-104	9-38
PASSING YDS (NET)	0	30
Passes Att-Comp-Int	4-0-2	6-3-0
TOTAL OFFENSE PLAYS-YARDS	16-104	15-68
Fumble Returns-Yards	0-0	0-0
Punt Returns-Yards	0-0	0-0
Kickoff Returns-Yards	1-13	2-11
Interception Returns-Yards	0-0	2-82
Punts (Number-Avg)	0-0.0	1-20.0
Fumbles-Lost	1-0	0-0
Penalties-Yards	1-5	0-0
Possession Time	05:14	06:39
Third-Down Conversions	1 of 3	2 of 3
Fourth-Down Conversions	0 of 1	0 of 0

East Nashville Rushing Anderson, Kelan Johnson, Keith Fuller Jr., K. Usher, Elijah	No. Gain Loss Net TD Lg Avg 5 65 2 63 1 48 12.6 3 22 0 22 0 17 7.3 2 18 0 18 0 10 9.0 1 5 0 5 0 5 5.0	Alcoa <u>Rushing</u> Cannon, Elijah Graf, Eli Scales, Juwelz	No. Gain Loss Net TD 5 24 0 24 0 3 11 1 10 0 1 4 0 4 0	8 4.8 11 3.3
Passing Lamb, Martez	C-A-I Yds TD Long Sack 0-4-2 0 0 0 1	Passing Graf, Eli	C-A-I Yds TD Lo 3-6-0 30 1	ong Sack 15 1
Receiving	No. Yards TD Long	Receiving Owens, Eli Winton Jr., B.	No. Yards TD Long 2 26 0 1 1 4 1	
Punting	No. Yds Avg Long In20 TB	Punting Graf, Eli	No. Yds Avg Long 1 20 20.0 20	In20 TB 0 0
Punt Returns	No. Yards TD Long	Punt Returns	No. Yards TD Long	<u> </u>
Kick Returns Anderson, Kelan	No. Yards TD Long 1 13 0 13	Kick Returns Blankenship, B. Winton Jr., B.	No. Yards TD Long 1 1 0 1 10 0 10	1
Tackles Caruthers, I. Anderson, Kelan Bolling, Malik Anderson, D.	UA-A Total Sacks TFL 1-2 2.0 0.0 0.0 1-1 1.5 0.0 0.0 0-3 1.5 0.5 0.5 0-3 1.5 0.0 0.0	Tackles McClure, Wyatt Winton Jr., B. Blankenship, B. Scales, Juwelz	UA-A Total Sacks 2-2 3.0 0.0 2-0 2.0 0.0 1-2 2.0 0.0 1-1 1.5 0.0	TFL 0.0 0.0 0.0 0.0
Otr Time 1st 08:50 03:54 02:28	Scoring Play ALCOA - Jones, Micah 43 yd interceptio ALCOA - Winton Jr., B. 4 yd pass from 0 ENASH - Anderson, Kelan 4 yd run (Kap	Graf, Eli (Lauderback	k, B. kick), 7-35 2:27	V-H 0 - 7 0 - 14 7 - 14



Play-by-Play Summary (2nd quarter) East Nashville vs Alcoa (Dec 1, 2023 at Chattanooga, TN)



TOUCHDOWN, clock 11:45. 1-G Enash 03 Lauderback, B. kick attempt good.
Alcoa 21, East Nashville 7
5 plays, 66 yards, 2:36
Lauderback, B. kickoff 60 yards to the ENASH0, touchback. EAST NASHVILLE drive start at 11:45.
1-10 Enash 20 Lamb, Martez pass incomplete to Woodard, E
2-10 Enash 20 Anderson, Kelan rush for 2 yards to the ENASH22 (Blankenship, B.; Cornett, B.).
3-8 Enash 22 PENALTY ENASH false start 5 yards to the ENASH17.
3-13 Enash 17 Anderson, Kelan rush for 2 yards to the ENASH19 (Scales, Juwelz; Owens, Eli).4-11 Enash 19 Kapoor-Aguilar punt 32 yards to the ALCOA49, downed.
3 plays, minus 1 yard, 1:24
ALCOA drive start at 10:21.
1-10 Alcoa 49 Cannon, Elijah rush for 3 yards to the ENASH48 (Houston, Jordan).
2-7 Enash 48 Cannon, Elijah rush for 3 yards to the ENASH45 (Caruthers, I.; Bolling, Malik).
3-4 Enash 45 Graf, Eli pass complete to Owens, Eli for 1 yard to the ENASH44, out-of-bounds (Anderson, D.).
4-3 Enash 44 Graf, Eli pass complete to Owens, Eli for 24 yards to the ENASH20, 1ST DOWN ALCOA P6
(Morton, Antoni; Anderson, D.).
1-10 Enash 20 Graf, Eli pass incomplete to Winton Jr., B
2-10 Enash 20 Cannon, Elijah rush for 4 yards to the ENASH16 (Caruthers, I.).
3-6 Enash 16 Graf, Eli rush for 9 yards to the ENASH7, 1ST DOWN ALCOA (Boyce, Raeshawn). R7 1-G Enash 07 Cannon, Elijah rush for loss of 2 yards to the ENASH9 (McGlothen, L.).
2-G Enash 09 Graf, Eli rush for loss of 3 yards to the ENASH12 (McGlothen, L.; Boyce, Raeshawn).
3-G Enash 12 Graf, Eli pass complete to Blankenship, B. for 12 yards to the ENASHO, TOUCHDOWN, clock
06:41.
1-G Enash 03 PENALTY ENASH encroachment declined. 1-G Enash 03 Lauderback, B. kick attempt good.
Alcoa 28, East Nashville 7
10 plays, 51 yards, 3:40
Lauderback, B. kickoff 60 yards to the ENASH0, touchback, PENALTY ENASH illegal block 10
yards to the ENASH10, 1st and 10, ENASH ball on ENASH10.
EAST NASHVILLE drive start at 06:41. 1-10 Enash 10 Anderson, Kelan rush for 3 yards to the ENASH13 (Bogan, Kaden; Cornett, B.).
2-7 Enash 13 Lamb, Martez pass incomplete to Woodard, E. (Cornett, B.).
3-7 Enash 13 Anderson, Kelan rush for no gain to the ENASH13 (Winton Jr., B.; Owens, Eli).
4-7 Enash 13 Kapoor-Aguilar punt 22 yards to the ENASH35, downed, PENALTY ENASH personal foul 15 yards
to the ENASH20, 1st and 10, ALCOA ball on ENASH20.
3 plays, 3 yards, 1:29 ALCOA drive start at 05:12.
1-10 Enash 20 Graf, Eli pass complete to Winton Jr., B. for 7 yards to the ENASH13 (Bolling, Malik).
2-3 Enash 13 Graf, Eli pass complete to Owens, Eli for 6 yards to the ENASH7 (Trotter, D.; Caruthers,
I.), PENALTY ALCOA illegal motion 5 yards to the ENASH18, NO PLAY.
2-8 Enash 18 Graf, Eli pass incomplete to Winton Jr., B. (Morton, Antoni).
2 0 Lnach 10 Timpout Alcoa clock 04:27
3-8 Enash 18 Timeout Alcoa, clock 04:27. 3-8 Enash 18 Graf, Eli rush for 11 yards to the ENASH7 (Trotter, D.), PENALTY ALCOA holding 10 yards
3-8 Enash 18 Timeout Alcoa, clock 04:27. 3-8 Enash 18 Graf, Eli rush for 11 yards to the ENASH7 (Trotter, D.), PENALTY ALCOA holding 10 yards to the ENASH28, NO PLAY.
 3-8 Enash 18 Graf, Eli rush for 11 yards to the ENASH7 (Trotter, D.), PENALTY ALCOA holding 10 yards to the ENASH28, NO PLAY. 3-18 Enash 28 Graf, Eli pass complete to Duggan, Brennen for 17 yards to the ENASH11.
 3-8 Enash 18 Graf, Eli rush for 11 yards to the ENASH7 (Trotter, D.), PENALTY ALCOA holding 10 yards to the ENASH28, NO PLAY. 3-18 Enash 28 Graf, Eli pass complete to Duggan, Brennen for 17 yards to the ENASH11. 4-1 Enash 11 Cannon, Elijah rush for 2 yards to the ENASH9, 1ST DOWN ALCOA (Bolling, Malik; Lawson, R8
 3-8 Enash 18 Graf, Eli rush for 11 yards to the ENASH7 (Trotter, D.), PENALTY ALCOA holding 10 yards to the ENASH28, NO PLAY. 3-18 Enash 28 Graf, Eli pass complete to Duggan, Brennen for 17 yards to the ENASH11. 4-1 Enash 11 Cannon, Elijah rush for 2 yards to the ENASH9, 1ST DOWN ALCOA (Bolling, Malik; Lawson, Ty'rik).
3-8 Enash 18 Graf, Eli rush for 11 yards to the ENASH7 (Trotter, D.), PENALTY ALCOA holding 10 yards to the ENASH28, NO PLAY. 3-18 Enash 28 Graf, Eli pass complete to Duggan, Brennen for 17 yards to the ENASH11. 4-1 Enash 11 Cannon, Elijah rush for 2 yards to the ENASH9, 1ST DOWN ALCOA (Bolling, Malik; Lawson, Ty'rik). 1-G Enash 09 PENALTY ENASH encroachment (Houston, Jordan) 5 yards to the ENASH4.
 3-8 Enash 18 Graf, Eli rush for 11 yards to the ENASH7 (Trotter, D.), PENALTY ALCOA holding 10 yards to the ENASH28, NO PLAY. 3-18 Enash 28 Graf, Eli pass complete to Duggan, Brennen for 17 yards to the ENASH11. 4-1 Enash 11 Cannon, Elijah rush for 2 yards to the ENASH9, 1ST DOWN ALCOA (Bolling, Malik; Lawson, Ty'rik).
3-8 Enash 18 Graf, Eli rush for 11 yards to the ENASH7 (Trotter, D.), PENALTY ALCOA holding 10 yards to the ENASH28, NO PLAY. 3-18 Enash 28 Graf, Eli pass complete to Duggan, Brennen for 17 yards to the ENASH11. 4-1 Enash 11 Cannon, Elijah rush for 2 yards to the ENASH9, 1ST DOWN ALCOA (Bolling, Malik; Lawson, R8 Ty'rik). 1-G Enash 09 PENALTY ENASH encroachment (Houston, Jordan) 5 yards to the ENASH4. Graf, Eli rush for 4 yards to the ENASH0, TOUCHDOWN, clock 02:27. Lauderback, B. kick attempt good. Alcoa 35, East Nashville 7
3-8 Enash 18 Graf, Eli rush for 11 yards to the ENASH7 (Trotter, D.), PENALTY ALCOA holding 10 yards to the ENASH28, NO PLAY. 3-18 Enash 28 Graf, Eli pass complete to Duggan, Brennen for 17 yards to the ENASH11. 4-1 Enash 11 Cannon, Elijah rush for 2 yards to the ENASH9, 1ST DOWN ALCOA (Bolling, Malik; Lawson, R8 Ty'rik). 1-G Enash 09 PENALTY ENASH encroachment (Houston, Jordan) 5 yards to the ENASH4. Graf, Eli rush for 4 yards to the ENASH0, TOUCHDOWN, clock 02:27. Lauderback, B. kick attempt good. Alcoa 35, East Nashville 7 5 plays, 20 yards, 2:55
3-8 Enash 18 Graf, Eli rush for 11 yards to the ENASH7 (Trotter, D.), PENALTY ALCOA holding 10 yards to the ENASH28, NO PLAY. 3-18 Enash 28 Graf, Eli pass complete to Duggan, Brennen for 17 yards to the ENASH11. 4-1 Enash 11 Cannon, Elijah rush for 2 yards to the ENASH9, 1ST DOWN ALCOA (Bolling, Malik; Lawson, R8 Ty'rik). 1-G Enash 09 PENALTY ENASH encroachment (Houston, Jordan) 5 yards to the ENASH4. Graf, Eli rush for 4 yards to the ENASH0, TOUCHDOWN, clock 02:27. Lauderback, B. kick attempt good. Alcoa 35, East Nashville 7 5 plays, 20 yards, 2:55 Lauderback, B. kickoff 58 yards to the ENASH2, Fuller Jr., K. return 27 yards to the
3-8 Enash 18 Graf, Eli rush for 11 yards to the ENASH7 (Trotter, D.), PENALTY ALCOA holding 10 yards to the ENASH28, NO PLAY. 3-18 Enash 28 Graf, Eli pass complete to Duggan, Brennen for 17 yards to the ENASH11. 4-1 Enash 11 Cannon, Elijah rush for 2 yards to the ENASH9, 1ST DOWN ALCOA (Bolling, Malik; Lawson, R8 Ty'rik). 1-G Enash 09 PENALTY ENASH encroachment (Houston, Jordan) 5 yards to the ENASH4. Graf, Eli rush for 4 yards to the ENASH0, TOUCHDOWN, clock 02:27. Lauderback, B. kick attempt good. Alcoa 35, East Nashville 7 5 plays, 20 yards, 2:55
3-8 Enash 18 Graf, Eli rush for 11 yards to the ENASH7 (Trotter, D.), PENALTY ALCOA holding 10 yards to the ENASH28, NO PLAY. 3-18 Enash 28 Graf, Eli pass complete to Duggan, Brennen for 17 yards to the ENASH11. 4-1 Enash 11 Cannon, Elijah rush for 2 yards to the ENASH9, 1ST DOWN ALCOA (Bolling, Malik; Lawson, R8 Ty'rik). 1-G Enash 09 PENALTY ENASH encroachment (Houston, Jordan) 5 yards to the ENASH4. Graf, Eli rush for 4 yards to the ENASH0, TOUCHDOWN, clock 02:27. Lauderback, B. kick attempt good. Alcoa 35, East Nashville 7 5 plays, 20 yards, 2:55 Lauderback, B. kickoff 58 yards to the ENASH2, Fuller Jr., K. return 27 yards to the ENASH29 (Winton Jr., B.; Dubose, Demauri).
3-8 Enash 18 Graf, Eli rush for 11 yards to the ENASH7 (Trotter, D.), PENALTY ALCOA holding 10 yards to the ENASH28, NO PLAY. 3-18 Enash 28 Graf, Eli pass complete to Duggan, Brennen for 17 yards to the ENASH11. 4-1 Enash 11 Cannon, Elijah rush for 2 yards to the ENASH9, 1ST DOWN ALCOA (Bolling, Malik; Lawson, R8 Ty'rik). 1-G Enash 09 PENALTY ENASH encroachment (Houston, Jordan) 5 yards to the ENASH4. 1-G Enash 04 Graf, Eli rush for 4 yards to the ENASH0, TOUCHDOWN, clock 02:27. Lauderback, B. kick attempt good. Alcoa 35, East Nashville 7 5 plays, 20 yards, 2:55 Lauderback, B. kickoff 58 yards to the ENASH2, Fuller Jr., K. return 27 yards to the ENASH29 (Winton Jr., B.; Dubose, Demauri). EAST NASHVILLE drive start at 02:17. 1-10 Enash 29 Anderson, Kelan rush for 5 yards to the ENASH34 (Jones, Micah). 2-5 Enash 34 Lamb, Martez pass incomplete to Fuller Jr., K.
3-8 Enash 18 Graf, Eli rush for 11 yards to the ENASH7 (Trotter, D.), PENALTY ALCOA holding 10 yards to the ENASH28, NO PLAY. 3-18 Enash 28 Graf, Eli pass complete to Duggan, Brennen for 17 yards to the ENASH11. 4-1 Enash 11 Cannon, Elijah rush for 2 yards to the ENASH9, 1ST DOWN ALCOA (Bolling, Malik; Lawson, Ty'rik). 1-G Enash 09 PENALTY ENASH encroachment (Houston, Jordan) 5 yards to the ENASH4. 1-G Enash 04 Graf, Eli rush for 4 yards to the ENASH0, TOUCHDOWN, clock 02:27. 1-G Enash 03 Lauderback, B. kick attempt good. Alcoa 35, East Nashville 7 5 plays, 20 yards, 2:55 Lauderback, B. kickoff 58 yards to the ENASH2, Fuller Jr., K. return 27 yards to the ENASH29 (Winton Jr., B.; Dubose, Demauri). EAST NASHVILLE drive start at 02:17. 1-10 Enash 29 Anderson, Kelan rush for 5 yards to the ENASH34 (Jones, Micah). 2-5 Enash 34 Lamb, Martez pass incomplete to Fuller Jr., K 3-5 Enash 34 Anderson, Kelan rush for 4 yards to the ENASH38 (McClure, Wyatt).
3-8 Enash 18 Graf, Eli rush for 11 yards to the ENASH7 (Trotter, D.), PENALTY ALCOA holding 10 yards to the ENASH28, NO PLAY. 3-18 Enash 28 Graf, Eli pass complete to Duggan, Brennen for 17 yards to the ENASH11. 4-1 Enash 11 Cannon, Elijah rush for 2 yards to the ENASH9, 1ST DOWN ALCOA (Bolling, Malik; Lawson, Ty'rik). 1-G Enash 09 PENALTY ENASH encroachment (Houston, Jordan) 5 yards to the ENASH4. 1-G Enash 04 Graf, Eli rush for 4 yards to the ENASH0, TOUCHDOWN, clock 02:27. 1-G Enash 03 Lauderback, B. kick attempt good. Alcoa 35, East Nashville 7 5 plays, 20 yards, 2:55 Lauderback, B. kickoff 58 yards to the ENASH2, Fuller Jr., K. return 27 yards to the ENASH29 (Winton Jr., B.; Dubose, Demauri). EAST NASHVILLE drive start at 02:17. 1-10 Enash 29 Anderson, Kelan rush for 5 yards to the ENASH34 (Jones, Micah). 2-5 Enash 34 Lamb, Martez pass incomplete to Fuller Jr., K 3-5 Enash 34 Anderson, Kelan rush for 4 yards to the ENASH38 (McClure, Wyatt). 4-1 Enash 38 Timeout East Nashville, clock 00:57.
3-8 Enash 18 Graf, Eli rush for 11 yards to the ENASH7 (Trotter, D.), PENALTY ALCOA holding 10 yards to the ENASH28, NO PLAY. 3-18 Enash 28 Graf, Eli pass complete to Duggan, Brennen for 17 yards to the ENASH11. 4-1 Enash 11 Cannon, Elijah rush for 2 yards to the ENASH9, 1ST DOWN ALCOA (Bolling, Malik; Lawson, Ty'rik). 1-G Enash 09 PENALTY ENASH encroachment (Houston, Jordan) 5 yards to the ENASH4. 1-G Enash 04 Graf, Eli rush for 4 yards to the ENASH0, TOUCHDOWN, clock 02:27. 1-G Enash 03 Lauderback, B. kick attempt good. Alcoa 35, East Nashville 7 5 plays, 20 yards, 2:55 Lauderback, B. kickoff 58 yards to the ENASH2, Fuller Jr., K. return 27 yards to the ENASH29 (Winton Jr., B.; Dubose, Demauri). EAST NASHVILLE drive start at 02:17. 1-10 Enash 29 Anderson, Kelan rush for 5 yards to the ENASH34 (Jones, Micah). 2-5 Enash 34 Lamb, Martez pass incomplete to Fuller Jr., K 3-5 Enash 34 Anderson, Kelan rush for 4 yards to the ENASH38 (McClure, Wyatt).

End of half, clock 00:00.



Play-by-Play Summary (2nd quarter) East Nashville vs Alcoa (Dec 1, 2023 at Chattanooga, TN)



END OF 2nd QUARTER: Alcoa 35, East Nashville 7

		Time		1st D	owns	5	Conve	rsions			
Quarter Summary	Score	Poss	R	Р	Χ	Т	3rd	4th	Rushing	Passing	Penalties
East Nashville	0	05:10	1	0	0	1	0-3	1-1	8-16	0-4-0-0	4-35
Alcoa	21	06:50	2	2	0	4	3-5	2-2	8-20	6-8-0-111	2-15



Quickie Statistics (Halftime) East Nashville vs Alcoa (Dec 1, 2023 at Chattanooga, TN)



	ENASH	ALCOA
Score	7	35
FIRST DOWNS	6	8
RUSHES-YARDS (NET)	20-120	17-58
PASSING YDS (NET)	0	141
Passes Att-Comp-Int	8-0-2	14-9-0
TOTAL OFFENSE PLAYS-YARDS	28-120	31-199
Fumble Returns-Yards	0-0	0-0
Punt Returns-Yards	0-0	0-0
Kickoff Returns-Yards	2-40	2-11
Interception Returns-Yards	0-0	2-82
Punts (Number-Avg)	2-27.0	1-20.0
Fumbles-Lost	1-0	0-0
Penalties-Yards	5-40	2-15
Possession Time	10:24	13:29
Third-Down Conversions	1 of 6	5 of 8
Fourth-Down Conversions	1 of 2	2 of 2

East Nashville		Alcoa		
Rushing Anderson, Kelan Johnson, Keith Fuller Jr., K. Usher, Elijah	No. Gain Loss Net TD Lg Avg 11 81 2 79 1 48 7.2 3 22 0 22 0 17 7.3 2 18 0 18 0 10 9.0 2 5 3 2 0 5 1.0	Rushing Cannon, Elijah Graf, Eli Scales, Juwelz	No. Gain Loss Net TD 10 36 2 34 0 6 24 4 20 1 1 4 0 4 0	Lg Avg 8 3.4 11 3.3 4 4.0
Passing	C-A-I Yds TD Long Sack 0-8-2 0 0 0 1	Passing	C-A-I Yds TD Lo	
Lamb, Martez	0-8-2 0 0 0 1	Graf, Eli	9-14-0 141 3	50 1
Receiving	No. Yards TD Long	Receiving Owens, Eli Winton Jr., B. Cannon, Elijah Duggan, Brennen	No. Yards TD Long 4 51 0 22 2 11 1 5 1 50 1 50 1 17 0 17	1 7 O
Punting	No. Yds Avg Long In20 TB		No. Yds Avg Long	In20 TB
Kapoor-Aguilar	2 54 27.0 32 0 0	Graf, Eli	1 20 20.0 20	0 0
Punt Returns	No. Yards TD Long	Punt Returns	No. Yards TD Long	L
Kick Returns Fuller Jr., K. Anderson, Kelan	No. Yards TD Long 1 27 0 27 1 13 0 13	Kick Returns Blankenship, B. Winton Jr., B.	No. Yards TD Long 1 1 0 1 1 10 0 10	_
Tackles	UA-A Total Sacks TFL	Tackles	UA-A Total Sacks	TFL
Caruthers, I. Bolling, Malik	2-3 3.5 0.0 0.0 1-5 3.5 0.5 0.5	McClure, Wyatt Winton Jr., B.	3-3 4.5 0.0 2-2 3.0 0.0	0.0 0.0
Anderson, D.	1-4 3.0 0.0 0.0	Blankenship, B.	1-3 2.5 0.0	0.0
Houston, Jordan	2-0 2.0 0.0 0.0	Owens, Eli	1-3 2.5 0.0	1.0
Otr Time 1st 08:50 03:54 02:28 2nd 11:45 06:41	Scoring Play ALCOA - Jones, Micah 43 yd interceptior ALCOA - Winton Jr., B. 4 yd pass from C ENASH - Anderson, Kelan 4 yd run (Kap ALCOA - Cannon, Elijah 50 yd pass from Graf, Eli (Lauc ALCOA - Blankenship, B. 12 yd pass from Graf, Eli (Lauc	Graf, Eli (Lauderback, boor-Aguilar kick), 5-8 derback, B. kick), 5-66 2:36	B. kick), 7-35 2:27 30 1:33	V-H 0 - 7 0 - 14 7 - 14 7 - 21 7 - 28
02:27	ALCOA - Graf, Eli 4 yd run (Lauderback,	B. kick), 5-20 2:55		7 - 35



Play-by-Play Summary (3rd quarter) East Nashville vs Alcoa (Dec 1, 2023 at Chattanooga, TN)



R7

R12

Start of 3rd quarter, clock 12:00.

3-13 Enash 38 ALCOA ball on ALCOA40.

3-13 Alcoa 40 ALCOA ball on ALCOA40.

Lauderback, B. kickoff 40 yards to the ENASH20, touchback.

1-10 Enash 20	Anderson, Kelan rush for no gain to the ENASH20 (Owens, Eli;Cornett, B.).
2-10 Enash 20	Lamb, Martez pass complete to Houston, Jordan for 7 yards to the ENASH27 (Blankenship,
	B.).

3-3 Enash 27 Anderson, Kelan rush for 5 yards to the ENASH32, 1ST DOWN ENASH (McClure, Wyatt).

1-10 Enash 32 Anderson, Kelan rush for 8 yards to the ENASH40 (McClure, Wyatt).

2-2 Enash 40 Anderson, Kelan rush for 5 yards to the ENASH45, 1ST DOWN ENASH (McClure, Wyatt).

R8
1-10 Enash 45 Lamb, Martez rush for 5 yards to the 50 yardline, fumble forced by Duggan, Brennen,

fumble by Lamb, Martez recovered by ALCOA McCord, Joe at 50 yardline, McCord, Joe for 30 yards to the ENASH20 (Lamb, Martez).

6 plays, 30 yards, 2:36

ALCOA drive start at 09:24, ALCOA ball on ENASH20.

1-10 Enash 20	Scales, Juwelz rush for 15 yards to the ENASH5, 1ST DOWN ALCOA (Usher, Elijah).	R9

1-G Enash 05 Scales, Juwelz rush for 3 yards to the ENASH2 (Bell, Lance; Lawson, Ty'rik).

2-G Enash 02 Scales, Juwelz rush for 2 yards to the ENASH0, TOUCHDOWN, clock 08:29.

1-G Enash 03 Lauderback, B. kick attempt good.

Alcoa 42, East Nashville 7

3 plays, 20 yards, 0:55

Lauderback, B. kickoff 60 yards to the ENASHO, touchback.

EAST NASHVILLE drive start at 08:29.

1-10	Enash 20	Anderson, Kelan rush for 7 yards to the ENASH27 (Jones, Micah; Duggan, Brennen).	
2-3	Enash 27	Anderson, Kelan rush for 5 yards to the ENASH32, 1ST DOWN ENASH (Bogan, Kaden).	R9
1-10	Enash 32	Lamb, Martez rush for 5 yards to the ENASH37 (Scales, Juwelz).	
2-5	Enash 37	Fuller Jr., K. rush for 6 yards to the ENASH43, 1ST DOWN ENASH (Jones, Micah; Duggan,	R10

Brennen).
1-10 Enash 43 Lamb, Martez rush for 1 yard to the ENASH44 (Cannon, Elijah; Blankenship, B.).

2-9 Enash 44 Anderson, Kelan rush for 6 yards to the 50 yardline (Cannon, Elijah).

3-3 Enash 50 Anderson, Kelan rush for 16 yards to the ALCOA34, 1ST DOWN ENASH (Jones, Micah). R11

1-10 Alcoa 34 Anderson, Kelan rush for 1 yard to the ALCOA33 (Cannon, Elijah).

2-9 Alcoa 33 Lamb, Martez pass complete to Lanier, D. for loss of 2 yards to the ALCOA35 (Dubose, Demauri).

3-11 Alcoa 35 Fuller Jr., K. rush for 6 yards to the ALCOA29 (Jones, Micah).

4-5 Alcoa 29 Fuller Jr., K. rush for loss of 7 yards to the ALCOA36 (Cannon, Elijah), PENALTY ENASH face mask, NO PLAY.

4-5 Alcoa 29 Anderson, Kelan rush for 18 yards to the ALCOA11, 1ST DOWN ENASH (Blankenship, B.).

1-10 Alcoa 11 Covington, D rush for no gain to the ALCOA11 (Duggan, Brennen).

		Time		1st D	owns	5	Conve	rsions			
Quarter Summary	Score	Poss	R	Р	Χ	Т	3rd	4th	Rushing	Passing	Penalties
East Nashville	0	11:05	6	0	0	6	1-1	0-0	16-94	2-2-0-5	0-0
Alcoa	7	00:55	1	0	0	1	0-0	0-0	3-20	0-0-0-0	0-0

END OF 3rd QUARTER: Alcoa 42, East Nashville 7



Quickie Statistics (3rd quarter) East Nashville vs Alcoa (Dec 1, 2023 at Chattanooga, TN)



ENASH	ALCOA
7	42
12	9
36-214	20-78
5	141
10-2-2	14-9-0
46-219	34-219
0-0	1-30
0-0	0-0
2-40	2-11
0-0	2-82
2-27.0	1-20.0
2-1	0-0
5-40	2-15
19:12	16:41
3 of 9	5 of 8
2 of 3	2 of 2
	7 12 36-214 5 10-2-2 46-219 0-0 0-0 2-40 0-0 2-27.0 2-1 5-40 19:12 3 of 9

East Nashville		Alcoa	
Rushing	No. Gain Loss Net TD Lg Avg	Rushing No. Gain Los	s Net TD Lg Avg
Anderson, Kelan	21 152 2 150 1 48 7.1	· · · · · · · · · · · · · · · · · · ·	2 34 0 8 3.4
Fuller Jr., K.	4 30 0 30 0 10 7.5		0 24 1 15 6.0
Johnson, Keith	3 22 0 22 0 17 7.3	Graf, Eli 6 24	4 20 1 11 3.3
Lamb, Martez	5 14 4 10 0 5 2.0		
Passing	C-A-I Yds TD Long Sack	Passing C-A-I	Yds TD Long Sack
Lamb, Martez	2-10-2 5 0 7 1		141 3 50 1
Receiving	No. Yards TD Long	Receiving No. Yards	TD Long
Houston, Jordan	1 7 0 7	Owens, Eli 4 51	0 24
Lanier, D.	1 -2 0 0	Winton Jr., B. 2 11	1 7
		Cannon, Elijah 1 50	1 50
		Duggan, Brennen 1 17	0 17
Punting	No. Yds Avg Long In20 TB	Punting No. Yds A	Avg Long In20 TB
Kapoor-Aguilar	2 54 27.0 32 0 0		20.0 20 0 0
Punt Returns	No. Yards TD Long	Punt Returns No. Yards	TD Long
runt Keturns	No. Tards TD Long	Full Returns No. Talus	TD Long
Kick Returns	No. Yards TD Long	Kick Returns No. Yards	TD Long
Fuller Jr., K.	1 27 0 27	Blankenship, B. 1 1	0 1
Anderson, Kelan	1 13 0 13	Winton Jr., B. 1 10	0 10
Tackles	UA-A Total Sacks TFL	Tackles UA-A Total	Sacks TFL
Caruthers, I.	2-3 3.5 0.0 0.0	McClure, Wyatt 6-3 7.5	0.0 0.0
Bolling, Malik	1-5 3.5 0.5 0.5	Blankenship, B. 3-4 5.0	
Anderson, D.	1-4 3.0 0.0 0.0	Duggan, Brennen 3-2 4.0	
Houston, Jordan	2-0 2.0 0.0 0.0	Jones, Micah 3-2 4.0	0.0 0.0
Qtr Time	Scoring Play		V-H
1st 08:50	ALCOA - Jones, Micah 43 yd interception	return (Lauderback, B. kick)	0 - 7
03:54	ALCOA - Winton Jr., B. 4 yd pass from C		
02:28	ENASH - Anderson, Kelan 4 yd run (Kap		7 - 14
2nd 11:45	ALCOA - Cannon, Elijah 50 yd pass from Graf, Eli (Laud		7 - 21
06:41	ALCOA - Blankenship, B. 12 yd pass from Graf, Eli (Lau		7 - 28
02:27	ALCOA - Graf, Eli 4 yd run (Lauderback,		7 - 35
3rd 08:29	ALCOA - Scales, Juwelz 2 yd run (Laude	rback, B. Kick), 3-20 0:55	7 - 42



Play-by-Play Summary (4th quarter) East Nashville vs Alcoa (Dec 1, 2023 at Chattanooga, TN)



P13

R14

2-10 Alcoa 11 Start of 4th quarter, clock 12:00.

2-10 Alcoa 11 Covington, D pass complete to Lanier, D. for 11 yards to the ALCOAO, 1ST DOWN ENASH,

TOUCHDOWN, clock 11:53.

1-G Alcoa 03 Kapoor-Aguilar kick attempt good.

Alcoa 42, East Nashville 14

13 plays, 80 yards, 8:39

Komisar, J. kickoff 20 yards to the ALCOA40, on-side kick, recovered by ALCOA Gossett, Reed on ALCOA40.

ALCOA drive start at 11:50.

1-10 Alcoa 40 Duggan, Brennen rush for 1 yard to the ALCOA41 (Houston, Jordan; Usher, Elijah).

2-9 Alcoa 41 Scales, Juwelz rush for 3 yards to the ALCOA44 (Bolling, Malik; Lawson, Ty'rik).

3-6 Alcoa 44 Graf, Eli pass intercepted by Morton, Antoni at the ENASH30, Morton, Antoni return 0

yards to the ENASH30, PENALTY ALCOA personal foul 15 yards to the ENASH45, 1st and 10, ENASH ball on ENASH45.

3 plays, 4 yards, 1:35

EAST NASHVILLE drive start at 10:15.

1-10 Enash 45 Usher, Elijah rush for 1 yard to the ENASH46 (Owens, Eli).

- 2-9 Enash 46 Anderson, Kelan rush for no gain to the ENASH46 (McClure, Wyatt).
- 3-9 Enash 46 Anderson, Kelan rush for 2 yards to the ENASH48 (Blankenship, B.; Cornett, B.).
- 4-7 Enash 48 Houston, Jordan rush for loss of 1 yard to the ENASH47 (McClure, Wyatt; Turner, Jamir).

4 plays, 2 yards, 1:56

ALCOA drive start at 08:19.

1-10 Enash 47 Cannon, Elijah rush for loss of 4 yards to the ALCOA49 (Bell, Lance).

- 2-14 Alcoa 49 Scales, Juwelz rush for 5 yards to the ENASH46 (McGlothen, L.).
- 3-9 Enash 46 PENALTY ALCOA false start 5 yards to the ALCOA49.
- 3-14 Alcoa 49 Graf, Eli pass complete to Scales, Juwelz for 10 yards to the ENASH41 (Lawson, Ty'rik).
- 4-4 Enash 41 PENALTY ENASH encroachment (Houston, Jordan) 5 yards to the ENASH36, 1ST DOWN ALCOA. X10
- 1-10 Enash 36 Scales, Juwelz rush for 3 yards to the ENASH33 (Houston, Jordan).
- 2-7 Enash 33 Cannon, Elijah rush for loss of 3 yards to the ENASH36 (Curry, Tion).
- 3-10 Enash 36 PENALTY ALCOA false start 5 yards to the ENASH41.
- 3-15 Enash 41 Graf, Eli pass incomplete to Owens, Eli (Trotter, D.).
- 4-15 Enash 41 Graf, Eli punt 40 yards to the ENASH1, downed.

6 plays, 6 yards, 4:47

EAST NASHVILLE drive start at 03:32.

1-10 Enash 01 Anderson, Kelan rush for 99 yards to the ALCOAO, 1ST DOWN ENASH, TOUCHDOWN, clock 03:16.

1-G Alcoa 03 Kapoor-Aguilar kick attempt failed.

Alcoa 42, East Nashville 20

1 play, 99 yards, 0:23
Komisar, J. kickoff 55 yards to the ALCOA5, Cannon, Elijah return 5 yards to the ALCOA10

(Komisar, J.; Williams, Keyon).

ALCOA drive start at 03:09.

1-10 Alcoa 10 Cannon, Elijah rush for 4 yards to the ALCOA14 (Bolling, Malik).

- 2-6 Alcoa 14 Cannon, Elijah rush for 4 yards to the ALCOA18 (McGlothen, L.; Lawson, Ty'rik).
- 3-2 Alcoa 18 Cannon, Elijah rush for no gain to the ALCOA18 (McGlothen, L.; Anderson, D.).
- 4-2 Alcoa 18 Timeout East Nashville, clock 01:10.
- 4-2 Alcoa 18 Graf, Eli punt 26 yards to the ALCOA44, Usher, Elijah return 13 yards to the ALCOA31 (McCourt, Rhyin).

3 plays, 8 yards, 2:12

EAST NASHVILLE drive start at 00:57.

1-10 Alcoa 31 Covington, D sacked for loss of 8 yards to the ALCOA39 (McCord, Joe).

2-18 Alcoa 39 Anderson, Kelan rush for 7 yards to the ALCOA32 (McClure, Wyatt; Blankenship, B.). End of game, clock 00:00.

2 plays, minus 1 yard, 0:57

FINAL SCORE: Alcoa 42, East Nashville 20

		Time		1st D	owns	;	Convers	ions			
Quarter Summary	Score	Poss	R	Р	Х	Т	3rd	4th	Rushing	Passing	Penalties
East Nashville Alcoa		03:26 08:34	1 0	1 0	0 1	2 1	0 .	0-1 0-0	7-100 9-13	1-1-0-11 1-3-1-10	1-5 3-25



08:29

11:53 03:16

3rd

Quickie Statistics (4th quarter) East Nashville vs Alcoa (Dec 1, 2023 at Chattanooga, TN)



7 - 42 14 - 42 20 - 42

	ENASH	ALCOA
Score	20	42
FIRST DOWNS	14	10
RUSHES-YARDS (NET)	43-314	29-91
PASSING YDS (NET)	16	151
Passes Att-Comp-Int	11-3-2	17-10-1
TOTAL OFFENSE PLAYS-YARDS	54-330	46-242
Fumble Returns-Yards	0-0	1-30
Punt Returns-Yards	1-13	0-0
Kickoff Returns-Yards	2-40	3-16
Interception Returns-Yards	1-0	2-82
Punts (Number-Avg)	2-27.0	3-28.7
Fumbles-Lost	2-1	0-0
Penalties-Yards	6-45	5-40
Possession Time	22:38	25:15
Third-Down Conversions	3 of 10	5 of 12
Fourth-Down Conversions	2 of 4	2 of 2

East Nashville Rushing Anderson, Kelan Fuller Jr., K. Johnson, Keith Lamb, Martez Passing Lamb, Martez Covington, D	No. Gain Loss Net TD Lg Avg 25 260 2 258 2 99 10.3 4 30 0 30 0 10 7.5 3 22 0 22 0 17 7.3 5 14 4 10 0 5 2.0 C-A-I Yds TD Long Sack 2-10-2 5 0 7 1 1-1-0 11 1 11 1	Alcoa Rushing Scales, Juwelz Cannon, Elijah Graf, Eli Duggan, Brennen Passing Graf, Eli	15 44 6 6 24 4 1 1 6	0 35 1 9 35 0 4 20 1 0 1 0	Lg Avg 15 5.0 8 2.3 11 3.3 1 1.0 ng Sack 50 1
Receiving Lanier, D. Houston, Jordan	No. Yards TD Long 2 9 1 11 1 7 0 7	Receiving Owens, Eli Winton Jr., B. Cannon, Elijah Duggan, Brennen	No. Yards 4 51 2 11 1 50 1 17	TD Long 0 24 1 50 0 17	, ,)
Punting Kapoor-Aguilar	No. Yds Avg Long In20 TB 2 54 27.0 32 0 0	Punting Graf, Eli		vg Long 8.7 40	In20 TB 1 0
Punt Returns Usher, Elijah	No. Yards TD Long 1 13 0 13	Punt Returns	No. Yards	TD Long	L
Kick Returns Anderson, Kelan Fuller Jr., K.	No. Yards TD Long 1 13 0 13 1 27 0 27	Kick Returns Blankenship, B. Cannon, Elijah	No. Yards 1 1 1 5	TD Long 0 1 0 5	_
Tackles	UA-A Total Sacks TFL	Tackles	UA-A Total	Sacks	TFL
Bolling, Malik	2-6 5.0 0.5 0.5	McClure, Wyatt	7-5 9.5	0.0	0.5
Houston, Jordan	3-1 3.5 0.0 0.0	Blankenship, B.	3-6 6.0	0.0	0.0
Caruthers, I.	2-3 3.5 0.0 0.0	Jones, Micah	3-2 4.0	0.0	0.0
McGlothen, L.	2-3 3.5 0.0 1.5	Duggan, Brennen	3-2 4.0	1.0	1.0
Qtr Time	Scoring Play				V-H
1st 08:50	ALCOA - Jones, Micah 43 yd interception	n return (Lauderback	B kick)		0 - 7
03:54	ALCOA - Winton Jr., B. 4 yd pass from (2:27	0 - 14
02:28	ENASH - Anderson, Kelan 4 yd run (Kap			_	7 - 14
2nd 11:45	ALCOA - Cannon, Elijah 50 yd pass from Graf, Eli (Lauc				7 - 21
06:41	ALCOA - Blankenship, B. 12 yd pass from Graf, Eli (Lau		0		7 - 28
02:27	ALCOA - Graf, Eli 4 yd run (Lauderback,	B. kick), 5-20 2:55			7 - 35

ALCOA - Scales, Juwelz 2 yd run (Lauderback, B. kick), 3-20 0:55

ENASH - Lanier, D. 11 yd pass from Covington, D (Kapoor-Aguilar kick), 13-80 8:39 ENASH - Anderson, Kelan 99 yd run (Kapoor-Aguilar kick failed), 1-99 0:23



06:41 02:27

08:29

11:53 03:16

3rd

Quickie Statistics (Final) East Nashville vs Alcoa (Dec 1, 2023 at Chattanooga, TN)



7 - 28

7 - 35

7 - 42 14 - 42

20 - 42

	ENASH	ALCOA
Score	20	42
FIRST DOWNS	14	10
RUSHES-YARDS (NET)	43-314	29-91
PASSING YDS (NET)	16	151
Passes Att-Comp-Int	11-3-2	17-10-1
TOTAL OFFENSE PLAYS-YARDS	54-330	46-242
Fumble Returns-Yards	0-0	1-30
Punt Returns-Yards	1-13	0-0
Kickoff Returns-Yards	2-40	3-16
Interception Returns-Yards	1-0	2-82
Punts (Number-Avg)	2-27.0	3-28.7
Fumbles-Lost	2-1	0-0
Penalties-Yards	6-45	5-40
Possession Time	22:28	25:32
Third-Down Conversions	3 of 10	5 of 12
Fourth-Down Conversions	2 of 4	2 of 2
Red-Zone Scores-Chances	2-2	4-4

East Nashville		Alcoa					
Rushing	No. Gain Loss Net TD Lg Avg	Rushing No. Gain Loss Net TE	D Lg Avg				
Anderson, Kelan	25 260 2 258 2 99 10.3	, , , ,	1 15 5.0				
Fuller Jr., K.	4 30 0 30 0 10 7.5		0 8 2.3				
Johnson, Keith	3 22 0 22 0 17 7.3		1 11 3.3				
Lamb, Martez	5 14 4 10 0 5 2.0	Duggan, Brennen 1 1 0 1 0	0 1 1.0				
Passing	C-A-I Yds TD Long Sack	Passing C-A-I Yds TD L	ong Sack				
Lamb, Martez	2-10-2 5 0 7 1	Graf, Eli 10-17-1 151 3	50 1				
Covington, D	1-1-0 11 1 11 1						
Receiving	No. Yards TD Long	Receiving No. Yards TD Lor	าต				
Lanier, D.	2 9 1 11		<u>:9</u> 24				
Houston, Jordan	1 7 0 7	Winton Jr., B. 2 11 1	7				
		· J	50				
		Duggan, Brennen 1 17 0 1	17				
Punting	No. Yds Avg Long In20 TB	Punting No. Yds Avg Long	In20 TB				
Kapoor-Aguilar	2 54 27.0 32 0 0		1 0				
Dunt Datuma	No Vardo ID Larg	Durat Datumas No Vendo TD Lea					
<u>Punt Returns</u> Usher, Elijah	No. Yards TD Long 1 13 0 13	Punt Returns No. Yards TD Lon	<u>.g</u>				
Osher, Liljan	1 13 0 13						
Kick Returns	No. Yards TD Long	Kick Returns No. Yards TD Lon	ıg				
Anderson, Kelan	1 13 0 13	Blankenship, B. 1 1 0	1				
Fuller Jr., K.	1 27 0 27	Cannon, Elijah 1 5 0	5				
Tackles	UA-A Total Sacks TFL	Tackles UA-A Total Sacks	TFL				
Bolling, Malik	2-6 5.0 0.5 0.5	McClure, Wyatt 7-5 9.5 0.0	0.5				
Houston, Jordan	3-1 3.5 0.0 0.0	Blankenship, B. 3-6 6.0 0.0	0.0				
Caruthers, I.	2-3 3.5 0.0 0.0	Jones, Micah 3-2 4.0 0.0	0.0				
McGlothen, L.	2-3 3.5 0.0 1.5	Duggan, Brennen 3-2 4.0 1.0	1.0				
Qtr Time	Scoring Play		V-H				
1st 08:50	ALCOA - Jones, Micah 43 yd intercept	ion return (Lauderback, B. kick)	0 - 7				
03:54							
02:28	ENASH - Anderson, Kelan 4 yd run (K	apoor-Aguilar kick), 5-80 1:26	7 - 14				
2nd 11:45	ALCOA - Cannon, Elijah 50 yd pass from Graf, Eli (L		7 - 21				

ALCOA - Blankenship, B. 12 yd pass from Graf, Eli (Lauderback, B. kick), 10-51 3:40


ALCOA - Graf, Eli 4 yd run (Lauderback, B. kick), 5-20 2:45

ALCOA - Scales, Juwelz 2 yd run (Lauderback, B. kick), 3-20 0:55 ENASH - Lanier, D. 11 yd pass from Covington, D (Kapoor-Aguilar kick), 13-80 8:36 ENASH - Anderson, Kelan 99 yd run (Kapoor-Aguilar kick failed), 1-99 0:16

2022 Class 3A State Football Playoffs

November 4 - December 2, 2022





Notes:

All times are local time. In the first and second rounds the higher seeded team shall be the host school. In the third round and semifinals in even-numbered years the bottom team in each bracket shall be the host team. If two teams from the same region meet in the third round, the team seeded higher in the region standings shall host.



Scoring Summary (Final) TSSAA Blue Cross Bowl



Alcoa High School vs East Nashville (Dec. 2, 2022 at Chattanooga, Tenn.)

Alcoa High School (14-1) vs. East Nashville (12-3)

Date: Dec. 2, 2022 • Site: Chattanooga, Tenn. • Stadium: Finley Stadium

Attendance:

Score by Quarters	1	2	3	4	Total
Alcoa High School	7	24	0	14	45
East Nashville	6	14	6	0	26

Qtr Time	Scoring Play	V-H
1st 08:34	ENASH - Waters, T. 24 yd run (Lassiter, Tony kick blockd), 7-82 3:26	0 - 6
01:30	ALCOA - Cannon, Luke 18 yd pass from Lunsford, Zach (Lauderback, B. kick), 4-46 1:30	7 - 6
2nd 07:38	ENASH - Beard, Z. 3 yd run (Beard, Z. rush), 15-80 5:42	7 - 14
05:43	ALCOA - Harris, Jordan 3 yd run (Lauderback, B. kick), 5-49 1:47	14 - 14
04:50	ALCOA - Cornett, B. 27 yd interception return (Lauderback, B. kick)	21 - 14
00:31	ENASH - Beard, Z. 1 yd run (Lassiter, Tony kick blockd), 11-67 4:12	21 - 20
00:08	ALCOA - Cannon, Luke 11 yd pass from Lunsford, Zach (Lauderback, B. kick), 2-51 0:28	28 - 20
00:00	ALCOA - Lauderback, B. 23 yd field goal, 1-0 0:03	31 - 20
3rd 03:45	ENASH - Joyner, Bobby 5 yd pass from Beard, Z. (Beard, Z. rush failed), 8-42 3:32	31 - 26
4th 11:32	ALCOA - Cannon, Luke 44 yd pass from Lunsford, Zach (Lauderback, B. kick), 2-44 0:15	38 - 26
07:36	ALCOA - Harris, Jordan 12 yd run (Lauderback, B. kick), 5-44 2:05	45 - 26

Kickoff time: 11:08 am • End of Game: 1:45 pm • Total elapsed time: 2:37 Officials: Referee: David Long; Umpire: Grady Andrews; Linesman: Jeff Murphy; Line judge: T. Faulkner; Back judge: Ricky Wade; Field judge: Jessie Ashley;

Side judge: Kyle Pearson; Center judge: Barry Capps ECO; Temperature: 52 • Wind: W 4 mph • Weather: Cloudy

Most outstanding player: Zach Lunsford, Alcoa



Team Statistics (Final) TSSAA Blue Cross Bowl



Alcoa High School vs East Nashville (Dec. 2, 2022 at Chattanooga, Tenn.)

	ALCOA	ENASH
FIRST DOWNS	15	19
Rushing	9	9
Passing	6	7
Penalty	0	3
NET YARDS RUSHING	137	158
Rushing Attempts	27	46
Average Per Rush	5.1	3.4
Rushing Touchdowns	2	3
Yards Gained Rushing	144	193
Yards Lost Rushing	7	35
NET YARDS PASSING	163	154
Completions-Attempts-Int	8-13-0	11-18-1
Average Per Attempt	12.5	8.6
Average Per Completion	20.4	14.0
Passing Touchdowns	3	1
TOTAL OFFENSE YARDS	300	312
Total offense plays	40	64
Average Gain Per Play	7.5	4.9
Fumbles: Number-Lost	1-0	1-1
Penalties: Number-Yards	6-52	5-46
PUNTS-YARDS	4-106	3-57
Average Yards Per Punt	26.5	19.0
Net Yards Per Punt	18.5	19.0
Inside 20	1	0
50+ Yards	0	0
Touchbacks	0	0
Fair catch	0	1
KICKOFFS-YARDS	7-365	5-181
Average Yards Per Kickoff	52.1	36.2
Net Yards Per Kickoff	38.7	25.6
Touchbacks	0	0
Fair Catch Yards	0	0
Punt returns: Number-Yards-TD	0-0-0	1-32-0
Average Per Return	0.0	32.0
Kickoff returns: Number-Yds-TD	5-53-0	7-94-0
Average Per Return	10.6	13.4
Interceptions: Number-Yds-TD	1-27-1	0-0-0
Fumble Returns: Number-Yds-TD	0-0-0	0-0-0
Miscellaneous Yards	0	0
Possession Time	19:25	28:35
1st Quarter	4:55	7:05
2nd Quarter	2:26	9:34
3rd Quarter	7:12	4:48
4th Quarter	4:52	7:08
Third-Down Conversions	2 of 6	4 of 11
Fourth-Down Conversions	0 of 0	2 of 3
Red-Zone Scores-Chances	5-5	3-4
Touchdowns	4-5	3-4
Field goals	1-5	0-4
Sacks By: Number-Yards	4-28	0-0
PAT Kicks	6-6	0-2
Field Goals	1-1	0-0
Points off turnovers	10	0



Individual Statistics (Final) TSSAA Blue Cross Bowl



Alcoa High School vs East Nashville (Dec. 2, 2022 at Chattanooga, Tenn.)

Alcoa High School

Rushing	No.	Gain L	OSS	Net	TD	Lg	Avg
Cannon, Elijah	13	87	5	82	0	22	6.3
Harris, Jordan	7	44	0	44	2	12	6.3
Barrett, Colby	2	9	0	9	0	6	4.5
Graf, Eli	2	3	0	3	0	3	1.5
Lunsford, Zach	3	1	2	-1	0	1	-0.3
Totals	27	144	7	137	2	22	5.1

Passing	C-A-I	Yds	TD	Long	Sack
Lunsford, Zach	8-13-0	163	3	44	0
Totals	8-13-0	163	3	44	0

Receiving	No.	Yards	TD	Long
Cannon, Luke	3	73	3	44
Owens, Eli	3	23	0	11
Harris, Jordan	1	40	0	40
Cannon, Elijah	1	27	0	27
Totals	8	163	3	44

Punting	No.	Yds	Avg	Long	In20	TB
Harris, Jordan	3	96	32.0	42	1	0
TEAM	1	10	10.0	10	0	0
Totals	4	106	26.5	42	1	0

		Punt		K	icko	ff	١n	terce	ept
Returns	No	Yds	Lg	No	Yds	Lg	No	Yds	Lg
Stephens, G.	0	0	0	1	0	0	0	0	0
Duggan, Brennen	0	0	0	3	37	25	0	0	0
Cornett, B.	0	0	0	0	0	0	1	27	27
Graf, Eli	0	0	0	1	16	16	0	0	0
Totals	0	0	0	5	53	25	1	27	27

Field goals	Qtr	Time	Dist	Result
Lauderback, B.	2nd	00:00	23 yards	Good

Kickoffs	No.	Yards	Avg	TB	ОВ
Ruiz-Gapillas	7	365	52.1	0	0

All-purpose	Run	Rcv	KR	PR	ΙR	Total
Cannon, Elijah	82	27	0	0	0	109
Harris, Jordan	44	40	0	Ο	Ο	84
Cannon, Luke	0	73	0	Ο	0	73
Duggan, Brennen	0	Ο	37	0	0	37

East Nashville

Rushing	No.	Gain L	OSS	Net	TD	Lg	Avg
Waters, T.	20	120	1	119	1	30	5.9
Beard, Z.	15	52	3	49	2	10	3.3
Winstead, Purez	5	15	5	10	0	10	2.0
Johnson, Keith	1	4	0	4	0	4	4.0
Gordon, IV, F.	1	2	0	2	0	2	2.0
TEAM	1	0	1	-1	0	0	-1.0
Lamb, Martez	3	0	25	-25	0	0	-8.3
Totals	46	193	35	158	3	30	3.4

Passing	C-A-I	Yds	TD	Long	Sack
Beard, Z.	10-17-1	108	1	34	1
Lamb, Martez	1-1-0	46	0	46	3
Totals	11-18-1	154	1	46	4

Receiving	No.	Yards	TD	Long
Gordon, IV, F.	6	79	0	34
Joyner, Bobby	3	49	1	46
Lanier, D.	2	26	0	15
Totals	11	154	1	46

Punting	No.	Yds	Avg	Long	In20	TB
Lassiter, Tony	3	57	19.0	35	0	0
Totals	3	57	19.0	35	0	0

		Punt					Intercept		
Returns	No	Yds	Lg	No	Yds	Lg	No	Yds	Lg
Braxton, Jr.	1	32	32	2	22	16	0	0	0
Joyner, Bobby	0	0	0	1	13	13	0	0	0
Robinson, Zhian	0	0	0	3	43	27	0	0	0
Gordon, IV, F.	0	0	0	1	16	16	0	0	0
Totals	1	32	3.2	7	Q/I	27		$\overline{\cap}$	$\overline{}$

Field goals	O+	Time	D:-+	Result
FIDIO OOAIS	()11	111111	1)151	RASIIII

Kickoffs	No.	Yards	Avg	TB	OB
Lassiter, Tony	5	181	36.2	0	0

All-purpose	Run	Rcv	KR	PR	ΙR	Total
Waters, T.	119	0	0	0	0	119
Gordon, IV, F.	2	79	16	0	0	97
Joyner, Bobby	0	49	13	0	Ο	62
Braxton, Jr.	0	0	22	32	0	54

FUMBLES: Alcoa High School-Owens, Eli 1-0. East Nashville-Robinson, Zhian 1-1.



Totals

16

34 33.0

0.0-0

4.0-7

0-0

0-0

Defensive Statistics (Final) TSSAA Blue Cross Bowl Alcoa High School vs East Nashville (Dec. 2, 2022 at Chattanooga, Tenn.)



# Alcoa High School	Solo	Ast	Total	Sacks-Yds	TFL-Yds	FF	FR-Yds	Int-Yds	BrUp	Blks	QBH
2 Davis, Aaron	6	4	8.0	1.0-3	2.0-5	-	-	-	-	-	-
8 Barrett, Colby	4	7	7.5	-	-	-	-	-	1	-	-
45 McCord, Joe	5	4	7.0	2.0-16	2.0-16	-	-	-	-	-	1
9 Harris, Jordan	6	1	6.5	-	-	-	-	-	2	-	-
18 Duggan, Brennen	3	4	5.0	-	1.0-1	-	-	-	-	-	-
12 Graf, Eli	3	2	4.0	-	0.5-1	-	-	-	2	-	-
1 Bogan, Kaden	2	3	3.5	-	-	-	-	-	-	1	-
5 Scales, Juwelz	1	5	3.5	-	-	-	-	-	-	-	-
54 Long, Riley	1	4	3.0	-	-	-	-	-	-	-	-
33 Shereef, Samir	1	3	2.5	1.0-9	1.5-10	-	-	-	-	-	1
7 Cannon, Elijah	2	Ο	2.0	-	-	-	-	-	-	-	-
79 Williams, Lance	1	1	1.5	-	-	-	-	-	-	-	-
97 Ruiz-Gapillas	1	0	1.0	-	-	-	-	-	-	-	-
58 McCourt, Rhyin	1	0	1.0	-	-	-	-	-	-	-	-
56 Cornett, B.	1	Ο	1.0	-	1.0-3	-	-	1-27	-	-	-
82 Hayes, Bryce	0	2	1.0	-	-	-	-	-	-	-	-
16 Stephens, G.	0	0	0.0	-	-	-	1-0	-	-	-	-
44 Owens, Eli	0	0	0.0	-	-	-	-	-	-	1	-
Totals	38	40	58.0	4.0-28	8.0-36	0	1-0	1-27	5	2	2
							== \(\(\) \(\)				
# East Nashville	Solo			Sacks-Yds	TFL-Yds	- F-F	FR-Yds	Int-Yds	BrUp	Blks	QBH
26 Anderson, Kelan	3	6	6.0	-	-	-	-	-	-	-	-
22 Ofoegbu, W.	3	2	4.0	-	3.0-4	-	-	-	-	-	1
1 Robinson, Zhian	3	1	3.5	-	-	1	-	-	-	1	-
44 Pointer, Jr.	1	5	3.5	-		-	-	-	-	-	-
35 Houston, Jordan	0	6	3.0	-	1.0-3	-	-	-	1	-	-
5 Morton, Antoni	2	1	2.5	-	-	-	-	-	-	-	-
7 Usher, Elijah	2	0	2.0	-	-	-	-	-	-	-	-
15 Greer, L.	1	2	2.0	-	-	-	-	-	-	-	-
58 Curry, Tion	1	1	1.5	-	-	-	-	-	-	-	-
51 Bolling, Malik	0	3	1.5	-	-	-	-	-	-	-	-
50 Arnold, Anthony	0	2	1.0	-	-	-	-	-	-	-	-
16 Mayes, Frank	0	2	1.0	-	-	-	-	-	-	-	-
20 Burgess, C.	0	1	0.5	-	-	-	-	-	-	-	-
12 Trotter, D.	0	1	0.5	-	-	-	-	-	-	-	-
14 Lanier, D.	0	1	0.5	-	-	-		-	-	-	



Drive Chart (By Team) (Final) TSSAA Blue Cross Bowl Alcoa High School vs East Nashville (Dec. 2, 2022 at Chattanooga, Tenn.)



Drive Started						Drive	e Ended	Consum	ned
Team	Qtr	Spot	Time	Obtained	Spot	Time	How lost	PI - Yds	TOP
ALCOA	1st	A36	08:27	Kickoff	A48	05:09	Punt	6 - 12	3:18
ALCOA		E46	03:00	Punt	E00	01:30	*TOUCHDOWN	4 - 46	1:30 .
ALCOA	2nd	E49	07:30	Kickoff	E00	05:43	*TOUCHDOWN	5 - 49	1:47 .
ALCOA		E00	04:50	Interception	E00	04:50	*TOUCHDOWN	0 - 0	0:00
ALCOA		A49	00:31	Kickoff	E00	00:03	*TOUCHDOWN	2 - 51	0:28 .
ALCOA		E06	00:03	Fumble	E06	12:00	*FIELD GOAL	1 - 0	0:03.
ALCOA	3rd	A03	11:58	Kickoff	A32	07:17	Punt	8 - 29	4:41
ALCOA		A33	03:37	Kickoff	A46	01:16	Punt	5 - 13	2:21
ALCOA	4th	E44	11:47	Punt	E00	11:32	*TOUCHDOWN	2 - 44	0:15
ALCOA		E44	09:41	Punt	E00	07:36	*TOUCHDOWN	5 - 44	2:05.
ALCOA		A33	02:36	Downs	A30	00:04	Punt	3 - (3)	2:32

	1st	2nd	3rd	4th	1st	2nd	
Alcoa High School	Qtr	Qtr	Qtr	Qtr	Half	Half	Total
Time of possession	04:55	02:26	07:12	04:52	07:21	12:04	19:25
3rd down conversions	1-2	0-0	1-3	0-1	1-2	1-4	2-6
Average field position	A45	E36	A18	A48	E44	A36	A46
4th down conversions	0-0	0-0	0-0	0-0	0-0	0-0	0-0

			Drive S	tarted		Drive	e Ended	Consumed		
Team	Qtr	Spot	Time	Obtained	Spot	Time	How lost	PI - Yds	TOP	
ENASH	1st	E18	12:00	Kickoff	A00	08:34	*TOUCHDOWN	7 - 82	3:26	
ENASH		E15	05:09	Punt	E11	03:00	Punt	4 - (4)	2:09	
ENASH		E20	01:20	Kickoff	A00	07:38	*TOUCHDOWN	15 - 80	5:42.	
ENASH	2nd	E21	05:37	Kickoff	E20	04:50	Interception	3 - (1)	0:47	
ENASH		E33	04:43	Kickoff	A00	00:31	*TOUCHDOWN	11 - 67	4:12.	
ENASH		E06	00:08	Kickoff	E06	00:03	Fumble	0 - 0	0:05	
ENASH	3rd	A42	07:17	Punt	A00	03:45	*TOUCHDOWN	8 - 42	3:32 .	
ENASH		E44	01:16	Punt	E43	11:47	Punt	3 - (1)	1:29	
ENASH	4th	E22	11:24	Kickoff	E23	09:41	Punt	3 - 1	1:43	
ENASH		E29	07:31	Kickoff	A33	02:36	Downs	9 - 38	4:55.	
ENASH		A47	00:04	Punt	A48	00:00	End of half	1 - (1)	0:04	

	1st	2nd	3rd	4th	1st	2nd	
East Nashville	Qtr	Qtr	Qtr	Qtr	Half	Half	Total
Time of possession	07:05	09:34	04:48	07:08	16:39	11:56	28:35
3rd down conversions	0-1	2-5	1-1	1-4	2-6	2-5	4-11
Average field position	E17	E27	A49	E34	E21	E41	E31
4th down conversions	0-0	2-2	0-0	0-1	2-2	0-1	2-3



Drive Chart (By Quarter) (Final) TSSAA Blue Cross Bowl Alcoa High School vs East Nashville (Dec. 2, 2022 at Chattanooga, Tenn.)



Drive Started						Drive	e Ended	Consumed		
Team	Qtr	Spot	Time	Obtained	Spot	Time	How lost	PI - Yds	TOP	
ENASH	1st	E18	12:00	Kickoff	A00	08:34	*TOUCHDOWN	7 - 82	3:26	
ALCOA		A36	08:27	Kickoff	A48	05:09	Punt	6 - 12	3:18	
ENASH		E15	05:09	Punt	E11	03:00	Punt	4 - (4)	2:09	
ALCOA		E46	03:00	Punt	E00	01:30	*TOUCHDOWN	4 - 46	1:30 .	
ENASH		E20	01:20	Kickoff	A00	07:38	*TOUCHDOWN	15 - 80	5:42 .	
ALCOA	2nd	E49	07:30	Kickoff	E00	05:43	*TOUCHDOWN	5 - 49	1:47.	
ENASH		E21	05:37	Kickoff	E20	04:50	Interception	3 - (1)	0:47	
ALCOA		E00	04:50	Interception	E00	04:50	*TOUCHDOWN	0 - 0	0:00	
ENASH		E33	04:43	Kickoff	A00	00:31	*TOUCHDOWN	11 - 67	4:12 .	
ALCOA		A49	00:31	Kickoff	E00	00:03	*TOUCHDOWN	2 - 51	0:28 .	
ENASH		E06	00:08	Kickoff	E06	00:03	Fumble	0 - 0	0:05	
ALCOA		E06	00:03	Fumble	E06	12:00	*FIELD GOAL	1 - 0	0:03.	
ALCOA	3rd	A03	11:58	Kickoff	A32	07:17	Punt	8 - 29	4:41	
ENASH		A42	07:17	Punt	A00	03:45	*TOUCHDOWN	8 - 42	3:32.	
ALCOA		A33	03:37	Kickoff	A46	01:16	Punt	5 - 13	2:21	
ENASH		E44	01:16	Punt	E43	11:47	Punt	3 - (1)	1:29	
ALCOA	4th	E44	11:47	Punt	E00	11:32	*TOUCHDOWN	2 - 44	0:15	
ENASH		E22	11:24	Kickoff	E23	09:41	Punt	3 - 1	1:43	
ALCOA		E44	09:41	Punt	E00	07:36	*TOUCHDOWN	5 - 44	2:05 .	
ENASH		E29	07:31	Kickoff	A33	02:36	Downs	9 - 38	4:55.	
ALCOA		A33	02:36	Downs	A30	00:04	Punt	3 - (3)	2:32	
ENASH		A47	00:04	Punt	A48	00:00	End of half	1 - (1)	0:04	



Play-by-Play Summary (1st quarter) Alcoa High School vs East Nashville (Dec. 2, 2022 at Chattanooga, Tenn.)



Captains: E. Nashville, Beard, Gordon, Joyner, Ellis Captains: Alcoa, Davis, Harris, Jeffries, Williams E. Nashville wins toss & receives; Alcoa defends east goal Ruiz-Gapillas kickoff 48 yards to the ENASH12, Braxton, Jr. return 6 yards to the ENASH18 (Davis, Aaron; Barrett, Colby). 1-10 Enash 18 Beard, Z. pass complete to Gordon, IV, F. for 14 yards to the ENASH32, 1ST DOWN ENASH P1 (Harris, Jordan). 1-10 Enash 32 Waters, T. rush for 2 yards to the ENASH34 (McCourt, Rhyin). Waters, T. rush for 8 yards to the ENASH42, 1ST DOWN ENASH (McCord, Joe). 2-8 Enash 34 R2 1-10 Enash 42 Waters, T. rush for loss of 1 yard to the ENASH41 (Duggan, Brennen). Beard, Z. pass complete to Gordon, IV, F. for 34 yards to the ALCOA25, 1ST DOWN ENASH, 2-11 Enash 41 Р3 out-of-bounds (Harris, Jordan). 1-10 Alcoa 25 Beard, Z. rush for 1 yard to the ALCOA24 (McCord, Joe). 2-9 Alcoa 24 Waters, T. rush for 24 yards to the ALCOAO, 1ST DOWN ENASH, TOUCHDOWN, clock 08:34. R4 Lassiter, Tony kick attempt failed (blocked) (blocked by Owens, Eli) 1-G Alcoa 03 East Nashville 6, Alcoa High School 0 7 plays, 82 yards, 3:33 Lassiter, Tony kickoff 40 yards to the ALCOA20, Graf, Eli return 16 yards to the ALCOA36 (Trotter, D.; Mayes, Frank). ALCOA HIGH SCHOOL drive start at 08:27. 1-10 Alcoa 36 Cannon, Elijah rush for loss of 3 yards to the ALCOA33 (Houston, Jordan; Ofoegbu, W.). Cannon, Elijah rush for 4 yards to the ALCOA37 (Pointer, Jr.). 2-13 Alcoa 33 3-9 Alcoa 37 Lunsford, Zach pass complete to Owens, Eli for 11 yards to the ALCOA48, 1ST DOWN ALCOA P1 (Houston, Jordan; Anderson, Kelan). 1-10 Alcoa 48 Lunsford, Zach rush for no gain to the ALCOA48 (Houston, Jordan; Anderson, Kelan). 2-10 Alcoa 48 Cannon, Elijah rush for no gain to the ALCOA48 (Anderson, Kelan). 3-10 Alcoa 48 Lunsford, Zach pass incomplete to Duggan, Brennen (Houston, Jordan). 4-10 Alcoa 48 Harris, Jordan punt 37 yards to the ENASH15, out-of-bounds. 6 plays, 12 yards, 3:18 EAST NASHVILLE drive start at 05:09. 1-10 Enash 15 Waters, T. rush for 5 yards to the ENASH20 (Harris, Jordan), PENALTY ENASH holding 10 yards to the ENASH10. 1-15 Enash 10 1st and 15. Beard, Z. sacked for loss of 3 yards to the ENASH7 (Davis, Aaron). 1-15 Enash 10 2-18 Enash 07 Waters, T. rush for 4 yards to the ENASH11 (McCord, Joe; Bogan, Kaden). Timeout East Nashville, clock 03:14. 3-14 Enash 11 3-14 Enash 11 Beard, Z. pass incomplete to Morton, Antoni (Graf, Eli). Lassiter, Tony punt 35 yards to the ENASH46, fair catch by Graf, Eli. 4-14 Enash 11 4 plays, minus 4 yards, 2:09 ALCOA HIGH SCHOOL drive start at 03:00. Barrett, Colby rush for 6 yards to the ENASH40 (Bolling, Malik; Arnold, Anthony). 1-10 Enash 46 2-4 Enash 40 Cannon, Elijah rush for 19 yards to the ENASH21, 1ST DOWN ALCOA (Greer, L.). R2 Cannon, Elijah rush for 3 yards to the ENASH18 (Ofoegbu, W.). 1-10 Enash 21 2-7 Enash 18 Lunsford, Zach pass complete to Cannon, Luke for 18 yards to the ENASHO, 1ST DOWN ALCOA, Р3 TOUCHDOWN, clock 01:30. Enash 03 Lauderback, B. kick attempt good Alcoa High School 7, East Nashville 6 4 plays, 46 yards, 1:40 Ruiz-Gapillas kickoff 56 yards to the ENASH4, Braxton, Jr. return 16 yards to the ENASH20 (Shereef, Samir; Barrett, Colby). EAST NASHVILLE drive start at 01:20.

1-10 Enash 20 Waters, T. rush for 5 yards to the ENASH25 (Davis, Aaron; Scales, Juwelz).

X5 2-5 Enash 25 Beard, Z. pass incomplete to Gordon, IV, F., PENALTY ALCOA pass interference 15 yards to the ENASH40, 1ST DOWN ENASH, NO PLAY.

1-10 Enash 40 Beard, Z. rush for 8 yards to the ENASH48 (Hayes, Bryce; Scales, Juwelz)

END OF 1st QUARTER: Alcoa High School 7, East Nashville 6

		Time		1st D	1st Downs (Convers	ions			
Quarter Summary	Score	Poss	R	Р	Χ	Т	3rd	4th	Rushing	Passing	Penalties
Alcoa High School	7	04:58	1	2	0	3	1-2	0-0	7-29	2-3-0-29	1-15
East Nashville	6	07:02	2	2	1	5	0-1	0-0	10-53	2-3-0-48	1-10



Quickie Statistics (1st quarter) Alcoa High School vs East Nashville (Dec. 2, 2022 at Chattanooga, Tenn.)



	ALCOA	ENASH
Score	7	6
FIRST DOWNS	3	5
RUSHES-YARDS (NET)	7-29	10-53
PASSING YDS (NET)	29	48
Passes Att-Comp-Int	3-2-0	3-2-0
TOTAL OFFENSE PLAYS-YARDS	10-58	13-101
Fumble Returns-Yards	0-0	0-0
Punt Returns-Yards	0-0	0-0
Kickoff Returns-Yards	1-16	2-22
Interception Returns-Yards	0-0	0-0
Punts (Number-Avg)	1-37.0	1-35.0
Fumbles-Lost	0-0	0-0
Penalties-Yards	1-15	1-10
Possession Time	04:58	07:02
Third-Down Conversions	1 of 2	0 of 1
Fourth-Down Conversions	0 of 0	0 of 0

Alcoa High Sch	nool	East Nashville		
Rushing Cannon, Elijah Barrett, Colby Lunsford, Zach	No. Gain Loss Net TD Lg Avg 5 26 3 23 0 19 4.6 1 6 0 6 0 6 6.0 1 0 0 0 0 0.0	Rushing Waters, T. Beard, Z.	No. Gain Loss Net TD 7 48 1 47 1 3 9 3 6 0	Lg Avg 24 6.7 8 2.0
Passing Lunsford, Zach	C-A-I Yds TD Long Sack 2-3-0 29 1 18 0	<u>Passing</u> Beard, Z.		ng Sack 34 1
Receiving Cannon, Luke Owens, Eli	No. Yards TD Long 1 18 1 18 1 11 0 11	Receiving Gordon, IV, F.	No. Yards TD Long 2 48 0 34	1
Punting Harris, Jordan	No. Yds Avg Long In20 TB 1 37 37.0 37 1 0	Punting Lassiter, Tony	No. Yds Avg Long 1 35 35.0 35	1n20 TB 0 0
Punt Returns	No. Yards TD Long	Punt Returns	No. Yards TD Long	_
Kick Returns Graf, Eli	No. Yards TD Long 1 16 0 16	Kick Returns Braxton, Jr.	No. Yards TD Long 2 22 0 16	
Tackles	UA-A Total Sacks TFL	Tackles	UA-A Total Sacks	TFL
Harris, Jordan	3-0 3.0 0.0 0.0	Anderson, Kelan	1-2 2.0 0.0	0.0
McCord, Joe	2-1 2.5 0.0 0.0	Ofoegbu, W.	1-1 1.5 0.0	0.5
Davis, Aaron	1-2 2.0 1.0 1.0	Houston, Jordan	0-3 1.5 0.0	0.5
McCourt, Rhyin	1-0 1.0 0.0 0.0	Greer, L.	1-0 1.0 0.0	0.0
Qtr Time	Scoring Play			V-H
1st 08:34	ENASH - Waters, T. 24 yd run (Lassiter,			0 - 6
01:30	ALCOA - Cannon, Luke 18 yd pass from Lunsford, Zac	h (Lauderback, B. kick), 4-46	5 1:40	7 - 6



1-10 Alcoa 22

Play-by-Play Summary (2nd quarter) Alcoa High School vs East Nashville (Dec. 2, 2022 at Chattanooga, Tenn.)



P13

2-2 Enash 48 Start of 2nd quarter, clock 12:00.	
2-2 Enash 48 Beard, Z. pass incomplete to Gordon, IV, F	
3-2 Enash 48 Timeout Alcoa High School, clock 11:53.	. 5/
3-2 Enash 48 Waters, T. rush for 3 yards to the ALCOA49, 1ST DOWN ENASH (Long, Riley; Davis, Aaron)1-10 Alcoa 49 Waters, T. rush for 9 yards to the ALCOA40 (McCord, Joe), PENALTY ALCOA face mask 5 y	
to the ALCOA35, 1.ST DOWN ENASH.	arus X7
1-10 Alcoa 35 1st and 10.	
1-10 Alcoa 35 Waters, T. rush for 1 yard to the ALCOA34 (Williams, Lance).	
2-9 Alcoa 34 Gordon, IV, F. rush for 2 yards to the ALCOA32, out-of-bounds (Barrett, Colby).	
3-7 Alcoa 32 Beard, Z. pass complete to Joyner, Bobby for loss of 2 yards to the ALCOA34 (Graf, Eli; Shereef, Samir).	
4-9 Alcoa 34 Timeout East Nashville, clock 09:33.	
4-9 Alcoa 34 Beard, Z. pass complete to Lanier, D. for 15 yards to the ALCOA19, 1ST DOWN ENASH.	P8
1-10 Alcoa 19 Waters, T. rush for 6 yards to the ALCOA13, out-of-bounds (Davis, Aaron).	
2-4 Alcoa 13 Beard, Z. rush for 1 yard to the ALCOA12 (Scales, Juwelz; Long, Riley).	
 3-3 Alcoa 12 Beard, Z. pass incomplete to Joyner, Bobby (Harris, Jordan). 4-3 Alcoa 12 Beard, Z. rush for 9 yards to the ALCOA3, 1ST DOWN ENASH (Barrett, Colby), PENALTY Al 	LCOA R9
personal foul 2 yards to the ALCOA1.	LCOA K9
1-G Alcoa 01 1st and 1.	
1-G Alcoa 01 PENALTY ENASH false start 5 yards to the ALCOA6.	
1-G Alcoa 06 Beard, Z. rush for 3 yards to the ALCOA3 (Barrett, Colby).	
2-G Alcoa 03 Beard, Z. rush for 3 yards to the ALCOA0, TOUCHDOWN, clock 07:38.	
1-G Alcoa 03 Timeout Alcoa High School, clock 07:38. 1-G Alcoa 03 Beard, Z. rush attempt good.	
East Nashville 14, Alcoa High School 7	
15 plays, 80 yards, 5:50	<u> </u>
Lassiter, Tony kickoff 34 yards to the ALCOA26, Duggan, Brennen return 25 yards to the	
ENASH49 (Morton, Antoni). ALCOA HIGH SCHOOL drive start at 07:30.	
1-10 Enash 49 Cannon, Elijah rush for 10 yards to the ENASH39, 1ST DOWN ALCOA (Greer, L.; Anderson,	R4
Kelan).	
1-10 Enash 39 Cannon, Elijah rush for loss of 1 yard to the ENASH40 (Ofoegbu, W.).	
2-11 Enash 40 Lunsford, Zach pass complete to Cannon, Elijah for 27 yards to the ENASH13, 1ST DOWN	P5
ALCOA, out-of-bounds (Robinson, Zhian). 1-10 Enash 13 Harris, Jordan rush for 10 yards to the ENASH3, 1ST DOWN ALCOA (Pointer, Jr.; Robinson,	R6
Zhian).	KU
1-G Enash 03 Harris, Jordan rush for 3 yards to the ENASHO, TOUCHDOWN, clock 05:43.	
1-G Enash 03 Lauderback, B. kick attempt good.	
East Nashville 14, Alcoa High School 14	
5 plays, 49 yards, 1:53 Ruiz-Gapillas kickoff 55 yards to the ENASH5, Robinson, Zhian return 16 yards to the	
ENASH21 (McCord, Joe; Shereef, Samir).	
EAST NASHVILLE drive start at 05:37.	
1-10 Enash 21 Beard, Z. rush for 3 yards to the ENASH24 (Bogan, Kaden).	-
2-7 Enash 24 Beard, Z. pass complete to Gordon, IV, F. for 1 yard to the ENASH25, out-of-bounds (Graf	•
Eli). 3-6 Enash 25 PENALTY ENASH false start 5 yards to the ENASH20.	
3-11 Enash 20 Beard, Z. pass intercepted by Cornett, B. at the ENASH27, Cornett, B. return 27 yards to	
the ENASHO, TOUCHDOWN, clock 04:50.	
3 plays, minus 1 yard, 0:47	
1-G Enash 03 Lauderback, B. kick attempt good. Alcoa High School 21, East Nashville 14	
Ruiz-Gapillas kickoff 54 yards to the ENASH6, Robinson, Zhian return 27 yards to the	
ENASH33 (Ruiz-Gapillas).	
EAST NASHVILLE drive start at 04:43.	
1-10 Enash 33 Waters, T. rush for 7 yards to the ENASH40, out-of-bounds (Duggan, Brennen).	D10
2-3 Enash 40 Waters, T. rush for 7 yards to the ENASH47, 1ST DOWN ENASH (Davis, Aaron). 1-10 Enash 47 Waters, T. rush for 1 yard to the ENASH48 (Hayes, Bryce; Duggan, Brennen).	R10
2-9 Enash 48 Beard, Z. pass incomplete to Joyner, Bobby (Barrett, Colby), QB hurry by Shereef, Samir.	
3-9 Enash 48 Beard, Z. pass complete to Gordon, IV, F. for 18 yards to the ALCOA34, 1ST DOWN ENASH	H P11
(Barrett, Colby; Duggan, Brennen).	
1-10 Alcoa 34 Waters, T. rush for 3 yards to the ALCOA31 (Davis, Aaron; Duggan, Brennen).	CII
2-7 Alcoa 31 Waters, T. rush for 14 yards to the ALCOA17, out-of-bounds (Davis, Aaron), PENALTY ENA holding 11 yards to the ALCOA42, NO PLAY.	.SH
2-18 Alcoa 42 Waters, T. rush for no gain to the ALCOA42 (Bogan, Kaden).	
3-18 Alcoa 42 Beard, Z. rush for 5 yards to the ALCOA37 (McCord, Joe; Long, Riley), PENALTY ALCOA	X12
unsportsmanlike conduct (Long, Riley) 15 yards to the ALCOA22, 1ST DOWN ENASH.	
1-10 Alcoa 22 1st and 10.	

Beard, Z. pass complete to Gordon, IV, F. for 10 yards to the ALCOA12, 1ST DOWN ENASH



Play-by-Play Summary (2nd quarter) Alcoa High School vs East Nashville (Dec. 2, 2022 at Chattanooga, Tenn.)



P14

P8

(Barrett, Colby; Duggan, Brennen).

1-10 Alcoa 12 Beard, Z. pass complete to Lanier, D. for 11 yards to the ALCOA1, 1ST DOWN ENASH (Graf,

Eli; Scales, Juwelz).

1-G Alcoa 01 Beard, Z. rush for 1 yard to the ALCOA0, TOUCHDOWN, clock 00:31.

1-G Alcoa 03 Lassiter, Tony kick attempt failed (blocked) (blocked by Bogan, Kaden)

Alcoa High School 21, East Nashville 20

11 plays, 67 yards, 4:12

Lassiter, Tony kickoff 11 yards to the ALCOA49, Stephens, G. return 0 yards to the ALCOA49.

ALCOA HIGH SCHOOL drive start at 00:31.

1-10 Alcoa 49 Lunsford, Zach pass complete to Harris, Jordan for 40 yards to the ENASH11, 1ST DOWN

ALCOA, out-of-bounds (Morton, Antoni).

1-10 Enash 11 Lunsford, Zach pass complete to Cannon, Luke for 11 yards to the ENASHO, 1ST DOWN ALCOA,

TOUCHDOWN, clock 00:08.

1-G Enash 03 Lauderback, B. kick attempt good.

Alcoa High School 28, East Nashville 20

2 plays, 51 yards, 0:23

Ruiz-Gapillas kickoff 54 yards to the ENASH6, Robinson, Zhian return 0 yards to the ENASH6, fumble by Robinson, Zhian recovered by ALCOA Stephens, G. at ENASH6.

ALCOA HIGH SCHOOL drive start at 00:03.

1-G Enash 06 Timeout Alcoa High School, clock 00:03.

1-G Enash 06 Lauderback, B. field goal attempt from 23 GOOD, clock 00:00.

Alcoa High School 31, East Nashville 20

End of half, clock 00:00.

1 play, 0 yards, 0:05

END OF 2nd QUARTER: Alcoa High School 31, East Nashville 20

		Time		1st D	owns	;	Convers	ions			
Quarter Summary	Score	Poss	R	Р	X	Т	3rd	4th	Rushing	Passing	Penalties
Alcoa High School	24	02:19	2	3	0	5	0-0	0-0	4-22	3-3-0-78	3-22
East Nashville	14	09:34	3	4	2	9	2-5	2-2	17-64	6-10-1-53	3-21



Quickie Statistics (Halftime) Alcoa High School vs East Nashville (Dec. 2, 2022 at Chattanooga, Tenn.)



	ALCOA	ENASH
Score	31	20
FIRST DOWNS	8	14
RUSHES-YARDS (NET)	11-51	27-117
PASSING YDS (NET)	107	101
Passes Att-Comp-Int	6-5-0	13-8-1
TOTAL OFFENSE PLAYS-YARDS	17-158	40-218
Fumble Returns-Yards	0-0	0-0
Punt Returns-Yards	0-0	0-0
Kickoff Returns-Yards	3-41	5-65
Interception Returns-Yards	1-27	0-0
Punts (Number-Avg)	1-37.0	1-35.0
Fumbles-Lost	0-0	1-1
Penalties-Yards	4-37	4-31
Possession Time	07:17	16:36
Third-Down Conversions	1 of 2	2 of 6
Fourth-Down Conversions	0 of 0	2 of 2

Alcha	High	School
AICUA	THALL	

Rushing	No.	Gain	Loss	Net	TD	Lg	Avg
Cannon, Elijah	7	36	4	32	0	19	4.6
Harris, Jordan	2	13	0	13	1	10	6.5
Barrett, Colby	1	6	0	6	0	6	6.0
Lunsford, Zach	1	0	0	0	0	0	0.0

Passing C-A-I Yds TD Long Sack Lunsford, Zach 5-6-0 107 2 40 0

Receiving	No.	Yards	TD	Long
Cannon, Luke	2	29	2	18
Harris, Jordan	1	40	0	40
Cannon, Elijah	1	27	0	27
Owens, Eli	1	11	0	11

Punting No. Yds Avg Long In20 TB Harris, Jordan 1 37 37.0 37 1 0

Punt Returns	No.	Yards	TD	Long	
Kick Returns	No.	Yards	TD	Long	
Stephens, G.	1	0	0	0	
Graf, Eli	1	16	0	16	

UA-A Total TFL. Tackles Sacks Barrett, Colby 0.0 3-4 5.0 0.0 Davis, Aaron 3-4 5.0 1.0 1.0 3-3 McCord, Joe 4.5 0.0 0.0 Duggan, Brennen 2-4 4.0 0.0 1.0

East Nashville

Punt Returns

Rushing	No.	Gain L	oss	Net	TD	Lg	Avg
Waters, T.	16	85	1	84	1	24	5.2
Beard, Z.	10	34	3	31	2	9	3.1
Gordon, IV, F.	1	2	0	2	0	2	2.0

 Passing
 C-A-I
 Yds
 TD
 Long
 Sack

 Beard, Z.
 8-13-1
 101
 0
 34
 1

Receiving	No.	Yards	TD	Long
Gordon, IV, F.	5	77	0	34
Lanier, D.	2	26	0	15
Joyner, Bobby	1	-2	0	0

Punting No. Yds Avg Long In20 TB Lassiter, Tony 1 35 35.0 35 0 0

No. Yards TD Long

Kick Returns	No.	Yards	TD	Long
Robinson, Zhian	3	43	0	27
Braxton, Jr.	2	22	0	16

Tackles	UA-A	Total	Sacks	TFL
Ofoegbu, W.	2-1	2.5	0.0	1.5
Anderson, Kelan	1-3	2.5	0.0	0.0
Morton, Antoni	2-0	2.0	0.0	0.0
Greer, L.	1-1	1.5	0.0	0.0

Qtr	Time	Scoring Play	V-H
1st	08:34	ENASH - Waters, T. 24 yd run (Lassiter, Tony kick blockd), 7-82 3:33	0 - 6
	01:30	ALCOA - Cannon, Luke 18 yd pass from Lunsford, Zach (Lauderback, B. kick), 4-46 1:40	7 - 6
2nd	07:38	ENASH - Beard, Z. 3 yd run (Beard, Z. rush), 15-80 5:50	7 - 14
	05:43	ALCOA - Harris, Jordan 3 yd run (Lauderback, B. kick), 5-49 1:53	14 - 14
	04:50	ALCOA - Cornett, B. 27 yd interception return (Lauderback, B. kick)	21 - 14
	00:31	ENASH - Beard, Z. 1 yd run (Lassiter, Tony kick blockd), 11-67 4:12	21 - 20
	00:08	ALCOA - Cannon, Luke 11 yd pass from Lunsford, Zach (Lauderback, B. kick), 2-51 0:23	28 - 20
	00:00	ALCOA - Lauderback, B. 23 yd field goal, 1-0 0:03	31 - 20



Play-by-Play Summary (3rd quarter) Alcoa High School vs East Nashville (Dec. 2, 2022 at Chattanooga, Tenn.)



R15

R11

Start of 3rd quarter, clock 12:00.

1-G Alcoa 40 ENASH ball on ENASH40.

Lassiter, Tony kickoff 53 yards to the ALCOA7, Duggan, Brennen return -4 yards to the ALCOA3.

ALCOA HIGH SCHOOL drive start at 11:58

\neg		11101130110	of allve start at 11.50.	
	1-10	Alcoa 03	Harris, Jordan rush for 1 yard to the ALCOA4 (Houston, Jordan; Bolling, Malik).	
	2-9	Alcoa 04	Harris, Jordan rush for 5 yards to the ALCOA9 (Anderson, Kelan; Pointer, Jr.).	
	3-4	Alcoa 09	Harris, Jordan rush for 5 yards to the ALCOA14, 1ST DOWN ALCOA (Pointer, Jr.; Bolling,	R9
			Malik).	
	1-10	Alcoa 14	Lunsford, Zach pass complete to Owens, Eli for 9 yards to the ALCOA23, fumble forced by	
			Robinson, Zhian, fumble by Owens, Eli recovered by ALCOA Owens, Eli at ALCOA23.	
	2-1	Alcoa 23	Harris, Jordan rush for 8 yards to the ALCOA31, 1ST DOWN ALCOA (Anderson, Kelan).	R10
	1-10	Alcoa 31	Lunsford, Zach pass complete to Owens, Eli for 3 yards to the ALCOA34 (Robinson, Zhian).	
	2-7	Alcoa 34	Lunsford, Zach rush for loss of 2 yards to the ALCOA32 (Houston, Jordan; Ofoegbu, W.).	
	3-9	Alcoa 32	Lunsford, Zach pass incomplete to Cannon, Elijah.	

Alcoa 32

Alcoa 32 TEAM punt 10 yards to the ALCOA42, downed (blocked by Robinson, Zhian).

8 plays, 29 yards, 4:41

EAST NASHVILLE drive start at 07:17. 1-10 Alcoa 42 Waters, T. rush for 30 yards to the ALCOA12, 1ST DOWN ENASH, out-of-bounds (Harris,

	Jordan), PENALTY ENASH unsportsmanlike conduct (Waters, T.) 15 yards to the ALCOA27.	
1-25 Alcoa 27	1st and 10.	
1-10 Alcoa 27	Waters, T. rush for 1 yard to the ALCOA26 (Cannon, Elijah).	
2-9 Alcoa 26	Beard, Z. rush for 10 yards to the ALCOA16, 1ST DOWN ENASH (Cannon, Elijah).	R16
1-10 Alcoa 16	Waters, T. rush for 3 yards to the ALCOA13 (Barrett, Colby; Bogan, Kaden).	
2-7 Alcoa 13	Beard, Z. rush for 4 yards to the ALCOA9 (Duggan, Brennen).	
3-3 Alcoa 09	Beard, Z. rush for 3 yards to the ALCOA6, 1ST DOWN ENASH (McCord, Joe; Barrett, Colby).	R17
1-G Alcoa 06	Beard, Z. rush for 1 yard to the ALCOA5 (Williams, Lance; Barrett, Colby).	
2-G Alcoa 05	Beard, Z. pass complete to Joyner, Bobby for 5 yards to the ALCOAO, TOUCHDOWN, clock	
	03: 45.	
1-G Alcoa 03	Beard, Z. rush attempt failed.	
	Alcoa High School 31 Fast Nashville 26	

<u> Alcoa High School 31, East Nashville 26</u>

8 plays, 42 yards, 3:40

Lassiter, Tony kickoff 43 yards to the ALCOA17, Duggan, Brennen return 16 yards to the ALCOA33 (Lanier, D.; Burgess, C.).

ALCOA HIGH SCHOOL drive start at 03:37.

1-10	Alcoa 33	Barrett, Colby rush for 3 yards to the ALCOA36 (Curry, Tion).
2-7	Alcoa 36	Cannon, Elijah rush for 8 yards to the ALCOA44, 1ST DOWN ALCOA (Pointer, Jr.; Anderson,
		Kelan).
1-10	Alcoa 44	Lunsford, Zach pass incomplete to Cannon, Luke, QB hurry by Ofoegbu, W
2-10	Alcoa 44	Cannon, Elijah rush for 2 yards to the ALCOA46 (Greer, L.; Houston, Jordan).
3-8	Alcoa 46	Lunsford, Zach pass incomplete to Cannon, Luke, PENALTY ALCOA holding declined.
4-8	Alcoa 46	Harris, Jordan punt 42 yards to the ENASH12, Braxton, Jr. return 32 yards to the ENASH44
		(Harris, Jordan).

5 plays, 13 yards, 2:21

EAST NASHVILLE drive start at 01:16.

1-10 Enash 44 Beard, Z. pass complete to Gordon, IV, F. for 2 yards to the ENASH46 (Scales, Juwelz).

2-8 Enash 46 Winstead, Purez rush for loss of 3 yards to the ENASH43 (Cornett, B.).

END OF 3rd QUARTER: Alcoa High School 31, East Nashville 26

		Time		1st D	owns	;	Convers	sions			
Quarter Summary	Score	Poss	R	Р	Χ	Т	3rd	4th	Rushing	Passing	Penalties
Alcoa High School	0	07:04	3	0	0	3	1-3	0-0	8-30	2-5-0-12	0-0
East Nashville	6	04:56	3	0	0	3	1-1	0-0	8-49	2-2-0-7	1-15



Quickie Statistics (3rd quarter) Alcoa High School vs East Nashville (Dec. 2, 2022 at Chattanooga, Tenn.)



	ALCOA	ENASH
Score	31	26
FIRST DOWNS	11	17
RUSHES-YARDS (NET)	19-81	35-166
PASSING YDS (NET)	119	108
Passes Att-Comp-Int	11-7-0	15-10-1
TOTAL OFFENSE PLAYS-YARDS	30-200	50-274
Fumble Returns-Yards	0-0	0-0
Punt Returns-Yards	0-0	1-32
Kickoff Returns-Yards	5-53	5-65
Interception Returns-Yards	1-27	0-0
Punts (Number-Avg)	3-29.7	1-35.0
Fumbles-Lost	1-0	1-1
Penalties-Yards	4-37	5-46
Possession Time	14:21	21:32
Third-Down Conversions	2 of 5	3 of 7
Fourth-Down Conversions	0 of 0	2 of 2

Alcoa High School	Alcoa	High	School
-------------------	-------	------	--------

Rushing Cannon, Elijah No. Gain Loss Net TD Lg Avg 46 4 42 19 4.7 0 Harris, Jordan 32 0 32 1 10 5.3 6 Barrett, Colby 2 9 9 0 0 6 4.5 Lunsford, Zach 2 0 2 -2 0 0 -1.0

Passing	C-A-I	Yds	TD	Long	Sack
Lunsford Zach	7-11-0	119	2	40	

Receiving	No.	Yards	TD	Long
Owens, Eli	3	23	0	11
Cannon, Luke	2	29	2	18
Harris, Jordan	1	40	0	40
Cannon, Elijah	1	27	0	27

Punting	No.	Yds	Avg	Long	In20	TB
Harris, Jordan	2	79	39.5	42	1	0
TEAM	1	10	10.0	10	0	0

Punt Returns	No.	Yards	TD	Long
•				

Kick Returns	No.	Yards	TD	Long
Duggan, Brennen	3	37	0	25
Stephens, G.	1	0	Ο	0

rackies	UA-A	rotai	Sacks	IFL
Barrett, Colby	3-7	6.5	0.0	0.0
Harris, Jordan	5-0	5.0	0.0	0.0
Davis, Aaron	3-4	5.0	1.0	1.0
McCord, Joe	3-4	5.0	0.0	0.0

East Nashville

Rushing	No.	Gain l	LOSS	Net	TD	Lg	Avg
Waters, T.	19	119	1	118	1	30	6.2
Beard, Z.	14	52	3	49	2	10	3.5
Gordon, IV, F.	1	2	0	2	0	2	2.0
Winstead, Purez	1	0	3	-3	0	0	-3.0

Passing	C-A-I	Yds	TD	Long	Sack
Reard 7	10-15-1	108	1	34	

Receiving	No.	Yards	TD	Long
Gordon, IV, F.	6	79	0	34
Lanier, D.	2	26	0	15
Joyner, Bobby	2	3	1	5

Punting	No.	Yds	Avg	Long	In20	ТВ
Lassiter, Tony	1	35	35.0	35	0	

Punt Returns	No.	Yards	TD	Long
Braxton, Jr.	1	32	0	32

Kick Returns	No.	Yards	TD	Long
Robinson, Zhian	3	43	0	27
Braxton Ir	2	22	Ω	16

Tackles	UA-A	Total	Sacks	TFL
Anderson, Kelan	2-5	4.5	0.0	0.0
Robinson, Zhian	3-1	3.5	0.0	0.0
Ofoegbu, W.	2-2	3.0	0.0	2.0
Pointer, Jr.	1-4	3.0	0.0	0.0

Qtr	Time	Scoring Play	V-H
1st	08:34	ENASH - Waters, T. 24 yd run (Lassiter, Tony kick blockd), 7-82 3:33	0 - 6
	01:30	ALCOA - Cannon, Luke 18 yd pass from Lunsford, Zach (Lauderback, B. kick), 4-46 1:40	7 - 6
2nd	07:38	ENASH - Beard, Z. 3 yd run (Beard, Z. rush), 15-80 5:50	7 - 14
	05:43	ALCOA - Harris, Jordan 3 yd run (Lauderback, B. kick), 5-49 1:53	14 - 14
	04:50	ALCOA - Cornett, B. 27 yd interception return (Lauderback, B. kick)	21 - 14
	00:31	ENASH - Beard, Z. 1 yd run (Lassiter, Tony kick blockd), 11-67 4:12	21 - 20
	00:08	ALCOA - Cannon, Luke 11 yd pass from Lunsford, Zach (Lauderback, B. kick), 2-51 0:23	28 - 20
	00:00	ALCOA - Lauderback, B. 23 yd field goal, 1-0 0:05	31 - 20
3rd	03:45	ENASH - Joyner, Bobby 5 yd pass from Beard, Z. (Beard, Z. rush failed), 8-42 3:40	31 - 26



Play-by-Play Summary (4th quarter) Alcoa High School vs East Nashville (Dec. 2, 2022 at Chattanooga, Tenn.)



R15

3-11	Enash 43	Start of 4th quarter,	clock 12:00.
0 1 1	Linasii io	oran con itin quanton,	010011 12.00.

3-11 Enash 43 Beard, Z. pass incomplete to Joyner, Bobby (Harris, Jordan).

4-11 Enash 43 Lassiter, Tony punt 1 yards to the ENASH44, out-of-bounds.

3 plays, minus 1 yard, 1:29

ALCOA HIGH SCHOOL drive start at 11:47.

1-10 Enash 44 Lunsford, Zach pass incomplete to Harris, Jordan.

2-10 Enash 44 Lunsford, Zach pass complete to Cannon, Luke for 44 yards to the ENASHO, 1ST DOWN ALCOA, P12 TOUCHDOWN, clock 11:32.

1-G Enash 03 Lauderback, B. kick attempt good.

Alcoa High School 38, East Nashville 26

2 plays, 44 yards, 0:23

Ruiz-Gapillas kickoff 54 yards to the ENASH6, Gordon, IV, F. return 16 yards to the ENASH22 (Graf, Eli).

EAST NASHVILLE drive start at 11:24.

1-10 Enash 22 Waters, T. rush for 1 yard to the ENASH23 (Long, Riley; Scales, Juwelz).

2-9 Enash 23 Beard, Z. rush for no gain to the ENASH23 (Davis, Aaron).

3-9 Enash 23 Timeout East Nashville, clock 09:55.

3-9 Enash 23 Beard, Z. pass incomplete to Joyner, Bobby (Graf, Eli), QB hurry by McCord, Joe, PENALTY ENASH illegal procedure declined.

4-9 Enash 23 Lassiter, Tony punt 21 yards to the ENASH44, downed.

3 plays, 1 yard, 1:43

ALCOA HIGH SCHOOL drive start at 09:41.

LCOA		of arrestart at 07.41.	
1-10	Enash 44	Cannon, Elijah rush for 10 yards to the ENASH34, 1ST DOWN ALCOA (Anderson, Kelan; Curry,	R13
		Tion).	
1-10	Enash 34	Cannon, Elijah rush for 22 yards to the ENASH12, 1ST DOWN ALCOA (Usher, Elijah).	R14
1-10	Enash 12	Cannon, Elijah rush for 9 yards to the ENASH3 (Pointer, Jr.; Morton, Antoni).	

2-1 Enash 03 Lunsford, Zach rush for 1 yard to the ENASH2 (Usher, Elijah), PENALTY ALCOA illegal block

2-1 Enash 03 Lunsford, Zach rush for 1 yard to the ENASH2 (Usher, Elijah), PENALTY ALCOA illegal block 10 yards to the ENASH12.

2-10 Enash 12 2nd and 10.

2-10 Enash 12 Harris, Jordan rush for 12 yards to the ENASHO, 1ST DOWN ALCOA, TOUCHDOWN, clock 07:36.

1-G Enash 03 Lauderback, B. kick attempt good.

Alcoa High School 45, East Nashville 26

5 plays, 44 yards, 2:10

Ruiz-Gapillas kickoff 44 yards to the ENASH16, Joyner, Bobby return 13 yards to the ENASH29 (Graf, Eli).

EAST NASHVILLE drive start at 07:31.

1-10 Enash 29 Winstead, Purez rush for 4 yards to the ENASH33 (Barrett, Colby).

2-6 Enash 33 Winstead, Purez rush for 10 yards to the ENASH43, 1ST DOWN ENASH (Harris, Jordan; Bogan, R18 Kaden).

1-10 Enash 43 Johnson, Keith rush for 4 yards to the ENASH47 (Long, Riley).

2-6 Enash 47 Lamb, Martez sacked for loss of 7 yards to the ENASH40 (McCord, Joe).

3-13 Enash 40 Lamb, Martez pass complete to Joyner, Bobby for 46 yards to the ALCOA14, 1ST DOWN ENASH P19 (Harris, Jordan).

1-10 Alcoa 14 Winstead, Purez rush for 1 yard to the ALCOA13 (Davis, Aaron).

2-9 Alcoa 13 Winstead, Purez rush for loss of 2 yards to the ALCOA15 (Davis, Aaron).

3-11 Alcoa 15 Lamb, Martez sacked for loss of 9 yards to the ALCOA24 (McCord, Joe).

4-20 Alcoa 24 Timeout East Nashville, clock 02:37.

4-20 Alcoa 24 Lamb, Martez sacked for loss of 9 yards to the ALCOA33 (Shereef, Samir).

9 plays, 38 yards, 4:55

ALCOA HIGH SCHOOL drive start at 02:36.

1-10 Alcoa 33 Cannon, Elijah rush for loss of 1 yard to the ALCOA32 (Ofoegbu, W.).

2-11 Alcoa 32 Graf, Eli rush for 3 yards to the ALCOA35 (Anderson, Kelan).

3-8 Alcoa 35 Graf, Eli rush for no gain to the ALCOA35 (Mayes, Frank; Arnold, Anthony).

4-8 Alcoa 35 PENALTY ALCOA delay of game 5 yards to the ALCOA30.

4-13 Alcoa 30 Harris, Jordan punt 17 yards to the ALCOA47, downed.

3 plays, minus 3 yards, 2:32

EAST NASHVILLE drive start at 00:04.

1-10 Alcoa 47 TEAM rush for loss of 1 yard to the ALCOA48.

End of game, clock 00:00.

1 play, minus 1 yard, 0:04

FINAL SCORE: Alcoa High School 45, East Nashville 26

		Time	1st Downs		Conversions						
Quarter Summary	Score	Poss	R	Р	X	Т	3rd	4th	Rushing	Passing	Penalties
Alcoa High School	14	05:05	3	1	0	4	0-1	0-0	8-56	1-2-0-44	2-15
East Nashville	0	06:55	1	1	0	2	1-4	0-1	11-(-8)	1-3-0-46	0-0



Quickie Statistics (4th quarter) Alcoa High School vs East Nashville (Dec. 2, 2022 at Chattanooga, Tenn.)



	ALCOA	ENASH
Score	45	26
FIRST DOWNS	15	19
RUSHES-YARDS (NET)	27-137	46-158
PASSING YDS (NET)	163	154
Passes Att-Comp-Int	13-8-0	18-11-1
TOTAL OFFENSE PLAYS-YARDS	40-300	64-312
Fumble Returns-Yards	0-0	0-0
Punt Returns-Yards	0-0	1-32
Kickoff Returns-Yards	5-53	7-94
Interception Returns-Yards	1-27	0-0
Punts (Number-Avg)	4-26.5	3-19.0
Fumbles-Lost	1-0	1-1
Penalties-Yards	6-52	5-46
Possession Time	19:26	28:27
Third-Down Conversions	2 of 6	4 of 11
Fourth-Down Conversions	0 of 0	2 of 3

Alcoa High School

Rushing	No. (Gain L	.oss	Net	TD	Lg	Avg
Cannon, Elijah	13	87	5	82	0	22	6.3
Harris, Jordan	7	44	0	44	2	12	6.3
Barrett, Colby	2	9	0	9	0	6	4.5
Graf, Eli	2	3	0	3	0	3	1.5

Passing	C-A-I	Yds	TD	Long	Sack
Lunsford, Zach	8-13-0	163	3	44	0

Receiving	No.	Yards	TD	Long
Cannon, Luke	3	73	3	44
Owens, Eli	3	23	0	11
Harris, Jordan	1	40	0	40
Cannon, Elijah	1	27	0	27

Punting	No.	Yds	Avg	Long	In20	TB
Harris, Jordan	3	96	32.0	42	1	0
TFΔM	1	10	10 0	10	Ω	Ω

Punt Returns	No.	Yards	TD	Long
--------------	-----	-------	----	------

Kick Returns	No.	Yards	TD	Long
Duggan, Brennen	3	37	0	25
Graf, Eli	1	16	0	16

<u>Tackles</u>	UA-A	Total	Sacks	<u>TFL</u>
Davis, Aaron	6-4	8.0	1.0	2.0
Barrett, Colby	4-7	7.5	0.0	0.0
McCord, Joe	5-4	7.0	2.0	2.0

East Nashville

Rushing	No.	Gain l	LOSS	Net	TD	Lg	Avg
Waters, T.	20	120	1	119	1	30	5.9
Beard, Z.	15	52	3	49	2	10	3.3
Winstead, Purez	5	15	5	10	0	10	2.0
Johnson, Keith	1	4	0	4	0	4	4.0

Passing	C-A-I	Yds	TD	Long	Sack
Beard, Z.	10-17-1	108	1	34	1
Lamb, Martez	1-1-0	46	0	46	3

Receiving	No.	Yards	TD	Long
Gordon, IV, F.	6	79	0	34
Joyner, Bobby	3	49	1	46
Lanier D	2	26	Ω	15

Punting	No.	Yds	Avg	Long	In20	TB
Lassiter, Tony	3	57	19.0	35	0	0

Punt Returns	No.	Yards	TD	Long
Braxton, Jr.	1	32	0	32

Kick Returns	No.	Yards	TD	Long
Robinson, Zhian	3	43	0	27
Brayton Ir	2	22	\cap	16


Tackles	UA-A	Total	Sacks	TFL
Anderson, Kelan	3-6	6.0	0.0	0.0
Ofoegbu, W.	3-2	4.0	0.0	3.0
Robinson, Zhian	3-1	3.5	0.0	0.0

Qtr	Time	Scoring Play	V-H
1st	08:34	ENASH - Waters, T. 24 yd run (Lassiter, Tony kick blockd), 7-82 3:33	0 - 6
	01:30	ALCOA - Cannon, Luke 18 yd pass from Lunsford, Zach (Lauderback, B. kick), 4-46 1:40	7 - 6
2nd	07:38	ENASH - Beard, Z. 3 yd run (Beard, Z. rush), 15-80 5:50	7 - 14
	05:43	ALCOA - Harris, Jordan 3 yd run (Lauderback, B. kick), 5-49 1:53	14 - 14
	04:50	ALCOA - Cornett, B. 27 yd interception return (Lauderback, B. kick)	21 - 14
	00:31	ENASH - Beard, Z. 1 yd run (Lassiter, Tony kick blockd), 11-67 4:12	21 - 20
	00:08	ALCOA - Cannon, Luke 11 yd pass from Lunsford, Zach (Lauderback, B. kick), 2-51 0:23	28 - 20
	00:00	ALCOA - Lauderback, B. 23 yd field goal, 1-0 0:05	31 - 20
3rd	03:45	ENASH - Joyner, Bobby 5 yd pass from Beard, Z. (Beard, Z. rush failed), 8-42 3:40	31 - 26
4th	11:32	ALCOA - Cannon, Luke 44 yd pass from Lunsford, Zach (Lauderback, B. kick), 2-44 0:23	38 - 26
	07:36	ALCOA - Harris, Jordan 12 yd run (Lauderback, B. kick), 5-44 2:10	45 - 26

2021 Class 3A State Football Playoffs

November 5 - December 3, 2021





Notes:

All times are local time. In the first and second rounds the higher seeded team shall be the host school. In the third round and semifinals in odd-numbered years the top team in each bracket shall be the host team. If two teams from the same region meet in the third round, the team seeded higher in the region standings shall host.

Scoring Summary (Final) TSSAA Blue Cross Bowl EAST NASHVILLE vs ALCOA (Dec 03, 2021 at Chattanooga, TN)

EAST NASHVILLE (10-5) vs. ALCOA (13-1)

Date: Dec 03, 2021 • Site: Chattanooga, TN • Stadium: Finley Stadium

Attendance:

Score by Quarters	1	2	3	4	Total
EAST NASHVILLE	0	7	7	0	14
ALCOA	7	21	3	14	45

Qtr Time	Scoring Play	V-H
1st 01:26	ALCOA - Bryant, Isaiah 47 yd pass from Buckles, Caden (Lauderback, B. kick), 1-47 0:09	0 - 7
2nd 09:30	ALCOA - Buckles, Caden 1 yd run (Lauderback, B. kick), 3-20 1:34	0 - 14
06:17	ALCOA - Buckles, Caden 6 yd run (Lauderback, B. kick), 3-6 1:08	0 - 21
04:51	ALCOA - Harris, Jordan 1 yd run (Lauderback, B. kick), 4-25 1:16	0 - 28
01:25	ENASH - Beard, Z. 3 yd run (Lainez-Polanco kick), 9-64 3:17	7 - 28
3rd 07:19	ENASH - Gordon, IV, F. 12 yd pass from Beard, Z. (Lainez-Polanco kick), 13-54 4:33	14 - 28
02:14	ALCOA - Lauderback, B. 20 yd field goal, 13-61 4:59	14 - 31
4th 10:56	ALCOA - Salter, Itty 24 yd run (Lauderback, B. kick), 4-43 1:46	14 - 38
06:23	ALCOA - Buckles, Caden 2 yd run (Lauderback, B. kick), 7-36 3:03	14 - 45

Kickoff time: 11:07 am • End of Game: 1:31 pm • Total elapsed time: 2:24 Officials: Referee: David Harris; Umpire: Paul Hare; Linesman: Floyd Flippin; Line judge: Kelvin Reddick; Back judge: Bill Milam; Field judge: Shane Cox;

Side judge: Brandon Moore; Center judge: M. Clements ECO;

Temperature: 66 • Wind: WNW 2 • Weather: Sunny

Most valuable player: Caden Buckles, Alcoa

Team Statistics (Final) TSSAA Blue Cross Bowl EAST NASHVILLE vs ALCOA (Dec 03, 2021 at Chattanooga, TN)

	ENASH	ALCOA
FIRST DOWNS	11	16
Rushing	7	11
Passing	3	5
Penalty	1	0
NET YARDS RUSHING	59	216
Rushing Attempts	42	36
Average Per Rush	1.4	6.0
Rushing Touchdowns	1	5
Yards Gained Rushing	146	216
Yards Lost Rushing	87	0
NET YARDS PASSING	65	117
Completions-Attempts-Int	9-16-0	12-17-1
Average Per Attempt	4.1	6.9
Average Per Completion	7.2	9.8
Passing Touchdowns	1	1
TOTAL OFFENSE YARDS	124	333
Total offense plays	58	53
Average Gain Per Play	2.1	6.3
Fumbles: Number-Lost	3-2	1-1
Penalties: Number-Yards	3-15	7-45
PUNTS-YARDS	4-22	2-54
Average Yards Per Punt	5.5	27.0
Net Yards Per Punt	2.0	27.0
Inside 20	0	0
50+ Yards	0	0
Touchbacks	0	0
Fair catch	0	0
KICKOFFS-YARDS	3-103	8-343
Average Yards Per Kickoff	34.3	42.9
Net Yards Per Kickoff	31.3	27.4
Touchbacks	0	0
Fair Catch Yards	0	0
Punt returns: Number-Yards-TD	1-0-0	1-14-0
Average Per Return	0.0	14.0
Kickoff returns: Number-Yds-TD	8-124-0	3-9-0
Average Per Return	15.5	3.0
Interceptions: Number-Yds-TD	1-23-0	0-0-0
Fumble Returns: Number-Yds-TD	0-0-0	0-0-0
Miscellaneous Yards	0	0
Possession Time	26:09	21:51
1st Quarter	7:43	4:17
2nd Quarter	6:52	5:08
3rd Quarter	6:13	5:47
4th Quarter	5:21	6:39
Third-Down Conversions	3 of 13	3 of 8
Fourth-Down Conversions	3 of 5	2 of 2
Red-Zone Scores-Chances	2-3	5-6
Touchdowns	2-3	4-6
Field goals	0-3	1-6
Sacks By: Number-Yards	0-0	4-36
PAT Kicks	2-2	6-6
Field Goals	0-0	1-1
Points off turnovers	0	7

Individual Statistics (Final) TSSAA Blue Cross Bowl EAST NASHVILLE vs ALCOA (Dec 03, 2021 at Chattanooga, TN)

EAST NASHVILLE

ALCOA

Rushing Ford, Amarion Wilson, Willie Gordon, IV, F. Trotter, D. TEAM Beard, Z. Totals	No. Gain Loss Net TD Lg Avg 29 114 12 102 0 28 3.5 2 16 0 16 0 10 8.0 1 8 0 8 0 8 8.0 2 0 12 -12 0 0 -6.0 2 0 27 -27 0 0-13.5 6 8 36 -28 1 5 -4.7 42 146 87 59 1 28 1.4	Rushing Harris, Jordan Buckles, Caden Salter, Itty Cannon, Elijah Foster, D.J. Salter, Shannon Totals	No. Gain Loss Net TD Lg Avg 7 69 0 69 1 27 9.9 14 52 0 52 3 10 3.7 6 45 0 45 1 24 7.5 5 36 0 36 0 15 7.2 2 9 0 9 0 5 4.5 2 5 0 5 0 5 2.5 36 216 0 216 5 27 6.0
Passing	C-A-I Yds TD Long Sack 9-16-0 65 1 23 4	Passing	C-A-I Yds TD Long Sack
Beard, Z. Totals	9-16-0 65 1 23 4 9-16-0 65 1 23 4	Buckles, Caden Totals	12-17-1 117 1 47 <u>0</u> 12-17-1 117 1 47 <u>0</u>
Receiving Gordon, IV, F. Wilson, Willie Totals	No. Yards TD Long 6 61 1 23 3 4 0 5 9 65 1 23	Receiving Harris, Jordan Newman, Major Bryant, Isaiah Salter, Itty Foster, D.J. Totals	No. Yards TD Long 5 43 0 17 3 7 0 7 2 52 1 47 1 10 0 10 1 5 0 5 12 117 1 47
Punting	No. Yds Avg Long In20 TB 2 12 6.0 18 0 0	Punting	No. Yds Avg Long In20 TB
Lainez-Polanco Wilson, Willie <u>TEAM</u> Totals	2 12 6.0 18 0 0 1 10 10.0 10 0 0 1 0 0.0 0 0 0 4 22 5.5 18 0 0	Bledsoe, Colby Totals	2 54 27.0 31 0 0 2 54 27.0 31 0 0
	Punt Kickoff Intercept		Punt Kickoff Intercept
Returns Wilson, Willie	No Yds Lg No Yds Lg No Yds Lg 1 0 0 2 39 24 0 0 0	Returns Newman, Major	No Yds Lg No Yds Lg No Yds Lg 1 12 0 0 0 0 0 0 0
Lanier, D.	0 0 0 1 20 20 0 0 0	Bryant, Isaiah	0 0 0 1 0 0 0 0 0
Gordon, IV, F. Totals	0 0 0 5 65 21 1 23 23 1 0 0 8 124 24 1 23 23	Williams, M. Williams, Jamal	0 2 2 0 0 0 0 0 0 0 0 0 0 0 0 0 0 0 0 0
rotais	. 6 6 6 12 1 2 1 1 2 2 2 5	Totals	1 14 2 3 9 9 0 0 0
Field goals	Qtr Time Dist Result	Field goals	Qtr Time Dist Result
		Lauderback, B.	3rd 02:14 20 yards Good
Kickoffs	No. Yards Avg TB OB	Kickoffs	No. Yards Avg TB OB
Lainez-Polanco	3 103 34.3 0 0	Lauderback, B.	8 343 42.9 0 0
All-purpose	Run Rcv KR PR IR Total	All-purpose	Run Rcv KR PR IR Total
Gordon, IV, F.	8 61 65 0 23 157	Harris, Jordan	69 43 0 0 0 112
Ford, Amarion Wilson, Willie	102	Salter, Itty Buckles, Caden	45 10 0 0 0 55 52 0 0 0 0 52
Lanier, D.	0 0 20 0 0 20	Bryant, Isaiah	0 52 0 0 0 52

FUMBLES: EAST NASHVILLE-TEAM 1-1; Gordon, IV, F. 1-1; Trotter, D. 1-0. ALCOA-Buckles, Caden 1-1.

Defensive Statistics (Final) TSSAA Blue Cross Bowl EAST NASHVILLE vs ALCOA (Dec 03, 2021 at Chattanooga, TN)

# EAST NASHVILLE	Solo	Ast	Total S	Sacks-Yds	TFL-Yds	FF	FR-Yds	Int-Yds	BrUp	Blks	QBH
20 Archibald, K.	7	1	7.5	-	-	-	_	-	1	-	_
44 Pointer, Jr.	3	4	5.0	-	-	-	-	-	-	-	_
8 Campbell, Jerry	2	5	4.5	-	-	-	-	-	-	-	-
55 Shute, La'monte	2	3	3.5	-	-	1	-	-	-	-	_
10 Braxton, Jr.	2	2	3.0	-	1.0-5	-	-	-	-	-	-
30 Adkins, Chazell	1	4	3.0	-	-	-	-	-	-	-	_
7 Trotter, D.	2	1	2.5	-	-	-	-	-	-	-	-
42 Sanderfer, S.	2	1	2.5	-	-	-	-	-	-	-	-
5 Wilson, Willie	2	0	2.0	-	-	-	-	-	-	-	-
35 Houston, Jordan	1	2	2.0	-	-	-	1-0	-	-	-	-
4 Brown, Elijah	1	1	1.5	-	-	-	-	-	-	-	-
49 Ofoegbu, W.	1	1	1.5	-	-	-	-	-	-	-	-
52 Hyde, Emarrius	1	1	1.5	-	-	-	-	-	-	-	-
22 Usher, Elijah	1	0	1.0	-	-	-	-	-	-	-	-
15 Greer, L.	1	0	1.0	-	-	-	-	-	-	-	-
3 Gordon, IV, F.	1	0	1.0	-	-	-	-	1-23	-	-	-
Totals	30	26	43.0	0.0-0	1.0-5	1	1-0	1-23	1	0	0
# ALCOA	Solo			Sacks-Yds	TFL-Yds	FF	FR-Yds	Int-Yds	BrUp	Blks	QBH
2 Davis, Aaron	5	7	8.5	1.0-10	2.0-13	-	-	-	-	-	-
3 Newman, Major	6	4	8.0	-	1.0-4	1	-	-	2	1	-
56 Cornett, B.	4	3	5.5	-	-	-	-	-	-	-	-
4 Williams, Jamal	4	1	4.5	1.0-10	1.0-10	-	-	-	2	-	-
1 Williams, M.	3	3	4.5	0.5-5	1.5-11	-	-	-	-	-	-
21 Scales, Juwelz	1	5	3.5	_							
18 Duggan, Brennen	2				-	-	-	-	-	-	-
45 McCord, Joe		2	3.0	-	-	-	-	-	-	-	-
	2	2	3.0			- - -	- - -	- - -	- - -	- - -	- 1
9 Harris, Jordan	2	2	3.0	- 1.0-8 -	3.0-10 -	- - -	- - - -	- - -	- - - -	- - -	- 1 -
9 Harris, Jordan 54 Long, Riley	2 2 1	2 2 3	3.0 3.0 2.5	1.0-8 - 0.5-3	3.0-10 - 1.5-4	- - -	- - - -	-	- - - -	- - - -	- 1 -
9 Harris, Jordan 54 Long, Riley 12 Graf, Eli	2 2 1 1	2 2 3 2	3.0 3.0 2.5 2.0	- 1.0-8 -	3.0-10 -	- - - -	-	-	- - - -	- - - - -	- 1 - -
9 Harris, Jordan 54 Long, Riley 12 Graf, Eli 50 Bogan, Kaden	2 2 1 1	2 2 3 2 1	3.0 3.0 2.5 2.0 1.5	1.0-8 - 0.5-3 -	3.0-10 - 1.5-4	- - -	- - - - -	-	- - - - -	- - - -	- 1 - - -
9 Harris, Jordan 54 Long, Riley 12 Graf, Eli 50 Bogan, Kaden 7 Cannon, Elijah	2 2 1 1 1	2 2 3 2 1 0	3.0 3.0 2.5 2.0 1.5 1.0	1.0-8 - 0.5-3	3.0-10 - 1.5-4	- - -	-	-	- - - - -	- - - - -	- 1 - - -
9 Harris, Jordan 54 Long, Riley 12 Graf, Eli 50 Bogan, Kaden 7 Cannon, Elijah 10 Buckles, Caden	2 2 1 1 1 1 1	2 2 3 2 1 0	3.0 3.0 2.5 2.0 1.5 1.0	1.0-8 - 0.5-3 - - -	3.0-10 - 1.5-4	- - -	-	-	- - - - - - -	- - - - - -	- 1 - - - -
9 Harris, Jordan 54 Long, Riley 12 Graf, Eli 50 Bogan, Kaden 7 Cannon, Elijah 10 Buckles, Caden 44 Owens, Eli	2 1 1 1 1 1 1	2 2 3 2 1 0 0	3.0 3.0 2.5 2.0 1.5 1.0 1.0	1.0-8 - 0.5-3 -	3.0-10 - 1.5-4	- - -	-	-	- - - - - - - -	- - - - - - -	- 1 - - - - -
9 Harris, Jordan 54 Long, Riley 12 Graf, Eli 50 Bogan, Kaden 7 Cannon, Elijah 10 Buckles, Caden 44 Owens, Eli 77 Hodge, Max	2 1 1 1 1 1 1 1	2 3 2 1 0 0 0	3.0 3.0 2.5 2.0 1.5 1.0 1.0	1.0-8 - 0.5-3 - - -	3.0-10 - 1.5-4	- - -	-	-	- - - - - - - - -	- - - - - - - -	- 1 - - - - - -
9 Harris, Jordan 54 Long, Riley 12 Graf, Eli 50 Bogan, Kaden 7 Cannon, Elijah 10 Buckles, Caden 44 Owens, Eli 77 Hodge, Max 51 Burchfield, K.	2 2 1 1 1 1 1 1 1 1	2 3 2 1 0 0 0 0	3.0 3.0 2.5 2.0 1.5 1.0 1.0 1.0	1.0-8 - 0.5-3 - - -	3.0-10 - 1.5-4	- - -	- - - - - - -	-	- - - - - - - - - -	-	- 1 - - - - -
9 Harris, Jordan 54 Long, Riley 12 Graf, Eli 50 Bogan, Kaden 7 Cannon, Elijah 10 Buckles, Caden 44 Owens, Eli 77 Hodge, Max 51 Burchfield, K. 8 Bryant, Isaiah	2 2 1 1 1 1 1 1 1 0 0	2 3 2 1 0 0 0 0	3.0 3.0 2.5 2.0 1.5 1.0 1.0 1.0 0.5 0.5	1.0-8 - 0.5-3 - - - -	- 3.0-10 - 1.5-4 0.5-1 - - - - -	- - -	- - - - - - - - 1-0	-	- - - - - - - - - -	-	- - - - - - - - -
9 Harris, Jordan 54 Long, Riley 12 Graf, Eli 50 Bogan, Kaden 7 Cannon, Elijah 10 Buckles, Caden 44 Owens, Eli 77 Hodge, Max 51 Burchfield, K. 8 Bryant, Isaiah 16 Stephens, G.	2 2 1 1 1 1 1 1 1 0 0	2 3 2 1 0 0 0 0 1 1 1	3.0 3.0 2.5 2.0 1.5 1.0 1.0 1.0 0.5 0.5	1.0-8 - 0.5-3 - - - -	3.0-10 - 1.5-4 0.5-1 - - -	- - -	- - - - - - - - 1-0	-	- - - - - - - - - - -	-	- - - - - - - - -
9 Harris, Jordan 54 Long, Riley 12 Graf, Eli 50 Bogan, Kaden 7 Cannon, Elijah 10 Buckles, Caden 44 Owens, Eli 77 Hodge, Max 51 Burchfield, K. 8 Bryant, Isaiah	2 2 1 1 1 1 1 1 1 0 0	2 3 2 1 0 0 0 0	3.0 3.0 2.5 2.0 1.5 1.0 1.0 1.0 0.5 0.5	1.0-8 - 0.5-3 - - - -	- 3.0-10 - 1.5-4 0.5-1 - - - - -	- - -	- - - - - - - - 1-0	-	- - - - - - - - - - - - 4	- - - - - - - - - - - 1	- - 1 - - - - - - - - 1

Drive Chart (By Team) (Final) TSSAA Blue Cross Bowl EAST NASHVILLE vs ALCOA (Dec 03, 2021 at Chattanooga, TN)

			Drive S	tarted		Drive	e Ended	Consumed		
Team	Qtr	Spot	Time	Obtained	Spot	Time	How lost	PI - Yds	TOP	
ENASH	1st	E42	10:40	Punt	A43	07:03	Fumble	9 - 15	3:37 .	
ENASH		E13	04:15	Fumble	E29	01:35	Punt	5 - 16	2:40	
ENASH		E26	01:21	Kickoff	E34	11:04	Punt	4 - 8	2:17	
ENASH	2nd	E27	09:23	Kickoff	E12	07:15	Punt	3 - (15)	2:08	
ENASH		E25	06:17	Kickoff	E25	06:07	Fumble	0 - 0	0:10	
ENASH		E36	04:42	Kickoff	A00	01:25	*TOUCHDOWN	9 - 64	3:17.	
ENASH		E42	00:15	Interception	E40	00:00	End of half	1 - (2)	0:15	
ENASH	3rd	E46	11:52	Kickoff	A00	07:19	*TOUCHDOWN	13 - 54	4:33 .	
ENASH		E34	02:06	Kickoff	E33	00:42	Punt	3 - (1)	1:24	
ENASH	4th	E31	10:49	Kickoff	E36	09:26	Downs	4 - 5	1:23	
ENASH		E36	05:57	Kickoff	E42	04:45	Downs	4 - 6	1:12	
ENASH		E20	02:13	Punt	E09	00:00	End of half	3 - (11)	2:13	

	1st	2nd	3rd	4th	1st	2nd	
EAST NASHVILLE	Qtr	Qtr	Qtr	Qtr	Half	Half	Total
Time of possession	07:43	06:52	06:13	05:21	14:35	11:34	26:09
3rd down conversions	1-3	1-3	1-4	0-3	2-6	1-7	3-13
Average field position	E27	E35	E40	E29	E31	E33	E32
4th down conversions	1-1	0-0	2-2	0-2	1-1	2-4	3-5

			Drive S	tarted		Drive	Consumed		
Team	Qtr	Spot	Time	Obtained	Spot	Time	How lost	PI - Yds	TOP
ALCOA	1st	A22	12:00	Kickoff	A27	10:40	Punt	3 - 5	1:20
ALCOA		A43	07:03	Fumble	E13	04:15	Fumble	6 - 44	2:48.
ALCOA		E47	01:35	Punt	E00	01:26	*TOUCHDOWN	1 - 47	0:09
ALCOA	2nd	E20	11:04	Punt	E00	09:30	*TOUCHDOWN	3 - 20	1:34.
ALCOA		E06	07:15	Punt	E00	06:07	*TOUCHDOWN	3 - 6	1:08.
ALCOA		E25	06:07	Fumble	E00	04:51	*TOUCHDOWN	4 - 25	1:16.
ALCOA		A28	01:23	Kickoff	E40	00:15	Interception	7 - 32	1:08
ALCOA	3rd	A36	07:13	Kickoff	E03	02:14	*FIELD GOAL	13 - 61	4:59.
ALCOA		E43	00:42	Punt	E00	10:56	*TOUCHDOWN	4 - 43	1:46
ALCOA	4th	E36	09:26	Downs	E00	06:23	*TOUCHDOWN	7 - 36	3:03.
ALCOA		E42	04:45	Downs	E43	02:13	Punt	3 - (1)	2:32

	1st	2nd	3rd	4th	1st	2nd	
ALCOA	Qtr	Qtr	Qtr	Qtr	Half	Half	Total
Time of possession	04:17	05:08	05:47	06:39	09:25	12:26	21:51
3rd down conversions	0-1	1-2	2-3	0-2	1-3	2-5	3-8
Average field position	A39	E31	A46	E39	E44	E47	E45
4th down conversions	0-0	1-1	0-0	1-1	1-1	1-1	2-2

Drive Chart (By Quarter) (Final) TSSAA Blue Cross Bowl EAST NASHVILLE vs ALCOA (Dec 03, 2021 at Chattanooga, TN)

			Drive S	tarted		Driv	Consumed		
Team	Qtr	Spot	Time	Obtained	Spot	Time	How lost	PI - Yds	TOP
ALCOA	1st	A22	12:00	Kickoff	A27	10:40	Punt	3 - 5	1:20
ENASH		E42	10:40	Punt	A43	07:03	Fumble	9 - 15	3:37 .
ALCOA		A43	07:03	Fumble	E13	04:15	Fumble	6 - 44	2:48 .
ENASH		E13	04:15	Fumble	E29	01:35	Punt	5 - 16	2:40
ALCOA		E47	01:35	Punt	E00	01:26	*TOUCHDOWN	1 - 47	0:09
ENASH		E26	01:21	Kickoff	E34	11:04	Punt	4 - 8	2:17
ALCOA	2nd	E20	11:04	Punt	E00	09:30	*TOUCHDOWN	3 - 20	1:34 .
ENASH		E27	09:23	Kickoff	E12	07:15	Punt	3 - (15)	2:08
ALCOA		E06	07:15	Punt	E00	06:07	*TOUCHDOWN	3 - 6	1:08 .
ENASH		E25	06:17	Kickoff	E25	06:07	Fumble	0 - 0	0:10
ALCOA		E25	06:07	Fumble	E00	04:51	*TOUCHDOWN	4 - 25	1:16 .
ENASH		E36	04:42	Kickoff	A00	01:25	*TOUCHDOWN	9 - 64	3:17.
ALCOA		A28	01:23	Kickoff	E40	00:15	Interception	7 - 32	1:08
ENASH		E42	00:15	Interception	E40	00:00	End of half	1 - (2)	0:15
ENASH	3rd	E46	11:52	Kickoff	A00	07:19	*TOUCHDOWN	13 - 54	4:33 .
ALCOA		A36	07:13	Kickoff	E03	02:14	*FIELD GOAL	13 - 61	4:59 .
ENASH		E34	02:06	Kickoff	E33	00:42	Punt	3 - (1)	1:24
ALCOA		E43	00:42	Punt	E00	10:56	*TOUCHDOWN	4 - 43	1:46
ENASH	4th	E31	10:49	Kickoff	E36	09:26	Downs	4 - 5	1:23
ALCOA		E36	09:26	Downs	E00	06:23	*TOUCHDOWN	7 - 36	3:03.
ENASH		E36	05:57	Kickoff	E42	04:45	Downs	4 - 6	1:12
ALCOA		E42	04:45	Downs	E43	02:13	Punt	3 - (1)	2:32
ENASH		E20	02:13	Punt	E09	00:00	End of half	3 - (11)	2:13

Play-by-Play Summary (1st quarter) EAST NASHVILLE vs ALCOA (Dec 03, 2021 at Chattanooga, TN)

		4, 10; East Nashville 8, 1, 7, 66	
		vill receive; East Nashville defend west goal	
1-10 Ena		ENASH ball on ENASH40.	
		Lainez-Polanco kickoff 38 yards to the ALCOA22, Williams, Jamal return 0 yards to the ALCOA22, out-of-bounds.	
1-10	Alcoa 22	Buckles, Caden pass complete to Newman, Major for no gain to the ALCOA22 (Houston, Jordan; Archibald, K.).	
2-10	Alcoa 22	Buckles, Caden rush for 5 yards to the ALCOA27 (Pointer, Jr.).	
3-5	Alcoa 27		
4-5	Alcoa 27	Bledsoe, Colby punt 31 yards to the ENASH42, Wilson, Willie return 0 yards to the ENASH42. 3 plays, 5 yards, 1:20	
EAST NASH	HVILLE dr	rive start at 10:40.	
1-10 Ena	ash 42	Ford, Amarion rush for 12 yards to the ALCOA46, 1ST DOWN ENASH (Newman, Major; Harris, Jordan).	R1
1-10 Alc		Ford, Amarion rush for loss of 1 yard to the ALCOA47 (Long, Riley).	
2-11 Alc	oa 47	Ford, Amarion rush for 2 yards to the ALCOA45 (Scales, Juwelz; Newman, Major).	
3-9 Alc	oa 45	Beard, Z. pass complete to Gordon, IV, F. for 7 yards to the ALCOA38 (Newman, Major).	
4-2 Alc	oa 38	Beard, Z. rush for 5 yards to the ALCOA33, 1ST DOWN ENASH (Davis, Aaron; Scales, Juwelz).	R2
1-10 Alc	oa 33	Ford, Amarion rush for 5 yards to the ALCOA28 (Scales, Juwelz; Long, Riley).	
2-5 Alc	oa 28	Ford, Amarion rush for 3 yards to the ALCOA25 (Scales, Juwelz; Davis, Aaron).	
3-2 Alc		Ford, Amarion rush for 7 yards to the ALCOA18, 1ST DOWN ENASH (Newman, Major; Davis, Aaron).	R3
1-10 Alc	oa 18	Timeout ALCOA, clock 07:12.	
1-10 Alc		TEAM rush for no gain to the ALCOA18, fumble by TEAM recovered by ALCOA Bryant, Isaiah at ALCOA43.	
		9 plays, 15 yards, 3:37	
ALCOA driv	e start a		
Bad snap fr	om center	on previous play	
	Alcoa 43		P1
		(Braxton, Jr.; Brown, Elijah).	
1-10	Enash 47	Buckles, Caden rush for 10 yards to the ENASH37, 1ST DOWN ALCOA (Archibald, K.).	R2
1-10	Enash 37		
2-6	Enash 33	B Cannon, Elijah rush for 8 yards to the ENASH25, 1ST DOWN ALCOA (Brown, Elijah).	R3
1-10	Enash 25	Buckles, Caden pass complete to Bryant, Isaiah for 5 yards to the ENASH20 (Archibald, K.).	
2-5	Enash 20	Buckles, Caden rush for 3 yards to the ENASH17, fumble forced by Shute, La monte, fumble	
		by Buckles, Caden recovered by ENASH Houston, Jordan at ENASH13.	
		6 plays, 44 yards, 2:48	
EAST NASH	HVILLE dr	rive start at 04:15.	
1-10 Ena		PENALTY ENASH delay of game 5 yards to the ENASH8.	
1-15 Ena		Beard, Z. pass complete to Gordon, IV, F. for 2 yards to the ENASH10 (Duggan,	
		Brennen; Bryant, Isaiah).	
2-13 Ena	ash 10	Ford, Amarion rush for 28 yards to the ENASH38, 1ST DOWN ENASH (Davis, Aaron).	R4
1-10 Ena		Ford, Amarion rush for 3 yards to the ENASH41 (Cornett, B.; Davis, Aaron).	
		Ford, Amarion rush for 3 yards to the ENASH44 (Davis, Aaron).	
		PENALTY ENASH false start 5 yards to the ENASH39.	
		Beard, Z. sacked for loss of 10 yards to the ENASH29 (Williams, Jamal).	
4-19 Ena		Lainez-Polanco punt 18 yards to the ENASH47, downed.	
1 17 211	3311 2 7	5 plays, 16 yards, 2:40	
ALCOA driv	e start a		
	Enash 47		P4
1 10	LIIGSII 47	ALCOA, TOUCHDOWN, clock 01:26.	
1-G	Enash 03		
1 0	LIIGSII OC	ALCOA 7, EAST NASHVILLE 0	
		1 play, 47 yards, 0:14	
		Lauderback, B. kickoff 39 yards to the ENASH21, Gordon, IV, F. return 5 yards to the	
		ENASH26 (Williams, Jamal).	
EAST NASL	4\/	rive start at 01:21.	
1-10 Ena		Beard, Z. pass complete to Wilson, Willie for loss of 4 yards to the ENASH22 (Newman,	
i io Liio	JUI 20	Major).	
2-14 Ena	ash 22	Ford, Amarion rush for 4 yards to the ENASH26 (Williams, M.; Davis, Aaron), PENALTY ALCOA	
∠-14 LII0		face mask (Williams, M.) 5 yards to the ENASH31.	
2-5 Ena	ash 31	Ford, Amarion rush for 3 yards to the ENASH34 (Cornett, B.).	
	asii 31 ash 34	3rd and 2.	
J-Z LII	JUL 04	ord und 2.	

Play-by-Play Summary (1st quarter) EAST NASHVILLE vs ALCOA (Dec 03, 2021 at Chattanooga, TN)

		Time		1st D	owns	6	Conver	sions			
Quarter Summary	Score	Poss	R	Р	Χ	Т	3rd	4th	Rushing	Passing	Penalties
EAST NASHVILLE	0	07:38	4	0	0	4	1-3	1-1	14-39	3-3-0-5	2-10
ALCOA	7	04:22	2	2	0	4	0-1	0-0	5-34	4-5-0-62	1-5

Quickie Statistics (1st quarter) EAST NASHVILLE vs ALCOA (Dec 03, 2021 at Chattanooga, TN)

		ENASH	Αl	_COA
Score		0		7
FIRST DOWNS		4		4
RUSHES-YARDS (NET)		14-39		5-34
PASSING YDS (NET)		5		62
Passes Att-Comp-Int		3-3-0		5-4-0
TOTAL OFFENSE PLAYS-YARD	OS	17-44	-	10-96
Fumble Returns-Yards		0-0		0-0
Punt Returns-Yards		1-0		0-0
Kickoff Returns-Yards		1-5		1-0
Interception Returns-Yards		0-0		0-0
Punts (Number-Avg)		1-18.0	1	-31.0
Fumbles-Lost		1-1		1-1
Penalties-Yards		2-10		1-5
Possession Time		07:38	(04:22
Third-Down Conversions		1 of 3	(of 1
Fourth-Down Conversions		1 of 1	(0 of 0
	ALCOA			

EAST NASHVIL	LE	ALCOA		
Rushing Ford, Amarion	No. Gain Loss Net TD Lg Avg 11 70 1 69 0 28 6.3	Rushing Buckles, Caden	No. Gain Loss Net TD 3 22 0 22 0	Lg Avg 10 7.3
Beard, Z. TEAM	2 5 10 -5 0 5 -2.5 1 0 25 -25 0 0-25.0	Cannon, Elijah	2 12 0 12 0	8 6.0
Passing	C-A-I Yds TD Long Sack	Passing		ng Sack
Beard, Z.	3-3-0 5 0 7 1	Buckles, Caden	4-5-0 62 1	47 0
Receiving	No. Yards TD Long	Receiving	No. Yards TD Long	1
Gordon, IV, F.	2 9 0 7	Bryant, Isaiah	2 52 1 47	
Wilson, Willie	1 -4 0 0	Salter, Itty Newman, Major	1 10 0 10 1 0 0 0	
Punting Lainez-Polanco	No. Yds Avg Long In20 TB 1 18 18.0 18 0 0	Punting Bledsoe, Colby	No. Yds Avg Long 1 31 31.0 31	1n20 TB 0 0
Lairiez-Polarico	1 16 16.0 16 0 0	bleasue, Colby	1 31 31.0 31	0 0
Punt Returns	No. Yards TD Long	Punt Returns	No. Yards TD Long	<u>L</u>
Wilson, Willie	1 0 0 0			
Kick Returns	No. Yards TD Long	Kick Returns	No. Yards TD Long]
Gordon, IV, F.	1 5 0 5	Williams, Jamal	1 0 0 C)
Tackles	UA-A Total Sacks TFL	Tackles	UA-A Total Sacks	TFL
Archibald, K.	2-1 2.5 0.0 0.0	Davis, Aaron	2-5 4.5 0.0	0.0
Pointer, Jr.	2-0 2.0 0.0 0.0	Newman, Major	2-3 3.5 0.0	1.0
Brown, Elijah	1-1 1.5 0.0 0.0	Williams, Jamal	2-0 2.0 1.0	1.0
Shute, La'monte	1-0 1.0 0.0 0.0	Scales, Juwelz	0-4 2.0 0.0	0.0
Otr Time	Scoring Play			V-H
1st 01:26	ALCOA - Bryant, Isaiah 47 yd pass from Buckles, Cade	n (Lauderback, B. kick), 1-47	7 0:14	0 - 7

Play-by-Play Summary (2nd quarter) EAST NASHVILLE vs ALCOA (Dec 03, 2021 at Chattanooga, TN)

3-2 Enash 34 Start of 2nd quarte		
	rfor no gain to the ENASH34 (Cornett, B.;Williams, M.). HVILLE, clock 11:15.	
	ED, recovered by ALCOA Williams, M. at ENASH22 (blocked by Newman, Major),	
	vards to the ENASH20 (Greer, L.).	
	4 plays, 8 yards, 2:17	
ALCOA drive start at 11:04, ALCOA ba	all on ENASH20.	
	rush for 18 yards to the ENASH2, 1ST DOWN ALCOA (Campbell, Jerry; Braxton,	R5
Jr.).	much for 1 would be the ENACH1 (Delictor to Consultation)	
	rush for 1 yard to the ENASH1 (Pointer, Jr.; Campbell, Jerry).	
2-G Enash 01 Timeout ALCO 2-G Enash 01 Buckles, Cader	n rush for 1 yard to the ENASHO, TOUCHDOWN, clock 09:30.	
	SH encroachment declined.	
	kick attempt good.	
,	ALCOA 14, EAST NASHVILLE 0	
	3 plays, 20 yards, 1:41	
	kickoff 43 yards to the ENASH17, Gordon, IV, F. return 10 yards to the	
ENASH27 (Buc		
EAST NASHVILLE drive start at 09:23 1-10 Enash 27 Beard, Z. sacked for	s. or loss of 6 yards to the ENASH21 (McCord, Joe;Long, Riley).	
	of loss of 6 yards to the ENASH21 (McCord, Joe, Long, Riley).	
	or loss of 10 yards to the ENASH12 (Williams, M.; McCord, Joe).	
	it -6 yards to the ENASH6, downed.	
'	3 plays, minus 15 yards, 2:08	
ALCOA drive start at 07:15.		
	n pass incomplete to Williams, Jamal.	
	rush for no gain to the ENASH6 (Campbell, Jerry; Adkins, Chazell).	
	rush for 6 yards to the ENASH0, TOUCHDOWN, clock 06:17.	
1-G Enash 03 Lauderback, B.	kick attempt good. ALCOA 21, EAST NASHVILLE 0	
	3 plays, 6 yards, 0:58	
Lauderback, B.	kickoff 49 yards to the ENASH11, Gordon, IV, F. return 14 yards to the	
ENASH25, fum	ble forced by Newman, Major, fumble by Gordon, IV, F. recovered by ALCOA	
Bledsoe, Colby		
ALCOA drive start at 06:07.		
	rush for 1 yard to the ENASH24 (Adkins, Chazell).	
	rush for 15 yards to the ENASH9, 1ST DOWN ALCOA (Archibald, K.).	R6
	rush for 8 yards to the ENASH1 (Trotter, D.).	
	rush for 1 yard to the ENASHO, TOUCHDOWN, clock 04:51.	
1-G Effasti 03 Lauderback, B.	kick attempt good. ALCOA 28, EAST NASHVILLE 0	
	4 plays, 25 yards, 1:25	
Lauderback, B.	kickoff 45 yards to the ENASH15, Gordon, IV, F. return 21 yards to the	
	f, Eli; Davis, Aaron).	
EAST NASHVILLE drive start at 04:42		
1-10 Enash 36 Ford, Amarion rush	for 4 yards to the ENASH40 (Davis, Aaron).	
	plete to Wilson, Willie for 5 yards to the ENASH45 (Newman,	X5
	nal), PENALTY ALCOA face mask (Williams, Jamal) 15 yards to the	
ALCOA40, 1ST DOV	WN ENASH.	
1-10 Alcoa 40 1st and 10. 1-10 Alcoa 40 Ford, Amarion rush	for 1 yard to the ALCOA39 (Cornett, B.).	
•	of for 14 yards to the ALCOA39 (Connect, B.). I for 14 yards to the ALCOA25, 1ST DOWN ENASH (Harris, Jordan).	R6
	of conference of the ALCOA23 (Scales, Juwelz; Harris, Jordan).	110
	egal procedure 5 yards to the ALCOA18.	
	for 10 yards to the ALCOA8, 1ST DOWN ENASH (Newman, Major).	R7
1-G Alcoa 08 Ford, Amarion rush	for loss of 1 yard to the ALCOA9 (McCord, Joe).	
	for 6 yards to the ALCOA3 (Cornett, B.).	
3-G Alcoa 03 Timeout ALCOA, clo		
	3 yards to the ALCOA0, TOUCHDOWN, clock 01:25.	
1-G Alcoa 03 Lainez-Polanco kick		
	ALCOA 28, EAST NASHVILLE 7 9 plays, 64 yards, 3:19	
Lainez-Polanco kick	soff 32 yards to the ALCOA28, Bryant, Isaiah return 0 yards to the	
ALCOA28.	ter of Januario Michigania, Diguiti, Isalam Totalm O yaras to the	
ALCOA drive start at 01:23.		
	n pass complete to Harris, Jordan for 14 yards to the ALCOA42, 1ST DOWN	P7
ALCOA out-of-	-hounds (Wilson, Willie)	

ALCOA, out-of-bounds (Wilson, Willie).

1-10 Alcoa 42 Buckles, Caden pass complete to Harris, Jordan for 6 yards to the ALCOA48, out-of-bounds (Archibald, K.).

Play-by-Play Summary (2nd quarter) EAST NASHVILLE vs ALCOA (Dec 03, 2021 at Chattanooga, TN)

Alcoa 48	Buckles, Caden pass complete to Harris, Jordan for loss of 5 yards to the ALCOA43 (Braxton, Jr.)	
Alcoa 43	Buckles, Caden pass complete to Newman, Major for 7 yards to the 50 yardline, out-of-bounds.	
Alcoa 50	Buckles, Caden rush for 5 yards to the ENASH45, 1ST DOWN ALCOA (Campbell, Jerry).	R8
Enash 45	Timeout EAST NASHVILLE, clock 00:33.	
Enash 45	Buckles, Caden pass complete to Foster, D.J. for 5 yards to the ENASH40, out-of-bounds (Campbell, Jerry).	
Enash 40	Buckles, Caden pass intercepted by Gordon, IV, F. at the ENASH19, Gordon, IV, F. return 23 yards to the ENASH42 (Hodge, Max). 7 plays, 32 yards, 1:08	
	Alcoa 43 Alcoa 50 Enash 45 Enash 45	(Braxton, Jr.). Alcoa 43 Buckles, Caden pass complete to Newman, Major for 7 yards to the 50 yardline, out-of-bounds. Alcoa 50 Buckles, Caden rush for 5 yards to the ENASH45, 1ST DOWN ALCOA (Campbell, Jerry). Enash 45 Timeout EAST NASHVILLE, clock 00:33. Enash 45 Buckles, Caden pass complete to Foster, D.J. for 5 yards to the ENASH40, out-of-bounds (Campbell, Jerry). Enash 40 Buckles, Caden pass intercepted by Gordon, IV, F. at the ENASH19, Gordon, IV, F. return 23 yards to the ENASH42 (Hodge, Max).

EAST NASHVILLE drive start at 00:15.

1-10 Enash 42 TEAM rush for loss of 2 yards to the ENASH40.

End of half, clock 00:00.

1 play, minus 2 yards, 0:15
END OF 2nd QUARTER: ALCOA 28, EAST NASHVILLE 7

		Time		1st D	owns	6	Conve	rsions			
Quarter Summary	Score	Poss	R	Р	X	Т	3rd	4th	Rushing	Passing	Penalties
EAST NASHVILLE	7	06:48	2	0	1	3	1-3	0-0	13-22	1-1-0-5	0-0
ALCOA	21	05:12	3	1	0	4	1-2	1-1	10-56	5-7-1-27	2-20

Quickie Statistics (Halftime) EAST NASHVILLE vs ALCOA (Dec 03, 2021 at Chattanooga, TN)

Score

FIRST DOWNS

RUSHES-YARDS (NET)

TOTAL OFFENSE PLAYS-YARDS

PASSING YDS (NET)

Passes Att-Comp-Int

Fumble Returns-Yards

Kickoff Returns-Yards

Punts (Number-Avg)

Interception Returns-Yards

Punt Returns-Yards

ENASH

27-61

4-4-0

31-71

0-0

1-0

4-50

1-23

3-4.0

7

7

10

ALCOA

15-90

12-9-1

27-179

28

89

0-0

2-0

0-0

1-31.0

1-14

8

	Fumbles-Lost	2-2	1-1	
	Penalties-Yards	2-10	3-25	
	Possession Time	14:26	09: 34	
	Third-Down Conversions	2 of 6	1 of 3	
	Fourth-Down Conversions	1 of 1	1 of 1	
	roulth-down conversions	1 01 1	1 01 1	
EAST NASHVIL	LE	ALCOA		
Rushing	No. Gain Loss Net TD Lg Avg	Rushing	No. Gain Loss Net	TD Lg Avg
Ford, Amarion	18 92 2 90 0 28 5.0	Cannon, Elijah	5 36 0 36	0 15 7.2
Wilson, Willie	2 16 0 16 0 10 8.0	Buckles, Caden	8 35 0 35	2 10 4.4
Beard, Z.	5 8 26 -18 1 5 -3.6	Harris, Jordan	2 19 0 19	1 18 9.5
TEAM	2 0 27 -27 0 0-13.5			
Passing	C-A-I Yds TD Long Sack	Passing	C-A-I Yds TD	Long Sack
Beard, Z.	4-4-0 10 0 7 3	Buckles, Caden	9-12-1 89 1	47 O
Receiving	No. Yards TD Long	Receiving	No. Yards TD Lo	ong
Gordon, IV, F.	2 9 0 7	Harris, Jordan	3 15 0	14
Wilson, Willie	2 1 0 5	Bryant, Isaiah	2 52 1	47
		Newman, Major	2 7 0	7
		Salter, Itty	1 10 0	10
Punting	No. Yds Avg Long In20 TB	Punting	No. Yds Avg Lon	g In20 TB
Lainez-Polanco	2 12 6.0 18 0 0	Bledsoe, Colby		1 0 0
TEAM	1 0 0.0 0 0 0	-		
Punt Returns	No. Yards TD Long	Punt Returns	No. Yards TD Lo	ong
Wilson, Willie	1 0 0 0	Newman, Major	1 12 0	0
		Williams, M.	0 2 0	2
Kick Returns	No. Yards TD Long	Kick Returns	No. Yards TD Lo	ong
Gordon, IV, F.	4 50 0 21	Williams, Jamal	1 0 0	Ö
		Bryant, Isaiah	1 0 0	0
<u>Tackles</u>	UA-A Total Sacks TFL	<u>Tackles</u>	UA-A Total Sacks	TFL
Archibald, K.	4-1 4.5 0.0 0.0	Newman, Major	4-4 6.0 0.0	1.0
Campbell, Jerry	2-3 3.5 0.0 0.0	Davis, Aaron	3-6 6.0 0.0	
Pointer, Jr.	2-1 2.5 0.0 0.0	Cornett, B.	3-2 4.0 0.0	0.0
Braxton, Jr.	1-2 2.0 0.0 1.0	Williams, Jamal	2-1 2.5 1.0	1.0
Qtr Time	Scoring Play			V-H
1st 01:26	ALCOA - Bryant, Isaiah 47 yd pass from Buckles, Cade	n (Lauderback, B. kick), 1-47	0:14	0 - 7
2nd 09:30	ALCOA - Buckles, Caden 1 yd run (Laud			0 - 14
06:17	ALCOA - Buckles, Caden 6 yd run (Laud			0 - 21
04:51	ALCOA - Harris, Jordan 1 yd run (Laude			0 - 28
01:25	ENASH - Beard, Z. 3 yd run (Lainez-Pol			7 - 28

Play-by-Play Summary (3rd quarter) EAST NASHVILLE vs ALCOA (Dec 03, 2021 at Chattanooga, TN)

LAS	I NASITVILLE VS ALCOA (Dec 03, 2021 at chattahooga, 111)	
	Start of 3rd quarter, clock 12:00.	
	ALCOA ball on ALCOA40.	
Z IZ Znasn io ,	Lauderback, B. kickoff 38 yards to the ENASH22, Wilson, Willie return 24 yards to the	
	ENASH46 (Owens, Eli).	
EAST NASHVILLE dri		
1-10 Enash 46 I	Ford, Amarion rush for 1 yard to the ENASH47 (Bogan, Kaden).	
	Beard, Z. pass incomplete to Wilson, Willie (Williams, Jamal).	
	Beard, Z. pass complete to Gordon, IV, F. for 12 yards to the ALCOA41, 1ST DOWN ENASH	P8
	(Duggan, Brennen).	
	Ford, Amarion rush for loss of 6 yards to the ALCOA47 (Williams, M.).	
	Gordon, IV, F. rush for 8 yards to the ALCOA39 (Harris, Jordan).	
	Beard, Z. pass complete to Wilson, Willie for 3 yards to the ALCOA36 (Cornett, B.).	DO
	Beard, Z. pass complete to Gordon, IV, F. for 5 yards to the ALCOA31, 1ST DOWN ENASH, out-of-bounds (Williams, Jamal).	Р9
	Ford, Amarion rush for 3 yards to the ALCOA28 (Williams, M.).	
	Beard, Z. pass incomplete to Wilson, Willie (Newman, Major).	
	PENALTY ALCOA encroachment 5 yards to the ALCOA23.	
	Beard, Z. pass incomplete to Wilson, Willie.	
	Ford, Amarion rush for 7 yards to the ALCOA16, 1ST DOWN ENASH (Cornett, B.; Duggan,	R10
	Brennen).	
1-10 Alcoa 16 I	Ford, Amarion rush for 4 yards to the ALCOA12 (Cannon, Elijah).	
	Beard, Z. pass complete to Gordon, IV, F. for 12 yards to the ALCOA0, 1ST DOWN ENASH,	P11
	TOUCHDOWN, clock 07:19.	
1-G Alcoa 03 I	Lainez-Polanco kick attempt good.	
	ALCOA 28, EAST NASHVILLE 14	
,	13 plays, 54 yards, 4:39	
	Lainez-Polanco kickoff 33 yards to the ALCOA27, Williams, Jamal return 9 yards to the ALCOA36 (Usher, Elijah).	
ALCOA drive start at		
1-10 Alcoa 36	Harris, Jordan rush for 6 yards to the ALCOA42 (Shute, La'monte).	
2-4 Alcoa 42	Salter, Itty rush for 4 yards to the ALCOA46, 1ST DOWN ALCOA (Houston, Jordan; Hyde,	R9
	Emarrius).	
1-10 Alcoa 46	Buckles, Caden rush for no gain to the ALCOA46 (Adkins, Chazell; Shute, La'monte).	
2-10 Alcoa 46	Buckles, Caden pass incomplete to Bledsoe, Colby.	
3-10 Alcoa 46	Buckles, Caden pass complete to Harris, Jordan for 11 yards to the ENASH43, 1ST DOWN	P10
	ALCOA (Houston, Jordan).	
1-10 Enash 43		
2-8 Enash 41		544
3-4 Enash 37	Buckles, Caden rush for 5 yards to the ENASH32, 1ST DOWN ALCOA (Shute, La'monte; Campbell,	R11

R12

1-G Enash 05 Salter, Itty rush for 2 yards to the ENASH3 (Pointer, Jr.; Ofoegbu, W.). Enash 03 Buckles, Caden rush for no gain to the ENASH3 (Shute, La'monte; Trotter, D.). 2-G

Buckles, Caden pass incomplete to Williams, Jamal (Archibald, K.). 3-G Enash 03

Lauderback, B. field goal attempt from 20 GOOD, clock 02:14. 4-G Enash 03

ALCOA 31, EAST NASHVILLE 14

Harris, Jordan rush for 27 yards to the ENASH5, 1ST DOWN ALCOA (Archibald, K.).

13 plays, 61 yards, 5:07 Lauderback, B. kickoff 41 yards to the ENASH19, Gordon, IV, F. return 15 yards to the ENASH34 (Graf, Eli).

EAST NASHVILLE drive start at 02:06.

Ford, Amarion rush for no gain to the ENASH34 (Williams, M.). 1-10 Enash 34

2-10 Enash 34 Ford, Amarion rush for loss of 1 yard to the ENASH33 (McCord, Joe).

3-11 Enash 33 Beard, Z. pass incomplete to Gordon, IV, F., QB hurry by McCord, Joe.

4-11 Enash 33 Timeout ALCOA, clock 00:48.

4-11 Enash 33 Wilson, Willie punt 10 yards to the ENASH43, out-of-bounds.

3 plays, minus 1 yard, 1:24

ALCOA drive start at 00:42.

1-10 Enash 32

Salter, Itty rush for 5 yards to the ENASH38 (Ofoegbu, W.) END OF 3rd QUARTER: ALCOA 31, EAST NASHVILLE 14

		Time		1st D	owns	;	Convers	ions			
Quarter Summary	Score	Poss	R	Р	Χ	Т	3rd	4th	Rushing	Passing	Penalties
EAST NASHVILLE	7	06:03	1	3	0	4	1-4	2-2	8-16	4-8-0-32	0-0
ALCOA	3	05:49	3	1	0	4	2-3	0-0	10-55	1-3-0-11	1-5

Quickie Statistics (3rd quarter) EAST NASHVILLE vs ALCOA (Dec 03, 2021 at Chattanooga, TN)

Score

FIRST DOWNS

RUSHES-YARDS (NET)

TOTAL OFFENSE PLAYS-YARDS

PASSING YDS (NET)

Fumble Returns-Yards

Kickoff Returns-Yards

Interception Returns-Yards

Punt Returns-Yards

Passes Att-Comp-Int

ENASH

14

11

42

0-0

1-0

6-89

1-23

35-77

12-8-0

47-119

ALCOA

25-145

15-10-1

40-245

31

12

100

0-0

1-14

3-9

0-0

	Punts (Number-Avg) Fumbles-Lost Penalties-Yards Possession Time Third-Down Conversions Fourth-Down Conversions	4-5.5 2-2 2-10 20: 29 3 of 10 3 of 3	1-31.0 1-1 4-30 15:23 3 of 6 1 of 1					
EAST NASHVIL	LE	ALCOA						
Rushing	No. Gain Loss Net TD Lg Avg	Rushing	No. Gain Loss	s Net TD	Lg Avg			
Ford, Amarion Wilson, Willie Gordon, IV, F. Beard, Z.	25 107 9 98 0 28 3.9 2 16 0 16 0 10 8.0 1 8 0 8 0 8 8.0 5 8 26 -18 1 5 -3.6	Harris, Jordan Buckles, Caden Cannon, Elijah Salter, Itty	11 40 (5 36 (0 56 1 0 40 2 0 36 0 0 13 0	15 7.2			
Passing Beard, Z.	C-A-I Yds TD Long Sack 8-12-0 42 1 12 3	Passing Buckles, Caden		<u>/ds TD Lc</u> 100 1	ong Sack 47 0			
Receiving Gordon, IV, F. Wilson, Willie	No. Yards TD Long 5 38 1 12 3 4 0 5	Receiving Harris, Jordan Bryant, Isaiah Newman, Major Salter, Itty	No. Yards 4 26 2 52 2 7 1 10	TD Long 0 14 1 4 0 10	4 7 7			
Punting Lainez-Polanco Wilson, Willie	No. Yds Avg Long In20 TB 2 12 6.0 18 0 0 1 10 10.0 10 0 0	Punting Bledsoe, Colby	No. Yds A 1 31 3	1.0 31	1n20 TB 0 0			
Punt Returns Wilson, Willie	No. Yards TD Long 1 0 0 0	Punt Returns Newman, Major Williams, M.	No. Yards 1 12 0 2	-	<u>1</u>) 2			
Kick Returns	No. Yards TD Long	Kick Returns	No. Yards	TD Long	1			
Gordon, IV, F. Wilson, Willie	5 65 0 21 1 24 0 24	Williams, Jamal Bryant, Isaiah	2 9 1 0	-)			
Tackles	UA-A Total Sacks TFL	Tackles	UA-A Total	Sacks	TFL			
Archibald, K. Campbell, Jerry	5-1 5.5 0.0 0.0 2-4 4.0 0.0 0.0	Newman, Major Davis, Aaron	4-4 6.0 3-6 6.0	0.0 0.0	1.0 0.0			
Shute, La'monte	2-3 3.5 0.0 0.0	Cornett, B.	4-3 5.5	0.0	0.0			
Pointer, Jr.	2-3 3.5 0.0 0.0	Williams, M.	3-3 4.5	0.5	1.5			
Qtr Time	Scoring Play				V-H			
1st 01:26	ALCOA - Bryant, Isaiah 47 yd pass from Buckles, Cade				0 - 7			
2nd 09:30	ALCOA - Buckles, Caden 1 yd run (Laud				0 - 14 0 - 21			
04:51	06:17 ALCOA - Buckles, Caden 6 yd run (Lauderback, B. kick), 3-6 0:58 04:51 ALCOA - Harris, Jordan 1 yd run (Lauderback, B. kick), 4-25 1:25							
01:25	ENASH - Beard, Z. 3 yd run (Lainez-Pola	anco kick), 9-64 3:19)		0 - 28 7 - 28			
3rd 07:19	ENASH - Gordon, IV, F. 12 yd pass from Beard, Z. (Lain)		14 - 28			
02:14	ALCOA - Lauderback, B. 20 yd field goa	1, 13-015:07			14 - 31			

Play-by-Play Summary (4th quarter) EAST NASHVILLE vs ALCOA (Dec 03, 2021 at Chattanooga, TN)

2-4 Enash 24 Salter, Itty rush for 24 yards to the ENASHO, 1ST DOWN ALCOA, TOUCHDOWN, clock 10:56. R14 1-G Enash 03 Lauderback, B. kick attempt good.
ALCOA 38, EAST NASHVILLE 14
4 plays, 43 yards, 1:53
Lauderback, B. kickoff 44 yards to the ENASH16, Wilson, Willie return 15 yards to the ENASH31 (Duggan, Brennen).
EAST NASHVILLE drive start at 10:49.
1-10 Enash 31 Ford, Amarion rush for loss of 3 yards to the ENASH28 (Davis, Aaron).
2-13 Enash 28 Beard, Z. sacked for loss of 10 yards to the ENASH18 (Davis, Aaron), PENALTY ENASH intentional grounding (Beard, Z.) 5 yards to the ENASH13.
3-28 Enash 13 3rd and 28.
 3-28 Enash 13 Beard, Z. pass complete to Gordon, IV, F. for 23 yards to the ENASH36 (Williams, Jamal). 4-5 Enash 36 Beard, Z. pass incomplete to Wilson, Willie (Williams, Jamal).
4 plays, 5 yards, 1:23
ALCOA drive start at 09:26.
1-10 Enash 36 Foster, D.J. rush for 5 yards to the ENASH31 (Pointer, Jr.).
2-5 Enash 31 Buckles, Caden pass complete to Newman, Major for no gain to the ENASH31 (Archibald, K.). 3-5 Enash 31 Foster, D.J. rush for 4 yards to the ENASH27 (Pointer, Jr.; Adkins, Chazell).
4-1 Enash 27 PENALTY ALCOA false start (McCord, Joe) 5 yards to the ENASH32.
4-6 Enash 32 Timeout ALCOA, clock 07:27.
4-6 Enash 32 Buckles, Caden pass complete to Harris, Jordan for 17 yards to the ENASH15, 1ST DOWN P15
ALCOA (Archibald, K.).
1-10 Enash 15 Harris, Jordan rush for 9 yards to the ENASH6 (Trotter, D.).
2-1 Enash 06 Harris, Jordan rush for 4 yards to the ENASH2, 1ST DOWN ALCOA (Sanderfer, S.). R16
1-G Enash 02 Buckles, Caden rush for 2 yards to the ENASHO, TOUCHDOWN, clock 06:23.
1-G Enash 03 Lauderback, B. kick attempt good.
ALCOA 45, EAST NASHVILLE 14
<i>7 plays, 36 yards, 3:29</i> Lauderback, B. kickoff 44 yards to the ENASH16, Lanier, D. return 20 yards to the ENASH36
(Newman, Major).
EAST NASHVILLE drive start at 05:57.
1-10 Enash 36 Ford, Amarion rush for 3 yards to the ENASH39 (Newman, Major).
2-7 Enash 39 Ford, Amarion rush for 3 yards to the ENASH42 (Davis, Aaron, Burchfield, K.).
3-4 Enash 42 Beard, Z. pass incomplete to Wilson, Willie (Newman, Major).
4-4 Enash 42 Beard, Z. pass incomplete to Gordon, IV, F
4 plays, 6 yards, 1:12
ALCOA drive start at 04:45.
1-10 Enash 42 Timeout ALCOA, clock 04:45.
1-10 Enash 42 Buckles, Caden rush for 4 yards to the ENASH38 (Sanderfer, S.).
2-6 Enash 38 PENALTY ALCOA delay of game 5 yards to the ENASH43.
2-11 Enash 43 Salter, Shannon rush for no gain to the ENASH43 (Hyde, Emarrius). 3-11 Enash 43 Salter, Shannon rush for 5 yards to the ENASH38 (Sanderfer, S.; Campbell, Jerry).
3-11 Enash 43 Salter, Shannon rush for 5 yards to the ENASH38 (Sanderfer, S.;Campbell, Jerry). 4-6 Enash 38 PENALTY ALCOA delay of game 5 yards to the ENASH43.
4-11 Enash 43 Bledsoe, Colby punt 23 yards to the ENASH20, downed.
3 plays, minus 1 yard, 2:32
EAST NASHVILLE drive start at 02:13.
1-10 Enash 20 Ford, Amarion rush for 1 yard to the ENASH21 (Scales, Juwelz).
2-9 Enash 21 Timeout EAST NASHVILLE, clock 01:23.
2-9 Enash 21 Trotter, D. rush for loss of 1 yard to the ENASH20 (Graf, Eli; Stephens, G.).
3-10 Enash 20 Trotter, D. rush for loss of 5 yards to the ENASH15, fumble by Trotter, D. recovered by
ENASH Trotter, D. at ENASH9.
End of game, clock 00:00.
3 plays, minus 11 yards, 2:13 FINAL SCORE: ALCOA 45, EAST NASHVILLE 14
THE GOOKE, NEGOT TO, ENGINEER IT

		Time		1st D	owns	5	Convers	ions			
Quarter Summary	Score	Poss	R	Р	Χ	Т	3rd	4th	Rushing	Passing	Penalties
EAST NASHVILLE	0	04:48	0	0	0	О	0-3	0-2	7-(-18)	1-4-0-23	1-5
ALCOA	14	07:12	3	1	0	4	0-2	1-1	11-71	2-2-0-17	3-15

Quickie Statistics (4th quarter) EAST NASHVILLE vs ALCOA (Dec 03, 2021 at Chattanooga, TN)

Score

FIRST DOWNS

RUSHES-YARDS (NET)

TOTAL OFFENSE PLAYS-YARDS

PASSING YDS (NET)

Fumble Returns-Yards

Kickoff Returns-Yards

Punt Returns-Yards

Passes Att-Comp-Int

ENASH

42-59

16-9-0

58-124

14

11

65

0-0

1-0

8-124

ALCOA

36-216

17-12-1

53-333

45

16

117

0-0

1-14

3-9

Kickoff Returns-Yards	8-124	3-9	
Interception Returns-Yards	1-23	0-0	
Punts (Number-Avg)	4-5.5	2-27.0	
Fumbles-Lost	3-2	1-1	
Penalties-Yards	3-15	7-45	
Possession Time	25:17	22:35	
Third-Down Conversions	3 of 13	3 of 8	
Fourth-Down Conversions	3 of 5	2 of 2	
Toditil Down Conversions	3 01 3	2 01 2	
EAST NASHVILLE	ALCOA		
Rushing No. Gain Loss Net TD Lg Avg	Rushing	No. Gain Loss Net	TD Lg Avg
Ford, Amarion 29 114 12 102 0 28 3.5	Harris, Jordan	7 69 0 69	
Wilson, Willie 2 16 0 16 0 10 8.0	Buckles, Caden	14 52 0 52	
Gordon, IV, F. 1 8 0 8 0 8 8.0	Salter, İtty	6 45 0 45	
Trotter, D. 2 0 12 -12 0 0 -6.0	Cannon, Élijah	5 36 0 36	
	·		
Passing C-A-I Yds TD Long Sack Beard, Z. 9-16-0 65 1 23 4	Passing Codes	C-A-I Yds TI 12-17-1 117	D Long Sack 1 47 0
Beard, Z. 9-16-0 65 1 23 4	Buckles, Caden	12-17-1 117	1 47 0
Receiving No. Yards TD Long	Receiving	No. Yards TD	Long
Gordon, IV, F. 6 61 1 23	Harris, Jordan	5 43 0	<u> </u>
Wilson, Willie 3 4 0 5	Newman, Major	3 7 0	7
	Bryant, Isaiah	2 52 1	47
	Salter, Itty	1 10 0	10
	Suitor, recy	1 10 0	
Punting No. Yds Avg Long In20 TB		No. Yds Avg Lo	ong In20 TB
Lainez-Polanco 2 12 6.0 18 0 0	Bledsoe, Colby	2 54 27.0	31 0 0
Wilson, Willie 1 10 10.0 10 0 0			
Don't Dataman No. Vanda TD James	Divist Dativis	N- VI- TD	1
Punt Returns No. Yards TD Long	Punt Returns		<u>Long</u>
Wilson, Willie 1 0 0 0	Newman, Major	1 12 0	0
	Williams, M.	0 2 0	2
Kick Returns No. Yards TD Long	Kick Returns	No. Yards TD	Long
Gordon, IV, F. 5 65 0 21	Williams, Jamal	2 9 0	9
Wilson, Willie 2 39 0 24	Bryant, Isaiah	1 0 0	0
Tackles UA-A Total Sacks TFL	Tackles	UA-A Total Sacl	
Archibald, K. 7-1 7.5 0.0 0.0	Davis, Aaron		.0 2.0
Pointer, Jr. 3-4 5.0 0.0 0.0	Newman, Major		.0 1.0
Campbell, Jerry 2-5 4.5 0.0 0.0	Cornett, B.	4-3 5.5 0	.0 0.0
Shute, La'monte 2-3 3.5 0.0 0.0	Williams, Jamal	4-1 4.5 1	.0 1.0
Qtr Time Scoring Play			V-H
1st 01:26 ALCOA - Bryant, Isaiah 47 yd pass from Buckles, Cader	n (Lauderback, B. kick), 1-47 (0:14	0 - 7
2nd 09:30 ALCOA - Buckles, Caden 1 yd run (Laude			0 - 14
06:17 ALCOA - Buckles, Caden 6 yd run (Laude			0 - 21
04:51 ALCOA - Harris, Jordan 1 yd run (Lauder			0 - 28
01:25 ENASH - Beard, Z. 3 yd run (Lainez-Pola			7 - 28
3rd O7: 19 ENASH - Gordon, IV, F. 12 yd pass from Beard, Z. (Lain			14 - 28
02:14 ALCOA - Lauderback, B. 20 yd field goal	12 61 5.07		14 - 26
		E2	
4th 10:56 ALCOA - Salter, Itty 24 yd run (Lauderba			14 - 38
06:23 ALCOA - Buckles, Caden 2 yd run (Laude	erback, b. KiCK), 7-36	0 3.29	14 - 45

2020 Class 3A State Football Playoffs

November 6 - December 4, 2020





two teams from the same region meet in the third round, the team seeded higher in the region standings sha	all host.

Scoring Summary (Final) Alcoa vs Milan (Dec 4, 2020 at Cookeville, Tenn.)

Alcoa (14-1) vs. Milan (11-2)

Date: Dec 4, 2020 • Site: Cookeville, Tenn. • Stadium: Tucker Stadium

Attendance: 2178

Score by Quarters	1	2	3	4	Total
Alcoa	13	7	7	8	35
Milan	0	0	0	0	0

Qtr Time	Scoring Play	V-H
1st 06:41	ALCOA - Sankey, Ahmauud 2 yd run (Foley, Jett kick failed), 10-78 5:19	6 - 0
02:27	ALCOA - Sankey, Ahmauud 1 yd run (Foley, Jett kick), 6-55 2:18	13 - 0
2nd 11:53	B ALCOA - Sudderth, T. 41 yd pass from Buckles, Caden (Foley, Jett kick), 3-59 0:22	20 - 0
3rd 00:52	2 ALCOA - Anderson, B. 19 yd pass from Buckles, Caden (Foley, Jett kick), 13-76 6:25	27 - 0
4th 02:52	2 ALCOA - Burden, Camden 31 yd run (Buckles, Caden rush), 8-69 4:28	35 - 0

Kickoff time: 11:13 am • End of Game: 1:32 • Total elapsed time: 2:29

Officials: Referee: Rick Woods; Umpire: Trevor Glover; Linesman: Aaron Taylor; Line judge: Michael White; Back judge: Nathan Davis; Field judge: Mike Wheeler;

Side judge: DeVante Ray; Center judge: Pryor/Swanson; Temperature: 46 • Wind: S 6 mph • Weather: Showers

Most Outstanding Player: Caden Buckles, Alcoa

Team Statistics (Final) Alcoa vs Milan (Dec 4, 2020 at Cookeville, Tenn.)

	ALCOA	MILAN
FIRST DOWNS	21	4
Rushing	10	3
Passing	10	1
Penalty	1	0
NET YARDS RUSHING	178	52
Rushing Attempts	42	28
Average Per Rush	4.2	1.9
Rushing Touchdowns	3	0
Yards Gained Rushing	194	83
Yards Lost Rushing	16	31
NET YARDS PASSING	288	33
Completions-Attempts-Int	19-26-0	1-8-2
Average Per Attempt	11.1	4.1
Average Per Completion	15.2	33.0
Passing Touchdowns	2	0
TOTAL OFFENSE YARDS	466	85
Total offense plays	68	36
Average Gain Per Play	6.9	2.4
Fumbles: Number-Lost	2-1	1-1
Penalties: Number-Yards	5-50	2-19
PUNTS-YARDS	3-111	6-213
Average Yards Per Punt	37.0	35.5
Net Yards Per Punt	23.7	35.5
Inside 20	1	0
50+ Yards	0	0
Touchbacks	2	0
Fair catch	1	2
KICKOFFS-YARDS	6-259	1-53
Average Yards Per Kickoff	43.2	53.0
Net Yards Per Kickoff	34.8	38.0
Touchbacks	0	0
Fair Catch Yards	0	0
Punt returns: Number-Yards-TD	0-0-0	0-0-0
Average Per Return	0.0	0.0
Kickoff returns: Number-Yds-TD	1-15-0	5-50-0
Average Per Return	15.0	10.0
Interceptions: Number-Yds-TD	2-0-0	0-0-0
Fumble Returns: Number-Yds-TD	0-0-0	0-0-0
Miscellaneous Yards	0	0
Possession Time	29:20	18:33
1st Quarter	7:52	4:08
2nd Quarter	6:44	5:16
3rd Quarter	8:01	3:52
4th Quarter	6:43	5:17
Third-Down Conversions	8 of 13	1 of 10
Fourth-Down Conversions	2 of 2	0 of 1
Red-Zone Scores-Chances	3-4	0-0
Touchdowns	3-4	0-0
Field goals	0-4	0-0
Sacks By: Number-Yards	2-11	0-0
PAT Kicks	3-4	0-0
Field Goals	0-0	0-0
Points off turnovers	7	0

Individual Statistics (Final) Alcoa vs Milan (Dec 4, 2020 at Cookeville, Tenn.)

Alcoa	Milan
Rushing No. Gain Loss Net TD Lg Avg Sankey, Ahmauud 22 80 2 78 2 12 3.5 Buckles, Caden 13 66 4 62 0 15 4.8 Burden, Camden 2 32 0 32 1 31 16.0 Jackson, Ronald 1 10 0 10 0 13 10.0 Harris, Jordan 2 6 0 6 0 6 3.0 Cannon, Elijah 1 0 2 -2 0 0 -2.0 Bonham, Zane 1 0 8 -8 0 2 -8.0 Totals 42 194 16 178 3 31 4.2	Rushing No. Gain Loss Net TD Lg Avg Easley, G. 11 48 10 38 0 16 3.5 Brown, Anthony 6 24 5 19 0 14 3.2 Williamson, O. 1 1 0 1 0 1 1.0 Sullivan, H. 10 10 16 -6 0 4 -0.6 Totals 28 83 31 52 0 16 1.9
Passing C-A-I Yds TD Long Sack Buckles, Caden 19-24-0 288 2 41 0 Burden, Camden 0-1-0 0 0 0 0 TEAM 0-1-0 0 0 0 0 Totals 19-26-0 288 2 41 0	Passing C-A-I Yds TD Long Sack Sullivan, H. 1-8-2 33 0 33 1 Brown, Anthony 0-0-0 0 0 0 1 Totals 1-8-2 33 0 33 2
Receiving No. Yards TD Long Anderson, B. 7 138 1 38 Sudderth, T. 3 53 1 41 Ford, Landon 3 16 0 6 Sankey, Ahmauud 2 31 0 22 Jackson, Ronald 2 25 0 22 Burden, Camden 2 25 0 17 Totals 19 288 2 41	ReceivingNo. YardsTD LongPearson, Isaiah133033Totals133033
Punting No. Yds Avg Long In20 TB Anderson, B. 3 111 37.0 41 1 2 Totals 3 111 37.0 41 1 2	Punting No. Yds Avg Long In20 TB Westbrooks, A. 6 213 35.5 44 0 0 Totals 6 213 35.5 44 0 0
Returns No Yds Lg	Punt Kickoff Intercept Returns No Yds Lg No Yds Lg No Yds Lg Williamson, O. 0 0 1 23 20 0 0 0 Townsend, Jace 0 0 0 4 27 14 0 0 0 Totals 0 0 5 50 20 0 0 0
Field goals	Field goalsOtr Time DistResultKickoffsNo. YardsAvg TB OBWestbrooks, A.1 53 53.0 0 0
All-purpose Run Rcv KR PR IR Total Anderson, B. 0 138 0 0 0 138 Sankey, Ahmauud 78 31 0 0 0 109 Buckles, Caden 62 0 0 0 0 62	All-purpose Run Rcv KR PR IR Total Easley, G. 38 0 0 0 0 38 Pearson, Isaiah 0 33 0 0 0 33 Townsend, Jace 0 0 27 0 0 27

FUMBLES: Alcoa-Jackson, Ronald 1-0; Bonham, Zane 1-1. Milan-Williamson, O. 1-1.

Williamson, O.

Burden, Camden

Defensive Statistics (Final) Alcoa vs Milan (Dec 4, 2020 at Cookeville, Tenn.)

# Alasa	Cala	۸ a t	Tatal	Cooko Valo	TEL Velo	гг		Lat Valo	Delle	DIIro	ODLI
# Alcoa 8 Burden, Camden	Solo 6	<u>AST</u>	7.0	Sacks-Yds 2.0-11	TFL-Yds 3.0-15	FF	FR-Yds	Int-Yds	BrUp	Blks	QBH 1
9 Harris, Jordan	5	1	5.5	2.0-11	1.0-3	-				_	_
18 Newman, Major	4	Ó	4.0	_	1.0-3	_	1-0	_	_	_	2
2 Tyson, Solomon	3	2	4.0	_	1.0-1	1	-	_	_	_	_
1 Carroll, Grey	3	1	3.5	_	-		_	_	_	_	_
50 Bogan, Kaden	2	1	2.5	_	2.5-6	_	_	_	_	_	_
45 Bauman, Braxton	2	0	2.0	-	-	-	-	-	-	-	2
99 Anderson, B.	1	1	1.5	-	-	_	_	1-0	-	_	_
44 Sudderth, T.	1	1	1.5	-	1.0-3	_	-	-	-	-	_
7 Cannon, Elijah	0	1	0.5	-	-	-	-	-	-	-	_
56 Cornett, B.	0	1	0.5	-	-	-	-	-	-	-	-
23 Summerall, Luke	0	1	0.5	-	0.5-1	-	-	-	-	-	-
13 Jackson, Ronald	0	0	0.0	-	-	-	-	1-0	-	-	-
Totals	27	12	33.0	2.0-11	10.0-31	1	1-0	2-0	0	0	5
# Milan	Solo			Sacks-Yds	TFL-Yds	FF	FR-Yds	Int-Yds	BrUp	Blks	QBH
# Milan 1 Brown, Anthony	Solo 8	Ast 3	Total 9.5	Sacks-Yds -	TFL-Yds -	FF 1	FR-Yds -	Int-Yds -	BrUp 1	Blks -	QBH -
			9.5 6.5	Sacks-Yds - -	TFL-Yds - -	FF 1 1	FR-Yds - -	Int-Yds - -	BrUp 1	Blks - -	<u>QBH</u> - -
1 Brown, Anthony	8	3	9.5	Sacks-Yds - - -	TFL-Yds - - 0.5-1	FF 1 1	FR-Yds - - -	Int-Yds - - -	BrUp 1 -	Blks - -	QBH - -
1 Brown, Anthony9 Barham, A.J.	8 4	3 5 2 4	9.5 6.5 6.0 6.0	Sacks-Yds - - - -	-	FF 1 1 -	FR-Yds - - - -	Int-Yds - - - -	BrUp 1 - -	Blks - - - -	QBH - - - 1
 Brown, Anthony Barham, A.J. Smith, DJ Lockhart, T. Roberson, Seth 	8 4 5	3 5 2 4 3	9.5 6.5 6.0 6.0 5.5	Sacks-Yds - - - - -	- - 0.5-1	FF 1 1 - -	FR-Yds - - - - -	Int-Yds - - - -	BrUp 1 - - 1	Blks - - - -	-
 Brown, Anthony Barham, A.J. Smith, DJ Lockhart, T. Roberson, Seth Williamson, O. 	8 4 5 4 4	3 5 2 4 3 2	9.5 6.5 6.0 6.0 5.5 5.0	Sacks-Yds - - - - - -	- 0.5-1 2.0-4 -	FF 1 1 - -	- - - - -	Int-Yds - - - - - -	1 - - -	Blks	-
 Brown, Anthony Barham, A.J. Smith, DJ Lockhart, T. Roberson, Seth Williamson, O. Spinks, Trey 	8 4 5 4 4 4 3	3 5 2 4 3 2 3	9.5 6.5 6.0 6.0 5.5 5.0 4.5	Sacks-Yds - - - - - - -	- 0.5-1 2.0-4 - - 0.5-1	FF 1 1 - - -	FR-Yds 1-0	Int-Yds	1 - - -	Blks	-
 Brown, Anthony Barham, A.J. Smith, DJ Lockhart, T. Roberson, Seth Williamson, O. Spinks, Trey Walker, Jaylen 	8 4 5 4 4 4 3 2	3 5 2 4 3 2 3	9.5 6.5 6.0 6.0 5.5 5.0 4.5 3.5	Sacks-Yds	- 0.5-1 2.0-4 -	FF 1 1	- - - - -	Int-Yds	1 - - -	Blks	-
 Brown, Anthony Barham, A.J. Smith, DJ Lockhart, T. Roberson, Seth Williamson, O. Spinks, Trey Walker, Jaylen Cunningham, J. 	8 4 5 4 4 4 3 2	3 5 2 4 3 2 3	9.5 6.5 6.0 6.0 5.5 5.0 4.5 3.5 2.5	Sacks-Yds	- 0.5-1 2.0-4 - - 0.5-1	FF 1 1	- - - - -	Int-Yds	1 - - -	Blks	-
 Brown, Anthony Barham, A.J. Smith, DJ Lockhart, T. Roberson, Seth Williamson, O. Spinks, Trey Walker, Jaylen Cunningham, J. Ballard, Steven 	8 4 5 4 4 3 2 1	3 5 2 4 3 2 3 3 3 0	9.5 6.5 6.0 6.0 5.5 5.0 4.5 3.5 2.5 2.0	Sacks-Yds	- 0.5-1 2.0-4 - - 0.5-1	FF 1 1	- - - - -	Int-Yds	1 - - -	Blks	-
 Brown, Anthony Barham, A.J. Smith, DJ Lockhart, T. Roberson, Seth Williamson, O. Spinks, Trey Walker, Jaylen Cunningham, J. Ballard, Steven White, Canaan 	8 4 5 4 4 3 2 1 2	3 5 2 4 3 2 3 3 3 0	9.5 6.5 6.0 6.0 5.5 5.0 4.5 3.5 2.5 2.0	- - - - - -	- 0.5-1 2.0-4 - - 0.5-1	FF 1 1	- - - - -	Int-Yds	1 - - -	Blks	-
 Brown, Anthony Barham, A.J. Smith, DJ Lockhart, T. Roberson, Seth Williamson, O. Spinks, Trey Walker, Jaylen Cunningham, J. Ballard, Steven White, Canaan Rodgers, Isaac 	8 4 5 4 4 4 3 2 1 2 1	3 5 2 4 3 2 3 3 3 0 1	9.5 6.5 6.0 6.0 5.5 5.0 4.5 3.5 2.5 2.0 1.5	- - - - - -	- 0.5-1 2.0-4 - 0.5-1 1.5-2 - -	FF 1 1 1	- - - - -	Int-Yds	1 - - -	Blks	-
 Brown, Anthony Barham, A.J. Smith, DJ Lockhart, T. Roberson, Seth Williamson, O. Spinks, Trey Walker, Jaylen Cunningham, J. Ballard, Steven White, Canaan 	8 4 5 4 4 3 2 1 2	3 5 2 4 3 2 3 3 3 0	9.5 6.5 6.0 6.0 5.5 5.0 4.5 3.5 2.5 2.0	- - - - - -	- 0.5-1 2.0-4 - - 0.5-1	FF 1 1 2	- - - - -	Int-Yds	1 - - -	Blks	-

Drive Chart (By Team) (Final) Alcoa vs Milan (Dec 4, 2020 at Cookeville, Tenn.)

		_	Drive S	tarted	_	Drive	e Ended	Consum	ned
Team	Qtr	Spot	Time	Obtained	Spot	Time	How lost	PI - Yds	TOP
ALCOA	1st	A22	12:00	Kickoff	MOO	06:41	*TOUCHDOWN	10 - 78	5:19 .
ALCOA		A45	04:45	Punt	MOO	02:27	*TOUCHDOWN	6 - 55	2:18.
ALCOA		A41	00:15	Punt	MOO	11:53	*TOUCHDOWN	3 - 59	0:22
ALCOA	2nd	A39	10:31	Punt	A31	10:22	Fumble	1 - (8)	0:09
ALCOA		A03	08:58	Interception	M41	03:17	Punt	13 - 56	5:41
ALCOA		M43	00:47	Downs	MO4	00:00	End of half	8 - 39	0:47 .
ALCOA	3rd	M40	11:53	Fumble	M37	10:17	Punt	3 - 3	1:36
ALCOA		A24	07:17	Interception	MOO	00:52	*TOUCHDOWN	13 - 76	6:25.
ALCOA	4th	A45	12:00	Punt	A48	09:45	Punt	3 - 3	2:15
ALCOA		A31	07:20	Punt	MOO	02:52	*TOUCHDOWN	8 - 69	4:28
ALCOA		A41	00:00	Punt	A41	00:00	End of half	0 - 0	0:00

	1st	2nd	3rd	4th	1st	2nd	
Alcoa	Qtr	Qtr	Qtr	Qtr	Half	Half	Total
Time of possession	07:52	06:44	08:01	06:43	14:36	14:44	29:20
3rd down conversions	3-3	2-5	2-3	1-2	5-8	3-5	8-13
Average field position	A36	A33	A42	A38	A34	A40	A36
4th down conversions	0-0	2-2	0-0	0-0	2-2	0-0	2-2

			Drive St	tarted		Drive	e Ended	Consum	ned
Team	Qtr	Spot	Time	Obtained	Spot	Time	How lost	PI - Yds	TOP
MILAN	1st	80M	06:36	Kickoff	M17	04:45	Punt	3 - 9	1:51
MILAN		M25	02:21	Kickoff	M26	00:15	Punt	3 - 1	2:06
MILAN	2nd	M33	11:53	Kickoff	M35	10:31	Punt	3 - 2	1:22
MILAN		A31	10:22	Fumble	A32	08:58	Interception	3 - (1)	1:24
MILAN		M20	03:17	Punt	M43	00:47	Downs	6 - 23	2:30
MILAN	3rd	M37	12:00	Kickoff	M40	11:53	Fumble	0 - 3	0:07
MILAN		M20	10:17	Punt	A37	07:17	Interception	7 - 43	3:00
MILAN		M24	00:45	Kickoff	M18	00:00	Punt	3 - (6)	0:45
MILAN	4th	M19	09:45	Punt	M34	07:20	Punt	5 - 15	2:25
MILAN		M21	02:44	Kickoff	M15	00:00	Punt	3 - (6)	2:44

	1st	2nd	3rd	4th	1st	2nd	
Milan	Qtr	Qtr	Qtr	Qtr	Half	Half	Total
Time of possession	04:08	05:16	03:52	05:17	09:24	09:09	18:33
3rd down conversions	0-2	0-3	1-3	0-2	0-5	1-5	1-10
Average field position	M16	M40	M22	M20	M31	M21	M26
4th down conversions	0-0	0-1	0-0	0-0	0-1	0-0	0-1

Drive Chart (By Quarter) (Final) Alcoa vs Milan (Dec 4, 2020 at Cookeville, Tenn.)

			Drive St	tarted		Driv	e Ended	Consum	ned
Team	Qtr	Spot	Time	Obtained	Spot	Time	How lost	PI - Yds	TOP
ALCOA	1st	A22	12:00	Kickoff	MOO	06:41	*TOUCHDOWN	10 - 78	5:19 .
MILAN		M08	06:36	Kickoff	M17	04:45	Punt	3 - 9	1:51
ALCOA		A45	04:45	Punt	MOO	02:27	*TOUCHDOWN	6 - 55	2:18.
MILAN		M25	02:21	Kickoff	M26	00:15	Punt	3 - 1	2:06
ALCOA		A41	00:15	Punt	MOO	11:53	*TOUCHDOWN	3 - 59	0:22
MILAN	2nd	M33	11:53	Kickoff	M35	10:31	Punt	3 - 2	1:22
ALCOA		A39	10:31	Punt	A31	10:22	Fumble	1 - (8)	0:09
MILAN		A31	10:22	Fumble	A32	08:58	Interception	3 - (1)	1:24
ALCOA		A03	08:58	Interception	M41	03:17	Punt	13 - 56	5:41
MILAN		M20	03:17	Punt	M43	00:47	Downs	6 - 23	2:30
ALCOA		M43	00:47	Downs	MO4	00:00	End of half	8 - 39	0:47 .
MILAN	3rd	M37	12:00	Kickoff	M40	11:53	Fumble	0 - 3	0:07
ALCOA		M40	11:53	Fumble	M37	10:17	Punt	3 - 3	1:36
MILAN		M20	10:17	Punt	A37	07:17	Interception	7 - 43	3:00
ALCOA		A24	07:17	Interception	MOO	00:52	*TOUCHDOWN	13 - 76	6:25 .
MILAN		M24	00:45	Kickoff	M18	00:00	Punt	3 - (6)	0:45
ALCOA	4th	A45	12:00	Punt	A48	09:45	Punt	3 - 3	2:15
MILAN		M19	09:45	Punt	M34	07:20	Punt	5 - 15	2:25
ALCOA		A31	07:20	Punt	MOO	02:52	*TOUCHDOWN	8 - 69	4:28
MILAN		M21	02:44	Kickoff	M15	00:00	Punt	3 - (6)	2:44
ALCOA		A41	00:00	Punt	A41	00:00	End of half	0 - 0	0:00

Play-by-Play Summary (1st quarter) Alcoa vs Milan (Dec 4, 2020 at Cookeville, Tenn.)

Captains		ofers shales. Along will reasily a defend north goal	
Milan wil	ins toss & de	fers choice; Alcoa will receive, defend north goal	
1-10	Alcoa 40	MILAN ball on MILAN40.	
		Westbrooks, A. kickoff 53 yards to the ALCOA7, Jackson, Ronald return 15 yards to the ALCOA22 (Spinks, Trey).	
	Alcoa 22	Sankey, Ahmauud rush for 1 yard to the ALCOA23 (Lockhart, T.).	
	Alcoa 23	PENALTY ALCOA false start 5 yards to the ALCOA18.	
	Alcoa 18	Buckles, Caden rush for 5 yards to the ALCOA23 (Cunningham, J.).	
3-9	Alcoa 23	Buckles, Caden pass complete to Sankey, Ahmauud for 22 yards to the ALCOA45, 1ST DOWN	P1
		ALCOA, out-of-bounds (Williamson, O.).	
1-10	Alcoa 45	Buckles, Caden pass complete to Anderson, B. for 2 yards to the ALCOA47 (Smith,	
		DJ;Roberson, Seth).	
	Alcoa 47	Sankey, Ahmauud rush for 2 yards to the ALCOA49 (Brown, Anthony).	
3-6	Alcoa 49	Buckles, Caden rush for 8 yards to the MILAN43, 1ST DOWN ALCOA (Williamson, O.; Barham,	R2
4 40		A.J.).	
	Milan 43	Buckles, Caden rush for 4 yards to the MILAN39 (Walker, Jaylen; Roberson, Seth).	D.0
2-6	Milan 39	Buckles, Caden pass complete to Anderson, B. for 33 yards to the MILAN6, 1ST DOWN ALCOA	P3
1-G	Milan 06	(Smith, DJ). Sankey, Ahmauud rush for 4 yards to the MILAN2, out-of-bounds (Smith, DJ).	
	Milan 02	Sankey, Ahmauud rush for 2 yards to the MILANO, TOUCHDOWN, clock 06:41.	
	Milan 03	Foley, Jett kick attempt failed.	
<u> </u>	William 00	Alcoa 6, Milan 0	
		10 plays, 78 yards, 5:24	
		Foley, Jett kickoff 52 yards to the MILAN8, Townsend, Jace return 0 yards to the MILAN8.	
ALL ANL			
VIILAIN	drive start	at 06:36.	
1	-10 Milan 0	8 Brown, Anthony rush for 4 yards to the MILAN12 (Burden, Camden).	
1		Brown, Anthony rush for 4 yards to the MILAN12 (Burden, Camden). Sullivan, H. rush for 1 yard to the MILAN13 (Burden, Camden).	
1 2	-10 Milan C 2-6 Milan 1 3-5 Milan 1	Brown, Anthony rush for 4 yards to the MILAN12 (Burden, Camden). Sullivan, H. rush for 1 yard to the MILAN13 (Burden, Camden). Easley, G. rush for 4 yards to the MILAN17 (Newman, Major).	
1 2 3	-10 Milan C !-6 Milan 1	Brown, Anthony rush for 4 yards to the MILAN12 (Burden, Camden). Sullivan, H. rush for 1 yard to the MILAN13 (Burden, Camden). Easley, G. rush for 4 yards to the MILAN17 (Newman, Major). Westbrooks, A. punt 38 yards to the ALCOA45, downed.	
1 2 3 4	-10 Milan 0 -6 Milan 1 -5 Milan 1 -1 Milan 1	Brown, Anthony rush for 4 yards to the MILAN12 (Burden, Camden). Sullivan, H. rush for 1 yard to the MILAN13 (Burden, Camden). Easley, G. rush for 4 yards to the MILAN17 (Newman, Major). Westbrooks, A. punt 38 yards to the ALCOA45, downed. 3 plays, 9 yards, 1:51	
1 2 3 4 LCOA	-10 Milan C 2-6 Milan 1 3-5 Milan 1 -1 Milan 1 drive start	Brown, Anthony rush for 4 yards to the MILAN12 (Burden, Camden). Sullivan, H. rush for 1 yard to the MILAN13 (Burden, Camden). Easley, G. rush for 4 yards to the MILAN17 (Newman, Major). Westbrooks, A. punt 38 yards to the ALCOA45, downed. 3 plays, 9 yards, 1:51 at 04:45.	
1 2 3 4 ALCOA (1-10	-10 Milan C 2-6 Milan 1 3-5 Milan 1 -1 Milan 1 drive start Alcoa 45	Brown, Anthony rush for 4 yards to the MILAN12 (Burden, Camden). Sullivan, H. rush for 1 yard to the MILAN13 (Burden, Camden). Easley, G. rush for 4 yards to the MILAN17 (Newman, Major). Westbrooks, A. punt 38 yards to the ALCOA45, downed. 3 plays, 9 yards, 1:51 at 04:45. Sankey, Ahmauud rush for 1 yard to the ALCOA46 (Roberson, Seth; Lockhart, T.).	
1 2 3 4 ALCOA (1-10	-10 Milan C 2-6 Milan 1 3-5 Milan 1 -1 Milan 1 drive start	Brown, Anthony rush for 4 yards to the MILAN12 (Burden, Camden). Sullivan, H. rush for 1 yard to the MILAN13 (Burden, Camden). Easley, G. rush for 4 yards to the MILAN17 (Newman, Major). Westbrooks, A. punt 38 yards to the ALCOA45, downed. 3 plays, 9 yards, 1:51 at 04:45. Sankey, Ahmauud rush for 1 yard to the ALCOA46 (Roberson, Seth; Lockhart, T.). Buckles, Caden pass complete to Burden, Camden for 8 yards to the MILAN46, out-of-bounds	
1 2 3 4 ALCOA (1-10 2-9	-10 Milan C 2-6 Milan 1 3-5 Milan 1 3-1 Milan 1 drive start Alcoa 45 Alcoa 46	Brown, Anthony rush for 4 yards to the MILAN12 (Burden, Camden). Sullivan, H. rush for 1 yard to the MILAN13 (Burden, Camden). Easley, G. rush for 4 yards to the MILAN17 (Newman, Major). Westbrooks, A. punt 38 yards to the ALCOA45, downed. 3 plays, 9 yards, 1:51 at 04:45. Sankey, Ahmauud rush for 1 yard to the ALCOA46 (Roberson, Seth; Lockhart, T.). Buckles, Caden pass complete to Burden, Camden for 8 yards to the MILAN46, out-of-bounds (Williamson, O.).	
1 2 3 4 LCOA (1-10 2-9 3-1	-10 Milan C 2-6 Milan 1 3-5 Milan 1 3-1 Milan 1 drive start Alcoa 45 Alcoa 46 Milan 46	Brown, Anthony rush for 4 yards to the MILAN12 (Burden, Camden). Sullivan, H. rush for 1 yard to the MILAN13 (Burden, Camden). Easley, G. rush for 4 yards to the MILAN17 (Newman, Major). Westbrooks, A. punt 38 yards to the ALCOA45, downed. 3 plays, 9 yards, 1:51 at 04:45. Sankey, Ahmauud rush for 1 yard to the ALCOA46 (Roberson, Seth; Lockhart, T.). Buckles, Caden pass complete to Burden, Camden for 8 yards to the MILAN46, out-of-bounds (Williamson, O.). Timeout Alcoa, clock 04:01.	
1 2 3 4 ALCOA (1-10 2-9 3-1 3-1	-10 Milan C 2-6 Milan 1 3-5 Milan 1 3-1 Milan 1 drive start Alcoa 45 Alcoa 46 Milan 46 Milan 46	Brown, Anthony rush for 4 yards to the MILAN12 (Burden, Camden). Sullivan, H. rush for 1 yard to the MILAN13 (Burden, Camden). Easley, G. rush for 4 yards to the MILAN17 (Newman, Major). Westbrooks, A. punt 38 yards to the ALCOA45, downed. 3 plays, 9 yards, 1:51 at 04:45. Sankey, Ahmauud rush for 1 yard to the ALCOA46 (Roberson, Seth; Lockhart, T.). Buckles, Caden pass complete to Burden, Camden for 8 yards to the MILAN46, out-of-bounds (Williamson, O.). Timeout Alcoa, clock 04:01. Burden, Camden rush for 1 yard to the MILAN45, 1ST DOWN ALCOA (Lockhart, T.; Barham, A.J.).	R4
1 2 3 4 ALCOA (1-10 2-9 3-1 3-1 1-10	-10 Milan C 2-6 Milan 1 3-5 Milan 1 3-1 Milan 1 drive start Alcoa 45 Alcoa 46 Milan 46 Milan 46 Milan 45	Brown, Anthony rush for 4 yards to the MILAN12 (Burden, Camden). Sullivan, H. rush for 1 yard to the MILAN13 (Burden, Camden). Easley, G. rush for 4 yards to the MILAN17 (Newman, Major). Westbrooks, A. punt 38 yards to the ALCOA45, downed. 3 plays, 9 yards, 1:51 at 04:45. Sankey, Ahmauud rush for 1 yard to the ALCOA46 (Roberson, Seth; Lockhart, T.). Buckles, Caden pass complete to Burden, Camden for 8 yards to the MILAN46, out-of-bounds (Williamson, O.). Timeout Alcoa, clock 04:01. Burden, Camden rush for 1 yard to the MILAN45, 1ST DOWN ALCOA (Lockhart, T.; Barham, A.J.). Sankey, Ahmauud rush for 6 yards to the MILAN39 (Roberson, Seth).	
1 2 3 4 3 4 1-10 2-9 3-1 3-1 1-10	-10 Milan C 2-6 Milan 1 3-5 Milan 1 3-1 Milan 1 drive start Alcoa 45 Alcoa 46 Milan 46 Milan 46	Brown, Anthony rush for 4 yards to the MILAN12 (Burden, Camden). Sullivan, H. rush for 1 yard to the MILAN13 (Burden, Camden). Easley, G. rush for 4 yards to the MILAN17 (Newman, Major). Westbrooks, A. punt 38 yards to the ALCOA45, downed. 3 plays, 9 yards, 1:51 at 04:45. Sankey, Ahmauud rush for 1 yard to the ALCOA46 (Roberson, Seth; Lockhart, T.). Buckles, Caden pass complete to Burden, Camden for 8 yards to the MILAN46, out-of-bounds (Williamson, O.). Timeout Alcoa, clock 04:01. Burden, Camden rush for 1 yard to the MILAN45, 1ST DOWN ALCOA (Lockhart, T.; Barham, A.J.). Sankey, Ahmauud rush for 6 yards to the MILAN39 (Roberson, Seth). Buckles, Caden pass complete to Anderson, B. for 38 yards to the MILAN1, 1ST DOWN ALCOA	
1 2 3 4 3 4 3 1-10 2-9 3-1 3-1 1-10 2-4	-10 Milan C 2-6 Milan 1 3-5 Milan 1 3-1 Milan 1 drive start Alcoa 45 Alcoa 46 Milan 46 Milan 46 Milan 45 Milan 39	Brown, Anthony rush for 4 yards to the MILAN12 (Burden, Camden). Sullivan, H. rush for 1 yard to the MILAN13 (Burden, Camden). Easley, G. rush for 4 yards to the MILAN17 (Newman, Major). Westbrooks, A. punt 38 yards to the ALCOA45, downed. 3 plays, 9 yards, 1:51 at 04:45. Sankey, Ahmauud rush for 1 yard to the ALCOA46 (Roberson, Seth; Lockhart, T.). Buckles, Caden pass complete to Burden, Camden for 8 yards to the MILAN46, out-of-bounds (Williamson, O.). Timeout Alcoa, clock 04:01. Burden, Camden rush for 1 yard to the MILAN45, 1ST DOWN ALCOA (Lockhart, T.; Barham, A.J.). Sankey, Ahmauud rush for 6 yards to the MILAN39 (Roberson, Seth). Buckles, Caden pass complete to Anderson, B. for 38 yards to the MILAN1, 1ST DOWN ALCOA (Brown, Anthony).	
1 2 3 4 LCOA (1-10 2-9 3-1 3-1 1-10 2-4 1-G	-10 Milan C 2-6 Milan 1 3-5 Milan 1 -1 Milan 1 drive start Alcoa 45 Alcoa 46 Milan 46 Milan 46 Milan 45 Milan 39	Brown, Anthony rush for 4 yards to the MILAN12 (Burden, Camden). Sullivan, H. rush for 1 yard to the MILAN13 (Burden, Camden). Easley, G. rush for 4 yards to the MILAN17 (Newman, Major). Westbrooks, A. punt 38 yards to the ALCOA45, downed. 3 plays, 9 yards, 1:51 at 04:45. Sankey, Ahmauud rush for 1 yard to the ALCOA46 (Roberson, Seth; Lockhart, T.). Buckles, Caden pass complete to Burden, Camden for 8 yards to the MILAN46, out-of-bounds (Williamson, O.). Timeout Alcoa, clock 04:01. Burden, Camden rush for 1 yard to the MILAN45, 1ST DOWN ALCOA (Lockhart, T.; Barham, A.J.). Sankey, Ahmauud rush for 6 yards to the MILAN39 (Roberson, Seth). Buckles, Caden pass complete to Anderson, B. for 38 yards to the MILAN1, 1ST DOWN ALCOA (Brown, Anthony). Sankey, Ahmauud rush for 1 yard to the MILAN0, TOUCHDOWN, clock 02:27.	
1 2 3 4 3 4 3 4 3 1-10 2-9 3-1 3-1 1-10 2-4 1-G	-10 Milan C 2-6 Milan 1 3-5 Milan 1 3-1 Milan 1 4 drive start Alcoa 45 Alcoa 46 Milan 46 Milan 46 Milan 45 Milan 39 Milan 01	Brown, Anthony rush for 4 yards to the MILAN12 (Burden, Camden). Sullivan, H. rush for 1 yard to the MILAN13 (Burden, Camden). Easley, G. rush for 4 yards to the MILAN17 (Newman, Major). Westbrooks, A. punt 38 yards to the ALCOA45, downed. 3 plays, 9 yards, 1:51 at 04:45. Sankey, Ahmauud rush for 1 yard to the ALCOA46 (Roberson, Seth; Lockhart, T.). Buckles, Caden pass complete to Burden, Camden for 8 yards to the MILAN46, out-of-bounds (Williamson, O.). Timeout Alcoa, clock 04:01. Burden, Camden rush for 1 yard to the MILAN45, 1ST DOWN ALCOA (Lockhart, T.; Barham, A.J.). Sankey, Ahmauud rush for 6 yards to the MILAN39 (Roberson, Seth). Buckles, Caden pass complete to Anderson, B. for 38 yards to the MILAN1, 1ST DOWN ALCOA (Brown, Anthony). Sankey, Ahmauud rush for 1 yard to the MILAN0, TOUCHDOWN, clock 02:27. Foley, Jett kick attempt good.	
1 2 3 4 ALCOA (1-10 2-9 3-1 3-1 1-10 2-4 1-G	-10 Milan C 2-6 Milan 1 3-5 Milan 1 -1 Milan 1 drive start Alcoa 45 Alcoa 46 Milan 46 Milan 46 Milan 45 Milan 39	Brown, Anthony rush for 4 yards to the MILAN12 (Burden, Camden). Sullivan, H. rush for 1 yard to the MILAN13 (Burden, Camden). Easley, G. rush for 4 yards to the MILAN17 (Newman, Major). Westbrooks, A. punt 38 yards to the ALCOA45, downed. 3 plays, 9 yards, 1:51 at 04:45. Sankey, Ahmauud rush for 1 yard to the ALCOA46 (Roberson, Seth; Lockhart, T.). Buckles, Caden pass complete to Burden, Camden for 8 yards to the MILAN46, out-of-bounds (Williamson, O.). Timeout Alcoa, clock 04:01. Burden, Camden rush for 1 yard to the MILAN45, 1ST DOWN ALCOA (Lockhart, T.; Barham, A.J.). Sankey, Ahmauud rush for 6 yards to the MILAN39 (Roberson, Seth). Buckles, Caden pass complete to Anderson, B. for 38 yards to the MILAN1, 1ST DOWN ALCOA (Brown, Anthony). Sankey, Ahmauud rush for 1 yard to the MILAN0, TOUCHDOWN, clock 02:27. Foley, Jett kick attempt good. Alcoa 13, Milan 0	
1 2 3 4 ALCOA 0 1-10 2-9 3-1 3-1 1-10 2-4 1-G	-10 Milan C 2-6 Milan 1 3-5 Milan 1 -1 Milan 1 drive start Alcoa 45 Alcoa 46 Milan 46 Milan 46 Milan 45 Milan 39	Brown, Anthony rush for 4 yards to the MILAN12 (Burden, Camden). Sullivan, H. rush for 1 yard to the MILAN13 (Burden, Camden). Easley, G. rush for 4 yards to the MILAN17 (Newman, Major). Westbrooks, A. punt 38 yards to the ALCOA45, downed. 3 plays, 9 yards, 1:51 at 04:45. Sankey, Ahmauud rush for 1 yard to the ALCOA46 (Roberson, Seth; Lockhart, T.). Buckles, Caden pass complete to Burden, Camden for 8 yards to the MILAN46, out-of-bounds (Williamson, O.). Timeout Alcoa, clock 04:01. Burden, Camden rush for 1 yard to the MILAN45, 1ST DOWN ALCOA (Lockhart, T.; Barham, A.J.). Sankey, Ahmauud rush for 6 yards to the MILAN39 (Roberson, Seth). Buckles, Caden pass complete to Anderson, B. for 38 yards to the MILAN1, 1ST DOWN ALCOA (Brown, Anthony). Sankey, Ahmauud rush for 1 yard to the MILAN0, TOUCHDOWN, clock 02:27. Foley, Jett kick attempt good. Alcoa 13, Milan 0 6 plays, 55 yards, 2:24	
1 2 3 4 ALCOA (1-10 2-9 3-1 3-1 1-10 2-4 1-G	-10 Milan C 2-6 Milan 1 3-5 Milan 1 -1 Milan 1 drive start Alcoa 45 Alcoa 46 Milan 46 Milan 46 Milan 45 Milan 39	Brown, Anthony rush for 4 yards to the MILAN12 (Burden, Camden). Sullivan, H. rush for 1 yard to the MILAN13 (Burden, Camden). Easley, G. rush for 4 yards to the MILAN17 (Newman, Major). Westbrooks, A. punt 38 yards to the ALCOA45, downed. 3 plays, 9 yards, 1:51 at 04:45. Sankey, Ahmauud rush for 1 yard to the ALCOA46 (Roberson, Seth; Lockhart, T.). Buckles, Caden pass complete to Burden, Camden for 8 yards to the MILAN46, out-of-bounds (Williamson, O.). Timeout Alcoa, clock 04:01. Burden, Camden rush for 1 yard to the MILAN45, 1ST DOWN ALCOA (Lockhart, T.; Barham, A.J.). Sankey, Ahmauud rush for 6 yards to the MILAN39 (Roberson, Seth). Buckles, Caden pass complete to Anderson, B. for 38 yards to the MILAN1, 1ST DOWN ALCOA (Brown, Anthony). Sankey, Ahmauud rush for 1 yard to the MILAN0, TOUCHDOWN, clock 02:27. Foley, Jett kick attempt good. Alcoa 13, Milan 0 6 plays, 55 yards, 2:24 Foley, Jett kickoff 40 yards to the MILAN20, Townsend, Jace return 5 yards to the MILAN25	
1 2 3 4 ALCOA (1-10 2-9 3-1 3-1 1-10 2-4 1-G 1-G	-10 Milan C 2-6 Milan 1 3-5 Milan 1 3-1 Milan 1 4 drive start Alcoa 45 Alcoa 46 Milan 46 Milan 46 Milan 45 Milan 39 Milan 01 Milan 03	Brown, Anthony rush for 4 yards to the MILAN12 (Burden, Camden). Sullivan, H. rush for 1 yard to the MILAN13 (Burden, Camden). Easley, G. rush for 4 yards to the MILAN17 (Newman, Major). Westbrooks, A. punt 38 yards to the ALCOA45, downed. 3 plays, 9 yards, 1:51 at 04:45. Sankey, Ahmauud rush for 1 yard to the ALCOA46 (Roberson, Seth; Lockhart, T.). Buckles, Caden pass complete to Burden, Camden for 8 yards to the MILAN46, out-of-bounds (Williamson, O.). Timeout Alcoa, clock 04:01. Burden, Camden rush for 1 yard to the MILAN45, 1ST DOWN ALCOA (Lockhart, T.; Barham, A.J.). Sankey, Ahmauud rush for 6 yards to the MILAN39 (Roberson, Seth). Buckles, Caden pass complete to Anderson, B. for 38 yards to the MILAN1, 1ST DOWN ALCOA (Brown, Anthony). Sankey, Ahmauud rush for 1 yard to the MILAN0, TOUCHDOWN, clock 02:27. Foley, Jett kick attempt good. Alcoa 13, Milan 0 6 plays, 55 yards, 2:24 Foley, Jett kickoff 40 yards to the MILAN20, Townsend, Jace return 5 yards to the MILAN25 (Harris, Jordan).	
1 2 3 4 4 ALCOA (1-10 2-9 3-1 1-10 2-4 1-G 1-G	-10 Milan C 2-6 Milan 1 3-5 Milan 1 -1 Milan 1 drive start Alcoa 45 Alcoa 46 Milan 46 Milan 46 Milan 45 Milan 39	Brown, Anthony rush for 4 yards to the MILAN12 (Burden, Camden). Sullivan, H. rush for 1 yard to the MILAN13 (Burden, Camden). Easley, G. rush for 4 yards to the MILAN17 (Newman, Major). Westbrooks, A. punt 38 yards to the ALCOA45, downed. 3 plays, 9 yards, 1:51 at 04:45. Sankey, Ahmauud rush for 1 yard to the ALCOA46 (Roberson, Seth; Lockhart, T.). Buckles, Caden pass complete to Burden, Camden for 8 yards to the MILAN46, out-of-bounds (Williamson, O.). Timeout Alcoa, clock 04:01. Burden, Camden rush for 1 yard to the MILAN45, 1ST DOWN ALCOA (Lockhart, T.; Barham, A.J.). Sankey, Ahmauud rush for 6 yards to the MILAN39 (Roberson, Seth). Buckles, Caden pass complete to Anderson, B. for 38 yards to the MILAN1, 1ST DOWN ALCOA (Brown, Anthony). Sankey, Ahmauud rush for 1 yard to the MILAN0, TOUCHDOWN, clock 02:27. Foley, Jett kick attempt good. Alcoa 13, Milan 0 6 plays, 55 yards, 2:24 Foley, Jett kickoff 40 yards to the MILAN20, Townsend, Jace return 5 yards to the MILAN25 (Harris, Jordan). at 02:21.	
1 2 3 4 4 ALCOA (1-10 2-9 3-1 1-10 2-4 1-G 1-G	-10 Milan C 2-6 Milan 1 3-5 Milan 1 3-1 Milan 1 4-1 Milan 1 4-1 Milan 4 4-5 Alcoa 46 Milan 46 Milan 46 Milan 45 Milan 39 Milan 01 Milan 03	Brown, Anthony rush for 4 yards to the MILAN12 (Burden, Camden). Sullivan, H. rush for 1 yard to the MILAN13 (Burden, Camden). Easley, G. rush for 4 yards to the MILAN17 (Newman, Major). Westbrooks, A. punt 38 yards to the ALCOA45, downed. 3 plays, 9 yards, 1:51 at 04:45. Sankey, Ahmauud rush for 1 yard to the ALCOA46 (Roberson, Seth; Lockhart, T.). Buckles, Caden pass complete to Burden, Camden for 8 yards to the MILAN46, out-of-bounds (Williamson, O.). Timeout Alcoa, clock 04:01. Burden, Camden rush for 1 yard to the MILAN45, 1ST DOWN ALCOA (Lockhart, T.; Barham, A.J.). Sankey, Ahmauud rush for 6 yards to the MILAN39 (Roberson, Seth). Buckles, Caden pass complete to Anderson, B. for 38 yards to the MILAN1, 1ST DOWN ALCOA (Brown, Anthony). Sankey, Ahmauud rush for 1 yard to the MILAN0, TOUCHDOWN, clock 02:27. Foley, Jett kick attempt good. Alcoa 13, Milan 0 6 plays, 55 yards, 2:24 Foley, Jett kickoff 40 yards to the MILAN20, Townsend, Jace return 5 yards to the MILAN25 (Harris, Jordan). at 02:21. Easley, G. rush for 1 yard to the MILAN26 (Burden, Camden; Tyson, Solomon).	
1 2 3 4 4 ALCOA 6 1-10 2-9 3-1 3-1 1-10 2-4 1-G 1-G	-10 Milan Control Milan 1 Milan 46 Milan 46 Milan 46 Milan 45 Milan 39 Milan 01 Milan 03 Milan 01 Milan 03 Milan 2	Brown, Anthony rush for 4 yards to the MILAN12 (Burden, Camden). Sullivan, H. rush for 1 yard to the MILAN13 (Burden, Camden). Easley, G. rush for 4 yards to the MILAN17 (Newman, Major). Westbrooks, A. punt 38 yards to the ALCOA45, downed. 3 plays, 9 yards, 1:51 at 04:45. Sankey, Ahmauud rush for 1 yard to the ALCOA46 (Roberson, Seth; Lockhart, T.). Buckles, Caden pass complete to Burden, Camden for 8 yards to the MILAN46, out-of-bounds (Williamson, O.). Timeout Alcoa, clock 04:01. Burden, Camden rush for 1 yard to the MILAN45, 1ST DOWN ALCOA (Lockhart, T.; Barham, A.J.). Sankey, Ahmauud rush for 6 yards to the MILAN39 (Roberson, Seth). Buckles, Caden pass complete to Anderson, B. for 38 yards to the MILAN1, 1ST DOWN ALCOA (Brown, Anthony). Sankey, Ahmauud rush for 1 yard to the MILAN0, TOUCHDOWN, clock 02:27. Foley, Jett kick attempt good. Alcoa 13, Milan 0 6 plays, 55 yards, 2:24 Foley, Jett kickoff 40 yards to the MILAN20, Townsend, Jace return 5 yards to the MILAN25 (Harris, Jordan). at 02:21. Easley, G. rush for 1 yard to the MILAN26 (Burden, Camden; Tyson, Solomon). Easley, G. rush for loss of 3 yards to the MILAN23 (Harris, Jordan).	
1 2 3 4 4 ALCOA 6 1-10 2-9 3-1 3-1 1-10 2-4 1-G 1-G	-10 Milan C 2-6 Milan 1 3-5 Milan 1 -1 Milan 1 drive start Alcoa 45 Alcoa 46 Milan 46 Milan 46 Milan 45 Milan 39 Milan 01 Milan 03	Brown, Anthony rush for 4 yards to the MILAN12 (Burden, Camden). Sullivan, H. rush for 1 yard to the MILAN13 (Burden, Camden). Easley, G. rush for 4 yards to the MILAN17 (Newman, Major). Westbrooks, A. punt 38 yards to the ALCOA45, downed. 3 plays, 9 yards, 1:51 at 04:45. Sankey, Ahmauud rush for 1 yard to the ALCOA46 (Roberson, Seth;Lockhart, T.). Buckles, Caden pass complete to Burden, Camden for 8 yards to the MILAN46, out-of-bounds (Williamson, O.). Timeout Alcoa, clock 04:01. Burden, Camden rush for 1 yard to the MILAN45, 1ST DOWN ALCOA (Lockhart, T.;Barham, A.J.). Sankey, Ahmauud rush for 6 yards to the MILAN39 (Roberson, Seth). Buckles, Caden pass complete to Anderson, B. for 38 yards to the MILAN1, 1ST DOWN ALCOA (Brown, Anthony). Sankey, Ahmauud rush for 1 yard to the MILAN0, TOUCHDOWN, clock 02:27. Foley, Jett kick attempt good. Alcoa 13, Milan 0 6 plays, 55 yards, 2:24 Foley, Jett kickoff 40 yards to the MILAN20, Townsend, Jace return 5 yards to the MILAN25 (Harris, Jordan). at 02:21. Easley, G. rush for 1 yard to the MILAN26 (Burden, Camden; Tyson, Solomon). Easley, G. rush for loss of 3 yards to the MILAN23 (Harris, Jordan). Sullivan, H. rush for 3 yards to the MILAN26 (Burden, Camden; Tyson, Solomon).	
1 2 3 4 4 ALCOA (1-10 2-9 3-1 3-1 1-10 2-4 1-G 1-G 1-G 1 2 3 4 4	-10 Milan Control Milan 10 Milan 11 Milan 11 Milan 12 Milan 14 Milan 15 Milan 15 Milan 16 Milan 16 Milan 17 Milan 18 Milan 19 Mil	Brown, Anthony rush for 4 yards to the MILAN12 (Burden, Camden). Sullivan, H. rush for 1 yard to the MILAN13 (Burden, Camden). Easley, G. rush for 4 yards to the MILAN17 (Newman, Major). Westbrooks, A. punt 38 yards to the ALCOA45, downed. 3 plays, 9 yards, 1:51 at 04:45. Sankey, Ahmauud rush for 1 yard to the ALCOA46 (Roberson, Seth; Lockhart, T.). Buckles, Caden pass complete to Burden, Camden for 8 yards to the MILAN46, out-of-bounds (Williamson, O.). Timeout Alcoa, clock 04:01. Burden, Camden rush for 1 yard to the MILAN45, 1ST DOWN ALCOA (Lockhart, T.; Barham, A.J.). Sankey, Ahmauud rush for 6 yards to the MILAN39 (Roberson, Seth). Buckles, Caden pass complete to Anderson, B. for 38 yards to the MILAN1, 1ST DOWN ALCOA (Brown, Anthony). Sankey, Ahmauud rush for 1 yard to the MILAN0, TOUCHDOWN, clock 02:27. Foley, Jett kick attempt good. Alcoa 13, Milan 0 6 plays, 55 yards, 2:24 Foley, Jett kickoff 40 yards to the MILAN20, Townsend, Jace return 5 yards to the MILAN25 (Harris, Jordan). at 02:21. Easley, G. rush for 1 yard to the MILAN26 (Burden, Camden; Tyson, Solomon). Easley, G. rush for loss of 3 yards to the MILAN23 (Harris, Jordan). Sullivan, H. rush for 3 yards to the MILAN26 (Burden, Camden; Tyson, Solomon). Westbrooks, A. punt 33 yards to the MILAN26 (Burden, Camden; Tyson, Solomon).	
1 2 3 4 4 ALCOA (1-10 2-9 3-1 3-1 1-10 2-4 1-G 1-G 1-G 1 2 3 4 4	-10 Milan Control Milan 1 Milan 46 Milan 46 Milan 45 Milan 39 Milan 01 Milan 03 Milan 03 Milan 03 Milan 2 Mila	Brown, Anthony rush for 4 yards to the MILAN12 (Burden, Camden). Sullivan, H. rush for 1 yard to the MILAN13 (Burden, Camden). Easley, G. rush for 4 yards to the MILAN17 (Newman, Major). Westbrooks, A. punt 38 yards to the ALCOA45, downed. 3 plays, 9 yards, 1:51 at 04:45. Sankey, Ahmauud rush for 1 yard to the ALCOA46 (Roberson, Seth; Lockhart, T.). Buckles, Caden pass complete to Burden, Camden for 8 yards to the MILAN46, out-of-bounds (Williamson, O.). Timeout Alcoa, clock 04:01. Burden, Camden rush for 1 yard to the MILAN45, 1ST DOWN ALCOA (Lockhart, T.; Barham, A.J.). Sankey, Ahmauud rush for 6 yards to the MILAN39 (Roberson, Seth). Buckles, Caden pass complete to Anderson, B. for 38 yards to the MILAN1, 1ST DOWN ALCOA (Brown, Anthony). Sankey, Ahmauud rush for 1 yard to the MILAN0, TOUCHDOWN, clock 02:27. Foley, Jett kick attempt good. Alcoa 13, Milan 0 6 plays, 55 yards, 2:24 Foley, Jett kickoff 40 yards to the MILAN20, Townsend, Jace return 5 yards to the MILAN25 (Harris, Jordan). at 02:21. Easley, G. rush for 1 yard to the MILAN26 (Burden, Camden; Tyson, Solomon). Easley, G. rush for loss of 3 yards to the MILAN23 (Harris, Jordan). Sullivan, H. rush for 3 yards to the MILAN26 (Burden, Camden; Tyson, Solomon). Westbrooks, A. punt 33 yards to the MILAN26 (Burden, Camden; Tyson, Solomon).	
1 2 3 4 ALCOA 6 1-10 2-9 3-1 3-1 1-10 2-4 1-G 1-G 3 4 ALCOA 6	-10 Milan Control Milan 10 Milan 11 Milan 11 Milan 12 Milan 14 Milan 15 Milan 15 Milan 16 Milan 16 Milan 17 Milan 18 Milan 19 Mil	Brown, Anthony rush for 4 yards to the MILAN12 (Burden, Camden). Sullivan, H. rush for 1 yard to the MILAN13 (Burden, Camden). Easley, G. rush for 4 yards to the MILAN17 (Newman, Major). Westbrooks, A. punt 38 yards to the ALCOA45, downed. 3 plays, 9 yards, 1:51 at 04:45. Sankey, Ahmauud rush for 1 yard to the ALCOA46 (Roberson, Seth;Lockhart, T.). Buckles, Caden pass complete to Burden, Camden for 8 yards to the MILAN46, out-of-bounds (Williamson, O.). Timeout Alcoa, clock 04:01. Burden, Camden rush for 1 yard to the MILAN45, 1ST DOWN ALCOA (Lockhart, T.;Barham, A.J.). Sankey, Ahmauud rush for 6 yards to the MILAN39 (Roberson, Seth). Buckles, Caden pass complete to Anderson, B. for 38 yards to the MILAN1, 1ST DOWN ALCOA (Brown, Anthony). Sankey, Ahmauud rush for 1 yard to the MILAN0, TOUCHDOWN, clock 02:27. Foley, Jett kick attempt good. Alcoa 13, Milan 0 6 plays, 55 yards, 2:24 Foley, Jett kickoff 40 yards to the MILAN20, Townsend, Jace return 5 yards to the MILAN25 (Harris, Jordan). at 02:21. Easley, G. rush for 1 yard to the MILAN26 (Burden, Camden; Tyson, Solomon). Easley, G. rush for loss of 3 yards to the MILAN26 (Burden, Camden; Tyson, Solomon). Sullivan, H. rush for 3 yards to the MILAN26 (Burden, Camden; Tyson, Solomon). Westbrooks, A. punt 33 yards to the ALCOA41, fair catch by Bryant, Isiah. 3 plays, 1 yard, 2:06 at 00:15. Jackson, Ronald rush for 13 yards to the MILAN46, fumble forced by Barham, A.J., fumble	P5
1 2 3 4 ALCOA (1-10 2-9 3-1 3-1 1-10 2-4 1-G 1-G 3 4 ALCOA (1 2 3 3 4 ALCOA (1 2 3 3 4 ALCOA (1 2 3 3 4 4 4 4 4 4 4 4 4 4 4 4 4 4 4 4 4	-10 Milan Control Milan 1 Milan 46 Milan 46 Milan 45 Milan 39 Milan 01 Milan 03 Milan 03 Milan 1 Milan 2 Milan 3 Milan	Brown, Anthony rush for 4 yards to the MILAN12 (Burden, Camden). Sullivan, H. rush for 1 yard to the MILAN13 (Burden, Camden). Easley, G. rush for 4 yards to the MILAN17 (Newman, Major). Westbrooks, A. punt 38 yards to the ALCOA45, downed. 3 plays, 9 yards, 1:51 at O4:45. Sankey, Ahmauud rush for 1 yard to the ALCOA46 (Roberson, Seth; Lockhart, T.). Buckles, Caden pass complete to Burden, Camden for 8 yards to the MILAN46, out-of-bounds (Williamson, O.). Timeout Alcoa, clock 04:01. Burden, Camden rush for 1 yard to the MILAN45, 1ST DOWN ALCOA (Lockhart, T.; Barham, A.J.). Sankey, Ahmauud rush for 6 yards to the MILAN39 (Roberson, Seth). Buckles, Caden pass complete to Anderson, B. for 38 yards to the MILAN1, 1ST DOWN ALCOA (Brown, Anthony). Sankey, Ahmauud rush for 1 yard to the MILAN0, TOUCHDOWN, clock 02:27. Foley, Jett kick attempt good. Alcoa 13, Milan 0 6 plays, 55 yards, 2:24 Foley, Jett kickoff 40 yards to the MILAN20, Townsend, Jace return 5 yards to the MILAN25 (Harris, Jordan). at 02:21. Easley, G. rush for 1 yard to the MILAN26 (Burden, Camden; Tyson, Solomon). Easley, G. rush for loss of 3 yards to the MILAN23 (Harris, Jordan). Sullivan, H. rush for 3 yards to the MILAN26 (Burden, Camden; Tyson, Solomon). Westbrooks, A. punt 33 yards to the MILAN26 (Burden, Camden; Tyson, Solomon).	R4 P5
1 2 3 4 ALCOA (1-10 2-9 3-1 3-1 1-10 2-4 1-G 1-G 3 4 ALCOA (1-10 1-10 1-10 1-10 1-10 1-10 1-10 1-1	-10 Milan Control Milan 1 Milan 46 Milan 46 Milan 45 Milan 39 Milan 01 Milan 03 Milan 03 Milan 1 Milan 2 Milan 3 Milan	Brown, Anthony rush for 4 yards to the MILAN12 (Burden, Camden). Sullivan, H. rush for 1 yard to the MILAN13 (Burden, Camden). Easley, G. rush for 4 yards to the MILAN17 (Newman, Major). Westbrooks, A. punt 38 yards to the ALCOA45, downed. 3 plays, 9 yards, 1:51 at 04:45. Sankey, Ahmauud rush for 1 yard to the ALCOA46 (Roberson, Seth;Lockhart, T.). Buckles, Caden pass complete to Burden, Camden for 8 yards to the MILAN46, out-of-bounds (Williamson, O.). Timeout Alcoa, clock 04:01. Burden, Camden rush for 1 yard to the MILAN45, 1ST DOWN ALCOA (Lockhart, T.;Barham, A.J.). Sankey, Ahmauud rush for 6 yards to the MILAN39 (Roberson, Seth). Buckles, Caden pass complete to Anderson, B. for 38 yards to the MILAN1, 1ST DOWN ALCOA (Brown, Anthony). Sankey, Ahmauud rush for 1 yard to the MILAN0, TOUCHDOWN, clock 02:27. Foley, Jett kick attempt good. Alcoa 13, Milan 0 6 plays, 55 yards, 2:24 Foley, Jett kickoff 40 yards to the MILAN20, Townsend, Jace return 5 yards to the MILAN25 (Harris, Jordan). at 02:21. Easley, G. rush for 1 yard to the MILAN26 (Burden, Camden; Tyson, Solomon). Easley, G. rush for loss of 3 yards to the MILAN26 (Burden, Camden; Tyson, Solomon). Sullivan, H. rush for 3 yards to the MILAN26 (Burden, Camden; Tyson, Solomon). Westbrooks, A. punt 33 yards to the ALCOA41, fair catch by Bryant, Isiah. 3 plays, 1 yard, 2:06 at 00:15. Jackson, Ronald rush for 13 yards to the MILAN46, fumble forced by Barham, A.J., fumble	P5

		Time		1st D	owns	6	Conve	rsions			
Quarter Summary	Score	Poss	R	Р	Χ	Т	3rd	4th	Rushing	Passing	Penalties
Alcoa Milan	13 0	08:03 03:57	3 0	3 0	0 0	6 0	3-3 0-2	0-0 0-0	13-53 6-10	5-5-0-103 0-0-0-0	1-5 0-0

Quickie Statistics (1st quarter) Alcoa vs Milan (Dec 4, 2020 at Cookeville, Tenn.)

Score

FIRST DOWNS

RUSHES-YARDS (NET)

TOTAL OFFENSE PLAYS-YARDS

PASSING YDS (NET)

Passes Att-Comp-Int

Fumble Returns-Yards

Kickoff Returns-Yards

Punts (Number-Avg)

Fumbles-Lost

Interception Returns-Yards

Punt Returns-Yards

ALCOA

13-53

5-5-0

18-156

103

0-0

0-0

0-0

1-0

1-15

0-0.0

13

6

MILAN

0

0

0

6-10

0-0-0

6-10 0-0

0-0

2-5

0-0

0-0

2-35.5

	Penalties-Yards	1-5	0-0	
	Possession Time	08:03	03:57	
	Third-Down Conversions Fourth-Down Conversions	3 of 3 0 of 0	0 of 2 0 of 0	
	Fourth-Down Conversions	0 01 0	0 01 0	
Alcoa		Milan		
Rushing	No. Gain Loss Net TD Lg Avg	Rushing		Avg
Sankey, Ahmauud	8 25 0 25 2 8 3.1	Sullivan, H.	2 4 0 4 0 3	2.0
Buckles, Caden	3 17 0 17 0 8 5.7	Brown, Anthony	1 4 0 4 0 4	4.0
Jackson, Ronald	1 10 0 10 0 13 10.0	Easley, G.	3 5 3 2 0 4	0.7
Burden, Camden	1 1 0 1 0 1 1.0			
Passing	C-A-I Yds TD Long Sack	Passing	C-A-I Yds TD Long S	Sack_
Buckles, Caden	5-5-0 103 0 38 0			
Receiving	No. Yards TD Long	Receiving	No. Yards TD Long	
Anderson, B.	3 73 0 38			
Sankey, Ahmauud	1 22 0 22			
Burden, Camden	1 8 0 8			
		Dunting	No. Vds. Ava Long In20	TD
Punting	No. Yds Avg Long In20 TB	Punting Westbrooks A	No. Yds Avg Long In20	
		Punting Westbrooks, A.	No. Yds Avg Long In20 2 71 35.5 38 0	
			No. Yds Avg Long In20 2 71 35.5 38 0 No. Yards TD Long	
Punting Punt Returns	No. Yds Avg Long In20 TB No. Yards TD Long	Westbrooks, A. Punt Returns	2 71 35.5 38 0 No. Yards TD Long	
Punt Returns Kick Returns	No. Yds Avg Long In20 TB	Westbrooks, A. Punt Returns Kick Returns	2 71 35.5 38 0	
Punting Punt Returns	No. Yds Avg Long In20 TB No. Yards TD Long No. Yards TD Long	Westbrooks, A. Punt Returns	2 71 35.5 38 0 No. Yards TD Long No. Yards TD Long	
Punting Punt Returns Kick Returns Jackson, Ronald Tackles	No. Yds Avg Long In20 TB No. Yards TD Long No. Yards TD Long 1 15 0 15 UA-A Total Sacks TFL	Westbrooks, A. Punt Returns Kick Returns Townsend, Jace Tackles	2 71 35.5 38 0 No. Yards TD Long No. Yards TD Long 2 5 0 5 UA-A Total Sacks TFI	0
Punting Punt Returns Kick Returns Jackson, Ronald Tackles Burden, Camden	No. Yds Avg Long In20 TB No. Yards TD Long No. Yards TD Long 1 15 0 15 UA-A Total Sacks TFL 2-2 3.0 0.0 0.0	Westbrooks, A. Punt Returns Kick Returns Townsend, Jace Tackles Brown, Anthony	2 71 35.5 38 0 No. Yards TD Long No. Yards TD Long 2 5 0 5 UA-A Total Sacks TFI 2-1 2.5 0.0 0.0	0
Punting Punt Returns Kick Returns Jackson, Ronald Tackles Burden, Camden Harris, Jordan	No. Yards TD Long No. Yards TD Long No. Yards TD Long 1 15 0 15 UA-A Total Sacks TFL 2-2 3.0 0.0 0.0 2-0 2.0 0.0 1.0	Westbrooks, A. Punt Returns Kick Returns Townsend, Jace Tackles Brown, Anthony Smith, DJ	2 71 35.5 38 0 No. Yards TD Long No. Yards TD Long 2 5 0 5 UA-A Total Sacks TFI 2-1 2.5 0.0 0.0 2-1 2.5 0.0 0.0	0
Punting Punt Returns Kick Returns Jackson, Ronald Tackles Burden, Camden Harris, Jordan Newman, Major	No. Yards TD Long No. Yards TD Long No. Yards TD Long 1 15 0 15 UA-A Total Sacks TFL 2-2 3.0 0.0 0.0 2-0 2.0 0.0 1.0 1-0 1.0 0.0 0.0	Westbrooks, A. Punt Returns Kick Returns Townsend, Jace Tackles Brown, Anthony Smith, DJ Williamson, O.	2 71 35.5 38 0 No. Yards TD Long No. Yards TD Long 2 5 0 5 UA-A Total Sacks TFI 2-1 2.5 0.0 0.0 2-1 2.5 0.0 0.0 2-1 2.5 0.0 0.0	0
Punting Punt Returns Kick Returns Jackson, Ronald Tackles Burden, Camden Harris, Jordan	No. Yards TD Long No. Yards TD Long No. Yards TD Long 1 15 0 15 UA-A Total Sacks TFL 2-2 3.0 0.0 0.0 2-0 2.0 0.0 1.0	Westbrooks, A. Punt Returns Kick Returns Townsend, Jace Tackles Brown, Anthony Smith, DJ	2 71 35.5 38 0 No. Yards TD Long No. Yards TD Long 2 5 0 5 UA-A Total Sacks TFI 2-1 2.5 0.0 0.0 2-1 2.5 0.0 0.0	0
Punting Punt Returns Kick Returns Jackson, Ronald Tackles Burden, Camden Harris, Jordan Newman, Major Tyson, Solomon	No. Yds Avg Long In20 TB No. Yards TD Long In20 In20	Westbrooks, A. Punt Returns Kick Returns Townsend, Jace Tackles Brown, Anthony Smith, DJ Williamson, O.	2 71 35.5 38 0 No. Yards TD Long No. Yards TD Long 2 5 0 5 UA-A Total Sacks TFI 2-1 2.5 0.0 0.0 2-1 2.5 0.0 0.0 2-1 2.5 0.0 0.0	0
Punting Punt Returns Kick Returns Jackson, Ronald Tackles Burden, Camden Harris, Jordan Newman, Major Tyson, Solomon Otr Time 1st 06:41	No. Yards TD Long No. Yards TD Long No. Yards TD Long 1 15 0 15 UA-A Total Sacks TFL 2-2 3.0 0.0 0.0 2-0 2.0 0.0 1.0 1-0 1.0 0.0 0.0	Westbrooks, A. Punt Returns Kick Returns Townsend, Jace Tackles Brown, Anthony Smith, DJ Williamson, O. Roberson, Seth	2 71 35.5 38 0 No. Yards TD Long No. Yards TD Long 2 5 0 5 UA-A Total Sacks TFI 2-1 2.5 0.0 0.0 2-1 2.5 0.0 0.0 1-3 2.5 0.0 0.0 V-I , 10-78 5:24 6-	0

Play-by-Play Summary (2nd quarter) Alcoa vs Milan (Dec 4, 2020 at Cookeville, Tenn.)

2-2 2-2	Milan 41 Milan 41	Start of 2nd quarter, clock 12:00. Buckles, Caden pass complete to Sudderth, T. for 41 yards to the MILANO, 1ST DOWN ALCOA, TOUCHDOWN, clock 11:53.	P7
1-G	Milan 03	Foley, Jett kick attempt good.	
		Alcoa 20, Milan 0	
		3 plays, 59 yards, 0:22	
N 11 1 A N	I drive start	Foley, Jett kickoff 27 yards to the MILAN33, fair catch by Jones, Fisher.	
	1-10 Milan 3		
	2-10 Milan 3		
	3-8 Milan 3		
	4-8 Milan 3		
		3 plays, 2 yards, 1:22	
ALCOA	drive start		
1-10	Alcoa 39	Bonham, Zane rush for 2 yards to the ALCOA41, fumble forced by Brown, Anthony, fumble by	
		Bonham, Zane recovered by MILAN Spinks, Trey at ALCOA31.	
		1 play, minus 8 yards, 0:09	
	l drive start 1-10 Alcoa 3		
	2-12 Alcoa 3		
	3-11 Alcoa 3		
		to the ALCOA3.	
		3 plays, minus 1 yard, 1:24	
	drive start		
	Alcoa 03	Sankey, Ahmauud rush for 2 yards to the ALCOA5 (White, Canaan).	
2-8		Sankey, Ahmauud rush for 7 yards to the ALCOA12 (Lockhart, T.).	DO
3-1	Alcoa 12	Sankey, Ahmauud rush for 1 yard to the ALCOA13, 1ST DOWN ALCOA (Cunningham, J.; Walker,	R8
1 10	Alcoa 13	Jaylen). Buckles, Caden pass complete to Burden, Camden for 17 yards to the ALCOA30, 1ST DOWN	P9
1-10	Alcua 13	ALCOA, out-of-bounds (Smith, DJ).	ГЭ
1-10	Alcoa 30	Buckles, Caden rush for loss of 2 yards to the ALCOA28 (Smith, DJ; Spinks, Malachi).	
	Alcoa 28	Sankey, Ahmauud rush for 2 yards to the ALCOA30 (Barham, A.J.; Cunningham, J.).	
3-10	Alcoa 30	Buckles, Caden pass incomplete to Ford, Landon (Smith, DJ), PENALTY MILAN pass	X10
		interference (Smith, DJ) 14 yards to the ALCOA44, 1ST DOWN ALCOA, NO PLAY.	
	Alcoa 44	Sankey, Ahmauud rush for 2 yards to the ALCOA46, out-of-bounds (Brown, Anthony).	
2-8	Alcoa 46	Buckles, Caden pass complete to Ford, Landon for 6 yards to the MILAN48, out-of-bounds	
2.0	NAU 40	(Smith, DJ).	
3-2	Milan 48	Buckles, Caden rush for 1 yard to the MILAN47 (Brown, Anthony). Timeout Milan, clock 04:17.	
4-1 4-1	Milan 47 Milan 47	Buckles, Caden rush for 3 yards to the MILAN44, 1ST DOWN ALCOA (Walker, Jaylen).	R11
	Milan 44	Buckles, Caden pass incomplete to Anderson, B. (Brown, Anthony), QB hurry by Cunningham,	IXII
1 10	ivilian 44	J., QB hurry by Lockhart, T	
2-10	Milan 44	Sankey, Ahmauud rush for 3 yards to the MILAN41, out-of-bounds (Barham, A.J.).	
3-7	Milan 41	Buckles, Caden pass incomplete to Sankey, Ahmauud (Roberson, Seth).	
4-7	Milan 41	Anderson, B. punt 41 yards to the MILANO, touchback.	
		13 plays, 56 yards, 5:41	
	I drive start		
	1-10 Milan 2	, , , , , , , , , , , , , , , , , , ,	
	1-15 Milan 1 2-9 Milan 2		R1
	2-9 Willall 2	B.).	Κī
	1-10 Milan 3	·	
	2-15 Milan 3		
	3-6 Milan 3	9 Sullivan, H. rush for 4 yards to the MILAN43 (Newman, Major).	
	4-2 Milan 4	• • • • • • • • • • • • • • • • • • • •	
		6 plays, 23 yards, 2:30	
	drive start		D4.0
1-10	Milan 43	Buckles, Caden pass complete to Anderson, B. for 12 yards to the MILAN31, 1ST DOWN ALCOA,	P12
1 10	Milan 31	out-of-bounds (Spinks, Trey). Buckles, Caden pass complete to Sankey, Ahmauud for 9 yards to the MILAN22 (Spinks,	
1-10	, willail 31	Trey; Barham, A.J.).	
2-1	Milan 22	Timeout Alcoa, clock 00:31.	
2-1	Milan 22	Buckles, Caden pass incomplete to Sankey, Ahmauud.	
3-1	Milan 22	Buckles, Caden pass incomplete to Sankey, Ahmauud.	
4-1	Milan 22	Buckles, Caden rush for 3 yards to the MILAN19, 1ST DOWN ALCOA (Barham, A.J.).	R13
	Milan 19	TEAM pass incomplete.	
	Milan 19	Buckles, Caden pass incomplete to Sudderth, T	D4.4
3-10	Milan 19	Buckles, Caden rush for 15 yards to the MILAN4, 1ST DOWN ALCOA (Smith, DJ).	R14
		End of half, clock 00:00.	

Play-by-Play Summary (2nd quarter) Alcoa vs Milan (Dec 4, 2020 at Cookeville, Tenn.)

8 plays, 39 yards, 0:47 END OF 2nd QUARTER: Alcoa 20, Milan 0

		Time		1st D	owns	3	Conver	sions			
Quarter Summary	Score	Poss	R	Р	X	Т	3rd	4th	Rushing	Passing	Penalties
Alcoa	7	06:44	4	3	1	8	2-5	2-2	12-29	5-11-0-85	0-0
Milan	0	05:16	1	Ω	0	1	0-3	0-1	10-29	0-2-1-0	2-19

Quickie Statistics (Halftime) Alcoa vs Milan (Dec 4, 2020 at Cookeville, Tenn.)

	ALCOA	MILAN
Score	20	0
FIRST DOWNS	14	1
RUSHES-YARDS (NET)	25-82	16-39
PASSING YDS (NET)	188	0
Passes Att-Comp-Int	16-10-0	2-0-1
TOTAL OFFENSE PLAYS-YARDS	41-270	18-39
Fumble Returns-Yards	0-0	0-0
Punt Returns-Yards	0-0	0-0
Kickoff Returns-Yards	1-15	2-5
Interception Returns-Yards	1-0	0-0
Punts (Number-Avg)	1-41.0	3-32.3
Fumbles-Lost	2-1	0-0
Penalties-Yards	1-5	2-19
Possession Time	14:47	09:13
Third-Down Conversions	5 of 8	0 of 5
Fourth-Down Conversions	2 of 2	0 of 1
N 4:1 -		

Sankey, Ahmauud Buckles, Caden Jackson, Ronald Burden, Camden	No. Gain Loss Net TD Lg Avg 14 42 0 42 2 8 3.0 8 39 2 37 0 15 4.6 1 10 0 10 0 13 10.0 1 1 0 1 0 1 1.0	Milan Rushing Brown, Anthony Sullivan, H. Easley, G. Williamson, O.	No. Gain Loss Net TD 5 24 5 19 0 5 10 0 10 0 5 14 5 9 0 1 1 0 1 0	Lg Avg 14 3.8 4 2.0 9 1.8 1 1.0
Passing	C-A-I Yds TD Long Sack	Passing		ng Sack
Buckles, Caden	10-15-0 188 1 41 0	Sullivan, H.	0-2-1 0 0	0 0
TEAM	0-1-0 0 0 0 0	Brown, Anthony	0-0-0 0 0	0 1
Receiving Anderson, B. Sankey, Ahmauud Burden, Camden Sudderth, T.	No. Yards TD Long 4 85 0 38 2 31 0 22 2 25 0 17 1 41 1 41	Receiving	No. Yards TD Long	1
Punting I Anderson, B.	No. Yds Avg Long In20 TB 1 41 41.0 41 0 1	Punting Westbrooks, A.	No. Yds Avg Long 3 97 32.3 38	In20 TB 0 0
Punt Returns	No. Yards TD Long	Punt Returns	No. Yards TD Long	1
Kick Returns Jackson, Ronald	No. Yards TD Long 1 15 0 15	Kick Returns Townsend, Jace	No. Yards TD Long 2 5 0 5	
Tackles	UA-A Total Sacks TFL	Tackles	UA-A Total Sacks	TFL
Burden, Camden	4-2 5.0 1.0 1.0	Smith, DJ	5-2 6.0 0.0	0.5
Newman, Major	4-0 4.0 0.0 1.0	Brown, Anthony	5-1 5.5 0.0	0.0
Harris, Jordan	3-1 3.5 0.0 1.0	Barham, A.J.	3-4 5.0 0.0	0.0
Carroll, Grey	2-0 2.0 0.0 0.0	Lockhart, T.	2-2 3.0 0.0	0.0
1st 06:41 A 02:27 A	Scoring Play ALCOA - Sankey, Ahmauud 2 yd run (Fo ALCOA - Sankey, Ahmauud 1 yd run (Fo ALCOA - Sudderth, T. 41 yd pass from Buckles, Caden	oley, Jett kick), 6-55	2:24	V-H 6 - 0 13 - 0 20 - 0
2110 11.00 A	120071 Suddorin, 1. 41 ya pass nom backies, caden	(1 010), 30tt Kicky, 3 37 0.22		20 0

Play-by-Play Summary (3rd quarter) Alcoa vs Milan (Dec 4, 2020 at Cookeville, Tenn.)

1-G Milan 04	Start of 3rd quarter, clock 12:00. ALCOA ball on ALCOA40. Foley, Jett kickoff 43 yards to the MILAN17, Williamson, O. return 20 yards to the MILAN37, fumble forced by Tyson, Solomon, fumble by Williamson, O. recovered by ALCOA Newman, Major at MILAN40.	
ALCOA drive start		
1-10 Milan 40	Burden, Camden pass incomplete to Anderson, B	
2-10 Milan 40	Buckles, Caden rush for 5 yards to the MILAN35 (Rodgers, Isaac).	
3-5 Milan 35	Sankey, Ahmauud rush for loss of 2 yards to the MILAN37 (Walker, Jaylen).	
4-7 Milan 37	Anderson, B. punt 37 yards to the MILANO, touchback.	
	3 plays, 3 yards, 1:36	
MI LAN drive start		
1-10 Milan 2		R2
1-10 Milan 3		
2-13 Milan 3		
3-14 Milan 3		Р3
	(Harris, Jordan).	
1-10 Alcoa 3		
2-10 Alcoa 3		
3-10 Alcoa 3		
	yards to the ALCOA24, out-of-bounds, QB hurry by Newman, Major.	
	7 plays, 43 yards, 3:00	
ALCOA drive start		
1-10 Alcoa 24	Buckles, Caden pass complete to Ford, Landon for 4 yards to the ALCOA28 (Brown,	
	Anthony; Spinks, Trey).	
2-6 Alcoa 28	Sankey, Ahmauud rush for 3 yards to the ALCOA31 (Roberson, Seth).	
3-3 Alcoa 31	Buckles, Caden pass complete to Ford, Landon for 6 yards to the ALCOA37, out-of-bounds	
	(Spinks, Trey), PENALTY ALCOA unsportsmanlike conduct (Ford, Landon) 15 yards to the	
	ALCOA22.	
3-12 Alcoa 22	1st and 10.	
1-10 Alcoa 22	Buckles, Caden pass complete to Jackson, Ronald for 3 yards to the ALCOA25 (Ballard,	
	Steven).	
2-7 Alcoa 25	Buckles, Caden rush for 3 yards to the ALCOA28.	D4.E
3-4 Alcoa 28	Buckles, Caden pass complete to Sudderth, T. for 10 yards to the ALCOA38, 1ST DOWN ALCOA	P15
1 10 11 20	(Brown, Anthony; Barham, A.J.).	
1-10 Alcoa 38	Sankey, Ahmauud rush for 3 yards to the ALCOA41 (Roberson, Seth).	D1 /
2-7 Alcoa 41	Buckles, Caden pass complete to Jackson, Ronald for 22 yards to the MILAN37, 1ST DOWN	P16
1 10 Miles 27	ALCOA (Williamson, O.).	
1-10 Milan 37	Sankey, Ahmauud rush for 7 yards to the MILAN30 (Ballard, Steven).	D17
2-3 Milan 30	Buckles, Caden rush for 11 yards to the MILAN19, 1ST DOWN ALCOA (Williamson, O.).	R17
1-10 Milan 19	Buckles, Caden pass complete to Anderson, B. for loss of 1 yard to the MILAN20 (Spinks,	
2 11 Miles 20	Trey; Walker, Jaylen).	
2-11 Milan 20	Sankey, Ahmauud rush for 1 yard to the MILAN19, out-of-bounds (Brown, Anthony). Buckles, Caden pass complete to Anderson, B. for 19 yards to the MILANO, 1ST DOWN ALCOA,	D10
3-10 Milan 19	TOUCHDOWN, clock 00:52.	P18
1-G Milan 03	Foley, Jett kick attempt good.	
1-G Willall US	Alcoa 27, Milan 0	
	13 plays, 76 yards, 6:32	
	Foley, Jett kickoff 44 yards to the MILAN16, Townsend, Jace return 8 yards to the MILAN24	
	(Bauman, Braxton).	
MILAN drive start		
1-10 Milan 2		
2-10 Milan 2		
3-10 Milan 2		
4-16 Milan 1		
1 10 1411011 1	3 plays, minus 6 yards, 0:45	
ALCOA drive start		

ALCOA drive start at 00:00.

END OF 3rd QUARTER: Alcoa 27, Mila	an 0
------------------------------------	------

		Time		1st D	owns	;	Convers	sions			
Quarter Summary	Score	Poss	R	Р	Χ	Т	3rd	4th	Rushing	Passing	Penalties
Alcoa Milan	7 0	08:08 03:52	1 1	3 1	0	4		0-0 0-0	8-31 5-4	7-8-0-63 1-5-1-33	1-15 0-0

Quickie Statistics (3rd quarter) Alcoa vs Milan (Dec 4, 2020 at Cookeville, Tenn.)

	ALCOA	MILAN
Score	27	0
FIRST DOWNS	18	3
RUSHES-YARDS (NET)	33-113	21-43
PASSING YDS (NET)	251	33
Passes Att-Comp-Int	24-17-0	7-1-2
TOTAL OFFENSE PLAYS-YARDS	57-364	28-76
Fumble Returns-Yards	0-0	0-0
Punt Returns-Yards	0-0	0-0
Kickoff Returns-Yards	1-15	4-36
Interception Returns-Yards	2-0	0-0
Punts (Number-Avg)	2-39.0	4-33.5
Fumbles-Lost	2-1	1-1
Penalties-Yards	2-20	2-19
Possession Time	22:55	13:05
Third-Down Conversions	7 of 11	1 of 8
Fourth-Down Conversions	2 of 2	0 of 1
Mile	· n	

Alcoa Rushing Buckles, Caden Sankey, Ahmauud Jackson, Ronald Burden, Camden	No. Gain Loss Net TD Lg Avg 11 58 2 56 0 15 5.1 19 56 2 54 2 8 2.8 1 10 0 10 0 13 10.0 1 1 0 1 0 1 1.0	Milan Rushing Easley, G. Brown, Anthony Williamson, O. Sullivan, H.	6 24 5	5 23 0 5 19 0 0 1 0	Lg Avg 14 3.8 14 3.2 1 1.0 4 0.0
Passing Buckles, Caden TEAM	C-A-I Yds TD Long Sack 17-22-0 251 2 41 0 0-1-0 0 0 0 0	<u>Passing</u> Sullivan, H. Brown, Anthony	C-A-I Y 1-7-2 0-0-0		ng Sack 33 1 0 1
Receiving Anderson, B. Ford, Landon Sudderth, T. Sankey, Ahmauud	No. Yards TD Long 6 103 1 38 3 16 0 6 2 51 1 41 2 31 0 22	Receiving Pearson, Isaiah	No. Yards 1 33	TD Long 0 33	
Punting Anderson, B.	No. Yds Avg Long In20 TB 2 78 39.0 41 0 2	Punting Westbrooks, A.		<u>vg Long I</u> 3.5 38	n20 TB 0 0
Punt Returns	No. Yards TD Long	Punt Returns	No. Yards	TD Long	
Kick Returns Jackson, Ronald	No. Yards TD Long 1 15 0 15	Kick Returns Townsend, Jace Williamson, O.	No. Yards 3 13 1 23	TD Long 0 8 0 20	
Tackles	UA-A Total Sacks TFL	Tackles	UA-A Total	Sacks	TFL
Burden, Camden	5-2 6.0 2.0 2.0	Brown, Anthony	6-3 7.5	0.0	0.0
Harris, Jordan Newman, Major	4-1 4.5 0.0 1.0 4-0 4.0 0.0 1.0	Smith, DJ Barham, A.J.	5-2 6.0 3-5 5.5	0.0 0.0	0.5 0.0
Tyson, Solomon	3-2 4.0 0.0 1.0	Williamson, O.	4-1 4.5	0.0	0.0
•					
Otr Time	Scoring Play ALCOA - Sankey, Ahmauud 2 yd run (F.	alov lott kiek feiled)	10 70 E. 24		V-H 6 - 0
1st 06:41 02:27	ALCOA - Sankey, Ahmauud 2 yd fun (F				13 - 0
	ALCOA - Sudderth, T. 41 yd pass from Buckles, Cader		L. LT		20 - 0
3rd 00:52	ALCOA - Anderson, B. 19 yd pass from Buckles, Cade		2		27 - 0

Play-by-Play Summary (4th quarter) Alcoa vs Milan (Dec 4, 2020 at Cookeville, Tenn.)

1-10 Alcoa 45 Start of 4th quarter, clock 12:00. 1-10 Alcoa 45 Buckles, Caden rush for 8 yards to the MILAN47 (Barham, A.J.). 2-2 Milan 47 Cannon, Elijah rush for loss of 2 yards to the MILAN49 (Lockhart, T.). 3-4 Milan 49 Buckles, Caden pass complete to Sudderth, T. for 2 yards to the MILAN47 (Brown, Anthony). 4-2 Milan 47 PENALTY ALCOA delay of game 5 yards to the ALCOA48. 4-7 Alcoa 48 Anderson, B. punt 33 yards to the MILAN19, fair catch by Brown, Anthony. 3 plays, 3 yards, 2:15	
MILAN drive start at 09:45.	
1-10 Milan 19 Sullivan, H. rush for loss of 5 yards to the MILAN14 (Bogan, Kaden). 2-15 Milan 14 Easley, G. rush for 16 yards to the MILAN30, 1ST DOWN MILAN, out-of-bounds (Harris,	R4
Jordan).	
1-10 Milan 30 Easley, G. rush for 1 yard to the MILAN31 (Bauman, Braxton). 2-9 Milan 31 Easley, G. rush for 3 yards to the MILAN34 (Carroll, Grey; Cannon, Elijah).	
3-6 Milan 34 Sullivan, H. pass incomplete to Tharpe, Kam, QB hurry by Burden, Camden, QB hurry by	
Bauman, Braxton.	
4-6 Milan 34 Westbrooks, A. punt 35 yards to the ALCOA31, downed.	
5 plays, 15 yards, 2:25	
ALCOA drive start at 07:20.	
1-10 Alcoa 31 Sankey, Ahmauud rush for 6 yards to the ALCOA37.	
2-4 Alcoa 37 Sankey, Ahmauud rush for 6 yards to the ALCOA43, 1ST DOWN ALCOA (Roberson, Seth).	R19
1-10 Alcoa 43 Buckles, Caden rush for loss of 2 yards to the ALCOA41 (Lockhart, T.), PENALTY ALCOA	
holding 10 yards to the ALCOA31.	
1-22 Alcoa 31 1st and 22.	
1-22 Alcoa 31 Sankey, Ahmauud rush for 12 yards to the ALCOA43 (Brown, Anthony).	DOO
2-10 Alcoa 43 Buckles, Caden pass complete to Anderson, B. for 35 yards to the MILAN22, 1ST DOWN ALCOA, PENALTY ALCOA unsportsmanlike conduct (Anderson, B.) 15 yards to the MILAN37.	P20
1-25 Milan 37 1st and 10.	
1-10 Milan 37 1st and 10.	
1-10 Milan 37 Harris, Jordan rush for 6 yards to the MILAN31 (Williamson, O.; Lockhart, T.).	
2-4 Milan 31 Harris, Jordan rush for no gain to the MILAN31 (Cunningham, J.; Lockhart, T.).	
3-4 Milan 31 Burden, Camden rush for 31 yards to the MILANO, 1ST DOWN ALCOA, TOUCHDOWN, clock 02:52.	R21
1-G Milan 03 Buckles, Caden rush attempt good.	
Alcoa 35, Milan 0	
8 plays, 69 yards, 4:36	
Foley, Jett kickoff 53 yards to the MILAN7, Townsend, Jace return 14 yards to the MILAN21	
(Sudderth, T.; Cornett, B.).	
MILAN drive start at 02:44.	
1-10 Milan 21 Easley, G. rush for loss of 4 yards to the MILAN17 (Burden, Camden). 2-14 Milan 17 Sullivan, H. rush for loss of 1 yard to the MILAN16 (Summerall, Luke; Bogan, Kaden).	
2-14 Milan 17 Sullivan, H. rush for loss of 1 yard to the MILAN16 (Summerall, Luke; Bogan, Kaden). 3-15 Milan 16 Timeout Alcoa, clock 01:01.	
3-15 Milan 16 Easley, G. rush for loss of 1 yard to the MILAN15 (Bogan, Kaden).	
4-16 Milan 15 Westbrooks, A. punt 44 yards to the ALCOA41, downed.	
3 plays, minus 6 yards, 2:44	
ALCOA drive start at 00:00.	

ALCOA drive start at 00:00.

End of game, clock 00:00.

FINAL	SCORE:	Alcoa	35,	Milan 0	

		Time		1st D	owns	;	Conver	sions			
Quarter Summary	Score	Poss	R	Ρ	Χ	Т	3rd	4th	Rushing	Passing	Penalties
Alcoa	8	06:51	2	1	0	3	1-2	0-0	9-65	2-2-0-37	3-30
Milan	0	05:09	1	0	0	1	0-2	0-0	7-9	0-1-0-0	0-0

Quickie Statistics (4th quarter) Alcoa vs Milan (Dec 4, 2020 at Cookeville, Tenn.)

	ALCOA	MILAN
Score	35	0
FIRST DOWNS	21	4
RUSHES-YARDS (NET)	42-178	28-52
PASSING YDS (NET)	288	33
Passes Att-Comp-Int	26-19-0	8-1-2
TOTAL OFFENSE PLAYS-YARDS	68-466	36-85
Fumble Returns-Yards	0-0	0-0
Punt Returns-Yards	0-0	0-0
Kickoff Returns-Yards	1-15	5-50
Interception Returns-Yards	2-0	0-0
Punts (Number-Avg)	3-37.0	6-35.5
Fumbles-Lost	2-1	1-1
Penalties-Yards	5-50	2-19
Possession Time	29:46	18:14
Third-Down Conversions	8 of 13	1 of 10
Fourth-Down Conversions	2 of 2	0 of 1

Alcoa	Milan	
Rushing No. Gain Loss Net TD Lg Avg	Rushing No. Gain Loss Net TD Lg Avo	а
Sankey, Ahmauud 22 80 2 78 2 12 3.5	Easley, G. 11 48 10 38 0 16 3.5	
Buckles, Caden 13 66 4 62 0 15 4.8		
Burden, Camden 2 32 0 32 1 31 16.0		
Jackson, Ronald 1 10 0 10 0 13 10.0	Sullivan, H. 10 10 16 -6 0 4 -0.6	5
Passing C-A-I Yds TD Long Sack	Passing C-A-I Yds TD Long Sack	K
Buckles, Caden 19-24-0 288 2 41 0	Sullivan, H. 1-8-2 33 0 33	1
TEAM 0-1-0 0 0 0 0	Brown, Anthony 0-0-0 0 0	1
Receiving No. Yards TD Long	Receiving No. Yards TD Long	
Anderson, B. 7 138 1 38	Pearson, Isaiah 1 33 0 33	
Sudderth, T. 3 53 1 41		
Ford, Landon 3 16 0 6		
Sankey, Ahmauud 2 31 0 22		
Punting No. Yds Avg Long In20 T	B Punting No. Yds Avg Long In20 T	ГΒ
Anderson, B. 3 111 37.0 41 1	B Punting No. Yds Avg Long In20 T 2 Westbrooks, A. 6 213 35.5 44 0	0
Dunt Detumns No Vende TD Lens	Dunt Datuma No. Vanda TD Lang	
Punt Returns No. Yards TD Long	Punt Returns No. Yards TD Long	
Kick Returns No. Yards TD Long	Kick Returns No. Yards TD Long	
Jackson, Ronald 1 15 0 15	Townsend, Jace 4 27 0 14	
	Williamson, O. 1 23 0 20	
Tackles UA-A Total Sacks TFL	Tackles UA-A Total Sacks TFL	
Burden, Camden 6-2 7.0 2.0 3.0	Brown, Anthony 8-3 9.5 0.0 0.0	
Harris, Jordan 5-1 5.5 0.0 1.0	Barham, A.J. 4-5 6.5 0.0 0.0	
Newman, Major 4-0 4.0 0.0 1.0	Smith, DJ 5-2 6.0 0.0 0.5	
Tyson, Solomon 3-2 4.0 0.0 1.0	Lockhart, T. 4-4 6.0 0.0 2.0	
Otr Time Scoring Play	V-H	
1st 06:41 ALCOA - Sankey, Ahmauud 2 yd run		•
02:27 ALCOA - Sankey, Ahmauud 1 yd run	(Foley, Jett kick), 6-55 2:24 13 - 0	
2nd 11:53 ALCOA - Sudderth, T. 41 yd pass from Buckles, Ca		
3rd OO: 52 ALCOA - Anderson, B. 19 yd pass from Buckles, C		
4th 02:52 ALCOA - Burden, Camden 31 yd run	(Buckles, Caden rush), 8-69 4:36 35 - 0	

Quickie Statistics (Final) Alcoa vs Milan (Dec 4, 2020 at Cookeville, Tenn.)

Score

FIRST DOWNS

RUSHES-YARDS (NET)

TOTAL OFFENSE PLAYS-YARDS

PASSING YDS (NET)

Passes Att-Comp-Int

Fumble Returns-Yards

Kickoff Returns-Yards

Punts (Number-Avg)

Interception Returns-Yards

Punt Returns-Yards

ALCOA

42-178

26-19-0

68-466

35

21

288

0-0 0-0

1-15

3-37.0

2-0

MILAN

28-52

8-1-2

36-85

0-0

0-0

0-0

5-50

6-35.5

0

4

33

Purits (Number-Avg)	3-37.0	0-35.5				
Fumbles-Lost	2-1	1-1				
Penalties-Yards	5-50	2-19				
Possession Time	29:20	18:33				
Third-Down Conversions	8 of 13	1 of 10				
Fourth-Down Conversions	2 of 2	0 of 1				
Red-Zone Scores-Chances	3-4	0-0				
Red-Zone Scores-Chances	3-4	0-0				
Alcoa	Milan					
Rushing No. Gain Loss Net TD Lg Avg	Rushing	No. Gain Loss Ne	et TD Lg Avg			
Sankey, Ahmauud 22 80 2 78 2 12 3.5	Easley, G.		8 0 16 3.5			
Buckles, Caden 13 66 4 62 0 15 4.8	Brown, Anthony		9 0 14 3.2			
Burden, Camden 2 32 0 32 1 31 16.0	Williamson, O.		1 0 1 1.0			
Jackson, Ronald 1 10 0 10 0 13 10.0	Sullivan, H.		6 0 4 -0.6			
Jackson, Ronald 1 10 0 10 0 13 10.0	Sullivari, 11.	10 10 10 -	0 0 4 -0.0			
Passing C-A-I Yds TD Long Sack	Passing	C-A-I Yds	TD Long Sack			
Buckles, Caden 19-24-0 288 2 41 0	Sullivan, H.	1-8-2 33	0 33 1			
TEAM 0-1-0 0 0 0	Brown, Anthony	0-0-0 0	0 0 1			
	2.0, /					
Receiving No. Yards TD Long	Receiving	No. Yards TD	Long			
Anderson, B. 7 138 1 38	Pearson, Isaiah	1 33 0	33			
Sudderth, T. 3 53 1 41						
Ford, Landon 3 16 0 6						
Sankey, Ahmauud 2 31 0 22						
.,						
Punting No. Yds Avg Long In20 TB	Punting	No. Yds Avg I	ong In20 TB			
Anderson, B. 3 111 37.0 41 1 2	Westbrooks, A.	6 213 35.5	44 0 0			
Punt Returns No. Yards TD Long	Punt Returns	No. Yards TD	Long			
Kick Returns No. Yards TD Long	Kick Returns	No. Yards TD	Long			
Jackson, Ronald 1 15 0 15	Townsend, Jace	4 27 0	14			
	Williamson, O.	1 23 0	20			
	William Son, G.	. 20 0	20			
Tackles UA-A Total Sacks TFL	Tackles		cks TFL			
Burden, Camden 6-2 7.0 2.0 3.0	Brown, Anthony		0.0 0.0			
Harris, Jordan 5-1 5.5 0.0 1.0	Barham, A.J.	4-5 6.5	0.0 0.0			
Newman, Major 4-0 4.0 0.0 1.0	Smith, DJ	5-2 6.0	0.0 0.5			
Tyson, Solomon 3-2 4.0 0.0 1.0	Lockhart, T.	4-4 6.0	0.0 2.0			
Otr Time Scoring Play			V-H 6 - 0			
02:27 ALCOA - Sankey, Ahmauud 1 yd run (Fol		2:18	13 - 0			
2nd 11:53 ALCOA - Sudderth, T. 41 yd pass from Buckles, Caden (20 - 0			
3rd OO: 52 ALCOA - Anderson, B. 19 yd pass from Buckles, Caden			27 - 0			
4th 02:52 ALCOA - Burden, Camden 31 yd run (Buckles, Caden rush), 8-69 4:28 35						

2019 Class 3A State Football Playoffs

November 8 - December 6, 2019





Notes:

All times are local time. In the first and second rounds the higher seeded team shall be the host school. In the third round and semifinals in odd-numbered years the top team in each bracket shall be the host team. If two teams from the same region meet in the third round, the team seeded higher in the region standings shall host.

Scoring Summary (Final) Pearl-Cohn vs Alcoa (Dec. 6, 2019 at Cookeville, Tenn.)

Pearl-Cohn (13-1) vs. Alcoa (14-1)

Date: Dec. 6, 2019 • Site: Cookeville, Tenn. • Stadium: Tucker Stadium

Attendance:

Score by Quarters	1	2	3	4	Total
Pearl-Cohn	0	0	0	0	0
Alcoa	14	13	0	0	27

Otr Time	Scoring Play	V-H
1st 10:13	ALCOA - Vaulton, Sam 18 yd run (Rankin, Zeke kick), 1-18 0:07	0 - 7
01:46	ALCOA - Blankenship, T. 1 yd run (Rankin, Zeke kick), 9-52 5:02	0 - 14
2nd 08:33	ALCOA - Sankey, Ahmauud 35 yd run (Rankin, Zeke kick blockd), 5-90 2:38	0 - 20
01:51	ALCOA - Anderson, B. 11 yd pass from Vaulton, Sam (Rankin, Zeke kick), 7-87 2:55	0 - 27

Kickoff time: 3:00 PM • End of Game: 5:43 PM • Total elapsed time: 2:43

Officials: Referee: Jeremy Tollison; Umpire: Darryl Keckler; Linesman: Austin Thompson;

Line judge: Anthony Holbert; Back judge: Dillon Young; Field judge: Bobby Rollins;

Side judge: Jim Ward;

Temperature: 53 deg. • Wind: S 2 mph • Weather: overcast

Game MVP: Alcoa's Camden Burden

Team Statistics (Final) Pearl-Cohn vs Alcoa (Dec. 6, 2019 at Cookeville, Tenn.)

	PEARL	ALCOA
FIRST DOWNS	7	18
Rushing	3	16
Passing	2	2
Penalty	2	0
NET YARDS RUSHING	70	309
Rushing Attempts	28	44
Average Per Rush	2.5	7.0
Rushing Touchdowns	0	3
Yards Gained Rushing	111	322
Yards Lost Rushing	41	13
NET YARDS PASSING	35	48
Completions-Attempts-Int	8-17-0	4-12-0
Average Per Attempt	2.1	4.0
Average Per Completion	4.4	12.0
Passing Touchdowns	0	1
TOTAL OFFENSE YARDS	105	357
Total offense plays	45	56
Average Gain Per Play	2.3	6.4
Fumbles: Number-Lost	0-0	1-0
Penalties: Number-Yards	7-34	6-55
PUNTS-YARDS	8-243	3-95
Average Yards Per Punt	30.4	31.7
Net Yards Per Punt	27.2	26.7
Inside 20	2	2
50+ Yards	0	1
Touchbacks	0	0
Fair catch	3	0
KICKOFFS-YARDS	1-43	5-217
Average Yards Per Kickoff	43.0	43.4
Net Yards Per Kickoff	27.0	32.6
Touchbacks	0	2
Fair Catch Yards	0	0
Punt returns: Number-Yards-TD	1-15-0	2-25-0
Average Per Return	15.0	12.5
Kickoff returns: Number-Yds-TD	2-14-0	1-16-0
Average Per Return	7.0	16.0
Interceptions: Number-Yds-TD	0-0-0	0-0-0
Fumble Returns: Number-Yds-TD	0-0-0	0-0-0
Miscellaneous Yards	0	0
Possession Time	21:17	26:43
1st Quarter	6:10	5:50
2nd Quarter	6:27	5:33
3rd Quarter	5:18	6:42
4th Quarter	3:22	8:38
Third-Down Conversions	2 of 12	4 of 10
Fourth-Down Conversions	0 of 2	1 of 2
Red-Zone Scores-Chances	0-1	3-5
Touchdowns	0-1	3-5
Field goals	0-1	0-5
Sacks By: Number-Yards	1-4	3-21
PAT Kicks	0-0	3-4
Field Goals	0-0	0-1
Points off turnovers	0	0

Individual Statistics (Final) Pearl-Cohn vs Alcoa (Dec. 6, 2019 at Cookeville, Tenn.)

Pearl-Cohn	Alcoa

Rushing Dayton Jr, I. Owens, Martino Nabaa, Darius Breedlove, K. Totals	No. Gain Loss Net TD Lg Avg 16 71 17 54 0 54 3.4 6 29 21 8 0 19 1.3 5 11 3 8 0 5 1.6 1 0 0 0 0 0.0 28 111 41 70 0 54 2.5	Rushing No. Gain Loss Net TD Lg Avg Sankey, Ahmauud 13 98 3 95 1 35 7.3 Vaulton, Sam 13 104 9 95 1 22 7.3 Cox, Isaiah 3 56 0 56 0 44 18.7 Blankenship, T. 8 38 0 38 1 16 4.8 Tollett, Caden 2 17 0 17 0 14 8.5 Salter, Itty 2 5 0 5 0 5 2.5 Burden, Camden 1 4 0 4 4.0 Bass, Jeffrey 1 0 0 0 0 0 Jackson, Ronald 1 0 1 -1 0 0 -1.0 Totals 44 322 13 309 3 44 7.0
Passing Owens, Martino Totals	C-A-I Yds TD Long Sack 8-17-0 35 0 12 3 8-17-0 35 0 12 3	Passing C-A-I Yds TD Long Sack Vaulton, Sam 4-12-0 48 1 26 1 Totals 4-12-0 48 1 26 1
Receiving Brown, Bari'on Roberts, John Dayton Jr, I. Woodson, M. Totals	No. Yards TD Long 3 13 0 5 2 8 0 9 2 2 0 4 1 12 0 12 8 35 0 12	Receiving No. Yards TD Long Anderson, B. 2 13 1 11 Blankenship, T. 1 26 0 26 Cox, Isaiah 1 9 0 9 Totals 4 48 1 26
Punting Roberts, John Totals	No. Yds Avg Long In20 TB 8 243 30.4 35 2 0 8 243 30.4 35 2 0	Punting No. Yds Avg Long In20 TB Rankin, Zeke 2 95 47.5 60 2 0 TEAM 1 0 0.0 0 0 0 Totals 3 95 31.7 60 2 0
Returns Burleson, Don Watkins, Cedric Roberts, John Totals	Punt Kickoff Intercept No Yds Lg No Yds Lg No Yds Lg 1 15 0 0 0 0 0 0 0 0 0 1 16 0 0 0 0 0 0 1 -2 0 0 0 1 15 0 2 14 16 0 0 0	Returns No Yds Lg
Field goals	Otr Time Dist Result	Field goalsQtrTimeDistResultRankin, Zeke4th06:5131 yardsMissed
<u>Kickoffs</u> Newsom, Malachi	No. Yards Avg TB OB 1 43 43.0 0 0	KickoffsNo.YardsAvgTBOBRankin, Zeke521743.420
All-purpose Dayton Jr, I. Watkins, Cedric Burleson, Don Brown, Bari'on	Run Rcv KR PR IR Total 54 2 0 0 0 56 0 0 16 0 0 16 0 0 0 15 0 15 0 13 0 0 0 13	All-purpose Run Rcv KR PR IR Total Sankey, Ahmauud 95 0 16 0 0 111 Vaulton, Sam 95 0 0 0 0 95 Cox, Isaiah 56 9 0 17 0 82 Blankenship, T. 38 26 0 0 0 64

FUMBLES: Pearl-Cohn-None. Alcoa-Vaulton, Sam 1-0.

Defensive Statistics (Final) Pearl-Cohn vs Alcoa (Dec. 6, 2019 at Cookeville, Tenn.)

# Pearl-Cohn	Solo	Ast	Total	Sacks-Yds	TFL-Yds	FF	FR-Yds	Int-Yds	BrUp	Blks	QBH
25 Trotter, Dewain	5	5	7.5	-	-	-	-	-	-	-	-
55 Wade, Desean	6	1	6.5	1.0-4	2.5-7	1	-	-	-	-	1
27 Seward, J.	5	3	6.5	-	0.5-2	-	-	-	-	-	-
6 Burleson, Don	3	4	5.0	-	1.5-3	-	-	-	-	1	-
19 Carr, Ronald	2	4	4.0	-	-	-	-	-	-	-	-
5 Jordan, Erion	2	3	3.5	-	0.5-1	-	-	-	-	-	-
21 Coffee, Kavon	3	0	3.0	-	-	-	-	-	-	-	-
54 Moseley, Corey	2	1	2.5	-	-	-	-	-	-	-	-
64 Griffin, W.	2	0	2.0	-	-	-	-	-	-	-	-
9 Okelo, William	2	0	2.0	-	-	-	-	-	-	-	-
29 Hoggett, Corey	1	2	2.0	-	-	-	-	-	-	-	-
51 Turrentine, T.	0	3	1.5	-	-	-	-	-	-	-	-
31 Cross, Frankie	1	0	1.0	-	-	-	-	-	-	-	-
22 Clayton, Caleb	0	0	0.0	-	-	-	-	-	-	1	_
Totals	34	26	47.0	1.0-4	5.0-13	1	0-0	0-0	0	2	1
# Alcoa	Solo			Sacks-Yds	TFL-Yds	FF	FR-Yds	Int-Yds	BrUp	Blks	
8 Burden, Camden	8	0	8.0	Sacks-Yds 2.0-13	3.0-15	FF -	FR-Yds -	Int-Yds -	BrUp -	Blks -	QBH 2
8 Burden, Camden5 Armstrong Jr			8.0 5.5			FF - -	FR-Yds - -	Int-Yds - -	BrUp - -	Blks - -	
8 Burden, Camden5 Armstrong Jr4 Anderson, B.	8	0 1 0	8.0 5.5 4.0		3.0-15 3.0-10 -	FF - -	FR-Yds - - -	Int-Yds - - -	BrUp - -	Blks - -	
8 Burden, Camden5 Armstrong Jr4 Anderson, B.1 Carroll, Grey	8 5 4 3	0 1 0 2	8.0 5.5 4.0 4.0		3.0-15 3.0-10 - 3.0-5	FF - - -	FR-Yds - - - -	Int-Yds - - - -	BrUp - - - -	Blks - - - -	
8 Burden, Camden5 Armstrong Jr4 Anderson, B.1 Carroll, Grey45 Bauman, Braxton	8 5 4 3 3	0 1 0 2 1	8.0 5.5 4.0 4.0 3.5		3.0-15 3.0-10 - 3.0-5 2.0-5	FF	FR-Yds - - - - -	Int-Yds - - - - -	BrUp - - - -	Blks - - - -	
 8 Burden, Camden 5 Armstrong Jr 4 Anderson, B. 1 Carroll, Grey 45 Bauman, Braxton 13 Jackson, Ronald 	8 5 4 3 3 2	0 1 0 2	8.0 5.5 4.0 4.0 3.5 2.5		3.0-15 3.0-10 - 3.0-5	FF	FR-Yds	Int-Yds	BrUp	Blks	
 8 Burden, Camden 5 Armstrong Jr 4 Anderson, B. 1 Carroll, Grey 45 Bauman, Braxton 13 Jackson, Ronald 15 Sankey, Ahmauud 	8 5 4 3 3	0 1 0 2 1	8.0 5.5 4.0 4.0 3.5 2.5 2.0		3.0-15 3.0-10 - 3.0-5 2.0-5	FF	FR-Yds	Int-Yds	BrUp	Blks	
 8 Burden, Camden 5 Armstrong Jr 4 Anderson, B. 1 Carroll, Grey 45 Bauman, Braxton 13 Jackson, Ronald 15 Sankey, Ahmauud 7 Blankenship, T. 	8 5 4 3 3 2 2 2	0 1 0 2 1	8.0 5.5 4.0 4.0 3.5 2.5 2.0 2.0		3.0-15 3.0-10 - 3.0-5 2.0-5	FF	FR-Yds	Int-Yds	BrUp - - - - - - - -	Blks	
 8 Burden, Camden 5 Armstrong Jr 4 Anderson, B. 1 Carroll, Grey 45 Bauman, Braxton 13 Jackson, Ronald 15 Sankey, Ahmauud 7 Blankenship, T. 17 Tollett, Caden 	8 5 4 3 3 2 2 2 2	0 1 0 2 1 1 0 0	8.0 5.5 4.0 4.0 3.5 2.5 2.0 2.0		3.0-15 3.0-10 - 3.0-5 2.0-5	FF	FR-Yds	Int-Yds	BrUp - - - - - - - - -	Blks	
8 Burden, Camden 5 Armstrong Jr 4 Anderson, B. 1 Carroll, Grey 45 Bauman, Braxton 13 Jackson, Ronald 15 Sankey, Ahmauud 7 Blankenship, T. 17 Tollett, Caden 18 Newman, Major	8 5 4 3 2 2 2 2 1	0 1 0 2 1 1 0	8.0 5.5 4.0 4.0 3.5 2.5 2.0 2.0 2.0	2.0-13	3.0-15 3.0-10 - 3.0-5 2.0-5 1.0-1 - -	FF	FR-Yds	Int-Yds	BrUp	Blks	
8 Burden, Camden 5 Armstrong Jr 4 Anderson, B. 1 Carroll, Grey 45 Bauman, Braxton 13 Jackson, Ronald 15 Sankey, Ahmauud 7 Blankenship, T. 17 Tollett, Caden 18 Newman, Major 44 Sudderth, T.	8 5 4 3 3 2 2 2 2 2 1 1	0 1 0 2 1 1 0 0 0	8.0 5.5 4.0 4.0 3.5 2.5 2.0 2.0 2.0 1.0		3.0-15 3.0-10 - 3.0-5 2.0-5	FF	FR-Yds	Int-Yds	BrUp	Blks	
8 Burden, Camden 5 Armstrong Jr 4 Anderson, B. 1 Carroll, Grey 45 Bauman, Braxton 13 Jackson, Ronald 15 Sankey, Ahmauud 7 Blankenship, T. 17 Tollett, Caden 18 Newman, Major 44 Sudderth, T. 40 Bonham, Zane	8 5 4 3 3 2 2 2 2 1 1 1	0 1 0 2 1 1 0 0 0 0	8.0 5.5 4.0 4.0 3.5 2.5 2.0 2.0 1.0 1.0	2.0-13	3.0-15 3.0-10 - 3.0-5 2.0-5 1.0-1 - -	FF	FR-Yds	Int-Yds	BrUp	Blks	
8 Burden, Camden 5 Armstrong Jr 4 Anderson, B. 1 Carroll, Grey 45 Bauman, Braxton 13 Jackson, Ronald 15 Sankey, Ahmauud 7 Blankenship, T. 17 Tollett, Caden 18 Newman, Major 44 Sudderth, T.	8 5 4 3 3 2 2 2 2 2 1 1	0 1 0 2 1 1 0 0 0	8.0 5.5 4.0 4.0 3.5 2.5 2.0 2.0 2.0 1.0	2.0-13	3.0-15 3.0-10 - 3.0-5 2.0-5 1.0-1 - -	FF	FR-Yds	Int-Yds	BrUp	Blks	

Participation Report (Final) Pearl-Cohn vs Alcoa (Dec. 6, 2019 at Cookeville, Tenn.)

Pearl-Cohn: 1-Watkins, Cedric, 2-Breedlove, K., 3-Dayton Jr, I., 5-Jordan, Erion, 6-Burleson, Don, 7-Brown, Bari'on, 8-Woodson, M., 9-Okelo, William, 13-Roberts, John, 17-Owens, Martino, 19-Carr, Ronald, 20-Nabaa, Darius, 21-Coffee, Kavon, 22-Clayton, Caleb, 25-Trotter, Dewain, 27-Seward, J., 29-Hoggett, Corey, 31-Cross, Frankie, 51-Turrentine, T., 54-Moseley, Corey, 55-Wade, Desean, 64-Griffin, W., 84-Newsom, Malachi.

Alcoa: 1-Carroll, Grey, 4-Anderson, B., 5-Armstrong Jr, 6-Salter, Itty, 7-Blankenship, T., 8-Burden, Camden, 12-Cox, Isaiah, 13-Jackson, Ronald, 14-Vaulton, Sam, 15-Sankey, Ahmauud, 17-Tollett, Caden, 18-Newman, Major, 27-Bass, Jeffrey, 40-Bonham, Zane, 44-Sudderth, T., 45-Bauman, Braxton, 67-Garland, Brock, 96-Rankin, Zeke.

Drive Chart (By Team) (Final) Pearl-Cohn vs Alcoa (Dec. 6, 2019 at Cookeville, Tenn.)

	Drive Started				Drive Ended			Consumed	
Team	Qtr	Spot	Time	Obtained	Spot	Time	How lost	PI - Yds	TOP
PEARL	1st	P03	11:19	Punt	P01	10:20	Punt	3 - (2)	0:59
PEARL		P20	10:13	Kickoff	P37	06:48	Punt	6 - 17	3:25
PEARL		P43	01:46	Kickoff	A45	11:11	Punt	5 - 12	2:35
PEARL	2nd	P25	08:33	Kickoff	A48	04:46	Punt	8 - 27	3:47
PEARL		P29	01:51	Kickoff	A37	00:00	Downs	5 - 34	1:51
PEARL	3rd	P20	12:00	Kickoff	P27	10:33	Punt	3 - 7	1:27
PEARL		P03	05:20	Downs	P04	02:50	Punt	3 - 1	2:30
PEARL		P01	01:21	Punt	P08	11:00	Punt	4 - 7	2:21
PEARL	4th	P20	06:51	Missed FG	P38	04:58	Punt	4 - 18	1:53
PEARL		A21	02:23	Punt	A27	01:54	Downs	4 - (6)	0:29.

	1st	2nd	3rd	4th	1st	2nd		
Pearl-Cohn	Qtr	Qtr	Qtr	Qtr	Half	Half	Total	
Time of possession	06:10	06:27	05:18	03:22	12:37	08:40	21:17	
3rd down conversions	1-3	1-4	0-2	0-3	2-7	0-5	2-12	
Average field position	P22	P27	P08	P49	P24	P24	P24	
4th down conversions	0-0	0-1	0-0	0-1	0-1	0-1	0-2	

	Drive Started					Drive	Consumed		
Team	Qtr	Spot	Time	Obtained	Spot	Time	How lost	PI - Yds	TOP
ALCOA	1st	A33	12:00	Kickoff	A37	11:19	Punt	3 - 4	0:41
ALCOA		P18	10:20	Punt	P00	10:13	*TOUCHDOWN	1 - 18	0:07.
ALCOA		A48	06:48	Punt	P00	01:46	*TOUCHDOWN	9 - 52	5:02 .
ALCOA	2nd	A10	11:11	Punt	P00	08:33	*TOUCHDOWN	5 - 90	2:38
ALCOA		A13	04:46	Punt	P00	01:51	*TOUCHDOWN	7 - 87	2:55 .
ALCOA		A37	00:00	Downs	A37	00:00	End of half	0 - 0	0:00
ALCOA	3rd	A44	10:33	Punt	P03	05:20	Downs	14 - 53	5:13.
ALCOA		P37	02:50	Punt	P36	01:21	Punt	3 - 1	1:29
ALCOA	4th	P35	11:00	Punt	P14	06:51	Missed FG	9 - 21	4:09 .
ALCOA		A35	04:58	Punt	A36	02:23	Punt	3 - 1	2:35
ALCOA		A27	01:54	Downs	A46	00:00	End of half	3 - 19	1:54

	1st	2nd	3rd	4th	1st	2nd	
Alcoa	Qtr	Qtr	Qtr	Qtr	Half	Half	Total
Time of possession	05:50	05:33	06:42	08:38	11:23	15:20	26:43
3rd down conversions	1-2	0-0	2-5	1-3	1-2	3-8	4-10
Average field position	P46	A11	P47	A42	A37	A46	A42
4th down conversions	0-0	0-0	1-2	0-0	0-0	1-2	1-2

Drive Chart (By Quarter) (Final) Pearl-Cohn vs Alcoa (Dec. 6, 2019 at Cookeville, Tenn.)

Drive Started						Driv	Consum	ned	
Team	Qtr	Spot	Time	Obtained	Spot	Time	How lost	PI - Yds	TOP
ALCOA	1st	A33	12:00	Kickoff	A37	11:19	Punt	3 - 4	0:41
PEARL		P03	11:19	Punt	P01	10:20	Punt	3 - (2)	0:59
ALCOA		P18	10:20	Punt	P00	10:13	*TOUCHDOWN	1 - 18	0:07 .
PEARL		P20	10:13	Kickoff	P37	06:48	Punt	6 - 17	3:25
ALCOA		A48	06:48	Punt	P00	01:46	*TOUCHDOWN	9 - 52	5:02 .
PEARL		P43	01:46	Kickoff	A45	11:11	Punt	5 - 12	2:35
ALCOA	2nd	A10	11:11	Punt	P00	08:33	*TOUCHDOWN	5 - 90	2:38
PEARL		P25	08:33	Kickoff	A48	04:46	Punt	8 - 27	3:47
ALCOA		A13	04:46	Punt	P00	01:51	*TOUCHDOWN	7 - 87	2:55 .
PEARL		P29	01:51	Kickoff	A37	00:00	Downs	5 - 34	1:51
ALCOA		A37	00:00	Downs	A37	00:00	End of half	0 - 0	0:00
PEARL	3rd	P20	12:00	Kickoff	P27	10:33	Punt	3 - 7	1:27
ALCOA		A44	10:33	Punt	P03	05:20	Downs	14 - 53	5:13.
PEARL		P03	05:20	Downs	P04	02:50	Punt	3 - 1	2:30
ALCOA		P37	02:50	Punt	P36	01:21	Punt	3 - 1	1:29
PEARL		P01	01:21	Punt	P08	11:00	Punt	4 - 7	2:21
ALCOA	4th	P35	11:00	Punt	P14	06:51	Missed FG	9 - 21	4:09 .
PEARL		P20	06:51	Missed FG	P38	04:58	Punt	4 - 18	1:53
ALCOA		A35	04:58	Punt	A36	02:23	Punt	3 - 1	2:35
PEARL		A21	02:23	Punt	A27	01:54	Downs	4 - (6)	0:29.
ALCOA		A27	01:54	Downs	A46	00:00	End of half	3 - 19	1:54

Play-by-Play Summary (1st quarter) Pearl-Cohn vs Alcoa (Dec. 6, 2019 at Cookeville, Tenn.)

Pearl-Cohn captains: Watkins, Breedlove, Owens, Martino, Griffin Alcoa captains: Malik, Mitchell, Alford, Rankin Pearl-Cohn won toss and deferred, will kickoff and defend south end	
zone 1-10 Pearl 40 PEARL ball on PEARL40. Newsom, Malachi kickoff 43 yards to the ALCOA17, Sankey, Ahmauud return 16 yards to the	
ALCOA33 (Cross, Frankie). 1-10 Alcoa 33 Vaulton, Sam pass incomplete to Cox, Isaiah. 2-10 Alcoa 33 Burden, Camden rush for 4 yards to the ALCOA37 (Carr, Ronald). 3-6 Alcoa 37 Vaulton, Sam pass incomplete to Burden, Camden.	
4-6 Alcoa 37 Rankin, Zeke punt 60 yards to the PEARL3, downed. <i>3 plays, 4 yards, 0:41</i>	
PEARL-COHN drive start at 11:19. 1-10 Pearl 03 Owens, Martino pass incomplete to Roberts, John.	
2-10 Pearl 03 Timeout Pearl-Cohn, clock 11:15. 2-10 Pearl 03 Dayton Jr, I. rush for loss of 2 yards to the PEARL1 (Armstrong Jr).	
3-12 Pearl 01 Owens, Martino pass incomplete to Watkins, Cedric, QB hurry by Burden, Camden. 4-12 Pearl 01 Roberts, John punt 34 yards to the PEARL35, Cox, Isaiah return 17 yards to the PEARL18 (Okelo, William).	
3 plays, minus 2 yards, 0:59 ALCOA drive start at 10:20.	
1-10 Pearl 18 Vaulton, Sam rush for 18 yards to the PEARLO, 1ST DOWN ALCOA, TOUCHDOWN, clock 10:13. 1-G Pearl 03 Rankin, Zeke kick attempt good.	R1
Alcoa 7, Pearl-Cohn 0	
<i>1 play, 18 yards, 0:07</i> Rankin, Zeke kickoff 60 yards to the PEARLO, touchback.	
PEARL-COHN drive start at 10:13.	
1-10 Pearl 20 Owens, Martino rush for 8 yards to the PEARL28 (Tollett, Caden).2-2 Pearl 28 Dayton Jr, I. rush for loss of 2 yards to the PEARL26 (Carroll, Grey).	
3-4 Pearl 26 Owens, Martino pass complete to Brown, Bari'on for 5 yards to the PEARL31, 1ST DOWN PEARL (Jackson, Ronald).	P1
1-10 Pearl 31 Dayton Jr, I. rush for 1 yard to the PEARL32 (Carroll, Grey; Bauman, Braxton).2-9 Pearl 32 Dayton Jr, I. rush for loss of 2 yards to the PEARL30 (Burden, Camden).	
3-11 Pearl 30 Dayton Jr, I. rush for 7 yards to the PEARL37 (Burden, Camden). 4-4 Pearl 37 Roberts, John punt 15 yards to the ALCOA48, downed.	
6 plays, 17 yards, 3:25	
ALCOA drive start at 06:48.	
1-10 Alcoa 48 Sankey, Ahmauud rush for 7 yards to the PEARL45 (Carr, Ronald).2-3 Pearl 45 Blankenship, T. rush for 5 yards to the PEARL40, 1ST DOWN ALCOA (Wade, Desean).	R2
1-10 Pearl 40 Sankey, Ahmauud rush for 7 yards to the PEARL33 (Carr, Ronald), PENALTY ALCOA holding (Malik, Hall) 10 yards to the 50 yardline, NO PLAY.	
1-20 Alcoa 50 Cox, Isaiah rush for 6 yards to the PEARL44 (Jordan, Erion; Carr, Ronald).	5.0
2-14 Pearl 44 Vaulton, Sam pass complete to Blankenship, T. for 26 yards to the PEARL18, 1ST DOWN ALCOA (Coffee, Kavon).	Р3
1-10 Pearl 18 Vaulton, Sam rush for 9 yards to the PEARL9 (Trotter, Dewain).2-1 Pearl 09 Sankey, Ahmauud rush for 2 yards to the PEARL7, 1ST DOWN ALCOA (Trotter, Dewain).	R4
1-G Pearl 07 Blankenship, T. rush for 1 yard to the PEARL6 (Seward, J.).	11.4
2-G Pearl 06 Sankey, Ahmauud rush for 5 yards to the PEARL1 (Carr, Ronald; Trotter, Dewain). 3-G Pearl 01 Blankenship, T. rush for 1 yard to the PEARL0, TOUCHDOWN, clock 01:46.	
3-G Pearl 01 Blankenship, T. rush for 1 yard to the PEARLO, TOUCHDOWN, clock 01:46. 1-G Pearl 03 Rankin, Zeke kick attempt good.	
Alcoa 14, Pearl-Cohn 0	
<i>9 plays, 52 yards, 5:02</i> Rankin, Zeke kickoff 33 yards to the PEARL27, Watkins, Cedric return 16 yards to the	
PEARL43 (Bonham, Zane).	
PEARL-COHN drive start at 01:46. 1-10 Pearl 43 Dayton Jr, I. rush for loss of 2 yards to the PEARL41 (Bauman, Braxton).	
2-12 Pearl 41 Nabaa, Darius rush for loss of 3 yards to the PEARL38 (Bauman, Braxton).	
3-15 Pearl 38 Owens, Martino pass incomplete to Watkins, Cedric, PENALTY ALCOA pass interference (Anderson, B.) 15 yards to the ALCOA47, 1ST DOWN PEARL, NO PLAY.	X2
1-10 Alcoa 47 Owens, Martino pass incomplete to Allen, Danmion.	
END OF 1st QUARTER: Alcoa 14, Pearl-Cohn 0	
Time 1st Downs Conversions	

Rushing

8-5

10-58

0-0

0-0

Passing

1-4-0-5

1-3-0-26

Penalties

0-0

2-25

Quarter Summary

Pearl-Cohn

Alcoa

Poss

1 1

1 0 4

2

1-3

1-2

0 06:10

14 05:50

Quickie Statistics (1st quarter) Pearl-Cohn vs Alcoa (Dec. 6, 2019 at Cookeville, Tenn.)

Score

FIRST DOWNS

RUSHES-YARDS (NET)

TOTAL OFFENSE PLAYS-YARDS

PASSING YDS (NET)

Passes Att-Comp-Int

Fumble Returns-Yards

Kickoff Returns-Yards

Punts (Number-Avg)

Fumbles-Lost

Penalties-Yards

Interception Returns-Yards

Punt Returns-Yards

PEARL

0

2

5

8-5

4-1-0

12-10

0-0

0-0

0-0

0-0

0-0

1-16

2-24.5

ALCOA

10-58

3-1-0

13-84

0-0

1-17

1-16

1-60.0

0-0

0-0

2-25

14

26

4

	Possession Time	06:10	05:50		
	Third-Down Conversions	1 of 3	1 of 2		
	Fourth-Down Conversions	0 of 0	0 of 0		
Pearl-Cohn		Alcoa			
Rushing	No. Gain Loss Net TD Lg Avg	Rushing	No. Gain Lo	ss Net TD	Lg Avg
Owens, Martino	1 8 0 8 0 8 8.0	Vaulton, Sam	2 27	0 27 1	18 13.5
Dayton Jr, I.	6 8 8 0 0 7 0.0	Sankey, Ahmauud	3 14	0 14 0	7 4.7
Nabaa, Darius	1 0 3 -3 0 0 -3.0	Blankenship, T.	3 7	0 7 1	5 2.3
		Cox, Isaiah	1 6	0 6 0	6 6.0
Passing	C-A-I Yds TD Long Sack	Passing	C-A-I	Yds TD Lo	ng Sack
Owens, Martino	C-A-I Yds TD Long Sack 1-4-0 5 0 5 0	Vaulton, Sam	1-3-0	26 0	26 0
•					
Receiving	No. Yards TD Long	Receiving	No. Yards		
Brown, Bari'on	1 5 0 5	Blankenship, T.	1 26	0 26	5
Punting	No. Yds Avg Long In20 TB	Punting	No. Yds	Avg Long	In20 TB
Roberts, John	2 49 24.5 34 0 0	Rankin, Zeke		60.0 60	1 0
Punt Returns	No. Yards TD Long	Punt Returns	No. Yards	TD Long	
		Cox, Isaiah	1 17	0 17	7
Kiek Detume	No Vanda TD Lang	Kiek Detume	No Vondo	TD Lama	
Kick Returns Watkins, Cedric	No. Yards TD Long 1 16 0 16	Kick Returns Sankey, Ahmauud	No. Yards 1 16	TD Long 0 16	<u> </u>
Watkins, Courie	1 10 0 10	Sankey, Animada	1 10	0 10	,
Tackles	UA-A Total Sacks TFL	Tackles	UA-A Tota	I Sacks	TFL
Carr, Ronald	2-2 3.0 0.0 0.0	Bauman, Braxton	2-1 2.5	5 0.0	2.0
Trotter, Dewain	2-1 2.5 0.0 0.0	Burden, Camden	2-0 2.0		1.0
Cross, Frankie	1-0 1.0 0.0 0.0	Carroll, Grey	1-1 1.5		1.0
Wade, Desean	1-0 1.0 0.0 0.0	Jackson, Ronald	1-0 1.0	0.0	0.0
<u> Otr Time</u>	Scoring Play				V-H
1st 10:13	ALCOA - Vaulton, Sam 18 yd run (Ranki				0 - 7
01:46	ALCOA - Blankenship, T. 1 yd run (Rank	in, Zeke kick), 9-52	5:02		0 - 14

Play-by-Play Summary (2nd quarter) Pearl-Cohn vs Alcoa (Dec. 6, 2019 at Cookeville, Tenn.)

·	
2-10 Alcoa 47 Start of 2nd guarter, clock 12:00.	
2-10 Alcoa 47 Nabaa, Darius rush for 2 yards to the ALCOA45 (Blankenship, T.).	
3-8 Alcoa 45 Owens, Martino pass incomplete to Allen, Danmion.	
4-8 Alcoa 45 Roberts, John punt 35 yards to the ALCOA10, downed.	
5 plays, 12 yards, 2:35	
ALCOA drive start at 11:11.	
1-10 Alcoa 10 PENALTY PEARL offside defense 5 yards to the ALCOA15.1-5 Alcoa 15 Sankey, Ahmauud rush for no gain to the ALCOA15 (Burleson, Don).	
2-5 Alcoa 15 Vaulton, Sam rush for 10 yards to the ALCOA25, 1ST DOWN ALCOA (Wade, Desean).	R5
1-10 Alcoa 25 Cox, Isaiah rush for 44 yards to the PEARL31, 1ST DOWN ALCOA (Trotter, Dewain).	R6
1-10 Pearl 31 Vaulton, Sam sacked for loss of 4 yards to the PEARL35 (Wade, Desean).	
2-14 Pearl 35 Sankey, Ahmauud rush for 35 yards to the PEARLO, 1ST DOWN ALCOA, TOUCHDOWN, clock 08	:33. R7
1-G Pearl 03 Rankin, Zeke kick attempt failed (blocked) (blocked by Clayton, Caleb).	
Alcoa 20, Pearl-Cohn 0	
5 plays, 90 yards, 2:38	
Rankin, Zeke kickoff 35 yards to the PEARL25, fair catch by Roberts, John. PEARL-COHN drive start at 08:33.	
1-10 Pearl 25 PENALTY PEARL false start (Brown, Bari'on) 5 yards to the PEARL20.	
1-15 Pearl 20 Owens, Martino pass complete to Brown, Bari'on for 5 yards to the PEARL25 (Armstrong Jr).	
2-10 Pearl 25 Dayton Jr, I. rush for loss of 1 yard to the PEARL24 (Carroll, Grey).	
3-11 Pearl 24 Owens, Martino rush for 19 yards to the PEARL43, 1ST DOWN PEARL.	R3
1-10 Pearl 43 Owens, Martino pass complete to Roberts, John for 9 yards to the ALCOA48 (Anderson, B.).	
2-1 Alcoa 48 Dayton Jr, I. rush for 1 yard to the ALCOA47, 1ST DOWN PEARL (Armstrong Jr).	R4
1-10 Alcoa 47 Dayton Jr, I. rush for 1 yard to the ALCOA46 (Carroll, Grey; Garland, Brock).	
 2-9 Alcoa 46 Owens, Martino pass incomplete to Brown, Bari'on. 3-9 Alcoa 46 Owens, Martino pass complete to Dayton Jr, I. for loss of 2 yards to the ALCOA48 	
3-9 Alcoa 46 Owens, Martino pass complete to Dayton Jr, I. for loss of 2 yards to the ALCOA48 (Armstrong Jr).	
4-11 Alcoa 48 Roberts, John punt 35 yards to the ALCOA13, fair catch by Burden, Camden.	
8 plays, 27 yards, 3:47	
ALCOA drive start at 04:46.	
1-10 Alcoa 13 Blankenship, T. rush for 16 yards to the ALCOA29, 1ST DOWN ALCOA (Trotter, Dewain).	R8
1-10 Alcoa 29 Sankey, Ahmauud rush for 1 yard to the ALCOA30 (Carr, Ronald; Seward, J.).	
2-9 Alcoa 30 Vaulton, Sam rush for 22 yards to the PEARL48, fumble forced by Wade, Desean, fumble by	R9
Vaulton, Sam recovered by ALCOA Vaulton, Sam at PEARL47, Vaulton, Sam for no gain to the	
PEARL47, 1ST DOWN ALCOA (Wade, Desean). 1-10 Pearl 47 Sankey, Ahmauud rush for 7 yards to the PEARL40 (Hoggett, Corey).	
2-3 Pearl 40 Timeout Alcoa, clock 02:35.	
2-3 Pearl 40 Sankey, Ahmauud rush for 8 yards to the PEARL32, 1ST DOWN ALCOA (Trotter, Dewain).	R10
1-10 Pearl 32 Vaulton, Sam rush for 21 yards to the PEARL11, 1ST DOWN ALCOA (Coffee, Kavon).	R11
1-10 Pearl 11 Vaulton, Sam pass complete to Anderson, B. for 11 yards to the PEARLO, 1ST DOWN ALCOA,	P12
TOUCHDOWN, clock 01:51.	
1-G Pearl 03 Rankin, Zeke kick attempt good.	
Alcoa 27, Pearl-Cohn 0	
<i>7 plays, 87 yards, 2:55</i> Rankin, Zeke kickoff 29 yards to the PEARL31, Roberts, John return -2 yards to the	
PEARL29 (Anderson, B.).	
PEARL-COHN drive start at 01:51.	
1-10 Pearl 29 PENALTY PEARL false start (Brown, Bari'on) 5 yards to the PEARL24.	
1-15 Pearl 24 Dayton Jr, I. rush for 54 yards to the ALCOA22, 1ST DOWN PEARL (Anderson, B.).	R5
1-10 Alcoa 22 Dayton Jr, I. rush for no gain to the ALCOA22 (Blankenship, T.).	
2-10 Alcoa 22 Owens, Martino sacked for loss of 12 yards to the ALCOA34 (Burden, Camden).	
3-22 Alcoa 34 Timeout Alcoa, clock 00:19. 3-22 Alcoa 34 Dayton Jr, I. rush for loss of 2 yards to the ALCOA36 (Carroll, Grey).	
4-24 Alcoa 36 Timeout Pearl-Cohn, clock 00:04.	
4-24 Alcoa 36 Owens, Martino sacked for loss of 1 yard to the ALCOA37 (Burden, Camden).	
5 plays, 34 yards, 1:51	
ALCOA drive start at 00:00.	
End of half, clock 00:00.	

END OF 2nd QUARTER: Alcoa 27, Pearl-Cohn 0

		Time		1st D	owns	3	Convers	sions			
Quarter Summary	Score	Poss	R	Ρ	Χ	Т	3rd	4th	Rushing	Passing	Penalties
Pearl-Cohn	0	06:27	3	0	0	3	1-4	0-1	10-61	3-5-0-12	3-15
Alcoa	13	05:33	7	1	0	8	0-0	0-0	11-161	1-1-0-11	0-0

Quickie Statistics (Halftime) Pearl-Cohn vs Alcoa (Dec. 6, 2019 at Cookeville, Tenn.)

Score

FIRST DOWNS

RUSHES-YARDS (NET)

TOTAL OFFENSE PLAYS-YARDS

PASSING YDS (NET)

Passes Att-Comp-Int

Fumble Returns-Yards

Kickoff Returns-Yards

Punts (Number-Avg)

Fumbles-Lost

Interception Returns-Yards

Punt Returns-Yards

PEARL

18-66

9-4-0

27-83

0-0

0-0

0-0

0-0

2-14

4-29.8

0

5

17

ALCOA

21-219

4-2-0

25-256

27

12

37

0-0

1-17

1-16

1-60.0

0-0

1-0

	Penalties-Yards	3-15	2-25	
	Possession Time	12:37	11:23	
	Third-Down Conversions	2 of 7	1 of 2	
	Fourth-Down Conversions	0 of 1	0 of 0	
Pearl-Cohn		Alcoa		
Rushing	No. Gain Loss Net TD Lg Avg	Rushing	No. Gain Loss Net T	D Lg Avg
Dayton Jr, I.	12 64 11 53 0 54 4.4	Vaulton, Sam	6 81 4 77	1 22 12.8
Owens, Martino	4 27 13 14 0 19 3.5	Sankey, Ahmauud		1 35 8.1
Nabaa, Darius	2 2 3 -1 0 2 -0.5	Cox, Isaiah		0 44 25.0
		Blankenship, T.	4 23 0 23	1 16 5.8
Passing	C-A-I Yds TD Long Sack	Passing	C-A-I Yds TD I	_ong Sack
Owens, Martino	4-9-0 17 0 9 2	Vaulton, Sam	2-4-0 37 1	26 1
Receiving	No. Yards TD Long	Receiving	No. Yards TD Lo	
Brown, Bari'on	2 10 0 5	Blankenship, T.		26
Roberts, John	1 9 0 9	Anderson, B.	1 11 1	11
Dayton Jr, I.	1 -2 0 0			
Punting	No. Yds Avg Long In20 TB	Punting	No. Yds Avg Lond	In20 TB
Roberts, John	4 119 29.8 35 2 0	Rankin, Zeke	1 60 60.0 60	
Dunt Daturna	No Vordo TD Long	Dunt Daturna	No Vordo ID Los	20
Punt Returns	No. Yards TD Long	Punt Returns Cox, Isaiah	No. Yards TD Loi	<u>19</u> 17
		COX, ISalali	1 17 0	17
Kick Returns	No. Yards TD Long	Kick Returns	No. Yards TD Loi	na
Watkins, Cedric	1 16 0 16	Sankey, Ahmauud		16
Roberts, John	1 -2 0 0	·		
Tackles	UA-A Total Sacks TFL	Tackles	UA-A Total Sacks	TFL
Trotter, Dewain	5-1 5.5 0.0 0.0	Burden, Camden	4-0 4.0 2.0	3.0
Wade, Desean	5-0 5.0 1.0 1.0	Armstrong Jr	4-0 4.0 0.0	2.0
Carr, Ronald	2-3 3.5 0.0 0.0	Carroll, Grey	3-2 4.0 0.0	3.0
Coffee, Kavon	2-0 2.0 0.0 0.0	Anderson, B.	3-0 3.0 0.0	0.0
Qtr Time	Scoring Play			V-H
1st 10:13	ALCOA - Vaulton, Sam 18 yd run (Ranki	in. Zeke kick) 1-18 (0: 07	0 - 7
01:46	ALCOA - Blankenship, T. 1 yd run (Rank			0 - 14
2nd 08:33	ALCOA - Sankey, Ahmauud 35 yd run (F			0 - 20
01:51	ALCOA - Anderson, B. 11 yd pass from Vaulton, Sam (0 - 27

Play-by-Play Summary (3rd quarter) Pearl-Cohn vs Alcoa (Dec. 6, 2019 at Cookeville, Tenn.)

Start of 3rd quarter, clock 12:00.

1-10	Alcoa 37	ALCOA ball on ALCOA40.	

Rankin, Zeke kickoff 60 yards to the PEARLO, touchback.

PEARL-COHN drive start at 12:00.

- 1-10 Pearl 20 Dayton Jr, I. rush for 5 yards to the PEARL25 (Tollett, Caden).
- 2-5 Pearl 25 Dayton Jr, I. rush for 2 yards to the PEARL27 (Burden, Camden).
- Pearl 27 Owens, Martino pass incomplete to Dayton Jr, I., QB hurry by Burden, Camden. 3-3
- 4-3 Pearl 27 Roberts, John punt 29 yards to the ALCOA44, fair catch by Burden, Camden.

3 plays, 7 yards, 1:27

ALCOA drive start at 10:33.

- Cox, Isaiah rush for 6 yards to the 50 yardline (Jordan, Erion). 1-10 Alcoa 44
- 2-4 Alcoa 50 Blankenship, T. rush for no gain to the 50 yardline (Carr, Ronald; Trotter, Dewain).
- 3-4 Alcoa 50 Timeout Alcoa, clock 09:38.
- Alcoa 50 Vaulton, Sam rush for 5 yards to the PEARL45, 1ST DOWN ALCOA (Moseley, Corey). 3-4
- Vaulton, Sam pass complete to Cox, Isaiah for 9 yards to the PEARL36 (Coffee, Kavon). 1-10 Pearl 45
- 2-1 Pearl 36 Vaulton, Sam pass incomplete to Burden, Camden.
- 3-1 Pearl 36 Vaulton, Sam rush for loss of 1 yard to the PEARL37 (Jordan, Erion; Wade, Desean).
- Pearl 37 Timeout Alcoa, clock 08:14. 4-2
- 4-2 Pearl 37 Blankenship, T. rush for 13 yards to the PEARL24, 1ST DOWN ALCOA (Burleson, Don; Trotter, R14

R13

X6

- 1-10 Pearl 24 Jackson, Ronald rush for loss of 1 yard to the PEARL25 (Burleson, Don).
- 2-11 Pearl 25 Blankenship, T. rush for 1 yard to the PEARL24 (Okelo, William).
- 3-10 Pearl 24 Sankey, Ahmauud rush for 12 yards to the PEARL12, 1ST DOWN ALCOA (Jordan, Erion). R15
- 1-10 Pearl 12 Vaulton, Sam pass incomplete to Burden, Camden.
- 2-10 Pearl 12 Vaulton, Sam rush for 4 yards to the PEARL8 (Hoggett, Corey; Moseley, Corey).
- Pearl 08 Vaulton, Sam pass incomplete to Anderson, B. 3-6
- Pearl 08 PENALTY ALCOA false start 5 yards to the PEARL13. 4-6
- 4-11 Pearl 13 PENALTY PEARL offside defense 5 yards to the PEARL8.
- Pearl 08 PENALTY PEARL offside defense (Burleson, Don) 4 yards to the PEARL4. 4-6
- 4-2 Pearl 04 Timeout Alcoa, clock 05:27.
- Blankenship, T. rush for 1 yard to the PEARL3 (Burleson, Don; Trotter, Dewain). 4-2 Pearl 04

14 plays, 53 yards, 5:13

PEARL-COHN drive start at 05:20.

- 1-10 Pearl 03 Nabaa, Darius rush for 5 yards to the PEARL8 (Burden, Camden).
- 2-5 Pearl 08 Nabaa, Darius rush for 1 yard to the PEARL9 (Burden, Camden).
- 3-4 Pearl 09 Timeout Pearl-Cohn, clock 03:51.
- Dayton Jr, I. rush for no gain to the PEARL9 (Bauman, Braxton). 3-4 Pearl 09
- 4-4 Pearl 09 PENALTY PEARL delay of game (Roberts, John) 5 yards to the PEARL4.
- Pearl 04 Roberts, John punt 33 yards to the PEARL37, fair catch by Cox, Isaiah. 4-9

3 plays, 1 yard, 2:30

ALCOA drive start at 02:50.

- 1-10 Pearl 37 Sankey, Ahmauud rush for 4 yards to the PEARL33 (Jordan, Erion; Turrentine, T.).
- Sankey, Ahmauud rush for loss of 3 yards to the PEARL36 (Wade, Desean). 2-6 Pearl 33
- 3-9 Pearl 36 Vaulton, Sam pass incomplete to Anderson, B., QB hurry by Wade, Desean.
- Rankin, Zeke punt 35 yards to the PEARL1, downed. 4-9 Pearl 36

3 plays, 1 yard, 1:29

PEARL-COHN drive start at 01:21.

- 1-10 Pearl 01 Breedlove, K. rush for no gain to the PEARL1 (Burden, Camden).
- 2-10 Pearl 01 Owens, Martino pass incomplete to Roberts, John, PENALTY ALCOA pass interference (Anderson, B.) 15 yards to the PEARL16, 1ST DOWN PEARL, NO PLAY.

1-10 Pearl 16

Owens, Martino pass complete to Roberts, John for loss of 1 yard to the PEARL15 (Jackson, Ronald)

END OF 3rd QUARTER: Alcoa 27, Pearl-Cohn 0

		Time		1st D	owns	6	Conver	sions			
Quarter Summary	Score	Poss	R	Р	Χ	Т	3rd	4th	Rushing	Passing	Penalties
Pearl-Cohn	0	05:18	0	0	1	1	0-2	0-0	6-13	1-2-0-(-1)	3-14
Alcoa	0	06:42	3	0	O	3	2-5	1-2	12-41	1-5-0-9	2-20

Quickie Statistics (3rd quarter) Pearl-Cohn vs Alcoa (Dec. 6, 2019 at Cookeville, Tenn.)

Score

Scoring Play

Qtr

2nd

Time 10:13

01:46

08:33

01:51

FIRST DOWNS

RUSHES-YARDS (NET)

TOTAL OFFENSE PLAYS-YARDS

PASSING YDS (NET)

Fumble Returns-Yards

Kickoff Returns-Yards

Interception Returns-Yards

Punt Returns-Yards

Passes Att-Comp-Int

PEARL

24-79

11-5-0

35-95

0-0

0-0

0-0

2-14

0

6

16

ALCOA

33-260

9-3-0

42-306

27

15

46

0-0

1-17

1-16

0-0

V-H

0 - 7

0 - 14

0 - 27

0 - 20

	Punts (Number-Avg)	6-30.2	2-47.5
	Fumbles-Lost	0-0	1-0
	Penalties-Yards	6-29	4-45
	Possession Time	17:55	18:05
	Third-Down Conversions	2 of 9	3 of 7
	Fourth-Down Conversions	0 of 1	1 of 2
Pearl-Cohn		Alcoa	
Rushing	No. Gain Loss Net TD Lg Avg	Rushing	No. Gain Loss Net TD Lg Avg
Dayton Jr, I.	15 71 11 60 0 54 4.0	Vaulton, Sam	9 90 5 85 1 22 9.4
Owens, Martino	4 27 13 14 0 19 3.5	Sankey, Ahmauud	11 81 3 78 1 35 7.1
Nabaa, Darius	4 8 3 5 0 5 1.2	Cox, Isaiah	3 56 0 56 0 44 18.7
Breedlove, K.	1 0 0 0 0 0 0.0	Blankenship, T.	8 38 0 38 1 16 4.8
Passing	C-A-I Yds TD Long Sack	<u>Passing</u>	C-A-I Yds TD Long Sack
Owens, Martino	5-11-0 16 0 9 2	Vaulton, Sam	3-9-0 46 1 26 1
Receiving	No. Yards TD Long	Receiving	No. Yards TD Long
Brown, Bari'on	2 10 0 5	Blankenship, T.	1 26 0 26
Roberts, John	2 8 0 9	Anderson, B.	1 11 1 11
Dayton Jr, I.	1 -2 0 0	Cox, Isaiah	1 9 0 9
Punting	No. Yds Avg Long In20 TB	Punting	No. Yds Avg Long In20 TB
Roberts, John	6 181 30.2 35 2 0	Rankin, Zeke	2 95 47.5 60 2 0
Dunt Datuma	No Vordo TD Long	Dunt Daturna	No Varda ID Lang
Punt Returns	No. Yards TD Long	Punt Returns Cox, Isaiah	No. Yards TD Long 1 17 0 17
		COX, ISalam	1 17 0 17
Kick Returns	No. Yards TD Long	Kick Returns	No. Yards TD Long
Watkins, Cedric	1 16 0 16	Sankey, Ahmauud	1 16 0 16
Roberts, John	1 -2 0 0		
Tackles	UA-A Total Sacks TFL	Tackles	UA-A Total Sacks TFL
Trotter, Dewain	5-4 7.0 0.0 0.0	Burden, Camden	8-0 8.0 2.0 3.0
Wade, Desean	6-1 6.5 1.0 2.5	Armstrong Jr	4-0 4.0 0.0 2.0
Carr, Ronald	2-4 4.0 0.0 0.0	Carroll, Grey	3-2 4.0 0.0 3.0
Jordan, Erion	2-3 3.5 0.0 0.5	Bauman, Braxton	3-1 3.5 0.0 2.0

ALCOA - Vaulton, Sam 18 yd run (Rankin, Zeke kick), 1-18 0:07

ALCOA - Blankenship, T. 1 yd run (Rankin, Zeke kick), 9-52 5:02

ALCOA - Anderson, B. 11 yd pass from Vaulton, Sam (Rankin, Zeke kick), 7-87 2:55

ALCOA - Sankey, Ahmauud 35 yd run (Rankin, Zeke kick blockd), 5-90 2:38

Play-by-Play Summary (4th quarter) Pearl-Cohn vs Alcoa (Dec. 6, 2019 at Cookeville, Tenn.)

2-11 Pearl 15	Start of 4th quarter, clock 12:00.	
	Dayton Jr, I. rush for loss of 6 yards to the PEARL9 (Armstrong Jr).	
	Owens, Martino pass complete to Dayton Jr, I. for 4 yards to the PEARL13 (Sankey,	
	Ahmauud). PENALTY PEARL delay of game (Roberts, John) 5 yards to the PEARL8.	
	Roberts, John punt 35 yards to the PEARL43, Burden, Camden return 8 yards to the PEARL35.	
	4 plays, 7 yards, 2:21	
ALCOA drive start a		
1-10 Pearl 35	Vaulton, Sam pass complete to Anderson, B. for 2 yards to the PEARL33 (Moseley, Corey).	
2-8 Pearl 33	Sankey, Ahmauud rush for 6 yards to the PEARL27 (Burleson, Don; Turrentine, T.).	D14
3-2 Pearl 27 1-10 Pearl 16	Vaulton, Sam rush for 11 yards to the PEARL16, 1ST DOWN ALCOA (Seward, J.). Bass, Jeffrey rush for no gain to the PEARL16 (Seward, J.).	R16
2-10 Pearl 16	Sankey, Ahmauud rush for 11 yards to the PEARL5, 1ST DOWN ALCOA (Trotter, Dewain; Seward,	R17
	J.).	
1-G Pearl 05	Vaulton, Sam rush for loss of 4 yards to the PEARL9 (Burleson, Don; Seward, J.).	
2-G Pearl 09	Vaulton, Sam pass incomplete to Anderson, B	
3-G Pearl 09 3-G Pearl 14	PENALTY ALCOA delay of game (Vaulton, Sam) 5 yards to the PEARL14. Vaulton, Sam pass incomplete to Anderson, B., PENALTY ALCOA holding declined.	
4-G Pearl 14	Rankin, Zeke field goal attempt from 31 MISSED - wide right, spot at PEARL20, clock 06:51.	
	9 plays, 21 yards, 4:09	
PEARL-COHN drive s		
1-10 Pearl 20	Owens, Martino pass complete to Woodson, M. for 12 yards to the PEARL32, 1ST DOWN PEARL	P7
1-10 Pearl 32	(Anderson, B.). Owens, Martino pass incomplete to Brown, Bari'on.	
	Nabaa, Darius rush for 3 yards to the PEARL35 (Newman, Major).	
	Owens, Martino pass complete to Brown, Bari'on for 3 yards to the PEARL38 (Armstrong	
	Jr; Jackson, Ronald).	
4-4 Pearl 38	Roberts, John punt 27 yards to the ALCOA35, out-of-bounds.	
ALCOA drive start a	4 plays, 18 yards, 1:53	
ALCOA drive start at 1-10 Alcoa 35	Vaulton, Sam rush for 2 yards to the ALCOA37 (Hoggett, Corey; Turrentine, T.).	
2-8 Alcoa 37	Tollett, Caden rush for 3 yards to the ALCOA40 (Griffin, W.).	
3-5 Alcoa 40		
4-4 Alcoa 41	PENALTY ALCOA delay of game (Vaulton, Sam) 5 yards to the ALCOA36.	
4-9 Alcoa 36	Rankin, Zeke punt BLOCKED, recovered by PEARL Okelo, William at ALCOA21 (blocked by	
	Burleson, Don). 3 plays, 1 yard, 2:35	
PEARL-COHN drive s		
	Owens, Martino pass incomplete to Allen, Danmion.	
	Owens, Martino pass incomplete to Brown, Bari'on.	
	Owens, Martino rush for 2 yards to the ALCOA19 (Sankey, Ahmauud).	
	Timeout Pearl-Cohn, clock 02:02. Owens, Martino sacked for loss of 8 yards to the ALCOA27 (Sudderth, T.).	
4-0 AICUA 19	4 plays, minus 6 yards, 0:29	
ALCOA drive start a	, g	
1-10 Alcoa 27	Tollett, Caden rush for 14 yards to the ALCOA41, 1ST DOWN ALCOA (Seward, J.).	R18
1-10 Alcoa 41	Salter, Itty rush for 5 yards to the ALCOA46 (Burleson, Don).	
2-5 Alcoa 46	Salter, Itty rush for no gain to the ALCOA46 (Seward, J.). End of game, clock 00:00.	
	3 plays, 19 yards, 1:54	
	FINAL SCORE: Alcoa 27, Pearl-Cohn 0	
	Time 1st Downs Conversions	
Quarter Sumr		

		Time		1st D	owns	6	Conve	rsions			
Quarter Summary	Score	Poss	R	Р	Χ	Т	3rd	4th	Rushing	Passing	Penalties
Pearl-Cohn	0	03:22	0	1	0	1	0-3	0-1	4-(-9)	3-6-0-19	1-5
Alcoa	0	08:38	3	0	0	3	1-3	0-0	11-49	1-3-0-2	2-10

Quickie Statistics (4th quarter) Pearl-Cohn vs Alcoa (Dec. 6, 2019 at Cookeville, Tenn.)

Score

FIRST DOWNS

RUSHES-YARDS (NET)

TOTAL OFFENSE PLAYS-YARDS

PASSING YDS (NET)

Passes Att-Comp-Int

Fumble Returns-Yards

Kickoff Returns-Yards

Punts (Number-Avg)

Interception Returns-Yards

Punt Returns-Yards

PEARL

28-70

17-8-0

45-105

0

7

35

0-0

1-15

2-14

8-30.4

0-0

ALCOA

44-309

12-4-0

56-357

27

18

48

0-0

2-25

1-16

3-31.7

0-0

	Fumbles-Lost Penalties-Yards Possession Time	0-0 7-34 21:17	1-0 6-55 26:43	
	Third-Down Conversions	2 of 12	4 of 10	
	Fourth-Down Conversions	0 of 2	1 of 2	
Pearl-Cohn		Alcoa		
Rushing	No. Gain Loss Net TD Lg Avg	Rushing		TD Lg Avg
Dayton Jr, I. Owens, Martino	16 71 17 54 0 54 3.4 6 29 21 8 0 19 1.3	Sankey, Ahmauud Vaulton, Sam	13 98 3 95 13 104 9 95	1 35 7.3 1 22 7.3
Nabaa, Darius	5 11 3 8 0 5 1.6	Cox, Isaiah	3 56 0 56	0 44 18.7
Breedlove, K.	1 0 0 0 0 0 0.0	Blankenship, T.	8 38 0 38	1 16 4.8
Passing	C-A-I Yds TD Long Sack	Passing	C-A-I Yds TD	Long Sack
Owens, Martino	8-17-0 35 0 12 3	Vaulton, Sam	4-12-0 48 1	26 1
Receiving	No. Yards TD Long	Receiving		ong
Brown, Bari'on	3 13 0 5	Anderson, B.	2 13 1	11
Roberts, John Dayton Jr, I.	2 8 0 9 2 2 0 4	Blankenship, T. Cox, Isaiah	1 26 0 1 9 0	26 9
Woodson, M.	1 12 0 12	oon, radian	, , ,	,
Punting	No. Yds Avg Long In20 TB	Punting	No. Yds Avg Lon	g In20 TB
Roberts, John	8 243 30.4 35 2 0	Rankin, Zeke	2 95 47.5 6	0 2 0
		TEAM	1 0 0.0	0 0 0
Punt Returns	No. Yards TD Long	Punt Returns		ong
Burleson, Don	1 15 0 0	Cox, Isaiah	1 17 0	17
		Burden, Camden	1 8 0	8
Kick Returns	No. Yards TD Long	Kick Returns		ong_
Watkins, Cedric Roberts, John	1 16 0 16 1 -2 0 0	Sankey, Ahmauud	1 16 0	16
Roberts, John	1 -2 0 0			
<u>Tackles</u> Trotter, Dewain	UA-A Total Sacks TFL 5-5 7.5 0.0 0.0	<u>Tackles</u> Burden, Camden	UA-A Total Sacks 8-0 8.0 2.0	
Wade, Desean	6-1 6.5 1.0 2.5	Armstrong Jr	5-1 5.5 0.0	
Seward, J.	5-3 6.5 0.0 0.5	Anderson, B.	4-0 4.0 0.0	0.0
Burleson, Don	3-4 5.0 0.0 1.5	Carroll, Grey	3-2 4.0 0.0	3.0
Qtr Time	Scoring Play			V-H
1st 10:13	ALCOA - Vaulton, Sam 18 yd run (Ranki			0 - 7
01:46 2nd 08:33	ALCOA - Blankenship, T. 1 yd run (Rank ALCOA - Sankey, Ahmauud 35 yd run (R			0 - 14 0 - 20
01:51	ALCOA - Sankey, Annhaddd 33 yd fdir (R ALCOA - Anderson, B. 11 yd pass from Vaulton, Sam (R			0 - 27
	• •	•		

2018 Class 3A State Football Playoffs

November 2 - December 1, 2018





Notes:

All times are local time. In the first and second rounds the higher seeded team shall be the host school. In the third round and semifinals in even-numbered years the bottom team in each bracket shall be the host team. If two teams from the same region meet in the third round, the team seeded higher in the region standings shall host.

Scoring Summary (Final) 2018 TSSAA Blue Cross Bowl Alcoa vs Covington (Dec.01, 2018 at Cookeville, Tenn.)

Alcoa (15-0) vs. Covington (14-1)

Date: Dec.01, 2018 • Site: Cookeville, Tenn. • Stadium: Tucker Stadium

Attendance:

Score by Quarters	1	2	3	4	Total
Alcoa	7	0	7	7	21
Covington	0	7	0	7	14

Qtr Time	Scoring Play	V-H
1st 02:29	ALCOA - Sankey, Ahmauud 10 yd run (Rankin, Zeke kick), 9-64 3:48	7 - 0
2nd 10:24	COVING - Page, Cordarius 29 yd pass from Lomax, Brock (Cook, Arbrey kick), 9-80 4:05	7 - 7
3rd 07:22	ALCOA - Sankey, Ahmauud 13 yd pass from Russell, Walker (Rankin, Zeke kick), 10-62 4:38	14 - 7
4th 11:21	COVING - Lomax, Brock 4 yd run (Cook, Arbrey kick), 16-80 8:01	14 - 14
00:16	ALCOA - Russell, Walker 1 yd run (Rankin, Zeke kick), 17-80 4:45	21 - 14

Kickoff time: 3:07 pm • End of Game: 5:22 pm • Total elapsed time: 2:15

Officials: Referee: Garrard Ramsey; Umpire: Joe Cochran; Linesman: John Campbell; Line judge: Anthony Young; Back judge: Edmund Garbee; Field judge: Travis Wright;

Side judge: Jimmy Taylor;

Temperature: 59 • Wind: SSE 13 • Weather: Cloudy

Most Valuable Player: Ahmauud Sankey, Alcoa

Team Statistics (Final) 2018 TSSAA Blue Cross Bowl Alcoa vs Covington (Dec.01, 2018 at Cookeville, Tenn.)

	ALCOA	COVING
FIRST DOWNS	21	19
Rushing	16	15
Passing	4	1
Penalty	1	3
NET YARDS RUSHING	237	190
Rushing Attempts	43	49
Average Per Rush	5.5	3.9
Rushing Touchdowns	2	1
Yards Gained Rushing	253	229
Yards Lost Rushing	16	39
NET YARDS PASSING	60	37
Completions-Attempts-Int	5-10-0	2-3-0
Average Per Attempt	6.0	12.3
Average Per Completion	12.0	18.5
Passing Touchdowns	1	1
TOTAL OFFENSE YARDS	297	227
Total offense plays	53	52
Average Gain Per Play	5.6	4.4
Fumbles: Number-Lost	1-1	2-1
Penalties: Number-Yards	6-56	5-25
PUNTS-YARDS	0-0	1-59
Average Yards Per Punt	0.0	59.0
Net Yards Per Punt	0.0	39.0
Inside 20	0	0
50 + Yards	0	1
Touchbacks	0	1
Fair catch	0	0
KICKOFFS-YARDS	4-218	3-152
Average Yards Per Kickoff	54.5	50.7
Net Yards Per Kickoff	37.5	23.0
Touchbacks	3	0
Fair Catch Yards	0	0
Punt returns: Number-Yards-TD	0-0-0	0-0-0
Average Per Return Kickoff returns: Number-Yds-TD	0.0	0.0 1-8-0
	3-83-0 27.7	8.0
Average Per Return Interceptions: Number-Yds-TD	0-0-0	0-0-0
Fumble Returns: Number-Yds-TD	0-0-0	0-0-0
Miscellaneous Yards	0-0-0	0-0-0
Possession Time	21:04	26:56
1st Quarter	3:48	8:12
2nd Quarter	4: 23	7:37
3rd Quarter	4:23	7:37
4th Quarter	8: 15	3:45
Third-Down Conversions	4 of 8	5 of 8
Fourth-Down Conversions	2 of 3	1 of 1
Red-Zone Scores-Chances	3-3	1-1
Touchdowns	3-3	1-1
Field goals	0-3	0-1
Sacks By: Number-Yards	2-19	3-11
PAT Kicks	3-3	2-2
Field Goals	0-0	0-0
Points off turnovers	7	0

Individual Statistics (Final) 2018 TSSAA Blue Cross Bowl Alcoa vs Covington (Dec.01, 2018 at Cookeville, Tenn.)

Alcoa

Covington

Rushing No. Gain Loss Net TD Lg Avg Russell, Walker 16 83 10 73 1 12 4.6 Sankey, Ahmauud 9 60 0 60 1 13 6.7 Tyson, K'vaughn 8 59 0 59 0 12 7.4 Jones Jr, Roy 6 40 6 34 0 21 5.7 Rodriquez, K. 4 11 0 11 0 6 2.8 Totals 43 253 16 237 2 21 5.5 Passing C-A-I Yds TD Long Sack Russell, Walker 5-10-0 60 1 18 2 Jones Jr, Roy 0-0-0 0 0 0 1 1 Totals 5-10-0 60 1 18 3	Rushing No. Gain Loss Net TD Lg Avg Lomax, Brock 20 101 24 77 1 14 3.8 Hayes, Marcus 10 61 7 54 0 22 5.4 Winfrey, Caleb 14 51 5 46 0 13 3.3 Scott, Andrew 2 9 0 9 0 7 4.5 Page, Cordarius 3 7 3 4 0 5 1.3 Totals 49 229 39 190 1 22 3.9 Passing C-A-I Yds TD Long Sack Lomax, Brock 2-3-0 37 1 29 2 Totals 2-3-0 37 1 29 2
Receiving No. Yards TD Long Sankey, Ahmauud 3 40 1 18 Boyd, Tyler 1 12 0 12 Canfield, C. 1 8 0 8 Totals 5 60 1 18	Receiving No. Yards TD Long Page, Cordarius 1 29 1 29 McGarity, J. 1 8 0 8 Totals 2 37 1 29
PuntingNo.YdsAvg Long In20TBTotals00000	Punting No. Yds Avg Long In20 TB Lomax, Brock 1 59 59.0 59 0 1 Totals 1 59 59.0 59 0 1
Returns No Yds Lg	ReturnsPuntKickoffInterceptNo YdsLg No YdsLg No YdsLgPage, Cordarius0018800Totals00188000
Field goals	Field goals
KickoffsNo. YardsAvgTBOBRankin, Zeke421854.530	KickoffsNo.YardsAvgTBOBCook, Arbrey315250.700
All-purpose Run Rcv KR PR IR Total Sankey, Ahmauud 60 40 17 0 0 117 Russell, Walker 73 0 0 0 0 73 Armstrong Jr 0 0 66 0 0 66 Tyson, K'vaughn 59 0 0 0 59	All-purpose Run Rcv KR PR IR Total Lomax, Brock 77 0 0 0 0 77 Hayes, Marcus 54 0 0 0 0 54 Winfrey, Caleb 46 0 0 0 0 46 Page, Cordarius 4 29 8 0 0 41

FUMBLES: Alcoa-Sankey, Ahmauud 1-1. Covington-Winfrey, Caleb 1-1; Lomax, Brock 1-0.

Defensive Statistics (Final) 2018 TSSAA Blue Cross Bowl Alcoa vs Covington (Dec.01, 2018 at Cookeville, Tenn.)

# Alcoa	Solo	Ast	Total:	Sacks-Yds	TFL-Yds	FF	FR-Yds	Int-Yds	BrUp	Blks	QBH
7 Blankenship, T.	6	4	10	-	2-5	-	-	-	-	-	-
30 Mitchell, S.	4	6	10	-	1-1	-	-	-	-	-	-
20 Boyd, Tyler	6	2	8	-	-	-	-	-	-	-	-
25 Tollett, Caden	4	4	8	-	1-2	-	-	-	-	-	-
60 Robinson, J.	3	4	7	1-12	3-18	1	1-0	-	-	-	-
6 Rodriquez, K.	3	1	4	-	-	-	-	-	-	-	-
28 Jones Jr, Roy	0	4	4	-	-	-	-	-	-	-	-
44 Ray, Landon	2	1	3	-	1-5	-	-	-	-	-	-
33 Salter, Adonis	1	2	3	1-7	1-7	-	-	-	-	-	-
35 Jared, Malachi	0	3	3	-	-	-	-	-	-	-	-
98 Carroll, Grey	0	3	3	-	-	-	-	-	-	-	-
12 Cox, Isaiah	1	0	1	-	-	-	-	-	-	-	-
36 Reynolds, D.	1	0	1	-	-	-	-	-	-	-	
Totals	31	34	65	2-19	9-38	1	1-0	0-0	0	0	0
# Covington	Solo		Total :	Sacks-Yds	TFL-Yds	FF	FR-Yds	Int-Yds	BrUp	Blks	QBH
# Covington 22 Dyson, Breshun	Solo 6	3	Total :	Sacks-Yds -	TFL-Yds -	FF -	-	Int-Yds -	BrUp -	Blks -	QBH -
22 Dyson, Breshun23 McGarity, J.		3 2	9 8	-	-	FF - -	FR-Yds - 1-0	Int-Yds - -	BrUp - -	Blks - -	<u>QBH</u> - -
22 Dyson, Breshun 23 McGarity, J. 10 Hall, S.	6	3 2 2	9	Sacks-Yds - - - 1-5	- - 1-5	FF - - -	-	Int-Yds - - -	BrUp - - -	Blks - - -	<u>QBH</u> - - -
22 Dyson, Breshun 23 McGarity, J. 10 Hall, S. 28 Burton, Lareko	6 6 6 4	3 2 2 2	9 8	-	- - 1-5 2-3	FF	-	Int-Yds - - - -	BrUp - - - 1	Blks - - - -	QBH - - -
22 Dyson, Breshun 23 McGarity, J. 10 Hall, S. 28 Burton, Lareko 20 Scott, Andrew	6 6 6 4 3	3 2 2 2 2 3	9 8 8 6 6	- - 1-5 -	- - 1-5	FF 1	-	Int-Yds - - - - -	- - -	Blks - - - -	QBH - - - -
22 Dyson, Breshun 23 McGarity, J. 10 Hall, S. 28 Burton, Lareko 20 Scott, Andrew 48 Tyus, Josh	6 6 6 4 3 3	3 2 2 2 2 3 2	9 8 8 6	- - 1-5	- - 1-5 2-3	- - -	-		- - -	Blks	QBH - - - - -
22 Dyson, Breshun 23 McGarity, J. 10 Hall, S. 28 Burton, Lareko 20 Scott, Andrew 48 Tyus, Josh 5 Winfrey, Caleb	6 6 6 4 3	3 2 2 2 3 2 3	9 8 8 6 6 5 5	- - 1-5 -	- 1-5 2-3 2-2	- - -	-		- - -	Blks	QBH - - - - - -
22 Dyson, Breshun 23 McGarity, J. 10 Hall, S. 28 Burton, Lareko 20 Scott, Andrew 48 Tyus, Josh 5 Winfrey, Caleb 46 Thompson-Mason	6 6 6 4 3 3	3 2 2 2 3 2 3 4	9 8 8 6 6 5	- - 1-5 -	- 1-5 2-3 2-2	- - -	-	Int-Yds	- - -	Blks	QBH - - - - - - -
22 Dyson, Breshun 23 McGarity, J. 10 Hall, S. 28 Burton, Lareko 20 Scott, Andrew 48 Tyus, Josh 5 Winfrey, Caleb	6 6 4 3 3 2	3 2 2 2 3 2 3	9 8 8 6 6 5 5	- 1-5 - - 1-4	- 1-5 2-3 2-2 1-4	- - -	-	Int-Yds	- - -	Blks	QBH
22 Dyson, Breshun 23 McGarity, J. 10 Hall, S. 28 Burton, Lareko 20 Scott, Andrew 48 Tyus, Josh 5 Winfrey, Caleb 46 Thompson-Mason 21 Starks, Myles 53 Jackett, Blake	6 6 4 3 3 2	3 2 2 2 3 2 3 4 0	9 8 8 6 6 5 5	- 1-5 - - 1-4	- 1-5 2-3 2-2 1-4	- - -	-	Int-Yds	- - -	Blks	QBH - - - - - - - -
22 Dyson, Breshun 23 McGarity, J. 10 Hall, S. 28 Burton, Lareko 20 Scott, Andrew 48 Tyus, Josh 5 Winfrey, Caleb 46 Thompson-Mason 21 Starks, Myles 53 Jackett, Blake 8 Fayne, Jalen	6 6 4 3 3 2 1	3 2 2 2 3 3 4 0 1 0	9 8 8 6 6 5 5 5	- 1-5 - - 1-4	- 1-5 2-3 2-2 1-4	- - -	-	Int-Yds	- - -	Blks	QBH
22 Dyson, Breshun 23 McGarity, J. 10 Hall, S. 28 Burton, Lareko 20 Scott, Andrew 48 Tyus, Josh 5 Winfrey, Caleb 46 Thompson-Mason 21 Starks, Myles 53 Jackett, Blake 8 Fayne, Jalen 7 Hayes, Marcus	6 6 4 3 3 2 1 2	3 2 2 2 3 2 3 4 0	9 8 6 6 5 5 2 2	- 1-5 - - 1-4	- 1-5 2-3 2-2 1-4	- - -	-	Int-Yds	- - -	Blks	QBH
22 Dyson, Breshun 23 McGarity, J. 10 Hall, S. 28 Burton, Lareko 20 Scott, Andrew 48 Tyus, Josh 5 Winfrey, Caleb 46 Thompson-Mason 21 Starks, Myles 53 Jackett, Blake 8 Fayne, Jalen	6 6 4 3 3 2 1 2	3 2 2 2 3 3 4 0 1 0	9 8 8 6 6 5 5 5 2 2	- 1-5 - - 1-4	- 1-5 2-3 2-2 1-4	- - -	-	Int-Yds	- - -	Blks	QBH

Drive Chart (By Team) (Final) 2018 TSSAA Blue Cross Bowl Alcoa vs Covington (Dec.01, 2018 at Cookeville, Tenn.)

			Drive S	Started		Driv	Consumed		
Team	Qtr	Spot	Time	Obtained	Spot	Time	How lost	PI - Yds	TOP
ALCOA	1st	A36	06:17	Fumble	C00	02:29	*TOUCHDOWN	9 - 64	3:48 .
ALCOA	2nd	A18	10:24	Kickoff	C21	06:01	Fumble	9 - 61	4:23
ALCOA	3rd	A38	12:00	Kickoff	C00	07:22	*TOUCHDOWN	10 - 62	4:38 .
ALCOA	4th	C45	11:21	Kickoff	C26	07:51	Downs	8 - 19	3:30
ALCOA		A20	05:01	Punt	C00	00:16	*TOUCHDOWN	17 - 80	4:45 .

	1st	2nd	3rd	4th	1st	2nd	
Alcoa	Qtr	Qtr	Qtr	Qtr	Half	Half	Total
Time of possession	03:48	04:23	04:38	08:15	08:11	12:53	21:04
3rd down conversions	0-1	0-1	1-1	3-5	0-2	4-6	4-8
Average field position	A36	A18	A38	A37	A27	A37	A33
4th down conversions	0-0	1-1	0-0	1-2	1-1	1-2	2-3

			Drive S	tarted		Drive	Consum	ned	
Team	Qtr	Spot	Time	Obtained	Spot	Time	How lost	PI - Yds	TOP
COVING	1st	C20	12:00	Kickoff	A36	06:17	Fumble	10 - 44	5:43
COVING		C20	02:29	Kickoff	A00	10:24	*TOUCHDOWN	9 - 80	4:05
COVING	2nd	C21	06:01	Fumble	A44	00:00	End of half	10 - 35	6:01
COVING	3rd	C20	07:22	Kickoff	A00	11:21	*TOUCHDOWN	16 - 80	8:01.
COVING	4th	C26	07:51	Downs	C41	05:01	Punt	5 - 15	2:50
COVING		C30	00:16	Kickoff	C23	00:00	End of half	2 - (7)	0:16

	1st	2nd	3rd	4th	1st	2nd	
Covington	Qtr	Qtr	Qtr	Qtr	Half	Half	Total
Time of possession	08:12	07:37	07:22	03:45	15:49	11:07	26:56
3rd down conversions	2-2	2-3	1-2	0-1	4-5	1-3	5-8
Average field position	C20	C21	C20	C28	C20	C25	C22
4th down conversions	0-0	0-0	1-1	0-0	0-0	1-1	1-1

Drive Chart (By Quarter) (Final) 2018 TSSAA Blue Cross Bowl Alcoa vs Covington (Dec.01, 2018 at Cookeville, Tenn.)

	Drive Started					Drive	e Ended	Consumed		
Team	Qtr	Spot	Time	Obtained	Spot	Time	How lost	PI - Yds	TOP	
COVING	1st	C20	12:00	Kickoff	A36	06:17	Fumble	10 - 44	5:43	
ALCOA		A36	06:17	Fumble	C00	02:29	*TOUCHDOWN	9 - 64	3:48.	
COVING		C20	02:29	Kickoff	A00	10:24	*TOUCHDOWN	9 - 80	4:05	
ALCOA	2nd	A18	10:24	Kickoff	C21	06:01	Fumble	9 - 61	4:23	
COVING		C21	06:01	Fumble	A44	00:00	End of half	10 - 35	6:01	
ALCOA	3rd	A38	12:00	Kickoff	C00	07:22	*TOUCHDOWN	10 - 62	4:38.	
COVING		C20	07:22	Kickoff	A00	11:21	*TOUCHDOWN	16 - 80	8:01 .	
ALCOA	4th	C45	11:21	Kickoff	C26	07:51	Downs	8 - 19	3:30	
COVING		C26	07:51	Downs	C41	05:01	Punt	5 - 15	2:50	
ALCOA		A20	05:01	Punt	C00	00:16	*TOUCHDOWN	17 - 80	4:45.	
COVING		C30	00:16	Kickoff	C23	00:00	End of half	2 - (7)	0:16	

Play-by-Play Summary (1st quarter) Alcoa vs Covington (Dec.01, 2018 at Cookeville, Tenn.)

	oice; Covington receives, defend north goal	
	A ball on ALCOA40.	
	n, Zeke kickoff 60 yards to the COVINGO, touchback.	D1
	layes, Marcus rush for 10 yards to the COVING30, 1ST DOWN COVING (Tollett, Caden).	R1
	omax, Brock rush for 12 yards to the COVING42, 1ST DOWN COVING (Boyd, Tyler).	R2
	layes, Marcus rush for 2 yards to the COVING44 (Tollett, Caden).	
	Vinfrey, Caleb rush for 3 yards to the COVING47 (Blankenship, T.).	Da
3	age, Cordarius rush for 5 yards to the ALCOA48, 1ST DOWN COVING (Rodriquez, K.).	R3
	omax, Brock rush for 5 yards to the ALCOA43 (Mitchell, S.).	
	Vinfrey, Caleb rush for 3 yards to the ALCOA40 (Ray, Landon).	D4
	Vinfrey, Caleb rush for 4 yards to the ALCOA36, 1ST DOWN COVING (Rodriquez, K.; Boyd,	R4
	yler).	
	ENALTY COVING false start (Earwood, Kevin) 5 yards to the ALCOA41.	
1-15 Alcoa 41 H	layes, Marcus rush for 3 yards to the ALCOA38 (Jones Jr, Roy; Tollett, Caden).	
	Vinfrey, Caleb rush for loss of 2 yards to the ALCOA40, fumble by Winfrey, Caleb	
re	ecovered by ALCOA Robinson, J. at ALCOA36.	
ALCOA - Intro t t t- 0 / 1	10 plays, 44 yards, 5:43	
ALCOA drive start at 06:1		D4
	ell, Walker rush for 12 yards to the ALCOA48, 1ST DOWN ALCOA (Winfrey, Caleb; Dyson,	R1
Bresh	,	DO
	n, K'vaughn rush for 12 yards to the COVING40, 1ST DOWN ALCOA (Scott,	R2
	ew; Thompson-Mason).	
	ey, Ahmauud rush for 4 yards to the COVING36, out-of-bounds (McGarity, J.).	
	ell, Walker sacked for loss of 4 yards to the COVING40 (Tyus, Josh).	
	n, K'vaughn rush for 6 yards to the COVING34 (Scott, Andrew). LTY COVING encroachment (Scott, Andrew) 5 yards to the COVING29, 1ST DOWN ALCOA.	Va
		Х3
	quez, K. rush for 6 yards to the COVING23 (Tyus, Josh; Dyson, Breshun).	R4
	ell, Walker rush for 8 yards to the COVING15, 1ST DOWN ALCOA (Dyson, Breshun).	K4
	n, K'vaughn rush for 5 yards to the COVING10 (Winfrey, Caleb).	DE
	ey, Ahmauud rush for 10 yards to the COVINGO, 1ST DOWN ALCOA, TOUCHDOWN, clock 02:29.	R5
1-G Coving 03 Ranki	n, Zeke kick attempt good.	
	Alcoa 7, Covington 0	
David	9 plays, 64 yards, 3:48	
	n, Zeke kickoff 60 yards to the COVINGO, touchback.	
COVINGTON drive start a		
	Vinfrey, Caleb rush for 2 yards to the COVING22 (Robinson, J.; Mitchell, S.).	DE
	omax, Brock rush for 9 yards to the COVING31, 1ST DOWN COVING (Rodriquez, K.).	R5
3	omax, Brock rush for 14 yards to the COVING45, 1ST DOWN COVING (Rodriquez, K.).	R6
	lage, Cordarius rush for 2 yards to the COVING47, out-of-bounds (Boyd, Tyler).	
	ENALTY COVING false start (Hendrin, R.) 5 yards to the COVING42.	
	imeout Covington, clock 00:24.	VZ
	Vinfrey, Caleb rush for 6 yards to the COVING48 (Tollett, Caden; Jones Jr, Roy), PENALTY	X7
	LCOA face mask 15 yards to the ALCOA37, 1ST DOWN COVING.	
1-10 Alcoa 37 1	st and 10.	
	END OF 1st QUARTER: Alcoa 7, Covington 0	
	Time 1st Downs Conversions	

		Time		1st D	owns	5	Conve	rsions			
Quarter Summary	Score	Poss	R	Ρ	Χ	Т	3rd	4th	Rushing	Passing	Penalties
Alcoa	7	03:48	4	0	1	5	0-1	0-0	9-59	0-0-0-0	1-15
Covington	0	08:12	6	0	1	7	2-2	0-0	15-82	0-0-0-0	3-15

Quickie Statistics (1st quarter) Alcoa vs Covington (Dec.01, 2018 at Cookeville, Tenn.)

	ALCOA	COVING
Score	7	0
FIRST DOWNS	5	7
RUSHES-YARDS (NET)	9-59	15-82
PASSING YDS (NET)	0	0
Passes Att-Comp-Int	0-0-0	0-0-0
TOTAL OFFENSE PLAYS-YARDS	9-59	15-82
Fumble Returns-Yards	0-0	0-0
Punt Returns-Yards	0-0	0-0
Kickoff Returns-Yards	0-0	0-0
Interception Returns-Yards	0-0	0-0
Punts (Number-Avg)	0-0.0	0-0.0
Fumbles-Lost	0-0	1-1
Penalties-Yards	1-15	3-15
Possession Time	03:48	08:12
Third-Down Conversions	0 of 1	2 of 2
Fourth-Down Conversions	0 of 0	0 of 0
0 :		

vington
shing No. Gain Loss Net TD Lg Avg
nax, Brock 4 40 0 40 0 14 10.0
frey, Caleb 6 20 0 20 0 6 3.3
ves, Marcus 3 15 0 15 0 10 5.0
e, Cordarius 2 7 0 7 0 5 3.5
ssing C-A-I Yds TD Long Sack
ceiving No. Yards TD Long
verving ive. raids ib being
nting No. Yds Avg Long In20 TB
nt Returns No. Yards TD Long
k Returns No. Yards TD Long
ckles UA-A Total Sacks TFL
son, Breshun 1-2 3 0 0
ott, Andrew 1-1 2 0 0
nfrey, Caleb 1-1 2 0 0
ıs, Josh 1-1 2 1 1
V-H
n, Zeke kick), 9-64 3:48 7 - 0

Play-by-Play Summary (2nd quarter) Alcoa vs Covington (Dec.01, 2018 at Cookeville, Tenn.)

1-10 Alcoa 37	Start of 2nd quarter, clock 12:00.						
1-10 Alcoa 37	Hayes, Marcus rush for loss of 5 yards to the ALCOA42 (Ray, Landon), PENALTY ALCOA face mask (Ray, Landon) 15 yards to the ALCOA27, 1ST DOWN COVING.	X8					
1-10 Alcoa 27 1st and 10.							
1-10 Alcoa 27	Winfrey, Caleb rush for 2 yards to the ALCOA25 (Mitchell, S.; Jared, Malachi).						
2-8 Alcoa 25	Lomax, Brock rush for loss of 3 yards to the ALCOA28, fumble forced by Robinson, J.,						
	fumble by Lomax, Brock recovered by COVING Lomax, Brock at ALCOA29.						
3-12 Alcoa 29	Lomax, Brock pass complete to Page, Cordarius for 29 yards to the ALCOA0, 1ST DOWN	P9					
	COVING, TOUCHDOWN, clock 10:24.						
1-G Alcoa 03	Cook, Arbrey kick attempt good.						
	Covington 7, Alcoa 7						
	9 plays, 80 yards, 4:05						
	Cook, Arbrey kickoff 55 yards to the ALCOA5, Armstrong Jr return 13 yards to the ALCOA18						
	(Starks, Myles).						
ALCOA drive start at 10	D: 24.						
	es Jr, Roy rush for 7 yards to the ALCOA25, out-of-bounds (Starks, Myles).						
	ssell, Walker rush for 12 yards to the ALCOA37, 1ST DOWN ALCOA (McGarity, J.).	R6					
	es Jr, Roy rush for 21 yards to the COVING42, 1ST DOWN ALCOA (Hall, S.).	R7					
	sell, Walker rush for 2 yards to the COVING40 (Burton, Lareko).						
	es Jr, Roy rush for loss of 1 yard to the COVING41 (Scott, Andrew).						
	JALTY ALCOA false start (Malik, Hall) 6 yards to the COVING47.						
	ssell, Walker pass complete to Sankey, Ahmauud for 9 yards to the COVING38 (Dyson,						
	shun).						
9	eout Alcoa, clock 07:15.						
	sell, Walker pass complete to Canfield, C. for 8 yards to the COVING30, 1ST DOWN ALCOA nfrey, Caleb).	P8					
•	ssell, Walker rush for 1 yard to the COVING29 (Tyus, Josh).						
3	nkey, Ahmauud rush for 4 yards to the COVING25, fumble forced by Scott, Andrew, fumble						
	Sankey, Ahmauud recovered by COVING McGarity, J. at COVING21.						
- 9	9 plays, 61 yards, 4:23						
COVINGTON drive start	, , , ,						
1-10 Coving 21	Winfrey, Caleb rush for 8 yards to the COVING29 (Blankenship, T.; Tollett, Caden).						
2-2 Coving 29	Lomax, Brock rush for 3 yards to the COVING32, 1ST DOWN COVING (Mitchell, S.; Robinson,	R10					
· ·	J.).						
1-10 Coving 32	Winfrey, Caleb rush for 2 yards to the COVING34 (Blankenship, T.).						
2-8 Coving 34	Scott, Andrew rush for 2 yards to the COVING36 (Salter, Adonis; Robinson, J.).						
3-6 Coving 36	Hayes, Marcus rush for 22 yards to the ALCOA42, 1ST DOWN COVING, out-of-bounds (Boyd, Tyler).	R11					
1-10 Alcoa 42	Scott, Andrew rush for 7 yards to the ALCOA35 (Boyd, Tyler; Carroll, Grey).						
2-3 Alcoa 35	Lomax, Brock rush for 2 yards to the ALCOA33 (Blankenship, T.).						
3-1 Alcoa 33	PENALTY ALCOA encroachment 5 yards to the ALCOA28, 1ST DOWN COVING.	X12					
1-10 Alcoa 28	Lomax, Brock rush for 4 yards to the ALCOA24 (Blankenship, T.).						
2-6 Alcoa 24	Page, Cordarius rush for loss of 3 yards to the ALCOA27 (Robinson, J.).						
3-9 Alcoa 27	PENALTY COVING encroachment (Jackett, Blake) 5 yards to the ALCOA32.						
3-14 Alcoa 32	Timeout Covington, clock 00:33.						
3-14 Alcoa 32	Lomax, Brock sacked for loss of 12 yards to the ALCOA44 (Robinson, J.).						
	End of half, clock 00:00.						
	10 plays, 35 yards, 6:01						
	END OF 2nd QUARTER: Covington 7, Alcoa 7						

END OF 2nd QUARTER: Covington 7, Alcoa 7

		Time		1st D	owns	S	Conver	rsions			
Quarter Summary	Score	Poss	R	Р	X	Т	3rd	4th	Rushing	Passing	Penalties
Alcoa	0	04:23	2	1	0	3	0-1	1-1	7-50	2-2-0-17	3-26
Covington	7	07:37	2	1	2	5	2-3	0-0	13-28	1-1-0-29	1-5

Quickie Statistics (Halftime) Alcoa vs Covington (Dec.01, 2018 at Cookeville, Tenn.)

Score

Boyd, Tyler

Qtr

1st

Tollett, Caden

Time

02:29

2nd 10:24

3-2

2-3

Scoring Play

FIRST DOWNS

RUSHES-YARDS (NET)

TOTAL OFFENSE PLAYS-YARDS

PASSING YDS (NET)

Passes Att-Comp-Int

Fumble Returns-Yards

Kickoff Returns-Yards

Interception Returns-Yards

Punt Returns-Yards

ALCOA

16-109

2-2-0

18-126

7

8

17

0-0

0-0

0-0

1-13

COVING

28-110

1-1-0

29-139

2-1

2-1

3

3

0

0

1

V-H

7 - 0

7 - 7

Winfrey, Caleb

Tyus, Josh

7

12

29

0-0

0-0

0-0

0-0

	merosphen netams raids	0 0	3 3
	Punts (Number-Avg)	0-0.0	0-0.0
	Fumbles-Lost	1-1	2-1
	Penalties-Yards	4-41	4-20
	Possession Time	08:11	15:49
	Third-Down Conversions	0 of 2	4 of 5
	Fourth-Down Conversions	1 of 1	0 of 0
Alcoa		Covington	
Rushing	No. Gain Loss Net TD Lg Avg	Rushing	No. Gain Loss Net TD Lg Avg
Russell, Walker	6 35 4 31 0 12 5.2	Lomax, Brock	9 49 16 33 0 14 3.7
Jones Jr, Roy	3 28 1 27 0 21 9.0	Winfrey, Caleb	9 32 0 32 0 8 3.6
Tyson, K'vaughn	3 23 0 23 0 12 7.7	Hayes, Marcus	5 37 5 32 0 22 6.4
Sankey, Ahmauud	3 22 0 22 1 10 7.3	Scott, Andrew	2 9 0 9 0 7 4.5
<i>y</i> ,			
Passing	C-A-I Yds TD Long Sack	Passing	C-A-I Yds TD Long Sack
Russell, Walker	2-2-0 17 0 9 1	Lomax, Brock	1-1-0 29 1 29 1
Receiving	No. Yards TD Long	Receiving	No. Yards TD Long
Sankey, Ahmauud	1 9 0 9	Page, Cordarius	1 29 1 29
Canfield, C.	1 8 0 8		
Punting	No. Yds Avg Long In20 TB	Punting	No. Yds Avg Long In20 TB
Punt Returns	No. Yards TD Long	Punt Returns	No. Yards TD Long
Kick Returns	No. Yards TD Long	Kick Returns	No. Yards TD Long
Armstrong Jr	1 13 0 13	MICK MELUITIS	TVO. Tards TD Long
Announg Ji	1 13 0 13		
Tackles	UA-A Total Sacks TFL	Tackles	UA-A Total Sacks TFL
Robinson, J.	3-3 6 1 3	Scott, Andrew	3-1 4 0 1
Blankenship, T.	4-1 5 0 0	Dyson, Breshun	2-2 4 0 0

0

0

COVING - Page, Cordarius 29 yd pass from Lomax, Brock (Cook, Arbrey kick), 9-80 4:05

ALCOA - Sankey, Ahmauud 10 yd run (Rankin, Zeke kick), 9-64 3:48

0

0

Play-by-Play Summary (3rd quarter) Alcoa vs Covington (Dec.01, 2018 at Cookeville, Tenn.)

Start of 3rd quarter, clock 12:00.

4-26	Alcoa 44	COVING ball on COVING40.

Cook, Arbrey kickoff 39 yards to the ALCOA21, Sankey, Ahmauud return 17 yards to the ALCOA38 (McGarity, J.).

		ALCOA38 (McGarity, J.).									
ALCOA dr	rive start a	t 12:00.									
1-10 A	Alcoa 38	Rodriquez, K. rush for 2 yards to the ALCOA40 (Hall, S.).									
2-8 A	Alcoa 40	yson, K'vaughn rush for 11 yards to the COVING49, 1ST DOWN ALCOA (Hall, S.). R9									
1-10 C	Coving 49	nes Jr, Roy sacked for loss of 5 yards to the ALCOA46 (Hall, S.).									
2-15 A	Alcoa 46	Russell, Walker sacked for loss of 2 yards to the ALCOA44 (Thompson-Mason).									
3-17 A	Alcoa 44	Russell, Walker pass complete to Sankey, Ahmauud for 18 yards to the COVING38, 1ST DOWN ALCOA, out-of-bounds (Dyson, Breshun).	P10								
1-10 C	Coving 38	Russell, Walker rush for 10 yards to the COVING28, 1ST DOWN ALCOA (Burton, Lareko; Scott, Andrew).	R11								
1-10 C	Coving 28	Tyson, K'vaughn rush for 8 yards to the COVING20.									
2-2 C	Coving 20	Sankey, Ahmauud rush for 9 yards to the COVING11, 1ST DOWN ALCOA, out-of-bounds (Hall, S.).	R12								
1-10 C	Coving 11	Russell, Walker rush for loss of 2 yards to the COVING13 (Scott, Andrew; Burton, Lareko).									
	Coving 13	Russell, Walker pass complete to Sankey, Ahmauud for 13 yards to the COVINGO, 1ST DOWN	P13								
	3	ALCOA, TOUCHDOWN, clock 07:22.									
1-G C	Coving 03	Rankin, Zeke kick attempt good.									
		Alcoa 14, Covington 7									
		10 plays, 62 yards, 4:38	•								
		Rankin, Zeke kickoff 60 yards to the COVINGO, touchback.									
COVINGT	TON drive s	tart at 07:22.									
1-1	10 Coving 2										
2-1	1 Coving 2	9 Lomax, Brock rush for 2 yards to the COVING31, 1ST DOWN COVING (Carroll, Grey; Mitchell, S.).	R13								
1-1	10 Coving 3	1 Lomax, Brock rush for 2 yards to the COVING33 (Carroll, Grey; Blankenship, T.).									
2-8	3 Coving 3		R14								
1-1	10 Coving 4										
2-1	14 Coving 4										
3-6	6 Coving 4		R15								
	10 Alcoa 45										
2-8											
3-4											
4-3	3 Alcoa 38		R16								
1-1	10 Alcoa 26		R17								
1_1	10 Alcoa 13	·									
2-1			R18								
	7	END OF 3rd QUARTER: Alcoa 14, Covington 7									

		Time		1st D	owns	S	Conve	rsions			
Quarter Summary	Score	Poss	R	Р	Χ	Т	3rd	4th	Rushing	Passing	Penalties
Alcoa	7	04:38	3	2	0	5	1-1	0-0	8-31	2-2-0-31	0-0
Covington	0	07:22	6	0	0	6	0-0	0-0	13-70	1-1-0-8	0-0

Quickie Statistics (3rd quarter) Alcoa vs Covington (Dec.01, 2018 at Cookeville, Tenn.)

	ALCOA	COVING
Score	14	7
FIRST DOWNS	13	18
RUSHES-YARDS (NET)	24-140	41-180
PASSING YDS (NET)	48	37
Passes Att-Comp-Int	4-4-0	2-2-0
TOTAL OFFENSE PLAYS-YARDS	28-188	43-217
Fumble Returns-Yards	0-0	0-0
Punt Returns-Yards	0-0	0-0
Kickoff Returns-Yards	2-30	0-0
Interception Returns-Yards	0-0	0-0
Punts (Number-Avg)	0-0.0	0-0.0
Fumbles-Lost	1-1	2-1
Penalties-Yards	4-41	4-20
Possession Time	12:49	23:11
Third-Down Conversions	1 of 3	5 of 7
Fourth-Down Conversions	1 of 1	1 of 1
Cov	ington	

Alcoa			Covington			
Rushing	No. Gain Loss N	et TD Lg Avg	Rushing	No. Gain Lo	ss Net TD	Lg Avg
Tyson, K'vaughn		42 0 12 8.4	Lomax, Brock		16 69 C	
Russell, Walker		37 0 12 4.1	Hayes, Marcus	8 56	5 51 C	
Sankey, Ahmauud		31 1 10 7.8	Winfrey, Caleb	13 51	4 47 C	
Jones Jr, Roy	4 28 6	22 0 21 5.5	Scott, Andrew	2 9	0 9 0	7 4.5
Passing		TD Long Sack	Passing	C-A-I		ong Sack
Russell, Walker	4-4-0 48	1 18 2	Lomax, Brock	2-2-0	37 1	29 1
Jones Jr, Roy	0-0-0 0	0 0 1				
Receiving	No. Yards TD	Long	Receiving	No. Yards	TD Lon	<u>g</u>
Sankey, Ahmauud	3 40 1		Page, Cordarius	1 29		9
Canfield, C.	1 8 0	8	McGarity, J.	1 8	0	8
Punting	No. Yds Avg	Long In20 TB	Punting	No. Yds	Avg Long	In20 TB
Punt Returns	No. Yards TD	Long	Punt Returns	No. Yards	TD Lon	a
Funt Returns	No. Tarus ID	Long	Funt Returns	NO. Tarus	TD LOT	9_
Kick Returns	No. Yards TD	Long	Kick Returns	No. Yards	TD Long	9_
Sankey, Ahmauud	1 17 0	17				
Armstrong Jr	1 13 0	13				
Tackles	UA-A Total Sa	acks TFL	Tackles	UA-A Tota	l Sacks	TFL
Blankenship, T.	5-4 9	0 1	Scott, Andrew		0	2
Mitchell, S.	3-5 8	0 0	Hall, S.		5 1	1
Boyd, Tyler	5-2 7	0 0	Dyson, Breshun		5 0	0
Tollett, Caden	3-4 7	0 0	McGarity, J.	3-0	3 0	0
Qtr Time	Scoring Play					V-H
		nmauud 10 yd run (Rankin, Zeke kick), ^c	9-64 3:48		7 - 0
2nd 10:24	COVING - Page, Cordarius	29 yd pass from Lomax, Br	ock (Cook, Arbrey kick), 9-80	0 4:05		7 - 7
3rd 07:22	ALCOA - Sankey, Ahmauu	d 13 yd pass from Russell, \	Walker (Rankin, Zeke kick), 1	10-62 4:38		14 - 7

Play-by-Play Summary (4th quarter) Alcoa vs Covington (Dec.01, 2018 at Cookeville, Tenn.)

	0 11 0		
	-G Alcoa 0 -G Alcoa 0		
	-G Alcoa 0		
1	-G Alcoa 0		
1	-G Coving	Covington 14, Alcoa 14 Timeout Covington, clock 11:21.	
,	-G Coving	16 plays, 80 yards, 8:01	
		Cook, Arbrey kickoff 58 yards to the ALCOA2, Armstrong Jr return 53 yards to the COVING45	
		(Dyson, Breshun; Hayes, Marcus).	
	drive start		21.4
1-10	Coving 45	Jones Jr, Roy rush for 11 yards to the COVING34, 1ST DOWN ALCOA, out-of-bounds (Dyson, Breshun).	R14
1-10	Coving 34	Jones Jr, Roy rush for 1 yard to the COVING33 (Winfrey, Caleb; Thompson-Mason).	
	Coving 33	Russell, Walker rush for 2 yards to the COVING31 (Dyson, Breshun).	
3-7	Coving 31	· · · · · · · · · · · · · · · · · · ·	R15
1-10	Coving 24	(McGarity, J.). Russell, Walker rush for loss of 2 yards to the COVING26 (Burton, Lareko).	
	Coving 26	Russell, Walker pass incomplete to Canfield, C	
	Coving 26	Russell, Walker pass incomplete to Sankey, Ahmauud.	
4-12	Coving 26	Russell, Walker pass incomplete to Boyd, Tyler.	
COVINO	STON drive	<i>8 plays, 19 yards, 3:30</i> start at 07:51.	
	-10 Coving		
	-5 Coving	31 Lomax, Brock rush for 10 yards to the COVING41, 1ST DOWN COVING.	R19
	-10 Coving		
	-11 Coving -12 Coving		
	-12 Coving		
		5 plays, 15 yards, 2:50	
	drive start		
	Alcoa 20	Rodriquez, K. rush for 1 yard to the ALCOA21 (Burton, Lareko).	
2-9 3-1	Alcoa 21 Alcoa 29	Tyson, K'vaughn rush for 8 yards to the ALCOA29 (McGarity, J.). Rodriquez, K. rush for 2 yards to the ALCOA31, 1ST DOWN ALCOA (Winfrey, Caleb; Jackett,	R16
5 1	711000 27	Blake).	(10
	Alcoa 31	Sankey, Ahmauud rush for 5 yards to the ALCOA36 (Jackett, Blake).	
	Alcoa 36	Russell, Walker rush for 11 yards to the ALCOA47, 1ST DOWN ALCOA (Tyus, Josh).	R17
1-10 2-8	Alcoa 47 Alcoa 49	Sankey, Ahmauud rush for 2 yards to the ALCOA49 (Hall, S.). Russell, Walker pass complete to Boyd, Tyler for 12 yards to the COVING39, 1ST DOWN ALCOA	218
2-0	Alcua 49	(Fayne, Jalen).	- 10
1-10	Coving 39	PENALTY ALCOA false start 5 yards to the COVING44.	
	Coving 44	Timeout Covington, clock 01:45.	
	Coving 44	Russell, Walker pass incomplete to Canfield, C	
	Coving 44 Coving 31	Sankey, Ahmauud rush for 13 yards to the COVING31, out-of-bounds (Burton, Lareko). Tyson, K'vaughn rush for 6 yards to the COVING25, 1ST DOWN ALCOA (McGarity,	R19
	J	J.; Thompson-Mason).	(1)
	Coving 25	Tyson, K'vaughn rush for 3 yards to the COVING22 (Hall, S.; Thompson-Mason).	
2-7	Coving 22	Timeout Alcoa, clock 01:11.	
2-7 3-7	Coving 22 Coving 22	Russell, Walker pass incomplete to Tyson, K'vaughn (Burton, Lareko). Sankey, Ahmauud rush for 2 yards to the COVING20, out-of-bounds (McGarity, J.), PENALTY	
5 /	ooving 22	ALCOA holding (Malik, Hall) 10 yards to the COVING30.	
	Coving 30	3rd and 15.	
	Coving 30	Timeout Covington, clock 00:53.	
3-15 4-7	Coving 30 Coving 22	Russell, Walker rush for 8 yards to the COVING22 (Fayne, Kylan; Tyus, Josh). Timeout Alcoa, clock 00:43.	
4-7	Coving 22	PENALTY COVING encroachment 5 yards to the COVING17.	
4-2	Coving 17		R20
	Coving 11		R21
1-G	Coving 01 Coving 03	Russell, Walker rush for 1 yard to the COVINGO, TOUCHDOWN, clock 00:16. Rankin, Zeke kick attempt good.	
1-G	Coving 03	Alcoa 21, Covington 14	
		17 plays, 80 yards, 4:45	
		Rankin, Zeke kickoff 38 yards to the COVING22, Page, Cordarius return 8 yards to the	
COMM	STON drive	COVING30 (Reynolds, D.).	
	-10 Coving	start at 00:16. 30 Lomax, Brock pass incomplete to Page, Cordarius.	
	-10 Coving		
	_	End of game, clock 00:00.	
		2 plavs, minus 7 vards, 0:16	

Play-by-Play Summary (4th quarter) Alcoa vs Covington (Dec.01, 2018 at Cookeville, Tenn.)

		Time		1st D	owns	5	Convers	ions			
Quarter Summary	Score	Poss	R	Ρ	Χ	Т	3rd	4th	Rushing	Passing	Penalties
Alcoa	7	08:15	7	1	0	8	3-5	1-2	19-97	1-6-0-12	2-15
Covington	7	03:45	1	0	0	1	0-1	0-0	8-10	0-1-0-0	1-5

Quickie Statistics (4th quarter) Alcoa vs Covington (Dec.01, 2018 at Cookeville, Tenn.)

	ALCOA	COVING
Score	21	14
FIRST DOWNS	21	19
RUSHES-YARDS (NET)	43-237	49-190
PASSING YDS (NET)	60	37
Passes Att-Comp-Int	10-5-0	3-2-0
TOTAL OFFENSE PLAYS-YARDS	53-297	52-227
Fumble Returns-Yards	0-0	0-0
Punt Returns-Yards	0-0	0-0
Kickoff Returns-Yards	3-83	1-8
Interception Returns-Yards	0-0	0-0
Punts (Number-Avg)	0-0.0	1-59.0
Fumbles-Lost	1-1	2-1
Penalties-Yards	6-56	5-25
Possession Time	21:04	26:56
Third-Down Conversions	4 of 8	5 of 8
Fourth-Down Conversions	2 of 3	1 of 1
COV	inaton	

Alcoa Rushing Russell, Walker Sankey, Ahmauud Tyson, K'vaughn Jones Jr, Roy Passing Russell, Walker Jones Jr, Roy	No. Gain Loss Net TD Lg Avg 16 83 10 73 1 12 4.6 9 60 0 60 1 13 6.7 8 59 0 59 0 12 7.4 6 40 6 34 0 21 5.7 C-A-I Yds TD Long Sack 5-10-0 60 1 18 2 0-0-0 0 0 0 1	Hayes, Marcus 10 61 7 54 0 Winfrey, Caleb 14 51 5 46 0 Scott, Andrew 2 9 0 9	D Lg Avg 1 14 3.8 0 22 5.4 0 13 3.3 0 7 4.5 Long Sack 29 2
Receiving Sankey, Ahmauud Boyd, Tyler Canfield, C.	No. Yards TD Long 3 40 1 18 1 12 0 12 1 8 0 8	Receiving No. Yards TD Lor Page, Cordarius 1 29 1 2 McGarity, J. 1 8 0	<u>ng</u> 29 8
Punting	No. Yds Avg Long In20 TB	Punting No. Yds Avg Long Lomax, Brock 1 59 59.0 59	
Punt Returns	No. Yards TD Long	Punt Returns No. Yards TD Lor	ng_
Kick Returns Armstrong Jr Sankey, Ahmauud	No. Yards TD Long 2 66 0 53 1 17 0 17	Kick Returns No. Yards TD Lor Page, Cordarius 1 8 0	<u>ng</u> 8
Tackles Blankenship, T. Mitchell, S. Boyd, Tyler Tollett, Caden	UA-A Total Sacks TFL 6-4 10 0 2 4-6 10 0 1 6-2 8 0 0 4-4 8 0 1	TacklesUA-ATotalSacksDyson, Breshun6-390McGarity, J.6-280Hall, S.6-281Burton, Lareko4-260	TFL 0 0 1 2
1st 02:29 2nd 10:24 3rd 07:22 4th 11:21	Scoring Play ALCOA - Sankey, Ahmauud 10 yd run (COVING - Page, Cordarius 29 yd pass from Lomax, B ALCOA - Sankey, Ahmauud 13 yd pass from Russell, COVING - Lomax, Brock 4 yd run (Coo ALCOA - Russell, Walker 1 yd run (Ran	rock (Cook, Arbrey kick), 9-80 4:05 Walker (Rankin, Zeke kick), 10-62 4:38 k, Arbrey kick), 16-80 8:01	V-H 7 - 0 7 - 7 14 - 7 14 - 14 21 - 14

Quickie Statistics (Final) Alcoa vs Covington (Dec.01, 2018 at Cookeville, Tenn.)

Score

FIRST DOWNS

RUSHES-YARDS (NET)

TOTAL OFFENSE PLAYS-YARDS

PASSING YDS (NET)

Fumble Returns-Yards

Punt Returns-Yards

Passes Att-Comp-Int

ALCOA

43-237

10-5-0

53-297

21

21

60

0-0

0-0

COVING

49-190

3-2-0

52-227

14

19

37

0-0

0-0

runt Neturns-rarus	0-0
Kickoff Returns-Yards	3-83 1-8
Interception Returns-Yards	0-0 0-0
Punts (Number-Avg)	0-0.0 1-59.0
Fumbles-Lost	1-1 2-1
Penalties-Yards	6-56 5-25
Possession Time	21:04 26:56
Third-Down Conversions	4 of 8 5 of 8
Fourth-Down Conversions	2 of 3 1 of 1
Red-Zone Scores-Chances	3-3 1-1
Alcoa	Covington
Rushing No. Gain Loss Net TD Lg Avg	Rushing No. Gain Loss Net TD Lg Avg
Russell, Walker 16 83 10 73 1 12 4.6	Lomax, Brock 20 101 24 77 1 14 3.8
Sankey, Ahmauud 9 60 0 60 1 13 6.7	Hayes, Marcus 10 61 7 54 0 22 5.4
Jones Jr, Roy 6 40 6 34 0 21 5.7	Scott, Andrew 2 9 0 9 0 7 4.5
Passing C-A-I Yds TD Long Sack	Passing C-A-I Yds TD Long Sack
Russell, Walker 5-10-0 60 1 18 2	Lomax, Brock 2-3-0 37 1 29 2
Jones Jr, Roy 0-0-0 0 0 1	
Receiving No. Yards TD Long	Receiving No. Yards TD Long
Sankey, Ahmauud 3 40 1 18	Page, Cordarius 1 29 1 29
Boyd, Tyler 1 12 0 12	McGarity, J. 1 8 0 8
Canfield, C. 1 8 0 8	
Punting No. Yds Avg Long In20 TB	Punting No. Yds Avg Long In20 TB
Tanking No. 143 Avg Long 11120 12	Lomax, Brock 1 59 59.0 59 0 1
Punt Returns No. Yards TD Long	Punt Returns No. Yards TD Long
Kish Datuma Na Wanda TD Lagar	Wali Datinga - Na Vanda - TD - Lang
Kick Returns No. Yards TD Long	Kick Returns No. Yards TD Long
Armstrong Jr 2 66 0 53	Page, Cordarius 1 8 0 8
Sankey, Ahmauud 1 17 0 17	
Tackles UA-A Total Sacks TFL	Tackles UA-A Total Sacks TFL
Blankenship, T. 6-4 10 0 2	Dyson, Breshun 6-3 9 0 0
Mitchell, S. 4-6 10 0 1	McGarity, J. 6-2 8 0 0
Boyd, Tyler 6-2 8 0 0	Hall, S. 6-2 8 1 1
Tollett, Caden 4-4 8 0 1	Burton, Lareko 4-2 6 0 2
Tollett, Gadell 4-4 0 0 1	Duiton, Lareno 4-2 0 0 2
Otr Time Scoring Play	V-H
1st 02:29 ALCOA - Sankey, Ahmauud 10 yd run (F	
2nd 10: 24 COVING - Page, Cordarius 29 yd pass from Lomax, Bro	
3rd 07: 22 ALCOA - Sankey, Ahmauud 13 yd pass from Russell, V	
4th 11:21 COVING - Lomax, Brock 4 yd run (Cook	
00:16 ALCOA - Russell, Walker 1 yd run (Rank	

2017 Class 3A State Football Playoffs

November 3 - November 30, 2017





Notes:

All times are local time. In the first and second rounds the higher seeded team shall be the host school. In the third round and semifinals in odd-numbered years the top team in each bracket shall be the host team. If two teams from the same region meet in the third round, the team seeded higher in the region standings shall host.

Scoring Summary (Final) The Automated ScoreBook Covington vs Alcoa (Nov 30, 2017 at Cookeville, Tenn.)

Covington (13-2) vs. Alcoa (13-2)

Date: Nov 30, 2017 • Site: Cookeville, Tenn. • Stadium: Tucker Stadium

Attendance:

Score by Quarters	1	2	3	4	Total
Covington	7	0	7	6	20
Alcoa	7	10	0	14	31

Qtr Time	Scoring Play	V-H
1st 06:37	ALCOA - Tyson, K'vaughn 16 yd run (Rankin, Zeke kick), 5-66 1:48	0 - 7
00:32	COVING - Winfrey, Tyrese 50 yd pass from Lomax, Sterling (Cook, Arbrey kick), 7-78 1:32	7 - 7
2nd 06 :45	ALCOA - Rankin, Zeke 20 yd field goal, 13-72 5:47	7 - 10
02:59	ALCOA - Russell, Walker 1 yd run (Rankin, Zeke kick), 4-52 1:45	7 - 17
3rd 09:18	COVING - Page, Cordarius 1 yd run (Cook, Arbrey kick), 7-72 2:42	14 - 17
4th 09:16	ALCOA - Rodriquez, K. 0 yd fumble recovery (Rankin, Zeke kick)	14 - 24
02:13	ALCOA - Rodriquez, K. 2 yd run (Rankin, Zeke kick), 1-2 0:05	14 - 31
	COVING - Scott, Andrew 10 yd pass from Lomax, Sterling, 8-83 2:13	20 - 31

Kickoff time: 3:07 pm • End of Game: 5:34 pm • Total elapsed time: 2:27

Officials: Referee: Randel Hodge; Umpire: Traye Townsend; Linesman: Ryan Oler; Line judge: Brandon Brewer; Back judge: Paul Barger; Field judge: Zachary Lawson;

Side judge: Rich. Davidson; Center judge: Hamilton/Dicken;

Temperature: 59 • Wind: W 2 • Weather: Cloudy

Offensive MVP: Russell Walker, Alcoa Defensive MVP: Kareem Rodriguez, Alcoa

Team Statistics (Final) The Automated ScoreBook Covington vs Alcoa (Nov 30, 2017 at Cookeville, Tenn.)

	COVING	ALCOA
FIRST DOWNS	15	18
Rushing	9	12
Passing	4	6
Penalty	2	0
NET YARDS RUSHING	175	207
Rushing Attempts	43	44
Average Per Rush	4.1	4.7
Rushing Touchdowns	1	3
Yards Gained Rushing	195	214
Yards Lost Rushing	20	7
NET YARDS PASSING	123	123
Completions-Attempts-Int	6-16-2	8-14-0
Average Per Attempt	7.7	8.8
Average Per Completion	20.5	15.4
Passing Touchdowns	2	0
TOTAL OFFENSE YARDS	298	330
Total offense plays	59	58
Average Gain Per Play	5.1	5.7
Fumbles: Number-Lost	1-1	1-1
Penalties: Number-Yards	6-31	4-49
PUNTS-YARDS	3-101	2-65
Average Yards Per Punt	33.7	32.5
Net Yards Per Punt	33.7	32.5
Inside 20	0	0
50+ Yards	0	0
Touchbacks	0	0
Fair catch	1	0
KICKOFFS-YARDS	3-114	6-322
Average Yards Per Kickoff	38.0	53.7
Net Yards Per Kickoff	27.3	39.2
Touchbacks	1	0
Punt returns: Number-Yards-TD	0-0-0	0-0-0
Average Per Return	0.0	0.0
Kickoff returns: Number-Yds-TD	5-87-0	2-7-0
Average Per Return	17.4	3.5
Interceptions: Number-Yds-TD	0-0-0	2-40-0
Fumble Returns: Number-Yds-TD	0-0-0	0-0-1
Miscellaneous Yards	0	0
Possession Time	22:18	25:42
1st Quarter	5:00	7:00
2nd Quarter	4:09	7:51
3rd Quarter	6:30	5:30
4th Quarter	6:39	5:21
Third-Down Conversions	4 of 11	5 of 10
Fourth-Down Conversions	1 of 4	0 of 2
Red-Zone Scores-Chances	2-2	4-6
Touchdowns	2-2	3-6
Field goals	0-2	1-6
Sacks By: Number-Yards	0-0	1-4
PAT Kicks	2-2	4-4
Field Goals	0-0	1-1
Points off turnovers	0	14

Individual Statistics (Final) The Automated ScoreBook Covington vs Alcoa (Nov 30, 2017 at Cookeville, Tenn.)

Covington

Alcoa

Duching	No Coin Loss Not TD La Ava	Rushing No. Gain Loss Net TD Lg Avg
Rushing Gant, Ke'shan	No. Gain Loss Net TD Lg Avg 17 105 12 93 0 46 5.5	Rushing No. Gain Loss Net TD Lg Avg McCord, Jalen 14 76 0 76 0 18 5.4
Page, Cordarius	16 53 4 49 1 12 3.1	Russell, Walker 14 60 0 60 1 8 4.3
Mason, Jamal	3 22 0 22 0 17 7.3	Tyson, K'vaughn 8 41 4 37 1 16 4.6
Lomax, Sterling	5 11 4 7 0 9 1.4	Rodriquez, K. 5 36 0 36 1 16 7.2
Booker, Quentin	2 4 0 4 0 3 2.0	Warwick, Jack 2 1 2 -1 0 1 -0.5
Totals	43 195 20 175 1 46 4.1	Johnson, D. 1 0 1 -1 0 0 -1.0
Totalo	10 170 20 170 1 10 1.1	Totals 44 214 7 207 3 18 4.7
		11 211 7 207 6 16 117
Passing	C-A-I Yds TD Long Sack	Passing C-A-I Yds TD Long Sack
Lomax, Sterling	6-16-2 123 2 50 1	Russell, Walker 8-14-0 123 0 45 0
Totals	6-16-2 123 2 50 1	Totals 8-14-0 123 0 45 0
Receiving	No. Yards TD Long	Receiving No. Yards TD Long
Winfrey, Tyrese	3 106 1 50	Boyd, Tyler 2 19 0 10
Page, Cordarius	2 7 0 6	Johnson, D. 2 7 0 4
Scott, Andrew	1 10 1 10	Canfield, C. 1 45 0 45
Totals	6 123 2 50	Armstrong Jr 1 28 0 28
	0 120 2 00	Woody, Cameron 1 13 0 13
		Sankey, Ahmauud 1 11 0 11
		Totals 8 123 0 45
Punting	No. Yds Avg Long In20 TB	Punting No. Yds Avg Long In20 TB
Lomax, Sterling	3 101 33.7 43 0 0	Rankin, Zeke 2 65 32.5 34 0 0
Totals	3 101 33.7 43 0 0	Totals 2 65 32.5 34 0 0
	Punt Kickoff Intercept	Punt Kickoff Intercept
Returns	No Yds Lg No Yds Lg	Returns No Yds Lg No Yds Lg No Yds Lg
Booker, Quentin	0 0 0 4 75 26 0 0 0	Woody, Cameron 0 0 0 0 0 0 1 26 26
Winfrey, Tyrese	0 0 0 1 12 12 0 0 0	Sankey, Ahmauud 0 0 0 1 -1 0 0 0 0
Totals	0 0 0 5 87 26 0 0 0	Blankenship, T. 0 0 0 1 8 8 0 0 0
		Warwick, Jack 0 0 0 0 0 1 14 14
		Totals 0 0 0 2 7 8 2 40 26
		·
Field goals	Qtr Time Dist Result	Field goals
		Rankin, Zeke 2nd 06:45 20 yards Good
Kickoffs	No. Yards Avg TB OB	Kickoffs No. Yards Avg TB OB
Cook, Arbrey	No. Yards Avg TB OB 3 114 38.0 1 0	Rankin, Zeke 6 322 53.7 0 1
COOK, AIDIES	3 114 30.0 1 0	Rankin, Zeke 0 322 33.7 0 1
All-purpose	Run Rcv KR PR IR Total	All-purpose Run Rcv KR PR IR Total
Winfrey, Tyrese	0 106 12 0 0 118	McCord, Jalen 76 0 0 0 76
Gant, Ke'shan	93 0 0 0 0 93	Russell, Walker 60 0 0 0 60
Booker, Quentin	4 0 75 0 0 79	Canfield, C. 0 45 0 0 0 45
Page, Cordarius	49 7 0 0 0 56	Woody, Cameron 0 13 0 0 26 39

FUMBLES: Covington-Gant, Ke'shan 1-1. Alcoa-Tyson, K'vaughn 1-1.

Defensive Statistics (Final) The Automated ScoreBook Covington vs Alcoa (Nov 30, 2017 at Cookeville, Tenn.)

# Covington	Solo			Sacks-Yds	TFL-Yds	FF	FR-Yds	Int-Yds		Blks	QBH
7 Booker, Quentin	13	2	15	-	-	-	-	-	2	-	-
5 Winfrey, Caleb	9	4	13	-	1.0-2	1	-	-	-	-	-
63 Lewis, Octavius	5	3	8	-	1.0-1	-	-	-	-	-	1
21 Olden, Jameron	4	1	5	-	-	-	-	-	3	-	-
10 Hall, S.	2	3	5	-	-	-	-	-	-	-	-
23 McGarity, J.	3	0	3	-	-	-	1-0	-	-	-	-
45 Mason, John	2	1	3	-	-	-	-		-	-	-
22 Dyson, Breshun	1	2	3	-	-	-	-	-	-	-	-
20 Scott, Andrew	1	1	2	-	1.0-3	-	-	-	-	-	1
3 Gant, Ke'shan	1	0	1	-	-	-	-	-	-	-	-
19 Richards, F.	1	0	1	-	-	-	-	-	-	-	-
56 Fayne, Kylan	1	0	1	-	-	-	-	-	-	-	-
4 Dotson, Donovan	0	1	1	-	-	-	-	-	-	-	
Totals	43	18	61	0.0-0	3.0-6	1	1-0	0-0	5	0	2
# Alcoa	Solo			Sacks-Yds	TFL-Yds	FF	FR-Yds	Int-Yds	BrUp	Blks	QBH
23 Warwick, Jack	Solo 6	Ast 5	Total :	-	TFL-Yds -	FF -	FR-Yds -	Int-Yds 1-14	BrUp 1	Blks -	QBH -
23 Warwick, Jack 40 Maples, Davis				Sacks-Yds - 0.5-2	TFL-Yds - 0.5-2	FF - -	FR-Yds - -		BrUp 1	Blks - -	<u>QBH</u> - 3
23 Warwick, Jack	6	5	11	-	-	FF - -	FR-Yds - - 1-0		BrUp 1 -	Blks - - -	-
23 Warwick, Jack 40 Maples, Davis	6 3	5 4	11 7	-	-	FF - - -	-		BrUp 1 - -	Blks - - - -	-
23 Warwick, Jack40 Maples, Davis6 Rodriquez, K.	6 3 5	5 4 1	11 7 6 6	-	-	FF	-		BrUp 1 - - -	Blks	-
23 Warwick, Jack 40 Maples, Davis 6 Rodriquez, K. 21 Woody, Tristan	6 3 5 4	5 4 1 2	11 7 6 6	-	- 0.5-2 - -	FF	-		BrUp 1 - - - -	Blks	3 -
23 Warwick, Jack 40 Maples, Davis 6 Rodriquez, K. 21 Woody, Tristan 98 Carroll, Grey	6 3 5 4 4	5 4 1 2 2	11 7 6 6	-	- 0.5-2 - -	FF	-		BrUp 1 - - - -	Blks	3 -
23 Warwick, Jack 40 Maples, Davis 6 Rodriquez, K. 21 Woody, Tristan 98 Carroll, Grey 9 Johnson, D.	6 3 5 4 4 5	5 4 1 2 2 0	11 7 6 6 6 5	- 0.5-2 - - - -	- 0.5-2 - - 1.0-3	FF	-		BrUp 1 - - - - -	Blks	3 -
23 Warwick, Jack 40 Maples, Davis 6 Rodriquez, K. 21 Woody, Tristan 98 Carroll, Grey 9 Johnson, D. 44 Ray, Landon	6 3 5 4 4 5	5 4 1 2 2 0 3	11 7 6 6 6 5	- 0.5-2 - - - -	- 0.5-2 - - 1.0-3	FF	-		BrUp 1 - - - - - -	Blks	3 -
23 Warwick, Jack 40 Maples, Davis 6 Rodriquez, K. 21 Woody, Tristan 98 Carroll, Grey 9 Johnson, D. 44 Ray, Landon 30 Mitchell, S.	6 3 5 4 4 5 1	5 4 1 2 2 0 3 0	11 7 6 6 6 5 4 3	- 0.5-2 - - - -	- 0.5-2 - - 1.0-3	FF	-		BrUp 1 - - - - - - - -	Blks	3 -
23 Warwick, Jack 40 Maples, Davis 6 Rodriquez, K. 21 Woody, Tristan 98 Carroll, Grey 9 Johnson, D. 44 Ray, Landon 30 Mitchell, S. 12 Cox, Isaiah	6 3 5 4 4 5 1 3	5 4 1 2 2 0 3 0	11 7 6 6 6 5 4 3	- 0.5-2 - - - -	- 0.5-2 - - 1.0-3	FF	-	1-14 - - - - - - -	BrUp 1	Blks	3 -
23 Warwick, Jack 40 Maples, Davis 6 Rodriquez, K. 21 Woody, Tristan 98 Carroll, Grey 9 Johnson, D. 44 Ray, Landon 30 Mitchell, S. 12 Cox, Isaiah 4 Woody, Cameron	6 3 5 4 4 5 1 3 2	5 4 1 2 2 0 3 0 1 2	11 7 6 6 6 5 4 3 3	- 0.5-2 - - - -	- 0.5-2 - - 1.0-3	FF	-	1-14 - - - - - - -	BrUp 1 1	Blks	3 -
23 Warwick, Jack 40 Maples, Davis 6 Rodriquez, K. 21 Woody, Tristan 98 Carroll, Grey 9 Johnson, D. 44 Ray, Landon 30 Mitchell, S. 12 Cox, Isaiah 4 Woody, Cameron 60 Robinson, J.	6 3 5 4 4 5 1 3 2 1	5 4 1 2 2 0 3 0 1 2	11 7 6 6 6 5 4 3 3	- 0.5-2 - - - -	- 0.5-2 - - 1.0-3	FF	-	1-14 - - - - - - -	1 - - - - - - -	Blks	3 -

Drive Chart (By Team) (Final) The Automated ScoreBook Covington vs Alcoa (Nov 30, 2017 at Cookeville, Tenn.)

			Drive St	tarted	Drive Ended			Consumed		
Team	Qtr	Spot	Time	Obtained	Spot	Time	How lost	PI - Yds	TOP	
COVING	1st	A43	09:55	Punt	A34	08:25	Downs	4 - 9	1:30	
COVING		C31	06:37	Kickoff	C30	04:39	Punt	3 - (1)	1:58	
COVING		C22	02:04	Punt	A00	00:32	*TOUCHDOWN	7 - 78	1:32	
COVING	2nd	C20	06:45	Kickoff	A49	04:44	Interception	5 - 31	2:01	
COVING		C06	02:59	Kickoff	C28	00:51	Punt	8 - 22	2:08	
COVING	3rd	C28	12:00	Kickoff	A00	09:18	*TOUCHDOWN	7 - 72	2:42.	
COVING		C32	06:54	Fumble	C43	03:06	Punt	6 - 11	3:48	
COVING	4th	C14	09:24	Downs	C00	09:16	Fumble	1 - (14)	0:08	
COVING		C17	09:16	Kickoff	C48	06:13	Interception	6 - 31	3:03	
COVING		C02	03:33	Downs	C02	02:18	Downs	4 - 0	1:15	
COVING		C17	02:13	Kickoff	A00	00:00	*TOUCHDOWN	8 - 83	2:13 .	

	1st	2nd	3rd	4th	1st	2nd	
Covington	Qtr	Qtr	Qtr	Qtr	Half	Half	Total
Time of possession	05:00	04:09	06:30	06:39	09:09	13:09	22:18
3rd down conversions	1-3	1-2	2-3	0-3	2-5	2-6	4-11
Average field position	C36	C13	C30	C12	C27	C18	C22
4th down conversions	0-1	0-0	0-0	1-3	0-1	1-3	1-4

			Drive S	tarted		Drive	Consumed		
Team	Qtr	Spot	Time Obtained		Spot	Time	How lost	PI - Yds	TOP
ALCOA	1st	A06	12:00	Kickoff	A12	09:55	Punt	3 - 6	2:05
ALCOA		A34	08:25	Downs	C00	06:37	*TOUCHDOWN	5 - 66	1:48.
ALCOA		A27	04:39	Punt	A44	02:04	Punt	6 - 17	2:35
ALCOA		A25	00:32	Kickoff	C03	06:45	*FIELD GOAL	13 - 72	5:47.
ALCOA	2nd	A48	04:44	Interception	C00	02:59	*TOUCHDOWN	4 - 52	1:45.
ALCOA		A46	00:51	Punt	A47	00:00	End of half	2 - 1	0:51
ALCOA	3rd	A32	09:18	Kickoff	C32	06:54	Fumble	8 - 36	2:24
ALCOA		A25	03:06	Punt	C14	09:24	Downs	11 - 61	5:42.
ALCOA	4th	C00	09:16	Fumble	C00	09:16	*TOUCHDOWN	0 - 0	0:00
ALCOA		C34	06:13	Interception	C02	03:33	Downs	6 - 32	2:40 .
ALCOA		C02	02:18	Downs	C00	02:13	*TOUCHDOWN	1 - 2	0:05 .

	1st	2nd	3rd	4th	1st	2nd	
Alcoa	Qtr	Qtr	Qtr	Qtr	Half	Half	Total
Time of possession	07:00	07:51	05:30	05:21	14:51	10:51	25:42
3rd down conversions	1-3	2-3	1-1	1-3	3-6	2-4	5-10
Average field position	A23	A47	A28	C18	A31	C45	A40
4th down conversions	0-0	0-0	0-0	0-2	0-0	0-2	0-2

Drive Chart (By Quarter) (Final) The Automated ScoreBook Covington vs Alcoa (Nov 30, 2017 at Cookeville, Tenn.)

		_	Drive S	tarted	_	Drive	Consumed		
Team	Qtr	Spot	Time	Obtained	Spot	Time	How lost	PI - Yds	TOP
ALCOA	1st	A06	12:00	Kickoff	A12	09:55	Punt	3 - 6	2:05
COVING		A43	09:55	Punt	A34	08:25	Downs	4 - 9	1:30
ALCOA		A34	08:25	Downs	C00	06:37	*TOUCHDOWN	5 - 66	1:48 .
COVING		C31	06:37	Kickoff	C30	04:39	Punt	3 - (1)	1:58
ALCOA		A27	04:39	Punt	A44	02:04	Punt	6 - 17	2:35
COVING		C22	02:04	Punt	A00	00:32	*TOUCHDOWN	7 - 78	1:32
ALCOA		A25	00:32	Kickoff	C03	06:45	*FIELD GOAL	13 - 72	5:47 .
COVING	2nd	C20	06: 45	Kickoff	A49	04:44	Interception	5 - 31	2:01
ALCOA		A48	04:44	Interception	C00	02:59	*TOUCHDOWN	4 - 52	1:45 .
COVING		C06	02:59	Kickoff	C28	00:51	Punt	8 - 22	2:08
ALCOA		A46	00:51	Punt	A47	00:00	End of half	2 - 1	0:51
COVING	3rd	C28	12:00	Kickoff	A00	09:18	*TOUCHDOWN	7 - 72	2:42.
ALCOA		A32	09:18	Kickoff	C32	06:54	Fumble	8 - 36	2:24
COVING		C32	06:54	Fumble	C43	03:06	Punt	6 - 11	3:48
ALCOA		A25	03:06	Punt	C14	09:24	Downs	11 - 61	5:42 .
COVING	4th	C14	09:24	Downs	C00	09:16	Fumble	1 - (14)	0:08
ALCOA		C00	09:16	Fumble	C00	09:16	*TOUCHDOWN	0 - 0	0:00
COVING		C17	09:16	Kickoff	C48	06:13	Interception	6 - 31	3:03
ALCOA		C34	06:13	Interception	C02	03:33	Downs	6 - 32	2:40 .
COVING		C02	03:33	Downs	C02	02:18	Downs	4 - 0	1:15
ALCOA		C02	02:18	Downs	C00	02:13	*TOUCHDOWN	1 - 2	0:05 .
COVING		C17	02:13	Kickoff	A00	00:00	*TOUCHDOWN	8 - 83	2:13.

Play-by-Play Summary (1st quarter) Covington vs Alcoa (Nov 30, 2017 at Cookeville, Tenn.)

Captains: Alcoa 9, 21, 23, 63; Covington 11, 75, 70, 26 Covington wins toss, defers choice & defend south goal 1-10 Coving 40 Start of 1st quarter, clock 12:00. Cook, Arbrey kickoff 53 yards to the ALCOA7, Sankey, Ahmauud return -1 yards to the ALCOA6 (Richards, F.). 1-10 Alcoa 06 McCord, Jalen rush for 3 yards to the ALCOA9 (Booker, Quentin). 2-7 Alcoa 09 McCord, Jalen rush for 4 yards to the ALCOA13 (Booker, Quentin). 3-3 Alcoa 13 Johnson, D. rush for loss of 1 yard to the ALCOA12 (Lewis, Octavius). 4-4 Alcoa 12 Rankin, Zeke punt 31 yards to the ALCOA43, out-of-bounds. 3 plays, 6 yards, 2:05 COVINGTON drive start at 09:55. 1-10 Alcoa 43 Lomax, Sterling pass incomplete to Winfrey, Tyrese. 2-10 Alcoa 43 Page, Cordarius rush for 7 yards to the ALCOA36. 3-3 Alcoa 36 Gant, Ke'shan rush for 2 yards to the ALCOA34 (Warwick, Jack; Maples, Davis). Alcoa 34 Lomax, Sterling rush for no gain to the ALCOA34 (Maples, Davis). 4 plays, 9 yards, 1:30 ALCOA drive start at 08:25. 1-10 Alcoa 34 Russell, Walker pass complete to Sankey, Ahmauud for 11 yards to the ALCOA45, 1ST DOWN P1 ALCOA, out-of-bounds (Hall, S.). Rodriquez, K. rush for 9 yards to the COVING46 (Booker, Quentin). 1-10 Alcoa 45 Russell, Walker pass complete to Boyd, Tyler for 9 yards to the COVING37, 1ST DOWN ALCOA Р2 2-1 Coving 46 (Olden, Jameron). PENALTY COVING encroachment 5 yards to the COVING32. 1-10 Coving 37 Rodriquez, K. rush for 16 yards to the COVING16, 1ST DOWN ALCOA (McGarity, J.). 1-5 Coving 32 R3 Tyson, K'vaughn rush for 16 yards to the COVINGO, 1ST DOWN ALCOA, TOUCHDOWN, clock 06:37.R4 1-10 Coving 16 1-G Coving 03 Rankin, Zeke kick attempt good. Alcoa 7, Covington 0 5 plays, 66 yards, 1:48 Rankin, Zeke kickoff 55 yards to the COVING5, Booker, Quentin return 26 yards to the COVING31 (Rodriquez, K.). COVINGTON drive start at 06:37. Lomax, Sterling rush for 1 yard to the COVING32 (Maples, Davis). 1-10 Coving 31 2-9 Coving 32 Page, Cordarius rush for loss of 1 yard to the COVING31, PENALTY COVING holding declined. 3-10 Coving 31 PENALTY COVING false start (Chumley, Tucker) 5 yards to the COVING26. 3-15 Coving 26 Gant, Ke'shan rush for 4 yards to the COVING30 (Ray, Landon). 4-11 Coving 30 Lomax, Sterling punt 43 yards to the ALCOA27, out-of-bounds. 3 plays, minus 1 yard, 1:58 ALCOA drive start at 04:39. 1-10 Alcoa 27 McCord, Jalen rush for no gain to the ALCOA27 (Winfrey, Caleb; Hall, S.). McCord, Jalen rush for no gain to the ALCOA27 (Winfrey, Caleb). 2-10 Alcoa 27 Russell, Walker pass complete to Woody, Cameron for 13 yards to the ALCOA40, 1ST DOWN Р5 3-10 Alcoa 27 ALCOA, out-of-bounds (Olden, Jameron). Tyson, K'vaughn rush for 2 yards to the ALCOA42 (Lewis, Octavius). 1-10 Alcoa 40 Alcoa 42 McCord, Jalen rush for 2 yards to the ALCOA44 (Winfrey, Caleb; Dyson, Breshun). 2-8 3-6 Alcoa 44 Russell, Walker pass incomplete to Boyd, Tyler. Alcoa 44 Rankin, Zeke punt 34 yards to the COVING22, downed. 4-6 6 plays, 17 yards, 2:35 COVINGTON drive start at 02:04. 1-10 Coving 22 Lomax, Sterling pass incomplete to Page, Cordarius. 2-10 Coving 22 Lomax, Sterling pass incomplete to Page, Cordarius, QB hurry by Maples, Davis. Page, Cordarius rush for 12 yards to the COVING34, 1ST DOWN COVING, out-of-bounds R1 3-10 Coving 22 (Johnson, D.). 1-10 Coving 34 Gant, Ke'shan rush for 3 yards to the COVING37 (Carroll, Grey), PENALTY ALCOA face mask (Ray, Landon) 5 yards to the COVING42. 1-2 Coving 42 1st and 2. Coving 42 Gant, Ke'shan rush for 7 yards to the COVING49, 1ST DOWN COVING, out-of-bounds (Johnson, R2 1-10 Coving 49 Lomax, Sterling pass complete to Page, Cordarius for 1 yard to the 50 yardline (Rodriquez, K.). 2-9 Coving 50 Lomax, Sterling pass complete to Winfrey, Tyrese for 50 yards to the ALCOAO, 1ST DOWN P3 COVING, TOUCHDOWN, clock 00:32. Pass interference penalty on defense enforced on kickoff Alcoa 03 Cook, Arbrey kick attempt good 1-G Alcoa 7, Covington 7 Coving 40 PENALTY ALCOA pass interference 15 yards to the ALCOA45. 1-G 7 plays, 78 yards, 1:32 Cook, Arbrey kickoff 25 yards to the ALCOA20, touchback.

Russell, Walker pass complete to Johnson, D. for 4 yards to the ALCOA29 (Olden, Jameron).

ALCOA drive start at 00:32 1-10 Alcoa 25 Rus

Play-by-Play Summary (1st quarter) Covington vs Alcoa (Nov 30, 2017 at Cookeville, Tenn.)

	END OF 1st QUARTER:	Alcoa 7.	Covington 7
--	---------------------	----------	-------------

		Time		1st D	owns	5	Conver	rsions			
Quarter Summary	Score	Poss	R	Р	Χ	Т	3rd	4th	Rushing	Passing	Penalties
Covington	7	05:00	2	1	0	3	1-3	0-1	9-35	2-5-0-51	2-10
Alcoa	7	07:00	2	3	0	5	1-3	0-0	10-51	4-5-0-37	2-20

Quickie Statistics (1st quarter) Covington vs Alcoa (Nov 30, 2017 at Cookeville, Tenn.)

Score

FIRST DOWNS

RUSHES-YARDS (NET)

TOTAL OFFENSE PLAYS-YARDS

PASSING YDS (NET)

Passes Att-Comp-Int

Fumble Returns-Yards

Kickoff Returns-Yards

Punts (Number-Avg)

Fumbles-Lost

06:37

00:32

Interception Returns-Yards

Punt Returns-Yards

COVING

7

3

51

9-35

5-2-0

14-86

0-0

0-0

0-0

0-0

1-26

1-43.0

ALCOA

10-51

5-4-0

15-88

0-0

0-0

1--1

2-32.5

0-0

0-0

0 - 7

7 - 7

7

5

37

Fulfibles-Lost	0-0	0-0		
Penalties-Yards		2-20		
Possession Time	05:00	07:00		
Third-Down Conversions	1 of 3	1 of 3		
Fourth-Down Conversions	0 of 1	0 of 0		
	Alcoa			
No. Gain Loss Net TD Lg Avg	Rushing	No. Gain L	oss Net TD	Lg Avg
3 19 1 18 0 12 6.0	Rodriquez, K.	2 25	0 25 0	16 12.5
		2 18		16 9.0
2 1 0 1 0 1 0.5	McCord, Jalen			4 1.8
	Johnson, D.	1 0	1 -1 0	0 -1.0
C-A-I Yds TD Long Sack	Passing	C-A-I	Yds TD Lo	ng Sack
2-5-0 51 1 50 0	Russell, Walker	4-5-0	37 0	13 0
				-
1 1 0 1				
		=		
	Johnson, D.	1	4 0 4	1
No. Yds Ava Lona In20 TB	Puntina	No. Yds	Ava Lona	In20 TB
1 43 43.0 43 0 0	Rankin, Zeke	2 65	32.5 34	0 0
No. Yards TD Long	Punt Returns	No. Yard	<u>ls TD Long</u>	L
No Yards TD Long	Kick Returns	No Vard	ls TD Lond	Ī
				<u>L</u>)
1 20 0 20	Sankey, Ainnada	•	1 0 0	,
UA-A Total Sacks TFL	Tackles	UA-A To		TFL_
3-0 3 0.0 0.0	Maples, Davis	2-1		0.0
	Johnson, D.	2-0	2 0.0	0.0
	Rodriquez, K.	2-0		0.0
2-0 2 0.0 1.0	Carroll, Grey	1-0	1 0.0	0.0
0 1 0				
	milia Zalia kiak E	(V-H
	Penalties-Yards	Penalties-Yards	Penalties-Yards	Penalties-Yards

ALCOA - Tyson, K'vaughn 16 yd run (Rankin, Zeke kick), 5-66 1:48

COVING - Winfrey, Tyrese 50 yd pass from Lomax, Sterling (Cook, Arbrey kick), 7-78 1:32

Play-by-Play Summary (2nd quarter) Covington vs Alcoa (Nov 30, 2017 at Cookeville, Tenn.)

2-6 Alcoa 29 Start of 2nd quarter, clock 12-00. 2-6 Alcoa 29 Russell, Walker pass complete to Armstrong Jr for 28 yards to the COVING43, 1ST DOWN ALCOA (Booker, Quentin). 1-10 Coving 43 Tyson, Kvaughn ush for 2 yards to the COVING41 (Winfrey, Caleb). 2-8 Coving 41 Russell, Walker pass incomplete to Canfield, C. (Booker, Quentin). 1-10 Coving 31 Russell, Walker pass incomplete to Canfield, C. (Booker, Quentin). 2-2 Coving 32 Tyson, Kvaughn rush for 5 yards to the COVING41 (Winfrey, Caleb). 2-2 Coving 33 Tyson, Kvaughn rush for 5 yards to the COVING18, 1ST DOWN ALCOA (Mason, John). 2-2 Coving 10 Russell, Walker rush for 6 yards to the COVING18, 1ST DOWN ALCOA (Mason, John). 2-2 Coving 10 Tyson, Kvaughn rush for 5 yards to the COVING18, 1ST DOWN ALCOA (Mason, John). 2-3 Coving 60 Russell, Walker rush for 7 yards to the COVING2 (Wellwis, Catavius, Scott, Andrew). 3-3 Coving 60 Tyson, Kvaughn rush for less of 3 yards to the COVING3 (Scott, Andrew). 4-G Coving 60 Russell, Walker rush for 5 yards to the COVING3 (Wellwis, Catavius, Scott, Andrew). 3-G Coving 60 Russell, Walker pass complete to Johnson, D. for 3 yards to the COVING3 (Winfrey, Caleb). 4-G Coving 60 Russell, Walker pass complete to Johnson, D. for 3 yards to the COVING3 (Winfrey, Caleb). 3-G Coving 60 Russell, Walker pass complete to Johnson, D. for 3 yards to the COVING3 (Winfrey, Caleb). 3-G Coving 60 Russell, Walker pass complete to Johnson, D. for 3 yards to the COVING3 (Winfrey, Caleb). 4-G Coving 60 Russell, Walker pass incomplete to Winfrey, Tyrese (Johnson, D.), PRNALTY ALCOA pass interference (Johnson, D.) 1 4 yards to the COVING3 (Winfrey, Lack Rus, Jack). 2-4 Coving 60 Cant, Ke'shan rush for 5 yards to the COVING3 (Winfrey, Jerse (Johnson, D.), PRNALTY ALCOA pass interference (Johnson, D.) 1 4 yards to the COVING3 (Winfrey, Jerse). 3-C Coving 60 Type of the Coving 60 Russell, Walker pass complete to Winfrey, Tyrese (Johnson, D.), PRNALTY ALCOA pass interference (Johnson, D.) 1 4 yards to the COVING3 (Booker, Quentin). 3-G Covi			
ALCOA (Booker, Quentin) 1-10 Coving 43 Tyson, Kvaughn rush for 2 yards to the COVING41 (Winfrey, Caleb), 2-8 Coving 41 Russell, Walker pass incomplete to Canfield, C. (Booker, Quentin), 3-8 Coving 41 Russell, Walker pass complete to Boyd, Tyler for 10 yards to the COVING31, 1ST DOWN ALCOA. P7 1-10 Coving 31 Russell, Walker pass complete to Boyd, Tyler for 10 yards to the COVING31, 1ST DOWN ALCOA. P8 1-10 Coving 10 Tyson, Kvaughn rush for 8 yards to the COVING3 (Hall, S.; Mason, John). P9 1-2 Coving 10 Tyson, Kvaughn rush for 8 yards to the COVING10 (Booker, Quentin) P1-2 Coving 10 Russell, Walker rush for 8 yards to the COVING31 (Booker, Quentin) P1-2 Coving 10 Russell, Walker rush for 8 yards to the COVING31 (Booker, Quentin) P1-2 Coving 10 Russell, Walker pass complete to Johnson, D. for 3 yards to the COVING3 (Winfrey, Caleb). P1-3 Coving 10 Russell, Walker pass complete to Johnson, D. for 3 yards to the COVING3 (Winfrey, Caleb). P1-4 Coving 10 Russell, Walker pass complete to Johnson, D. for 3 yards to the COVING3 (Winfrey, Caleb). P1-4 Coving 20 Rankin, Zeke field goal attempt from 20 GOOD, clock 06-45. P1-10 Coving 20 Gant, Ke'shan rush for 6 yards to the COVING4, Booker, Quentin return 16 yards to the COVING30 (Woody, Cameron). COVINGTON drive start at 06-45. P1-10 Coving 31 Gant, Ke'shan rush for 5 yards to the COVING31, TST DOWN COVING (Cox, Isalah). P1-10 Coving 32 Lomax, Sterling pass incomplete to Winfrey, Tyrese (Johnson, D.) Fibrally ALCOA pass interference (Johnson, D.) Tyley yards to the COVING40, Brothson, D.) P1-4 yards to the COVING40 (Soutine). P1-10 Coving 46 P2ge, Cordarius rush for 5 yards to the ALCOA49, Out-of-bounds (Cox, Isalah Wanwick, Jack P201 P1-10 Coving 31 Camax, Sterling pass intercepted by Warwick, Jack at the ALCOA49, Warwick, Jack return 14 yards to the ALCOA49 (Winfrey, Tyrese Johnson, D.) P1-4 yards to the COVING50 (Booker, Quentin). P1-10 Coving 40 P2ge, Cordarius rush for 5 yards to the COVING6 (Booker, Quentin). P1-10 Coving 60 Rankin, Zeke kickoff 55			D/
1-10 Coving 43 Tyson, K'vaughn rush for 2 yards to the COVINC41 (Winfrey, Caleb). 2-8 Coving 41 Russell, Walker pass incomplete to Boyd, Tyler for 10 yards to the COVING31, 1ST DOWN ALCOA, P. 1-10 Coving 31 Russell, Walker ush for 8 yards to the COVING3 (Hall), S. Mason, John). 2-2 Coving 13 Tyson, K'vaughn rush for 5 yards to the COVING3 (Hall), S. Mason, John). 3-10 Coving 18 Russell, Walker rush for 8 yards to the COVING1 (Booker, Quentin). 3-1-10 Coving 19 Tyson, K'vaughn rush for 4 yards to the COVING1 (Booker, Quentin). 3-1-10 Coving 10 Tyson, K'vaughn rush for 6 yards to the COVING3 (Hewis, Clariva). 3-1-10 Coving 10 Tyson, K'vaughn rush for 10 yards to the COVING3 (Hewis, Clariva). 3-1-10 Coving 10 Tyson, K'vaughn rush for 10 yards to the COVING3 (Hewis, Clariva). 3-1-10 Coving 10 Tyson, K'vaughn rush for 10 yards to the COVING3 (Hewis, Clariva). 3-1-10 Coving 10 Tyson, K'vaughn rush for 10 yards to the COVING3 (Hewis, Clariva). 3-1-10 Coving 10 Tyson, K'vaughn rush for 10 yards to the COVING3 (Hewis, Clariva). 3-1-10 Coving 10 Tyson, K'vaughn rush for 10 yards to the COVING3 (Hewis, Clariva). 3-1-10 Coving 10 Tyson, K'vaughn rush for 10 yards to the COVING3 (Hewis, Clariva). 3-1-10 Coving 10 Tyson, K'vaughn rush for 10 yards to the COVING3 (Hewis, Clariva). 3-1-10 Coving 20 Cant. Ke'shan rush for 6 yards to the COVING3 (Marwick, Jack). 3-1-10 Coving 20 Cant. Ke'shan rush for 6 yards to the COVING3 (Marwick, Jack). 3-1-10 Coving 3-1 Cant. Ke'shan rush for 6 yards to the COVING3 (Marwick, Jack, Pullar). 3-1-10 Coving 40 Tyson, Tys			РО
2-8 Coving 41 Russell, Walker pass incomplete to Canfield, C. (Booker, Quentin). 3-8 Coving 41 Russell, Walker pass complete to Boyd, Tylef for 10 yards to the COVING31, 1ST DOWN ALCOA (PT 1-10 Coving 31 Russell, Walker pass complete to Boyd, Tylef for 10 yards to the COVING31, 1ST DOWN ALCOA (McGarity, J.). 2-2 Coving 31 Typson, K-vaughn rush for 5 yards to the COVING3 (Hall, S.; Mason, John). 3-10 Coving 18 Russell, Walker pass to the COVING1, 1ST DOWN ALCOA (McGarity, J.). 3-11 Coving 10 Russell, Walker pass to the COVING3 (Lewis, Octavitus, Scott, Andrew). 3-12 Coving 30 Typson, K-vaughn rush for 15 yards to the COVING3 (Lewis, Octavitus, Scott, Andrew). 3-13 Coving 30 Russell, Walker pass and the Coving 30 Typson, K-vaughn rush for 16 yards to the COVING3 (Lewis, Octavitus, Scott, Andrew). 3-14 Coving 30 Russell, Walker pass (Andrew). 3-15 Coving 30 Russell, Walker pass (Andrew). 3-15 Coving 30 Russell, Walker pass (Andrew). 3-16 Coving 30 Russell, Walker pass (Andrew). 3-17 Coving 30 Russell, Walker pass (Andrew). 3-18 Coving 30 Russell, Walker pass (Andrew). 3-18 Coving 30 Russell, Walker pass (Andrew). 3-19 Coving 31 Russell, Walker pass (Andrew). 3-19 Russell, Walker pass (Andrew). 3-10 Coving 3-10 Russell, Walker pass (Andrew). 3-10 Coving 3-10 Russell, Walker pass (Andrew). 3-10 Coving 3-10 Russell, Walker pass (Andrew).			
1-10 Coving 31 Russell, Walker rush for 8 yards to the COVINC33 (1518), Sch8ason, John). 2-2 Coving 10 Russell, Walker rush for 8 yards to the COVING16 (Booker, Quentin). 3-6 Coving 03 Russell, Walker rush for 8 yards to the COVING10 (Booker, Quentin). 3-6 Coving 03 Russell, Walker rush for 8 yards to the COVING6 15T DOWN ALCOA (Mason, John). 8-7 Coving 03 Russell, Walker rush for 8 yards to the COVING6 (Booker, Quentin). 8-8 Russell, Walker rush for 3 yards to the COVING3 (Lewis, Octavius; Scott, Andrew). 9-8 Russell, Walker rush for 3 yards to the COVING3 (Lewis, Octavius; Scott, Andrew). 1-10 Coving 03 Rankin, Zeke filed goal attempt from 20 GODO, clock 06-45. 1-10 Coving 25 Gant, ke shan rush for 6 yards to the COVING26 (Warwick, Jack). 1-10 Coving 26 Gant, ke shan rush for 6 yards to the COVING26 (Warwick, Jack). 1-10 Coving 37 Gant, ke shan rush for 6 yards to the COVING31, 1ST DOWN COVING (COX, Isaiah). 1-10 Coving 38 Cant, ke shan rush for 5 yards to the COVING31, 1ST DOWN COVING (COX, Isaiah). 1-10 Coving 40 Sant, ke shan rush for 5 yards to the COVING31, 1ST DOWN COVING, MOPLAY. 1-10 Coving 40 Sant Rush for 5 yards to the COVING31, 1ST DOWN COVING, MOPLAY. 1-10 Coving 40 Sant Rush for 5 yards to the COVING32 (Warwick, Jack, Ray, Landon). 2-5 Alcoa 49 Lomax, Sterling pass intercepted by Warwick, Jack, 1ST DOWN COVING, MOPLAY. 1-10 Alcoa 48 (Bant, Ke'shan,) Bhurry by Maplas, Davis. 3-6 Coving 01 Russell, Walker pass complete to Canfield, C. for 45 yards to the COVING7, 1ST DOWN ALCOA (Booker, Quentin). 1-6 Coving 03 Rankin, Zeke kick first payers to the COVING3 (Booker, Quentin). 1-7 Coving 04 Russell, Walker rush for 1 yards to the COVING3 (Booker, Quentin). 1-8 Rankin, Zeke kick first payers to the COVING3 (Booker, Quentin). 1-9 Coving 05 Rankin, Zeke kick first payers to the COVING9 (Booker, Quentin). 1-10 Coving 06 Russell, Walker rush for 1 yards to the COVING9 (Booker, Quentin). 1-10 Coving 07 Russell, Walker rush for 1 yards to the COVING9 (Booker, Quentin). 1-10 Coving 0			
2-2 Coving 23 Tyson, K'vaughn rush for 5 yards to the COVING16 (Booker, Quentin). 2-1 Coving 10 Tyson, K'vaughn rush for 5 yards to the COVING3 (Booker, Quentin). 2-2 Coving 10 Tyson, K'vaughn rush for 4 yards to the COVING3 (Levis, Qctoxius);Scott, Andrew). 3-3 Coving 03 Tyson, K'vaughn rush for 4 yards to the COVING3 (Levis, Qctoxius);Scott, Andrew). 3-3 Coving 03 Tyson, K'vaughn rush for 1 yards to the COVING4 (Levis, Qctoxius);Scott, Andrew). 3-3 Coving 03 Tyson, K'vaughn rush for 1 gards to the COVING5 (Scott, Andrew). 3-4 Coving 03 Rankin, Zeke field goal attempt from 20 GOOD, clock 06:45. 1-10 Coving 20 Cant. Ke'shan rush for 5 yards to the COVING4, Booker, Quentin return 16 yards to the COVING7 (Woody, Cameron). COVINGTON drive start at 06:45. 1-10 Coving 31 Cant. Ke'shan rush for 5 yards to the COVING26 (Warwick, Jack). 3-1 Coving 32 Cant. Ke'shan rush for 1 yard to the COVING32 (Warwick, Jack, Jack, Ray, Landon). 3-1 Coving 40 Page, Cordarius rush for 5 yards to the COVING32 (Warwick, Jack, Jack, Ray, Landon). 3-2 Coving 34 Cant. Ke'shan rush for 1 yard to the COVING32 (Warwick, Jack, Ray, Landon). 3-3 Coving 34 Page, Cordarius rush for 5 yards to the ALCOA49, Unter-Vivoria, No PLAY. 3-4 Coving 35 Cordarius rush for 5 yards to the ALCOA49, Unter-Vivoria, No PLAY. 3-5 Alcoa 49 Page, Cordarius rush for 5 yards to the ALCOA49, Unter-Vivoria, No PLAY. 3-6 Coving 37 Tush and the ALCOA48 (Cant. Ke'shan), DB hurry by Maples, Davis. 3-7 Coving 39 Russell, Walker pass complete to Canfield, C. for 45 yards to the COVING7, 1ST DOWN ALCOA (Booker, Quentin). 3-8 Coving 37 Russell, Walker rush for 4 yards to the COVING3 (Booker, Quentin). 3-8 Coving 39 Russell, Walker rush for 4 yards to the COVING3 (Booker, Quentin). 3-9 Coving 39 Russell, Walker rush for 4 yards to the COVING3 (Booker, Quentin). 3-10 Coving 30 Russell, Walker rush for 6 yards to the COVING6 (Boyd, Tyler). 3-10 Coving 30 Russell, Walker rush for 6 yards to the COVING6 (Boyd, Tyler). 3-10 Coving 30 Russell, Walker rush for 6 yards to the COVING6	9		P7
1-10 Coving 18 Russell, Walker rush for 8 yards to the COVING10 (Booker, Quentin). 2-2 Coving 03 (Coving 03) Russell, Walker rush for 4 yards to the COVING3 (Lewis, Octavius, Scott, Andrew). 3-6 Coving 03 (Coving 03) Russell, Walker pass complete to Johnson, D. for 3 yards to the COVING3 (Lewis, Octavius, Scott, Andrew). 3-6 Coving 03 Rankin, Zeke field goal attempt from 20 GOOD, clock 06-45 Alcoa 10, Coving 03 Rankin, Zeke kickoff 56 yards to the COVING4, Booker, Quentin return 16 yards to the COVING7O (Woody, Cameron). COVINGTON drive start at 06-45. 1-10 Coving 26 Gant, Ke shan rush for 6 yards to the COVING26 (Warwick, Jack). 2-4 Coving 35 Cant, Ke shan rush for 6 yards to the COVING20 (Warwick, Jack). 1-10 Coving 36 Gant, Ke shan rush for 6 yards to the COVING31, IST DOWN COVING (Cox, Isaiah). 2-9 Coving 37 Cant, Ke shan rush for 1 yard to the COVING32 (Warwick, Jack, Page, Cordarius rush for 5 yards to the COVING32 (Warwick, Jack, Page, Cordarius rush for 5 yards to the COVING31, IST DOWN COVING (Cox, Isaiah). 1-10 Coving 46 Page, Cordarius rush for 5 yards to the ALCOA49, out-of-bounds (Cox, Isaiah). 2-5 Alcoa 49 Lomax, Sterling pass intercepted by Warwick, Jack at the ALCOA34, Warwick, Jack return 14 yards to the ALCOA48 (Gant, Ke'shan), OB hurry by Maples, Davis. 3-6 Coving 07 Russell, Walker pass complete to Canfield, C. for 45 yards to the COVING7, 1ST DOWN ALCOA (Booker, Quentin). 1-6 Coving 07 Russell, Walker rush for 1 yards to the COVING3 (Booker, Quentin). 1-7 Coving 08 Rankin, Zeke kickoff 58 yards to the COVING3 (Booker, Quentin). 1-8 Rankin, Zeke kick attempt good. 1-9 Coving 09 Rankin, Zeke kick attempt good. 1-10 Coving 10 Rankin, Zeke kick attempt good. 1-10 Coving 28 Rankin, Zeke kick off of yards to the COVING6, 1ST DOWN COVING (Warwi			DO
2-2 Coving 10 Tyson, K'vaughn rush for 4 yards to the COVING6, 1ST DOWN ALCOA (Mason, John). R9 1-16 Coving 03 Coving 03 Tyson, K'vaughn rush for 6 yards to the COVING3 (Lewis, Octavius):Scott, Andrew). 3-3-6 Coving 03 Tyson, K'vaughn rush for loss of 3 yards to the COVING6 (Scott, Andrew). 3-6 Coving 03 Russell, Walker pass complete to Coving to the COVING3 (Winfrey, Caleb). 3-6 Coving 03 Rankin, Zeke field goal attempt from 20 GOOD, clock 06:45. 1-10 Coving 20 Coving 20 Gant, Ke'shan rush for 6 yards to the COVING4, Booker, Quentin return 16 yards to the COVING7 (Woody, Cameron). COVINGTON drive start at 06:45. 1-10 Coving 30 Gant, Ke'shan rush for 6 yards to the COVING3 (Warwick, Jack). 3-10 Coving 31 Cant, Ke'shan rush for 1 yard to the COVING3 (Warwick, Jack, Jack, Pay, Landon). 3-10 Coving 40 Page, Cordarius rush for 1 yard to the COVING3 (Warwick, Jack, Pay, Landon). 3-10 Coving 40 Page, Cordarius rush for 5 yards to the COVING4, TST DOWN COVING, NO PLAY. 3-10 Loving 40 Page, Cordarius rush for 5 yards to the ALCOA49, Jack, Page, Cordarius rush for 5 yards to the ALCOA49, Jack, Page, Cordarius rush for 5 yards to the ALCOA49, Jack, Page, Cordarius rush for 5 yards to the ALCOA49, Jack, Page, Cordarius rush for 5 yards to the ALCOA49, Jack, Page, Cordarius rush for 5 yards to the ALCOA49, Jack, Page, Cordarius rush for 5 yards to the ALCOA49, Jack, Page, Cordarius rush for 5 yards to the ALCOA49, Jack, Page, Cordarius rush for 5 yards to the ALCOA49, Jack, Page, Cordarius rush for 5 yards to the COVING4, TST DOWN COVING, NO PLAY. ALCOA drive start at 04:44. 1-10 Alcoa 48 Russell, Walker pass complete to Canfield, C. for 45 yards to the COVING7, TST DOWN ALCOA (Booker, Quentin). 1-G Coving 07 Russell, Walker rush for 4 yards to the COVING3 (Booker, Quentin). 2-G Coving 07 Russell, Walker rush for 4 yards to the COVING3 (Booker, Quentin). 3-G Coving 09 Russell, Walker rush for 4 yards to the COVING9 (Boyd, Tyler). 2-C Coving 09 Rush, Zebe, Keshan rush for 6 yards to the COVING9 (Boyd, Tyler). 3-G			ко
1-6 Coving 06 Russell, Walker rush for 3 yards to the COVING3 (Lewis, Octavius; Scott, Andrew). 2-6 Coving 07 Russell, Walker pass complete to Johnson, D. for 3 yards to the COVING3 (Winfrey, Caleb). 4-6 Coving 08 Russell, Walker pass complete to Johnson, D. for 3 yards to the COVING3 (Winfrey, Caleb). Alcoa 10. Covington 7 ### Family Robert 10 Coving 10 Russell, Walker pass complete to Johnson, D. for 3 yards to the COVING3 (Winfrey, Caleb). ### Rankin, Zeke kickoff 56 yards to the COVING4, Booker, Quentin return 16 yards to the COVING20 (Warwick, Jack). 2-4 Coving 20 Gant, Ke'shan rush for 6 yards to the COVING26 (Warwick, Jack). 2-4 Coving 20 Gant, Ke'shan rush for 5 yards to the COVING31, 1ST DOWN COVING (Cox, Isaiah). 3-6 Coving 31 Gant, Ke'shan rush for 1 yard to the COVING32 (Warwick, Jack; Ray, Landon). 3-7 Coving 40 Page, Cordarius rush for 5 yards to the ALCOA49, out-of-bounds (Cox, Isaiah; Warwick, Jack). 3-8 ALCOA drive start at 04:44. 1-10 Coving 40 Page, Cordarius rush for 5 yards to the ALCOA49, out-of-bounds (Cox, Isaiah; Warwick, Jack). 4-10 Lowing 40 Page, Cordarius rush for 5 yards to the ALCOA49, out-of-bounds (Cox, Isaiah; Warwick, Jack). 3-10 Coving 40 Page, Cordarius rush for 5 yards to the ALCOA49, out-of-bounds (Cox, Isaiah; Warwick, Jack). 4-10 Coving 40 Page, Cordarius rush for 5 yards to the ALCOA49, out-of-bounds (Cox, Isaiah; Warwick, Jack). 4-10 Coving 40 Page, Cordarius rush for 5 yards to the COVING3 (Booker, Quentin). 3-10 Coving 40 Russell, Walker pass complete to Canfield, C. for 45 yards to the COVING7, 1ST DOWN ALCOA (Plays, 37 yards, 2-07) 4-10 Coving 40 Page, Co			R9
3-G Coving 06 Russell, Walker pass complete to Johnson, D. for 3 yards to the COVING3 (Winfrey, Caleb). Alcoa 10, Covington 7 Alcoa 10, Covington 7 Rankin, Zeke kickoff 56 yards to the COVING4, Booker, Quentin return 16 yards to the COVING20 (Warwick, Jack). COVINGTON drive start at 06-45 1-10 Coving 20 Gant, Ke'shan rush for 6 yards to the COVING31, 1ST DOWN COVING (Cox, Isaiah). R4 1-10 Coving 31 Gant, Ke'shan rush for 5 yards to the COVING32 (Warwick, Jack), 2c, 2d, 2d, 2d, 2d, 2d, 2d, 2d, 2d, 2d, 2d	1-G Coving 06 Ru	ssell, Walker rush for 3 yards to the COVING3 (Lewis, Octavius; Scott, Andrew).	
According to Rankin, Zeke field goal attempt from 20 GOOD, clock 06: 45.			
Alcoa 10. Covington 7 Is plays 7, 25 yards, 5 47 Rankin, Zeke kickoff 56 yards to the COVING4, Booker, Quentin return 16 yards to the COVINGTON drive start at 06:45 1-10 Coving 20 Gent, Ke'shan rush for 6 yards to the COVING36 (Warwick, Jack), Gent, Ke'shan rush for 5 yards to the COVING31, 1ST DOWN COVING (Cox, Isalah), R4 1-10 Coving 31 Gent, Ke'shan rush for 1 yard to the COVING31, 1ST DOWN COVING (Cox, Isalah), R4 1-10 Coving 32 Lomax, Sterling pass incomplete to Winfrey, Tyrese (Johnson, D.), PENALTY ALCOA pass interference (Johnson, D.) 14 yards to the COVING32 (Warwick, Jack, Ray, Landon), Jack), Jack), Jack, J			
Rankin, Zeke kickoff 56 yards to the COVING4, Booker, Quentin return 16 yards to the COVING20 (Woody, Cameron). COVINGTON drives start at 06:45. 1-10 Coving 26 Gant, Ke'shan rush for 6 yards to the COVING26 (Warwick, Jack). 1-10 Coving 31 Gant, Ke'shan rush for 5 yards to the COVING32 (Warwick, Jack). 2-9 Coving 31 Coving 46 Doving 47 Dovin	4-G Coving 03 Ra		
Rankin, Zeke kickoff 56 yards to the COVING4, Booker, Quentin return 16 yards to the COVINGTON drive start at 06 x 45. 1-10 Coving 20 Gant, Ke'shan rush for 6 yards to the COVING31 (Minkey, Jack), Bay, Landon). 2-9 Coving 31 Gant, Ke'shan rush for 5 yards to the COVING31, 1ST DOWN COVING (Cox, Isaiah), Bay, Landon). 2-9 Coving 32 Lomax, Sterling pass incomplete to Winfrey, Tyrese (Johnson, D.), PENALTY ALCOA pass interference (Johnson, D.) 14 yards to the COVING46, 1ST DOWN COVING, NO PLAY page, Cordarius rush for 5 yards to the ALCOA49, out-of-bounds (Cox, Isaiah). 2-5 Alcoa 49 Lomax, Sterling pass incomplete to Winfrey, Tyrese (Johnson, D.), PENALTY ALCOA pass interference (Johnson, D.) 14 yards to the ALCOA49, out-of-bounds (Cox, Isaiah: Warwick, Jack). 2-5 Alcoa 49 Lomax, Sterling pass intercepted by Warwick, Jack at the ALCOA34, Warwick, Jack return 14 yards to the ALCOA48 (Gant, Ke'shan), OB hurry by Maples, Davis. 3-ALCOA drive start at 04:44. 1-10 Alcoa 48 Russell, Walker pass complete to Canfield, C. for 45 yards to the COVING7, 1ST DOWN ALCOA (Booker, Quentin). 3-G Coving 03 Russell, Walker rush for 2 yards to the COVING3 (Booker, Quentin). 3-G Coving 01 Timeout Alcoa, clock 03:03. 3-G Coving 01 Timeout Alcoa, clock 03:03. 3-G Coving 01 Russell, Walker rush for 1 yard to the COVING6, TOUCHDOWN, clock 02:59. Alcoa 17, Covington 7 Alcoa 46 Rankin, Zeke kickiff 58 yards to the COVING9 (Boyd, Tyler). 4 Plays, 52 yards; 7:45 Rankin, Zeke kickiff 58 yards to the COVING9 (Boyd, Tyler). 4 Plays, 52 yards; 7:45 Rankin, Zeke kickiff 58 yards to the COVING9 (Boyd, Tyler). 5 Plays, 52 yards; 7:45 8 Rankin, Zeke kickiff 58 yards to the COVING9 (Boyd, Tyler). 5 Plays, 52 yards; 7:45 6 Rankin, Zeke kickiff 58 yards to the COVING9 (Boyd, Tyler). 5 Plays, 52 yards; 7:45 6 Rankin, Zeke kickiff 58 yards to the COVING9 (Boyd, Tyler). 6 Rankin, Zeke kickiff 58 yards to the COVING9 (Boyd, Tyler). 7 Plays, 52 yards; 7:45 8 Rankin, Zeke kickiff 58 yards to the COVING9 (Boyd, Tyler). 8 Rankin, Zeke k			
COVINGTON drive start at 06.45. 1-10 Coving 20 Gant, Ke'shan rush for 6 yards to the COVING26 (Warwick, Jack). 2-4 Coving 22 Gant, Ke'shan rush for 5 yards to the COVING31, 1ST DOWN COVING (Cox, Isaiah). R4 1-10 Coving 31 Cant, Ke'shan rush for 1 yard to the COVING32 (Warwick, Jack, Ray, Landon). 1-10 Coving 46 Page, Cordarius rush for 5 yards to the COVING32 (Warwick, Jack, Ray, Landon). 2-5 Alcoa 49 Coman, Sterling pass incomplete to Winfrey, Tyrese (Johnson, D.), PENALTY ALCOA pass interference (Johnson, D.) 14 yards to the COVING46, 1ST DOWN COVING, NO PLAY. 2-5 Alcoa 49 Coman, Sterling pass intercepted by Warwick, Jack at the ALCOA34, Warwick, Jack return 14 yards to the ALCOA48 (Gant, Ke'shan), OB hurry by Maples, Davis. 5 Plays, 31 yards, 2:01 1-0 Coving 07 Russell, Walker pass complete to Canfield, C. for 45 yards to the COVING7, 1ST DOWN ALCOA P10 (Booker, Quentin). 1-6 Coving 07 Russell, Walker rush for 4 yards to the COVING3 (Booker, Quentin). 2-6 Coving 07 Russell, Walker rush for 2 yards to the COVING3 (Booker, Quentin). 3-6 Coving 01 Timeout Alcoa, clock 03:03. 3-6 Coving 01 Timeout Alcoa, clock 03:03. 3-6 Coving 01 Timeout Alcoa, clock 03:03. 3-6 Coving 01 Russell, Walker rush for 1 yard to the COVING9, TOUCHDOWN, clock 02:59. 1-6 Coving 03 Rankin, Zeke kickoff 58 yards to the COVING9, TOUCHDOWN, clock 02:59. 2-7 Coving 09 Rankin, Zeke kickoff 58 yards to the COVING9 (Boyd, Tyler). 3-8 Rankin, Zeke kickoff 58 yards to the COVING9 (Boyd, Tyler). 3-9 Coving 13 Coving 13 Coving 13 Coving 14 Coving 15	Ra		
1-10 Coving 26 Gant, Ke'shan rush for 6 yards to the COVING31, 1ST DOWN COVING (Cox, Isaiah). 2-4 Coving 31 Gant, Ke'shan rush for 5 yards to the COVING31, 1ST DOWN COVING (Cox, Isaiah). 2-9 Coving 32 Lomax, Sterling pass incomplete to Winfrey, Tyrese (Johnson, D.), PENALTY ALCOA pass interference (Johnson, D.) 14 yards to the COVING46, 1ST DOWN COVING, NO PLAY. 1-10 Coving 46 Page, Cordarius rush for 5 yards to the ALCOA49, out-of-bounds (Cox, Isaiah: Warwick, Jack). 2-5 Alcoa 49 Lomax, Sterling pass intercepted by Warwick, Jack at the ALCOA34, Warwick, Jack burns, Jack). ALCOA drive start at 04:44. 1-10 Alcoa 48 Russell, Walker pass complete to Canfield, C. for 45 yards to the COVING7, 1ST DOWN ALCOA (Booker, Quentlin). 1-G Coving 03 Russell, Walker rush for 4 yards to the COVING3 (Booker, Quentlin). 2-G Coving 03 Russell, Walker rush for 1 yard to the COVING1 (Booker, Quentlin). 3-G Coving 01 Russell, Walker rush for 1 yard to the COVING0, TOUCHDOWN, clock 02:59. 1-G Coving 03 Rankin, Zeke kick attempt good. Alcoa 17, Covington 7 4 plays, 32 yards, 7:45 Rankin, Zeke kickoff 58 yards to the COVING3, Booker, Quentin return 10 yards to the COVING12 (Mitchell, S.), PENALTY COVING illegal block 6 yards to the COVING6, 1st and 10, COVING13 (More). COVING10 All on COVING6. COVING10 All on COVING6. COVING10 All on COVING6. COVING10 All on COVING6 (Booker, Quentin return 10 yards to the COVING6, 1st and 10, COVING13 (Mitchell, S.), PENALTY COVING illegal block 6 yards to the COVING6, 1st and 10, COVING13 (Mitchell, S.), PENALTY COVING illegal block 6 yards to the COVING6, 1st and 10, COVING13 (Mitchell, S.) PENALTY COVING (Booker, Quentin return 10 yards to the COVING18 (More). 3-10 Coving 06 Page, Cordarius rush for 9 yards to the COVING9, Booker, Quentin return 10 yards to the COVING19 (More). 3-10 Coving 15 Lomax, Sterling pass incomplete to Winfrey, Tyrese (Boyd, Tyler). 3-10 Coving 28 Lomax, Sterling pass incomplete to Winfrey, Tyrese (Boyd, Tyler). 3-10 Coving 28 Lomax, Sterling pass incomp			
2-4 Coving 26 Gant, Ke'shan rush for 5 yards to the COVING3 (20x, Isaiah). R4 1-10 Coving 31 Gant, Ke'shan rush for 1 yard to the COVING32 (Warwick, Jack, Ray, Landon). 2-9 Coving 32 Lomax, Sterling pass incomplete to Winfrey, Tyrese (Johnson, D.), PENALTY ALCOA pass X5 interference (Johnson, D.) 14 yards to the COVING46, TST DOWN COVING, NO PLAY. Page, Cordarius rush for 5 yards to the ALCOA49, out-of-bounds (Cox, Isaiah, Warwick, Jack). 2-5 Alcoa 49 Lomax, Sterling pass intercepted by Warwick, Jack at the ALCOA34, Warwick, Jack pards to the ALCOA48 (Gant, Ke'shan). OB hurry by Maples, Davis. **Splays.**31 yards.**2.07** **ALCOA drive start at 04:44. 1-10 Alcoa 48 Russell, Walker pass complete to Canfield, C. for 45 yards to the COVING7, 1ST DOWN ALCOA (Booker, Quentin). 1-G Coving 03 Russell, Walker rush for 4 yards to the COVING1 (Booker, Quentin). 3-G Coving 01 Timeout Alcoa, clock 03:03. 3-G Coving 01 Timeout Alcoa, clock 03:03. 3-G Coving 03 Rankin, Zeke kickoff 58 yards to the COVING0, TOUCHDOWN, clock 02:59. 1-G Coving 03 Rankin, Zeke kickoff 58 yards to the COVING0, TOUCHDOWN, clock 02:59. **Alcoa 17, Covington 7** **Aplys.**5.22 yards.**5.7:45** **Rankin, Zeke kickoff 58 yards to the COVING9 (Boyd, Tyler). 2-7 Coving 09 Rape, Cordarius rush for 3 yards to the COVING1 (Booker, Quentin return 10 yards to the COVING10 (Mitchell, S.), PENALTY COVING illegal block 6 yards to the COVING6, 1st and 10, COVING 40 and 10 and 1			
1-10 Coving 31 Gant, Ke'shan rush for 1 yard to the COVING32 (Warwick, Jack: Ray, Landon). 2-9 Coving 32 Lomax, Sterling pass incomplete to Winfrey, Tyrese (Johnson, D.), PENALTY ALCOA pass interference (Johnson, D.) 14 yards to the COVING46, 1ST DOWN COVING, NO PLAY. 1-10 Coving 46 Page, Cordarius rush for 5 yards to the ALCOA49, out-of-bounds (Cox, Isalah, Warwick, Jack). 2-5 Alcoa 49 Lomax, Sterling pass intercepted by Warwick, Jack at the ALCOA34, Warwick, Jack return 14 yards to the ALCOA48 (Gant, Ke'shan), OB hurry by Maples, Davis. **Splays.** 31 yards.** 2.01 **ALCOA drive start at 04:44. 1-10 Alcoa 48 Russell, Walker pass complete to Canfield, C. for 45 yards to the COVING7, 1ST DOWN ALCOA (Booker, Quentin). 1-G Coving 07 Russell, Walker rush for 4 yards to the COVING3 (Booker, Quentin). 2-G Coving 03 Russell, Walker rush for 1 yard to the COVING1 (Booker, Quentin). 3-G Coving 01 Russell, Walker rush for 1 yard to the COVING0, TOUCHDOWN, clock 02:59. 1-G Coving 03 Rankin, Zeke kick afternating good. **Alplays.** 52 yards.** 1.45** **Rankin, Zeke kick off 58 yards to the COVING2, Booker, Quentin return 10 yards to the COVING12 (Mitchell, S.), PENALTY COVING illegal block 6 yards to the COVING6, 1st and 10, COVING ball on COVING6. **COVINGTON drive start at 02:59.** 1-10 Coving 06 Page, Cordarius rush for 3 yards to the COVING9 (Boyd, Tyler). 2-7 Coving 09 Gant, Ke'shan rush for 7 yards to the COVING13. 2-13 Coving 13 Lomax, Sterling pass incomplete to Winfrey, Tyrese (Boyd, Tyler). 3-10 Coving 28 Lomax, Sterling pass incomplete to Winfrey, Tyrese (Boyd, Tyler). 1-10 Coving 28 Lomax, Sterling pass incomplete to Winfrey, Tyrese (Boyd, Tyler). 2-10 Coving 28 Lomax, Sterling pass incomplete to Winfrey, Tyrese (Boyd, Tyler). 1-10 Coving 28 Lomax, Sterling pass incomplete to Winfrey, Tyrese (Boyd, Tyler). 2-10 Coving 28 Lomax, Sterling pass incomplete to Winfrey, Tyrese (Boyd, Tyler). 1-10 Coving 28 Lomax, Sterling pass incomplete to Winfrey, Tyrese (Boyd, Tyler). 1-10 Coving 28 Lomax, Ste			RΛ
2-9 Coving 32 Lomax, Sterling pass incomplete to Winfrey, Tyrese (Johnson, D.), PENALTY ALCOA pass interference (Johnson, D.) 14 yards to the COVING46, 1ST DOWN COVING, NO PLAY, Page, Cordarius rush for 5 yards to the ALCOA49, out-of-bounds (Cox, Isalah; Warwick, Jack). 2-5 Alcoa 49 Lomax, Sterling pass intercepted by Warwick, Jack at the ALCOA34, Warwick, Jack return 14 yards to the ALCOA48 (Gant, Ke'shan), QB hurry by Maples, Davis. 5 plays, 31 yards, 2:01 ALCOA drive start at 04:44. 1-10 Alcoa 48 Russell, Walker pass complete to Canfield, C. for 45 yards to the COVING7, 1ST DOWN ALCOA (Booker, Quentin). 1-G Coving 07 Russell, Walker rush for 4 yards to the COVING3 (Booker, Quentin). 3-G Coving 01 Timeout Alcoa, clock 03:03. 3-G Coving 01 Russell, Walker rush for 1 yards to the COVING0, TOUCHDOWN, clock 02:59. 1-G Coving 03 Rankin, Zeke kick attempt good. Alcoa 17, Covington 7 Apays, 52 yards, 1:45 Rankin, Zeke kickoff 58 yards to the COVING2, Booker, Quentin return 10 yards to the COVING10 (Mitchell, S.), PENALTY COVING illegal block 6 yards to the COVING6, 1st and 10, COVING ball on COVING6. COVINGTON drive start at 02:59. 1-10 Coving 06 Page, Cordarius rush for 3 yards to the COVING9 (Boyd, Tyler). 2-7 Coving 09 Page, Cordarius rush for 3 yards to the COVING16, 1ST DOWN COVING (Warwick, Jack). 3-10 Coving 16 Candarius rush for 9 yards to the COVING18, 1ST DOWN COVING (Rodriquez, K.). 3-10 Coving 28 Lomax, Sterling pass incomplete to Winfrey, Tyrese. 1-10 Coving 28 Lomax, Sterling pass incomplete to Winfrey, Tyrese. 1-10 Coving 28 Lomax, Sterling pass incomplete to Winfrey, Tyrese. 1-10 Coving 28 Lomax, Sterling pass incomplete to Winfrey, Tyrese. 1-10 Coving 28 Lomax, Sterling pass incomplete to Winfrey, Tyrese. 1-10 Coving 28 Lomax, Sterling pass incomplete to Winfrey, Tyrese. 1-10 Coving 28 Lomax, Sterling pass incomplete to Winfrey, Tyrese. 1-10 Coving 28 Lomax, Sterling pass incomplete to Winfrey, Tyrese. 1-10 Coving 28 Lomax Sterling pass incomplete to Winfrey, Tyrese. 1-10 Co			114
interference (Johnson, D.) 14 yards to the COVING46, 1ST DOWN COVING, NO PLAY. Page, Cordarius rush for 5 yards to the ALCOA49, out-of-bounds (Cox, Isaiah; Warwick, Jack). 2-5 Alcoa 49 Lomax, Sterling pass intercepted by Warwick, Jack at the ALCOA34, Warwick, Jack return 14 yards to the ALCOA48 (Gant, Ke'shan), CB hurry by Maples, Davis. 5 plays, 31 yards, 2:01 ALCOA drive start at 04:44. 1-10 Alcoa 48 Russell, Walker pass complete to Canfield, C. for 45 yards to the COVING7, 1ST DOWN ALCOA (Booker, Quentin). 1-G Coving 07 Russell, Walker rush for 4 yards to the COVING3 (Booker, Quentin). 3-G Coving 03 Russell, Walker rush for 2 yards to the COVING1 (Booker, Quentin). 1-G Coving 01 Russell, Walker rush for 1 yard to the COVING0, TOUCHDOWN, clock 02:59. 1-G Coving 03 Rankin, Zeke kick attempt good. Alcoa 17, Covington 7 4 plays, 52 yards, 1:45 Rankin, Zeke kickoff 58 yards to the COVING1 (Booker, Quentin return 10 yards to the COVING12 (Mitchell, S.), PENALTY COVING illegal block 6 yards to the COVING6, 1st and 10, COVING100 drive start at 02:59. 1-10 Coving 09 Page, Cordarius rush for 3 yards to the COVING9 (Boyd, Tyler). COVINGTON drive start at 02:59. 1-10 Coving 09 Page, Cordarius rush for 3 yards to the COVING9 (Boyd, Tyler). Coving 09 Page, Cordarius rush for 3 yards to the COVING9 (Boyd, Tyler). Coving 09 Page, Cordarius rush for 3 yards to the COVING9 (Boyd, Tyler). Coving 28 Cant, Ke'shan rush for 7 yards to the COVING9, TOWN COVING (Warwick, Jack). R6 2-10 Coving 28 Coving			X5
Jack). 2-5 Alcoa 49			
2-5 Alcoa 49 Lomax, Sterling pass intercepted by Warwick, Jack at the ALCOA34, Warwick, Jack return 14 yards to the ALCOA48 (Gant, Ke'shan), QB hurry by Maples, Davis. 5 plays, 31 yards, 2:01 ALCOA drive start at 04:44. 1-10 Alcoa 48 Russell, Walker pass complete to Canfield, C. for 45 yards to the COVING7, 1ST DOWN ALCOA (Booker, Quentin). 1-G Coving 07 Russell, Walker rush for 4 yards to the COVING3 (Booker, Quentin). 3-G Coving 01 Timeout Alcoa, clock 03:03. 3-G Coving 01 Timeout Alcoa, clock 03:03. 3-G Coving 01 Russell, Walker rush for 1 yard to the COVING0, TOUCHDOWN, clock 02:59. 1-G Coving 03 Rankin, Zeke kickoff 58 yards to the COVING2, Booker, Quentin return 10 yards to the COVING12 (Mitchell, S.), PENALTY COVING illegal block 6 yards to the COVING6, 1st and 10, COVING ball on COVING6. COVINGTON drive start at 02:59. 1-10 Coving 06 Page, Cordarius rush for 3 yards to the COVING16, 1ST DOWN COVING (Warwick, Jack). R6 2-13 Coving 13 Gant, Ke'shan rush for 7 yards to the COVING16, 1ST DOWN COVING (Warwick, Jack). R6 2-13 Coving 12 Page, Cordarius rush for 6 yards to the COVING28, 1ST DOWN COVING (Rodriquez, K.). Lomax, Sterling pass incomplete to Winfrey, Tyrese (Boyd, Tyler). 2-10 Coving 28 Lomax, Sterling pass incomplete to Winfrey, Tyrese (Boyd, Tyler). 8-10 Coving 28 Lomax, Sterling pass incomplete to Winfrey, Tyrese 4-10 Coving 28 Lomax, Sterling pass incomplete to Winfrey, Tyrese 4-10 Coving 28 Lomax, Sterling pass incomplete to Winfrey, Tyrese 4-10 Coving 28 Lomax, Sterling pass incomplete to Winfrey, Tyrese 4-10 Coving 28 Lomax, Sterling pass incomplete to Winfrey, Tyrese 4-10 Coving 28 Lomax, Sterling pass incomplete to Winfrey, Tyrese 4-10 Coving 28 Lomax, Sterling pass incomplete to Winfrey, Tyrese 4-10 Coving 28 Lomax, Sterling pass incomplete to Winfrey, Tyrese 4-10 Coving 28 Lomax, Sterling pass incomplete to Winfrey, Tyrese 4-10 Coving 28 Lomax, Sterling pass incomplete to Winfrey, Tyrese 4-10 Coving 28 Lomax, Sterling pass incomplete to Winfrey, Tyrese 4-10 Coving		Cordarius rush for 5 yards to the ALCOA49, out-of-bounds (Cox, Isaiah; Warwick,	
ALCOA drive start at 04:44. 1-10 Alcoa 48	,	Charling many intersented by Memuiak, look at the ALCOARA Memuiak, look actum 14	
ALCOA drive start at 04:44. 1-10 Alcoa 48 Russell, Walker pass complete to Canfield, C. for 45 yards to the COVING7, 1ST DOWN ALCOA (Booker, Quentin). 1-G Coving 07 Russell, Walker rush for 4 yards to the COVING3 (Booker, Quentin). 3-G Coving 01 3-G Coving 01 1-G Coving 03 Russell, Walker rush for 1 yard to the COVING0, TOUCHDOWN, clock 02:59. Rankin, Zeke kick attempt good. Alcoa 17, Covington 7 4 plays, 52 yards, 7:45 Rankin, Zeke kickoff 58 yards to the COVING2, Booker, Quentin return 10 yards to the COVING1 (Bilegal block 6 yards to the COVING6, 1st and 10, COVING ball on COVING6 2-7 Coving 09 1-10 Coving 09 1-10 Coving 16 2-7 Coving 101 2-13 Coving 15 Coving 12 Lomax, Sterling rush for 9 yards to the COVING18, 1ST DOWN COVING (Warwick, Jack). 86 3-4 Coving 22 1-10 Coving 28 3-10 Coving 28 3-10 Coving 28 3-10 Coving 28 3-10 Coving 28 4-10 Coving 4-10 Covin			
ALCOA drive start at 04:44. 1-10 Alcoa 48 Russell, Walker pass complete to Canfield, C. for 45 yards to the COVING7, 1ST DOWN ALCOA (Booker, Quentin). 1-G Coving 07 2-G Coving 03 3-G Coving 01 1-G Coving 03 Russell, Walker rush for 2 yards to the COVING3 (Booker, Quentin). Russell, Walker rush for 2 yards to the COVING0, TOUCHDOWN, clock 02:59. Russell, Walker rush for 1 yard to the COVING0, TOUCHDOWN, clock 02:59. Rankin, Zeke kick attempt good. Alcoa 17, Covington 7 4 plays, 52 yards, 7:45 Rankin, Zeke kickoff 58 yards to the COVING2, Booker, Quentin return 10 yards to the COVING12 (Mitchell, S.), PENALTY COVING illegal block 6 yards to the COVING6, 1st and 10, COVING ball on COVING ball on COVING6 (Boyd, Tyler). 2-7 Coving 09 1-10 Coving 06 2-7 Coving 09 3-4 Coving 13 2-13 Coving 13 2-14 Coving 28 3-10 Coving 28 4-10 Coving 28 ALCOA drive start at 00:51. 1-10 Alcoa 46 Rodriquez, K. rush for no gain to the ALCOA46 (Mason, John). Rodriquez, K. rush for 1 yard to the ALCOA47 (Winfrey, Caleb; Booker, Quentin). Rodriquez, K. rush for 1 yard to the ALCOA47 (Winfrey, Caleb; Booker, Quentin). Rodriquez, K. rush for 1 yard to the ALCOA47 (Winfrey, Caleb; Booker, Quentin). Rodriquez, K. rush for 1 yard to the ALCOA47 (Winfrey, Caleb; Booker, Quentin). Rodriquez, K. rush for 1 yard to the ALCOA47 (Winfrey, Caleb; Booker, Quentin). Rodriquez, K. rush for 1 yard to the ALCOA47 (Winfrey, Caleb; Booker, Quentin). Rodriquez, K. rush for 1 yard to the ALCOA47 (Winfrey, Caleb; Booker, Quentin). Rodriquez, K. rush for 1 yard to the ALCOA47 (Winfrey, Caleb; Booker, Quentin). Rodriguez, K. rush for 1 yard to the ALCOA47 (Winfrey, Caleb; Booker, Quentin). Rodriguez, K. rush for 1 yard to the ALCOA47 (Winfrey, Caleb; Booker, Quentin).	yarus ti		
(Booker, Quentin). 1-G Coving 03 3-G Coving 01 1-G Coving 03 Russell, Walker rush for 2 yards to the COVING1 (Booker, Quentin). Timeout Alcoa, clock 03:03. Russell, Walker rush for 1 yard to the COVING0, TOUCHDOWN, clock 02:59. 1-G Coving 03 Rankin, Zeke kick attempt good. Alcoa 17, Covington 7 4 plays, 52 yards, 7:45 Rankin, Zeke kickoff 58 yards to the COVING2, Booker, Quentin return 10 yards to the COVING12 (Mitchell, S.), PENALTY COVING illegal block 6 yards to the COVING6, 1st and 10, COVING ball on COVING6 COVINGTON drive start at 02:59. 1-10 Coving 06 2-7 Coving 09 1-10 Coving 16 2-13 Coving 13 1-10 Coving 13 2-13 Coving 13 1-10 Coving 22 1-10 Coving 28 3-10 Coving 28 ALCOA drive start at 00:51. 1-10 Alcoa 46 2-10 Alcoa 46 Rodriquez, K. rush for no gain to the ALCOA46 (Mason, John). Alcoa 10-Xiva yards, 1-yard, 0:51 2-plays, 1 yard, 0:51	ALCOA drive start at 04:44		
1-G Coving 07 Russell, Walker rush for 4 yards to the COVING3 (Booker, Quentin). 2-G Coving 01 Timeout Alcoa, clock 03:03. 3-G Coving 01 Russell, Walker rush for 2 yards to the COVING1 (Booker, Quentin). 3-G Coving 01 Russell, Walker rush for 1 yard to the COVING0, TOUCHDOWN, clock 02:59. 1-G Coving 03 Russell, Walker rush for 1 yard to the COVING0, TOUCHDOWN, clock 02:59. 1-G Coving 03 Rankin, Zeke kick attempt good. 1-C COVING12 (Mitchell, S.), PENALTY COVING2, Booker, Quentin return 10 yards to the COVING12 (Mitchell, S.), PENALTY COVING illegal block 6 yards to the COVING6, 1st and 10, COVING ball on COVING6. 1-10 Coving 06 Page, Cordarius rush for 3 yards to the COVING9 (Boyd, Tyler). 2-7 Coving 09 Gant, Ke'shan rush for 1 yards to the COVING16, 1ST DOWN COVING (Warwick, Jack). R6 1-10 Coving 16 Gant, Ke'shan rush for loss of 3 yards to the COVING13. 2-13 Coving 13 Lomax, Sterling rush for 9 yards to the COVING22, out-of-bounds (Johnson, D.), OB hurry by Maples, Davis. 3-4 Coving 22 Page, Cordarius rush for 6 yards to the COVING28, 1ST DOWN COVING (Rodriquez, K.). R7 1-10 Coving 28 Lomax, Sterling pass incomplete to Winfrey, Tyrese (Boyd, Tyler). 2-10 Coving 28 Lomax, Sterling pass incomplete to Winfrey, Tyrese (Boyd, Tyler). 2-10 Coving 28 Lomax, Sterling pass incomplete to Winfrey, Tyrese. 4-10 Coving 28 Lomax, Sterling pass incomplete to Winfrey, Tyrese. 4-10 Coving 28 Lomax, Sterling pass incomplete to Winfrey, Tyrese. 4-10 Coving 28 Lomax, Sterling pass incomplete to Winfrey, Tyrese. 4-10 Coving 28 Lomax, Sterling pass incomplete to Winfrey, Tyrese. 4-10 Coving 28 Lomax, Sterling pass incomplete to Winfrey, Tyrese. 4-10 Coving 28 Lomax, Sterling pass incomplete to Winfrey, Tyrese. 4-10 Coving 28 Lomax, Sterling pass incomplete to Winfrey, Tyrese. 4-10 Coving 28 Lomax, Sterling pass incomplete to Winfrey, Tyrese. 4-10 Coving 28 Lomax, Sterling pass incomplete to Winfrey, Tyrese. 4-10 Coving 28 Lomax, Sterling pass incomplete to Winfrey, Tyrese. 4-10 Coving 28 Lomax, Sterling pa			P10
2-G Coving 03 3-G Coving 01 Timeout Alcoa, clock 03:03. 3-G Coving 07 1-G Coving 08 1-G Coving 09 1-G Coving 13 1-G Coving 13 1-G Coving 13 1-G Coving 28 1-	,		
3-G Coving 01 Timeout Alcoa, clock 03:03. 3-G Coving 01 Russell, Walker rush for 1 yard to the COVINGO, TOUCHDOWN, clock 02:59. 1-G Coving 03 Rankin, Zeke kick attempt good. Alcoa 17, Covington 7 4 plays, 52 yards, 1:45 Rankin, Zeke kickoff 58 yards to the COVINGS Booker, Quentin return 10 yards to the COVING12 (Mitchell, S.), PENALTY COVING illegal block 6 yards to the COVING6, 1st and 10, COVING ball on COVING6. COVINGTON drive start at 02:59. 1-10 Coving 06 Page, Cordarius rush for 3 yards to the COVING9 (Boyd, Tyler). 2-7 Coving 09 Gant, Ke'shan rush for 1 sos of 3 yards to the COVING13. 2-13 Coving 16 Gant, Ke'shan rush for loss of 3 yards to the COVING13. 2-13 Coving 16 Lomax, Sterling rush for 9 yards to the COVING22, out-of-bounds (Johnson, D.), QB hurry by Maples, Davis. 3-4 Coving 22 Page, Cordarius rush for 6 yards to the COVING28, 1ST DOWN COVING (Rodriquez, K.). R7 1-10 Coving 28 Lomax, Sterling pass incomplete to Winfrey, Tyrese (Boyd, Tyler). 2-10 Coving 28 Lomax, Sterling pass incomplete to Gant, Ke'shan (Warwick, Jack). Timeout Covington, clock 01:04. 3-10 Coving 28 Lomax, Sterling pass incomplete to Winfrey, Tyrese. 4-10 Coving 28 Lomax, Sterling pass incomplete to Winfrey, Tyrese. 4-10 Coving 28 Lomax, Sterling pass incomplete to Winfrey, Tyrese. 4-10 Coving 28 Lomax, Sterling pass incomplete to Winfrey, Tyrese. 4-10 Alcoa 46 Rodriquez, K. rush for no gain to the ALCOA46 (Mason, John). 8 plays, 22 yards, 2:08 ALCOA drive start at 00:51. 1-10 Alcoa 46 Rodriquez, K. rush for no gain to the ALCOA46 (Mason, John). End of half, clock 00:00.	9		
3-G Coving 01 Russell, Walker rush for 1 yard to the COVINGO, TOUCHDOWN, clock 02:59. 1-G Coving 03 Rankin, Zeke kick attempt good. Alcoa 17, Covington 7 4 plays, 52 yards, 1:45 Rankin, Zeke kickoff 58 yards to the COVING2, Booker, Quentin return 10 yards to the COVING12 (Mitchell, S.), PENALTY COVING illegal block 6 yards to the COVING6, 1st and 10, COVING ball on COVING6. COVI NGTON drive start at 02:59. 1-10 Coving 06 Page, Cordarius rush for 3 yards to the COVING9 (Boyd, Tyler). Gant, Ke'shan rush for 7 yards to the COVING16, 1ST DOWN COVING (Warwick, Jack). R6 1-10 Coving 16 Gant, Ke'shan rush for loss of 3 yards to the COVING13. 2-13 Coving 13 Lomax, Sterling rush for 9 yards to the COVING22, out-of-bounds (Johnson, D.), QB hurry by Maples, Davis. 3-4 Coving 22 Page, Cordarius rush for 6 yards to the COVING28, 1ST DOWN COVING (Rodriquez, K.). R7 1-10 Coving 28 Lomax, Sterling pass incomplete to Winfrey, Tyrese (Boyd, Tyler). 2-10 Coving 28 Lomax, Sterling pass incomplete to Gant, Ke'shan (Warwick, Jack). Timeout Covington, clock 01:04. 3-10 Coving 28 Lomax, Sterling pass incomplete to Winfrey, Tyrese. 4-10 Coving 28 Lomax, Sterling pass incomplete to Winfrey, Tyrese. 4-10 Coving 28 Lomax, Sterling pass incomplete to Winfrey, Tyrese. 4-10 Coving 28 Rodriquez, K. rush for no gain to the ALCOA46 (Mason, John). 8 plays, 22 yards, 2:08 ALCOA drive start at 00:51. 1-10 Alcoa 46 Rodriquez, K. rush for no gain to the ALCOA47 (Winfrey, Caleb; Booker, Quentin). End of half, clock 00:00.			
1-G Coving 03 Rankin, Zeke kick attempt good. Alcoa 17, Covington 7 A plays, 52 yards, 1:45 Rankin, Zeke kickoff 58 yards to the COVING2, Booker, Quentin return 10 yards to the COVING12 (Mitchell, S.), PENALTY COVING illegal block 6 yards to the COVING6, 1st and 10, COVING ball on COVING6. COVINGTON drive start at 02:59. 1-10 Coving 06 Page, Cordarius rush for 3 yards to the COVING9 (Boyd, Tyler). 2-7 Coving 09 Gant, Ke'shan rush for 7 yards to the COVING16, 1ST DOWN COVING (Warwick, Jack). R6 1-10 Coving 13 Lomax, Sterling rush for 9 yards to the COVING22, out-of-bounds (Johnson, D.), OB hurry by Maples, Davis. 3-4 Coving 22 Page, Cordarius rush for 6 yards to the COVING28, 1ST DOWN COVING (Rodriquez, K.). R7 1-10 Coving 28 Lomax, Sterling pass incomplete to Winfrey, Tyrese (Boyd, Tyler). 2-10 Coving 28 Lomax, Sterling pass incomplete to Gant, Ke'shan (Warwick, Jack). Timeout Covington, clock 01:04. 3-10 Coving 28 Lomax, Sterling pass incomplete to Winfrey, Tyrese. 4-10 Coving 28 Lomax, Sterling pass incomplete to Winfrey, Tyrese. 4-10 Coving 28 Lomax, Sterling pass incomplete to Winfrey, Tyrese. 4-10 Coving 28 Lomax, Sterling pass incomplete to Winfrey, Tyrese. 4-10 Coving 28 Lomax, Sterling pass incomplete to Winfrey, Tyrese. 4-10 Coving 28 Lomax, Sterling pass incomplete to Winfrey, Tyrese. 4-10 Coving 28 Lomax, Sterling pass incomplete to Winfrey, Tyrese. 4-10 Coving 28 Lomax, Sterling pass incomplete to Winfrey, Tyrese. 4-10 Coving 28 Lomax, Sterling pass incomplete to Winfrey, Tyrese. 4-10 Coving 28 Lomax, Sterling pant 26 yards to the ALCOA46, out-of-bounds. 8 plays, 22 yards, 2:08 ALCOA drive start at 00:51. 1-10 Alcoa 46 Rodriquez, K. rush for no gain to the ALCOA46 (Mason, John). 2 plays, 1 yard, 0:51			
A plays, 52 yards, 1:45 Rankin, Zeke kickoff 58 yards to the COVING2, Booker, Quentin return 10 yards to the COVING12 (Mitchell, S.), PENALTY COVING illegal block 6 yards to the COVING6, 1st and 10, COVING ball on COVING6. COVINGTON drive start at 02:59. 1-10 Coving 06 Page, Cordarius rush for 3 yards to the COVING9 (Boyd, Tyler). 2-7 Coving 09 Gant, Ke'shan rush for 7 yards to the COVING16, 1ST DOWN COVING (Warwick, Jack). R6 1-10 Coving 16 Gant, Ke'shan rush for 10ss of 3 yards to the COVING13. 2-13 Coving 13 Lomax, Sterling rush for 9 yards to the COVING22, out-of-bounds (Johnson, D.), QB hurry by Maples, Davis. 3-4 Coving 28 Lomax, Sterling pass incomplete to Winfrey, Tyrese (Boyd, Tyler). 2-10 Coving 28 Lomax, Sterling pass incomplete to Gant, Ke'shan (Warwick, Jack). Timeout Covington, clock 01:04. 3-10 Coving 28 Lomax, Sterling pass incomplete to Winfrey, Tyrese. 4-10 Coving 28 Lomax, Sterling pass incomplete to Winfrey, Tyrese. 4-10 Coving 28 Lomax, Sterling pass incomplete to Winfrey, Tyrese. 4-10 Coving 28 Lomax, Sterling pass incomplete to Winfrey, Tyrese. 4-10 Coving 28 Lomax, Sterling pass incomplete to Winfrey, Tyrese. 4-10 Coving 28 Lomax, Sterling pass incomplete to Winfrey, Tyrese. 4-10 Coving 28 Lomax, Sterling pass incomplete to Winfrey, Tyrese. 4-10 Coving 28 Lomax, Sterling pass incomplete to Winfrey, Tyrese. 4-10 Coving 28 Lomax, Sterling pass incomplete to Winfrey, Tyrese. 4-10 Coving 28 Lomax, Sterling pass incomplete to Winfrey, Tyrese. 4-10 Coving 28 Lomax, Sterling pass incomplete to Winfrey, Tyrese. 4-10 Coving 28 Lomax, Sterling pass incomplete to Winfrey, Tyrese. 4-10 Coving 28 Lomax, Sterling pass incomplete to Winfrey, Tyrese. 4-10 Coving 28 Lomax, Sterling pass incomplete to Winfrey, Tyrese. 4-10 Coving 28 Lomax, Sterling pass incomplete to Winfrey, Tyrese. 4-10 Coving 28 Lomax, Sterling pass incomplete to Winfrey, Tyrese. 4-10 Coving 28 Lomax, Sterling pass incomplete to Winfrey, Tyrese. 4-10 Coving 28 Lomax, Sterling pass incomplete to Winfrey, Tyres	9	nkin, Zeke kick attempt good.	
Rankin, Zeke kickoff 58 yards to the COVING2, Booker, Quentin return 10 yards to the COVING12 (Mitchell, S.), PENALTY COVING illegal block 6 yards to the COVING6, 1st and 10, COVING ball on COVING6. COVINGTON drive start at 02:59. 1-10 Coving 06 2-7 Coving 09 1-10 Coving 16 2-13 Coving 13 Lomax, Sterling rush for 7 yards to the COVING18, 1ST DOWN COVING (Warwick, Jack). R6 1-10 Coving 21 Lomax, Sterling rush for 9 yards to the COVING22, out-of-bounds (Johnson, D.), QB hurry by Maples, Davis. 3-4 Coving 22 1-10 Coving 28 2-10 Coving 28 3-10 Coving 28 4-10 Coving 28 4-			
COVING12 (Mitchell, S.), PENALTY COVING illegal block 6 yards to the COVING6, 1st and 10, COVING ball on COVING6. COVINGTON drive start at 02:59. 1-10 Coving 06 Page, Cordarius rush for 3 yards to the COVING9 (Boyd, Tyler). 2-7 Coving 09 Gant, Ke'shan rush for 7 yards to the COVING16, 1ST DOWN COVING (Warwick, Jack). R6 1-10 Coving 16 Gant, Ke'shan rush for loss of 3 yards to the COVING13. 2-13 Coving 13 Lomax, Sterling rush for 9 yards to the COVING22, out-of-bounds (Johnson, D.), QB hurry by Maples, Davis. 3-4 Coving 22 Page, Cordarius rush for 6 yards to the COVING28, 1ST DOWN COVING (Rodriquez, K.). R7 1-10 Coving 28 Lomax, Sterling pass incomplete to Winfrey, Tyrese (Boyd, Tyler). 2-10 Coving 28 Lomax, Sterling pass incomplete to Gant, Ke'shan (Warwick, Jack). Timeout Covington, clock 01:04. 3-10 Coving 28 Lomax, Sterling pass incomplete to Winfrey, Tyrese. ALCOA drive start at 00:51. 1-10 Alcoa 46 Rodriquez, K. rush for no gain to the ALCOA46 (Mason, John). End of half, clock 00:00. 2 plays, 1 yard, 0:51	Do		
COVINGTON drive start at 02:59. 1-10 Coving 06 2-7 Coving 09 Gant, Ke'shan rush for 3 yards to the COVING16, 1ST DOWN COVING (Warwick, Jack). 1-10 Coving 16 Gant, Ke'shan rush for loss of 3 yards to the COVING13. 2-13 Coving 13 Lomax, Sterling rush for 9 yards to the COVING22, out-of-bounds (Johnson, D.), QB hurry by Maples, Davis. 3-4 Coving 22 Page, Cordarius rush for 6 yards to the COVING28, 1ST DOWN COVING (Rodriquez, K.). 1-10 Coving 28 Lomax, Sterling pass incomplete to Winfrey, Tyrese (Boyd, Tyler). 2-10 Coving 28 Lomax, Sterling pass incomplete to Gant, Ke'shan (Warwick, Jack). 3-10 Coving 28 Lomax, Sterling pass incomplete to Winfrey, Tyrese. 4-10 Coving 28 Lomax, Sterling pass incomplete to Winfrey, Tyrese. 4-10 Coving 28 Lomax, Sterling pass incomplete to Winfrey, Tyrese. 4-10 Coving 28 Lomax, Sterling pass incomplete to Winfrey, Tyrese. 4-10 Coving 28 Lomax, Sterling pass incomplete to Winfrey, Tyrese. 4-10 Coving 28 Lomax, Sterling pass incomplete to Winfrey, Tyrese. 4-10 Coving 28 Lomax, Sterling pass incomplete to Winfrey, Tyrese. 4-10 Coving 28 Lomax, Sterling pass incomplete to Winfrey, Tyrese. 4-10 Coving 28 Lomax, Sterling pass incomplete to Winfrey, Tyrese. 4-10 Coving 28 Lomax, Sterling pass incomplete to Winfrey, Tyrese. 4-10 Coving 28 Lomax, Sterling pass incomplete to Winfrey, Tyrese. 4-10 Coving 28 Lomax, Sterling pass incomplete to Winfrey, Tyrese. 4-10 Coving 28 Lomax, Sterling pass incomplete to Winfrey, Tyrese. 4-10 Coving 28 Lomax, Sterling pass incomplete to Winfrey, Tyrese. 4-10 Coving 28 Lomax, Sterling pass incomplete to Winfrey, Tyrese. 4-10 Coving 28 Lomax, Sterling pass incomplete to Winfrey, Tyrese. 4-10 Coving 28 Lomax, Sterling pass incomplete to Winfrey, Tyrese. 4-10 Coving 28 Lomax, Sterling pass incomplete to Winfrey, Tyrese. 4-10 Coving 28 Lomax, Sterling pass incomplete to Winfrey, Tyrese. 4-10 Coving 28 Lomax, Sterling pass incomplete to Winfrey, Tyrese. 4-10 Coving 28 Lomax, Sterling pass incomplete to Winfrey, Tyrese. 4-10 Coving 29 Lom			
COVINGTON drive start at 02:59. 1-10 Coving 06 Page, Cordarius rush for 3 yards to the COVING9 (Boyd, Tyler). 2-7 Coving 09 Gant, Ke'shan rush for 7 yards to the COVING16, 1ST DOWN COVING (Warwick, Jack). R6 1-10 Coving 16 Gant, Ke'shan rush for loss of 3 yards to the COVING13. 2-13 Coving 13 Lomax, Sterling rush for 9 yards to the COVING22, out-of-bounds (Johnson, D.), QB hurry by Maples, Davis. 3-4 Coving 22 Page, Cordarius rush for 6 yards to the COVING28, 1ST DOWN COVING (Rodriquez, K.). R7 1-10 Coving 28 Lomax, Sterling pass incomplete to Winfrey, Tyrese (Boyd, Tyler). 2-10 Coving 28 Lomax, Sterling pass incomplete to Gant, Ke'shan (Warwick, Jack). Timeout Covington, clock 01:04. 3-10 Coving 28 Lomax, Sterling pass incomplete to Winfrey, Tyrese. 4-10 Coving 28 Lomax, Sterling pass incomplete to Winfrey, Tyrese. 4-10 Coving 28 Lomax, Sterling pass incomplete to Winfrey, Tyrese. 4-10 Coving 28 Lomax, Sterling pass incomplete to Winfrey, Tyrese. 4-10 Coving 28 Lomax, Sterling pass incomplete to Winfrey, Tyrese. 4-10 Coving 28 Lomax, Sterling pass incomplete to Winfrey, Tyrese. 4-10 Coving 28 Lomax, Sterling pass incomplete to Winfrey, Tyrese. 4-10 Coving 28 Lomax, Sterling pass incomplete to Winfrey, Tyrese. 4-10 Coving 28 Lomax, Sterling pass incomplete to Winfrey, Tyrese. 4-10 Coving 28 Lomax, Sterling pass incomplete to Winfrey, Tyrese. 4-10 Coving 28 Lomax, Sterling pass incomplete to Winfrey, Tyrese. 8 plays, 22 yards, 2:08 ALCOA drive start at 00:51. 1-10 Alcoa 46 Rodriquez, K. rush for no gain to the ALCOA46 (Mason, John). End of half, clock 00:00. 2 plays, 1 yard, 0:51			
2-7 Coving 09 1-10 Coving 16 2-13 Coving 17 Coving 18 2-14 Coving 18 3-4 Coving 28 1-10 Coving 28 3-10 Coving 2			
1-10 Coving 16 2-13 Coving 13 Lomax, Sterling rush for 9 yards to the COVING22, out-of-bounds (Johnson, D.), QB hurry by Maples, Davis. 3-4 Coving 22 Page, Cordarius rush for 6 yards to the COVING28, 1ST DOWN COVING (Rodriquez, K.). 1-10 Coving 28 Lomax, Sterling pass incomplete to Winfrey, Tyrese (Boyd, Tyler). 2-10 Coving 28 Lomax, Sterling pass incomplete to Gant, Ke'shan (Warwick, Jack). Timeout Covington, clock 01:04. Lomax, Sterling pass incomplete to Winfrey, Tyrese. Lomax, Sterling pass incomplete to Winfrey, Tyrese (Boyd, Tyler). R7 Lomax (Winfrey, Caleb; Booker, Quentin). End of half, clock 00:00. 2 plays, 1 yard, 0:51			
2-13 Coving 13 Lomax, Sterling rush for 9 yards to the COVING22, out-of-bounds (Johnson, D.), QB hurry by Maples, Davis. 3-4 Coving 22 Page, Cordarius rush for 6 yards to the COVING28, 1ST DOWN COVING (Rodriquez, K.). 1-10 Coving 28 Lomax, Sterling pass incomplete to Winfrey, Tyrese (Boyd, Tyler). 2-10 Coving 28 Lomax, Sterling pass incomplete to Gant, Ke'shan (Warwick, Jack). 3-10 Coving 28 Lomax, Sterling pass incomplete to Winfrey, Tyrese. 4-10 Coving 28 Lomax, Sterling pass incomplete to Winfrey, Tyrese. 4-10 Coving 28 Lomax, Sterling pass incomplete to Winfrey, Tyrese. 4-10 Coving 28 Lomax, Sterling pass incomplete to Winfrey, Tyrese. 4-10 Alcoa 46 Rodriquez, K. rush for no gain to the ALCOA46, out-of-bounds. 8 plays, 22 yards, 2:08 ALCOA drive start at 00:51. 1-10 Alcoa 46 Rodriquez, K. rush for no gain to the ALCOA46 (Mason, John). End of half, clock 00:00. 2 plays, 1 yard, 0:51	2-7 Coving 09 Gant, k	(e'shan rush for 7 yards to the COVING16, 1ST DOWN COVING (Warwick, Jack).	R6
by Maples, Davis. 3-4 Coving 22 Page, Cordarius rush for 6 yards to the COVING28, 1ST DOWN COVING (Rodriquez, K.). 1-10 Coving 28 Lomax, Sterling pass incomplete to Winfrey, Tyrese (Boyd, Tyler). 2-10 Coving 28 Lomax, Sterling pass incomplete to Gant, Ke'shan (Warwick, Jack). 3-10 Coving 28 Lomax, Sterling pass incomplete to Winfrey, Tyrese. 4-10 Coving 28 Lomax, Sterling pass incomplete to Winfrey, Tyrese. 4-10 Coving 28 Lomax, Sterling pass incomplete to Winfrey, Tyrese. 4-10 Coving 28 Lomax, Sterling punt 26 yards to the ALCOA46, out-of-bounds. 8 plays, 22 yards, 2:08 ALCOA drive start at 00:51. 1-10 Alcoa 46 Rodriquez, K. rush for no gain to the ALCOA46 (Mason, John). 2-10 Alcoa 46 McCord, Jalen rush for 1 yard to the ALCOA47 (Winfrey, Caleb; Booker, Quentin). End of half, clock 00:00.			
3-4 Coving 22 Page, Cordarius rush for 6 yards to the COVING28, 1ST DOWN COVING (Rodriquez, K.). 1-10 Coving 28 Lomax, Sterling pass incomplete to Winfrey, Tyrese (Boyd, Tyler). 2-10 Coving 28 Lomax, Sterling pass incomplete to Gant, Ke'shan (Warwick, Jack). 3-10 Coving 28 Lomax, Sterling pass incomplete to Winfrey, Tyrese. 4-10 Coving 28 Lomax, Sterling pass incomplete to Winfrey, Tyrese. 4-10 Coving 28 Lomax, Sterling pass incomplete to Winfrey, Tyrese. 4-10 Coving 28 Lomax, Sterling punt 26 yards to the ALCOA46, out-of-bounds. 8 plays, 22 yards, 2:08 ALCOA drive start at 00:51. 1-10 Alcoa 46 Rodriquez, K. rush for no gain to the ALCOA46 (Mason, John). 2-10 Alcoa 46 McCord, Jalen rush for 1 yard to the ALCOA47 (Winfrey, Caleb; Booker, Quentin). End of half, clock 00:00.			
1-10 Coving 28 Lomax, Sterling pass incomplete to Winfrey, Tyrese (Boyd, Tyler). 2-10 Coving 28 Lomax, Sterling pass incomplete to Gant, Ke'shan (Warwick, Jack). 3-10 Coving 28 Timeout Covington, clock 01:04. 3-10 Coving 28 Lomax, Sterling pass incomplete to Winfrey, Tyrese. 4-10 Coving 28 Lomax, Sterling pass incomplete to Winfrey, Tyrese. 4-10 Coving 28 Lomax, Sterling punt 26 yards to the ALCOA46, out-of-bounds. 8 plays, 22 yards, 2:08 ALCOA drive start at 00:51. 1-10 Alcoa 46 Rodriquez, K. rush for no gain to the ALCOA46 (Mason, John). 2-10 Alcoa 46 McCord, Jalen rush for 1 yard to the ALCOA47 (Winfrey, Caleb; Booker, Quentin). End of half, clock 00:00.			R7
3-10 Coving 28 Timeout Covington, clock 01:04. 3-10 Coving 28 Lomax, Sterling pass incomplete to Winfrey, Tyrese. 4-10 Coving 28 Lomax, Sterling punt 26 yards to the ALCOA46, out-of-bounds. 8 plays, 22 yards, 2:08 ALCOA drive start at 00:51. 1-10 Alcoa 46 Rodriquez, K. rush for no gain to the ALCOA46 (Mason, John). 2-10 Alcoa 46 McCord, Jalen rush for 1 yard to the ALCOA47 (Winfrey, Caleb; Booker, Quentin). End of half, clock 00:00. 2 plays, 1 yard, 0:51			
3-10 Coving 28 Lomax, Sterling pass incomplete to Winfrey, Tyrese. 4-10 Coving 28 Lomax, Sterling punt 26 yards to the ALCOA46, out-of-bounds. 8 plays, 22 yards, 2:08 ALCOA drive start at 00:51. 1-10 Alcoa 46 Rodriquez, K. rush for no gain to the ALCOA46 (Mason, John). 2-10 Alcoa 46 McCord, Jalen rush for 1 yard to the ALCOA47 (Winfrey, Caleb; Booker, Quentin). End of half, clock 00:00. 2 plays, 1 yard, 0:51			
4-10 Coving 28 Lomax, Sterling punt 26 yards to the ALCOA46, out-of-bounds. 8 plays, 22 yards, 2:08 ALCOA drive start at 00:51. 1-10 Alcoa 46 Rodriquez, K. rush for no gain to the ALCOA46 (Mason, John). 2-10 Alcoa 46 McCord, Jalen rush for 1 yard to the ALCOA47 (Winfrey, Caleb; Booker, Quentin). End of half, clock 00:00. 2 plays, 1 yard, 0:51	5	5 ,	
8 plays, 22 yards, 2:08 ALCOA drive start at 00:51. 1-10 Alcoa 46 Rodriquez, K. rush for no gain to the ALCOA46 (Mason, John). 2-10 Alcoa 46 McCord, Jalen rush for 1 yard to the ALCOA47 (Winfrey, Caleb; Booker, Quentin). End of half, clock 00:00. 2 plays, 1 yard, 0:51			
ALCOA drive start at 00:51. 1-10 Alcoa 46 Rodriquez, K. rush for no gain to the ALCOA46 (Mason, John). 2-10 Alcoa 46 McCord, Jalen rush for 1 yard to the ALCOA47 (Winfrey, Caleb; Booker, Quentin). End of half, clock 00:00. 2 plays, 1 yard, 0:51	4-10 Coving 20 Lumax,		
1-10 Alcoa 46 Rodriquez, K. rush for no gain to the ALCOA46 (Mason, John). 2-10 Alcoa 46 McCord, Jalen rush for 1 yard to the ALCOA47 (Winfrey, Caleb; Booker, Quentin). End of half, clock 00:00. 2 plays, 1 yard, 0:51	ALCOA drive start at 00:51	, , , , , , , , , , , , , , , , , , , ,	
End of half, clock 00:00. 2 plays, 1 yard, 0:51	1-10 Alcoa 46 Ro	driquez, K. rush for no gain to the ALCOA46 (Mason, John).	
2 plays, 1 yard, 0:51			
	En		

		Time		1st D	owns	6	Conve	rsions			
Quarter Summary	Score	Poss	R	Р	Χ	Т	3rd	4th	Rushing	Passing	Penalties
Covington	0	04:09	3	0	1	4	1-2	0-0	9-39	0-4-1-0	1-6
Alcoa	10	07:51	2	3	0	5	2-3	0-0	12-35	4-5-0-86	1-14

Quickie Statistics (Halftime) Covington vs Alcoa (Nov 30, 2017 at Cookeville, Tenn.)

Score

FIRST DOWNS

RUSHES-YARDS (NET)

TOTAL OFFENSE PLAYS-YARDS

PASSING YDS (NET)

Passes Att-Comp-Int

Fumble Returns-Yards

Kickoff Returns-Yards

Punts (Number-Avg)

Interception Returns-Yards

Punt Returns-Yards

COVING

7

7

51

0-0

0-0

0-0

3-52

2-34.5

18-74

9-2-1

27-125

ALCOA

22-86

10-8-0

32-209

123

0-0

0-0

1--1

1-14

2-32.5

17

10

	Fumbles-Lost Penalties-Yards Possession Time Third-Down Conversions Fourth-Down Conversions	0-0 3-16 09:09 2 of 5 0 of 1	0-0 3-34 14:51 3 of 6 0 of 0		
Covington		Alcoa			
Rushing Gant, Ke'shan Page, Cordarius Lomax, Sterling	No. Gain Loss Net TD Lg Avg 9 35 3 32 0 7 3.6 6 33 1 32 0 12 5.3 3 10 0 10 0 9 3.3	Rushing Tyson, K'vaughn Russell, Walker Rodriquez, K. McCord, Jalen	No. Gain Los 6 29 6 26 3 25 6 10	3 26 1 0 26 1 0 25 0 0 10 0	Lg Avg 16 4.3 8 4.3 16 8.3 4 1.7
Passing Lomax, Sterling	C-A-I Yds TD Long Sack 2-9-1 51 1 50 0	Passing Russell, Walker	C-A-I 8-10-0	Yds TD Lor 123 0	ng Sack 45 0
Receiving Winfrey, Tyrese Page, Cordarius	No. Yards TD Long 1 50 1 50 1 1 0 1	Receiving Boyd, Tyler Johnson, D. Canfield, C. Armstrong Jr	No. Yards 2 19 2 7 1 45 1 28	TD Long 0 10 0 4 0 45 0 28	
Punting Lomax, Sterling	No. Yds Avg Long In20 TB 2 69 34.5 43 0 0	<u>Punting</u> Rankin, Zeke		Avg Long I 32.5 34	n20 TB 0 0
Punt Returns	No. Yards TD Long	Punt Returns	No. Yards	TD Long	-
Kick Returns Booker, Quentin	No. Yards TD Long 3 52 0 26	Kick Returns Sankey, Ahmauud	No. Yards 1 -1	TD Long 0 0	-
Tackles Booker, Quentin Winfrey, Caleb Olden, Jameron Lewis, Octavius	UA-A Total Sacks TFL 8-1 9 0.0 0.0 3-3 6 0.0 0.0 3-0 3 0.0 0.0 2-1 3 0.0 1.0	Tackles Warwick, Jack Rodriquez, K. Johnson, D. Maples, Davis	UA-A Total 2-3 5 3-0 3 3-0 3 2-1 3	0.0 0.0 0.0	TFL 0.0 0.0 0.0 0.0
Otr Time 1st 06:37	Scoring Play ALCOA - Tyson, K'vaughn 16 yd run (Ra COVING - Winfrey, Tyrese 50 yd pass from Lomax, Ste ALCOA - Rankin, Zeke 20 yd field goal, ALCOA - Russell, Walker 1 yd run (Rank	rling (Cook, Arbrey kick), 7-7 13-72 5:47	8 1:32		V-H 0 - 7 7 - 7 7 - 10 7 - 17

Play-by-Play Summary (3rd quarter) Covington vs Alcoa (Nov 30, 2017 at Cookeville, Tenn.)

	Start of 3rd quarter, clock 12:00.	
3-9 Alcoa 47	ALCOA ball on ALCOA40.	
	Rankin, Zeke kickoff 55 yards to the COVING5, Booker, Quentin return 23 yards to the COVING28 (Woody, Cameron; Warwick, Jack).	
COVINGTON drive st		
	Page, Cordarius rush for no gain to the COVING28 (Carroll, Grey; Ray, Landon).	
	Gant, Ke'shan rush for 46 yards to the ALCOA26, 1ST DOWN COVING (Rodriguez, K.).	R8
1-10 Alcoa 26 (Gant, Ke'shan rush for 6 yards to the ALCOA20 (Carroll, Grey).	
	omax, Sterling pass complete to Winfrey, Tyrese for 15 yards to the ALCOA5, 1ST DOWN	Р9
	COVING (Johnson, D.).	
	Page, Cordarius rush for 3 yards to the ALCOA2, out-of-bounds (Johnson, D.).	
	Sant, Ke'shan rush for 1 yard to the ALCOA1 (Warwick, Jack). Page, Cordarius rush for 1 yard to the ALCOA0, TOUCHDOWN, clock 09:18.	
	Cook, Arbrey kick attempt good.	
1 G Meda 03	Alcoa 17, Covington 14	
	7 plays, 72 yards, 2:42	
	Cook, Arbrey kickoff 36 yards to the ALCOA24, Blankenship, T. return 8 yards to the	
	ALCOA32 (Dyson, Breshun).	
ALCOA drive start at		
1-10 Alcoa 32	McCord, Jalen rush for 6 yards to the ALCOA38 (Lewis, Octavius).	D11
2-4 Alcoa 38	Russell, Walker rush for 6 yards to the ALCOA44, 1ST DOWN ALCOA, out-of-bounds (Winfrey, Caleb).	R11
1-10 Alcoa 44	Russell, Walker pass incomplete to Canfield, C. (Olden, Jameron), QB hurry by Lewis,	
1 10 711000 11	Octavius.	
2-10 Alcoa 44	Tyson, K'vaughn rush for 12 yards to the COVING44, 1ST DOWN ALCOA (Olden, Jameron).	R12
1-10 Coving 44		
2-1 Coving 35		
3-1 Coving 35		R13
1-10 Coving 31	Tyson, K'vaughn rush for 2 yards to the COVING29, fumble forced by Winfrey, Caleb, fumble by Tyson, K'vaughn recovered by COVING McGarity, J. at COVING32.	
	by Tyson, K vaughit recovered by Coving McGarity, J. at Coving32. 8 plays, 36 yards, 2:24	
COVINGTON drive st	, , , , , , , , , , , , , , , , , , , ,	
	Gant, Ke'shan rush for 4 yards to the COVING36 (Warwick, Jack).	
2-6 Coving 36 (Gant, Ke'shan rush for 1 yard to the COVING37 (Maples, Davis; Carroll, Grey).	
	omax, Sterling pass complete to Page, Cordarius for 6 yards to the COVING43, 1ST DOWN	P10
	COVING (Rodriquez, K.; Woody, Tristan).	
	Page, Cordarius rush for loss of 3 yards to the COVING40 (Carroll, Grey).	
	omax, Sterling rush for 1 yard to the COVING41 (Maples, Davis). Page, Cordarius rush for 2 yards to the COVING43 (Mitchell, S.).	
	omax, Sterling punt 32 yards to the ALCOA25, fair catch by Boyd, Tyler.	
4-10 Coving 45 L	6 plays, 11 yards, 3:48	
ALCOA drive start at		
1-10 Alcoa 25	McCord, Jalen rush for 18 yards to the ALCOA43, 1ST DOWN ALCOA (Hall, S.; Olden, Jameron).	R14
1-10 Alcoa 43	McCord, Jalen rush for 13 yards to the COVING44, 1ST DOWN ALCOA (Dotson, Donovan; Winfrey,	R15
	Caleb).	
1-10 Coving 44		D4./
2-1 Coving 35		R16
1-10 Coving 32 2-12 Coving 34		
2-12 COVING 34	END OF 3rd QUARTER: Alcoa 17, Covington 14	
	2.12 C. Ord Contribution 17, Sovington 11	

		Time		1st D	owns	;	Conver	sions			
Quarter Summary	Score	Poss	R	Р	Χ	Т	3rd	4th	Rushing	Passing	Penalties
Covington	7	06:30	1	2	0	3	2-3	0-0	11-62	2-2-0-21	0-0
Alcoa	0	05:30	6	0	0	6	1-1	0-0	12-84	0-2-0-0	0-0

Quickie Statistics (3rd quarter) Covington vs Alcoa (Nov 30, 2017 at Cookeville, Tenn.)

Score

FIRST DOWNS

RUSHES-YARDS (NET)

TOTAL OFFENSE PLAYS-YARDS

PASSING YDS (NET)

Passes Att-Comp-Int

Fumble Returns-Yards

Kickoff Returns-Yards

Interception Returns-Yards

Punt Returns-Yards

COVING

29-136

11-4-1

40-208

14

10

72

0-0

0-0

0-0

4-75

ALCOA

34-170

12-8-0

46-293 0-0

17

16

123

0-0

2-7

1-14

	Punts (Number-Avg)	3-33.7			
	Funts (Number-Avg) Fumbles-Lost	0-0	2-32.5 1-1		
	Penalties-Yards	3-16	3-34		
		15:39			
	Possession Time		20:21		
	Third-Down Conversions	4 of 8	4 of 7		
	Fourth-Down Conversions	0 of 1	0 of 0		
Covington		Alcoa			
Rushing	No. Gain Loss Net TD Lg Avg	Rushing	No. Gain Los	ss Net TD	Lg Avg
Gant, Ke'shan	14 93 3 90 0 46 6.4	McCord, Jalen	11 63	0 63 0	18 5.7
Page, Cordarius	11 39 4 35 1 12 3.2	Russell, Walker	9 39	0 39 1	8 4.3
Lomax, Sterling	4 11 0 11 0 9 2.8	Tyson, K'vaughn	8 41	4 37 1	16 4.6
•		Rodriquez, K.	4 34	0 34 0	16 8.5
Passing	C-A-I Yds TD Long Sack	Passing	C-A-I	Yds TD Lo	ng Sack
Lomax, Sterling	4-11-1 72 1 50 0	Russell, Walker	8-12-0	123 0	45 0
Receiving	No. Yards TD Long	Receiving	No. Yards	TD Lond	
Winfrey, Tyrese	2 65 1 50	Boyd, Tyler	2 19	0 10	5
Page, Cordarius	2 7 0 6	Johnson, D.	2 7	0 4	4
•		Canfield, C.	1 45	0 4!	5
		Armstrong Jr	1 28	0 28	3
Punting	No. Yds Avg Long In20 TB	Punting	No. Yds	Avg Long	In20 TB
Lomax, Sterling	3 101 33.7 43 0 0	Rankin, Zeke		32.5 34	0 0
Punt Returns	No. Yards TD Long	Punt Returns	No. Yards	TD Long	1
Kiala Datawa		Kiala Datawa	NI- VI-	TD	_
Kick Returns	No. Yards TD Long 4 75 0 26	Kick Returns	No. Yards 1 8	TD Long	
Booker, Quentin	4 75 0 26	Blankenship, T.		0 0	
		Sankey, Ahmauud	1 -1	0 ()
Tackles	UA-A Total Sacks TFL	Tackles	UA-A Tota		TFL_
Winfrey, Caleb	8-4 12 0.0 1.0	Warwick, Jack	4-4 8		0.0
Booker, Quentin	9-2 11 0.0 0.0	Johnson, D.		0.0	0.0
Lewis, Octavius	3-3 6 0.0 1.0	Rodriquez, K.		5 0.0	0.0
Olden, Jameron	4-1 5 0.0 0.0	Carroll, Grey	3-2	5 0.0	1.0
Otr Time	Scoring Play				V-H
1st 06:37	ALCOA - Tyson, K'vaughn 16 yd run (Ra				0 - 7
00:32	COVING - Winfrey, Tyrese 50 yd pass from Lomax, Ste	rling (Cook, Arbrey kick), 7-7	8 1:32		7 - 7
2nd 06:45	ALCOA - Rankin, Zeke 20 yd field goal,	13-72 5:47			7 - 10
02:59	ALCOA - Russell, Walker 1 yd run (Rank				7 - 17
3rd 09:18	COVING - Page, Cordarius 1 yd run (Co	ok, Arbrey kick), 7-7	2 2:42		14 - 17

Play-by-Play Summary (4th quarter) Covington vs Alcoa (Nov 30, 2017 at Cookeville, Tenn.)

3-5 Coving 27 Start of 4th quarter, clock 12:00. 3-5 Coving 27 Russell, Walker rush for 5 yards to the COVING22, 1ST DOWN ALCOA (Lewis, Octavius). 1-10 Coving 22 McCord, Jalen rush for 3 yards to the COVING19 (Hall, S.). 2-7 Coving 19 Warwick, Jack rush for 1 yard to the COVING18 (Lewis, Octavius).	R17
3-6 Coving 18 Timeout Alcoa, clock 10:12.	
3-6 Coving 18 Russell, Walker rush for 4 yards to the COVING14 (Booker, Quentin).4-2 Coving 14 Timeout Alcoa, clock 09:30.	
4-2 Coving 14 Russell, Walker pass incomplete to Boyd, Tyler (Booker, Quentin), QB hurry by Scott,	
Andrew.	
11 plays, 61 yards, 5:42	
COVINGTON drive start at 09:24. 1-10 Coving 14 PENALTY COVING false start (Fayne, Kylan) 5 yards to the COVING9.	
1-15 Coving 09 Gant, Ke'shan rush for loss of 6 yards to the COVING3, fumble by Gant, Ke'shan recovered	
by ALCOA Rodriquez, K. at COVINGO, TOUCHDOWN, clock 09:16.	
<i>1 play, minus 14 yards, 0:08</i> 1-G Coving 03 Rankin, Zeke kick attempt good.	
Alcoa 24, Covington 14	
Rankin, Zeke kickoff 55 yards to the COVING5, Winfrey, Tyrese return 12 yards to the	
COVING17 (Warwick, Jack).	
COVINGTON drive start at 09:16. 1-10 Coving 17 Gant, Ke'shan rush for 12 yards to the COVING29, 1ST DOWN COVING (Robinson, J.).	R11
1-10 Coving 29 Gant, Ke'shan rush for no gain to the COVING29 (Warwick, Jack).	IXII
2-10 Coving 29 Lomax, Sterling pass incomplete to Winfrey, Tyrese (Johnson, D.), PENALTY ALCOA pass	X12
interference (Johnson, D.) 15 yards to the COVING44, 1ST DOWN COVING, NO PLAY.	
1-10 Coving 44 Booker, Quentin rush for 1 yard to the COVING45 (Cox, Isaiah).2-9 Coving 45 Lomax, Sterling pass incomplete to Winfrey, Tyrese, QB hurry by Carroll, Grey.	
3-9 Coving 45 Timeout Covington, clock 07:09.	
3-9 Coving 45 Booker, Quentin rush for 3 yards to the COVING48 (Woody, Cameron; Warwick, Jack).	
4-6 Coving 48 Lomax, Sterling pass intercepted by Woody, Cameron at the ALCOA40, Woody, Cameron return	
26 yards to the COVING34 (Fayne, Kylan), QB hurry by Carroll, Grey. 6 plays, 31 yards, 3:03	
ALCOA drive start at 06:13.	
1-10 Coving 34 Russell, Walker rush for 7 yards to the COVING27 (Booker, Quentin).	
2-3 Coving 27 McCord, Jalen rush for 7 yards to the COVING20, 1ST DOWN ALCOA (Booker, Quentin).	R18
1-10 Coving 20 PENALTY COVING personal foul 9 yards to the COVING11. 1-1 Coving 11 1st and 10.	
1-10 Coving 11 McCord, Jalen rush for 3 yards to the COVING8 (McGarity, J.).	
2-7 Coving 08 Russell, Walker pass incomplete to Boyd, Tyler (Olden, Jameron).	
3-7 Coving 08 Russell, Walker rush for 5 yards to the COVING3 (Winfrey, Caleb).	
4-2 Coving 03 PENALTY COVING encroachment 1 yards to the COVING2.	
4-1 Coving 02 Russell, Walker rush for no gain to the COVING2 (Booker, Quentin). 6 plays, 32 yards, 2:40	
COVINGTON drive start at 03:33.	
1-10 Coving 02 Page, Cordarius rush for 3 yards to the COVING5 (Carroll, Grey).	
2-7 Coving 05 Mason, Jamal rush for 1 yard to the COVING6 (Woody, Tristan).	
3-6 Coving 06 Lomax, Sterling pass incomplete to Mason, Jamal, QB hurry by Woody, Cameron. 4-6 Coving 06 Timeout Covington, clock 02:24.	
4-6 Coving 06 Lomax, Sterling sacked for loss of 4 yards to the COVING2 (Maples, Davis; Ray, Landon).	
4 plays, 0 yards, 1:15	
ALCOA drive start at 02:18.	
1-G Coving 02 Rodriquez, K. rush for 2 yards to the COVINGO, TOUCHDOWN, clock 02:13. 1-G Coving 03 Rankin, Zeke kick attempt good.	
Alcoa 31, Covington 14	
1 play, 2 yards, 0:05	
Rankin, Zeke kickoff 43 yards to the COVING17, out-of-bounds, COVING ball on COVING17.	
COVINGTON drive start at 02:13. 1-10 Coving 17 Mason, Jamal rush for 17 yards to the COVING34, 1ST DOWN COVING (Rodriquez, K.).	R13
1-10 Coving 34 Page, Cordarius rush for 4 yards to the COVING38 (Woody, Tristan).	1(10
2-6 Coving 38 Page, Cordarius rush for 3 yards to the COVING41 (Mitchell, S.).	
3-3 Coving 41 Page, Cordarius rush for 2 yards to the COVING43 (Woody, Tristan; Maples, Davis).	544
 4-1 Coving 43 Mason, Jamal rush for 4 yards to the COVING47, 1ST DOWN COVING (Woody, Tristan). 1-10 Coving 47 Page, Cordarius rush for 2 yards to the COVING49 (Woody, Tristan). 	R14
2-8 Coving 49 Lomax, Sterling pass complete to Winfrey, Tyrese for 41 yards to the ALCOA10, 1ST DOWN	P15
COVING (Jones Jr, Roy).	
1-G Alcoa 10 Timeout Covington, clock 00:06.	
1-G Alcoa 10 Lomax, Sterling pass complete to Scott, Andrew for 10 yards to the ALCOA0, TOUCHDOWN,	
clock 00:00.	

Alcoa 31, Covington 20

Play-by-Play Summary (4th quarter) Covington vs Alcoa (Nov 30, 2017 at Cookeville, Tenn.)

8 plays, 83 yards, 2:13 FINAL SCORE: Alcoa 31, Covington 20

		Time		1st D	owns	S	Convers	sions			
Quarter Summary	Score	Poss	R	Р	Χ	Т	3rd	4th	Rushing	Passing	Penalties
Covington	6	06:39	3	1	1	5	0-3	1-3	14-39	2-5-1-51	3-15
Alcoa	14	05:21	2	0	0	2	1-3	0-2	10-37	0-2-0-0	1-15

Quickie Statistics (4th quarter) Covington vs Alcoa (Nov 30, 2017 at Cookeville, Tenn.)

Score

FIRST DOWNS

RUSHES-YARDS (NET)

TOTAL OFFENSE PLAYS-YARDS

PASSING YDS (NET)

Fumble Returns-Yards

Kickoff Returns-Yards

Punt Returns-Yards

Passes Att-Comp-Int

COVING

43-175

16-6-2

59-298

20

15

123

0-0

0-0

5-87

ALCOA

31

18 44-207

123

0-0

0-0

2-7

14-8-0

58-330

		5-87	2-40	
	Interception Returns-Yards	0-0		
	Punts (Number-Avg)	3-33.7	2-32.5	
	Fumbles-Lost	1-1	1-1	
	Penalties-Yards	6-31	4-49	
	Possession Time	22:18	25:42	
	Third-Down Conversions	4 of 11	5 of 10	
	Fourth-Down Conversions	1 of 4	0 of 2	
Covington		Alcoa		
Rushing	No. Gain Loss Net TD Lg Avg	Rushing	No. Gain Loss	Net TD Lg Avg
Gant, Ke'shan	17 105 12 93 0 46 5.5	McCord, Jalen	14 76 0	76 0 18 5.4
Page, Cordarius	16 53 4 49 1 12 3.1	Russell, Walker	14 60 0	60 1 8 4.3
Mason, Jamal	3 22 0 22 0 17 7.3	Tyson, K'vaughn	8 41 4	37 1 16 4.6
Lomax, Sterling	5 11 4 7 0 9 1.4	Rodriquez, K.	5 36 0	36 1 16 7.2
Passing	C-A-I Yds TD Long Sack	Passing	C-A-I Yd:	s TD Long Sack
Lomax, Sterling	6-16-2 123 2 50 1	Russell, Walker	8-14-0 123	
zomax, otomig	0 10 2 120 2 00 1	rasson, wanter	0 11 0 12	0 0 10 0
Receiving	No. Yards TD Long	Receiving	No. Yards T	D Long
Winfrey, Tyrese	3 106 1 50	Boyd, Tyler	2 19	0 10
Page, Cordarius	2 7 0 6	Johnson, D.	2 7	0 4
Scott, Andrew	1 10 1 10	Canfield, C.	1 45	0 45
Coott, maiov	1 10 1 10	Armstrong Jr	1 28	0 28
		7 ii misti ong si	1 20	0 20
Punting	No. Yds Avg Long In20 TB	Punting	No. Yds Avo	g Long In20 TB
Punting Lomax, Sterling	No. Yds Avg Long In20 TB 3 101 33.7 43 0 0	<u>Punting</u> Rankin, Zeke	No. Yds Avg 2 65 32.	
Punting Lomax, Sterling				
			2 65 32.	
Lomax, Sterling Punt Returns	3 101 33.7 43 0 0 No. Yards TD Long	Rankin, Zeke Punt Returns	2 65 32. No. Yards T	5 34 0 0 D Long
Lomax, Sterling Punt Returns Kick Returns	3 101 33.7 43 0 0 No. Yards TD Long No. Yards TD Long	Rankin, Zeke Punt Returns Kick Returns	2 65 32. No. Yards T	5 34 0 0 <u>D Long</u> <u>D Long</u>
Lomax, Sterling Punt Returns	3 101 33.7 43 0 0 No. Yards TD Long No. Yards TD Long 4 75 0 26	Rankin, Zeke Punt Returns	2 65 32.9 No. Yards T No. Yards T 1 8	5 34 0 0 D Long D Long 0 8
Lomax, Sterling Punt Returns Kick Returns	3 101 33.7 43 0 0 No. Yards TD Long No. Yards TD Long	Rankin, Zeke Punt Returns Kick Returns	2 65 32. No. Yards T	5 34 0 0 D Long D Long
Punt Returns Kick Returns Booker, Quentin Winfrey, Tyrese	3 101 33.7 43 0 0 No. Yards TD Long No. Yards TD Long 4 75 0 26 1 12 0 12	Rankin, Zeke Punt Returns Kick Returns Blankenship, T. Sankey, Ahmauud	2 65 32.9 No. Yards T No. Yards T 1 8 1 -1	5 34 0 0 D Long D Long 0 8 0 0
Punt Returns Kick Returns Booker, Quentin Winfrey, Tyrese Tackles	3 101 33.7 43 0 0 No. Yards TD Long No. Yards TD Long 4 75 0 26 1 12 0 12 UA-A Total Sacks TFL	Rankin, Zeke Punt Returns Kick Returns Blankenship, T. Sankey, Ahmauud Tackles	2 65 32.5 No. Yards T No. Yards T 1 8 1 -1 UA-A Total	5 34 0 0 D Long D Long 0 8 0 0 Sacks TFL
Punt Returns Kick Returns Booker, Quentin Winfrey, Tyrese Tackles Booker, Quentin	3 101 33.7 43 0 0 No. Yards TD Long No. Yards TD Long 4 75 0 26 1 12 0 12 UA-A Total Sacks TFL 13-2 15 0.0 0.0	Rankin, Zeke Punt Returns Kick Returns Blankenship, T. Sankey, Ahmauud Tackles Warwick, Jack	2 65 32.5 No. Yards T No. Yards T 1 8 1 -1 UA-A Total 6-5 11	5 34 0 0 D Long D Long 0 8 0 0 Sacks TFL 0.0 0.0
Punt Returns Kick Returns Booker, Quentin Winfrey, Tyrese Tackles Booker, Quentin Winfrey, Caleb	3 101 33.7 43 0 0 No. Yards TD Long No. Yards TD Long 4 75 0 26 1 12 0 12 UA-A Total Sacks TFL 13-2 15 0.0 0.0 9-4 13 0.0 1.0	Rankin, Zeke Punt Returns Kick Returns Blankenship, T. Sankey, Ahmauud Tackles Warwick, Jack Maples, Davis	2 65 32.5 No. Yards T No. Yards T 1 8 1 -1 UA-A Total 6-5 11 3-4 7	5 34 0 0 D Long D Long 0 8 0 0 Sacks TFL 0.0 0.0 0.5 0.5
Punt Returns Kick Returns Booker, Quentin Winfrey, Tyrese Tackles Booker, Quentin Winfrey, Caleb Lewis, Octavius	3 101 33.7 43 0 0 No. Yards TD Long No. Yards TD Long 4 75 0 26 1 12 0 12 UA-A Total Sacks TFL 13-2 15 0.0 0.0 9-4 13 0.0 1.0 5-3 8 0.0 1.0	Rankin, Zeke Punt Returns Kick Returns Blankenship, T. Sankey, Ahmauud Tackles Warwick, Jack Maples, Davis Rodriquez, K.	2 65 32.5 No. Yards T No. Yards T 1 8 1 -1 UA-A Total 6-5 11 3-4 7 5-1 6	5 34 0 0 D Long D Long 0 8 0 0 Sacks TFL 0.0 0.0 0.5 0.5 0.0 0.0
Punt Returns Kick Returns Booker, Quentin Winfrey, Tyrese Tackles Booker, Quentin Winfrey, Caleb	3 101 33.7 43 0 0 No. Yards TD Long No. Yards TD Long 4 75 0 26 1 12 0 12 UA-A Total Sacks TFL 13-2 15 0.0 0.0 9-4 13 0.0 1.0	Rankin, Zeke Punt Returns Kick Returns Blankenship, T. Sankey, Ahmauud Tackles Warwick, Jack Maples, Davis	2 65 32.5 No. Yards T No. Yards T 1 8 1 -1 UA-A Total 6-5 11 3-4 7	5 34 0 0 D Long D Long 0 8 0 0 Sacks TFL 0.0 0.0 0.5 0.5
Punt Returns Kick Returns Booker, Quentin Winfrey, Tyrese Tackles Booker, Quentin Winfrey, Caleb Lewis, Octavius Olden, Jameron	3 101 33.7 43 0 0 No. Yards TD Long No. Yards TD Long 4 75 0 26 1 12 0 12 UA-A Total Sacks TFL 13-2 15 0.0 0.0 9-4 13 0.0 1.0 5-3 8 0.0 1.0 4-1 5 0.0 0.0	Rankin, Zeke Punt Returns Kick Returns Blankenship, T. Sankey, Ahmauud Tackles Warwick, Jack Maples, Davis Rodriquez, K.	2 65 32.5 No. Yards T No. Yards T 1 8 1 -1 UA-A Total 6-5 11 3-4 7 5-1 6	D Long D Long D Long O 8 O 0 Sacks TFL O.O 0.0 O.5 0.5 O.O 0.0 O.O 1.0
Punt Returns Kick Returns Booker, Quentin Winfrey, Tyrese Tackles Booker, Quentin Winfrey, Caleb Lewis, Octavius Olden, Jameron Otr Time	3 101 33.7 43 0 0 No. Yards TD Long No. Yards TD Long 4 75 0 26 1 12 0 12 UA-A Total Sacks TFL 13-2 15 0.0 0.0 9-4 13 0.0 1.0 5-3 8 0.0 1.0 4-1 5 0.0 0.0 Scoring Play	Rankin, Zeke Punt Returns Kick Returns Blankenship, T. Sankey, Ahmauud Tackles Warwick, Jack Maples, Davis Rodriquez, K. Carroll, Grey	2 65 32.5 No. Yards T No. Yards T 1 8 1 -1 UA-A Total 6-5 11 3-4 7 5-1 6 4-2 6	5 34 0 0 D Long D Long O 8 O 0 Sacks TFL O.0 0.0 O.5 0.5 O.0 0.0 O.0 1.0 V-H
Punt Returns Kick Returns Booker, Quentin Winfrey, Tyrese Tackles Booker, Quentin Winfrey, Caleb Lewis, Octavius Olden, Jameron Otr Time 1st 06:37	3 101 33.7 43 0 0 No. Yards TD Long No. Yards TD Long 4 75 0 26 1 12 0 12 UA-A Total Sacks TFL 13-2 15 0.0 0.0 9-4 13 0.0 1.0 5-3 8 0.0 1.0 4-1 5 0.0 0.0 Scoring Play ALCOA - Tyson, K'vaughn 16 yd run (Ra	Rankin, Zeke Punt Returns Kick Returns Blankenship, T. Sankey, Ahmauud Tackles Warwick, Jack Maples, Davis Rodriquez, K. Carroll, Grey	2 65 32.5 No. Yards T No. Yards T 1 8 1 -1 UA-A Total 6-5 11 3-4 7 5-1 6 4-2 6	5 34 0 0 D Long D Long O 8 O 0 Sacks TFL O.O 0.0 O.5 0.5 O.O 0.0 O.O 1.0 V-H O - 7
Punt Returns Kick Returns Booker, Quentin Winfrey, Tyrese Tackles Booker, Quentin Winfrey, Caleb Lewis, Octavius Olden, Jameron Otr Time 1st 06:37 00:32	3 101 33.7 43 0 0 No. Yards TD Long 4 75 0 26 1 12 0 12 UA-A Total Sacks TFL 13-2 15 0.0 0.0 9-4 13 0.0 1.0 5-3 8 0.0 1.0 4-1 5 0.0 0.0 Scoring Play ALCOA - Tyson, K'vaughn 16 yd run (Racoving - Winfrey, Tyrese 50 yd pass from Lomax, Ste	Rankin, Zeke Punt Returns Kick Returns Blankenship, T. Sankey, Ahmauud Tackles Warwick, Jack Maples, Davis Rodriquez, K. Carroll, Grey ankin, Zeke kick), 5-6 rling (Cook, Arbrey kick), 7-78	2 65 32.5 No. Yards T No. Yards T 1 8 1 -1 UA-A Total 6-5 11 3-4 7 5-1 6 4-2 6	5 34 0 0 D Long D Long O 8 O 0 Sacks TFL O.0 0.0 O.5 0.5 O.0 0.0 O.0 1.0 V-H O - 7 7 - 7
Punt Returns Kick Returns Booker, Quentin Winfrey, Tyrese Tackles Booker, Quentin Winfrey, Caleb Lewis, Octavius Olden, Jameron Otr Time 1st 06:37 00:32 2nd 06:45	3 101 33.7 43 0 0 No. Yards TD Long No. Yards TD Long 4 75 0 26 1 12 0 12 UA-A Total Sacks TFL 13-2 15 0.0 0.0 9-4 13 0.0 1.0 5-3 8 0.0 1.0 4-1 5 0.0 0.0 Scoring Play ALCOA - Tyson, K'vaughn 16 yd run (Racoving Winfrey, Tyrese 50 yd pass from Lomax, Ste ALCOA - Rankin, Zeke 20 yd field goal,	Rankin, Zeke Punt Returns Kick Returns Blankenship, T. Sankey, Ahmauud Tackles Warwick, Jack Maples, Davis Rodriquez, K. Carroll, Grey ankin, Zeke kick), 5-6 rling (Cook, Arbrey kick), 7-78 13-72 5: 47	2 65 32.3 No. Yards T No. Yards T 1 8 1 -1 UA-A Total 6-5 11 3-4 7 5-1 6 4-2 6 6 1:48 31:32	5 34 0 0 D Long D Long O 8 O 0 Sacks TFL O.O 0.O O.5 0.5 O.O 0.O O.O 1.O V-H O - 7 7 - 7 7 - 10
Lomax, Sterling Punt Returns Kick Returns Booker, Quentin Winfrey, Tyrese Tackles Booker, Quentin Winfrey, Caleb Lewis, Octavius Olden, Jameron Otr Time 1st 06:37 00:32 2nd 06:45 02:59	3 101 33.7 43 0 0 No. Yards TD Long 4 75 0 26 1 12 0 12 UA-A Total Sacks TFL 13-2 15 0.0 0.0 9-4 13 0.0 1.0 5-3 8 0.0 1.0 4-1 5 0.0 0.0 Scoring Play ALCOA - Tyson, K'vaughn 16 yd run (Raccoving - Winfrey, Tyrese 50 yd pass from Lomax, Ste ALCOA - Rankin, Zeke 20 yd field goal, ALCOA - Russell, Walker 1 yd run (Rank	Rankin, Zeke Punt Returns Kick Returns Blankenship, T. Sankey, Ahmauud Tackles Warwick, Jack Maples, Davis Rodriquez, K. Carroll, Grey Inkin, Zeke kick), 5-6 Irling (Cook, Arbrey kick), 7-78 13-72 5: 47 In, Zeke kick), 4-52	2 65 32.5 No. Yards T No. Yards T 1 8 1 -1 UA-A Total 6-5 11 3-4 7 5-1 6 4-2 6 6 1:48 31:32	5 34 0 0 D Long D Long O 8 O 0 Sacks TFL O.O 0.0 O.5 0.5 O.O 0.0 O.O 1.0 V-H O - 7 7 - 7 7 - 10 7 - 17
Punt Returns Kick Returns Booker, Quentin Winfrey, Tyrese Tackles Booker, Quentin Winfrey, Caleb Lewis, Octavius Olden, Jameron Otr Time 1st 06:37 00:32 2nd 06:45 02:59 3rd 09:18	3 101 33.7 43 0 0 No. Yards TD Long No. Yards TD Long 4 75 0 26 1 12 0 12 UA-A Total Sacks TFL 13-2 15 0.0 0.0 9-4 13 0.0 1.0 5-3 8 0.0 1.0 4-1 5 0.0 0.0 Scoring Play ALCOA - Tyson, K'vaughn 16 yd run (Raccoving - Winfrey, Tyrese 50 yd pass from Lomax, Steam Alcoa - Rankin, Zeke 20 yd field goal, ALCOA - Russell, Walker 1 yd run (Rankcoving - Page, Cordarius 1 yd run (Cordinate - Coving - Page, Cordarius 1 yd run (Cordinate - Coving - Page, Cordarius 1 yd run (Cordinate - Coving - Page, Cordarius 1 yd run (Cordinate - Coving - Page, Cordarius 1 yd run (Cordinate - Coving - Page, Cordarius 1 yd run (Cordinate - Coving - Page, Cordarius 1 yd run (Cordinate - Coving - Page, Cordarius 1 yd run (Cordinate - Coving - Page, Cordarius 1 yd run (Cordinate - Coving - Cordarius 1 yd run (Cordinate - Coving	Rankin, Zeke Punt Returns Kick Returns Blankenship, T. Sankey, Ahmauud Tackles Warwick, Jack Maples, Davis Rodriquez, K. Carroll, Grey Inkin, Zeke kick), 5-6 Irling (Cook, Arbrey kick), 7-78 In, Zeke kick), 4-52 In, Zeke kick), 7-72	2 65 32.3 No. Yards T No. Yards T 1 8 1 -1 UA-A Total 6-5 11 3-4 7 5-1 6 4-2 6 6 1:48 31:32 1:45 2 2:42	5 34 0 0 D Long D Long O 8 O 0 Sacks TFL O.O 0.O O.5 0.5 O.O 0.O O.O 1.O V-H O - 7 7 - 7 7 - 10 7 - 17 14 - 17
Punt Returns Kick Returns Booker, Quentin Winfrey, Tyrese Tackles Booker, Quentin Winfrey, Caleb Lewis, Octavius Olden, Jameron Otr Time 1st 06:37 00:32 2nd 06:45 02:59 3rd 09:18 4th 09:16	3 101 33.7 43 0 0 No. Yards TD Long No. Yards TD Long 4 75 0 26 1 12 0 12 UA-A Total Sacks TFL 13-2 15 0.0 0.0 9-4 13 0.0 1.0 5-3 8 0.0 1.0 4-1 5 0.0 0.0 Scoring Play ALCOA - Tyson, K'vaughn 16 yd run (Raccoving - Winfrey, Tyrese 50 yd pass from Lomax, Steath Alcoa - Rankin, Zeke 20 yd field goal, ALCOA - Russell, Walker 1 yd run (Rankcoving - Page, Cordarius 1 yd run (Coalland - Rodriquez, K. 0 yd fumble recoalland - Rodriguez, K. 0 yd	Rankin, Zeke Punt Returns Kick Returns Blankenship, T. Sankey, Ahmauud Tackles Warwick, Jack Maples, Davis Rodriquez, K. Carroll, Grey Inkin, Zeke kick), 5-6 rling (Cook, Arbrey kick), 7-78 in, Zeke kick), 4-52 ok, Arbrey kick), 7-72 overy (Rankin, Zeke k	2 65 32.3 No. Yards T No. Yards T 1 8 1 -1 UA-A Total 6-5 11 3-4 7 5-1 6 4-2 6 6 1: 48 31:32 1: 45 2 2: 42 ick)	5 34 0 0 D Long D Long O 8 O 0 Sacks TFL O.O 0.O O.5 0.5 O.O 0.O O.O 1.O V-H O - 7 7 - 7 7 - 10 7 - 17 14 - 17 14 - 24
Punt Returns Kick Returns Booker, Quentin Winfrey, Tyrese Tackles Booker, Quentin Winfrey, Caleb Lewis, Octavius Olden, Jameron Otr Time 1st 06:37 00:32 2nd 06:45 02:59 3rd 09:18 4th 09:16 02:13	3 101 33.7 43 0 0 No. Yards TD Long No. Yards TD Long 4 75 0 26 1 12 0 12 UA-A Total Sacks TFL 13-2 15 0.0 0.0 9-4 13 0.0 1.0 5-3 8 0.0 1.0 4-1 5 0.0 0.0 Scoring Play ALCOA - Tyson, K'vaughn 16 yd run (Raccoving - Winfrey, Tyrese 50 yd pass from Lomax, Sternam Alcom - Russell, Walker 1 yd run (Rank COVING - Page, Cordarius 1 yd run (Com Alcom - Rodriquez, K. 0 yd fumble reccom Alcom - Rodriquez, K. 2 yd run (Rankin)	Rankin, Zeke Punt Returns Kick Returns Blankenship, T. Sankey, Ahmauud Tackles Warwick, Jack Maples, Davis Rodriquez, K. Carroll, Grey Inkin, Zeke kick), 5-6 Irling (Cook, Arbrey kick), 7-78 In, Zeke kick), 4-52 In, Zeke kick), 4-52 In, Zeke kick), 7-72 In, Zeke kick), 1-2 Invery (Rankin, Zeke kick), 1-2 Invery (2 65 32.5 No. Yards T No. Yards T 1 8 1 -1 UA-A Total 6-5 11 3-4 7 5-1 6 4-2 6 6 1:48 31:32 1:45 2 2:42 ick) 5	5 34 0 0 D Long D Long O 8 O 0 Sacks TFL O.O 0.0 O.5 0.5 O.O 0.0 O.O 1.0 V-H O - 7 7 - 7 7 - 10 7 - 17 14 - 17 14 - 24 14 - 31
Punt Returns Kick Returns Booker, Quentin Winfrey, Tyrese Tackles Booker, Quentin Winfrey, Caleb Lewis, Octavius Olden, Jameron Otr Time 1st 06:37 00:32 2nd 06:45 02:59 3rd 09:18 4th 09:16	3 101 33.7 43 0 0 No. Yards TD Long No. Yards TD Long 4 75 0 26 1 12 0 12 UA-A Total Sacks TFL 13-2 15 0.0 0.0 9-4 13 0.0 1.0 5-3 8 0.0 1.0 4-1 5 0.0 0.0 Scoring Play ALCOA - Tyson, K'vaughn 16 yd run (Raccoving - Winfrey, Tyrese 50 yd pass from Lomax, Steath Alcoa - Rankin, Zeke 20 yd field goal, ALCOA - Russell, Walker 1 yd run (Rankcoving - Page, Cordarius 1 yd run (Coalland - Rodriquez, K. 0 yd fumble recoalland - Rodriguez, K. 0 yd	Rankin, Zeke Punt Returns Kick Returns Blankenship, T. Sankey, Ahmauud Tackles Warwick, Jack Maples, Davis Rodriquez, K. Carroll, Grey Inkin, Zeke kick), 5-6 Irling (Cook, Arbrey kick), 7-78 In, Zeke kick), 4-52 In, Zeke kick), 4-52 In, Zeke kick), 7-72 In, Zeke kick), 1-2 Invery (Rankin, Zeke kick), 1-2 Invery (2 65 32.5 No. Yards T No. Yards T 1 8 1 -1 UA-A Total 6-5 11 3-4 7 5-1 6 4-2 6 6 1:48 31:32 1:45 2 2:42 ick) 5	5 34 0 0 D Long D Long O 8 O 0 Sacks TFL O.O 0.0 O.5 0.5 O.O 0.0 O.O 1.0 V-H O - 7 7 - 7 7 - 10 7 - 17 14 - 17 14 - 24

2016 Class 3A State Football Playoffs

November 4 - December 3, 2016





Notes:

All times are local time. In the first and second rounds the higher seeded team shall be the host school. In the third round and semifinals in even-numbered years the bottom team in each bracket shall be the host team. If two teams from the same region meet in the third round, the team seeded higher in the region standings shall host.

ALCOA VS. LIBERTY MAGNET CLASS 3A PLAYOFFS



12/2/2016 Tucker Stadium - Cookeville, Tenn.

FINAL STATS

Alcoa (14-1)

45

Liberty Technology (12-3)

12

Alcoa (14-1) vs. Liberty Technology (12-3)
Date: 12/2/2016 • Site: Cookeville, Tenn. • Stadium: Tucker Stadium
Attendance: 0 • Start Time: 3:07 PM • Duration: 2:33

Scoring Summary(Final) Alcoa vs. Liberty Technology (12/2/2016 at Cookeville, Tenn.)

Alcoa (14-1) vs. Liberty Technology (12-3)

Date: 12/2/2016 • Site: Cookeville, Tenn. • Stadium: Tucker Stadium

Attendance: 0

Score by Quarters	1	2	3	4	Total
Alcoa	14	3	14	14	45
Liberty Technology	6	6	0	0	12

Qtr	Time	Scoring Play	V-H
1st	09:20	ALCOA - M. Salter 2 yd TD RUSH (KICK by B. Smith), 7-47 2:40	7-0
1st	06:37	ALCOA - Wright 21 yd TD RUSH (KICK by B. Smith), 2-19 0:46	14-0
1st	05:32	LIB - Ballard 32 yd TD RUSH 5-46 1:05	14-6
2nd	07:09	ALCOA - B. Smith 37 yd FG 9-48 5:09	17-6
2nd	01:17	LIB - Ballard 1 yd TD RUSH 12-58 5:52	17-12
3rd	06:01	ALCOA - Wright 72 yd TD RUSH (KICK by B. Smith), 5-82 2:03	24-12
3rd	00:20	ALCOA - Myers 6 yd TD RUSH (KICK by B. Smith), 8-42 3:55	31-12
4th	10:46	ALCOA - Ogle-Kellogg 70 yd TD PASS from Myers (KICK by B. Smith), 1-70 0:11	38-12
4th	06:08	ALCOA - McNear 2 yd TD RUSH (KICK by B. Smith), 6-66 2:59	45-12

Kickoff time: 3:07 PM • End of Game: 5:40 PM • Total elapsed time: 2:33 Officials: Referee: John Cook; Umpire: Gary Messer; Linesman: Jay Davis; Line judge: Eddie Golden; Back judge: Jared Mynatt; Field judge: J. Stringfield;

Side judge: Daryl Brown; Scorer: ; Temperature: • Wind: • Weather:

Team Statistics(Final) Alcoa vs. Liberty Technology (12/2/2016 at Cookeville, Tenn.)

	ALCOA	LIB
FIRST DOWNS	19	14
Rushing	16	7
Passing	2	6
Penalty	1	1
NET YARDS RUSHING	399	132
Rushing Attempts	46	39
Average Per Rush	8.7	3.4
Rushing Touchdowns	5	2
Yards Gained Rushing	407	165
Yards Lost Rushing	8	33
NET YARDS PASSING	81	86
Completions-Attempts-Int	2-5-0	7-16-1
Average Per Attempt	16.2	5.4
Average Per Completion	40.5	12.3
Passing Touchdowns	1	0
TOTAL OFFENSIVE YARDS	480	218
Total offensive plays	51	55
Average Gain Per Play	9.4	4.0
Fumbles: Number-Lost	0-0	0-0
Penalties: Number-Yards	8-65	6-52
PUNTS-YARDS	1-28	5-177
Average Yards Per Punt	28.0	35.4
Net Yards Per Punt	28.0	35.4
Inside 20	1	1
50+ Yards	0	1
Touchbacks	0	0
Fair catch	0	2 104
KICKOFFS-YARDS	8-406	3-104 34.7
Average Yards Per Kickoff Net Yards Per Kickoff	50.8 44.8	-7.7
Touchbacks	44.0	-7.7
Punt returns: Number-Yards-TD	0-0-0	0-0-0
Average Per Return	0-0-0	0-0-0
Kickoff returns: Number-Yards-TD	2-48-0	7-127-0
Average Per Return	24	18.1
Interceptions: Number-Yards-TD	1-0-0	0-0-0
Fumble Returns: Number-Yards	100	-
Miscellaneous Yards	0	0
Possession Time	23:15	24:45
1st Quarter	06:10	05:50
2nd Quarter	06:08	05:52
3rd Quarter	05:58	06:02
4th Quarter	04:59	07:01
Third-Down Conversions	4 of 9	3 of 12
Fourth-Down Conversions	2 of 2	2 of 3
Red Zone Scores-Chances	4 of 4	1 of 2
Touchdowns	3	1
Field Goals	1 of 1	0 of 0
Sacks By: Number-Yards	1-3	0-0
PAT Kicks	6-6	0-1
Field Goals	1 of 1	of
Points off turnovers	7	0

Individual Statistics(Final) Alcoa vs. Liberty Technology (12/2/2016 at Cookeville, Tenn.)

Alcoa

Rushing Gain Loss Net TD Lg No. Avg Wright 8.9 McNear 14.6 Myers 6.4 Tyson 18.7 M. Salter 4.6 Ogle-Kellogg McCord Totals 5 72 8.7

Passing	C-A-I	Yds	TD	Long	Sack
Myers	2-5-0	81	1	70	0
Totals	2-5-0	81	1	70	0

Receiving	No.	Yards	TD	Long	Tgt
Ogle-Kellogg	2	81	1	70	5
Totals	2	81	1	70	5

Punting	No.	Yds	Avg	Long	In20	TB
Ogle-Kellogg	1	28	28.0	28	1	0
Totals	1	28	28.0	28	1	0

	ı	Punt		K	ickoff		Int	ercep	t
Returns	No	Yds	Lg	No	Yds	Lg	No	Yds	Lg
Di. Johnson	0	0	0	1	24	24	0	0	0
Cox	0	0	0	0	0	0	1	0	0
Wright	0	0	0	1	24	24	0	0	0
Totals	0	0	0	2	48	24	1	0	0

Field goals	Qtr Time	Dist	Result
B. Smith	2nd 07:09	37 vards	good

Kickoffs	No.	Yards	Avg	ТВ	ОВ	
Rankin	1	42 yards	42	0	0	
B. Smith	7	364 vards	52	1	0	

All-purpose	Run	Rcv	KR	PR	IR	Total
Wright	161	0	24	0	0	185
Ogle-Kellogg	6	81	0	0	0	87
McNear	73	0	0	0	0	73
Myers	70	0	0	0	0	70

Liberty Technology

Rushing	No.	Gain	Loss	Net	TD	Lg	Avg
Ballard	12	90	3	87	2	32	7.3
Pewitte	7	31	0	31	0	13	4.4
Newble	18	44	20	24	0	11	1.3
Castille	1	0	4	-4	0	0	-4
TEAM	1	0	6	-6	0	0	-6
Totals	39	165	33	132	2	32	3.4

Passing	C-A-I	Yas	טו	Long	Sack
Newble	7-16-1	86	0	26	1
Totals	7-16-1	86	0	26	1
Receiving	No.	Yards	s TD	Long	Tgt
Castille	Δ	37	2 0	10	6

Receiving	No.	Yards	TD	Long	Tgt
Castille	4	32	0	10	6
Leasure	2	50	0	26	4
Wilder	1	4	0	4	2
Totals	7	86	0	26	15

Punting	No.	Yds	Avg	Long	In20	TB
Newble	1	41	41.0	41	0	0
Castille	4	136	34.0	53	1	0
Totals	5	177	35.4	53	1	0

	ı	Punt Kickoff			Intercept				
Returns	No	Yds	Lg	No	Yds	Lg	No	Yds	Lg
Long	0	0	0	2	62	41	0	0	0
Bush	0	0	0	3	37	23	0	0	0
Castille	0	0	0	2	28	15	0	0	0
Totals	0	0	0	7	127	41	0	0	0

ricia godio qui rinic Dist ricodit	Field goals	Qtr Time	Dist	Result
------------------------------------	-------------	----------	------	--------

Kickoffs	No.	Yards	Avg	TB	ОВ
Perez	3	104 yards	34.7	0	1

All-purpose	Run	Rcv	KR	PR	IR	Total
Ballard	87	0	0	0	0	87
Long	0	0	62	0	0	62
Castille	-4	32	28	0	0	56
Leasure	0	50	0	0	0	50

FUMBLES: Alcoa- . Liberty Technology- .

Defensive Statistics(Final) Alcoa vs. Liberty Technology (12/2/2016 at Cookeville, Tenn.)

# Alcoa	Solo	Ast	Total	Sacks-Yds	TFL-Yds	FF	FR-Yds	Int-Yds	BrUp	Blks	QBH
14 Cox	6	3	9	-	-	-	-	1-0	-	-	_
23 Warwick	8	1	9	-	=	-	-	=	-	-	1
44 Ray	3	4	7	-	2.0-3	-	-	-	-	-	-
21 T. Woody	6	0	6	-	-	-	-	-	-	-	1
40 Maples	3	1	4	-	-	-	-	-	-	-	-
6 Rodriguez	2	1	3	-	1.5-8	-	-	-	-	-	-
9 Di. Johnson	3	0	3	-	1.0-2	-	-	-	-	-	-
45 Dunkin	2	1	3	1.0-3	2.5-7	-	-	-	-	-	1
4 C. Woody	2	0	2	-	1.0-7	-	-	-	-	-	-
7 Walden	1	1	2	-	=	-	-	=	-	-	-
11 Ogle-Kellogg	2	0	2	-	-	-	-	-	-	-	-
58 McKeehan	1	0	1	-	-	-	-	-	-	-	-
Totals	39	12	51	1-3	8.0-27	0	0-0	1-0	0	0	3

# Liberty Technology	Solo	Ast	Total	Sacks-Yds	TFL-Yds	FF	FR-Yds	Int-Yds	BrUp	Blks	QBH
3 Long	6	2	8	-	-	-	-	-	-	-	
11 Montague	6	0	6	=	-	-	-	=	1	-	-
12 Dunlap	4	2	6	-	-	-	-	-	-	-	-
20 Ballard	3	2	5	=	1.0-3	-	-	-	-	-	-
21 I. Thomas	4	1	5	-	-	-	-	-	-	-	_
5 Bush	3	1	4	=	=	-	-	-	-	-	-
18 Castille	4	0	4	-	-	-	-	-	-	-	_
1 E. Harris	3	0	3	=	=	-	-	-	-	-	-
51 Fitzhugh	3	0	3	-	-	-	-	-	-	-	_
58 Brown	2	0	2	=	2.0-5	-	-	-	-	-	2
6 Holliman	1	0	1	-	-	-	-	-	-	-	_
13 Newble	1	0	1	-	-	-	-	-	-	-	-
Totals	40	8	48	0-0	3.0-8	0	0-0	0-0	1	0	2

Participation Report(Final) Alcoa vs. Liberty Technology (12/2/2016 at Cookeville, Tenn.)

Alcoa

Liberty Technology

Pos	##	OFFENSE	Pos	##	OFFENSE	
Pos	##	DEFENSE	Pos	##	DEFENSE	

Alcoa: 2-Tyson; 4-C. Woody; 6-Rodriguez; 7-Walden; 9-Di. Johnson; 11-Ogle-Kellogg; 13-Myers; 14-Cox; 21-T. Woody; 23-Warwick; 25-McCord; 30-Wright; 33-M. Salter; 34-McNear; 40-Maples; 44-Ray; 45-Dunkin; 58-McKeehan; 94-Rankin; 96-B. Smith;

Liberty Technology: 1-E. Harris; 3-Long; 5-Bush; 6-Holliman; 9-Pewitte; 11-Montague; 12-Dunlap; 13-Newble; 15-Wilder; 17-Perez; 18-Castille; 20-Ballard; 21-I. Thomas; 22-Leasure; 51-Fitzhugh; 58-Brown;

Drive Chart (By Team)(Final) Alcoa vs. Liberty Technology (12/2/2016 at Cookeville, Tenn.)

	Drive Started					Drive	Ended	Consumed		
Team	Qtr	Spot	Time	Obtained	Spot	Time	How lost	Pl-Yds	TOP	
ALCOA	1st	LIB47	12:00	КО	LIB00	09:20	*TD	7 - 47	2:40	
ALCOA	1st	LIB19	07:23	PUNT	LIB00	06:37	*TD	2 - 19	0:46	
ALCOA	1st	ALCOA41	05:32	KO	LIB36	03:06	PUNT	7 - 23	2:26	
ALCOA	1st	ALCOA32	00:18	PUNT	LIB20	07:09	*FG	9 - 48	5:09	
ALCOA	2nd	ALCOA35	01:17	KO	LIB44	00:00	HALF	4 - 21	1:17	
ALCOA	3rd	ALCOA18	08:04	DOWNS	LIB00	06:01	*TD	5 - 82	2:03	
ALCOA	3rd	LIB42	04:15	INT	LIB00	00:20	*TD	8 - 42	3:55	
ALCOA	4th	ALCOA30	10:57	PUNT	LIB00	10:46	*TD	1 - 70	0:11	
ALCOA	4th	ALCOA34	09:07	PUNT	LIB00	06:08	*TD	6 - 66	2:59	
ALCOA	4th	ALCOA01	01:49	PUNT	LIB30	00:00	HALF	3 - 69	1:49	

	1st	2nd	3rd	4th	1st	2nd	
Alcoa	Qtr	Qtr	Qtr	Qtr	Half	Half	Total
Time of possession	06:10	06:08	05:58	04:59	12:18	10:57	23:15
3rd down conversions	1-2	0-3	3-3	0-1	1-5	3-4	4-9
4th down conversions	0-0	1-1	0-0	1-1	1-1	1-1	2-2

			Drive St	arted		Drive Er	ided	Cons	sumed
Team	Qtr	Spot	Time	Obtained	Spot	Time	How lost	Pl-Yds	TOP
LIB	1st	LIB09	09:20	КО	LIB13	07:23	PUNT	3 - 4	1:57
LIB	1st	ALCOA46	06:37	KO	ALCOA00	05:32	*TD	5 - 46	1:05
LIB	1st	LIB08	03:06	PUNT	LIB27	00:18	PUNT	5 - 19	2:48
LIB	2nd	LIB42	07:09	KO	ALCOA00	01:17	*TD	12 - 58	5:52
LIB	3rd	LIB31	12:00	KO	ALCOA18	08:04	DOWNS	10 - 51	3:56
LIB	3rd	LIB20	06:01	KO	LIB34	04:15	INT	5 - 14	1:46
LIB	3rd	LIB22	00:20	KO	LIB31	10:57	PUNT	4 - 9	1:23
LIB	4th	LIB29	10:46	KO	LIB28	09:07	PUNT	31	1:39
LIB	4th	LIB18	06:08	KO	LIB46	01:49	PUNT	8 - 28	4:19

	1st	2nd	3rd	4th	1st	2nd	
Liberty Technology	Qtr	Qtr	Qtr	Qtr	Half	Half	Total
Time of possession	05:50	05:52	06:02	07:01	11:42	13:3	24:45
3rd down conversions	0-3	2-2	1-3	0-4	2-5	1-7	3-12
4th down conversions	1-1	0-0	0-1	1-1	1-1	1-2	2-3

Drive Chart (By Quarter)(Final) Alcoa vs. Liberty Technology (12/2/2016 at Cookeville, Tenn.)

			Drive Sta	arted		Drive En	Cons	Consumed		
Team	Qtr	Spot	Time	Obtained	Spot	Time	How lost	PI-Yds	TOP	
ALCOA	1st	LIB47	12:00	КО	LIB00	09:20	*TD	7 - 47	2:40	
LIB	1st	LIB09	09:20	KO	LIB13	07:23	PUNT	3 - 4	1:57	
ALCOA	1st	LIB19	07:23	PUNT	LIB00	06:37	*TD	2 - 19	0:46	
LIB	1st	ALCOA46	06:37	KO	ALCOA00	05:32	*TD	5 - 46	1:05	
ALCOA	1st	ALCOA41	05:32	KO	LIB36	03:06	PUNT	7 - 23	2:26	
LIB	1st	LIB08	03:06	PUNT	LIB27	00:18	PUNT	5 - 19	2:48	
ALCOA	1st	ALCOA32	00:18	PUNT	LIB20	07:09	*FG	9 - 48	5:09	
LIB	2nd	LIB42	07:09	KO	ALCOA00	01:17	*TD	12 - 58	5:52	
ALCOA	2nd	ALCOA35	01:17	KO	LIB44	00:00	HALF	4 - 21	1:17	
LIB	3rd	LIB31	12:00	KO	ALCOA18	08:04	DOWNS	10 - 51	3:56	
ALCOA	3rd	ALCOA18	08:04	DOWNS	LIB00	06:01	*TD	5 - 82	2:03	
LIB	3rd	LIB20	06:01	KO	LIB34	04:15	INT	5 - 14	1:46	
ALCOA	3rd	LIB42	04:15	INT	LIB00	00:20	*TD	8 - 42	3:55	
LIB	3rd	LIB22	00:20	KO	LIB31	10:57	PUNT	4 - 9	1:23	
ALCOA	4th	ALCOA30	10:57	PUNT	LIB00	10:46	*TD	1 - 70	0:11	
LIB	4th	LIB29	10:46	KO	LIB28	09:07	PUNT	31	1:39	
ALCOA	4th	ALCOA34	09:07	PUNT	LIB00	06:08	*TD	6 - 66	2:59	
LIB	4th	LIB18	06:08	KO	LIB46	01:49	PUNT	8 - 28	4:19	
ALCOA	4th	ALCOA01	01:49	PUNT	LIB30	00:00	HALF	3 - 69	1:49	

Play-by-Play Summary (1st quarter) Alcoa vs. Liberty Technology (12/2/2016 at Cookeville, Tenn.)

Alcoa captains: Myers, Robinson, Salter, Evans Liberty captains: Harris, Long, Castille, Hoyle

Liberty wins toss, defers to 2nd half, will defend south end zone

LIB ball on LIB40.

LIB Dali (on LIB4U.		
		Perez kickoff 31 yards to the ALCOA29, Wright return 24 yards to the LIB47 (Castille).	
1-10	LIB47	Myers rush for 6 yards to the LIB41 (Dunlap).	
2-4	LIB41	Wright rush for 8 yards to the LIB33, 1ST DOWN ALCOA (Bush).	R
1-10	LIB33	Wright rush for 1 yard to the LIB32 (I. Thomas).	
2-9	LIB32	Myers rush for 19 yards to the LIB13, 1ST DOWN ALCOA (Bush).	R
1-10	LIB13	PENALTY LIB offside (Bush) 5 yards to the LIB8.	
1-5	LIB08	Wright rush for no gain to the LIB8 (E. Harris).	
2-5	LIB08	Ogle-Kellogg rush for 6 yards to the LIB2, 1ST DOWN ALCOA (Long;Ballard).	R
1-0	LIB02	M. Salter rush for 2 yards to the LIB0, TOUCHDOWN, clock 09:20.	
1-0	LIB03	B. Smith kick attempt good.	

Alcoa 7, Liberty Technology 0

7 plays, 47 yards, 2:40

B. Smith kickoff 55 yards to the LIB5, Castille return 13 yards to the LIB18 (Maples), PENALTY LIB illegal block (4) 9 yards to the LIB9, 1st and 10, LIB ball on LIB9.

LIBERTY TECHNOLOGY drive start at 09:20.

1-10	LIB09	Newble rush for 1 yard to the LIB10 (Warwick).
2-9	LIB10	Newble rush for 4 yards to the LIB14 (T. Woody).
3-5	LIB14	Newble rush for loss of 1 yard to the LIB13 (Ray).
4-6	LIB13	Castille punt 6 yards to the LIB19, downed.

3 plays, 4 yards, 1:57

ALCOA drive start at 07:23.

1-10	LIB19	PENALTY ALCOA false start (82) 5 yards to the LIB24.	
1-15	LIB24	M. Salter rush for 3 yards to the LIB21 (E. Harris).	
2-12	LIB21	Wright rush for 21 yards to the LIB0, 1ST DOWN ALCOA, TOUCHDOWN, clock 06:37.	R
1-0	LIB03	B. Smith kick attempt good.	

Alcoa 14, Liberty Technology 0

2 plays, 19 yards, 0:46

B. Smith kickoff 42 yards to the LIB18, Bush return 23 yards to the LIB41 (Cox), PENALTY ALCOA face mask 13 yards to the ALCOA46, 1st and 10, LIB ball on ALCOA46.

R

LIBERTY TECHNOLOGY drive start at 06:37.

- 1-10 ALCOA46 Newble pass incomplete to Leasure.
- 2-10 ALCOA46 Newble rush for 4 yards to the ALCOA42 (Maples).
- 3-6 ALCOA42 Newble pass incomplete to Leasure.
- 4-6 ALCOA42 Newble pass complete to Castille for 10 yards to the ALCOA32, 1ST DOWN LIB.
- 1-10 ALCOA32 Ballard rush for 32 yards to the ALCOA0, 1ST DOWN LIB, TOUCHDOWN, clock 05:32.
- 1-0 ALCOA03 Perez kick attempt failed.

Alcoa 14, Liberty Technology 6

5 plays, 46 yards, 1:05

Perez kickoff 43 yards to the ALCOA17, Di. Johnson return 24 yards to the ALCOA41 (Castille).

ALCOA drive start at 05:32.

1-10	ALCOA41	Myers pass complete to Ogle-Kellogg for 11 yards to the LIB48, 1ST DOWN ALCOA (Long).	Ρ
1-10	LIB48	Myers rush for 9 yards to the LIB39 (Montague).	
2-1	LIB39	M. Salter rush for loss of 1 yard to the LIB40 (Brown).	
3-2	LIB40	M. Salter rush for 3 yards to the LIB37, 1ST DOWN ALCOA (Montague).	R
1-10	LIB37	Wright rush for 1 yard to the LIB36 (Fitzhugh).	
2-9	LIB36	Myers pass incomplete to Ogle-Kellogg, QB hurry by Brown.	
3-9	LIB36	Myers pass incomplete to Ogle-Kellogg (Montague).	
4-9	LIB36	Timeout Liberty Technology, clock 03:15.	
4-9	LIB36	Ogle-Kellogg punt 28 yards to the LIB8, out-of-bounds.	
		7 plays, 23 yards, 2:26	

LIBERTY TECHNOLOGY drive start at 03:06.

LIBEKIT	IECHNOL	OGY drive start at 03:06.	
1-10	LIB08	Pewitte rush for 8 yards to the LIB16 (Warwick).	
2-2	LIB16	Newble rush for 3 yards to the LIB19, 1ST DOWN LIB (Warwick).	R
1-10	LIB19	Pewitte rush for 3 yards to the LIB22 (Maples).	
2-7	LIB22	Pewitte rush for 3 yards to the LIB25 (Warwick).	
3-4	LIB25	Ballard rush for 2 yards to the LIB27 (Walden).	
4-2	LIB27	Newble punt 41 yards to the ALCOA32, downed.	
		5 plays, 19 yards, 2:48	

ALCOA drive start at 00:18.

1-10 ALCOA32 Ogle-Kellogg rush for no gain to the ALCOA32, PENALTY ALCOA holding (A. Salter) 13 yards to the ALCOA19, NO PLAY.

END OF 1st QUARTER: Alcoa 14, Liberty Technology 6

		Time	1:	1st Downs			Conve	rsions			
Quarter Summary	Score	Poss	R	Ρ	X	Т	3rd	4th	Rushing	Passing	Penalties
Alcoa	14	06:10	5	1	0	6	1-2	0-0	13-78	1-3-0-11	3-31
Liberty Technology 6 05:50		2	1	0	3	0-3	1-1	10-59	1-3-0-10	2-14	

Quickie Statistics (1st Quarter only) Alcoa vs. Liberty Technology (12/2/2016 at Cookeville, Tenn.)

ALCOA	LIB
14	6
6	3
13-78	10-59
11	10
3-1-0	3-1-0
16-89	13-69
0-0	0-0
0-0	0-0
2-48	2-36
0-0	0-0
1-28.0	2-23.5
0-0	0-0
3-31	2-14
06:10	05:50
1-2	0-3
0-0	1-1
	14 6 13-78 11 3-1-0 16-89 0-0 2-48 0-0 1-28.0 0-0 3-31 06:10 1-2

berty Technology

Rushing	No.	Gain	Loss	Net	TD	Avg	Lg	Rushing	No.	Gain	Loss	Net	TD	Avg	Lg
Wright	5	31	0	31	1	6.2	21	Ballard	2	34	0	34	1	17	32
Myers	3	34	0	34	0	11.3	19	Pewitte	3	14	0	14	0	4.7	8
								Newble	5	12	-1	11	0	2.2	4
Passing		C-A-I	Yds	TD	Lg	S	ack	Passing		C-A-I	Yds	TD	Lg	S	Sack
Myers		1-3-0	11	0	11		0	Newble		1-3-0	10	0	10		0
Receiving		No	. Y	ards	TD	Tgt	Lg	Receiving		No.	Yar	ds	TD	Tgt	Lg
Ogle-Kellogg			1	11	0	3	11	Castille		1		10	0	1	10
3								Leasure		0		0	0	2	
Punting		No.	Yds	Avg	Lng	In20	тв	Punting	No	. Yds	Avg	ı Lı	ng	In20	ТВ
Ogle-Kellogg		1	28	28.0	28	1	0	Newble	1	41	41.0) 4	41	0	0
- 33								Castille	1	. 6	6.0	1	6	0	0

Punt Returns	No.	Yards	TD	Lg	Punt Returns	No.	Yards	TD	Lg
Kick Returns	No.	Yards	TD	Lg	Kick Returns	No.	Yards	TD	Lg
Di. Johnson	1	24	0	24	Bush	1	23	0	23
Wright	1	24	0	24	Castille	1	13	0	13

Tackles	UA-A	Total	Sacks	TFL	Tackles	UA-A	Total	Sacks	TFL
Cox	1-0	1.0	0.0	0.0	Long	1-1	1.5	0.0	0.0
Warwick	4-0	4.0	0.0	0.0	Montague	2-0	2.0	0.0	0.0
Ray	1-0	1.0	0.0	1.0	Dunlap	1-0	1.0	0.0	0.0
T. Woody	1-0	1.0	0.0	0.0	Ballard	0-1	0.5	0.0	0.0

Qtr	Time	Scoring Play	V-H
1st	09:20	ALCOA - M. Salter 2 yd TD RUSH (KICK by B. Smith), 7-47 2:40	7-0
1st	06:37	ALCOA - Wright 21 yd TD RUSH (KICK by B. Smith), 2-19 0:46	14-0
1ct	05.33	UR - Ballard 32 vd TD BUSH 5-46 1:05	1/1-6

Play-by-Play Summary (2nd quarter) Alcoa vs. Liberty Technology (12/2/2016 at Cookeville, Tenn.)

1-23 2-20 3-20	ALCOA19 ALCOA22 ALCOA22	Start of 2nd quarter, clock 12:00. Myers rush for 3 yards to the ALCOA22 (Dunlap). Myers rush for no gain to the ALCOA22 (Ballard). Timeout Alcoa, clock 10:30. Weight with for 0 yards to the ALCOA21 (F. Harris).	
	ALCOA22	Wright rush for 9 yards to the ALCOA31 (E. Harris).	_
4-11	ALCOA31	Ogle-Kellogg pass incomplete to Hodge (Holliman), PENALTY LIB pass interference (Bush) 15 yards to the	Е
		ALCOA46, 1ST DOWN ALCOA, NO PLAY.	
1-10	ALCOA46	Myers rush for 16 yards to the LIB38, 1ST DOWN ALCOA (Ballard).	R
1-10	LIB38	PENALTY LIB false start (Brown) 5 yards to the LIB33.	
1-5	LIB33	Wright rush for 8 yards to the LIB25, 1ST DOWN ALCOA (Montague).	R
1-10	LIB25	Wright rush for no gain to the LIB25 (Long;Ballard).	
2-10	LIB25	Myers rush for 4 yards to the LIB21 (Montague).	
3-6	LIB21	Wright rush for 1 yard to the LIB20 (Long).	
4-5	LIB20	Timeout Alcoa, clock 07:14.	
4-5	LIB20	B. Smith field goal attempt from 37 GOOD, clock 07:09.	
	LIBEO	5. Sina Held god dicempt hom 57 Good, crock 67 Go.	

Alcoa 17, Liberty Technology 6

9 plays, 48 yards, 5:09

B. Smith kickoff 59 yards to the LIB1, Long return 41 yards to the LIB42 (Warwick).

1-10 LIB42 Newble rush for 6 yards to the LIB48 (Cox).

LIBERTY TECHNOLOGY drive start at 07:09, LIB ball on LIB42.

2-4	LIB42	Ballard rush for 10 yards to the ALCOA48, 1ST DOWN LIB (T. Woody).	R
1-10	ALCOA48	Newble rush for 1 yard to the ALCOA47 (Ogle-Kellogg).	
2-9	ALCOA47	TEAM rush for loss of 6 yards to the LIB47.	
3-15	LIB47	Castille pass incomplete to Wilder, PENALTY ALCOA pass interference (Hodge) 15 yards to the ALCOA38, 1ST	E

DOWN LIB, NO PLAY. 1-10 ALCOA38 Ballard rush for 2 yards to the ALCOA36 (Walden;Ray).

2-8 ALCOA36 Ballard rush for 2 yards to the ALCOA34 (Ray).

3-6 ALCOA34 Newble pass complete to Castille for 8 yards to the ALCOA26, 1ST DOWN LIB.

1-10 ALCOA26 Newble rush for 5 yards to the ALCOA21 (Cox;Ray).

2-5 ALCOA21 Ballard rush for no gain to the ALCOA21 (T. Woody).

3-5 ALCOA21 Newble rush for 8 yards to the ALCOA13 (C. Woody), PENALTY LIB holding (Harrison) 13 yards to the ALCOA34, NO PLAY.

3-18 ALCOA34 PENALTY ALCOA offside 5 yards to the ALCOA29.

3-13 ALCOA29 Newble pass complete to Leasure for 26 yards to the ALCOA3, 1ST DOWN LIB (C. Woody).

1-0 ALCOA03 Newble rush for 2 yards to the ALCOA1 (Cox;Ray).

2-0 ALCOA01 Ballard rush for 1 yard to the ALCOA0, TOUCHDOWN, clock 01:17.

1-0 ALCOA03 Ballard rush attempt failed.

Alcoa 17, Liberty Technology 12

Ρ

R

12 plays, 58 yards, 5:52

Perez kickoff 30 yards to the ALCOA30, out-of-bounds, ALCOA ball on ALCOA35.

ALCOA drive start at 01:17.

1-10 ALCOA35 Myers pass incomplete to Ogle-Kellogg, QB hurry by Brown.

2-10 ALCOA35 Wright rush for loss of 4 yards to the ALCOA31 (Brown).

3-14 ALCOA31 Wright rush for 13 yards to the ALCOA44 (I. Thomas).

4-1 ALCOA44 Wright rush for 12 yards to the LIB44, 1ST DOWN ALCOA (Castille).

1-10 LIB44 End of half, clock 00:00.

4 plays, 21 yards, 1:17

END OF 2nd QUARTER: Alcoa 17, Liberty Technology 12

		Time	1:	st D	owi	ns	Conve	rsions			
Quarter Summary	Score	Poss	R	Ρ	X	T	3rd	4th	Rushing	Passing	Penalties
Alcoa	3	06:08	3	0	1	4	0-3	1-1	11-62	0-1-0-0	2-20
Liberty Technology	6	05:52	1	2	1	4	2-2	0-0	10-23	2-2-0-34	3-33

Quickie Statistics (Halftime Cumulative) Alcoa vs. Liberty Technology (12/2/2016 at Cookeville, Tenn.)

	ALCOA	LIB
Score	17	12
FIRST DOWNS	10	7
RUSHES-YARDS (NET)	24-140	20-82
PASSING-YARDS (NET)	11	44
Passes Att-Comp-Int	4-1-0	5-3-0
TOTAL OFFENSE PLAYS-YARDS	28-151	25-126
Fumble Returns-Yards	0-0	0-0
Punt Returns-Yards	0-0	0-0
Kickoff Returns-Yards	2-48	3-77
Interception Returns-Yards	0-0	0-0
Punts (Number-Avg)	1-28	2-23.5
Fumbles-Lost	0-0	0-0
Penalties-Yards	5-51	5-47
Possession Time	12:18	11:42
Third-Down Conversions	1-5	2-5
Fourth-Down Conversions	1-1	1-1

Αl	coa	١
A	CUa	ı

Alcoa							Liberty Te	chno	logy					
Rushing	No. Ga	in Los	s Net	TD	Lg	Avg	Rushing	No.	Gain	Loss	Net	TD	Lg	Ave
Wright	12	74 -	-4 70	0	21	5.8	Ballard	7	49	0	49	0	32	-
Myers	7	57	0 57	0	19	8.1	Pewitte	3	14	0	14	0	8	4.7
							Newble	9	26	-1	25	0	6	2.8
Passing	C-A	-I Yd	ls TD) Lg	9	Sack	Passing		C-A-I	Yds	TD	Lg		Sack
Myers	1-4	-0 1	L1 C) 11		0	Newble		3-5-0	44	0	26		C
Receiving		No.	Yds	TD	Tgt	Lg	Receiving		No.	Yds	т	D	Tgt	Lg
Ogle-Kellogg		1	11	0	4	11	Castille		2	18		0	2	10
							Leasure		1	26		0	3	26
Punting	N	o. Yds	Avg	Lg	In20	тв	Punting	No	. Yds	Avg	j L	g	In20	TE
Ogle-Kellogg		1 28	28.0	28	1	0	Newble		1 41	41.0) 4:	1	0	C
							Castille		1 6	6.0) (6	0	0
Punt Returns		No.	Y	′ards	TD	Lg	Punt Returns			No.	Ya	ırds	TD	Lg
Kick Returns		No.	Y	′ards	TD	Lg	Kick Returns			No.	Ya	rds	TD	Lg
Di. Johnson		1		24	0	24	Long			1		41	0	41
Wright		1		24	0	24	Bush			1		23	0	23
							Castille			1		13	0	13
Tackles	UA-A	т	otal	Sa	cks	TFL	Tackles	U	A-A	Tota	l	Sac	cks	TFL
Cox		-2	3.0		0.0	0.0	Long		2-2	3.0			0.0	0.0
Warwick		-0	5.0		0.0	0.0	Montague		4-0	4.0			0.0	0.0
Ray		-3	3.5		0.0	1.0	Dunlap		2-0	2.0			0.0	0.0
T. Woody	3	-0	3.0		0.0	0.0	Ballard		2-2	3.0)		0.0	0.0
	coring Play	ltor 2 vd	TO DITE	<u>וו (גוכ</u>	V hv B	Smith)	7 47 2:40							/-H 7-0
	LCOA - M. 30 LCOA - Wrig													.4-0
1st 05:32 LI	B - Ballard 3	2 yd ŤD F	RUSH 5-4	46 1:05		,, _							1	4-6
	LCOA - B. Sn													.7-6 7-12
2nd 01:17 LI	B - Ballard 1	yu ID K	اادر	2.52 ن									Ι,	,-12

Quickie Statistics (2nd Quarter only) Alcoa vs. Liberty Technology (12/2/2016 at Cookeville, Tenn.)

	ALCOA	LIB
Score	3	6
FIRST DOWNS	4	4
RUSHES-YARDS (NET)	11-62	10-23
PASSING-YARDS (NET)	0	34
Passes Att-Comp-Int	1-0-0	2-2-0
TOTAL OFFENSE PLAYS-YARDS	12-62	12-57
Fumble Returns-Yards	0-0	0-0
Punt Returns-Yards	0-0	0-0
Kickoff Returns-Yards	0-0	1-41
Interception Returns-Yards	0-0	0-0
Punts (Number-Avg)	-	-
Fumbles-Lost	0-0	0-0
Penalties-Yards	2-20	3-33
Possession Time	06:08	05:52
Third-Down Conversions	0-3	2-2
Fourth-Down Conversions	1-1	0-0

Alcoa								Liberty Te	chno	logy					
Rushing	No.	Gain	Loss	Net	TD	Avg	Lg	Rushing	No.	Gain	Loss	Net	TD	Avg	Lg
Wright	7	43	-4	39	0	5.6	13	Ballard	5	15	0	15	1	3	10
Myers	4	23	0	23	0	5.8	16	Newble	4	14	0	14	0	3.5	6
Passing		C-A-I	Yds	TD	Lg	S	ack	Passing		C-A-I	Yds	TD	Lg	9	Sack
Myers		0-1-0	0	0			0	Newble		2-2-0	34	0	26		0
Receiving		No.	Yar	ds	TD	Tgt	Lg	Receiving		No.	Yar	ds	TD	Tgt	Lg
Ogle-Kellogg		0		0	0	1		Castille		1		8	0	1	8
								Leasure		1	:	26	0	1	26
Punting	No	. Yds	Avg	Ln	ıg	In20	тв	Punting	No	. Yds	Avg	Lı	ng	In20	ТВ
Punt Returns			No.	v.			_						_		
			NO.	16	ards	TD	Lg	Punt Returns			No.	Y	ards	TD	Lg
Kick Returns			No.		ards ards	TD	<u>Lg</u> Lg	Funt Returns Kick Returns			No.		ards ards	TD TD	
Kick Returns			-												Lg Lg 41
Kick Returns Tackles	U	A-A	-	Ya		TD		Kick Returns	U	IA-A	No.	Y	ards	TD	Lg
Tackles Cox	U	1-2	No. Tota	Ya I	ards Sac	TD cks 0.0	Lg	Kick Returns Long	U	1-1	No. 1 Tota 1.	Y a al 5	ards 41 Sac	7D 0 cks	Lg
Tackles Cox Warwick	U	1-2 1-0	No. Tota 2.0 1.0	Ya	ards Sac	TD :ks 0.0 0.0	TFL 0.0 0.0	Kick Returns Long Tackles Long Montague	U	1-1 2-0	No. 1 Tota 1. 2.0	Y 3	ards 41 Sac	TD 0	Lg 41 TFL 0.0 0.0
Tackles Cox Warwick Ray	U	1-2 1-0 1-3	No. Tota 2.0 1.0 2.5	Y 6	ards Sac	TD :ks 0.0 0.0 0.0	TFL 0.0 0.0 0.0	Kick Returns Long Tackles Long Montague Dunlap	U	1-1 2-0 1-0	No. 1 Tota 1. 2.0	Y 2	ards 41 Sac	TD 0 cks 0.0 0.0 0.0 0.0	Lg 41 TFL 0.0 0.0 0.0
Tackles Cox Warwick Ray T. Woody		1-2 1-0 1-3 2-0	No. Tota 2.0 1.0	Y 6	ards Sac	TD :ks 0.0 0.0	TFL 0.0 0.0	Kick Returns Long Tackles Long Montague	U	1-1 2-0	No. 1 Tota 1. 2.0	Y 2	ards 41 Sac	TD 0	TFL 0.0 0.0 0.0 0.0
Tackles Cox Warwick Ray T. Woody	coring	1-2 1-0 1-3 2-0	No. Tota 2.0 1.0 2.5 2.0	Ya	ards Sac	TD :ks 0.0 0.0 0.0	TFL 0.0 0.0 0.0	Kick Returns Long Tackles Long Montague Dunlap	U	1-1 2-0 1-0	No. 1 Tota 1. 2.0	Y 2	ards 41 Sac	TD 0 cks 0.0 0.0 0.0 0.0	Lg 41 TFL 0.0 0.0 0.0 0.0

Play-by-Play Summary (3rd quarter) Alcoa vs. Liberty Technology (12/2/2016 at Cookeville, Tenn.)

	LIB44 ball on ALCC	Start of 3rd quarter, clock 12:00. 200.	
		B. Smith kickoff 43 yards to the LIB17, Bush return 14 yards to the LIB31 (Cox; Warwick).	
		OGY drive start at 12:00.	_
	LIB31	Pewitte rush for 13 yards to the LIB44, 1ST DOWN LIB (Ogle-Kellogg).	R
	LIB44	Pewitte rush for 1 yard to the LIB45 (McKeehan).	Б.
2-9	LIB45	Newble rush for 11 yards to the ALCOA44, 1ST DOWN LIB (Cox).	R
	ALCOA44 ALCOA44	Pewitte rush for no gain to the ALCOA44 (Maples;Ray). Newble rush for no gain to the ALCOA44 (T. Woody).	
		Newble pass complete to Leasure for 24 yards to the ALCOA20, 1ST DOWN LIB (Di. Johnson).	Р
		Ballard rush for loss of 2 yards to the ALCOA22 (Ray).	•
		Newble pass incomplete to Castille, QB hurry by Warwick.	
		Newble pass incomplete to Mart. Cole.	
4-12		Newble rush for 11 yards to the ALCOA11 (C. Woody), PENALTY ALCOA delay of game 4 yards to the ALCOA18, NO PLAY.	
4-8	ALCOA18	Newble pass incomplete to Mart. Cole, QB hurry by T. Woody. 10 plays, 51 yards, 3:56	
	drive start		
		Wright rush for 9 yards to the ALCOA27 (Holliman).	
2-1		Wright rush for no gain to the ALCOA27 (I. Thomas; Dunlap).	
3-1		Wright rush for 4 yards to the ALCOA31, 1ST DOWN ALCOA (Dunlap).	R
		Myers rush for loss of 3 yards to the ALCOA28 (Ballard). Wright rush for 72 yards to the LIB0, 1ST DOWN ALCOA, TOUCHDOWN, clock 06:01.	R
1-0	LIB03	B. Smith kick attempt good.	I.
1-0	LIBOS	B. Shilet Rick detempt good.	
		Alcoa 24, Liberty Technology 12	
		5 plays, 82 yards, 2:03	
		5 plays, 62 yards, 2.05	
		B. Smith kickoff 60 yards to the LIBO, touchback.	
LIBERT	Y TECHNOI	.OGY drive start at 06:01.	
	LIB20	Pewitte rush for 3 yards to the LIB23 (Warwick).	
2-7	LIB23	Newble pass complete to Castille for 9 yards to the LIB32, 1ST DOWN LIB (Cox).	Р
	LIB32	Newble rush for 2 yards to the LIB34 (T. Woody).	
2-8	LIB34	Newble pass incomplete to Castille.	
3-8	LIB34	Newble pass intercepted by Cox at the LIB42, Cox return 0 yards to the LIB42.	
		5 plays, 14 yards, 1:46	
A1.COA	duite atau	+ 04-1E	
	drive start	PENALTY ALCOA false start (Perkins) 5 yards to the LIB47.	
	IIR47		
	LIB47 LIB36	M. Salter rush for 11 yards to the LIB36 (Bush;Dunlap).	
2-4	LIB36	M. Salter rush for 11 yards to the LIB36 (Bush;Dunlap). Myers rush for 1 yard to the LIB35 (Fitzhugh).	R
2-4 3-3	LIB36 LIB35	M. Salter rush for 11 yards to the LIB36 (Bush;Dunlap).Myers rush for 1 yard to the LIB35 (Fitzhugh).Wright rush for 5 yards to the LIB30, 1ST DOWN ALCOA (Newble).	R
2-4 3-3 1-10	LIB36	M. Salter rush for 11 yards to the LIB36 (Bush;Dunlap). Myers rush for 1 yard to the LIB35 (Fitzhugh). Wright rush for 5 yards to the LIB30, 1ST DOWN ALCOA (Newble). Timeout Alcoa, clock 02:27.	R
2-4 3-3 1-10	LIB36 LIB35 LIB30	M. Salter rush for 11 yards to the LIB36 (Bush;Dunlap).Myers rush for 1 yard to the LIB35 (Fitzhugh).Wright rush for 5 yards to the LIB30, 1ST DOWN ALCOA (Newble).	R R
2-4 3-3 1-10 1-10	LIB36 LIB35 LIB30 LIB30 LIB21	M. Salter rush for 11 yards to the LIB36 (Bush;Dunlap). Myers rush for 1 yard to the LIB35 (Fitzhugh). Wright rush for 5 yards to the LIB30, 1ST DOWN ALCOA (Newble). Timeout Alcoa, clock 02:27. Myers rush for 9 yards to the LIB21 (Montague). M. Salter rush for 8 yards to the LIB13, 1ST DOWN ALCOA (Long). M. Salter rush for 6 yards to the LIB7 (Castille).	
2-4 3-3 1-10 1-10 2-1 1-10 2-4	LIB36 LIB35 LIB30 LIB30 LIB21 LIB13 LIB07	M. Salter rush for 11 yards to the LIB36 (Bush;Dunlap). Myers rush for 1 yard to the LIB35 (Fitzhugh). Wright rush for 5 yards to the LIB30, 1ST DOWN ALCOA (Newble). Timeout Alcoa, clock 02:27. Myers rush for 9 yards to the LIB21 (Montague). M. Salter rush for 8 yards to the LIB13, 1ST DOWN ALCOA (Long). M. Salter rush for 6 yards to the LIB7 (Castille). Wright rush for 1 yard to the LIB6 (I. Thomas).	R
2-4 3-3 1-10 1-10 2-1 1-10 2-4 3-3	LIB36 LIB35 LIB30 LIB30 LIB21 LIB13 LIB07 LIB06	M. Salter rush for 11 yards to the LIB36 (Bush;Dunlap). Myers rush for 1 yard to the LIB35 (Fitzhugh). Wright rush for 5 yards to the LIB30, 1ST DOWN ALCOA (Newble). Timeout Alcoa, clock 02:27. Myers rush for 9 yards to the LIB21 (Montague). M. Salter rush for 8 yards to the LIB13, 1ST DOWN ALCOA (Long). M. Salter rush for 6 yards to the LIB7 (Castille). Wright rush for 1 yard to the LIB6 (I. Thomas). Myers rush for 6 yards to the LIB0, 1ST DOWN ALCOA, TOUCHDOWN, clock 00:20.	
2-4 3-3 1-10 1-10 2-1 1-10 2-4	LIB36 LIB35 LIB30 LIB30 LIB21 LIB13 LIB07	M. Salter rush for 11 yards to the LIB36 (Bush;Dunlap). Myers rush for 1 yard to the LIB35 (Fitzhugh). Wright rush for 5 yards to the LIB30, 1ST DOWN ALCOA (Newble). Timeout Alcoa, clock 02:27. Myers rush for 9 yards to the LIB21 (Montague). M. Salter rush for 8 yards to the LIB13, 1ST DOWN ALCOA (Long). M. Salter rush for 6 yards to the LIB7 (Castille). Wright rush for 1 yard to the LIB6 (I. Thomas).	R
2-4 3-3 1-10 1-10 2-1 1-10 2-4 3-3	LIB36 LIB35 LIB30 LIB30 LIB21 LIB13 LIB07 LIB06	M. Salter rush for 11 yards to the LIB36 (Bush;Dunlap). Myers rush for 1 yard to the LIB35 (Fitzhugh). Wright rush for 5 yards to the LIB30, 1ST DOWN ALCOA (Newble). Timeout Alcoa, clock 02:27. Myers rush for 9 yards to the LIB21 (Montague). M. Salter rush for 8 yards to the LIB13, 1ST DOWN ALCOA (Long). M. Salter rush for 6 yards to the LIB7 (Castille). Wright rush for 1 yard to the LIB6 (I. Thomas). Myers rush for 6 yards to the LIB0, 1ST DOWN ALCOA, TOUCHDOWN, clock 00:20. B. Smith kick attempt good.	R
2-4 3-3 1-10 1-10 2-1 1-10 2-4 3-3	LIB36 LIB35 LIB30 LIB30 LIB21 LIB13 LIB07 LIB06	M. Salter rush for 11 yards to the LIB36 (Bush;Dunlap). Myers rush for 1 yard to the LIB35 (Fitzhugh). Wright rush for 5 yards to the LIB30, 1ST DOWN ALCOA (Newble). Timeout Alcoa, clock 02:27. Myers rush for 9 yards to the LIB21 (Montague). M. Salter rush for 8 yards to the LIB13, 1ST DOWN ALCOA (Long). M. Salter rush for 6 yards to the LIB7 (Castille). Wright rush for 1 yard to the LIB6 (I. Thomas). Myers rush for 6 yards to the LIB0, 1ST DOWN ALCOA, TOUCHDOWN, clock 00:20. B. Smith kick attempt good.	R
2-4 3-3 1-10 1-10 2-1 1-10 2-4 3-3	LIB36 LIB35 LIB30 LIB30 LIB21 LIB13 LIB07 LIB06	M. Salter rush for 11 yards to the LIB36 (Bush;Dunlap). Myers rush for 1 yard to the LIB35 (Fitzhugh). Wright rush for 5 yards to the LIB30, 1ST DOWN ALCOA (Newble). Timeout Alcoa, clock 02:27. Myers rush for 9 yards to the LIB21 (Montague). M. Salter rush for 8 yards to the LIB13, 1ST DOWN ALCOA (Long). M. Salter rush for 6 yards to the LIB7 (Castille). Wright rush for 1 yard to the LIB6 (I. Thomas). Myers rush for 6 yards to the LIB0, 1ST DOWN ALCOA, TOUCHDOWN, clock 00:20. B. Smith kick attempt good.	R
2-4 3-3 1-10 1-10 2-1 1-10 2-4 3-3 1-0	LIB36 LIB35 LIB30 LIB30 LIB21 LIB13 LIB07 LIB06 LIB03	M. Salter rush for 11 yards to the LIB36 (Bush;Dunlap). Myers rush for 1 yard to the LIB35 (Fitzhugh). Wright rush for 5 yards to the LIB30, 1ST DOWN ALCOA (Newble). Timeout Alcoa, clock 02:27. Myers rush for 9 yards to the LIB21 (Montague). M. Salter rush for 8 yards to the LIB13, 1ST DOWN ALCOA (Long). M. Salter rush for 6 yards to the LIB7 (Castille). Wright rush for 1 yard to the LIB6 (I. Thomas). Myers rush for 6 yards to the LIB0, 1ST DOWN ALCOA, TOUCHDOWN, clock 00:20. B. Smith kick attempt good. Alcoa 31, Liberty Technology 12 8 plays, 42 yards, 3:55 B. Smith kickoff 53 yards to the LIB7, Castille return 15 yards to the LIB22 (Warwick).	R
2-4 3-3 1-10 1-10 2-1 1-10 2-4 3-3 1-0	LIB36 LIB35 LIB30 LIB30 LIB21 LIB13 LIB07 LIB06 LIB03	M. Salter rush for 11 yards to the LIB36 (Bush;Dunlap). Myers rush for 1 yard to the LIB35 (Fitzhugh). Wright rush for 5 yards to the LIB30, 1ST DOWN ALCOA (Newble). Timeout Alcoa, clock 02:27. Myers rush for 9 yards to the LIB21 (Montague). M. Salter rush for 8 yards to the LIB13, 1ST DOWN ALCOA (Long). M. Salter rush for 6 yards to the LIB7 (Castille). Wright rush for 1 yard to the LIB6 (I. Thomas). Myers rush for 6 yards to the LIB0, 1ST DOWN ALCOA, TOUCHDOWN, clock 00:20. B. Smith kick attempt good. Alcoa 31, Liberty Technology 12 8 plays, 42 yards, 3:55 B. Smith kickoff 53 yards to the LIB7, Castille return 15 yards to the LIB22 (Warwick). OGY drive start at 00:20.	R R
2-4 3-3 1-10 1-10 2-1 1-10 2-4 3-3 1-0	LIB36 LIB35 LIB30 LIB30 LIB21 LIB13 LIB07 LIB06 LIB03	M. Salter rush for 11 yards to the LIB36 (Bush;Dunlap). Myers rush for 1 yard to the LIB35 (Fitzhugh). Wright rush for 5 yards to the LIB30, 1ST DOWN ALCOA (Newble). Timeout Alcoa, clock 02:27. Myers rush for 9 yards to the LIB21 (Montague). M. Salter rush for 8 yards to the LIB13, 1ST DOWN ALCOA (Long). M. Salter rush for 6 yards to the LIB7 (Castille). Wright rush for 1 yard to the LIB6 (I. Thomas). Myers rush for 6 yards to the LIB0, 1ST DOWN ALCOA, TOUCHDOWN, clock 00:20. B. Smith kick attempt good. Alcoa 31, Liberty Technology 12 8 plays, 42 yards, 3:55 B. Smith kickoff 53 yards to the LIB7, Castille return 15 yards to the LIB22 (Warwick).	R

END OF 3rd QUARTER: Alcoa 31, Liberty Technology 12

		Time	1:	st D	ow	ns	Conversions				
Quarter Summary	Score	Poss	R	Ρ	X	Т	3rd	4th	Rushing	Passing	Penalties
Alcoa	14	05:58	5	0	0	5	3-3	0-0	13-129		2-9
Liberty Technology	0	06:02	3	2	0	5	1-3	0-1	10-41	2-7-1-33	0-0

Quickie Statistics (3rd Quarter Cumulative) Alcoa vs. Liberty Technology (12/2/2016 at Cookeville, Tenn.)

	ALCOA	LIB
Score	31	12
FIRST DOWNS	15	12
RUSHES-YARDS (NET)	37-269	30-123
PASSING-YARDS (NET)	11	77
Passes Att-Comp-Int	4-1-0	12-5-1
TOTAL OFFENSE PLAYS-YARDS	41-280	42-200
Fumble Returns-Yards	0-0	0-0
Punt Returns-Yards	0-0	0-0
Kickoff Returns-Yards	2-48	5-106
Interception Returns-Yards	1-0	0-0
Punts (Number-Avg)	1-28	2-23.5
Fumbles-Lost	0-0	0-0
Penalties-Yards	7-60	5-47
Possession Time	18:16	17:44
Third-Down Conversions	4-8	3-8
Fourth-Down Conversions	1-1	1-2

Alcoa								Liberty Te	chno	logy					
Rushing	No.	Gain	Loss	Net	TD	Lg	Avg	Rushing	No.	Gain	Loss	Net	TD	Lg	Avg
Wright	18	165	-4	161	0	72	8.9	Ballard	9	59	-2	57	0	32	6.3
Myers	11	73	-3	70	0	19	6.4	Pewitte	7	31	0	31	0	13	4.4
								Newble	13	42	-1	41	0	11	3.2
Passing		C-A-I	Yds	: TD	Lg	!	Sack	Passing		C-A-I	Yds	TD	Lg	l	Sack
Myers		1-4-0	11	. 0	11		0	Newble		5-12-1	77	0	26	j	0
Receiving			No.	Yds	TD	Tgt	Lg	Receiving		No.	Yds	TI)	Tgt	Lg
Ogle-Kellogg			1	11	0	4	11	Castille		3	27		0	5	10
- 9.0 99								Leasure		2	50		0	4	26
Punting		No.	Yds	Avg	Lg	In20	ТВ	Punting	No	. Yds	Ave	g Lg	1	In20	ТВ
Ogle-Kellogg		1	28	28.0	28	1	0	Newble			41.0			0	
ogic Kellogg		-	20	20.0	20	-	Ü	Castille	1		6.0			0	
Punt Returns			No.	Y	ards	TD	Lg	Punt Returns			No.	Ya	rds	TD	Lg
Kick Returns			No.	Y	ards	TD	Lg	Kick Returns			No.	Ya	rds	TD	Lg
Di. Johnson			1		24	0	24	Long			1		41	0	
Wright			1		24	0	24	Bush			2		37	0	
J								Castille			2		28	0	
Tackles	,	JA-A	То	tal	Sac	cks	TFL	Tackles	U	A-A	Tota	I	Sac	cks	TFL
Cox		4-3		5.5		0.0	0.0	Long		3-2	4.0)		0.0	0.0
Warwick		8-1		8.5		0.0	0.0	Montague		5-0	5.0)		0.0	0.0
Ray		3-4		5.0		0.0	2.0	Dunlap		3-2	4.0			0.0	0.0
T. Woody		5-0		5.0		0.0	0.0	Ballard		3-2	4.0)		0.0	1.0

C	?tr	Time	Scoring Play	V-H
	1st	09:20	ALCOA - M. Salter 2 yd TD RUSH (KICK by B. Smith), 7-47 2:40	7-0
	1st	06:37	ALCOA - Wright 21 yd TD RUSH (KICK by B. Smith), 2-19 0:46	14-0
	1st	05:32	LIB - Ballard 32 yd TD RUSH 5-46 1:05	14-6
2	2nd	07:09	ALCOA - B. Smith 37 yd FG 9-48 5:09	17-6
2	2nd	01:17	LIB - Ballard 1 yd TD RUSH 12-58 5:52	17-12
3	3rd	06:01	ALCOA - Wright 72 yd TD RUSH (KICK by B. Smith), 5-82 2:03	24-12
3	3rd	00:20	ALCOA - Myers 6 yd TD RUSH (KICK by B. Smith), 8-42 3:55	31-12

Quickie Statistics (3rd Quarter only) Alcoa vs. Liberty Technology (12/2/2016 at Cookeville, Tenn.)

	ALCOA	LIB
Score	14	0
FIRST DOWNS	5	5
RUSHES-YARDS (NET)	13-129	10-41
PASSING-YARDS (NET)		33
Passes Att-Comp-Int		7-2-1
TOTAL OFFENSE PLAYS-YARDS	13-129	17-74
Fumble Returns-Yards	0-0	0-0
Punt Returns-Yards	0-0	0-0
Kickoff Returns-Yards	0-0	2-29
Interception Returns-Yards	1-0	0-0
Punts (Number-Avg)	-	-
Fumbles-Lost	0-0	0-0
Penalties-Yards	2-9	0-0
Possession Time	05:58	06:02
Third-Down Conversions	3-3	1-3
Fourth-Down Conversions	0-0	0-1

Alcoa								Liberty Te	chno	logy					
Rushing	No.	Gain	Loss	Net	TD	Avg	Lg	Rushing	No.	Gain	Loss	Net	TD	Avg	Lg
Wright	6	91	0	91	1	15.2	72	Ballard	2	10	-2	8	0	4	10
Myers	4	16	-3	13	1	3.3	9	Pewitte	4	17	0	17	0	4.3	13
								Newble	4	16	0	16	0	4	11
Passing		C-A-I	Yds	TD	Lg	9	Sack	Passing		C-A-I	Yds	TD	Lg	9	Sack
								Newble		2-7-1	33	0	24		0
Receiving		No.	Yaı	ds	TD	Tgt	Lg	Receiving		No.	Yar	ds	TD	Tgt	Lg
								Castille		1		9	0	3	9
								Leasure		1	:	24	0	1	24
Punting	No	o. Yds	s Avg	L	ng	In20	тв	Punting	No	. Yds	Avg	Ln	ıg	In20	ТВ
Punt Returns			No.	Y	ards	TD	Lg	Punt Returns			No.	Ya	ards	TD	Lg
Kick Returns			No.	Y	ards	TD	Lg	Kick Returns			No.	Ya	ards	TD	Lg
								Bush Castille			1 1		14 15	0	14 15
Tackles	ı	JA-A	Tota	al	Sa	cks	TFL	Tackles	U	A-A	Tota	ı	Sac	cks	TFL
Cox		2-1		.5		0.0	0.0	Long		1-0	1.0			0.0	0.0
Warwick		3-1		.5		0.0	0.0	Montague		1-0	1.0			0.0	0.0
Ray		1-1		.5		0.0	1.0	Dunlap		1-2	2.0			0.0	0.0
T. Woody		2-0	2.	.0		0.0	0.0	Ballard		1-0	1.0	J		0.0	1.0
Qtr Time 9			2 yd TD	пісп	(KICK	hv B	Smith) 5	92 2:03							- H -12
3rd 00:01 /	ALCOA -	Myers 6	yd TD RI	JSH (KICK b	y B. Sı	nith), 8-4	12 3:55							-12

Play-by-Play Summary (4th quarter) Alcoa vs. Liberty Technology (12/2/2016 at Cookeville, Tenn.)

	•	Alcoa vs. Liberty Technology (12/2/2016 at Cookeville, Tehn.)	
2-7	LIB35	Start of 4th quarter, clock 12:00.	
2-7	LIB35	Castille rush for loss of 4 yards to the LIB31 (Dunkin).	
	LIB31	Newble pass incomplete to Pewitte, QB hurry by Dunkin.	
	LIB31	Castille punt 39 yards to the ALCOA30, downed.	
		4 plays, 9 yards, 1:23	
AL COA	drive star	- at 10.57	
		Myers pass complete to Ogle-Kellogg for 70 yards to the LIBO, 1ST DOWN ALCOA, TOUCHDOWN, clock 10:46.	Р
1-0	LIB03	B. Smith kick attempt good.	•
		Alcoa 38, Liberty Technology 12	
		1 plays, 70 yards, 0:11	
		B. Smith kickoff 52 yards to the LIB8, Long return 21 yards to the LIB29 (Rodriguez).	
LIBERT	Y TECHNOI	LOGY drive start at 10:46.	
	LIB29	Newble rush for 2 yards to the LIB31 (T. Woody).	
2-8	LIB31	Newble pass incomplete to Wilder.	
3-8	LIB31	Newble sacked for loss of 3 yards to the LIB28 (Dunkin).	
4-11	LIB28	Castille punt 38 yards to the ALCOA34, out-of-bounds.	
		3 plays, -1 yards, 1:39	
ALCOA	drive star	t at 09:07.	
1-10	ALCOA34	McNear rush for 6 yards to the ALCOA40 (Dunlap).	
2-4		Tyson rush for 49 yards to the LIB11, 1ST DOWN ALCOA (Long).	R
	LIB11	McNear rush for 2 yards to the LIB9 (Bush).	
2-8	LIB09	McNear rush for no gain to the LIB9 (Long).	
3-8	LIB09	Tyson rush for 7 yards to the LIB2 (Long).	_
4-1 1-0	LIB02 LIB03	McNear rush for 2 yards to the LIB0, 1ST DOWN ALCOA, TOUCHDOWN, clock 06:08. B. Smith kick attempt good.	R
		Alcoa 45, Liberty Technology 12	
		6 plays, 66 yards, 2:59	
		Rankin kickoff 42 yards to the LIB18, Bush return 0 yards to the LIB18 (Cox).	
		LOGY drive start at 06:08.	_
	LIB18 LIB38	Ballard rush for 20 yards to the LIB38, 1ST DOWN LIB (Di. Johnson). Newble rush for loss of 7 yards to the LIB31 (Rodriguez).	R
	LIB30 LIB31	PENALTY ALCOA offside (J. Carter) 5 yards to the LIB36.	
	LIB36	Ballard rush for 11 yards to the LIB47 (Cox).	
3-1	LIB47	Newble rush for loss of 2 yards to the LIB45 (Di. Johnson).	
4-3	LIB45	Newble pass complete to Castille for 5 yards to the 50 yardline, 1ST DOWN LIB.	Р
1-10	LIB50	Ballard rush for loss of 1 yard to the LIB49 (Rodriguez;Dunkin).	
	LIB49	Newble rush for loss of 7 yards to the LIB42 (C. Woody).	
	LIB42	Newble pass complete to Wilder for 4 yards to the LIB46, out-of-bounds.	
4-14	LIB46	Castille punt 53 yards to the ALCOA1, downed.	
		8 plays, 28 yards, 4:19	
ALCOA	drive star	t at 01:49.	
	ALCOA01		R
	LIB36	PENALTY LIB offside (Brown) 5 yards to the LIB31.	
1-5	LIB31	Timeout Alcoa, clock 01:00.	
1-5	LIB31	Tyson rush for no gain to the LIB31 (I. Thomas).	
2-5	LIB31	McCord rush for 1 yard to the LIB30 (Fitzhugh). End of game, clock 00:00.	
3-4	LIB30	Life of game, clock 00.00.	

Alcoa 45, Liberty Technology 12

3 plays, 69 yards, 1:49

		Time	1:	st D	OW!	ns	Conve	rsions			
Quarter Summary	Score	Poss	R	Ρ	X	Т	3rd	4th	Rushing	Passing	Penalties
Alcoa	14	04:59	3	1	0	4	0-1	1-1	9-130	1-1-0-70	1-5
Liberty Technology	0	07:01	1	1	0	2	0-4	1-1	9-9	2-4-0-9	1-5

Quickie Statistics (4th Quarter only) Alcoa vs. Liberty Technology (12/2/2016 at Cookeville, Tenn.)

	ALCOA	LIB
Score	14	0
FIRST DOWNS	4	2
RUSHES-YARDS (NET)	9-130	9-9
PASSING-YARDS (NET)	70	9
Passes Att-Comp-Int	1-1-0	4-2-0
TOTAL OFFENSE PLAYS-YARDS	10-200	13-18
Fumble Returns-Yards	0-0	0-0
Punt Returns-Yards	0-0	0-0
Kickoff Returns-Yards	0-0	2-21
Interception Returns-Yards	0-0	0-0
Punts (Number-Avg)	-	3-43.3
Fumbles-Lost	0-0	0-0
Penalties-Yards	1-5	1-5
Possession Time	04:59	07:01
Third-Down Conversions	0-1	0-4
Fourth-Down Conversions	1-1	1-1

Alcoa Li	berty Technology
----------	------------------

Cox T. Woody

2-0 1-0 2.0 1.0 0.0

0.0

0.0

										- 33					
Rushing	No.	Gain	Loss	Net	TD	Avg	Lg	Rushing	No.	Gain	Loss	Net	TD	Avg	Lg
McNear	5	73	0	73	1	14.6	63	Ballard	3	31	-1	30	0	10	20
Tyson	3	56	0	56	0	18.7	49	Newble	4	2	-16	-14	0	-3.5	2
								Castille	1	0	-4	-4	0	-4	
Passing		C-A-I	Yds	TD	Lg	S	ack	Passing		C-A-I	Yds	TD	Lg	9	Sack
Myers		1-1-0	70	1	70		0	Newble		2-4-0	6	0	5		1
Receiving		No.	Ya	ards	TD	Tgt	Lg	Receiving		No.	Yar	ds	TD	Tgt	Lg
Ogle-Kellogg		1		70	1	1	70	Castille		1		5	0	1	5
								Wilder		1		4	0	2	4
Punting	No	. Yds	Avg	Lr	ng	In20	тв	Punting	No.	Yds	Avg	L	ng	In20	ТВ
								Castille	3	130	43.3		53	1	0
Punt Returns			No.	Y	ards	TD	Lg	Punt Returns			No.	Y	ards	TD	Lg
Kick Returns			No.	Y	ards	TD	Lg	Kick Returns			No.	Ya	ards	TD	Lg
						•		Long	•		1		21	0	21
								Bush			1		0	0	0
Tackles	U	A-A	Tot	al	Sac	:ks	TFL	Tackles	u	JA-A	Tota	ıl	Sac	cks	TFL

•		Scoring Play	V-H
4th	10:46	ALCOA - Ogle-Kellogg 70 yd TD PASS from Myers (KICK by B. Smith), 1-70 0:11	38-12
4th	06:08	ALCOA - McNear 2 vd TD RUSH (KICK by B. Smith), 6-66 2:59	45-12

Long Montague Dunlap

3-0 1-0

1-0

3.0 1.0

1.0

0.0

0.0

0.0

0.0

0.0

2015 Class 3A State Football Playoffs

November 6 - December 5, 2015





All times are local time. In the first and second rounds the higher seeded team shall be the host school. In the third round and semifinals in odd-numbered years the top team in each bracket shall be the host team. If two teams from the same region meet in the third round, the team seeded higher in the region standings shall host.

Scoring Summary (Final) The Automated ScoreBook CPA vs Alcoa (Dec 04, 2015 at Cookeville, Tenn.)

CPA (13-2) vs. Alcoa (14-1)

Date: Dec 04, 2015 • Site: Cookeville, Tenn. • Stadium: Tucker Stadium

Attendance:

Score by Quarters	1	2	3	4	Total
CPA	0	0	0	0	0
Alcoa	0	3	7	10	20

Otr Time	Scoring Play	V-H
2nd 04:51	ALCOA - Ben Smith 28 yd field goal, 15-68 7:04	0 - 3
3rd 07:40	ALCOA - Malik Salter 2 yd run (Ben Smith kick), 11-76 4:20	0 - 10
4th 11:57	ALCOA - Malik Salter 1 yd run (Ben Smith kick), 12-84 5:07	0 - 17
06:36	ALCOA - Ben Smith 33 yd field goal, 8-40 3:59	0 - 20

Kickoff time: 3 PM • End of Game: 5:18 • Total elapsed time: 2:18 Officials: Referee: Al Pond; Umpire: Al Ray; Linesman: Mark Murphy;

Line judge: Craig Gonsewski; Back judge: Neylan Roberts; Field judge: Wayne Lindsey;

Side judge: Jason Hambrick; Center judge: ECO: Robert Pack;

Temperature: 48 • Wind: E at 5 • Weather: Sunny, nice

Offensive MVP: Jon Decker (Alcoa) Defensive MVP: Jaylen Myers (Alcoa)

Team Statistics (Final) The Automated ScoreBook CPA vs Alcoa (Dec 04, 2015 at Cookeville, Tenn.)

	CPA	ALCOA
FIRST DOWNS	4	19
Rushing	2	11
Passing	2	6
Penalty	0	2
NET YARDS RUSHING	19	215
Rushing Attempts	27	51
Average Per Rush	0.7	4.2
Rushing Touchdowns	0	2
Yards Gained Rushing	56	238
Yards Lost Rushing	37	23
NET YARDS PASSING	74	119
Completions-Attempts-Int	4-4-0	9-16-1
Average Per Attempt	18.5	7.4
Average Per Completion	18.5	13.2
Passing Touchdowns	0	0
TOTAL OFFENSE YARDS	93	334
Total offense plays	31	67
Average Gain Per Play	3.0	5.0
Fumbles: Number-Lost	1-1	2-0
Penalties: Number-Yards	6-43	3-25
PUNTS-YARDS	4-142	2-48
Average Yards Per Punt	35.5	24.0
Net Yards Per Punt	35.5	24.0
Inside 20	1	1
50+ Yards	1	0
Touchbacks	0	0
Fair catch	3	0
KICKOFFS-YARDS	1-58	5-207
Average Yards Per Kickoff	58.0	41.4
Net Yards Per Kickoff	51.0	33.2
Touchbacks	0	1
Punt returns: Number-Yards-TD	1-0-0	0-0-0
Average Per Return	0.0	0.0
Kickoff returns: Number-Yds-TD	4-21-0	1-7-0
Average Per Return	5.2	7.0
Interceptions: Number-Yds-TD	1-27-0	0-0-0
Fumble Returns: Number-Yds-TD	0-0-0	0-0-0
Miscellaneous Yards	0	0
Possession Time	15:25	32:35
1st Quarter	6:53	5:07
2nd Quarter	2:07	9:53
3rd Quarter	2:36	9:24
4th Quarter	3:49	8:11
Third-Down Conversions	1 of 8	5 of 14
Fourth-Down Conversions	0 of 1	2 of 3
Red-Zone Scores-Chances	0-0	4-6
Touchdowns	0-0	2-6
Field goals	0-0	2-6
Sacks By: Number-Yards	0-0	4-29
PAT Kicks	0-0	2-2
Field Goals	0-1	2-2
Points off turnovers	0	0

Individual Statistics (Final) The Automated ScoreBook CPA vs Alcoa (Dec 04, 2015 at Cookeville, Tenn.)

Alcoa

Rushing No. Gain Loss Net TD Lg Avg Chip Omer 10 39 2 37 0 12 3.7 Wallace Barrett 3 5 3 2 0 5 0.7 John Orr 1 0 0 0 0 0 0 0 Wright Nabors 2 0 1 -1 0 0 -0.5 TEAM 1 0 2 -2 0 0 -2.0 Zack Weatherly 10 12 29 -17 0 4 -1.7 Totals 27 56 37 19 0 12 0.7	Rushing No. Gain Loss Net TD Lg Avg Jaylen Myers 12 115 3 112 0 36 9.3 Karim Shereef 19 63 19 44 0 12 2.3 Malik Salter 10 23 1 22 2 8 2.2 Dustin Clabough 3 11 0 11 0 6 3.7 Cameron Woody 1 11 0 11 0 11 10 TayLen McNear 4 11 0 11 0 5 2.8 Mitchell McClurg 1 3 0 3 0 3 3.0 Jack Warwick 1 1 0 1 0 1 1.0 Totals 51 238 23 215 2 36 4.2
Passing C-A-I Yds TD Long Sack Zack Weatherly 4-4-0 74 0 45 4 Totals 4-4-0 74 0 45 4	Passing C-A-I Yds TD Long Sack Jaylen Myers 9-15-1 119 0 40 0 Dustin Clabough 0-1-0 0 0 0 0 Totals 9-16-1 119 0 40 0
Receiving No. Yards TD Long Wallace Barrett 2 50 0 45 Price Purdue 1 13 0 13 John Orr 1 11 0 11 Totals 4 74 0 45	Receiving No. Yards TD Long Dustin Clabough 5 39 0 10 Tykee Ogle-Kellogg 2 74 0 40 Larry Hodge 1 5 0 5 Jack Warwick 1 1 0 1 Totals 9 119 0 40
Punting No. Yds Avg Long In20 TB Price Purdue 4 142 35.5 50 1 0 Totals 4 142 35.5 50 1 0	Punting No. Yds Avg Long In20 TB Mitchell McClurg 1 10 10.0 10 0 0 Tykee Ogle-Kellogg 1 38 38.0 38 1 0 Totals 2 48 24.0 38 1 0
Returns Punt No Yds Kickoff Intercept Wallace Barrett 1 0 0 1 11 11 11 0 0 0 0 0 0 1 2 2 2 0 0 0 Bryce McCormick 0 0 0 2 8 8 1 27 27 Price Purdue 0 0 0 4 21 11 1 27 27	Returns Punt No Yds Kickoff Lg No Yds Intercept Lg No Yds Lg No Y
Field goals Otr Time Dist Result Harrison Myers 2nd 11:55 51 yards Missed	Field goalsQtrTimeDistResultBen Smith2nd04:5128 yardsGoodBen Smith4th06:3633 yardsGood
KickoffsNo. YardsAvgTBOBHarrison Myers15858.000	KickoffsNo. YardsAvgTBOBBen Smith520741.410
All-purpose Run Rcv KR PR IR Total Wallace Barrett 2 50 11 0 0 63 Price Purdue 0 13 8 0 27 48 Chip Omer 37 0 0 0 0 37 John Orr 0 11 0 0 0 11	All-purpose Run Rcv KR PR IR Total Jaylen Myers 112 0 0 0 0 112 Tykee Ogle-Kellogg 0 74 0 0 0 74 Dustin Clabough 11 39 0 0 0 50 Karim Shereef 44 0 0 0 0 44

FUMBLES: CPA-Zack Weatherly 1-1. Alcoa-Karim Shereef 1-0; Jaylen Myers 1-0.

Defensive Statistics (Final) The Automated ScoreBook CPA vs Alcoa (Dec 04, 2015 at Cookeville, Tenn.)

# CPA	Solo	Ast	Total 9	Sacks-Yds	TFL-Yds	FF	FR-Yds	Int-Yds	BrUp	Blks	QBH
45 Chip Omer	9	2	11	-	1.0-3		-	-	- Di Op	-	-
17 John Orr	9	1	10	-	-	-	-	-	-	-	_
25 Wallace Barrett	7	2	9	-	2.0-8	-	-	-	-	-	-
10 Andrew Howard	6	1	7	-	-	-	-	-	1	-	_
21 Jacob Webster	5	1	6	-	-	1	-	-	-	-	-
55 Cole Smith	3	0	3	-	1.0-2	-	-	-	-	-	1
2 Zack Weatherly	3	0	3	-	-	-	-	-	-	-	-
24 Spencer Hagan	2	1	3	-	-	-	-	-	-	-	-
72 Rooke Young	2	1	3	-	2.0-2	-	-	-	-	-	1
9 Price Purdue	2	0	2	-	-	-	-	1-27	-	-	-
34 James Deaton	1	1	2	-	-	-	-	-	-	-	-
27 Alston Gage	1	1	2	-	-	-	-	-	-	-	-
51 Brad Smith	1	1	2	-	-	-	-	-	-	-	-
63 Sam McDougal	1	0	1	-	-	-	-	-	-	-	-
Totals	52	12	64	0.0-0	6.0-15	1	0-0	1-27	1	0	2
# Alcoa	Solo			Sacks-Yds	TFL-Yds	FF	FR-Yds	Int-Yds	BrUp	Blks	QBH
18 Mitchell McClurg	3	4	7	-	1.0-3	-	FR-Yds 1-0	Int-Yds -	BrUp -	Blks -	QBH -
18 Mitchell McClurg 56 Jon Decker	3	4 3	7 6	Sacks-Yds - 1.0-4		FF - 1		Int-Yds - -	BrUp - -	Blks - -	<u>QBH</u> - -
18 Mitchell McClurg 56 Jon Decker 14 Terran Cox	3 3 4	4 3 0	7 6 4	-	1.0-3	-		Int-Yds - - -	BrUp - - -	Blks - - -	QBH - -
18 Mitchell McClurg 56 Jon Decker 14 Terran Cox 21 Tristan Woody	3 3 4 3	4 3 0 1	7 6 4 4	- 1.0-4 - -	1.0-3 1.0-4 - -	-		Int-Yds - - - -	BrUp - - -	Blks - - - -	QBH - - - -
18 Mitchell McClurg 56 Jon Decker 14 Terran Cox 21 Tristan Woody 46 Garrett Livesay	3 3 4 3 3	4 3 0 1 1	7 6 4 4	-	1.0-3	-			BrUp - - - - -	Blks	QBH - - - -
18 Mitchell McClurg 56 Jon Decker 14 Terran Cox 21 Tristan Woody 46 Garrett Livesay 23 Jack Warwick	3 3 4 3 3 2	4 3 0 1 1	7 6 4 4 4 3	1.0-4 - - 1.0-3	1.0-3 1.0-4 - - 1.0-3	-		Int-Yds	BrUp - - - - - -	Blks	QBH - - - - -
18 Mitchell McClurg 56 Jon Decker 14 Terran Cox 21 Tristan Woody 46 Garrett Livesay 23 Jack Warwick 6 Ryan Clark	3 3 4 3 3 2 2	4 3 0 1 1 1 0	7 6 4 4 4 3 2	1.0-4 - - 1.0-3	1.0-3 1.0-4 - - 1.0-3 - 1.0-8	-		Int-Yds	BrUp - - - - - - -	Blks	QBH
18 Mitchell McClurg 56 Jon Decker 14 Terran Cox 21 Tristan Woody 46 Garrett Livesay 23 Jack Warwick 6 Ryan Clark 10 Cameron Woody	3 3 4 3 3 2 2 2	4 3 0 1 1 1 0 0	7 6 4 4 4 3 2 2	1.0-4 - 1.0-3 - 1.0-8	1.0-3 1.0-4 - - 1.0-3 - 1.0-8 1.0-2	-		Int-Yds	BrUp - - - - - - - -	Blks	QBH
18 Mitchell McClurg 56 Jon Decker 14 Terran Cox 21 Tristan Woody 46 Garrett Livesay 23 Jack Warwick 6 Ryan Clark 10 Cameron Woody 7 Matthew McClurg	3 3 4 3 3 2 2 2 2	4 3 0 1 1 1 0 0	7 6 4 4 4 3 2 2 2	1.0-4 - - 1.0-3	1.0-3 1.0-4 - - 1.0-3 - 1.0-8	-		Int-Yds	BrUp	Blks	QBH
18 Mitchell McClurg 56 Jon Decker 14 Terran Cox 21 Tristan Woody 46 Garrett Livesay 23 Jack Warwick 6 Ryan Clark 10 Cameron Woody 7 Matthew McClurg 13 Jaylen Myers	3 3 4 3 2 2 2 2 2	4 3 0 1 1 1 0 0 0	7 6 4 4 4 3 2 2 2	1.0-4 - 1.0-3 - 1.0-8	1.0-3 1.0-4 - - 1.0-3 - 1.0-8 1.0-2	-		Int-Yds	BrUp	Blks	QBH
18 Mitchell McClurg 56 Jon Decker 14 Terran Cox 21 Tristan Woody 46 Garrett Livesay 23 Jack Warwick 6 Ryan Clark 10 Cameron Woody 7 Matthew McClurg 13 Jaylen Myers 1 Dustin Clabough	3 3 4 3 3 2 2 2 2 2 1 1	4 3 0 1 1 1 0 0 0 0	7 6 4 4 4 3 2 2 2 2 1	1.0-4 - 1.0-3 - 1.0-8	1.0-3 1.0-4 - - 1.0-3 - 1.0-8 1.0-2 1.0-14	-		Int-Yds	BrUp	Blks	QBH
18 Mitchell McClurg 56 Jon Decker 14 Terran Cox 21 Tristan Woody 46 Garrett Livesay 23 Jack Warwick 6 Ryan Clark 10 Cameron Woody 7 Matthew McClurg 13 Jaylen Myers 1 Dustin Clabough 84 Bryson Motley	3 3 4 3 3 2 2 2 2 2 1 1 1	4 3 0 1 1 1 0 0 0 0	7 6 4 4 3 2 2 2 1 1	1.0-4 - 1.0-3 - 1.0-8	1.0-3 1.0-4 - - 1.0-3 - 1.0-8 1.0-2 1.0-14	-		Int-Yds	BrUp	Blks	QBH
18 Mitchell McClurg 56 Jon Decker 14 Terran Cox 21 Tristan Woody 46 Garrett Livesay 23 Jack Warwick 6 Ryan Clark 10 Cameron Woody 7 Matthew McClurg 13 Jaylen Myers 1 Dustin Clabough 84 Bryson Motley 12 Larry Hodge	3 3 4 3 3 2 2 2 2 1 1 1 1	4 3 0 1 1 1 0 0 0 0 0	7 6 4 4 4 3 2 2 2 1 1 1	1.0-4 - 1.0-3 - 1.0-8	1.0-3 1.0-4 - - 1.0-3 - 1.0-8 1.0-2 1.0-14	-		Int-Yds	BrUp	Blks	QBH
18 Mitchell McClurg 56 Jon Decker 14 Terran Cox 21 Tristan Woody 46 Garrett Livesay 23 Jack Warwick 6 Ryan Clark 10 Cameron Woody 7 Matthew McClurg 13 Jaylen Myers 1 Dustin Clabough 84 Bryson Motley 12 Larry Hodge 40 Davis Maples	3 3 4 3 3 2 2 2 2 1 1 1 1	4 3 0 1 1 1 1 0 0 0 0 0 0	7 6 4 4 3 2 2 2 1 1 1 1	1.0-4 - 1.0-3 - 1.0-8	1.0-3 1.0-4 - - 1.0-3 - 1.0-8 1.0-2 1.0-14	-		Int-Yds	BrUp	Blks	QBH
18 Mitchell McClurg 56 Jon Decker 14 Terran Cox 21 Tristan Woody 46 Garrett Livesay 23 Jack Warwick 6 Ryan Clark 10 Cameron Woody 7 Matthew McClurg 13 Jaylen Myers 1 Dustin Clabough 84 Bryson Motley 12 Larry Hodge	3 3 4 3 3 2 2 2 2 1 1 1 1	4 3 0 1 1 1 0 0 0 0 0	7 6 4 4 4 3 2 2 2 1 1 1	1.0-4 - 1.0-3 - 1.0-8	1.0-3 1.0-4 - - 1.0-3 - 1.0-8 1.0-2 1.0-14	-		Int-Yds	BrUp	Blks	QBH

Drive Chart (By Team) (Final) The Automated ScoreBook CPA vs Alcoa (Dec 04, 2015 at Cookeville, Tenn.)

	Drive Started					Driv	Consumed		
Team	Qtr	Spot	Time	Obtained	Spot	Time	How lost	PI - Yds	TOP
CPA	1st	C20	12:00	Kickoff	C26	10:08	Punt	3 - 6	1:52
CPA		C25	07:08	Punt	C29	05:10	Punt	3 - 4	1:58
CPA		C13	03:03	Punt	A34	11:55	Missed FG	8 - 53	3:08
CPA	2nd	C31	04:51	Kickoff	C30	03:06	Fumble	3 - (1)	1:45
CPA		C27	00:17	Interception	C25	00:00	End of half	1 - (2)	0:17
CPA	3rd	C17	07:40	Kickoff	C34	05:04	Punt	4 - 17	2:36
CPA	4th	C30	11:57	Kickoff	C21	10:35	Punt	3 - (9)	1:22
CPA		C36	06:36	Kickoff	C32	04:37	Downs	5 - (4)	1:59
CPA		C10	00:28	Downs	C09	00:00	End of half	2 - (1)	0:28

	1st	2nd	3rd	4th	1st	2nd	
CPA	Qtr	Qtr	Qtr	Qtr	Half	Half	Total
Time of possession	06:53	02:07	02:36	03:49	09:00	06:25	15:25
3rd down conversions	1-4	0-1	0-1	0-2	1-5	0-3	1-8
Average field position	C19	C29	C17	C25	C23	C23	C23
4th down conversions	0-0	0-0	0-0	0-1	0-0	0-1	0-1

	Drive Started					Driv	e Ended	Consumed		
Team	Qtr	Spot	Time	Obtained	Spot	Time	How lost	PI - Yds	TOP	
ALCOA	1st	A40	12:00	Possession	A40	12:00	Kickoff	0 - 0	0:00	
ALCOA		A45	10:08	Punt	C35	07:08	Punt	7 - 20	3:00	
ALCOA		A43	05:10	Punt	A49	03:03	Punt	3 - 6	2:07	
ALCOA	2nd	A20	11:55	Missed FG	C12	04:51	*FIELD GOAL	15 - 68	7:04 .	
ALCOA		C30	03:06	Fumble	C24	00:17	Interception	6 - 6	2:49 .	
ALCOA	3rd	A24	12:00	Kickoff	C00	07:40	*TOUCHDOWN	11 - 76	4:20 .	
ALCOA		A16	05:04	Punt	C00	11:57	*TOUCHDOWN	12 - 84	5:07 .	
ALCOA	4th	A44	10:35	Punt	C16	06:36	*FIELD GOAL	8 - 40	3:59.	
ALCOA		C32	04:37	Downs	C10	00:28	Downs	7 - 22	4:09 .	

	1st	2nd	3rd	4th	1st	2nd	
Alcoa	Qtr	Qtr	Qtr	Qtr	Half	Half	Total
Time of possession	05:07	09:53	09:24	08:11	15:00	17:35	32:35
3rd down conversions	0-2	2-6	2-3	1-3	2-8	3-6	5-14
Average field position	A44	A45	A20	C44	A44	A38	A41
4th down conversions	0-0	1-1	1-1	0-1	1-1	1-2	2-3

Drive Chart (By Quarter) (Final) The Automated ScoreBook CPA vs Alcoa (Dec 04, 2015 at Cookeville, Tenn.)

	Drive Started					Drive	e Ended	Consumed		
Team	Qtr	Spot	Time	Obtained	Spot	Time	How lost	PI - Yds	TOP	
ALCOA	1st	A40	12:00	Possession	A40	12:00	Kickoff	0 - 0	0:00	
CPA		C20	12:00	Kickoff	C26	10:08	Punt	3 - 6	1:52	
ALCOA		A45	10:08	Punt	C35	07:08	Punt	7 - 20	3:00	
CPA		C25	07:08	Punt	C29	05:10	Punt	3 - 4	1:58	
ALCOA		A43	05:10	Punt	A49	03:03	Punt	3 - 6	2:07	
CPA		C13	03:03	Punt	A34	11:55	Missed FG	8 - 53	3:08	
ALCOA	2nd	A20	11:55	Missed FG	C12	04:51	*FIELD GOAL	15 - 68	7:04 .	
CPA		C31	04:51	Kickoff	C30	03:06	Fumble	3 - (1)	1:45	
ALCOA		C30	03:06	Fumble	C24	00:17	Interception	6 - 6	2:49 .	
CPA		C27	00:17	Interception	C25	00:00	End of half	1 - (2)	0:17	
ALCOA	3rd	A24	12:00	Kickoff	C00	07:40	*TOUCHDOWN	11 - 76	4:20 .	
CPA		C17	07:40	Kickoff	C34	05:04	Punt	4 - 17	2:36	
ALCOA		A16	05:04	Punt	C00	11:57	*TOUCHDOWN	12 - 84	5:07 .	
CPA	4th	C30	11:57	Kickoff	C21	10:35	Punt	3 - (9)	1:22	
ALCOA		A44	10:35	Punt	C16	06:36	*FIELD GOAL	8 - 40	3:59 .	
CPA		C36	06:36	Kickoff	C32	04:37	Downs	5 - (4)	1:59	
ALCOA		C32	04:37	Downs	C10	00:28	Downs	7 - 22	4:09 .	
CPA		C10	00:28	Downs	C09	00:00	End of half	2 - (1)	0:28	

Play-by-Play Summary (1st quarter) CPA vs Alcoa (Dec 04, 2015 at Cookeville, Tenn.)

Captains for CPA: 66, 3, 45, 17 Captains for Alcoa: 6, 7, 18, 56 CPA has won the toss and will receive the football. 1-10 CPA 40 Change of possession, ALCOA ball on ALCOA40, 1st and 10. Smith kickoff 60 yards to the CPAO, touchback. CPA drive start at 12:00. 1-10 CPA 20 Omer rush for 1 yard to the CPA21 (Mi. McClurg; Decker). 2-9 CPA 21 Barrett rush for 5 yards to the CPA26 (Warwick). 3-4 CPA 26 Barrett rush for no gain to the CPA26 (T. Woody). 4-4 CPA 26 Purdue punt 29 yards to the ALCOA45, fair catch by Clabough. 3 plays, 6 yards, 1:52 ALCOA drive start at 10:08. Myers pass complete to Clabough for 7 yards to the CPA48, out-of-bounds (Webster). 1-10 Alcoa 45 2-3 CPA 48 Myers pass complete to Hodge for 5 yards to the CPA43, 1ST DOWN ALCOA, out-of-bounds (C. Р1 Smith) 1-10 CPA 43 Clabough rush for 6 yards to the CPA37 (Orr; Barrett). 2-4 CPA 37 Myers rush for 5 yards to the CPA32, 1ST DOWN ALCOA (Orr). R2 1-10 CPA 32 Shereef rush for no gain to the CPA32 (Barrett). 2-10 CPA 32 Myers pass incomplete to Ogle-Kellogg. 3-10 CPA 32 Myers rush for loss of 3 yards to the CPA35 (Omer). 4-13 CPA 35 Mi. McClurg punt 10 yards to the CPA25, downed. 7 plays, 20 yards, 3:00 CPA drive start at 07:08. 1-10 CPA 25 Weatherly rush for 4 yards to the CPA29 (Clabough), PENALTY CPA holding (65) 12 yards to the CPA13, NO PLAY. 1-22 CPA 13 Omer rush for no gain to the CPA13 (Clark). 2-22 CPA 13 Weatherly pass complete to Orr for 11 yards to the CPA24 (Clabough). Weatherly pass complete to Barrett for 5 yards to the CPA29 (T. Woody). 3-11 CPA 24 4-6 CPA 29 Purdue punt 28 yards to the ALCOA43, fair catch by Clabough. 3 plays, 4 yards, 1:58 ALCOA drive start at 05:10. 1-10 Alcoa 43 Myers pass complete to Clabough for 8 yards to the CPA49 (Howard; Gage). 2-2 CPA 49 Shereef rush for loss of 2 yards to the ALCOA49 (C. Smith). 3-4 Alcoa 49 Myers rush for no gain to the ALCOA49 (Purdue). Ogle-Kellogg punt 38 yards to the CPA13, Barrett return 0 yards to the CPA13 (C. Woody). 4-4 Alcoa 49 3 plays, 6 yards, 2:07 CPA drive start at 03:03. 1-10 CPA 13 Omer rush for 12 yards to the CPA25, 1ST DOWN CPA, out-of-bounds (Cox). R1 1-10 CPA 25 Weatherly rush for 1 yard to the CPA26 (Mi. McClurg; Livesay). 2-9 CPA 26 Omer rush for no gain to the CPA26 (Ma. McClurg). CPA 26 Weatherly pass complete to Barrett for 45 yards to the ALCOA29, 1ST DOWN CPA, Р2 out-of-bounds (Cox). 1-10 Alcoa 29 Omer rush for 4 yards to the ALCOA25 (Mi. McClurg). Orr rush for no gain to the ALCOA25 (Mi. McClurg). 2-6 Alcoa 25 Weatherly sacked for loss of 4 yards to the ALCOA29 (Decker) 3-6 Alcoa 25 END OF 1st QUARTER: Alcoa 0, CPA 0

		Time		1st Downs		Conversions					
Quarter Summary	Score	Poss	R	Р	X	Т	3rd	4th	Rushing	Passing	Penalties
CPA	0	06:53	1	1	0	2	0-2	0-0	10-19	3-3-0-61	1-12
Alcoa	0	05:07	1	1	0	2	0-2	0-0	6-6	3-4-0-20	0-0

Quickie Statistics (1st quarter) CPA vs Alcoa (Dec 04, 2015 at Cookeville, Tenn.)

	CPA	ALCOA
Score	0	0
FIRST DOWNS	2	2
RUSHES-YARDS (NET)	10-19	6-6
PASSING YDS (NET)	61	20
Passes Att-Comp-Int	3-3-0	4-3-0
TOTAL OFFENSE PLAYS-YARDS	13-80	10-26
Fumble Returns-Yards	0-0	0-0
Punt Returns-Yards	1-0	0-0
Kickoff Returns-Yards	0-0	0-0
Interception Returns-Yards	0-0	0-0
Punts (Number-Avg)	2-28.5	2-24.0
Fumbles-Lost	0-0	0-0
Penalties-Yards	1-12	0-0
Possession Time	06:53	05:07
Third-Down Conversions	1 of 4	0 of 2
Fourth-Down Conversions	0 of 0	0 of 0

CPA		Alcoa	
Rushing Chip Omer Wallace Barrett John Orr Zack Weatherly	No. Gain Loss Net TD Lg Avg 5 17 0 17 0 12 3.4 2 5 0 5 0 5 2.5 1 0 0 0 0 0 0.0 2 1 4 -3 0 1 -1.5	Rushing Dustin Clabough Jaylen Myers Karim Shereef	No. Gain Loss Net TD Lg Avg 1 6 0 6 6.0 3 5 3 2 0 5 0.7 2 0 2 -2 0 0 -1.0
Passing Zack Weatherly	C-A-I Yds TD Long Sack 3-3-0 61 0 45 1	Passing Jaylen Myers	C-A-I Yds TD Long Sack 3-4-0 20 0 8 0
Receiving Wallace Barrett John Orr	No. Yards TD Long 2 50 0 45 1 11 0 11	Receiving Dustin Clabough Larry Hodge	No. Yards TD Long 2 15 0 8 1 5 0 5
Punting Price Purdue	No. Yds Avg Long In20 TB 2 57 28.5 29 0 0	Punting Tykee Ogle-Kellogg Mitchell McClurg	No. Yds Avg Long In20 TB 1 38 38.0 38 1 0 1 10 10.0 10 0 0
Punt Returns Wallace Barrett	No. Yards TD Long 1 0 0 0	Punt Returns	No. Yards TD Long
Kick Returns	No. Yards TD Long	Kick Returns	No. Yards TD Long
Tackles Cole Smith John Orr Wallace Barrett Jacob Webster	UA-A Total Sacks TFL 2-0 2 0.0 1.0 1-1 2 0.0 0.0 1-1 2 0.0 0.0 1-0 1 0.0 0.0	Tackles Mitchell McClurg Tristan Woody Terran Cox Jon Decker	UA-A Total Sacks TFL 2-2 4 0.0 0.0 2-0 2 0.0 0.0 2-0 2 0.0 0.0 1-1 2 1.0 1.0

Play-by-Play Summary (2nd quarter) CPA vs Alcoa (Dec 04, 2015 at Cookeville, Tenn.)

4-10 Alcoa 29 4-10 Alcoa 29 4-15 Alcoa 34	Start of 2nd quarter, clock 12:00. PENALTY CPA delay of game 5 yards to the ALCOA34. Myers field goal attempt from 51 MISSED - wide left, spot at ALCOA20, clock 11:55. 8 plays, 53 yards, 3:08	
ALCOA drive start	at 11:55.	
1-10 Alcoa 2 2-10 Alcoa 2		
3-6 Alcoa 2		
4-1 Alcoa 2	PENALTY CPA encroachment 6 yards to the ALCOA35, 1ST DOWN ALCOA.	Х3
1-10 Alcoa 3	5 Myers rush for 31 yards to the CPA34, 1ST DOWN ALCOA (Weatherly).	R4
1-10 CPA 34	·	
2-3 CPA 27		
3-3 CPA 27		R5
1-10 CPA 23	·	
2-4 CPA 17 3-3 CPA 16	J ,	
3-3 CPA 16 4-1 CPA 14		R6
1-10 CPA 12	· · · · · · · · · · · · · · · · · · ·	NO
2-9 CPA 11	·	
3-10 CPA 12	J \ \ \ \ \ \ \ \ \ \ \ \ \ \ \ \ \ \ \	
4-10 CPA 12		
	Alcoa 3, CPA 0	
	15 plays, 68 yards, 7:04	
004 11	Smith kickoff 31 yards to the CPA29, McCormick return 2 yards to the CPA31 (McNear).	
CPA drive start at		
1-10 CPA 31 2-7 CPA 34	Omer rush for 3 yards to the CPA34 (Decker).	
2-7 CPA 34	Omer rush for loss of 2 yards to the CPA32 (C. Woody), PENALTY CPA holding (Young) 13 yards to the CPA21, NO PLAY.	
2-20 CPA 21	Weatherly rush for 4 yards to the CPA25 (Warwick).	
3-16 CPA 25	Weatherly rush for 1 yard to the CPA26, fumble forced by Decker, fumble by Weatherly	
	recovered by ALCOA Mi. McClurg at CPA30.	
	3 plays, minus 1 yard, 1:45	
ALCOA drive start	at 03:06.	
1-10 CPA 30		
2-9 CPA 29	J. H.	
3-7 CPA 27	Myers pass complete to Clabough for 7 yards to the CPA20, 1ST DOWN ALCOA, out-of-bounds (Weatherly).	P7
1-10 CPA 20	· ,	
2-15 CPA 25		
3-14 CPA 24	, ,	
3-14 CPA 24	out-of-bounds (Myers).	
CBA drive start at	6 plays, 6 yards, 2:49	

CPA drive start at 00:17.

1-10 CPA 27 TEAM rush for loss of 2 yards to the CPA25.

End of half, clock 00:00.

1 play, minus 2 yards, 0:17 END OF 2nd QUARTER: Alcoa 3, CPA 0

Time 1st Downs Conversions Quarter Summary Poss 3rd Rushing Passing Penalties CPA 0 02:07 0 0 0 0 0-1 0-0 4-10 0-0-0-0 3-24 Alcoa 3 09:53 2-6 1-1 14-60 2-6-1-8 0-0

Quickie Statistics (Halftime) CPA vs Alcoa (Dec 04, 2015 at Cookeville, Tenn.)

	CPA	ALCOA
Score	0	3
FIRST DOWNS	2	7
RUSHES-YARDS (NET)	14-29	20-66
PASSING YDS (NET)	61	28
Passes Att-Comp-Int	3-3-0	10-5-1
TOTAL OFFENSE PLAYS-YARDS	17-90	30-94
Fumble Returns-Yards	0-0	0-0
Punt Returns-Yards	1-0	0-0
Kickoff Returns-Yards	1-2	0-0
Interception Returns-Yards	1-27	0-0
Punts (Number-Avg)	2-28.5	2-24.0
Fumbles-Lost	1-1	0-0
Penalties-Yards	4-36	0-0
Possession Time	09:00	15:00
Third-Down Conversions	1 of 5	2 of 8
Fourth-Down Conversions	0 of 0	1 of 1

CPA		Alcoa		
Rushing Chip Omer	No. Gain Loss Net TD Lg Avg 6 20 0 20 0 12 3.3	Rushing Jaylen Myers	No. Gain Loss Net TD 5 41 3 38 0	Lg Avg 31 7.6
Zack Weatherly	4 10 4 6 0 4 1.5	Dustin Clabough	3 11 0 11 0	6 3.7
Wallace Barrett	2 5 0 5 0 5 2.5	Karim Shereef	8 16 7 9 0	7 1.1
John Orr	1 0 0 0 0 0 0.0	Malik Salter	3 8 1 7 0	6 2.3
Passing	C-A-I Yds TD Long Sack	Passing	C-A-I Yds TD Lo	ng Sack
Zack Weatherly	3-3-0 61 0 45 1	Jaylen Myers	5-10-1 28 0	8 0
Receiving	No. Yards TD Long	Receiving	No. Yards TD Long	a
Wallace Barrett	2 50 0 45	Dustin Clabough	3 22 0 8	
John Orr	1 11 0 11	Larry Hodge	1 5 0 5	
		Jack Warwick	1 1 0 1	
Punting	No. Yds Avg Long In20 TB	Punting	No. Yds Avg Long	In20 TB
Price Purdue	2 57 28.5 29 0 0	Mitchell McClurg	1 10 10.0 10	0 0
		Tykee Ogle-Kellogg	1 38 38.0 38	1 0
Punt Returns	No. Yards TD Long	Punt Returns	No. Yards TD Long	1
Wallace Barrett	1 0 0 0			_
Kick Returns	No. Yards TD Long	Kick Returns	No. Yards TD Long	İ
Bryce McCormick	1 2 0 2			_
Tackles	UA-A Total Sacks TFL	Tackles	UA-A Total Sacks	TFL
Chip Omer	4-1 5 0.0 1.0	Jon Decker	3-1 4 1.0	1.0
Jacob Webster	3-1 4 0.0 0.0	Mitchell McClurg	2-2 4 0.0	0.0
John Orr	3-1 4 0.0 0.0	Jack Warwick	2-0 2 0.0	0.0
Wallace Barrett	2-2 4 0.0 1.0	Terran Cox	2-0 2 0.0	0.0
Qtr Time	Scoring Play			V-H
2nd 04:51	ALCOA - Ben Smith 28 yd field goal, 15	5-68 7:04		0 - 3

Play-by-Play Summary (3rd quarter) CPA vs Alcoa (Dec 04, 2015 at Cookeville, Tenn.)

Start of 3rd quarter, clock 12:00. Myers kickoff 58 yards to the ALCOA17, C. Woody return 7 yards to the ALCOA24 (Deaton).	
ALCOA drive start at 12:00.	
	P8
1-10 Alcoa 34 Myers rush for 6 yards to the ALCOA40 (Orr).	
	R9
1-10 CPA 49 Myers rush for 8 yards to the CPA41 (B. Smith).	
2-2 CPA 41 Shereef rush for 1 yard to the CPA40 (Orr).	
	R10
1-10 CPA 37 Shereef rush for 12 yards to the CPA25, 1ST DOWN ALCOA (Hagan).	R11
1-10 CPA 25 Myers rush for 3 yards to the CPA22 (Hagan; B. Smith).	
2-7 CPA 22 Myers pass complete to Clabough for 7 yards to the CPA15, 1ST DOWN ALCOA (Hagan).	P12
1-10 CPA 15 Shereef rush for 11 yards to the CPA4, 1ST DOWN ALCOA, out-of-bounds (Howard), PENALTY F	R13
CPA illegal block 2 yards to the CPA2.	
1-G CPA 02 1st and 2.	
1-G CPA 02 M. Salter rush for 2 yards to the CPA0, TOUCHDOWN, clock 07:40.	
1-G CPA 03 Smith kick attempt good.	
Alcoa 10, CPA 0	
11 plays, 76 yards, 4:20	
Smith kickoff 43 yards to the CPA17, Purdue return 0 yards to the CPA17, out-of-bounds.	
CPA drive start at 07:40.	
	R3
1-10 CPA 28 Omer rush for loss of 2 yards to the CPA26 (C. Woody).	
2-12 CPA 26 Omer rush for 6 yards to the CPA32 (T. Woody).	
3-6 CPA 32 Weatherly rush for 2 yards to the CPA34 (Livesay).	
4-4 CPA 34 Purdue punt 50 yards to the ALCOA16, downed.	
4 plays, 17 yards, 2:36	
ALCOA drive start at 05:04.	
1-10 Alcoa 16 Myers rush for 11 yards to the ALCOA27, 1ST DOWN ALCOA (Orr).	R14
1-10 Alcoa 27 Shereef rush for 5 yards to the ALCOA32 (Orr).	
2-5 Alcoa 32 Shereef rush for loss of 1 yard to the ALCOA31 (Young).	
3-6 Alcoa 31 Myers rush for 36 yards to the CPA33, 1ST DOWN ALCOA, out-of-bounds (Barrett).	R15
1-10 CPA 33 Myers rush for 6 yards to the CPA27 (Omer).	
2-4 CPA 27 Myers pass incomplete to Hodge.	
3-4 CPA 27 M. Salter rush for 1 yard to the CPA26 (Gage).	
4-3 CPA 26 Timeout Alcoa, clock 01:41.	
4-3 CPA 26 Myers rush for 5 yards to the CPA21, fumble forced by Webster, fumble by Myers recovered F	R16
by ALCOA McKeehan at CPA22, 1ST DOWN ALCOA.	
1-10 CPA 22 Shereef rush for loss of 3 yards to the CPA25 (Barrett), PENALTY ALCOA holding 10 yards	
to the CPA35.	
1-23 CPA 35 1st and 23.	
1-23 CPA 35 Myers pass complete to Ogle-Kellogg for 34 yards to the CPA1, 1ST DOWN ALCOA (Barrett). F	P17
1-G CPA 01 M. Salter rush for no gain to the CPA1 (Omer; Deaton).	
END OF 3rd QUARTER: Alcoa 10, CPA 0	

		Time		1st D	owns	5	Conve	rsions			
Quarter Summary	Score	Poss	R	Р	Χ	Т	3rd	4th	Rushing	Passing	Penalties
CPA	0	02:36	1	0	0	1	0-1	0-0	4-17	0-0-0-0	1-2
Alcoa	7	09:24	7	3	0	10	1-1	0-0	18-116	3-4-0-51	1-10

Quickie Statistics (3rd quarter) CPA vs Alcoa (Dec 04, 2015 at Cookeville, Tenn.)

Score

FIRST DOWNS

RUSHES-YARDS (NET)

TOTAL OFFENSE PLAYS-YARDS

PASSING YDS (NET)

Fumble Returns-Yards

Punt Returns-Yards

Passes Att-Comp-Int

CPA

18-46

3-3-0

21-107

0

3

61

0-0

1-0

ALCOA

38-182

14-8-1

52-261

10

17

79

0-0

0-0

	ruiit Retuiris-Taius	1-0	0-0	
	Kickoff Returns-Yards	2-2	1-7	
	Interception Returns-Yards	1-27	0-0	
	Punts (Number-Avg)	3-35.7	2-24.0	
	Fumbles-Lost	1-1	1-0	
	Penalties-Yards	5-38	1-10	
	Possession Time	11:36	24:24	
	Third-Down Conversions	1 of 6	4 of 11	
	Fourth-Down Conversions	0 of 0	2 of 2	
CPA		Alcoa		
	No Cain Loss Not TD La Ava	Rushing	No Coin Loss Not T	
Rushing Chip Omer	No. Gain Loss Net TD Lg Avg 9 37 2 35 0 12 3.9	Jaylen Myers	No. Gain Loss Net T 12 115 3 112	D Lg Avg 0 36 9.3
Zack Weatherly	5 12 4 8 0 4 1.6	Karim Shereef	15 56 11 45	0 12 3.0
Wallace Barrett	2 5 0 5 0 5 2.5	Malik Salter	7 14 1 13	1 6 1.9
John Orr	1 0 0 0 0 0 0.0	Dustin Clabough	3 11 0 11	0 6 3.7
· · · · · · · · · · · · · · · · · · ·		zuem eidzeug.		0 0.7
Passing	C-A-I Yds TD Long Sack	Passing	C-A-I Yds TD	Long Sack
Zack Weatherly	3-3-0 61 0 45 1	Jaylen Myers	8-14-1 79 0	34 0
Receiving	No. Yards TD Long	Receiving	No. Yards TD Lo	ng
Wallace Barrett	2 50 0 45	Dustin Clabough	5 39 0	10
John Orr	1 11 0 11	Tykee Ogle-Kellogg	1 34 0	34
301111 011	1 11 0 11	Larry Hodge	1 5 0	5
		Jack Warwick	1 1 0	1
		odok Wai Wok		
Punting	No. Yds Avg Long In20 TB	Punting	No. Yds Avg Long	<u> In20 TB</u>
Price Purdue	3 107 35.7 50 1 0	Tykee Ogle-Kellogg	1 38 38.0 38	3 1 0
		Mitchell McClurg	1 10 10.0 10	0 0
Punt Returns	No. Yards TD Long	Punt Returns	No. Yards TD Lo	na
Wallace Barrett	1 0 0 0	T diff (Ctdiff)	140. 14143 12 20	<u> </u>
Kick Returns	No. Yards TD Long	Kick Returns	No. Yards TD Lo	<u>ng</u>
Bryce McCormick		Cameron Woody	1 / 0	/
Price Purdue	1 0 0 0			
Tackles	UA-A Total Sacks TFL	Tackles	UA-A Total Sacks	TFL
John Orr	7-1 8 0.0 0.0	Jon Decker	3-1 4 1.0	1.0
Wallace Barrett	6-2 8 0.0 2.0	Mitchell McClurg	2-2 4 0.0	0.0
Chip Omer	5-2 7 0.0 1.0	Tristan Woody	3-0 3 0.0	0.0
Jacob Webster	5-1 6 0.0 0.0	Terran Cox	3-0 3 0.0	0.0
<u> Otr Time</u>	Scoring Play			V-H
2nd 04:51	ALCOA - Ben Smith 28 yd field goal, 15			0 - 3
3rd 07:40	ALCOA - Malik Salter 2 yd run (Ben Smi	th kick), 11-76 4:20)	0 - 10

Play-by-Play Summary (4th quarter) CPA vs Alcoa (Dec 04, 2015 at Cookeville, Tenn.)

2-G CPA 01 2-G CPA 01	Start of 4th quarter, clock 12:00. M. Salter rush for 1 yard to the CPAO, TOUCHDOWN, clock 11:57.	
1-G CPA 03	Smith kick attempt good.	
	Alcoa 17, CPA 0 12 plays, 84 yards, 5:07	
	Smith kickoff 38 yards to the CPA22, Purdue return 8 yards to the CPA30 (Livesay).	
CPA drive start at 1 1-10 CPA 30 2-8 CPA 32 3-11 CPA 29 3-11 CPA 29 4-19 CPA 21	1:57. Omer rush for 2 yards to the CPA32 (Mi. McClurg; Decker). Barrett rush for loss of 3 yards to the CPA29, out-of-bounds (Mi. McClurg). PENALTY CPA IM declined. Weatherly sacked for loss of 8 yards to the CPA21 (Clark). Purdue punt 35 yards to the ALCOA44, fair catch by Clabough.	
ALCOA drive start a	<i>3 plays, minus 9 yards, 1:22</i> + 10:35	
1-10 Alcoa 44 2-8 Alcoa 46 3-5 Alcoa 49 3-10 Alcoa 44 1-10 CPA 16 2-2 CPA 08 3-2 CPA 08 3-10 CPA 16 3-10 CPA 16 4-10 CPA 16	McNear rush for 2 yards to the ALCOA46 (Orr). McNear rush for 3 yards to the ALCOA49 (Omer). PENALTY ALCOA false start 5 yards to the ALCOA44.	P18
4-10 CPA 10	Alcoa 20, CPA 0	
	8 plays, 40 yards, 3:59	
CPA drive start at 0	Smith kickoff 35 yards to the CPA25, Barrett return 11 yards to the CPA36 (Mi. McClurg; Warwick).	
1-10 CPA 36	Weatherly pass complete to Purdue for 13 yards to the CPA49, 1ST DOWN CPA, out-of-bounds (Cox).	P4
1-10 CPA 49 2-10 CPA 49 3-13 CPA 46 4-13 CPA 46	Weatherly rush for no gain to the CPA49 (T. Woody; Decker). Weatherly sacked for loss of 3 yards to the CPA46 (Livesay). Weatherly rush for no gain to the CPA46, out-of-bounds (Hodge). Weatherly sacked for loss of 14 yards to the CPA32 (Ma. McClurg). 5 plays, minus 4 yards, 1:59	
ALCOA drive start a	, , , , , , , , , , , , , , , , , , , ,	
1-10 CPA 32 2-5 CPA 27	McNear rush for 5 yards to the CPA27 (Howard).	
3-4 CPA 26	McNear rush for 1 yard to the CPA26 (Omer). Shereef rush for 2 yards to the CPA24 (Weatherly), PENALTY CPA face mask 5 yards to the CPA19, 1ST DOWN ALCOA.	X19
1-10 CPA 19	Mi. McClurg rush for 3 yards to the CPA16 (Orr).	
2-7 CPA 16 2-7 CPA 16	2nd and 7. Shereef rush for loss of 4 yards to the CPA20, fumble by Shereef recovered by ALCOA Mi.	
3-15 CPA 24	McClurg at CPA24. C. Woody rush for 11 yards to the CPA13 (Howard).	
4-4 CPA 13	Timeout Alcoa, clock 00: 36.	
4-4 CPA 13	Timeout CPA, clock 00:36.	
4-4 CPA 13	Shereef rush for 3 yards to the CPA10 (McDougal). 7 plays, 22 yards, 4:09	
CPA drive start at 0	, , , , , , , , , , , , , , , , , , , ,	
1-10 CPA 10	Timeout CPA, clock 00:28.	
1-10 CPA 10	Nabors rush for loss of 1 yard to the CPA9 (Motley).	
2-11 CPA 09	Nabors rush for no gain to the CPA9 (Maples).	
	End of game, clock 00:00.	
	2 plays, minus 1 yard, 0:28	
	FINAL SCORE: Alcoa 20, CPA 0	

Time 1st Downs Conversions Quarter Summary Rushing Passing Penalties Poss 3rd 4th CPA 0 03:49 0 1 0 1 0-2 0-1 9-(-27) 1-1-0-13 1-5 Alcoa 10 08:11 0-1 13-33 1-2-0-40 2-15 1-3

Quickie Statistics (4th quarter) CPA vs Alcoa (Dec 04, 2015 at Cookeville, Tenn.)

Score

FIRST DOWNS

RUSHES-YARDS (NET)

TOTAL OFFENSE PLAYS-YARDS

PASSING YDS (NET)

Fumble Returns-Yards

Kickoff Returns-Yards

Interception Returns-Yards

Punt Returns-Yards

Passes Att-Comp-Int

CPA

27-19

4-4-0

31-93

0-0

1-0

4-21

1-27

0

4

74

ALCOA

51-215

16-9-1

67-334 0-0

20

19

119

0-0

1-7

0-0

	Punts (Number-Avg) Fumbles-Lost Penalties-Yards Possession Time Third-Down Conversions	4-35.5 1-1 6-43 15:25 1 of 8	2-24.0 2-0 3-25 32:35 5 of 14
	Fourth-Down Conversions	0 of 1	2 of 3
CPA		Alcoa	
Rushing Chip Omer Wallace Barrett John Orr Wright Nabors	No. Gain Loss Net TD Lg Avg 10 39 2 37 0 12 3.7 3 5 3 2 0 5 0.7 1 0 0 0 0 0 0.0 2 0 1 -1 0 0 -0.5	Rushing Jaylen Myers Karim Shereef Malik Salter Dustin Clabough	No. Gain Loss Net TD Lg Avg 12 115 3 112 0 36 9.3 19 63 19 44 0 12 2.3 10 23 1 22 2 8 2.2 3 11 0 11 0 6 3.7
Passing Zack Weatherly	C-A-I Yds TD Long Sack 4-4-0 74 0 45 4	Passing Jaylen Myers Dustin Clabough	C-A-I Yds TD Long Sack 9-15-1 119 0 40 0 0-1-0 0 0 0 0
Receiving Wallace Barrett Price Purdue John Orr	No. Yards TD Long 2 50 0 45 1 13 0 13 1 11 0 11	Receiving Dustin Clabough Tykee Ogle-Kellogg Larry Hodge Jack Warwick	No. Yards TD Long 5 39 0 10 2 74 0 40 1 5 0 5 1 1 0 1
Punting Price Purdue	No. Yds Avg Long In20 TB 4 142 35.5 50 1 0	Punting Mitchell McClurg Tykee Ogle-Kellogg	No. Yds Avg Long In20 TB 1 10 10.0 10 0 0 1 38 38.0 38 1 0
Punt Returns Wallace Barrett	No. Yards TD Long 1 0 0 0	Punt Returns	No. Yards TD Long
Kick Returns Price Purdue Bryce McCormick	No. Yards TD Long 2 8 0 8 1 2 0 2	Kick Returns Cameron Woody	No. Yards TD Long 1 7 0 7
Tackles Chip Omer John Orr Wallace Barrett Andrew Howard	UA-A Total Sacks TFL 9-2 11 0.0 1.0 9-1 10 0.0 0.0 7-2 9 0.0 2.0 6-1 7 0.0 0.0	Tackles Mitchell McClurg Jon Decker Terran Cox Tristan Woody	UA-A Total Sacks TFL 3-4 7 0.0 1.0 3-3 6 1.0 1.0 4-0 4 0.0 0.0 3-1 4 0.0 0.0
Otr Time 2nd 04:51 3rd 07:40 4th 11:57 06:36	Scoring Play ALCOA - Ben Smith 28 yd field goal, 15- ALCOA - Malik Salter 2 yd run (Ben Smi ALCOA - Malik Salter 1 yd run (Ben Smi ALCOA - Ben Smith 33 yd field goal, 8-4	th kick), 11-76 4:20 th kick), 12-84 5:07	

2014 Class 3A Football Playoffs

November 7 - December 5, 2014





2014 TSSAA BlueCross Bowl Division I Class 3A Championship Game

Alcoa HS vs Christ Presbyterian (Dec 05, 2014)

Scoring Summary

Scoring Summary (Final)

Alcoa HS (13-2) vs. Christ Presbyterian (15-0)

Date: Dec 05, 2014 • Site: Cookeville, Tenn. • Stadium: Tucker Stadium • Attendance:

Score by Quarters				1	2	3	4	Score
Alcoa HS				0	0	0	0	0
Christ Presbyterian				7	0	0	0	7
SCORING SUMMARY						ALC -CPA		
1st 07:47 CPA Hockaday 3 yd run (Osborn kick)								
10 plays, 83 yards, TOP 4:13								0 – 7

Kickoff time: 3:07 PM • End of Game: 5:25 • Total elapsed time: 2:18

Referee: Ken Melton •
Umpire: Ryan Aulds •
Linesman: Robby Milliken •
Line judge: Daniel Dilon •
Back judge: Jimmy Melton •
Field judge: Barry Blackwell •
Side judge: Robert Springer •
Alternate: Steven Webb •

Temperature: 66 • Wind: SSW@13 • Weather: Cloudy, very nice

Offensive MVP: Jay Hockaday (CPA)

Defensive MVP: Jonathan Decker (Alcoa)

Team Statistics

Team Statistics (Final)

		Tea
Team Totals	ALC	CPA
FIRST DOWNS	10	12
Rushing	9	12
Passing	0	0
Penalty	1	0
NET YARDS RUSHING	169	252
Rushing Attempts	37	54
Average Per Rush	4.6	4.7
Rushing Touchdowns	0	1
Yards Gained Rushing	182	278
Yards Lost Rushing	13	26
NET YARDS PASSING	36	0
Completions-Attempts-Int	5-15-1	0-2-0
Average Per Attempt	2.4	0.0
Average Per Completion	7.2	0.0
Passing Touchdowns	0	0
TOTAL OFFENSE YARDS	205	252
Total offense plays	52	56
Average Gain Per Play	3.9	4.5
Fumbles: Number-Lost	0-0	0-0
Penalties: Number-Yards	5-46	6-55
PUNTS-YARDS	4-125	4-155
Average Yards Per Punt	31.2	38.8
Net Yards Per Punt	31.2	33.8
Inside 20	1	0
50+ Yards	0	1
Touchbacks	0	1
Fair catch	4	0
KICKOFFS-YARDS	1-50	2-73
Average Yards Per Kickoff	50.0	36.5
Net Yards Per Kickoff	43.0	29.0
Touchbacks	0	0
Punt returns: Number-Yards-TD	0-0-0	0-0-0
Average Per Return	0.0	0.0
Kickoff returns: Number-Yds-TD	2-15-0	1-7-0
Average Per Return	7.5	7.0
Interceptions: Number-Yds-TD	0-0-0	1-0-0
Fumble Returns: Number-Yds-TD	0-0-0	0-0-0
Miscellaneous Yards	0-0-0	0-0-0
Possession Time	22:45	25:15
1st Quarter	5:23	6:37
2nd Quarter	5:22	6:38
3rd Quarter	6:46	5:14
4th Quarter	5:14	6:46
Third-Down Conversions	3 of 11	5 of 13
Fourth-Down Conversions	1 of 4	1 of 3
Red-Zone Scores-Chances	0-0	1-2
Touchdowns	0-0	1-2
	0-0	0-2
Field goals	2-11	1-1
Sacks By: Number-Yards PAT Kicks		
	0-0	1-1
Field Goals	0-0	0-1
Points off turnovers	0	0

Individual Statistics

Individual Statistics (Final)

Alcoa HS

Christ Presbyterian

RUSHING	No.	Gain	Loss	Net	TD	Lg	Avg.
Tyson	27	149	7	142	0	32	5.3
Myers	5	22	1	21	0	8	4.2
Clabough	2	6	0	6	0	6	3.0
Woody, Cal.	1	5	0	5	0	5	5.0
Dockery, B.	1	0	2	-2	0	0	-2.0
Shereef	1	0	3	-3	0	0	-3.0
Totals	37	182	13	169	0	32	4.6

RUSHING	No.	Gain	Loss	Net	TD	Lg	Avg.
Hockaday	27	131	7	124	1	24	4.6
Weatherly	17	96	17	79	0	29	4.6
Barrett	5	33	2	31	0	13	6.2
Omer	5	18	0	18	0	6	3.6
Totals	54	278	26	252	1	29	4.7

PASSING	Cmp-Att-Int	Yds	TD	Long	Sack
Myers	5-12-1	36	0	12	1
TEAM	0-3-0	0	0	0	0
Totals	5-15-1	36	0	12	1

PASSING	Cmp-Att-Int	Yds	TD	Long	Sack
TEAM	0-1-0	0	0	0	0
Osborn	0-1-0	0	0	0	0
Weatherly	0-0-0	0	0	0	2
Totals	0-2-0	0	0	0	2

RECEIVING	No.	Yds	TD	Lg
Clabough	3	13	0	6
Woody, Cal.	1	12	0	12
Teeter	1	11	0	11
Totals	5	36	0	12

RECEIVING	No.	Yds	TD	Lg
Totals	0	0	0	0

PUNTING	No.	Yds	Avg	Long	In20	ТВ
Gist	4	125	31.2	40	1	0
Totals	4	125	31.2	40	1	0

PUNTING	No.	Yds	Avg	Long	In20	ТВ
Osborn	3	111	37.0	51	0	0
Weatherly	1	44	44.0	44	0	1
Totals	4	155	38.8	51	0	1

		Punts			Kickoffs			Intercept		
ALL RETURNS	No	Yds	Lg	No	Yds	Lg	No	Yds	Lg	
Clabough	0	0	0	1	6	6	0	0	0	
Teeter	0	0	0	1	9	9	0	0	0	
Totals	0	0	0	2	15	9	0	0	0	

		Punts		Kickoffs			Intercept			
ALL RETURNS										
Osborn	0	0	0	0	0	0	1	0	0	
Omer	0	0	0	1	7	7	0	0	0	
Totals	0	0	0	1	7	7	1	0	0	

ALL PURPOSE	Rush	Rcv	KR	PR	IR	Total
Tyson	142	0	0	0	0	142
Clabough	6	13	6	0	0	25
Myers	21	0	0	0	0	21
Teeter	0	11	9	0	0	20
Woody, Cal.	5	12	0	0	0	17
Dockery, B.	-2	0	0	0	0	-2
Shereef	-3	0	0	0	0	-3
Totals	169	36	15	0	0	220

ALL PURPOSE	Rush	Rcv	KR	PR	IR	Total
Hockaday	124	0	0	0	0	124
Weatherly	79	0	0	0	0	79
Barrett	31	0	0	0	0	31
Omer	18	0	7	0	0	25
Totals	252	0	7	0	0	259

06:37 37 yards Missed

FIELD GOAL ATTEMPTS

FIELD GOAL ATTEMPTS

Osborn

KICKOFFS	No.	Yds	ТВ	ОВ	Avg.
Posada	1	50	0	0	50.0

KICKOFFS No. Yds TB OB Avg.

FUMBLES: Alcoa HS-None. Christ Presbyterian-None.

Drive Chart

Drive Chart (Final)

Team Otr Spot Time Obtained Spot Time How Lost PI-Yds ALC 1st A31 07:47 Kickoff A43 06:05 Interception 4-12 ALC 1st A25 03:41 Punt C35 11:55 Downs 9-40 ALC 2nd A20 06:37 Missed FG C40 01:20 Punt 11-40 ALC 2nd C41 00:00 Downs C41 00:00 End of half 0-0 ALC 3rd A31 12:00 Kickoff C22 08:22 Downs 7-47 ALC 3rd A23 06:19 Punt A25 05:18 Punt 3-2 ALC 3rd A32 03:01 Punt A32 00:54 Punt 3-0 ALC 4th A20 08:06 Punt C46 04:30 Punt 7-34 ALC 4th A42 <th>TOP 1:42 3:46 5:17 0:00 3:38 1:01 2:07 3:36 1:38 4:13</th> <th>RZ</th>	TOP 1:42 3:46 5:17 0:00 3:38 1:01 2:07 3:36 1:38 4:13	RZ
ALC 1st A31 07:47 Kickoff A43 06:05 Interception 4-12 ALC 1st A25 03:41 Punt C35 11:55 Downs 9-40 ALC 2nd A20 06:37 Missed FG C40 01:20 Punt 11-40 ALC 2nd C41 00:00 Downs C41 00:00 End of half 0-0 ALC 3rd A31 12:00 Kickoff C22 08:22 Downs 7-47 ALC 3rd A23 06:19 Punt A25 05:18 Punt 3-2 ALC 3rd A32 03:01 Punt A32 00:54 Punt 3-0 ALC 4th A20 08:06 Punt C46 04:30 Punt 7-34 ALC 4th A42 01:38 Downs C39 00:00 Downs 8-19 CPA 1st C17	1:42 3:46 5:17 0:00 3:38 1:01 2:07 3:36 1:38	RZ
ALC 1st A25 03:41 Punt C35 11:55 Downs 9-40 ALC 2nd A20 06:37 Missed FG C40 01:20 Punt 11-40 ALC 2nd C41 00:00 End of half 0-0 ALC 3rd A31 12:00 Kickoff C22 08:22 Downs 7-47 ALC 3rd A23 06:19 Punt A25 05:18 Punt 3-2 ALC 3rd A32 03:01 Punt A32 00:54 Punt 3-0 ALC 4th A20 08:06 Punt C46 04:30 Punt 7-34 ALC 4th A42 01:38 Downs C39 00:00 Downs 8-19 CPA 1st C17 12:00 Kickoff A00 07:47 * TOUCHDOWN 10-83	3:46 5:17 0:00 3:38 1:01 2:07 3:36 1:38	
ALC 2nd A20 06:37 Missed FG C40 01:20 Punt 11-40 ALC 2nd C41 00:00 Downs C41 00:00 End of half 0-0 ALC 3rd A31 12:00 Kickoff C22 08:22 Downs 7-47 ALC 3rd A23 06:19 Punt A25 05:18 Punt 3-2 ALC 3rd A32 03:01 Punt A32 00:54 Punt 3-0 ALC 4th A20 08:06 Punt C46 04:30 Punt 7-34 ALC 4th A42 01:38 Downs C39 00:00 Downs 8-19 CPA 1st C17 12:00 Kickoff A00 07:47 * TOUCHDOWN 10-83	5:17 0:00 3:38 1:01 2:07 3:36 1:38	
ALC 2nd C41 00:00 Downs C41 00:00 End of half 0-0 ALC 3rd A31 12:00 Kickoff C22 08:22 Downs 7-47 ALC 3rd A23 06:19 Punt A25 05:18 Punt 3-2 ALC 3rd A32 03:01 Punt A32 00:54 Punt 3-0 ALC 4th A20 08:06 Punt C46 04:30 Punt 7-34 ALC 4th A42 01:38 Downs C39 00:00 Downs 8-19 CPA 1st C17 12:00 Kickoff A00 07:47 * TOUCHDOWN 10-83	0:00 3:38 1:01 2:07 3:36 1:38	
ALC 3rd A31 12:00 Kickoff C22 08:22 Downs 7-47 ALC 3rd A23 06:19 Punt A25 05:18 Punt 3-2 ALC 3rd A32 03:01 Punt A32 00:54 Punt 3-0 ALC 4th A20 08:06 Punt C46 04:30 Punt 7-34 ALC 4th A42 01:38 Downs C39 00:00 Downs 8-19 CPA 1st C17 12:00 Kickoff A00 07:47 * TOUCHDOWN 10-83	3:38 1:01 2:07 3:36 1:38	
ALC 3rd A23 06:19 Punt A25 05:18 Punt 3-2 ALC 3rd A32 03:01 Punt A32 00:54 Punt 3-0 ALC 4th A20 08:06 Punt C46 04:30 Punt 7-34 ALC 4th A42 01:38 Downs C39 00:00 Downs 8-19 CPA 1st C17 12:00 Kickoff A00 07:47 * TOUCHDOWN 10-83	1:01 2:07 3:36 1:38	
ALC 3rd A32 03:01 Punt A32 00:54 Punt 3-0 ALC 4th A20 08:06 Punt C46 04:30 Punt 7-34 ALC 4th A42 01:38 Downs C39 00:00 Downs 8-19 CPA 1st C17 12:00 Kickoff A00 07:47 * TOUCHDOWN 10-83	2:07 3:36 1:38	
ALC 4th A20 08:06 Punt C46 04:30 Punt 7-34 ALC 4th A42 01:38 Downs C39 00:00 Downs 8-19 CPA 1st C17 12:00 Kickoff A00 07:47 * TOUCHDOWN 10-83	3:36 1:38	
ALC 4th A42 01:38 Downs C39 00:00 Downs 8-19 CPA 1st C17 12:00 Kickoff A00 07:47 * TOUCHDOWN 10-83	1:38	
CPA 1st C17 12:00 Kickoff A00 07:47 * TOUCHDOWN 10-83		
	4:13	
CPA 1st C34 06:05 Interception C39 03:41 Punt 3-5		#
	2:24	
CPA 2nd C35 11:55 Downs A20 06:37 Missed FG 12-45	5:18	#
CPA 2nd C11 01:20 Punt C41 00:00 Downs 8-30	1:20	
CPA 3rd C40 12:00 Possession C40 12:00 Kickoff 0-0	0:00	
CPA 3rd C22 08:22 Downs C26 06:19 Punt 4-4	2:03	
CPA 3rd C35 05:18 Punt C44 03:01 Punt 3-9	2:17	
CPA 3rd C30 00:54 Punt A44 08:06 Punt 10-26	4:48	
CPA 4th C43 04:30 Punt A42 01:38 Downs 7-15	2:52	
CPA 4th C39 00:00 Downs C39 00:00 End of half 0-0	0:00	
1st 2nd 3rd 4th 1st 2nd		
Alcoa HS Qtr Qtr Qtr Qtr Half Half Total		
Time of possession 05:23 05:22 06:46 05:14 10:45 12:00 22:45		
3rd Down Conversions 1/2 0/2 0/3 2/4 1/4 2/7 3/11		
Average field position A28 A20 A28 A31 A25 A29 A28		
4th Down Conversions 0/0 1/2 0/1 0/1 1/2 0/2 1/4		
1st 2nd 3rd 4th 1st 2nd		
Christ Presbyterian Qtr Qtr Qtr Half Half Total		
Time of possession 06:37 06:38 05:14 06:46 13:15 12:00 25:15		
3rd Down Conversions 1/3 1/3 0/2 3/5 2/6 3/7 5/13		
Average field position C25 C23 C29 C43 C24 C32 C28		
4th Down Conversions 1/1 0/1 0/0 0/1 1/2 0/1 1/3		

Drive Chart (By Quarter)

		Dr	ive Star	ted		Drive Ended				Consumed		
Team	Qtr	Spot	Time	Obtained	Spot	Time		How Lost	PI-Yds	ТОР	RZ	
CPA	1st	C17	12:00	Kickoff	A00	07:47	*	TOUCHDOWN	10-83	4:13	#	
ALC	1st	A31	07:47	Kickoff	A43	06:05		Interception	4-12	1:42		
CPA	1st	C34	06:05	Interception	C39	03:41		Punt	3-5	2:24		
ALC	1st	A25	03:41	Punt	C35	11:55		Downs	9-40	3:46		
CPA	2nd	C35	11:55	Downs	A20	06:37		Missed FG	12-45	5:18	#	
ALC	2nd	A20	06:37	Missed FG	C40	01:20		Punt	11-40	5:17		
CPA	2nd	C11	01:20	Punt	C41	00:00		Downs	8-30	1:20		
ALC	2nd	C41	00:00	Downs	C41	00:00		End of half	0-0	0:00		
CPA	3rd	C40	12:00	Possession	C40	12:00		Kickoff	0-0	0:00		
ALC	3rd	A31	12:00	Kickoff	C22	08:22		Downs	7-47	3:38		
CPA	3rd	C22	08:22	Downs	C26	06:19		Punt	4-4	2:03		
ALC	3rd	A23	06:19	Punt	A25	05:18		Punt	3-2	1:01		
CPA	3rd	C35	05:18	Punt	C44	03:01		Punt	3-9	2:17		
ALC	3rd	A32	03:01	Punt	A32	00:54		Punt	3-0	2:07		
CPA	3rd	C30	00:54	Punt	A44	08:06		Punt	10-26	4:48		
ALC	4th	A20	08:06	Punt	C46	04:30		Punt	7-34	3:36		
CPA	4th	C43	04:30	Punt	A42	01:38		Downs	7-15	2:52		
ALC	4th	A42	01:38	Downs	C39	00:00		Downs	8-19	1:38		
CPA	4th	C39	00:00	Downs	C39	00:00		End of half	0-0	0:00		

Defensive Statistics

Defensive Statistics (Final)

									_			
##	Alcoa HS	Solo	Ast	Total	TFL/Yds	FF	FR-Yds	Int-Yds	BrUp	Blkd	Sack/Yds	QBH
30	Clabough	6	5	8.5	0.5/2							
8	Koko	6	3	7.5	1.5/4							
27	Warwick, Jak.	6	2	7.0	0.5/1							
40	Maples, K.	4	5	6.5								
91	Decker	5	2	6.0	2.5/12						1.0/10	
43	Hess	4	1	4.5								
7	McClurg, Ma.	3	1	3.5	1.5/5							
6	Dockery, B.	2	3	3.5	1.5/2				1		1.0/1	
85	Teeter	1	2	2.0								
20	Clark	1	1	1.5								1
10	Woody, Cal.	1	1	1.5								
5	Gist	1		1.0								

##	Christ Presbyterian	Solo	Ast	Total	TFL/Yds	FF	FR-Yds	Int-Yds	BrUp	Blkd	Sack/Yds	QBH
12	Hockaday	10	4	12.0	0.5/1							
25	Barrett	4	2	5.0	1.0/5							
10	Whitaker	3	3	4.5								
17	Orr	3	3	4.5	0.5/1							
45	Omer	4		4.0	2.0/4						1.0/1	1
55	Smith, Cole	3	1	3.5								1
7	Osborn	3		3.0				1-0				
4	Keck	1	4	3.0	0.5/1						•	1
1	Nichols	2		2.0							•	1
21	Webster	1	1	1.5							•	
14	Hudson		1	0.5							•	
46	Wright		1	0.5	0.5/1							

Participation Report

Participation Report (Final)

Alcoa HS: 2-Tyson, 4-Woody, Cam., 5-Gist, 6-Dockery, B., 7-McClurg, Ma., 8-Koko, 10-Woody, Cal., 12-Hodge, 13-Myers, 20-Clark, 21-Woody, T., 25-McClanahan, 26-Shereef, 27-Warwick, Jak., 30-Clabough, 40-Maples, K., 43-Hess, 55-Evans, 85-Teeter, 91-Decker, 96-Posada.

Christ Presbyterian: 1-Nichols, 2-Weatherly, 4-Keck, 7-Osborn, 10-Whitaker, 12-Hockaday, 14-Hudson, 17-Orr, 21-Webster, 25-Barrett, 45-Omer, 46-Wright, 55-Smith, Cole.

Box Score

Box Score (Final)

```
1 2 3 4
Score by Quarters
                                Score
Alcoa HS..... 0 0 0 0 - 0
                                         Record: (13-2)
Christ Presbyterian. 7 0 0 0 - 7
                                         Record: (15-0)
Scoring Summary:
1st 07:47 CPA - Hockaday 3 yd run (Osborn kick), 10-83 4:13, ALC 0 - CPA 7
                                 ALC
                                          CPA
FIRST DOWNS.....
                                  10
                                           12
RUSHES-YARDS (NET).....
                               37-169 54-252
PASSING YDS (NET).....
                                  36
                                            0
Passes Att-Comp-Int.....
                              15-5-1
                                       2-0-0
                             52-205
                                     56-252
TOTAL OFFENSE PLAYS-YARDS.....
Fumble Returns-Yards.....
                                 0 - 0
                                         0 - 0
Punt Returns-Yards.....
                                 0 - 0
                                         0 - 0
Kickoff Returns-Yards.....
                               2-15
                                         1-7
Interception Returns-Yards....
                                0 - 0
                                         1-0
Punts (Number-Avg).......... 4-31.2 4-38.8
Fumbles-Lost.....
                                 0 - 0
                                         0 - 0
Penalties-Yards.....
                                5-46
                                        6-55
Possession Time.....
                              22:45
                                       25:15
Third-Down Conversions...... 3 of 11 5 of 13
Fourth-Down Conversions..... 1 of 4 1 of 3
Red-Zone Scores-Chances.....
                                0 - 0
                                         1-2
Sacks By: Number-Yards.....
                                2-11
                                          1-1
RUSHING: Alcoa HS-Tyson 27-142; Myers 5-21; Clabough 2-6; Woody, Cal.
1-5; Dockery, B. 1-minus 2; Shereef 1-minus 3. Christ Presbyterian-Hockaday
27-124; Weatherly 17-79; Barrett 5-31; Omer 5-18.
PASSING: Alcoa HS-Myers 5-12-1-36; TEAM 0-3-0-0. Christ Presbyterian-TEAM
0-1-0-0; Osborn 0-1-0-0; Weatherly 0-0-0-0.
RECEIVING: Alcoa HS-Clabough 3-13; Woody, Cal. 1-12; Teeter 1-11. Christ
Presbyterian-.
INTERCEPTIONS: Alcoa HS-None. Christ Presbyterian-Osborn 1-0.
FUMBLES: Alcoa HS-None. Christ Presbyterian-None.
Stadium: Tucker Stadium
                            Attendance: 0
Kickoff time: 3:07 PM End of Game: 5:25
                                           Total elapsed time: 2:18
Officials: Referee: Ken Melton; Umpire: Ryan Aulds; Linesman: Robby Milliken;
Line judge: Daniel Dilon; Back judge: Jimmy Melton; Field judge: Barry Blackwell;
Side judge: Robert Springer; Alternate: Steven Webb;
                     Wind: SSW@13
Temperature: 66
                                    Weather: Cloudy, very nice
Offensive MVP: Jay Hockaday (CPA)
Defesive MVP: Jonathan Decker (Alcoa)
     Alcoa HS vs Christ Presbyterian (Dec 05, 2014 at Cookeville, Tenn.)
```

TACKLES (UA-A): Alcoa HS-Clabough 6-5; Koko 6-3; Warwick, Jak. 6-2;

SACKS (UA-A): Alcoa HS-Dockery, B. 1-0; Decker 1-0. Christ

Presbyterian-Omer 1-0.

Maples, K. 4-5; Decker 5-2; Hess 4-1; McClurg, Ma. 3-1; Dockery, B. 2-3; Teeter 1-2; Woody, Cal. 1-1; Clark 1-1; Gist 1-0. Christ Presbyterian-Hockaday 10-4; Barrett 4-2; Orr 3-3; Whitaker 3-3; Omer 4-0; Smith, Cole 3-1; Osborn 3-0; Keck 1-4; Nichols 2-0; Webster 1-1; Wright 0-1; Hudson 0-1.

Player participation:

Alcoa HS: 2-Tyson, 4-Woody, Cam., 5-Gist, 6-Dockery, B., 7-McClurg, Ma., 8-Koko, 10-Woody, Cal., 12-Hodge, 13-Myers, 20-Clark, 21-Woody, T., 25-McClanahan, 26-Shereef, 27-Warwick, Jak., 30-Clabough, 40-Maples, K., 43-Hess, 55-Evans, 85-Teeter, 91-Decker, 96-Posada.

Christ Presbyterian: 1-Nichols, 2-Weatherly, 4-Keck, 7-Osborn, 10-Whitaker, 12-Hockaday, 14-Hudson, 17-Orr, 21-Webster, 25-Barrett, 45-Omer, 46-Wright, 55-Smith, Cole.

Play-by-Play Summary

Play-by-Play Summary

1st Quarter

CPA has won the toss and will receive:				Captains for CPA: 66,12, 1, 7 and for Alcoa: 73,60,43,2
Cpa				CPA has won the toss and will recieve.
Cpa 10				Posada kickoff 50 yards to the CPA10, Omer return 7 yards to the CPA17 (Warwick, Jak.).
Cpa 1	Сра			Hockaday rush for 4 yards to the CPA21 (Woody, Cal.; Clabough).
Cpa	Сра	2-6		Hockaday rush for 10 yards to the CPA31, 1ST DOWN CPA (Maples, K.).
10 14 Nut-3 Notesday rush for 2 yards to the ALC-31 (McClurg, Ma.)	Сра			Hockaday rush for 24 yards to the ALC45, 1ST DOWN CPA (Koko).
Cpa 3-6 at Aick1 Weatherly rush for 29 yards to the ALC12, 1ST DOWN CPA, out-of-bounds (Koko). Cpa 1-1 at Aic12 Hockaday rush for 2 yards to the ALC3 (Maples, K.). Cpa 2-6 at Aic08 Weatherly rush for 3 yards to the ALC3 (Hess). Cpa 3-3 at Aic08 Hockaday rush for 3 yards to the ALC3 (Hess). Cpa 4-1 at Aic03 Hockaday rush for 3 yards to The ALC3 (Hess). Cpa 4-1 at Aic03 Hockaday rush for 3 yards to The ALC3 (Hess). Christ Presbyterian 7, Alcoa HS 0 Drive: 10 plays, 83 yards, TOP 04:13 Osborn kickoff 35 yards to the ALC35, Clabough return 6 yards to the ALC31 (Hudson: Webster). Aic Aic31 Aic Aic31 Clabough rush for 6 yards to the ALC37 (Barrett). Aic Aic32 Woody, Cal. rush for 5 yards to the ALC42, 1ST DOWN ALC (Barrett). Aic Aic42 Tyson rush for 1 yard to the ALC33 (Hockaday). Aic Aic42 Tyson rush for 2 yards to the CPA34, Osborn return 0 yards to the CPA34, out-of-bounds, QB hurry by Keck, PEALTY ALC holding declined. Cpa 1-1 at Cpa34 Omer rush for	Сра		at Alc45	Hockaday rush for 2 yards to the ALC43 (Clabough; Maples, K.).
Cpa	Cpa	2-8	at Alc43	Hockaday rush for 2 yards to the ALC41 (McClurg, Ma.).
Cpa 2-6 at Alc08 Weatherly rush for 3 yards to the ALC3 (Hess). Cpa 3-3 at Alc05 Hockaday rush for 3 yards to the ALC3 (Hess). Cpa 4-1 at Alc03 Hockaday rush for 3 yards to the ALC3 (Hess). Christ Presbyterian 7, Alcoa HS O Drive: 10 plays, 83 yards, TOP 04:13 Osborn kick attempt good. Christ Presbyterian 7, Alcoa HS O Drive: 10 plays, 83 yards, TOP 04:13 Osborn kickoff 35 yards to the ALC3, Clabough return 6 yards to the ALC31 (Hudson: Webster). Alc 10 at Alc31 (Libough rush for 6 yards to the ALC37 (Barrett). Alc 2-4 at Alc31 (Voody, Cal. rush for 5 yards to the ALC42, 1ST DOWN ALC (Barrett). Alc 2-9 at Alc43 (Voody, Cal. rush for 5 yards to the ALC43 (Hockaday). Alc 2-9 at Alc43 (Vorse pass intercepted by Osborn at the CPA34, Osborn return 0 yards to the CPA34, out-of-bounds, OB hurry by Keck, PENALTY ALC holding declined. Drive: 4 plays, 12 yards, TOP 01:42 Cpa 10 Cpa34 (Cpa34) Omer rush for 2 yards to the CPA36 (Clark:Maples, K.). Cpa 3-1 at Cpa34 (Cpa34) Omer rush for 2 yards to the CPA36 (Clark:Maples, K.). Cpa 3-1 at Cpa34 (Cpa34) Hockaday rush for loss of 4 yards to the CPA39 (McClurg, Ma.). Cpa 4-5 at Cpa39 (Timeout Christ Presbyterian, clock 03:54. Cpa 4-5 at Cpa39 (Spar) (Vorse) Spars (Cpa39) (Spars) (Vorse) Spars (Cpa39) (McClurg, Ma.). Cpa 4-5 at Cpa39 (Spars) (Spars) (Vorse) Spars (Cpa39) (McClurg, Ma.). Cpa 4-5 at Cpa39 (Spars) (Spars) (Vorse) Spars (Cpa39) (McClurg, Ma.). Cpa 4-5 at Cpa39 (Spars) (Spars) (Vorse) Spars (Collabough). Alc 1- at Alc25 (ALCOA HS drive start at 03:41. Alc 1- at Alc25 (Myers pass incomplete to Clabough. Myers pass incomplete to Clabough. Myers pass incomplete to Clabough.	Cpa	3-6	at Alc41	Weatherly rush for 29 yards to the ALC12, 1ST DOWN CPA , out-of-bounds (Koko).
Cpa 3-3 at Alc05 Hockaday rush for 2 yards to the ALC3 (Hoss). Cpa 4-1 at Alc03 Hockaday rush for 3 yards to the ALC0, 1ST DOWN CPA, TOUCHDOWN, clock 07:47. Osborn kick attempt good. Christ Presbyterian 7, Alcoa HS 0 Drive: 10 plays, 83 yards, TOP 04:13 Osborn kick off 35 yards to the ALC25, Clabough return 6 yards to the ALC31 (Hudson; Webster). Alc 10 at Alc31 ALC0A HS drive start at 07:47. Alc 10 at Alc31 Clabough rush for 6 yards to the ALC37 (Barrett). Alc 2-4 at Alc37 Woody, Cal. rush for 5 yards to the ALC42, 1ST DOWN ALC (Barrett). Alc 2-9 at Alc43 Myers pass intercepted by Osborn at the CPA34, Osborn return 0 yards to the CPA34, out-of-bounds, OB hurry by Kerk, PENULT VALC holding declined. Cpa 1- at Cpa34 Christ PRESBYTERIAN drive start at 06:05. Cpa 2-8 at Cpa36 PENALTY ALC encroachment (Decker) 5 yards to the CPA41. Cpa 3-1 dr Cpa43 Hockaday rush for loss of 4 yards to the CPA39 (McClurg, Ma.). Cpa 4-5 at Cpa39 Osborn punt 36 yards to the ALC35, downed. Drive: 3 plays, 5 yards, TOP 02:24 Alc 1- at Alc25 Myers pass incomplete to Clabough. Myers pass incomplete to Clabough. Alc 1- at Cpa39 Osborn punt 36 yards to the CPA39 (McClurg, Ma.). Cpa 4-5 at Cpa39 Osborn punt 36 yards to the ALC35, downed. Drive: 3 plays, 5 yards, TOP 02:24 Alc 1- at Alc25 Myers pass incomplete to Clabough. Myers pass incomplete to Clabough. Myers pass incomplete to Clabough. Myers pass incomplete to Clabough. Myers pass incomplete to Clabough. Myers pass incomplete to Clabough. Myers pass incomplete to Clabough. Myers pass incomplete to Clabough. Myers pass incomplete to Clabough. Myers pass incomplete to Clabough. Myers pass incomplete to Clabough. Myers pass incomplete to Clabough. Myers pass incomplete to Clabough. Myers pass incomplete to Clabough. Myers pass incomplete to Clabough. Myers pass incomplete to Clabough. Myers pass incomplete to Clabough.	Сра		at Alc12	Hockaday rush for 4 yards to the ALC8 (Maples, K.).
Cpa 4-1 at Alc03 Hockaday rush for 3 yards to the ALC0, 1ST DOWN CPA, TOUCHDOWN, clock 07:47. Osborn kick attempt good. Christ Presbyterian 7, Alcoa HS 0 Drive: 10 plays, 83 yards, TOP 04:13 Osborn kickoff 35 yards to the ALC25, Clabough return 6 yards to the ALC31 (Hudson:Webster). Alc 1- 10 at Alc31 ALCOA HS drive start at 07:47. Alc 1- 10 at Alc31 Woody, Cal. rush for 6 yards to the ALC37 (Barrett). Alc 2-4 at Alc37 Woody, Cal. rush for 5 yards to the ALC42, 1ST DOWN ALC (Barrett). Alc 2-9 at Alc43 Tyson rush for 1 yard to the ALC43 (Hockaday). Myers pass intercepted by Osborn at the CPA34, Osborn return 0 yards to the CPA34, out-of-bounds, QB hurry by Keck, PENALTY ALC holding declined. Drive: 4 plays, 12 yards, TOP 01:42 Cpa 1- 10 Cpa34 CHRIST PRESBYTERIAN drive start at 06:05. Cpa 1- 2- 3 at Cpa34 Omer rush for 2 yards to the CPA36 (Clark:Maples, K.). Cpa 2-8 at Cpa36 PENALTY ALC encroachment (Decker) 5 yards to the CPA41. Cpa 3-1 Index at Cpa41 Omer rush for 2 yards to the CPA39 (McClurg, Ma.). Cpa 4-5 at Cpa39 Timeout Christ Presbyterian, clock 03:54. Cpa 4-5 at Cpa39 Osborn punt 36 yards to the ALC37 (Decker Cpa39) Myers rush for 6 yards to the ALC38 (Clark:Maples, K.). Cpa 4-5 at Cpa39 Osborn punt 36 yards to the ALC39 (McClurg, Ma.). Alc 1- 1 at Alc25 ALCOA HS drive start at 03:41. Alc 1- 1 at Alc25 Myers pass incomplete to Clabough. Myers rush for 6 yards to the ALC31 (Osborn), PENALTY CPA face mask (Johnson) 15 yards to the ALC46, 15T	Cpa	2-6	at Alc08	Weatherly rush for 3 yards to the ALC5.
Osborn kick attempt good. Christ Presbyterian 7, Alcoa HS 0 Drive: 10 plays, 83 yards, TOP 04:13 Osborn kickoff 35 yards to the ALC25, Clabough return 6 yards to the ALC31 (Hudson:Webster). Alc 10 at Alc31 ALCOA HS drive start at 07:47. Alc 10 at Alc31 Clabough rush for 6 yards to the ALC37 (Barrett). Alc 2-4 at Alc37 Woody, Cal. rush for 5 yards to the ALC43, 1ST DOWN ALC (Barrett). Alc 10 at Alc42 Tyson rush for 1 yard to the ALC43 (Hockaday). Alc 2-9 at Alc43 Myers pass intercepted by Osborn at the CPA34, Osborn return 0 yards to the CPA34, out-of-bounds, OB hurry by Keck, PENALTY ALC holding declined. Drive: 4 plays, 12 yards, TOP 01:42 Cpa 1-10 Cpa34 Omer rush for 2 yards to the CPA36 (Clark; Maples, K.). Cpa 2-8 at Cpa34 Omer rush for 2 yards to the CPA36 (Clark; Maples, K.). Cpa 3-1 dr Cpa34 Hockaday rush for loss of 4 yards to the CPA39 (McClurg, Ma.). Cpa 4-5 at Cpa39 Timeout Christ Presbyterian, clock 03:54. Cpa 4-5 at Cpa39 Osborn punt 36 yards to the ALC35, downed. Drive: 3 plays, 5 yards, TOP 02:24 Alc 1-1 at Alc25 ALCOA HS drive start at 03:41. Alc 1-1 at Alc25 Myers pass incomplete to Clabough. Myers pass incomplete to Clabough. Myers pass incomplete to Clabough. Myers pass incomplete to Clabough. Myers pass incomplete to Clabough.	Cpa	3-3	at Alc05	Hockaday rush for 2 yards to the ALC3 (Hess).
Christ Presbyterian 7, Alcoa HS 0 Drive: 10 plays, 83 yards, TOP 04:13 Osborn kickoff 35 yards to the ALC25, Clabough return 6 yards to the ALC31 (Hudson:Webster). Alc 10 at Alc31 ALCOA HS drive start at 07:47. Alc 11 at Alc31 Clabough rush for 6 yards to the ALC37 (Barrett). Alc 2-4 at Alc37 Woody, Cal. rush for 5 yards to the ALC42, 1ST DOWN ALC (Barrett). Alc 11 at Alc42 Tyson rush for 1 yard to the ALC43 (Hockaday). Alc 2-9 at Alc43 Myers pass intercepted by Osborn at the CPA34, Osborn return 0 yards to the CPA34, out-of-bounds, OB hurry by Keck, PENALTY ALC holding declined. Drive: 4 plays, 12 yards, TOP 01:42 Cpa 1-10 Cpa34 CHRIST PRESBYTERIAN drive start at 06:05. Cpa 2-8 at Cpa34 Omer rush for 2 yards to the CPA36 (Clark:Maples, K.). Cpa 2-8 at Cpa34 PENALTY ALC encroachment (Decker) 5 yards to the CPA41. Cpa 3-1 at Cpa34 Hockaday rush for loss of 4 yards to the CPA39 (McClurg, Ma.). Cpa 4-5 at Cpa39 Timeout Christ Presbyterian, clock 03:54. Cpa 4-5 at Cpa39 Osborn punt 36 yards to the ALC25, downed. Drive: 3 plays, 5 yards, TOP 02:24 Alc 1-1 at Alc25 Myers pass incomplete to Clabough. Alc 1-1 at Alc25 Myers pass incomplete to Clabough. Alc 2-1 Alca Alca Myers rush for 6 yards to the ALC31 (Osborn), PENALTY CPA face mask (Johnson) 15 yards to the ALC46, 15T	Cpa	4-1	at Alc03	Hockaday rush for 3 yards to the ALCO, 1ST DOWN CPA , TOUCHDOWN, clock 07:47.
Drive: 10 plays, 83 yards, TOP 04:13 Osborn kickoff 35 yards to the ALC25, Clabough return 6 yards to the ALC31 (Hudson:Webster). Alc 10 at Alc31 ALCOA HS drive start at 07:47. Alc 11 at Alc31 Clabough rush for 6 yards to the ALC37 (Barrett). Alc 2-4 at Alc37 Woody, Cal. rush for 5 yards to the ALC42, 1ST DOWN ALC (Barrett). Alc 1-				Osborn kick attempt good.
Osborn kickoff 35 yards to the ALC25, Clabough return 6 yards to the ALC31 (Hudson; Webster). Alc 1. at Alc31 ALCOA H5 drive start at 07:47. Alc 1. at Alc31 Clabough rush for 6 yards to the ALC37 (Barrett). Alc 2-4 at Alc37 Woody, Cal. rush for 5 yards to the ALC42, 1ST DOWN ALC (Barrett). Alc 1. at Alc42 Tyson rush for 1 yard to the ALC43 (Hockaday). Alc 2-9 at Alc43 Myers pass intercepted by Osborn at the CPA34, Osborn return 0 yards to the CPA34, out-of-bounds, QB hurry by Keck, PENALTY ALC holding declined. Drive: 4 plays, 12 yards, TOP 01:42 Cpa 1. at Cpa34 Christ PRESBYTERIAN drive start at 06:05. Cpa 2-8 at Cpa36 PENALTY ALC encroachment (Decker) 5 yards to the CPA41. Cpa 2-3 at Cpa41 Omer rush for 2 yards to the CPA43 (Clabough). Cpa 3-1 at Cpa43 Hockaday rush for loss of 4 yards to the CPA39 (McClurg, Ma.). Cpa 4-5 at Cpa39 Osborn punt 36 yards to the ALC35, downed. Drive: 3 plays, 5 yards, TOP 02:24 Alc 1. at Alc25 Myers pass incomplete to Clabough. Myer Sush for 6 yards to the ALC31 (Osborn), PENALTY CPA face mask (Johnson) 15 yards to the ALC46, 1ST				Christ Presbyterian 7, Alcoa HS 0
Alc 10 at Alc31 ALCOA HS drive start at 07:47. Alc 11 at Alc31 Clabough rush for 6 yards to the ALC37 (Barrett). Alc 2-4 at Alc37 Woody, Cal. rush for 5 yards to the ALC42, 1ST DOWN ALC (Barrett). Alc 11 at Alc42 Tyson rush for 1 yard to the ALC43 (Hockaday). Alc 2-9 at Alc43 Myers pass intercepted by Osborn at the CPA34, Osborn return 0 yards to the CPA34, out-of-bounds, OB hurry by Keck, PENALTY ALC holding declined. Cpa 11 at Cpa34 Christ PRESBYTERIAN drive start at 06:05. Cpa 11 Cpa34 Omer rush for 2 yards to the CPA36 (Clark: Maples, K.). Cpa 2-8 at Cpa36 PENALTY ALC encroachment (Decker) 5 yards to the CPA41. Cpa 3-1 at Cpa41 Omer rush for 2 yards to the CPA39 (McClurg, Ma.). Cpa 4-5 at Cpa39 Timeout Christ Presbyterian, clock 03:54. Cpa 4-5 at Cpa39 Osborn punt 36 yards to the ALC25, downed. Drive: 3 plays, 5 yards, TOP 02:24 Alc 11 at Alc25 Myers pass incomplete to Clabough. Alc 12 at Alc25 Myers pass incomplete to Clabough. Myers rush for 6 yards to the ALC31 (Osborn), PENALTY CPA face mask (Johnson) 15 yards to the ALC46, 15T				Drive: 10 plays, 83 yards, TOP 04:13
Alc 10 at Alc31 AcCOA HS drive start at 07:47. Alc 11 at Alc31 Clabough rush for 6 yards to the ALC37 (Barrett). Alc 2-4 at Alc37 Woody, Cal. rush for 5 yards to the ALC42, 1ST DOWN ALC (Barrett). Alc 1- at Alc42 Tyson rush for 1 yard to the ALC43 (Hockaday). Alc 2-9 at Alc43 Myers pass intercepted by Osborn at the CPA34, Osborn return 0 yards to the CPA34, out-of-bounds, QB hurry by Keck, PENALTY ALC holding declined. Drive: 4 plays, 12 yards, TOP 01:42 Cpa 1- at Cpa34 CHRIST PRESBYTERIAN drive start at 06:05. Cpa 2-8 at Cpa36 PENALTY ALC encroachment (Decker) 5 yards to the CPA41. Cpa 2-3 at Cpa41 Omer rush for 2 yards to the CPA36 (Clark; Maples, K.). Cpa 3-1 at Cpa43 Hockaday rush for loss of 4 yards to the CPA39 (McClurg, Ma.). Cpa 4-5 at Cpa39 Osborn punt 36 yards to the ALC25, downed. Drive: 3 plays, 5 yards, TOP 02:24 Alc 1- at Alc25 Myers pass incomplete to Clabough. Myers rush for 6 yards to the ALC31 (Osborn), PENALTY CPA face mask (Johnson) 15 yards to the ALC46, 1ST				Osborn kickoff 35 yards to the ALC25, Clabough return 6 yards to the ALC31 (Hudson; Webster).
Alc 2-4 at Alc31 Woody, Cal. rush for 5 yards to the ALC42, 1ST DOWN ALC (Barrett). Alc 2-9 at Alc42 Tyson rush for 1 yard to the ALC43 (Hockaday). Alc 2-9 at Alc43 Myers pass intercepted by Osborn at the CPA34, Osborn return 0 yards to the CPA34, out-of-bounds, OB hurry by Keck, PENALTY ALC holding declined. Cpa 1- at Cpa34 CHRIST PRESBYTERIAN drive start at 06:05. Cpa 1- at Cpa34 Omer rush for 2 yards to the CPA36 (Clark; Maples, K.). Cpa 2-8 at Cpa36 PENALTY ALC encroachment (Decker) 5 yards to the CPA41. Cpa 3-1 at Cpa41 Omer rush for 2 yards to the CPA39 (McClurg, Ma.). Cpa 3-1 at Cpa43 Hockaday rush for loss of 4 yards to the CPA39 (McClurg, Ma.). Cpa 4-5 at Cpa39 Timeout Christ Presbyterian, clock 03:54. Cpa 4-5 at Cpa39 Osborn punt 36 yards to the ALC25, downed. Drive: 3 plays, 5 yards, TOP 02:24 Alc 1- at Alc25 Myers pass incomplete to Clabough. Alc 2- at Alc25 Myers pass incomplete to Clabough. Myers rush for 6 yards to the ALC31 (Osborn), PENALTY CPA face mask (Johnson) 15 yards to the ALC46, 1ST	Alc		at Alc31	ALCOA HS drive start at 07:47.
Alc 1- 10 at Alc42 Tyson rush for 1 yard to the ALC43 (Hockaday). Alc 2-9 at Alc43 Myers pass intercepted by Osborn at the CPA34, Osborn return 0 yards to the CPA34, out-of-bounds, QB hurry by Keck, PENALTY ALC holding declined. Drive: 4 plays, 12 yards, TOP 01:42 Cpa 1- at Cpa34 CHRIST PRESBYTERIAN drive start at 06:05. Cpa 2-8 at Cpa36 PENALTY ALC encroachment (Decker) 5 yards to the CPA41. Cpa 2-3 at Cpa41 Omer rush for 2 yards to the CPA36 (Clark: Maples, K.). Cpa 3-1 at Cpa43 Hockaday rush for loss of 4 yards to the CPA39 (McClurg, Ma.). Cpa 4-5 at Cpa39 Timeout Christ Presbyterian, clock 03:54. Cpa 4-5 at Cpa39 Osborn punt 36 yards to the ALC25, downed. Drive: 3 plays, 5 yards, TOP 02:24 Alc 1- at Alc25 Myers pass incomplete to Clabough. Alc 1- at Alc25 Myers pass incomplete to Clabough. Myers rush for 6 yards to the ALC31 (Osborn), PENALTY CPA face mask (Johnson) 15 yards to the ALC46, 15T	Alc		at Alc31	Clabough rush for 6 yards to the ALC37 (Barrett).
Alc 10 at Alc42 Tysoff Ush for 1 yard to the ALC43 (HOCKBODY). Alc 2-9 at Alc43 Myers pass intercepted by Osborn at the CPA34, Osborn return 0 yards to the CPA34, out-of-bounds, QB hurry by Keck, PENALTY ALC holding declined. Drive: 4 plays, 12 yards, TOP 01:42 Cpa 1- at Cpa34 CHRIST PRESBYTERIAN drive start at 06:05. Cpa 1- at Cpa34 Omer rush for 2 yards to the CPA36 (Clark:Maples, K.). Cpa 2-8 at Cpa36 PENALTY ALC encroachment (Decker) 5 yards to the CPA41. Cpa 2-3 at Cpa41 Omer rush for 2 yards to the CPA43 (Clabough). Cpa 3-1 at Cpa43 Hockaday rush for loss of 4 yards to the CPA39 (McClurg, Ma.). Cpa 4-5 at Cpa39 Timeout Christ Presbyterian, clock 03:54. Cpa 4-5 at Cpa39 Osborn punt 36 yards to the ALC25, downed. Drive: 3 plays, 5 yards, TOP 02:24 Alc 1- at Alc25 ALCOA HS drive start at 03:41. Alc 1- at Alc25 Myers pass incomplete to Clabough. Myers rush for 6 yards to the ALC31 (Osborn), PENALTY CPA face mask (Johnson) 15 yards to the ALC46, 1ST	Alc	2-4	at Alc37	Woody, Cal. rush for 5 yards to the ALC42, 1ST DOWN ALC (Barrett).
Cpa 1. at Cpa34 CHRIST PRESBYTERIAN drive start at 06:05. Cpa 1. at Cpa34 CPENALTY ALC encroachment (Decker) 5 yards to the CPA41. Cpa 2-8 at Cpa36 PENALTY ALC encroachment (Decker) 5 yards to the CPA41. Cpa 3-1 at Cpa41 Omer rush for 2 yards to the CPA36 (Clark:Maples, K.). Cpa 3-1 at Cpa41 Omer rush for 2 yards to the CPA43 (Clabough). Cpa 3-1 at Cpa43 Hockaday rush for loss of 4 yards to the CPA39 (McClurg, Ma.). Cpa 4-5 at Cpa39 Timeout Christ Presbyterian, clock 03:54. Cpa 4-5 at Cpa39 Osborn punt 36 yards to the ALC25, downed. Drive: 3 plays, 5 yards, TOP 02:24 Alc 1. at Alc25 ALCOA HS drive start at 03:41. Alc 1. at Alc25 Myers pass incomplete to Clabough. Myers rush for 6 yards to the ALC31 (Osborn), PENALTY CPA face mask (Johnson) 15 yards to the ALC46, 1ST	Alc		at Alc42	Tyson rush for 1 yard to the ALC43 (Hockaday).
Cpa 1- at Cpa34 CHRIST PRESBYTERIAN drive start at 06:05. Cpa 1- at Cpa34 Omer rush for 2 yards to the CPA36 (Clark:Maples, K.). Cpa 2-8 at Cpa36 PENALTY ALC encroachment (Decker) 5 yards to the CPA41. Cpa 3-1 at Cpa41 Omer rush for 2 yards to the CPA43 (Clabough). Cpa 3-1 cpa43 Hockaday rush for loss of 4 yards to the CPA39 (McClurg, Ma.). Cpa 4-5 at Cpa39 Timeout Christ Presbyterian, clock 03:54. Cpa 4-5 at Cpa39 Osborn punt 36 yards to the ALC25, downed. Drive: 3 plays, 5 yards, TOP 02:24 Alc 1- at Alc25 ALCOA HS drive start at 03:41. Alc 1- at Alc25 Myers pass incomplete to Clabough. Myers rush for 6 yards to the ALC31 (Osborn), PENALTY CPA face mask (Johnson) 15 yards to the ALC46, 1ST	Alc	2-9	at Alc43	
Cpa 10 Cpa34 CHRIST PRESBYTERIAN drive start at 06:05. Cpa 1- at Cpa34 Omer rush for 2 yards to the CPA36 (Clark; Maples, K.). Cpa 2-8 at Cpa36 PENALTY ALC encroachment (Decker) 5 yards to the CPA41. Cpa 2-3 at Cpa41 Omer rush for 2 yards to the CPA43 (Clabough). Cpa 3-1 at Cpa43 Hockaday rush for loss of 4 yards to the CPA39 (McClurg, Ma.). Cpa 4-5 at Cpa39 Timeout Christ Presbyterian, clock 03:54. Cpa 4-5 at Cpa39 Osborn punt 36 yards to the ALC25, downed. Drive: 3 plays, 5 yards, TOP 02:24 Alc 1- at Alc25 ALCOA HS drive start at 03:41. Alc 1- at Alc25 Myers pass incomplete to Clabough. Myers rush for 6 yards to the ALC31 (Osborn), PENALTY CPA face mask (Johnson) 15 yards to the ALC46, 1ST				Drive: 4 plays, 12 yards, TOP 01:42
Cpa 10 Cpa34 Omer rush for 2 yards to the CPA36 (Clark; Maples, K.). Cpa 2-8 at Cpa36 PENALTY ALC encroachment (Decker) 5 yards to the CPA41. Cpa 2-3 at Cpa41 Omer rush for 2 yards to the CPA43 (Clabough). Cpa 3-1 at Cpa43 Hockaday rush for loss of 4 yards to the CPA39 (McClurg, Ma.). Cpa 4-5 at Cpa39 Timeout Christ Presbyterian, clock 03:54. Cpa 4-5 at Cpa39 Osborn punt 36 yards to the ALC25, downed. Drive: 3 plays, 5 yards, TOP 02:24 Alc 1-10 at Alc25 ALCOA HS drive start at 03:41. Alc 1-10 at Alc25 Myers pass incomplete to Clabough. Myers rush for 6 yards to the ALC31 (Osborn), PENALTY CPA face mask (Johnson) 15 yards to the ALC46, 1ST	Сра			CHRIST PRESBYTERIAN drive start at 06:05.
Cpa 2-3 at Cpa41 Omer rush for 2 yards to the CPA43 (Clabough). Cpa 3-1 at Cpa43 Hockaday rush for loss of 4 yards to the CPA39 (McClurg, Ma.). Cpa 4-5 at Cpa39 Timeout Christ Presbyterian, clock 03:54. Cpa 4-5 at Cpa39 Osborn punt 36 yards to the ALC25, downed. Drive: 3 plays, 5 yards, TOP 02:24 Alc 1- at Alc25 ALCOA HS drive start at 03:41. Alc 1- at Alc25 Myers pass incomplete to Clabough. Myers rush for 6 yards to the ALC31 (Osborn), PENALTY CPA face mask (Johnson) 15 yards to the ALC46, 1ST	Сра			Omer rush for 2 yards to the CPA36 (Clark; Maples, K.).
Cpa 3-1 at Cpa43 Hockaday rush for loss of 4 yards to the CPA39 (McClurg, Ma.). Cpa 4-5 at Cpa39 Timeout Christ Presbyterian, clock 03:54. Cpa 4-5 cpa39 Osborn punt 36 yards to the ALC25, downed. Drive: 3 plays, 5 yards, TOP 02:24 Alc 1- at Alc25 ALCOA HS drive start at 03:41. Alc 2- at Alc25 Myers pass incomplete to Clabough. Myers rush for 6 yards to the ALC31 (Osborn), PENALTY CPA face mask (Johnson) 15 yards to the ALC46, 1ST	Сра	2-8	at Cpa36	PENALTY ALC encroachment (Decker) 5 yards to the CPA41.
Cpa 4-5 at Cpa39 Timeout Christ Presbyterian, clock 03:54. Cpa 4-5 at Cpa39 Osborn punt 36 yards to the ALC25, downed. Drive: 3 plays, 5 yards, TOP 02:24 Alc 1- at Alc25 ALCOA HS drive start at 03:41. Alc 1- at Alc25 Myers pass incomplete to Clabough. Myers rush for 6 yards to the ALC31 (Osborn), PENALTY CPA face mask (Johnson) 15 yards to the ALC46, 1ST	Сра	2-3		Omer rush for 2 yards to the CPA43 (Clabough).
Cpa 4-5 Cpa39 Timeout Christ Presbyterian, clock 03:54. Cpa 4-5 at Cpa39 Osborn punt 36 yards to the ALC25, downed. Drive: 3 plays, 5 yards, TOP 02:24 Alc 1- at Alc25 ALCOA HS drive start at 03:41. Alc 1- at Alc25 Myers pass incomplete to Clabough. Alc 2- at Alc25 Myers rush for 6 yards to the ALC31 (Osborn), PENALTY CPA face mask (Johnson) 15 yards to the ALC46, 1ST	Сра	3-1		Hockaday rush for loss of 4 yards to the CPA39 (McClurg, Ma.).
Cpa39	Сра	4-5		Timeout Christ Presbyterian, clock 03:54.
Alc 1- at Alc25 ALCOA HS drive start at 03:41. Alc 1- at Alc25 Myers pass incomplete to Clabough. Alc 2- at Alc25 Myers rush for 6 yards to the ALC31 (Osborn), PENALTY CPA face mask (Johnson) 15 yards to the ALC46, 1ST	Сра	4-5	at Cpa39	Osborn punt 36 yards to the ALC25, downed.
Alc 1- at Alc25 Myers pass incomplete to Clabough. Alc 2- at Alc25 Myers rush for 6 yards to the ALC31 (Osborn), PENALTY CPA face mask (Johnson) 15 yards to the ALC46, 1ST				Drive: 3 plays, 5 yards, TOP 02:24
10 at Alc25 Myer's pass incomplete to Clabough. Alc 2- at Alc25 Myer's pass incomplete to Clabough. Myer's pass incomplete to Clabough. Myer's pass incomplete to Clabough.	Alc	1- 10	at Alc25	ALCOA HS drive start at 03:41.
	Alc	1- 10	at Alc25	Myers pass incomplete to Clabough.
	Alc	2- 10	at Alc25	

Alc	1- 10	at Alc46	1st and 10.
Alc	1- 10	at Alc46	Tyson rush for 6 yards to the CPA48 (Omer).
Alc	2-4	at Cpa48	Tyson rush for 3 yards to the CPA45 (Osborn).
Alc	3-1	at Cpa45	Tyson rush for 3 yards to the CPA42, 1ST DOWN ALC (Keck; Whitaker).
Alc		at Cpa42	Clabough rush for no gain to the CPA42 (Smith, Cole).
Alc	2- 10	at Cpa42	Myers rush for 1 yard to the CPA41 (Barrett).
Alc	3-9	at Cpa41	Timeout Alcoa HS, clock 00:13.
Alc	3-9	at Cpa41	Myers pass complete to Clabough for 6 yards to the CPA35 (Whitaker).
			Drive: 8 plays, 40 yards, TOP 03:46

Christ Presbyterian 7, Alcoa HS 0

2nd Quarter

Alc	4-3	at Cpa35	Start of 2nd quarter, clock 12:00.
Alc	4-3	at Cpa35	Myers pass incomplete to Warwick, Jak., QB hurry by Smith, Cole.
			Drive: 9 plays, 40 yards, TOP 03:46
Сра	1- 10	at Cpa35	CHRIST PRESBYTERIAN drive start at 11:55.
Сра	1- 10	at Cpa35	Timeout Christ Presbyterian, clock 11:55.
Сра	1- 10	at Cpa35	Hockaday rush for 2 yards to the CPA37 (Maples, K.).
Сра	2-8	at Cpa37	Hockaday rush for 7 yards to the CPA44 (Clabough).
Сра	3-1	at Cpa44	Hockaday rush for 9 yards to the ALC47, 1ST DOWN CPA (Koko).
Сра	1- 10	at Alc47	Hockaday rush for 2 yards to the ALC45 (Warwick, Jak.).
Сра	2-8	at Alc45	Barrett rush for 13 yards to the ALC32, 1ST DOWN CPA (Koko).
Сра	1- 10	at Alc32	Weatherly rush for 6 yards to the ALC26 (Dockery, B.).
Сра	2-4	at Alc26	Hockaday rush for 6 yards to the ALC20, 1ST DOWN CPA (Decker).
Сра	1- 10	at Alc20	Hockaday rush for 3 yards to the ALC17 (Clark).
Сра	2-7	at Alc17	Hockaday rush for loss of 2 yards to the ALC19 (Dockery, B.; Warwick, Jak.), PENALTY CPA holding (Howell) 10 yards to the ALC29.
Сра	2- 19	at Alc29	2nd and 19.
Сра	2- 19	at Alc29	Weatherly rush for 1 yard to the ALC28 (Decker).
Сра	3- 18	at Alc28	Weatherly rush for 8 yards to the ALC20 (Hess).
Сра	4- 10	at Alc20	Osborn field goal attempt from 37 MISSED – wide right, spot at ALC20, clock 06:37.
			Drive: 12 plays, 45 yards, TOP 05:18
Alc	1- 10	at Alc20	ALCOA HS drive start at 06:37.
Alc	1- 10	at Alc20	Tyson rush for 9 yards to the ALC29 (Osborn).
Alc	2-1	at Alc29	Tyson rush for 5 yards to the ALC34, 1ST DOWN ALC (Orr).
Alc	1- 10	at Alc34	Tyson rush for 9 yards to the ALC43 (Hockaday).
Alc	2-1	at Alc43	Tyson rush for 3 yards to the ALC46, 1ST DOWN ALC (Hockaday).
Alc	1- 10	at Alc46	Tyson rush for 3 yards to the ALC49 (Hockaday).
Alc	2-7	at Alc49	Tyson rush for 2 yards to the CPA49 (Orr).
Alc	3-5	at Cpa49	Myers pass complete to Clabough for 4 yards to the CPA45 (Whitaker).
Alc	4-1	at Cpa45	Timeout Alcoa HS, clock 02:40.
Alc	4-1	at Cpa45	Tyson rush for 5 yards to the CPA40, 1ST DOWN ALC (Omer).
Alc	1- 10	at Cpa40	Tyson rush for no gain to the CPA40 (Barrett; Hockaday).
Alc	2- 10	at Cpa40	Myers pass incomplete to Teeter, QB hurry by Nichols.
Alc	3- 10	at Cpa40	Timeout Alcoa HS, clock 01:35.
Alc	3- 10	at Cpa40	Myers pass incomplete to Teeter, QB hurry by Omer.

Alc	4- 10	at Cpa40	Gist punt 29 yards to the CPA11, fair catch by Osborn.
			Drive: 11 plays, 40 yards, TOP 05:17
Сра	1- 10	at Cpa11	CHRIST PRESBYTERIAN drive start at 01:20.
Сра	1- 10	at Cpa11	Hockaday rush for 7 yards to the CPA18 (Warwick, Jak.; Teeter).
Сра	2-3	at Cpa18	Weatherly rush for 9 yards to the CPA27, 1ST DOWN CPA , out-of-bounds (Koko).
Сра	1- 10	at Cpa27	Weatherly rush for 9 yards to the CPA36 (Clabough).
Сра	2-1	at Cpa36	Weatherly rush for 14 yards to the 50 yardline, 1ST DOWN CPA (McClurg, Ma.).
Сра	1- 10	at Cpa50	TEAM pass incomplete.
Сра	2- 10	at Cpa50	PENALTY CPA delay of game 5 yards to the CPA45.
Сра	2- 15	at Cpa45	Weatherly sacked for loss of 1 yard to the CPA44 (Dockery, B.), QB hurry by Clark.
Сра	3- 16	at Cpa44	Barrett rush for 7 yards to the ALC49 (Gist).
Сра	4-9	at Alc49	Weatherly sacked for loss of 10 yards to the CPA41 (Decker).
			Drive: 8 plays, 30 yards, TOP 01:20
Alc	1- 10	at Cpa41	ALCOA HS drive start at 00:00.
Alc	1- 10	at Cpa41	End of half, clock 00:00.

Christ Presbyterian 7, Alcoa HS 0

3rd Quarter

Alc	1- 10	at Cpa41	Start of 3rd quarter, clock 12:00.
Alc	1- 10	at Cpa41	Change of possession, CPA ball on CPA40, 1st and 10.
			Osborn kickoff 38 yards to the ALC22, Teeter return 9 yards to the ALC31 (Webster).
Alc	1- 10	at Alc31	ALCOA HS drive start at 12:00, ALC ball on ALC31.
Alc	1- 10	at Alc31	Tyson rush for 25 yards to the CPA44, 1ST DOWN ALC (Smith, Cole).
Alc	1- 10	at Cpa44	Tyson rush for 8 yards to the CPA36 (Whitaker; Barrett).
Alc	2-2	at Cpa36	Tyson rush for 5 yards to the CPA31, 1ST DOWN ALC (Keck).
Alc	1- 10	at Cpa31	Tyson rush for 1 yard to the CPA30 (Hockaday).
Alc	2-9	at Cpa30	Tyson rush for 6 yards to the CPA24 (Orr; Hockaday).
Alc	3-3	at Cpa24	Tyson rush for no gain to the CPA24 (Hockaday).
Alc	4-3	at Cpa24	Tyson rush for 2 yards to the CPA22 (Keck; Whitaker).
			Drive: 7 plays, 47 yards, TOP 03:38
Сра	1-	at Cpa22	CHRIST PRESBYTERIAN drive start at 08:22, CPA ball on CPA22.
	10 1-		
Сра	10	at Cpa22	Omer rush for 5 yards to the CPA27 (Warwick, Jak.).
Cpa	2-5	at Cpa27	Omer rush for 3 yards to the CPA30 (Clabough; Decker).
Cpa	3-2	at Cpa30	PENALTY CPA false start 5 yards to the CPA25.
Cpa	3-7	at Cpa25	Weatherly rush for 1 yard to the CPA26, out-of-bounds (Clabough), PENALTY CPA holding 10 yards to the CPA16.
Сра	3- 16	at Cpa16	Hockaday rush for 10 yards to the CPA26 (Clabough).
Cpa	4-6	at Cpa26	Osborn punt 51 yards to the ALC23, downed.
			Drive: 4 plays, 4 yards, TOP 02:03
Alc	1- 10	at Alc23	ALCOA HS drive start at 06:19, 1st and 10.
Alc	1- 10	at Alc23	Tyson rush for 2 yards to the ALC25 (Hockaday).
Alc	2-8	at Alc25	Myers pass incomplete to Clabough.
Alc	3-8	at Alc25	Myers pass incomplete to Woody, Cal
Alc	4-8	at Alc25	Gist punt 40 yards to the CPA35, fair catch by Osborn.
			Drive: 3 plays, 2 yards, TOP 01:01
Сра	1- 10	at Cpa35	CHRIST PRESBYTERIAN drive start at 05:18.
Сра	1- 10	at Cpa35	Hockaday rush for loss of 1 yard to the CPA34 (McClurg, Ma.; Koko).
Сра	2- 11	at Cpa34	Hockaday rush for 5 yards to the CPA39 (Maples, K.).
Сра	3-6	at Cpa39	Weatherly rush for 5 yards to the CPA44 (Clabough; Maples, K.).
Сра	4-1	at Cpa44	Timeout Christ Presbyterian, clock 03:07.
Cpa	4-1	at Cpa44	Osborn punt 24 yards to the ALC32, downed.
			Drive: 3 plays, 9 yards, TOP 02:17
Alc	1- 10	at Alc32	ALCOA HS drive start at 03:01.
Alc	1- 10	at Alc32	Tyson rush for loss of 2 yards to the ALC30 (Keck; Hockaday).
Alc	2- 12	at Alc30	Myers sacked for loss of 1 yard to the ALC29 (Omer).
Alc	3- 13	at Alc29	Myers pass complete to Clabough for 3 yards to the ALC32 (Nichols).
Alc	4- 10	at Alc32	Gist punt 38 yards to the CPA30, fair catch by Osborn.

			Drive: 3 plays, 0 yards, TOP 02:07
Сра	1- 10	at Cpa30	CHRIST PRESBYTERIAN drive start at 00:54.
Сра	1- 10	at Cpa30	Barrett rush for 4 yards to the CPA34 (Dockery, B.; Teeter).
Сра	2-6	at Cpa34	Weatherly rush for 3 yards to the CPA37 (Dockery, B.; Maples, K.).
			Drive: 2 plays, 7 yards, TOP 04:48

Christ Presbyterian 7, Alcoa HS 0

4th Quarter

Сра	3-3	at Cpa37	Start of 4th quarter, clock 12:00.
Сра	3-3	at Cpa37	Weatherly rush for 5 yards to the CPA42, 1ST DOWN CPA , out-of-bounds (Woody, Cal.).
Сра	1- 10	at Cpa42	Hockaday rush for 4 yards to the CPA46 (Hess).
Сра	2-6	at Cpa46	Weatherly rush for 3 yards to the CPA49 (Teeter).
Сра	3-3	at Cpa49	Hockaday rush for 5 yards to the ALC46, 1ST DOWN CPA (Clabough).
Сра	1- 10	at Alc46	Barrett rush for loss of 2 yards to the ALC48 (Decker), PENALTY CPA holding (Howell) 10 yards to the CPA42.
Сра	1- 22	at Cpa42	1st and 22.
Сра	1- 22	at Cpa42	Barrett rush for 9 yards to the ALC49 (Koko).
Сра	2- 13	at Alc49	Omer rush for 6 yards to the ALC43 (Warwick, Jak.).
Сра	3-7	at Alc43	Weatherly rush for loss of 1 yard to the ALC44 (Koko; Decker).
Сра	4-8	at Alc44	Weatherly punt 44 yards to the ALCO, touchback.
			Drive: 10 plays, 26 yards, TOP 04:48
Alc	1- 10	at Alc20	ALCOA HS drive start at 08:06.
Alc	1- 10	at Alc20	Tyson rush for 3 yards to the ALC23 (Hockaday).
Alc	2-7	at Alc23	Tyson rush for 5 yards to the ALC28 (Keck; Smith, Cole).
Alc	3-2	at Alc28	Tyson rush for 32 yards to the CPA40, 1ST DOWN ALC (Whitaker).
Alc	1- 10	at Cpa40	Tyson rush for 5 yards to the CPA35 (Hockaday).
Alc	2-5	at Cpa35	Tyson rush for loss of 5 yards to the CPA40 (Barrett), PENALTY ALC holding (Malik-Mitchell) 10 yards to the 50 yardline.
Alc	2- 20	at Alc50	Shereef rush for loss of 3 yards to the ALC47 (Omer).
Alc	3- 23	at Alc47	Myers rush for 7 yards to the CPA46 (Hockaday; Orr).
Alc	4- 16	at Cpa46	Gist punt 18 yards to the CPA28, fair catch by Osborn, <i>PENALTY ALC kick catching interference (Salter) 15 yards to the CPA43</i> , 1st and 10, CPA ball on CPA43.
			Drive: 7 plays, 34 yards, TOP 03:36
Сра	1- 10	at Cpa43	CHRIST PRESBYTERIAN drive start at 04:30.
Сра	1- 10	at Cpa43	Hockaday rush for 6 yards to the CPA49 (Warwick, Jak.).
Сра	2-4	at Cpa49	Timeout Christ Presbyterian, clock 03:48.
Сра	2-4	at Cpa49	Hockaday rush for 3 yards to the ALC48 (Hess; Maples, K.).
Сра	3-1	at Alc48	Hockaday rush for 3 yards to the ALC45, 1ST DOWN CPA (Decker).
Сра	1- 10	at Alc45	Hockaday rush for 4 yards to the ALC41 (Hess).
Сра	2-6	at Alc41	Hockaday rush for 4 yards to the ALC37 (Warwick, Jak.).
Сра	3-2	at Alc37	Timeout Alcoa HS, clock 01:54.
Сра	3-2	at Alc37	Weatherly rush for loss of 5 yards to the ALC42 (Koko; Clabough).
Сра	4-7	at Alc42	Timeout Alcoa HS, clock 01:48.
Сра	4-7	at Alc42	Osborn pass incomplete to Keck (Dockery, B.).
			Drive: 7 plays, 15 yards, TOP 02:52
Alc	1- 10	at Alc42	ALCOA HS drive start at 01:38.

Alc	1- 10	at Alc42	Myers pass complete to Teeter for 11 yards to the CPA47 (Smith, Cole), <i>PENALTY ALC holding (Malik-Mitchell) 10 yards to the ALC43.</i>	
Alc	1-9	at Alc43	1st and 9.	
Alc	1-9	at Alc43	Myers rush for 8 yards to the CPA49 (Hockaday).	
Alc	2-1	at Cpa49	TEAM pass incomplete.	
Alc	3-1	at Cpa49	Tyson rush for 6 yards to the CPA43, 1ST DOWN ALC (Nichols).	
Alc	1- 10	at Cpa43	PENALTY ALC delay of game 6 yards to the CPA49.	
Alc	1- 16	at Cpa49	Myers pass complete to Woody, Cal. for 12 yards to the CPA37 (Orr).	
Alc	2-4	at Cpa37	TEAM pass incomplete.	
Alc	3-4	at Cpa37	Timeout Christ Presbyterian, clock 00:20.	
Alc	3-4	at Cpa37	Dockery, B. rush for loss of 2 yards to the CPA39 (Orr; Wright).	
Alc	4-6	at Cpa39	TEAM pass incomplete.	
			Drive: 8 plays, 19 yards, TOP 01:38	
Сра	1- 10	at Cpa39	CHRIST PRESBYTERIAN drive start at 00:00.	
Сра	1- 10	at Cpa39	End of game, clock 00:00.	
			FINAL SCORE	
			Christ Presbyterian 7, Alcoa HS 0	

Play Breakdown Summary

Play	Breakdown Summary (Final)			
Alcoa HS Christ Presbyterian				
Down RUN PASS Total OVERALL	Down RUN PASS Total OVERALL			
Formation RUN PASS Total	Formation RUN PASS Total			
	52 4 56			
Alcoa HS (Sorted by Play type) 1ST DOWN RUN (16 RUN, 3 PASS) 1-9 A43 #13 8 [] 1-10 A34 #2 9 [] 1-10 A46 #2 3 [] 1-10 C31 #2 1 [] 1-10 A23 #2 2 [] 1-10 C44 #2 8 [] 1-10 A31 #2 25 [] 1-10 A46 #2 6 [] 1-10 A32 #2 -2 [] 1-10 C40 #2 0 [] 1-10 C40 #2 5 [] 1-10 A20 #2 9 [] 1-10 A20 #2 1 [] 1-10 A20 #2 3 [] 1-10 C42 #30 0 [] 1-10 C42 #30 0 [] 1-10 A31 #30 6 []	1ST DOWN PASS 1-16 C49 #13 to #10 12 [] 1-10 A25 #13 to #30 - [] 1-10 A42 #13 to #85 11 []			
2ND-SHORT RUN (3 RUN, 1 PASS) 2-1 A29 #2 5 [] 2-1 A43 #2 3 [] 2-2 C36 #2 5 []	2ND-SHORT PASS 2-1 C49 #TM to # - []			
2ND-MIDDLE RUN (3 RUN, 1 PASS) 2-4 A37 #10 5 [] 2-4 C48 #2 3 [] 2-5 C35 #2 -5 []	2ND-MIDDLE PASS 2-4 C37 #TM to # - []			
2ND-LONG RUN (6 RUN, 4 PASS) 2-10 C42 #13 1 [] 2-10 A25 #13 6 [] 2-9 C30 #2 6 [] 2-7 A49 #2 2 [] 2-7 A23 #2 5 [] 2-20 A50 #26 -3 []	2ND-LONG PASS 2-8 A25 #13 to #30 - [] 2-9 A43 #13 to #7 INT [] 2-10 C40 #13 to #85 - [] 2-12 A30 #13 to # SACK []			
3RD-SHORT RUN (3 RUN, 0 PASS) 3-1 C49 #2 6 [] 3-1 C45 #2 3 [] 3-2 A28 #2 32 []	3RD-SHORT PASS			
3RD-MIDDLE RUN (2 RUN, 0 PASS) 3-3 C24 #2 0 [] 3-4 C37 #6 -2 []	3RD-MIDDLE PASS			

```
3RD-LONG RUN (1 RUN, 5 PASS)
                                                                3RD-LONG PASS
                                                                3-8 A25 #13 to #10 - [
3-9 C41 #13 to #30 6 [
3-13 A29 #13 to #30 3 [
3-5 C49 #13 to #30 4 [
3-10 C40 #13 to #85 - [
                                                                                             ]
3-23 A47 #13 7 [ ]
                                                                                                ]
                                                                                                ]
                                                                                                ]
4TH DOWN RUN (2 RUN, 2 PASS)
                                                                4TH DOWN PASS
                                                                4-3 C35 #13 to #27 - [
4-6 C39 #TM to # - [
4-3 C24 #2 2 [ ]
                                                                                                ]
4-1 C45 #2
            5 [
Christ Presbyterian (Sorted by Play type)
1ST DOWN RUN (19 RUN, 1 PASS)
                                                                1ST DOWN PASS
              4 [ ]
1-10 A12 #12
                                                                1-10 C50 #TM to # - [
             4 [
1-10 A45 #12
1-10 A20 #12
              3 [
             7 [
1-10 C11 #12
1-10 C43 #12
             6 [
1-10 C31 #12 24 [
1-10 C42 #12
             4 [
1-10 C17 #12
            4 [
1-10 A47 #12
            2 [
1-10 C35 #12 2 [
1-10 A45 #12 2 [
1-10 C35 #12 -1 [
1-10 A32 #2 6 [
                     - 1
1-10 C27 #2
              9 [
                     1
              9 [
1-22 C42 #25
1-10 C30 #25
              4 [
1-10 A46 #25
             -2 [
1-10 C34 #45 2 [
1-10 C22 #45 5 [
                     1
2ND-SHORT RUN (3 RUN, 0 PASS)
                                                                2ND-SHORT PASS
2-3 C18 #2 9 [ ]
2-1 C36 #2 14 [
2-3 C41 #45 2 [
2ND-MIDDLE RUN (8 RUN, 0 PASS)
                                                                2ND-MIDDLE PASS
2-6 C21 #12 10 [ ]
2-6 A41 #12 4 [
                     1
             3 [
                    ]
2-4 C49 #12
2-4 A26 #12 6 [
2-6 A08 #2 3 [
                    ]
2-6 C34 #2
              3 [
2-6 C46 #2
              3 [
                     - 1
2-5 C27 #45 3 [
                    ]
2ND-LONG RUN (7 RUN, 1 PASS)
                                                                2ND-LONG PASS
2-8 A43 #12
            2 [ ]
                                                                2-15 C45 #2 to # SACK [
2-7 A17 #12 -2 [
2-11 C34 #12 5 [
2-8 C37 #12 7 [
2-19 A29 #2
             1 [
2-8 A45 #25 13 [
                     1
2-13 A49 #45
             6 [
3RD-SHORT RUN (4 RUN, 0 PASS)
                                                                3RD-SHORT PASS
3-1 A48 #12 3 [ ]
3-1 C43 #12 -4 [
3-1 C44 #12 9 [
                     - 1
3-2 A37 #2 -5 [
3RD-MIDDLE RUN (3 RUN, 0 PASS)
                                                                3RD-MIDDLE PASS
3-3 A05 #12 2 [ ]
3-3 C49 #12 5 [
3-3 C37 #2 5 [
```

```
3RD-LONG RUN (7 RUN, 0 PASS)
3-16 C16 #12 10 [ ]
3-7 C25 #2 1 [ ]
3-6 A41 #2 29 [ ]
3-6 C39 #2 5 [ ]
3-18 A28 #2 8 [ ]
3-7 A43 #2 -1 [ ]
3-16 C44 #25 7 [ ]

4TH DOWN RUN (1 RUN, 2 PASS)
4-1 A03 #12 3 [ ]

4TH DOWN PASS
4-7 A42 #7 to #4 - [ ]
4-9 A49 #2 to # SACK [ ]
```

2013 Class 3A Football Playoffs

November 8 - December 6, 2013





Notes:

2013 TSSAA BlueCross Bowl Division I Class 3A Championship Game

Christ Presbyterian vs Alcoa HS (Dec 06, 2013)

Scoring Summary

Scoring Summary (Final)

Christ Presbyterian (14-1) vs. Alcoa HS (14-1)

Date: Dec 06, 2013 Site: Cookeville, Tenn. Stadium: Tucker Stadium

Attendance:

Score by Quarters	1	2	3	4	Score
Christ Presbyterian.	7	0	0	0	- 7
Alcoa HS	7	12	0	6	- 25

Scoring Summary:

```
1st 03:12 ALCOA - Peyton Wall 28 yd run (Austin Wallace kick)

12 plays, 94 yards, TOP 5:45, CPA 0 - ALCOA 7
02:06 CPA - Chance Meier 36 yd run (JR Osborn kick)

5 plays, 63 yards, TOP 1:06, CPA 7 - ALCOA 7
2nd 08:33 ALCOA - Jaquez Tyson 1 yd run (Austin Wallace kick blockd)

4 plays, 17 yards, TOP 1:22, CPA 7 - ALCOA 13
00:37 ALCOA - Jaquez Tyson 1 yd run (Peyton Wall pass failed)

17 plays, 97 yards, TOP 7:00, CPA 7 - ALCOA 19
4th 06:03 ALCOA - Jaquez Tyson 1 yd run (Dylan Pratt rush failed)

16 plays, 99 yards, TOP 7:44, CPA 7 - ALCOA 25
```

Kickoff time: 4:24 End of Game: 6:49 Total elapsed time: 2:25

Officials:

Temperature: 34 Wind: NNE@5 Weather: Heavy Rain

Offensive MVP: Jaquez Tyson (Alcoa) Defensive MVP: Braylon Young (Alcoa)

Tyson sets record for most carries in Championship game.

Team Statistics

Tear	n Statist CPA	ics (Final) ALCOA
FIRST DOWNS		23
	8 6	23 19
Rushing	1	19
Passing	1	3
Penalty NET YARDS RUSHING	99	38 2
Rushing Attempts	25	362 69
Average Per Rush	4.0	5.5
Rushing Touchdowns	4.0 1	5.5 4
Yards Gained Rushing	135	390
Yards Lost Rushing	36	8
NET YARDS PASSING	44	10
Completions-Attempts-Int	8-20-0	1-1-0
Average Per Attempt	2.2	10.0
Average Per Completion	5.5	10.0
Passing Touchdowns	0	0
TOTAL OFFENSE YARDS	143	392
Total offense plays	45	70
Average Gain Per Play	3.2	5.6
Fumbles: Number-Lost	3-1	1-1
Penalties: Number-Yards	4-54	4-59
PUNTS-YARDS	4-206	2-67
Average Yards Per Punt	51.5	33.5
Net Yards Per Punt	42.5	33.5
Inside 20	3	1
50+ Yards	2	0
Touchbacks	0	0
Fair catch	0	1
KICKOFFS-YARDS	2-87	5-202
Average Yards Per Kickoff	43.5	40.4
Net Yards Per Kickoff	32.0	21.0
Touchbacks	0	0
Punt returns: Number-Yards-TD.	0 - 0 - 0	1-36-0
Average Per Return	0.0	36.0
Kickoff returns: Number-Yds-TD	5-97-0	2-23-0
Average Per Return	19.4	11.5
Interceptions: Number-Yds-TD	0-0-0	0-0-0
Fumble Returns: Number-Yds-TD.	0-0-0	0-0-0
Miscellaneous Yards	15.00	0
Possession Time	15:23	32:37
1st Quarter	4:09 3:32	7:51 8:28
2nd Quarter3rd Quarter	4:32	7:28
4th Quarter	3:10	8:50
Third-Down Conversions	4 of 12	4 of 10
Fourth-Down Conversions	1 of 3	2 of 3
Red-Zone Scores-Chances	0-1	3-4
Touchdowns	0-1	3-4
Field goals	0-1	0-4
Sacks By: Number-Yards	0-0	1-11
PAT Kicks	1-1	1-2
Field Goals	0-0	0-0
		-

Individual Statistics

Individual Statistics (Final)

Christ Presbyterian

Rushing	No	Gain	Loss	Net	TD	Lg	Avg
Chance Meier	9	66	9	57	1	36	6.3
Jay Hockaday	9	36	12	24	0	15	2.7
Zack Weatherly	5	24	15	9	0	13	1.8
Max Pressley	2	9	0	9	0	7	4.5
Totals	25	135	36	99	1	36	4.0

	ack
Zack Weatherly 6-18-0 28 0 9	1
Jay Hockaday 2-2-0 16 0 10 Totals 8-20-0 44 0 10	0 1

Receiving	No.	Yds	TD I	long
JR Osborn	 5	23	0	
Jackson Krodel	1	10	0	10
Thomas Richard	1	9	0	9
Joe Trice	1	2	0	2
Totals	8	44	0	10

Punting	No.	Yds	Avg	Long	In20	TB
JR Osborn	4	206	51.5	67	3	0
Totals	4	206	51.5	67	3	0

All Returns		ints (ds.					Inte		_
JR Osborn	0	0	0	4	86	45	0	0	0
Thomas Richard	0	0	0	1	11	8	0	0	0
Totals	0	0	0	5	97	45	0	0	0

Field goal attempts

Kickoffs	No.	Yds	TB	OB	Avg
JR Osborn	2	87	0	0	43.5

Alcoa HS

Rushing	No	Gain	Loss	Net	TD	Lg	Avg
Jaquez Tyson	49	278	0	278	3	21	5.7
Peyton Wall	11	93	0	93	1	28	8.5
Malik Love	6	19	0	19	0	7	3.2
Mi. McClurg	1	0	2	-2	0	0	-2.0
TEAM	2	0	6	-6	0	0	-3.0
Totals	69	390	8	382	4	28	5.5

Passing	Cmp-Att-Int	Yds	TD	Long	Sack
Peyton Wall	1-1-0	10	0	10	0
Totals	1-1-0	10	0	10	0

Receiving	No.	Yds	TD L	ong
Jaquez Tyson	 1	10	0	10
Totals	1	10	0	10

Punting	No.	Yds	Avg Lon		In20	TB
Kullen Wells	1	30	30.0	30	0	0
Peyton Wall	1	37	37.0	37	1	0
Totals	2	67	33.5	37	1	0

All Returns							Inte No.		_
Malik Love	0	30	30	1	22	22	0	0	0
Caleb Woody	1	6	6	1	1	1	0	0	0
Totals	1	36	30	2	23	22	0	0	0

Field goal attempts

Kickoffs	No.	Yds	тв	ОВ	Avg
Augtin Wallago		202	Λ	Λ	10 1

FUMBLES: Christ Presbyterian-Jay Hockaday 3-1. Alcoa HS-Jaquez Tyson 1-1.

Drive Chart

						Drive	e Chart	(Final)	_	
Team	Qtr	Spot	Drive S Time	carted Obtair	ned	Spot	Drive E t Time	enaea How L	ost	Consu Pl-Yds	mea TOP
										6-7	
CPA	IST	C3 /	11.54	Kickoi	II	A00	02:06	^TOUCH	DOWN	5-63	1:06
CPA	2na	C14	11:54	Punt	- E	CIP	09:55	Punt		3-I	1:59
CPA CPA	2110	C31	00.33	KICKOI	- L	046	07.37	Punt	E b-1E	3I	0:56 0:37
	2110	C28	00.37	KICKOI	- L	C46	00.00	Ena o.	L nair	3-1 31 2-18 3-11	1.22
CPA	3ra	C14	00.27	DOWNS		040	01.47	Pullibre	е	3-11	1:23 3:09
CPA CPA		C13	04:56	r unible	: :	7.07	01.47	Punt		10-27	2:01#
	4 LII	A40	00.03	VICKOI	- L	AU /	01.04	Downs		9-39 47	1:09
CPA	4 LII	A41	02.13	Punc		A48	01.04	DOWNS		4/	1.09
ALCOA	1st	A40	12:00	Posses	ssion	A40	12:00	Kicko:	ff	0-0	0:00
ALCOA	1st	A06	08:57	Punt		C00	03:12	*TOUCH	DOWN	12-94	5:45
ALCOA	1st	A24	02:06	Kickof	Ēf	A49	11:54	Punt		4-25	2:12
ALCOA	2nd	C17	09:55	Punt		C00	08:33	*TOUCH	DOWN	4-17	1:22#
ALCOA	2nd	A03	07:37	Punt		C00	00:37	*TOUCH	DOWN	12-94 4-25 4-17 17-97	7:00#
ALCOA	3rd	A26	12:00	Kickof	Ef	C14	06:27	Downs		11-60	5:33#
ALCOA	3rd	C25	05:04	Fumble	9	C13	04:56	Fumble	е	11-60 1-12 16-99 3-4	0:08
ALCOA	3rd	A01	01:47	Punt		C00	06:03	*TOUCH	DOWN	16-99	7:44#
ALCOA	4th	A07	04:02	Downs		A11	02:13	Punt		3-4	1:49
ALCOA	4th	A48	01:04	Downs		A42	00:00	End o	f half	26	1:04
CPA				1st	2nd	3rd	4th	1st	2nd		
				Qtr	Qtr	Qtr	Qtr	Half	Half		
Time of									07:42	15.22	
3rd Down	, ಇದ್ದಾರಿ	zerci.	ong	2/3	03.32	1 / //	1/2	2/5			
3rd Down Avg Fiel 4th Down	DOG 5	vcrsi eitio	n	2/3 C41	C24	C13	7.44	C31	C35	C3.2	
Ath Down	Con	zerci.	ong	0/0	0/0	1 / 1	0/2	0/0	1/2	1/2	
TCII DOWII	COII	VELSI	Olis	0/0	0/0	1/1	0 / 2	0/0	1/3	1/3	
ALCOA				1st		3rd		1st	2nd		
				Qtr					Half	Total	
Time of											_
3rd Down											
Avg Fiel	d Pos	sitio:	n	A15	A43	A34	A27	A29	A31	A30	
Avg Field 4th Down	Con	versi	ons	0/0	1/1	0/1	1/1	1/1	1/2	2/3	
							Chart (F				

							By Quarter)		
		I	rive St	arted	I	rive E	Inded	Consu	med
Team	Qtr	Spot	Time	Obtained	Spot	Time	Inded How Lost	Pl-Yds	TOP
ALCOA	1st	A40	12:00	Possession	A40		Kickoff		0:00
CPA	1st	C45	12:00	Kickoff	A48	08:57	Punt	6-7	3:03
ALCOA	1st	A06	08:57	Punt	C00	03:12	*TOUCHDOWN	12-94	5:45
CPA	1st	C37	03:12	Kickoff	A00	02:06	*TOUCHDOWN	5-63	1:06
ALCOA	1st	A24	02:06	Kickoff	A49	11:54	Punt	4-25	2:12
CPA	2nd	C14	11:54	Punt	C15	09:55	Punt	3-1	1:59
ALCOA	2nd	C17	09:55	Punt	C00	08:33	*TOUCHDOWN	4-17	1:22#
CPA	2nd	C31	08:33	Kickoff	C30	07:37	Punt	31	0:56
ALCOA	2nd	A03	07:37	Punt	C00	00:37	*TOUCHDOWN	17-97	7:00#
CPA	2nd	C28	00:37	Kickoff	C46	00:00	End of half	2-18	0:37
ALCOA	3rd	A26	12:00	Kickoff	C14	06:27	Downs	11-60	5:33#
CPA	3rd	C14	06:27	Downs	C25	05:04	Fumble	3-11	1:23
ALCOA	3rd	C25	05:04	Fumble	C13	04:56	Fumble	1-12	0:08
CPA	3rd	C13	04:56	Fumble	C40	01:47	Punt	10-27	3:09
ALCOA	3rd	A01	01:47	Punt	C00	06:03	*TOUCHDOWN	16-99	7:44#
CPA	4th	A46	06:03	Kickoff	A07	04:02	Downs	9-39	2:01#
ALCOA	4th	A07	04:02	Downs	A11	02:13	Punt	3-4	1:49
CPA	4th	A41	02:13	Punt	A48	01:04	Downs	47	1:09
ALCOA	4th	A48	01:04	Downs	A42	00:00	End of half	26	1:04

Defensive Statistics

Defensive Statistics (Final)

Christ Presbyteria	n										
## Player	Solo	Ast	Tot	TFL/Yds	FF	FR-Yd	Intc	BrUp	Blkd	Sack/Yds	QH
12 Jay Hockaday	10	3	11.5						1		
55 Hunter Cross	7	2	8.0								
76 Sam Johnson	7	1	7.5		1						
4 Mac Keck	5	3	6.5								
1 Houston Nichols	5	1	5.5								
74 Paul Adams	4	3	5.5	1.0/2							
5 Andrew Manuel	3	2	4.0			1-0					
9 Thomas Richard	3		3.0								
15 Xander Isaacs	3		3.0								
10 Will Whitaker	2	1	2.5								
27 Joe Trice	2		2.0								
34 Chance Meier	2		2.0								
24 Cole Smith	1	1	1.5								
21 Jacob Webster	1		1.0								
45 Chip Omer	1		1.0								
35 Jake Ward	1		1.0								
66 Parker Howell		2	1.0								
60 Jake Brooks		1	0.5	•							
Alcoa HS											
## Player	Solo	Ast	Tot	TFL/Yds	FF	FR-Yd	Intc	BrUp	Blkd	Sack/Yds	QH
6 J. McLaughlin	 4	2	5.0					 2			
27 Jake Warwick	4	۷	4.0	•	•	1-0	•	۷	•	•	•
30 Dustin Clabough		2	4.0	•	•	1-0	•	•	•	•	•
57 Braylon Young	2	3	3.5	2.5/14	•	•	•	•	•	0.5/6	•
40 Keller Maples	3	3	3.0		•	•	•	•	•	0.5/6	•
91 Jonathan Decker	2	2	3.0	0.5/0	1	•	•	•	•	•	•
	1	3			Т.	•	•	•	•	0 E/E	•
42 Zac Wright		3	2.5	2.0/7	•	•	•	•	•	0.5/5	•
18 Mi. McClurg	2	•		•	•	•	•	•	•	•	•
85 Brenden Teeter	2	•	2.0		•	•	•	1	•	•	•
10 Caleb Woody	2		2.0	1.0/4	•	•	•	1	•	•	•
25 C. Burchfield	1	2	2.0	•	1	•	•	•	•	•	•
28 Braxton Dockery		•	1.0	•	•	•	•	•	•	•	•
96 Austin Wallace	1		1.0							•	

Box Score

```
Box Score (Final)
                    1 2 3 4
Score by Quarters
                                 Score
_____
Christ Presbyterian. 7 0 0 0 - 7
                                          Record: (14-1)
Alcoa HS..... 7 12 0 6 - 25
                                          Record: (14-1)
Scoring Summary:
1st 03:12 ALCOA - Peyton Wall 28 yd run (Austin Wallace kick), 12-94 5:45, CPA 0 - ALCOA 7
    02:06 CPA - Chance Meier 36 yd run (JR Osborn kick), 5-63 1:06, CPA 7 - ALCOA 7
2nd 08:33 ALCOA - Jaquez Tyson 1 yd run (Austin Wallace kick blockd), 4-17 1:22, CPA 7 -
ALCOA 13
   00:37 ALCOA - Jaquez Tyson 1 yd run (Peyton Wall pass failed), 17-97 7:00, CPA 7 - ALCOA
4th 06:03 ALCOA - Jaquez Tyson 1 yd run (Dylan Pratt rush failed), 16-99 7:44, CPA 7 - ALCOA
25
                                  CPA
                                        ALCOA
FIRST DOWNS.....
                                   8
                                           23
                                       69-382
RUSHES-YARDS (NET).....
                                25-99
PASSING YDS (NET).....
                                  44
                               20-8-0
                                       1-1-0
Passes Att-Comp-Int.....
                               45-143
                                       70-392
TOTAL OFFENSE PLAYS-YARDS.....
Fumble Returns-Yards.....
                                  0 - 0
                                        0 - 0
Punt Returns-Yards.....
                                 0 - 0
                                         1 - 36
                                 5-97
Kickoff Returns-Yards.....
                                         2-23
Interception Returns-Yards....
                                 0 - 0
                                         0 - 0
                             4-51.5 2-33.5
Punts (Number-Avg).....
Fumbles-Lost.....
                                 3-1
                                         1-1
Penalties-Yards.....
                                 4 - 54
                                         4-59
Possession Time.....
                                15:23
                                        32:37
Third-Down Conversions...... 4 of 12 4 of 10
Fourth-Down Conversions..... 1 of 3 2 of 3
Red-Zone Scores-Chances.....
                                 0 - 1
                                         3-4
Sacks By: Number-Yards.....
                                  0 - 0
                                         1-11
RUSHING: Christ Presbyterian-Chance Meier 9-57; Jay Hockaday 9-24; Max
Pressley 2-9; Zack Weatherly 5-9. Alcoa HS-Jaquez Tyson 49-278; Peyton Wall
11-93; Malik Love 6-19; Mi. McClurg 1-minus 2; TEAM 2-minus 6.
PASSING: Christ Presbyterian-Zack Weatherly 6-18-0-28; Jay Hockaday
2-2-0-16. Alcoa HS-Peyton Wall 1-1-0-10.
RECEIVING: Christ Presbyterian-JR Osborn 5-23; Jackson Krodel 1-10;
Thomas Richard 1-9; Joe Trice 1-2. Alcoa HS-Jaquez Tyson 1-10.
INTERCEPTIONS: Christ Presbyterian-None. Alcoa HS-None.
FUMBLES: Christ Presbyterian-Jay Hockaday 3-1. Alcoa HS-Jaquez Tyson 1-1.
Stadium: Tucker Stadium
                             Attendance: 0
Kickoff time: 4:24 End of Game: 6:49
                                            Total elapsed time: 2:25
Officials:
Temperature: 34
                     Wind: NNE@5
                                    Weather: Heavy Rain
Offensive MVP: Jaquez Tyson (Alcoa)
Defensive MVP: Braylon Young (Alcoa)
Tyson sets record for most carries in Championship game.
```

Christ Presbyterian vs Alcoa HS (Dec 06, 2013 at Cookeville, Tenn.)

SACKS (UA-A): Christ Presbyterian-None. Alcoa HS-Zac Wright 0-1; Braylon Young 0-1.

TACKLES (UA-A): Christ Presbyterian-Jay Hockaday 10-3; Hunter Cross 7-2; Sam Johnson 7-1; Mac Keck 5-3; Houston Nichols 5-1; Paul Adams 4-3; Andrew Manuel 3-2; Xander Isaacs 3-0; Thomas Richard 3-0; Will Whitaker 2-1; Joe Trice 2-0; Chance Meier 2-0; Cole Smith 1-1; Jacob Webster 1-0; Jake Ward 1-0; Chip Omer 1-0; Parker Howell 0-2; Jake Brooks 0-1. Alcoa HS-J. McLaughlin 4-2; Jake Warwick 4-0; Dustin Clabough 3-2; Braylon Young 2-3; Keller Maples 3-0; Jonathan Decker 2-2; Zac Wright 1-3; Caleb Woody 2-0; Mi. McClurg 2-0; Brenden Teeter 2-0; C. Burchfield 1-2; Austin Wallace 1-0; Braxton Dockery 1-0.

Player participation:

Christ Presbyterian: 1-Houston Nichols, 2-Zack Weatherly, 4-Mac Keck, 5-Andrew Manuel, 7-JR Osborn, 9-Thomas Richard,

10-Will Whitaker, 12-Jay Hockaday, 15-Xander Isaacs, 21-Jacob Webster, 23-Max Pressley, 24-Cole Smith, 27-Joe Trice,

34-Chance Meier, 35-Jake Ward, 42-Jackson Krodel, 45-Chip Omer, 55-Hunter Cross, 60-Jake Brooks, 66-Parker Howell, 74-Paul Adams, 76-Sam Johnson.

Alcoa HS: 1-Peyton Wall, 2-Jaquez Tyson, 3-Jon White, 5-Kullen Wells, 6-J. McLaughlin, 10-Caleb Woody, 11-Nick Miller,

17-Dylan Pratt, 18-Mi. McClurg, 23-Malik Love, 25-C. Burchfield, 27-Jake Warwick, 28-Braxton Dockery, 30-Dustin Clabough,

40-Keller Maples, 42-Zac Wright, 57-Braylon Young, 85-Brenden Teeter, 91-Jonathan Decker, 96-Austin Wallace.

Play-by-Play Summary (1st Quarter)

```
Play-by-Play Summary (1st quarter)
             The game is presently delayed for lightning. 3:50 p.m.
C 1-10 C40
             Change of possession, ALCOA ball on ALCOA40, 1st and 10.
                 Austin Wallace kickoff 37 yards to the CPA23, JR Osborn return 22 yards
                 to the CPA45 (Mi. McClurg).
C 1-10 C45
             CHRIST PRESBYTERIAN drive start at 12:00.
C 1-10 C45
             Chance Meier rush for 1 yard to the CPA46 (Jake Warwick).
             Zack Weatherly rush for 7 yards to the ALCOA47 (J. McLaughlin).
C 2-9 C46
C 3-2 A47
             Jay Hockaday rush for 3 yards to the ALCOA44, 1ST DOWN CPA (Keller
             Maples).
C 1-10 A44
             Jay Hockaday rush for 6 yards to the ALCOA38 (C. Burchfield; Dustin
             Chance Meier rush for 1 yard to the ALCOA37 (Jake Warwick).
C 2-4 A38
C 3-3 A37
             Jay Hockaday rush for loss of 7 yards to the ALCOA44, fumble by Jay Hockaday
             recovered by CPA Chance Meier at ALCOA48.
C 4-14 A48
             JR Osborn punt 42 yards to the ALCOA6, downed.
  ----- 6 plays, 7 yards, TOP 03:03 -----
    A 1-10 A06
               ALCOA HS drive start at 08:57.
    A 1-10 A06
               Peyton Wall rush for 8 yards to the ALCOA14 (Xander Isaacs).
    A 2-2 A14
                Jaquez Tyson rush for 7 yards to the ALCOA21, 1ST DOWN ALCOA (Jay
                 Hockaday).
    A 1-10 A21
                 Jaquez Tyson rush for 1 yard to the ALCOA22 (Cole Smith; Paul Adams).
    A 2-9 A22 Jaquez Tyson rush for 21 yards to the ALCOA43, 1ST DOWN ALCOA
                 (Mac Keck; Andrew Manuel).
    A 1-10 A43
                PENALTY ALCOA sideline interference 15 yards to the ALCOA28.
    A 1-25 A28
               1st and 10.
                Malik Love rush for 1 yard to the ALCOA29 (Mac Keck; Jake Brooks).
    A 1-10 A28
    A 2-9 A29
                Nick Miller pass incomplete to J. McLaughlin (Andrew Manuel), PENALTY
                 CPA holding 11 yards to the ALCOA40, 1ST DOWN ALCOA, NO PLAY.
    A 1-10 A40
                 Jaquez Tyson rush for 2 yards to the ALCOA42 (Hunter Cross; Parker
                 Howell).
    A 2-8 A42
                 Malik Love rush for 7 yards to the ALCOA49 (Jake Ward).
    A 3-1 A49
                 Jaquez Tyson rush for 5 yards to the CPA46, 1ST DOWN ALCOA (Jay
                 Hockaday).
    A 1-10 C46
                 Jaquez Tyson rush for 9 yards to the CPA37 (Houston Nichols).
    A 2-1 C37
                 Jaquez Tyson rush for 4 yards to the CPA33, 1ST DOWN ALCOA
                 (Hunter Cross).
    A 1-10 C33
                Jaquez Tyson rush for 5 yards to the CPA28 (Andrew Manuel; Jay Hockaday).
    A 2-5 C28
                Peyton Wall rush for 28 yards to the CPAO, 1ST DOWN ALCOA,
                 TOUCHDOWN, clock 03:12.
                 Austin Wallace kick attempt good.
                            CHRIST PRESBYTERIAN 0, ALCOA HS 7
                            ----- 12 plays, 94 yards, TOP 05:45 -----
                 Austin Wallace kickoff 40 yards to the CPA20, JR Osborn return 17 yards
                 to the CPA37 (Mi. McClurg).
C 1-10 C37
             CHRIST PRESBYTERIAN drive start at 03:12.
C 1-10 C37
             Chance Meier rush for 6 yards to the CPA43 (Jake Warwick).
C 2-4 C43
             Jay Hockaday rush for 15 yards to the ALCOA42, 1ST DOWN CPA (J.
             McLaughlin; Dustin Clabough).
             Chance Meier rush for loss of 4 yards to the ALCOA46 (Braylon Young).
C 1-10 A42
C 2-14 A46
             Jay Hockaday pass complete to Jackson Krodel for 10 yards to the ALCOA36 (J.
             McLaughlin).
C 3-4 A36
            Chance Meier rush for 36 yards to the ALCOAO, 1ST DOWN CPA,
```

TOUCHDOWN, clock 02:06.

JR Osborn kick attempt good.

CHRIST PRESBYTERIAN 7, ALCOA HS 7

----- 5 plays, 63 yards, TOP 01:06 -----

JR Osborn kickoff 37 yards to the ALCOA23, Caleb Woody return 1 yards to the ALCOA24 (Chip Omer).

- A 1-10 A24 ALCOA HS drive start at 02:06.
- A 1-10 A24 Peyton Wall rush for 18 yards to the ALCOA42, ${\tt 1ST\ DOWN\ ALCOA}$ (Thomas Richard).
- A 1-10 A42 Jaquez Tyson rush for 5 yards to the ALCOA47 (Hunter Cross).
- A 2-5 A47 Peyton Wall rush for no gain to the ALCOA47 (Sam Johnson).
- A 3-5 A47 Jaquez Tyson rush for 2 yards to the ALCOA49 (Mac Keck).

=====END OF 1st QUARTER====== CHRIST PRESBYTERIAN 7, ALCOA HS 7

Play-by-Play Summary (2nd quarter)

```
Start of 2nd quarter, clock 12:00.
     A 4-3 A49 Peyton Wall punt 37 yards to the CPA14, fair catch by JR Osborn.
----- 4 plays, 25 yards, TOP 02:12 -----
 C 1-10 C14
              CHRIST PRESBYTERIAN drive start at 11:54.
 C 1-10 C14
             Jay Hockaday rush for loss of 1 yard to the CPA13 (Zac Wright).
 C 2-11 C13
              Jay Hockaday pass complete to JR Osborn for 6 yards to the CPA19 (J.
             McLaughlin; Jonathan Decker).
 C 3-5 C19 Chance Meier rush for loss of 4 yards to the CPA15 (Braylon Young).
 C 4-9 C15 JR Osborn punt 38 yards to the ALCOA47, Caleb Woody return 6 yards to the
             CPA47, Malik Love for 30 yards to the CPA17 (Jacob Webster).
----- 3 plays, 1 yards, TOP 01:59 ------
                ALCOA HS drive start at 09:55, ALCOA ball on CPA17.
     A 1-10 C17
     A 1-10 C17 Peyton Wall rush for 6 yards to the CPA11 (Andrew Manuel).
     A 2-4 Cll Jaquez Tyson rush for 6 yards to the CPA5, 1ST DOWN ALCOA (Paul
                 Adams).
     A 1-G C05
                 Jaquez Tyson rush for 4 yards to the CPA1 (Jay Hockaday).
                 Jaquez Tyson rush for 1 yard to the CPAO, TOUCHDOWN, clock 08:33.
     A 2-G C01
                 Austin Wallace kick attempt failed (blocked) (blocked by Jay Hockaday).
                             CHRIST PRESBYTERIAN 7, ALCOA HS 13
                             ----- 4 plays, 17 yards, TOP 01:22 -----
                 Austin Wallace kickoff 39 yards to the CPA21, JR Osborn return 2 yards
                 to the CPA23, Thomas Richard for 8 yards to the CPA31 (Caleb Woody).
              CHRIST PRESBYTERIAN drive start at 08:33, CPA ball on CPA31.
 C 1-10 C31
 C 1-10 C31
              Chance Meier rush for loss of 1 yard to the CPA30 (Zac Wright; Jonathan
             Decker).
 C 2-11 C30
             Zack Weatherly pass incomplete to Jackson Krodel.
 C 3-11 C30
             Zack Weatherly pass incomplete to Thomas Richard (Caleb Woody).
 C 4-11 C30 JR Osborn punt 67 yards to the ALCOA3, downed.
----- 3 plays, minus 1 yards, TOP 00:56 ------
     A 1-10 A03
                 ALCOA HS drive start at 07:37.
     A 1-10 A03
                 Jaquez Tyson rush for 6 yards to the ALCOA9 (Houston Nichols).
     A 2-4 A09
                 Jaquez Tyson rush for 14 yards to the ALCOA23, 1ST DOWN ALCOA
                 (Thomas Richard).
     A 1-10 A23
                 Malik Love rush for 2 yards to the ALCOA25 (Will Whitaker; Jay Hockaday).
     A 2-8 A25
                 Jaquez Tyson rush for 4 yards to the ALCOA29 (Houston Nichols).
     A 3-4 A29
                 Jaquez Tyson rush for 12 yards to the ALCOA41, 1ST DOWN ALCOA
                 (Sam Johnson).
     A 1-10 A41
                 Peyton Wall rush for 4 yards to the ALCOA45 (Jay Hockaday).
     A 2-6 A45
                 Jaquez Tyson rush for 5 yards to the 50 yardline (Will Whitaker).
     A 3-1 A50
                 Jaquez Tyson rush for 4 yards to the CPA46, 1ST DOWN ALCOA (Mac
                 Keck).
     A 1-10 C46
                 Jaquez Tyson rush for 5 yards to the CPA41 (Hunter Cross).
     A 2-5 C41
                 Peyton Wall rush for 6 yards to the CPA35, 1ST DOWN ALCOA (Xander
                 Isaacs).
     A 1-10 C35
                 Timeout Christ Presbyterian, clock 02:35.
     A 1-10 C35
                 Jaquez Tyson rush for 4 yards to the CPA31 (Paul Adams; Parker Howell).
     A 2-6 C31
                 Malik Love rush for no gain to the CPA31 (Mac Keck).
     A 3-6 C31
                 Timeout Alcoa HS, clock 01:50.
     A 3-6 C31
                 Jaquez Tyson rush for 2 yards to the CPA29 (Paul Adams).
     A 4-4 C29
                 Timeout Christ Presbyterian, clock 01:43.
     A 4-4 C29
                 Peyton Wall pass complete to Jaquez Tyson for 10 yards to the CPA19,
```

1ST DOWN ALCOA (Hunter Cross).

	A 1-10		quez Tyson rush for 15 yards to the CPA4, 1ST DOWN ALCOA
	A 1-G	C04 Jac	quez Tyson rush for 3 yards to the CPA1 (Will Whitaker).
	A 2-G	C01 Jac	quez Tyson rush for 1 yard to the CPAO, TOUCHDOWN, clock 00:37.
	A 1-G	C03 Tin	neout Alcoa HS, clock 00:37.
		Pey	ton Wall pass attempt failed.
			=======================================
			CHRIST PRESBYTERIAN 7, ALCOA HS 19
			=======================================
		17 pla	ays, 97 yards, TOP 07:00
			stin Wallace kickoff 35 yards to the CPA25, Thomas Richard return 3 rds to the CPA28.
C 1	-10 C28	CHRIST	PRESBYTERIAN drive start at 00:37.
C 1	-10 C28	Chance	Meier rush for 3 yards to the CPA31 (Keller Maples).
C 2	-7 C31	Zack We	eatherly pass incomplete to Joseph Richard, PENALTY ALCOA roughing
		passer	15 yards to the CPA46, 1ST DOWN CPA , NO PLAY.
C 1	-10 C46		eatherly pass incomplete to Thomas Richard (Brenden Teeter).
C 2	-10 C46		half, clock 00:00.
			======END OF 2nd QUARTER=====
			CUDICE ΒΡΕΟΡΥΈΡΙΝΗ 7 ΝΙΚΟΝ ΜΟ 10

CHRIST PRESBYTERIAN 7, ALCOA HS 19

Play-by-Play Summary (3rd quarter)

A 2-7 A04

```
C 2-10 C46
            Start of 3rd quarter, clock 12:00.
----- 2 plays, 18 yards, TOP 00:37 ------
              JR Osborn kickoff 50 yards to the ALCOA4, Malik Love return 22 yards to the
              ALCOA26 (Mac Keck).
     A 1-10 A26
                  ALCOA HS drive start at 12:00.
     A 1-10 A26
                  Jaquez Tyson rush for 9 yards to the ALCOA35 (Jay Hockaday).
     A 2-1 A35
                  Jaquez Tyson rush for 11 yards to the ALCOA46, 1ST DOWN ALCOA
                  (Jay Hockaday).
     A 1-10 A46
                  Jaquez Tyson rush for 9 yards to the CPA45 (Chance Meier).
     A 2-1 C45
                  Peyton Wall rush for 2 yards to the CPA43, 1ST DOWN ALCOA (Hunter
                  Cross).
     A 1-10 C43
                  Jaquez Tyson rush for 2 yards to the CPA41 (Sam Johnson).
     A 2-8 C41
                  Jaquez Tyson rush for 2 yards to the CPA39 (Cole Smith).
     A 3-6 C39
                  Jaquez Tyson rush for 18 yards to the CPA21, 1ST DOWN ALCOA,
                  out-of-bounds (Andrew Manuel).
     A 1-10 C21
                  Jaquez Tyson rush for 2 yards to the CPA19 (Jay Hockaday).
     A 2-8 C19
                 Jaquez Tyson rush for no gain to the CPA19 (Joe Trice), PENALTY ALCOA
                  holding 10 yards to the CPA29, NO PLAY.
     A 2-18 C29
                  Malik Love rush for 4 yards to the CPA25 (Sam Johnson).
     A 3-14 C25
                  Timeout Christ Presbyterian, clock 07:15.
     A 3-14 C25
                  Peyton Wall rush for 11 yards to the CPA14 (Mac Keck).
     A 4-3 C14 Jaquez Tyson rush for no gain to the CPA14 (Houston Nichols).
----- 11 plays, 60 yards, TOP 05:33 ------
 C 1-10 C14
              CHRIST PRESBYTERIAN drive start at 06:27.
 C 1-10 C14
              Max Pressley rush for 7 yards to the CPA21 (Jonathan Decker).
 C 2-3 C21
              Zack Weatherly pass complete to JR Osborn for 1 yard to the CPA22 (J.
              McLaughlin).
 C 3-2 C22
              Jay Hockaday rush for 3 yards to the CPA25, fumble forced by Jonathan
              Decker, fumble by Jay Hockaday recovered by ALCOA Jake Warwick at CPA25.
----- 3 plays, 11 yards, TOP 01:23 -----
     A 1-10 C25
                  ALCOA HS drive start at 05:04.
     A 1-10 C25
                  Jaquez Tyson rush for 13 yards to the CPA12, fumble forced by Sam
                  Johnson, fumble by Jaquez Tyson recovered by CPA Andrew Manuel at CPA13.
----- 1 plays, 12 yards, TOP 00:08 ------
 C 1-10 C13
              CHRIST PRESBYTERIAN drive start at 04:56.
 C 1-10 C13
              Zack Weatherly pass incomplete to Joe Trice.
 C 2-10 C13
              Zack Weatherly pass complete to Joe Trice for 2 yards to the CPA15 (Brenden
              Teeter).
 C 3-8 C15
              Zack Weatherly pass complete to JR Osborn for 8 yards to the CPA23, 1ST
              DOWN CPA (J. McLaughlin).
 C 1-10 C23
              Zack Weatherly pass complete to JR Osborn for 7 yards to the CPA30 (Dustin
              Clabough).
 C 2-3 C30
              Zack Weatherly pass complete to JR Osborn for 1 yard to the CPA31 (Dustin
 C 3-2 C31
              Jay Hockaday rush for no gain to the CPA31 (Dustin Clabough).
 C 4-2 C31
              Jay Hockaday rush for 4 yards to the CPA35, 1ST DOWN CPA (C.
              Burchfield; Braylon Young).
 C 1-10 C35
              Jay Hockaday rush for 4 yards to the CPA39, fumble forced by C. Burchfield,
              fumble by Jay Hockaday recovered by CPA Sam Johnson at CPA40.
 C 2-5 C40
              Zack Weatherly pass incomplete to JR Osborn.
 C 3-5 C40
              Zack Weatherly pass incomplete to Thomas Richard.
              JR Osborn punt 59 yards to the ALCOA1, downed.
----- 10 plays, 27 yards, TOP 03:09 -----
                 ALCOA HS drive start at 01:47.
     A 1-10 A01
     A 1-10 A01
                  Jaquez Tyson rush for 3 yards to the ALCOA4 (Sam Johnson).
```

Jaquez Tyson rush for 2 yards to the ALCOA6 (Paul Adams).

- A 3-5 A06 Jaquez Tyson rush for 3 yards to the ALCOA9 (Jay Hockaday).
- A 4-2 A09 Timeout Christ Presbyterian, clock 00:03.
- A 4-2 A09 Peyton Wall punt 31 yards to the ALCOA40, downed, PENALTY CPA illegal participation 15 yards to the ALCOA24, 1ST DOWN ALCOA, NO PLAY.
- A 1-10 A24 Jaquez Tyson rush for 3 yards to the ALCOA27 (Mac Keck; Jay Hockaday).

======END OF 3rd QUARTER====== CHRIST PRESBYTERIAN 7, ALCOA HS 19

Play-by-Play Summary (4th quarter)

```
A 2-7 A27 Start of 4th quarter, clock 12:00.
```

- A 2-7 A27 Jaquez Tyson rush for 2 yards to the ALCOA29 (Hunter Cross).
- A 3-5 A29 Malik Love rush for 5 yards to the ALCOA34 (Jay Hockaday), PENALTY ALCOA illegal block 19 yards to the ALCOA15, PENALTY CPA personal foul 15 yards to the ALCOA30.
- A 3-4 A30 3rd and 4.
- A 3-4 A30 Jaquez Tyson rush for 3 yards to the ALCOA33 (Sam Johnson).
- A 4-1 A33 Jaquez Tyson rush for 4 yards to the ALCOA37, **1ST DOWN ALCOA** (Thomas Richard).
- A 1-10 A37 Timeout Alcoa HS, clock 10:00.
- A 1-10 A37 Jaquez Tyson rush for 8 yards to the ALCOA45 (Joe Trice).
- A 2-2 A45 Peyton Wall rush for 6 yards to the CPA49, **1ST DOWN ALCOA** (Joe Trice).
- A 1-10 C49 Jaquez Tyson rush for 9 yards to the CPA40 (Hunter Cross; Paul Adams).
- A 2-1 C40 Jaquez Tyson rush for 10 yards to the CPA30, **1ST DOWN ALCOA** (Jay Hockaday).
- A 1-10 C30 Jaquez Tyson rush for 2 yards to the CPA28 (Xander Isaacs), PENALTY CPA face mask 13 yards to the CPA15, 1ST DOWN ALCOA.
- A 1-10 C15 Peyton Wall rush for 4 yards to the CPA11 (Hunter Cross).
- A 2-6 Cll Jaquez Tyson rush for 10 yards to the CPA1, **1ST DOWN ALCOA** (Houston Nichols; Sam Johnson).
- A 1-G C01 1st and 1.
- A 1-G C01 Jaquez Tyson rush for 1 yard to the CPA0, TOUCHDOWN, clock 06:03. Dylan Pratt rush attempt failed.

CHRIST PRESBYTERIAN 7, ALCOA HS 25

----- 16 plays, 99 yards, TOP 07:44 -----

Austin Wallace kickoff 51 yards to the CPA9, JR Osborn return 45 yards to the ALCOA46 (Austin Wallace).

- C 1-10 A46 CHRIST PRESBYTERIAN drive start at 06:03.
- C 1-10 A46 Zack Weatherly rush for loss of 4 yards to the 50 yardline (Caleb Woody).
- C 2-14 C50 Zack Weatherly pass complete to Thomas Richard for 9 yards to the ALCOA41 (Brenden Teeter).
- C 3-5 A41 Chance Meier rush for 19 yards to the ALCOA22, **1ST DOWN CPA** (Braxton Dockery).
- C 1-10 A22 Zack Weatherly pass incomplete to Thomas Richard.
- C 2-10 A22 Zack Weatherly rush for 13 yards to the ALCOA9, **1ST DOWN CPA** (Keller Maples).
- C 1-G A09 Max Pressley rush for 2 yards to the ALCOA7 (Zac Wright; Braylon Young).
- C 2-G A07 Zack Weatherly pass incomplete to Thomas Richard.
- C 3-G A07 Zack Weatherly pass incomplete.
- C 4-G A07 Zack Weatherly pass incomplete to Thomas Richard (J. McLaughlin).

----- 9 plays, 39 yards, TOP 02:01 -----

- A 1-10 A07 ALCOA HS drive start at 04:02.
- A 1-10 A07 Jaquez Tyson rush for 1 yard to the ALCOA8 (Chance Meier).
- A 2-9 A08 Jaquez Tyson rush for 5 yards to the ALCOA13 (Houston Nichols).
- A 3-4 Al3 Mi. McClurg rush for loss of 2 yards to the ALCOAl1 (Paul Adams).
- A 4-6 All Timeout Christ Presbyterian, clock 02:26.
- A 4-6 All Kullen Wells punt 30 yards to the ALCOA41, downed.

----- 3 plays, 4 yards, TOP 01:49 -----

- C 1-10 A41 CHRIST PRESBYTERIAN drive start at 02:13.
- C 1-10 A41 Zack Weatherly pass incomplete to Thomas Richard.
- C 2-10 A41 Zack Weatherly pass incomplete to Joseph Richard (J. McLaughlin).
- C 3-10 A41 Zack Weatherly sacked for loss of 11 yards to the CPA48 (Braylon Young; Zac Wright).

C 4-21 C48 Zack Weatherly rush for 4 yards to the ALCOA48, out-of-bounds (Jal Warwick).
4 plays, minus 7 yards, TOP 01:09
A 1-10 A48 ALCOA HS drive start at 01:04.
A 1-10 A48 TEAM rush for loss of 3 yards to the ALCOA45.
A 2-13 A45 TEAM rush for loss of 3 yards to the ALCOA42.
A 3-16 A42 End of game, clock 00:00.
2 plays, minus 6 yards, TOP 01:04
=======FINAL SCORE=======
CHRIST PRESBYTERIAN 7, ALCOA HS 25

November 2 - November 30, 2012





November 4 - December 2, 2011





Notes:

November 5 - December 3, 2010





Notes:

2010 TSSAA BlueCross Bowl Division I Class 3A Championship Game Alcoa HS vs Goodpasture School (Dec 03, 2010)

Scoring Summary

Scoring Summary (Final) The Automated ScoreBook Alcoa HS vs Goodpasture School (Dec 03, 2010 at Cookeville, Tenn.) Alcoa HS (15-0) vs. Goodpasture School (13-2) Date: Dec 03, 2010 Site: Cookeville, Tenn. Stadium: Tucker Stadium Attendance: Score by Quarters 1 2 3 4 Score Alcoa HS...... 21 14 14 7 - 56 Goodpasture School.. 0 7 7 0 - 14 Scoring Summary: 1st 05:39 ALC - Warren, Darrell 1 yd run (Castro, Roberto kick) 6 plays, 93 yards, TOP 3:14, ALC 7 - GOOD 0 05:00 ALC - Isom, Steven 60 yd pass from Tallent, Austin (Castro, Roberto kick) 1 play, 60 yards, TOP 0:10, ALC 14 - GOOD 0 02:45 ALC - Warren, Darrell 1 yd run (Castro, Roberto kick) 5 plays, 17 yards, TOP 2:00, ALC 21 - GOOD 0 2nd 10:45 ALC - Warren, Darrell 16 yd run (Castro, Roberto kick) 6 plays, 56 yards, TOP 2:14, ALC 28 - GOOD 0 06:18 GOOD - Reynolds, Keenan 3 yd run (Kwak, Jacob kick) 10 plays, 82 yards, TOP 4:27, ALC 28 - GOOD 7 02:37 ALC - Isom, Steven 26 yd pass from Tallent, Austin (Castro, Roberto kick) 7 plays, 30 yards, TOP 3:41, ALC 35 - GOOD 7 3rd 06:49 ALC - Tyson, Taharin 2 yd run (Castro, Roberto kick) 10 plays, 65 yards, TOP 5:11, ALC 42 - GOOD 7 04:40 GOOD - Lynn, John Thoma 84 yd pass from Reynolds, Keenan (Kwak, Jacob kick) 2 plays, 82 yards, TOP 2:09, ALC 42 - GOOD 14 04:15 ALC - Isom, Steven 44 yd pass from Tallent, Austin (Castro, Roberto kick) 1 play, 44 yards, TOP 0:25, ALC 49 - GOOD 14 4th 08:50 ALC - Warren, Darrell 6 yd run (Castro, Roberto kick) 4 plays, 45 yards, TOP 2:49, ALC 56 - GOOD 14 Kickoff time: 3:30 pm End of Game: 5:52 Total elapsed time: 2:22 Officials: Referee: Ray Johnson; Umpire: Frank Becker; Linesman: Mark Chapman; Line judge: Frank Johnson; Back judge: Mike Henderson; Field judge: D. Rudolph ECP; Scorer: Layman/Morris; Wind: NNW at 6 Weather: Sunny Temperature: 50 Offensive MVP: Darrell Warren (Alcoa) Defensive MVP: Jarod Crenshaw (Alcoa)

Team Statistics

Team Statistics (Final) The Automated ScoreBook

Alcoa HS vs Goodpasture School (Dec 03, 2010 at Cookeville, Tenn.)

	ALC	GOOD
FIRST DOWNS	17	17
Rushing	14	8
Passing	3	8
Penalty	0	1
NET YARDS RUSHING	312	138
Rushing Attempts	39	31
Average Per Rush	8.0	4.5
Rushing Touchdowns	5	1
Yards Gained Rushing	326	158
Yards Lost Rushing	14	20
NET YARDS PASSING	130	212
Completions-Attempts-Int	3-5-0	12-23-1
Average Per Attempt	26.0	9.2
Average Per Completion	43.3	17.7
Passing Touchdowns	3	1
TOTAL OFFENSE YARDS	442	350
Total offense plays	44	54
Average Gain Per Play	10.0	6.5
Fumbles: Number-Lost	0-0	1-1
Penalties: Number-Yards	7-60	6-42
PUNTS-YARDS	0-0	2-67
Average Yards Per Punt	0.0	33.5
Net Yards Per Punt	0.0	33.5
Inside 20	0	0
50+ Yards	0	0
Touchbacks	0	0
Fair catch	0	1
KICKOFFS-YARDS	9-481	3-131
Average Yards Per Kickoff	53.4	43.7
Net Yards Per Kickoff	36.0	10.0
Touchbacks	1	0
Punt returns: Number-Yards-TD.	0-0-0	0-0-0
Average Per Return	0.0	0.0
Kickoff returns: Number-Yds-TD	2-101-0	8-137-0
Average Per Return	50.5	17.1
Interceptions: Number-Yds-TD	1-24-0	0-0-0
Fumble Returns: Number-Yds-TD.	1-13-0	0-0-0
Miscellaneous Yards Possession Time	0 23:14	0 24:46
1st Quarter	6:23	5:37
2nd Quarter	4:56	7:04
	5:36	6:24
3rd Quarter4th Quarter	6:19	5:41
Third-Down Conversions	4 of 6	4 of 11
Fourth-Down Conversions	1 of 2	2 of 5
Red-Zone Scores-Chances	6-6	1-3
Touchdowns	6-6	1-3
Field goals	0-6	0-3
Sacks By: Number-Yards	3-18	0-0
PAT Kicks	8-8	2-2
Field Goals	0-0	0-0

Individual Statistics

Individual Statistics (Final) The Automated ScoreBook

Alcoa HS vs Goodpasture School (Dec 03, 2010 at Cookeville, Tenn.)

Alcoa HS			Goodpasture	e Scl	hoo	l			
Rushing	No Gain Loss Net TD Lg	Avg	Rushing		ain Lo	oss N	et TD	Lg	Æ
Hambrick, Vander		15.0	Reynolds, Keenan	18 1					
Warren,Darrell			Tompkins, Carter	9	31	1	30 0	6	3.3
Tyson,Taharin	10 50 1 49 1 14	4.9	Martin,Mitchell	4	9	1	8 0	5	2.0
Tallent,Austin		1.0	Totals	31 1	L58	20 1	38 1	29	4.5
Chapman, Zach									
	1 0 2 -2 0 0		Passing						
	1 0 3 -3 0 0								
Totals	39 326 14 312 5 68	8.0	Reynolds, Keenan						
			Totals	12-	-23-1	212	1	84	3
-	Cmp-Att-Int Yds TD Long		Dogoissing	Mo	vda	TT D	Long		
	3-5-0 130 3 60		Receiving						
•	3-5-0 130 3 60		Lynn, John Thoma	3	116	1	9.4		
100015	3 3 0 130 3 00	O							
Receiving	No. Yds TD Long		Nichols,Troy Tompkins,Carter	2	26	0	16		
			Wiseman, Carter	2	19	0	16		
Isom.Steven	3 130 3 60		Martin, Mitchell						
Totals	3 130 3 60		Totals						
100015	3 130 3 00		100012			_	0 1		
Punting	No. Yds Avg Long In	20 TB	Punting)
	0 0 0.0 0	0 0)
			Lumpkin,Josh Totals	2	67	33.5	35	()
	Punts Kickoffs Int	ercept							
	No.Yds.Lg No.Yds.Lg No.				nts	Kicko			
			All Returns		ls.Lg	No.Yd	s.Lg	No.Yo	ls.L
•	0 0 0 1 60 60 0								
•	0 0 0 1 41 41 0		Lynn, John Thoma						0
,	0 0 0 0 0 0 1		Nichols,Troy			2 3			
Totals	0 0 0 2 101 60 1	24 24	Martin,Mitchell						
			Totals	0	0 0	8 13	7 28	0	0 (
Field goal atte	-								
		_	Field goal atte	-					
	No. Yds TB OB Avg		Kickoffs						
	9 481 1 0 53.4								
			Kwak, Jacob	2	1 2 1	0	1 1	2 7	

 $\textbf{FUMBLES:} \ \texttt{Alcoa} \ \texttt{HS-None.} \ \texttt{Goodpasture School-Tompkins,Carter 1-1.}$

Drive Chart

Drive Chart (Final)

The Automated ScoreBook

Alcoa HS vs Goodpasture School (Dec 03, 2010 at Cookeville, Tenn.)

	Drive Started eam Qtr Spot Time Obtained						Drive 1	Ended	Consu	Consumed		
Team		_		Obtair		Spot	Time			Pl-Yds	TOP	
ALC	1st A		08:53	Downs				*TOUCH		 6-93		
ALC	1st A	40	05:10	Punt		G00	05:00	*TOUCH	DOWN	1-60	0:10	
ALC	1st G	17	04:45	Fumble	9	G00		*TOUCH			2:00#	
ALC	1st A	44	00:59	Punt		G00		*TOUCH			2:14#	
ALC	2nd G	30	06:18	Kickot	f	G00	02:37	*TOUCH	DOWN	7-30 0-0	3:41#	
ALC	2nd A	07	00:00	Downs		A07	00:00	End o	f half	0 - 0	0:00	
ALC	3rd A	.35	12:00	Kickot	f	G00	06:49	*TOUCH	DOWN	10-65	5:11#	
ALC	3rd G	44	04:40	Kickot	f	G00	04:15	*TOUCH	DOWN	1-44	0:25	
ALC	4th G	45	11:39	Inter	ception	1 G00	08:50	*TOUCH	DOWN	4-45	2:49#	
ALC	4th G	39	03:30	Downs		G44	00:00	Downs		45	3:30	
GOOD	1st G	21	12:00	Kicko	f	A07	08:53	Downs		9-72	3:07#	
GOOD	1st G	22	05:39	Kickot	f	G25	05:10	Punt		3-3	0:29	
GOOD	1st G	23	05:00	Kickot	f	G30	04:45	Fumble	е	1-7	0:15	
GOOD	1st G	20	02:45	Kickot	f	G24	00:59	Punt		3-4	1:46	
GOOD	2nd G	18	10:45	Kickot	f	A00	06:18	*TOUCH	DOWN	10-82	4:27#	
GOOD	2nd G	32	02:37	Kickot	f	A07	00:00	Downs		12-61	2:37#	
GOOD	3rd G	40	12:00	Posses	ssion	G40	12:00	Kicko:	ff	0-0	0:00	
GOOD	3rd G	18	06:49	Kicko		A00	04:40	*TOUCH	DOWN	2-82	2:09	
GOOD	3rd G	19	04:15	Kicko	f	G43	11:39	Inter	ception	n 7-24	4:36	
GOOD	4th G	28	08:50	Kickot	f	G39	03:30	Downs		7-11	5:20	
GOOD	4th G	44	00:00	Downs		G44	00:00	End o	f half	0-0	0:00	
ALC				1st	2nd	3rd	4th	1st	2nd			
				Qtr		Qtr		Half				
Time of	posses		1	06:23	04:56	05:36			11:55		_	
3rd Down			ns	1/2	2/2	0/0	1/2	3/4	1/2	4/6		
Avg Fiel	d Posi	tion	1	A43	G30	A45	G42	A48	G49	A50		
4th Down							0/1	1/1	0/1	1/2		
GOOD				1st	2nd	3rd	4th	1st	2nd			
				Qtr		~		Half		Total		
Time of			1	05:37	07:04	06:24			12:05			
3rd Down			ns	1/4	0/3	2/2	1/2	1/7	3/4	4/11		
Avg Field 4th Down	d Posi	tion	1	G21	G25	G18	G28	G22	G21	G22		
4th Down	Conve	rsic	ns	0/1	2/3	0/0	0/1	2/4	0/1	2/5		

Drive Chart (By Quarter)

					Ended			
						How Lost		
GOOD	1st G21		Kickoff	A07				
ALC	1st A07	08:53	Downs	G00	05:39	*TOUCHDOWN	6-93	3:14#
GOOD	1st G22	05:39	Kickoff	G25	05:10	Punt	3-3	0:29
ALC	1st A40	05:10	Punt	G00	05:00	*TOUCHDOWN	1-60	0:10
GOOD	1st G23	05:00	Kickoff	G30	04:45	Fumble	1-7	0:15
ALC	1st G17	04:45	Fumble	G00	02:45	*TOUCHDOWN	5-17	2:00#
GOOD	1st G20	02:45	Kickoff	G24	00:59	Punt	3-4	1:46
ALC	1st A44	00:59	Punt	G00	10:45	*TOUCHDOWN	6-56	2:14#
GOOD	2nd G18	10:45	Kickoff	A00	06:18	*TOUCHDOWN	10-82	4:27#
ALC	2nd G30	06:18	Kickoff	G00	02:37	*TOUCHDOWN	7-30	3:41#
GOOD	2nd G32	02:37	Kickoff	A07	00:00	Downs	12-61	2:37#
ALC	2nd A07	00:00	Downs	A07	00:00	End of half	0-0	0:00
GOOD	3rd G40	12:00	Possession	G40	12:00	Kickoff	0-0	0:00
ALC	3rd A35	12:00	Kickoff	G00	06:49	*TOUCHDOWN	10-65	5:11#
GOOD	3rd G18	06:49	Kickoff	A00	04:40	*TOUCHDOWN	2-82	2:09
ALC	3rd G44	04:40	Kickoff	G00	04:15	*TOUCHDOWN	1-44	0:25
GOOD	3rd G19	04:15	Kickoff	G43	11:39	Interception	7-24	4:36
ALC	4th G45	11:39	Interception	G00	08:50	*TOUCHDOWN	4-45	2:49#
GOOD	4th G28	08:50	Kickoff	G39	03:30	Downs	7-11	5:20
ALC	4th G39	03:30	Downs	G44	00:00	Downs	45	3:30
GOOD	4th G44	00:00	Downs	G44	00:00	End of half	0-0	0:00

Defensive Statistics

Defensive Statistics (Final)
The Automated ScoreBook

Alcoa HS vs Goodpasture School (Dec 03, 2010 at Cookeville, Tenn.)

	coa HS Player	Solo	Ast	Tot	TFL/Yds	FF	FR-Yd	Intc	BrUp	Blkd	Sack/Yds	QН	
	Tallent,Austin	 8	 2	10				 1-24	 1				
	Crenshaw, Jarod	8	2	10	1.0/9	•	•	1-24		•	1.0/9	•	
	Patrick, Jordan	4	2	6	1.0/3	•	•	•	•	•	0.5/3	•	
	Hambrick, Vander	3	1	4		•	•	•	2	•	0.5/5	•	
5	Henry, Jonivan	3	1	4	1.0/1	•	•	•		•	•	•	
1	Warren, Darrell	3		3	1.0/1	•	•	•	2	•	•	1	
_	Tate, Colby	2	1	3	0.5/1	•	•	•		•	0.5/1	1	
3	Turbyfill, Lando	1	2	3	1.0/4	•	1-13	•	1	•	0.5/1	_	
_	Warfield, LaJuan	2	2	2	1.0/1	•	1 13	•	1	•	0.3/3	•	
60	Johnson, Stanley	1	1	2	•	•	•	•	_	•	•	1	
44	Chapman, Zach		2	2	0.5/2	•	•	•	•	•	0.5/2	_	
	Lajuett, Caleb	1	2	1	0.5/2	•	•	•	•	•	0.5/2	•	
	Revels, Devon	1	•	1	•	•	•	•	•	•	•	•	
4	Isom, Steven	1	•	1	•	1	•	•	•	•	•	•	
	Strissel, Brando	_	1	1	•	_	•	•	•	•	•	•	
	Love, Malik	•	1	1	•	•	•	•	•	•	•	•	
	odpasture School Player	Solo	Ast	Tot	TFL/Yds	FF	FR-Yd	Intc	BrUp	Blkd	Sack/Yds	QН	
##	Player				TFL/Yds	FF	FR-Yd	Intc	BrUp	Blkd	Sack/Yds	QН	
## 59	Player Collins,Zach	3	3	 6	TFL/Yds 	FF 	FR-Yd	Intc 	BrUp 	Blkd 	Sack/Yds	ОН	
## 59 35	Player Collins, Zach Tompkins, Carter	3 3	3 2	 6 5	TFL/Yds 	FF 	FR-Yd 	Intc 	BrUp 	Blkd 	Sack/Yds 	ОН	
## 59 35 5	Player Collins, Zach Tompkins, Carter Herchenhahn, Ben	3 3 3	3	6 5 5	· · ·	FF 	FR-Yd 	Intc 	BrUp 	Blkd 	Sack/Yds 	QH	
## 59 35 5	Player Collins, Zach Tompkins, Carter Herchenhahn, Ben Ryman, Matt	3 3 3 4	3 2	6 5 5 4	·	FF	FR-Yd	Intc	BrUp	Blkd 	Sack/Yds 	OH	
## 59 35 5 54 26	Player Collins, Zach Tompkins, Carter Herchenhahn, Ben Ryman, Matt Erwin, Grayson	3 3 3 4 4	3 2 2	6 5 5 4 4	· · ·	FF	FR-Yd	Intc	BrUp	Blkd	Sack/Yds 	ОН	
## 59 35 5 54 26	Player Collins, Zach Tompkins, Carter Herchenhahn, Ben Ryman, Matt Erwin, Grayson Williamson, Hunt	3 3 3 4 4 2	3 2	6 5 5 4 4 4	·	FF 	FR-Yd	Intc	BrUp	Blkd 	Sack/Yds 	QH 	
## 59 35 5 54 26 1	Collins, Zach Tompkins, Carter Herchenhahn, Ben Ryman, Matt Erwin, Grayson Williamson, Hunt Jones, Cody	3 3 3 4 4 2 3	3 2 2	6 5 5 4 4 4 3	·	FF 	FR-Yd	Intc	BrUp	Blkd	Sack/Yds	QH 	
## 59 35 5 54 26 1 16	Collins, Zach Tompkins, Carter Herchenhahn, Ben Ryman, Matt Erwin, Grayson Williamson, Hunt Jones, Cody Walls, Robert	3 3 3 4 4 2 3 2	3 2 2	6 5 5 4 4 4 3 2	2.0/5 1.0/5	FF 	FR-Yd	Intc	BrUp 	Blkd	Sack/Yds	QH	
## 59 35 5 54 26 1 16 15 53	Collins, Zach Tompkins, Carter Herchenhahn, Ben Ryman, Matt Erwin, Grayson Williamson, Hunt Jones, Cody Walls, Robert Haynes, Devin	3 3 3 4 4 2 3 2	3 2 2	6 5 5 4 4 4 3 2	·	FF 	FR-Yd	Intc	BrUp 	Blkd	Sack/Yds	QH	
## 59 35 5 54 26 1 16 15 53 66	Player Collins, Zach Tompkins, Carter Herchenhahn, Ben Ryman, Matt Erwin, Grayson Williamson, Hunt Jones, Cody Walls, Robert Haynes, Devin Lumpkin, Josh	3 3 3 4 4 2 3 2 1	3 2 2	6 5 5 4 4 4 3 2 1	2.0/5 1.0/5	FF 	FR-Yd	Intc	BrUp	Blkd 	Sack/Yds	QH	
## 59 35 54 26 1 16 15 53 66 58	Player Collins, Zach Tompkins, Carter Herchenhahn, Ben Ryman, Matt Erwin, Grayson Williamson, Hunt Jones, Cody Walls, Robert Haynes, Devin Lumpkin, Josh Cartwright, Chad	3 3 3 4 4 2 3 2 1 1	3 2 2	6 5 5 4 4 4 3 2 1 1	2.0/5 1.0/5	FF 	FR-Yd	Intc	BrUp	Blkd 	Sack/Yds	QH	
## 59 35 54 26 1 16 15 53 66 58 77	Player Collins, Zach Tompkins, Carter Herchenhahn, Ben Ryman, Matt Erwin, Grayson Williamson, Hunt Jones, Cody Walls, Robert Haynes, Devin Lumpkin, Josh Cartwright, Chad Kwak, Jacob	3 3 3 4 4 2 3 2 1 1 1	3 2 2	6 5 5 4 4 4 3 2 1 1 1	2.0/5 1.0/5	FF	FR-Yd	Intc	BrUp	Blkd 	Sack/Yds	QH	
## 59 35 5 4 26 1 16 15 53 66 58 77 45	Player Collins, Zach Tompkins, Carter Herchenhahn, Ben Ryman, Matt Erwin, Grayson Williamson, Hunt Jones, Cody Walls, Robert Haynes, Devin Lumpkin, Josh Cartwright, Chad Kwak, Jacob Hitch, Wilson	3 3 3 4 4 2 3 2 1 1 1 1	3 2 2	6 5 5 4 4 4 3 2 1 1 1	2.0/5 1.0/5	FF	FR-Yd	Intc	BrUp	Blkd 	Sack/Yds		
## 59 35 5 54 26 1 16 15 53 66 58 77 45 33	Player Collins, Zach Tompkins, Carter Herchenhahn, Ben Ryman, Matt Erwin, Grayson Williamson, Hunt Jones, Cody Walls, Robert Haynes, Devin Lumpkin, Josh Cartwright, Chad Kwak, Jacob	3 3 3 4 4 2 3 2 1 1 1	3 2 2	6 5 5 4 4 4 3 2 1 1 1	2.0/5 1.0/5	FF	FR-Yd	Intc	BrUp	Blkd	Sack/Yds	QH	

Participation Report

Participation Report (Final)
The Automated ScoreBook

Alcoa HS vs Goodpasture School (Dec 03, 2010 at Cookeville, Tenn.)

Alcoa HS: 1-Warren, Darrell, 2-Tyson, Taharin, 3-Turbyfill, Lando, 4-Isom, Steven, 5-Henry, Jonivan, 16-Tallent, Austin,

21-Strissel, Brando, 23-Love, Malik, 29-Hambrick, Vander, 30-Lajuett, Caleb, 33-Crenshaw, Jarod, 39-Patrick, Jordan, 44-Chapman, Zach,

49-Castro, Roberto, 60-Johnson, Stanley, 68-Tate, Colby, 81-Warfield, LaJuan, 94-Revels, Devon.

Goodpasture School: 1-Williamson, Hunt, 3-Reynolds, Keenan, 5-Herchenhahn, Ben, 9-Nichols, Troy, 14-Lynn, John Thoma, 15-Walls, Robert,

16-Jones, Cody, 22-Martin, Mitchell, 26-Erwin, Grayson, 29-Wiseman, Carter, 33-Batson, Drew, 35-Tompkins, Carter, 45-Hitch, Wilson,

53-Haynes, Devin, 54-Ryman, Matt, 55-Carney, Dre, 58-Cartwright, Chad, 59-Collins, Zach, 66-Lumpkin, Josh, 77-Kwak, Jacob.

Box Score

Box Score (Final)
Alcoa HS vs Goodpasture School (Dec 03, 2010 at Cookeville, Tenn.)

1 2 3 4 Score Score by Quarters Alcoa HS..... 21 14 14 7 - 56 Record: (15-0) Goodpasture School.. 0 7 7 0 - 14 Record: (13-2) Scoring Summary: 1st 05:39 ALC - Warren, Darrell 1 yd run (Castro, Roberto kick), 6-93 3:14, ALC 7 - GOOD 0 05:00 ALC - Isom, Steven 60 yd pass from Tallent, Austin (Castro, Roberto kick), 1-60 0:10, ALC 14 -GOOD 0 02:45 ALC - Warren, Darrell 1 yd run (Castro, Roberto kick), 5-17 2:00, ALC 21 - GOOD 0 2nd 10:45 ALC - Warren, Darrell 16 yd run (Castro, Roberto kick), 6-56 2:14, ALC 28 - GOOD 0 06:18 GOOD - Reynolds, Keenan 3 yd run (Kwak, Jacob kick), 10-82 4:27, ALC 28 - GOOD 7 02:37 ALC - Isom, Steven 26 yd pass from Tallent, Austin (Castro, Roberto kick), 7-30 3:41, ALC 35 -3rd 06:49 ALC - Tyson, Taharin 2 yd run (Castro, Roberto kick), 10-65 5:11, ALC 42 - GOOD 7 04:40 GOOD - Lynn, John Thoma 84 yd pass from Reynolds, Keenan (Kwak, Jacob kick), 2-82 2:09, ALC 42 04:15 ALC - Isom, Steven 44 yd pass from Tallent, Austin (Castro, Roberto kick), 1-44 0:25, ALC 49 -GOOD 14

4th 08:50 ALC - Warren, Darrell 6 yd run (Castro, Roberto kick), 4-45 2:49, ALC 56 - GOOD 14

	ALC	GOOD
FIRST DOWNS	17	17
RUSHES-YARDS (NET)	39-312	31-138
PASSING YDS (NET)	130	212
Passes Att-Comp-Int	5-3-0	23-12-1
TOTAL OFFENSE PLAYS-YARDS	44-442	54-350
Fumble Returns-Yards	1-13	0-0
Punt Returns-Yards	0-0	0-0
Kickoff Returns-Yards	2-101	8-137
Interception Returns-Yards	1-24	0-0
Punts (Number-Avg)	0-0.0	2-33.5
Fumbles-Lost	0 - 0	1-1
Penalties-Yards	7-60	6-42
Possession Time	23:14	24:46
Third-Down Conversions	4 of 6	4 of 11
Fourth-Down Conversions	1 of 2	2 of 5
Red-Zone Scores-Chances	6-6	1-3
Sacks By: Number-Yards	3-18	0-0

RUSHING: Alcoa HS-Hambrick, Vander 12-180; Warren, Darrell 11-83; Tyson, Taharin 10-49; Tallent, Austin 3-3; Chapman, Zach 1-2; Crenshaw, Jarod 1-minus 2; TEAM 1-minus 3. Goodpasture School-Reynolds, Keenan 18-100; Tompkins, Carter 9-30; Martin, Mitchell 4-8.

PASSING: Alcoa HS-Tallent, Austin 3-5-0-130. Goodpasture School-Reynolds, Keenan 12-23-1-212.

RECEIVING: Alcoa HS-Isom, Steven 3-130. Goodpasture School-Lynn, John Thoma 3-116; Nichols, Troy 3-35; Tompkins, Carter 2-26; Wiseman, Carter 2-19; Martin, Mitchell 2-16.

INTERCEPTIONS: Alcoa HS-Tallent, Austin 1-24. Goodpasture School-None.

FUMBLES: Alcoa HS-None. Goodpasture School-Tompkins, Carter 1-1.

Stadium: Tucker Stadium Attendance: 0

Kickoff time: 3:30 pm Fnd of Game: 5:52

Kickoff time: 3:30 pm End of Game: 5:52 Total elapsed time: 2:22

Officials: Referee: Ray Johnson; Umpire: Frank Becker; Linesman: Mark Chapman; Line judge: Frank Johnson; Back judge: Mike Henderson; Field judge: D. Rudolph ECP;

Scorer: Layman/Morris;

Temperature: 50 Wind: NNW at 6 Weather: Sunny

Offensive MVP: Darrell Warren (Alcoa) Defensive MVP: Jarod Crenshaw (Alcoa) Alcoa HS vs Goodpasture School (Dec 03, 2010 at Cookeville, Tenn.)

SACKS (UA-A): Alcoa HS-Tate, Colby 0-1; Chapman, Zach 0-1; Crenshaw, Jarod 1-0; Patrick, Jordan 0-1; Turbyfill, Lando 0-1. Goodpasture School-None.

TACKLES (UA-A): Alcoa HS-Crenshaw, Jarod 8-2; Tallent, Austin 8-2;

Patrick, Jordan 4-2; Hambrick, Vander 3-1; Henry, Jonivan 3-1; Warren, Darrell 3-0; Tate, Colby 2-1; Turbyfill, Lando 1-2; Warfield, LaJuan 2-0; Johnson, Stanley 1-1; Chapman, Zach 0-2; Isom, Steven 1-0; Revels, Devon 1-0; Lajuett, Caleb 1-0;

Strissel, Brando 0-1; Love, Malik 0-1. Goodpasture School-Collins, Zach 3-3; Tompkins, Carter 3-2; Herchenhahn, Ben 3-2; Erwin, Grayson 4-0; Ryman, Matt 4-0; Williamson, Hunt 2-2; Jones, Cody 3-0; Walls, Robert 2-0; Lumpkin, Josh 1-0; Batson, Drew 1-0; Cartwright, Chad 1-0; Kwak, Jacob 1-0; Hitch, Wilson 1-0;

Haynes, Devin 1-0; Carney, Dre 0-1.

Player participation:

Alcoa HS: 1-Warren, Darrell, 2-Tyson, Taharin, 3-Turbyfill, Lando, 4-Isom, Steven, 5-Henry, Jonivan, 16-Tallent, Austin,

21-Strissel, Brando, 23-Love, Malik, 29-Hambrick, Vander, 30-Lajuett, Caleb, 33-Crenshaw, Jarod, 39-Patrick, Jordan, 44-Chapman, Zach,

49-Castro, Roberto, 60-Johnson, Stanley, 68-Tate, Colby, 81-Warfield, LaJuan, 94-Revels, Devon.

Goodpasture School: 1-Williamson, Hunt, 3-Reynolds, Keenan, 5-Herchenhahn, Ben, 9-Nichols, Troy, 14-Lynn, John Thoma, 15-Walls, Robert,

16-Jones, Cody, 22-Martin, Mitchell, 26-Erwin, Grayson, 29-Wiseman, Carter, 33-Batson, Drew, 35-Tompkins, Carter, 45-Hitch, Wilson,

53-Haynes, Devin, 54-Ryman, Matt, 55-Carney, Dre, 58-Cartwright, Chad, 59-Collins, Zach, 66-Lumpkin, Josh, 77-Kwak, Jacob.

Play-by-Play Summary (1st Quarter)

```
Castro, Roberto kickoff 55 yards to the GOOD5, Martin, Mitchell return 16
              yards to the GOOD21 (Tallent, Austin).
                  Tompkins, Carter rush for 4 yards to the GOOD25 (Johnson, Stanley).
     G 1-10 G21
                  Martin, Mitchell rush for 5 yards to the {\tt GOOD30} (Tallent, Austin).
     G 2-6 G25
     G 3-1 G30
                  Tompkins, Carter rush for 1 yard to the GOOD31, 1ST DOWN GOOD
                  (Patrick, Jordan).
     G 1-10 G31
                  Reynolds, Keenan pass complete to Nichols, Troy for 10 yards to the
                  GOOD41, 1ST DOWN GOOD (Warfield, LaJuan), PENALTY ALC face mask 15
                  yards to the ALC44, {\bf 1ST\ DOWN\ GOOD}\,.
     G 1-10 A44
                  1st and 10.
     G 1-10 A44
                  Reynolds, Keenan rush for 29 yards to the ALC15, 1ST DOWN GOOD
                  (Patrick, Jordan).
     G 1-10 A15
                  Martin, Mitchell rush for 1 yard to the ALC14 (Crenshaw, Jarod).
     G 2-9 A14
G 3-9 A14
                  Reynolds, Keenan pass incomplete to Nichols, Troy (Warren, Darrell).
                  Reynolds, Keenan rush for 3 yards to the ALC11 (Warren, Darrell).
     G 4-6 A11
                  Reynolds, Keenan rush for 4 yards to the ALC7 (Hambrick, Vander).
----- 9 plays, 72 yards, TOP 03:07 -----
              ALCOA HS drive start at 08:53.
 A 1-10 A07
 A 1-10 A07
             Hambrick, Vander rush for 14 yards to the ALC21, 1ST DOWN ALC
              (Williamson, Hunt).
             Tyson, Taharin rush for 7 yards to the ALC28 (Carney, Dre), PENALTY ALC
 A 1-10 A21
              illegal procedure 5 yards to the ALC16, NO PLAY.
 A 1-15 A16
              Tallent, Austin pass incomplete to Isom, Steven, QB hurry by Batson, Drew.
 A 2-15 A16
              Hambrick, Vander rush for 10 yards to the ALC26 (Erwin, Grayson).
 A 3-5 A26
              Warren, Darrell rush for 15 yards to the ALC41, 1ST DOWN ALC
              (Williamson, Hunt).
 A 1-10 A41
              Warren, Darrell rush for 7 yards to the ALC48 (Collins, Zach; Tompkins, Carter),
              PENALTY ALC holding 10 yards to the ALC31, NO PLAY.
              Hambrick, Vander rush for 68 yards to the GOOD1, 1ST DOWN ALC
 A 1-20 A31
              (Erwin, Grayson).
 A 1-G G01
              Warren, Darrell rush for 1 yard to the GOOD0, TOUCHDOWN, clock 05:39.
              Castro, Roberto kick attempt good.
                              ALCOA HS 7, GOODPASTURE SCHOOL 0
                              _____
----- 6 plays, 93 yards, TOP 03:14 ------
              Castro, Roberto kickoff 55 yards to the GOOD5, Martin, Mitchell return 17
              yards to the GOOD22 (Henry, Jonivan; Chapman, Zach).
     G 1-10 G22 GOODPASTURE SCHOOL drive start at 05:39.
     G 1-10 G22
                 Reynolds, Keenan pass incomplete to Dyer, Jacob (Hambrick, Vander).
     G 2-10 G22 Martin, Mitchell rush for 3 yards to the GOOD25 (Turbyfill, Lando).
     G 3-7 G25 Reynolds, Keenan pass incomplete to Lynn, John Thoma (Turbyfill, Lando).
     G 4-7 G25 Lumpkin, Josh punt 35 yards to the ALC40, fair catch by Tallent, Austin.
 ----- 3 plays, 3 yards, TOP 00:29 ------
 A 1-10 A40
             ALCOA HS drive start at 05:10.
             Tallent, Austin pass complete to Isom, Steven for 60 yards to the GOODO,
 A 1-10 A40
              1ST DOWN ALC, TOUCHDOWN, clock 05:00.
              Castro, Roberto kick attempt good.
                              _____
                             ALCOA HS 14, GOODPASTURE SCHOOL 0
                              _____
----- 1 plays, 60 yards, TOP 00:10 ------
              Castro, Roberto kickoff 45 yards to the GOOD15, Lynn, John Thoma return 8
              yards to the GOOD23 (Patrick, Jordan).
     G 1-10 G23
                 GOODPASTURE SCHOOL drive start at 05:00.
     G 1-10 G23
                  Tompkins, Carter rush for 5 yards to the GOOD28, fumble forced by
                  Isom, Steven, fumble by Tompkins, Carter recovered by ALC Turbyfill, Lando at
                  GOOD30, Turbyfill, Lando for 13 yards to the GOOD17.
----- 1 plays, 7 yards, TOP 00:15 -----
```

A 1-10 G17 ALCOA HS drive start at 04:45, ALC ball on GOOD17. A 1-10 G17 Tyson, Taharin rush for loss of 1 yard to the GOOD18 (Haynes, Devin). A 2-11 G18 Warren, Darrell rush for 2 yards to the GOOD16 (Walls, Robert). A 3-9 G16 Tallent, Austin pass incomplete to Warfield, LaJuan.
A 4-9 G16 PENALTY GOOD roughing passer 8 yards to the GOOD8.
A 4-1 G08 Timeout Alcoa HS, clock 03:13.
A 4-1 G08 Warren, Darrell rush for 7 yards to the GOOD1, 1ST DOWN ALC (Herchenhahn, Ben). A 1-G G01 Warren, Darrell rush for 1 yard to the GOODO, TOUCHDOWN, clock 02:45. Castro, Roberto kick attempt good. ALCOA HS 21, GOODPASTURE SCHOOL 0 A 1-G A40 PENALTY GOOD personal foul 15 yards to the GOOD45. ----- 5 plays, 17 yards, TOP 02:00 ------Castro, Roberto kickoff 45 yards to the GOODO, touchback. G 1-10 G20 GOODPASTURE SCHOOL drive start at 02:45. G 1-10 G20 Reynolds, Keenan pass complete to Walls, Robert for 53 yards to the ALC27 (Tallent, Austin), PENALTY GOOD illegal shift 5 yards to the GOOD15, NO PLAY. G 1-15 G15 Reynolds, Keenan pass complete to Tompkins, Carter for 10 yards to the GOOD25 (Warren, Darrell). G 2-5 G25 Martin, Mitchell rush for loss of 1 yard to the GOOD24 (Henry, Jonivan). G 3-6 G24 Reynolds, Keenan pass incomplete to Walls, Robert. G 4-6 G24 Lumpkin, Josh punt 32 yards to the ALC44, downed. ----- 3 plays, 4 yards, TOP 01:46 -----A 1-10 A44 ALCOA HS drive start at 00:59. A 1-10 A44 Hambrick, Vander rush for 7 yards to the GOOD49 (Jones, Cody). A 2-3 G49 Tyson, Taharin rush for 5 yards to the GOOD44, 1ST DOWN ALC (Cartwright, Chad). A 1-10 G44 Hambrick, Vander rush for loss of 5 yards to the GOOD49 (Erwin, Grayson).

> =====END OF 1st QUARTER====== ALCOA HS 21, GOODPASTURE SCHOOL 0

Play-by-Play Summary (2nd quarter) Start of 2nd quarter, clock 12:00. A 2-15 G49 Hambrick, Vander rush for 10 yards to the GOOD39 (Jones, Cody). A 2-15 G49 A 3-5 G39 Warren, Darrell rush for 23 yards to the GOOD16, 1ST DOWN ALC (Walls, Robert). A 1-10 G16 Warren, Darrell rush for 16 yards to the GOODO, 1ST DOWN ALC, TOUCHDOWN, clock 10:45. Castro, Roberto kick attempt good. ALCOA HS 28, GOODPASTURE SCHOOL 0 ----- 6 plays, 56 yards, TOP 02:14 ------Castro, Roberto kickoff 55 yards to the GOOD5, Nichols, Troy return 13 yards to the GOOD18 (Strissel, Brando; Crenshaw, Jarod). G 1-10 G18 GOODPASTURE SCHOOL drive start at 10:45. G 1-10 G18 Reynolds, Keenan pass complete to Wiseman, Carter for 16 yards to the GOOD34, 1ST DOWN GOOD (Tallent, Austin). Reynolds, Keenan rush for 19 yards to the ALC47, 1ST DOWN GOOD G 1-10 G34 (Tallent, Austin; Hambrick, Vander). G 1-10 A47 Reynolds, Keenan pass complete to Tompkins, Carter for 16 yards to the ALC31, 1ST DOWN GOOD (Crenshaw, Jarod). G 1-10 A31 Reynolds, Keenan pass complete to Nichols, Troy for 9 yards to the ALC22 (Warfield, LaJuan). G 2-1 A22 PENALTY GOOD false start 4 yards to the ALC26. G 2-5 A26 Reynolds, Keenan rush for 7 yards to the ALC19, 1ST DOWN GOOD (Johnson, Stanley; Tallent, Austin). G 1-10 A19 Reynolds, Keenan pass complete to Martin, Mitchell for 11 yards to the ALC8, 1ST DOWN GOOD (Crenshaw, Jarod). G 1-G A08 Reynolds, Keenan sacked for loss of 6 yards to the ALC14 (Turbyfill, Lando; Patrick, Jordan). G 2-G A14 Reynolds, Keenan rush for 9 yards to the ALC5 (Warren, Darrell). G 3-G A05 Tompkins, Carter rush for 2 yards to the ALC3 (Henry, Jonivan). G 4-G A03 Timeout Goodpasture School, clock 06:22. G 4-G A03 Reynolds, Keenan rush for 3 yards to the ALCO, TOUCHDOWN, clock 06:18. Kwak, Jacob kick attempt good. ALCOA HS 28, GOODPASTURE SCHOOL 7 _____ ----- 10 plays, 82 yards, TOP 04:27 ------Kwak, Jacob kickoff 50 yards to the ALC10, Isom, Steven return 60 yards to the GOOD30 (Kwak, Jacob). A 1-10 G30 ALCOA HS drive start at 06:18. A 1-10 G30 Hambrick, Vander rush for 9 yards to the GOOD21 (Herchenhahn, Ben; Collins, Zach). A 2-1 G21 Warren, Darrell rush for 2 yards to the GOOD19, 1ST DOWN ALC (Collins, Zach). A 1-10 G19 Tyson, Taharin rush for 4 yards to the GOOD15 (Collins, Zach). Tallent, Austin rush for 2 yards to the GOOD13 (Tompkins, Carter), PENALTY A 2-6 G15 ALC holding 10 yards to the GOOD23. A 2-14 G23 2nd and 14. A 2-14 G23 Timeout Alcoa HS, clock 03:44. Hambrick, Vander rush for 4 yards to the GOOD19, clock 03:33, PENALTY ALC A 2-14 G23 illegal block 10 yards to the GOOD29. A 2-20 G29 1st and 29. A 1-G G29 2nd and 20. A 2-20 G29 Tyson, Taharin rush for 3 yards to the GOOD26 (Ryman, Matt). A 3-17 G26 Tallent, Austin pass complete to Isom, Steven for 26 yards to the GOODO, 1ST DOWN ALC, TOUCHDOWN, clock 02:37. Castro, Roberto kick attempt good. ALCOA HS 35, GOODPASTURE SCHOOL 7

----- 7 plays, 30 yards, TOP 03:41 ------

Castro, Roberto kickoff 56 yards to the GOOD4, Martin, Mitchell return 28 yards to the GOOD32 (Love, Malik; Crenshaw, Jarod). G 1-10 G32 GOODPASTURE SCHOOL drive start at 02:37. G 1-10 G32 Reynolds, Keenan pass complete to Martin, Mitchell for 5 yards to the GOOD37 (Crenshaw, Jarod). G 2-5 G37 Reynolds, Keenan rush for 6 yards to the GOOD43, 1ST DOWN GOOD. G 1-10 G43 Reynolds, Keenan pass complete to Lynn, John Thoma for 22 yards to the ALC35, 1ST DOWN GOOD (Hambrick, Vander), QB hurry by Johnson, Stanley. G 1-10 A35 Reynolds, Keenan rush for 11 yards to the ALC24, 1ST DOWN GOOD. G 1-10 A24 Reynolds, Keenan pass incomplete to Lynn, John Thoma (Hambrick, Vander). Tompkins, Carter rush for loss of 1 yard to the ALC25 G 2-10 A24 (Turbyfill, Lando; Patrick, Jordan). G 3-11 A25 Timeout Goodpasture School, clock 01:05. G 3-11 A25 Reynolds, Keenan sacked for loss of 3 yards to the ALC28 (Chapman, Zach; Tate, Colby). G 4-14 A28 Reynolds, Keenan pass complete to Nichols, Troy for 16 yards to the ALC12, 1ST DOWN GOOD, QB hurry by Tate, Colby. PENALTY GOOD delay of game 5 yards to the ALC17. G 1-10 A12 G 1-15 A17 Reynolds, Keenan rush for 10 yards to the ALC7 (Tate, Colby). G 2-5 A07 Timeout Goodpasture School, clock 00:09. G 2-5 A07 G 3-5 A07 Reynolds, Keenan pass incomplete to Dyer, Jacob. Reynolds, Keenan pass incomplete to Nichols, Troy (Warfield, LaJuan). G 4-5 A07 Reynolds, Keenan pass incomplete to Walls, Robert (Tallent, Austin). ----- 12 plays, 61 yards, TOP 02:37 -----

A 1-10 A07 $\,\,$ ALCOA HS drive start at 00:00.

A 1-10 A07 End of half, clock 00:00.

=====END OF 2nd QUARTER====== ALCOA HS 35, GOODPASTURE SCHOOL 7

```
Play-by-Play Summary (3rd quarter)
             Start of 3rd quarter, clock 12:00.
             Change of possession, GOOD ball on GOOD40, 1st and 10.
 A 1-10 A07
     G 1-10 G40
                 GOODPASTURE SCHOOL drive start at 12:00.
                 Kwak, Jacob kickoff 36 yards to the ALC24, out-of-bounds, ALC ball on ALC35.
 A 1-10 A35
             ALCOA HS drive start at 12:00.
 A 1-10 A35
             Hambrick, Vander rush for 5 yards to the ALC40 (Batson, Drew).
 A 2-5 A40
             Warren, Darrell rush for 7 yards to the ALC47, 1ST DOWN ALC
              (Collins, Zach; Tompkins, Carter).
 A 1-10 A47
             Hambrick, Vander rush for 16 yards to the GOOD37, 1ST DOWN ALC
             (Erwin, Grayson).
 A 1-10 G37
             Tyson, Taharin rush for 14 yards to the GOOD23, 1ST DOWN ALC
             (Williamson, Hunt; Tompkins, Carter).
 A 1-10 G23
             Tyson, Taharin rush for 7 yards to the GOOD16 (Jones, Cody).
             Tallent, Austin rush for 4 yards to the GOOD12, 1ST DOWN ALC
 A 2-3 G16
              (Ryman, Matt).
 A 1-10 G12
             Tyson, Taharin rush for 8 yards to the GOOD4
              (Williamson, Hunt; Herchenhahn, Ben).
 A 2-2 G04
             Tyson, Taharin rush for 3 yards to the GOOD1, 1ST DOWN ALC
              (Collins, Zach).
 A 1-G G01
             PENALTY ALC delay of game 5 yards to the GOOD6.
 A 1-G G06
             Tyson, Taharin rush for 4 yards to the GOOD2 (Tompkins, Carter).
 A 2-G G02
             Tyson, Taharin rush for 2 yards to the GOODO, TOUCHDOWN, clock 06:49.
             Castro, Roberto kick attempt good.
                             _____
                            ALCOA HS 42, GOODPASTURE SCHOOL 7
                             ----- 10 plays, 65 yards, TOP 05:11 -----
              Castro, Roberto kickoff 57 yards to the GOOD3, Martin, Mitchell return 15
             yards to the GOOD18 (Tallent, Austin).
     G 1-10 G18
                 GOODPASTURE SCHOOL drive start at 06:49.
     G 1-10 G18
                 PENALTY GOOD false start 5 yards to the GOOD13.
     G 1-15 G13
                 Reynolds, Keenan pass complete to Wiseman, Carter for 3 yards to the
                 GOOD16 (Hambrick, Vander).
     G 2-12 G16
                 Reynolds, Keenan pass complete to Lynn, John Thoma for 84 yards to the
                 ALCO, 1ST DOWN GOOD, TOUCHDOWN, clock 04:40.
                 Kwak, Jacob kick attempt good.
                             _____
                             ALCOA HS 42, GOODPASTURE SCHOOL 14
                             _____
----- 2 plays, 82 yards, TOP 02:09 -----
                 Kwak, Jacob kickoff 45 yards to the ALC15, Warfield, LaJuan return 41
                 yards to the GOOD44 (Herchenhahn, Ben).
 A 1-10 G44
             ALCOA HS drive start at 04:40.
 A 1-10 G44
             Tallent, Austin pass complete to Isom, Steven for 44 yards to the GOODO,
             1ST DOWN ALC, TOUCHDOWN, clock 04:15.
             Castro, Roberto kick attempt good.
                             ALCOA HS 49, GOODPASTURE SCHOOL 14
                             ----- 1 plays, 44 yards, TOP 00:25 ------
             Castro, Roberto kickoff 57 yards to the GOOD3, Martin, Mitchell return 16
             yards to the GOOD19 (Henry, Jonivan).
     G 1-10 G19
                 GOODPASTURE SCHOOL drive start at 04:15.
     G 1-10 G19
                 Tompkins, Carter rush for 2 yards to the GOOD21 (Patrick, Jordan).
     G 2-8 G21
                 Reynolds, Keenan rush for 7 yards to the {\tt GOOD28} (Tallent, Austin).
     G 3-1 G28
                 Tompkins, Carter rush for 5 yards to the GOOD33, 1ST DOWN GOOD
                 (Tallent, Austin).
     G 1-10 G33
                 Reynolds, Keenan pass incomplete to Lynn, John Thoma (Warren, Darrell).
     G 2-10 G33
                 Tompkins, Carter rush for 6 yards to the GOOD39 (Tallent, Austin).
     G 3-4 G39
                 Tompkins, Carter rush for 4 yards to the GOOD43, 1ST DOWN GOOD
                 (Crenshaw, Jarod).
                             =====END OF 3rd QUARTER=====
                             ALCOA HS 49, GOODPASTURE SCHOOL 14
                             _____
```

Play-by-Play Summary (4th quarter)

```
G 1-10 G43
                 Start of 4th quarter, clock 12:00.
     G 1-10 G43
                 Reynolds, Keenan pass intercepted by Tallent, Austin at the ALC31,
                 Tallent, Austin return 24 yards to the GOOD45 (Lumpkin, Josh).
----- 7 plays, 24 yards, TOP 04:36 ------
             ALCOA HS drive start at 11:39.
 A 1-10 G45
 A 1-10 G45
             Tallent, Austin rush for loss of 3 yards to the GOOD48 (Ryman, Matt).
 A 2-13 G48
            Hambrick, Vander rush for 4 yards to the GOOD44 (Hitch, Wilson).
 A 3-9 G44
            Hambrick, Vander rush for 38 yards to the GOOD6, 1ST DOWN ALC
             (Herchenhahn, Ben).
 A 1-G G06
             Warren, Darrell rush for 6 yards to the GOODO, TOUCHDOWN, clock 08:50.
             Castro, Roberto kick attempt good.
                             ALCOA HS 56, GOODPASTURE SCHOOL 14
                             ----- 4 plays, 45 yards, TOP 02:49 ------
             Castro, Roberto kickoff 56 yards to the GOOD4, Nichols, Troy return 24 yards
             to the GOOD28 (Lajuett, Caleb).
     G 1-10 G28
                GOODPASTURE SCHOOL drive start at 08:50.
     G 1-10 G28
                 Reynolds, Keenan rush for 3 yards to the GOOD31 (Tate, Colby).
     G 2-7 G31
                 Reynolds, Keenan rush for 1 yard to the GOOD32 (Crenshaw, Jarod).
     G 3-6 G32
                 Reynolds, Keenan pass complete to Lynn, John Thoma for 10 yards to the
                 GOOD42, 1ST DOWN GOOD (Tallent, Austin).
     G 1-10 G42
                 Reynolds, Keenan rush for 6 yards to the GOOD48 (Crenshaw, Jarod).
     G 2-4 G48
                 Reynolds, Keenan pass incomplete, QB hurry by Warren, Darrell.
     G 3-4 G48
                 Reynolds, Keenan rush for no gain to the GOOD48 (Revels, Devon).
                 Reynolds, Keenan sacked for loss of 9 yards to the GOOD39
     G 4-4 G48
                 (Crenshaw, Jarod).
----- 7 plays, 11 yards, TOP 05:20 ------
 A 1-10 G39
            ALCOA HS drive start at 03:30.
 A 1-10 G39 Warren, Darrell rush for 3 yards to the GOOD36 (Tompkins, Carter).
 A 2-7 G36 Timeout Alcoa HS, clock 02:32.
 A 2-7 G36 Chapman, Zach rush for 2 yards to the GOOD34 (Collins, Zach; Carney, Dre).
 A 3-5 G34 Crenshaw, Jarod rush for loss of 2 yards to the GOOD36 (Ryman, Matt).
 A 4-7 G36 PENALTY ALC delay of game 5 yards to the GOOD41.
 A 4-12 G41 TEAM rush for loss of 3 yards to the GOOD44.
------ 4 plays, minus 5 yards, TOP 03:30 ------
     G 1-10 G44
                GOODPASTURE SCHOOL drive start at 00:00.
     G 1-10 G44 End of game, clock 00:00.
                             =========FINAL SCORE=======
                             ALCOA HS 56, GOODPASTURE SCHOOL 14
```

Play Breakdown Summary

2-7 G36 #44

Play Breakdown Summary (Final) Alcoa HS vs Goodpasture School (Dec 03, 2010 at Cookeville, Tenn.) Goodpasture School Alcoa HS Down RUN PASS Total Down RUN PASS Total Alcoa HS Goodpasture School Formation RUN PASS Total Formation RUN PASS Total 28 26 Play Breakdown Play Breakdown (Final) Alcoa HS vs Goodpasture School (Dec 03, 2010 at Cookeville, Tenn.) Alcoa HS (Sorted by Play type) 1ST DOWN RUN (19 RUN, 3 PASS) 1ST DOWN PASS 1-1 G01 #1 1 [] 1-10 G44 #16 to #4 44 [1-10 G16 #1 16 [1-10 A40 #16 to #4 60 [] 1-15 A16 #16 to #4 1-6 G06 #1 6 [] - [1-1 G01 #1 1 [1-10 G39 #1 3 [1-10 G45 #16 -3 [1-10 G37 #2 14 [1-10 G23 #2 7 [1-10 G12 #2 8 [1-10 G17 #2 -1 [1-6 G06 #2 4 [4 [1-10 G19 #2 1-10 A47 #29 16 [1-10 A07 #29 14 [1-10 G30 #29 9 [1-10 G44 #29 -5 [1-10 A35 #29 5 [1-10 A44 #29 7 [1-20 A31 #29 68 [] 2ND-SHORT RUN (5 RUN, 0 PASS) 2ND-SHORT PASS 2-1 G21 #1 2 [] 2-3 G16 #16 4 [1 2-3 G49 #2 5 [] 2-2 G04 #2 3 [2-2 G02 #2 2 [2ND-MIDDLE RUN (2 RUN, 0 PASS) 2ND-MIDDLE PASS 2-5 A40 #1 7 [] 2-6 G15 #16 2 [2ND-LONG RUN (7 RUN, 0 PASS) 2ND-LONG PASS 2-11 G18 #1 2 [] 2-20 G29 #2 3 [2-15 G49 #29 10 [2-14 G23 #29 4 [] 4 [2-13 G48 #29] 2-15 A16 #29 10 [

```
3RD-SHORT RUN (0 RUN, 0 PASS)

3RD-MIDDLE RUN (3 RUN, 0 PASS)

3RD-MIDDLE PASS

3RD-MIDDLE PASS

3RD-MIDDLE PASS

3RD-MIDDLE PASS

3RD-LONG PASS

3RD-LONG PASS

3RD-LONG PASS

3RD-LONG PASS

3RD-LONG PASS

3-17 G26 #16 to #4 26 [ ]
3-9 G16 #16 to #81 - [ ]

4TH DOWN RUN (2 RUN, 0 PASS)

4TH DOWN PASS

4TH DOWN PASS

4TH DOWN PASS
```

Play Breakdown

Play Breakdown (Final)
Alcoa HS vs Goodpasture School (Dec 03, 2010 at Cookeville, Tenn.)

```
Goodpasture School (Sorted by Play type)
1ST DOWN RUN (10 RUN, 14 PASS)
                                                            1ST DOWN PASS
                                                            1-10 G33 #3 to #14 - [
1-10 A24 #3 to #14 - [
1-10 A15 #22 1 [ ]
1-10 G28 #3 3 [
1-10 G34 #3 19 [ ]
                                                            1-10 G43 #3 to #14 22 [
1-10 A35 #3 11 [ ]
                                                            1-10 G43 #3 to #16 INT [
           6 [
1-10 G42 #3
                                                            1-10 A19 #3 to #22 11 [
                                                            1-10 G32 #3 to #22
1-15 A17 #3
           10 [ ]
                                                                                  5 [
                                                                               16 [
            29 [
                                                            1-10 G18 #3 to #29
1-10 A44 #3
1-10 G19 #35
            2 [
                                                            1-15 G13 #3 to #29
                                                                                  3 [
1-10 G23 #35 5 [
                                                            1-15 G15 #3 to #35
                                                                                  10 [
1-10 G21 #35 4 [
                                                            1-10 A47 #3 to #35
                                                                                 16 [
                                                            1-10 G22 #3 to #4
                                                                                  - [
                                                            1-10 G31 #3 to #9
                                                                                 10 [
                                                            1-10 A31 #3 to #9
                                                                                 9 [
                                                                                          1
                                                            1-8 A08 #3 to # SACK [
2ND-SHORT RUN (0 RUN, 0 PASS)
                                                            2ND-SHORT PASS
                                                            2ND-MIDDLE PASS
2ND-MIDDLE RUN (4 RUN, 2 PASS)
2-6 G25 #22 5 [ ]
                                                            2-5 A07 #3 to #4 - [
2-4 G48 #3 to # - [
2-5 G25 #22 -1 [
                                                                                          1
2-5 G37 #3 6 [ ]
2-5 A26 #3
           7 [
2ND-LONG RUN (6 RUN, 2 PASS)
                                                            2ND-LONG PASS
                                                             2-12 G16 #3 to #14 84 [
2-10 G22 #22
            3 [
                                                            2-9 A14 #3 to #9 - [
2-8 G21 #3
             7 [
                                                                                          1
2-7 G31 #3 1 [
2-14 A14 #3 9 [
2-10 G33 #35 6 [
2-10 A24 #35 -1 [
3RD-SHORT RUN (2 RUN, 0 PASS)
                                                            3RD-SHORT PASS
3-1 G28 #35 5 [ ]
3-1 G30 #35 1 [ ]
3RD-MIDDLE RUN (3 RUN, 3 PASS)
                                                             3RD-MIDDLE PASS
3-4 G48 #3 0 [ ]
                                                            3-6 G32 #3 to #14 10 [
3-6 G24 #3 to #15 - [
3-5 A07 #3 to #9 - [
3-4 G39 #35
             4 [
                                                                                  - [
                                                            3-5 A07 #3 to #9
3-5 A05 #35 2 [
                                                                                          ]
3RD-LONG RUN (1 RUN, 2 PASS)
                                                            3RD-LONG PASS
                                                             3-7 G25 #3 to #14
3-9 A14 #3 3 [ ]
                                                                                 - [
                                                             3-11 A25 #3 to # SACK [
4TH DOWN RUN (2 RUN, 3 PASS)
                                                            4TH DOWN PASS
                                                            4-5 A07 #3 to #15 - [
4-14 A28 #3 to #9 16 [
4-6 A11 #3 4 [ ]
                                                                                 - [
                                                                                          ]
4-3 A03 #3 3 [
                                                             4-4 G48 #3 to # SACK [
```

November 6 - December 4, 2009





Notes:

2009 TSSAA BlueCross Bowl Division I Class 3A Championship Game Milan H.S. vs Alcoa H.S. (Dec 04, 2009)

Scoring Summary

Scoring Summary (Final) The Automated ScoreBook

Milan H.S. (14-1) vs. Alcoa H.S. (15-0)

Date: Dec 04, 2009 Site: Cookeville, Tenn. Stadium: Tucker Stadium Attendance:

Score by Quarters	1	2	3	4	Score
Milan H.S.	0	0	0	0	0
Alcoa H.S.	7	7	0	7	21

SCORING SUMMARY	MILAN -ALCOA
1st 01:30 ALCOA Toney, JaRon 1 yd run (Castro, Roberto kick))
1 play, 1 yard, TOP 0:03	3 0 - 7
2nd 11:49 ALCOA Toney, JaRon 1 yd run (Castro, Roberto kick))
2 plays, 5 yards, TOP 0:13	3 0 - 14
4th 04:28 ALCOA Toney, JaRon 1 yd run (Castro, Roberto kick))
12 plays, 71 yards, TOP 5:41	0 - 21

Kickoff time: 3:37 p.m ? End of Game: 5:43 p.m ? Total elapsed time: 2:06

Referee: Mike Hammontree? Umpire: Chris Holloway? Linesman: Randy Ingram? Line judge: Bradley Neas? Back judge: Nathan Davis? Field judge: ECO Ricky Fann? Scorer: Layman/Morris?

Temperature: 40? Wind: NNW at 7? Weather: Cloudy

Offensive MVP: #15 JaRon Toney (Alcoa) Defensive MVP: #28 Dee Herbert (Alcoa)

Team Statistics

Team Statistics (Final) The Automated ScoreBook

Milan H.S. vs Alcoa H.S. (Dec 04, 2009 at Cookeville, Tenn.)

	Milan H.S. v	
Team Totals	MILA	N ALCOA
FIRST DOWNS	1	1 9
Rushing		6 8
Passing		5 0
Penalty		0 1
NET YARDS RUSHING	8	8 171
Rushing Attempts	4	6 40
Average Per Rush	1.	9 4.3
Rushing Touchdowns		0 3
Yards Gained Rushing	11	0 177
Yards Lost Rushing	2	2 6
NET YARDS PASSING	10	0 0
Completions-Attempts-Int	7-15-	2 0-1-0
Average Per Attempt	6.	7 0.0
Average Per Completion	14.	3 0.0
Passing Touchdowns		0 0
TOTAL OFFENSE YARDS	18	8 171
Total offense plays	6	1 41
Average Gain Per Play	3.	1 4.2
Fumbles: Number-Lost	3-	2 1-1
Penalties: Number-Yards	3-1	2 0-0
PUNTS-YARDS	5-19	2 5-177
Average Yards Per Punt	38.	4 35.4
Net Yards Per Punt	34.	4 35.4
Inside 20		1 2
50+ Yards		0 1
Touchbacks		1 0
Fair catch		0 0
KICKOFFS-YARDS	1-5	9 4-192
Average Yards Per Kickoff	59.	0 48.0
Net Yards Per Kickoff	22.	0 34.0
Touchbacks		0 0
Punt returns: Number-Ya	ards-TD 0-0-	0-0-0
Average Per Return	0.	0.0
Kickoff returns: Number	-Yds-TD 4-56-	0 1-37-0
Average Per Return	14.	0 37.0
Interceptions: Number-\	/ds-TD 0-0-	0 2-13-0
Fumble Returns: Number	r-Yds-TD 0-0-	0 1-15-0
Miscellaneous Yards		0 0
Possession Time	27:5	8 20:02
1st Quarter	7: C	0 5:00
2nd Quarter	8:4	7 3:13
3rd Quarter	6:5	3 5:07
4th Quarter	5:1	8 6:42
Third-Down Conversions	7 of 1	7 1 of 6
Fourth-Down Conversion	ns 2 of	3 0 of 0
Red-Zone Scores-Chance	es 0-	1 3-4
Sacks By: Number-Yards	0-	0 2-10
PAT Kicks	0-	0 3-3
Field Goals	0-	0 0-0

Individual Statistics

Individual Statistics (Final) The Automated ScoreBook

Milan H.S. vs Alcoa H.S. (Dec 04, 2009 at Cookeville, Tenn.) Milan H.S. Alcoa H.S.

	Mil	ian H	.5.								Alco	а Н.	5.			
RUSHING I	No. G	ain L	oss	Ne	t TD	Lg	Avg	J.	RUSHING	No. 0	Gain	Los	s Ne	t TD	Lg A	vg.
Gilbert, Jobrons	34	86	7	79	9 0	8	2.	3	Toney,JaRon	27	137	;	3 13	4 3	20	5.0
Williamson,Aver	6	19	0	19	9 0	4	3.	2	Tallent, Austin	5	25	() 2	5 0	20	5.0
Adkisson,Tim	2	2	0	2	2 0	2	1.0	0	Tyson,Taharin	6	15	(0 1	5 0	7	2.5
Nance, Rodney	1	2	0	2	2 0	2	2.	0	Koko,Ezekial	1	0	(C	0 0	0	0.0
Ryan, Zach	3	1	15	-14	4 O	1	-4.	7	TEAM	1	0	;	3 -	3 0	0 -	3.0
Totals	46	110	22	88	3 0	8	1.	9	Totals	40	177	(5 17	1 3	20	4.3
PASSING Cmp-	Att-I	nt Yd	ls TI	D Lo	ong	Sac	k		PASSING (Cmp-	Att-I	nt \	/ds	TD L	ong s	Sack
Ryan, Zach 7-	15-2	10	00	0	37		2		Tallent, Austin	0-	-1-0		0	0	0	0
Totals 7-	15-2	10	00	0	37		2		Totals	0-	-1-0		0	0	0	0
RECEIVING	No.	Yds 1	ΓD L	.g												
Moore, Dominique		51	0 3													
Adkisson,Tim	2	29	0 1	18					RECEIVING N	lo. Yo	ds TD	Lg				
Vandiver,Beau	1	14	0 1	14					Totals	0	0 0	0				
Williamson, Aver	1	3	0	3												
Gilbert, Jobrons	1	3	0	3												
Totals	7	100	0 3	37												
PUNTING No. \	/ds A	lvg Lo	ong	In2	20 T	В			PUNTING	No.	Yds	Avg	Lor	ng In	20 T	В
	192 3		49			1			Robinson, Tyler		177 3			58		0
Totals 5	192 3	8.4	49		1	1			Totals	5	177 3	35.4	Ę	58	2	0
	Pun	ts	Kic	kof	fs	Inte	erce	pt		F	Punts		Kic	koffs	Inf	erce
ALL RETURNS N	lo Yd	s Lg l						-	ALL RETURNS	S No	Yds	Lg ľ				
Adkisson,Tim		0 0	1	22		0	0	0	Robinson, Danie			0	0		0 1	1
Milan,Trey	0	0 0	1	17	17	0	0	0	Isom,Steven	0	0	0	0	0	0 1	12
Nance, Rodney	0	0 0	2	17	17	0	0	0	Toney,JaRon	0	0	0	1	37 3	7 0	0
Totals	0	0 0	4	56	22	0	0	0	Totals	0	0	0	1	37 3	7 2	13
ALL PURPOSE	Rus	h Rcv	/ KR	PR	IR	Tota	al									
Gilbert, Jobrons	7						32		ALL PURPOSE	Ru	sh Ro	v K	R PI	RIR	Tota	ı
Adkisson,Tim		2 29	22	2 0	0	5	53		Toney,JaRon	1	34	0 3	37	0 0	171	
Moore, Dominique	.	0 51	0	0	0		51		Tallent,Austin		25	0	0	0 0	25	5
Williamson, Aver				0	0	2	22		Tyson,Taharin		15	0	0	0 0	15	5
Nance, Rodney) 17				19		Isom,Steven		0	0	0	0 12	12	2
Milan,Trey		0 0) 17	0	0	1	17		Robinson, Danie	el	0	0	0	0 1	1	
Vandiver,Beau		0 14	ł 0	0	0	1	14		TEAM		-3	0	0	0 0	-3	3
Ryan, Zach	-1	4 C	0	0	0	-1	14		Totals	1	71	0 3	7	0 13	221	
Totals	8	8 100	56	0	0	24	14									
FIELD GOAL AT	TEMF	PTS							FIELD GOAL A	ATTE	MPTS	5				
			Λ									_)	\		
KICKOFFS No. Y									KICKOFFS		Yds 1					
Moody,Rick 1	59	0 0	59.	.U					Castro,Roberto) 4	192	0	U Z	48.0		

FUMBLES: Milan H.S.-Gilbert, Jobrons 2-1; Ryan, Zach 1-1. Alcoa H.S.-Tallent, Austin 1-1.

Drive Chart

Drive Chart (Final) The Automated ScoreBook Milan H.S. vs Alcoa H.S. (Dec 04, 2009 at Cookeville, Tenn.)

Dr	rive Started			Drive	Ende	d	Consu	med
Team Qtr Spot	Time Obta	ined	Spot	Time	How	Lost	PI-Yds	TOP RZ
MILAN 1st M30	12:00 Kicko	ff	M36	09:53	Punt		3-6	2:07
MILAN 1st M10	07:44 Punt		M50	04:58	Punt		6-40	2:46
MILAN 1st M05	02:12 Fumb	ole	80M	01:33	Interd	ception	2-3	0:39
MILAN 1st M24	01:30 Kicko	ff	M20	00:02	Fumb	le	34	1:28
MILAN 2nd M39	11:49 Kicko	ff	A47	09:30	Punt		5-14	2:19
MILAN 2nd A41	08:10 Punt		A11	03:15	Down	ıS	11-30	4:55 #
MILAN 2nd M41	01:37 Punt		M40	00:04	Punt		31	1:33
MILAN 3rd M40	12:00 Posse	ession	M40	12:00	Kicko	ff	0-0	0:00
MILAN 3rd M11	08:51 Punt		A22	02:20	Fumb	le	15-67	6:31
MILAN 3rd M47	00:22 Punt		A40	10:09	Interd	ception	6-13	2:13
MILAN 4th M11	04:28 Kicko	ff	M26	01:01	Punt		7-15	3:27
ALCOA 1st A40	12:00 Posse	ession	A40	12:00	Kicko	ff	0-0	0:00
ALCOA 1st A28	09:53 Punt		A32	07:44	Punt		3-4	2:09
ALCOA 1st A29	04:58 Punt		M05	02:12	Fumb	le	6-66	2:46 #
ALCOA 1st M01	01:33 Interd	ception	MOO	01:30	* TOUC	HDOW	N 1-1	0:03 #
ALCOA 1st M05	00:02 Fumb	ole	MOO	11:49	* TOUC	HDOW	N 2-5	0:13 #
ALCOA 2nd A20	09:30 Punt		A22	08:10	Punt		3-2	1:20
ALCOA 2nd A11	03:15 Down	าร	A20	01:37	Punt		3-9	1:38
ALCOA 2nd A11	00:04 Punt		80A	00:00	Posse	ession	13	0:04
ALCOA 3rd A38	12:00 Kicko	ff	M44	08:51	Punt		5-18	3:09
ALCOA 3rd A22	02:20 Fumb	ole	A25	00:22	Punt		3-3	1:58
ALCOA 4th A29	10:09 Interd	ception	MOO	04:28	* TOUC	HDOW	N 12-71	5:41 #
ALCOA 4th A35	01:01 Punt		A37	00:00	End c	f half	2-2	1:01
	1st	2nd	3rd	4th	1st	2nd		
Milan H.S.	Qtr	Qtr	Qtr	Qtr	Half	Half	Total	
Time of possession	on 07:00	08:47	06:53	05:18	15:47	12:11	27:58	
3rd Down Conve	rsions 1/4	1/5	4/4	1/4	2/9	5/8	7/17	
Average field pos	sition M17	M46	M29	M11	M29	M23	M27	
4th Down Conve	rsions 0/0	1/2	0/0	1/1	1/2	1/1	2/3	
	1st	2nd	3rd	4th	1st	2nd		
Alcoa H.S.	Qtr	Qtr	Qtr	Qtr	Half	Half	Total	
Time of possession	on 05:00	03:13	05:07	06:42	08:13	11:49	20:02	
3rd Down Conve	rsions 0/1	0/2	0/2	1/1	0/3	1/3	1/6	
Average field pos	sition M38	A14	A30	A32	A41	A31	A37	
4th Down Conve	rsions 0/0	0/0	0/0	0/0	0/0	0/0	0/0	

Drive Chart (By Quarter)

Drive	Drive Chart (By Quarter)										
		Dr	ive Sta	arted		Drive	e l	Ended	Consumed		
Team	Qtr	Spot	Time	Obtained	Spot	Time		How Lost	PI-Yds	TOP RZ	
ALCOA	1st	A40	12:00	Possession	A40	12:00		Kickoff	0-0	0:00	
MILAN	1st	M30	12:00	Kickoff	M36	09:53		Punt	3-6	2:07	
ALCOA	1st	A28	09:53	Punt	A32	07:44		Punt	3-4	2:09	
MILAN	1st	M10	07:44	Punt	M50	04:58		Punt	6-40	2:46	
ALCOA	1st	A29	04:58	Punt	M05	02:12		Fumble	6-66	2:46 #	
MILAN	1st	M05	02:12	Fumble	80M	01:33		Interception	2-3	0:39	
ALCOA	1st	MO1	01:33	Interception	MOO	01:30	*	TOUCHDOWN	1-1	0:03 #	
MILAN	1st	M24	01:30	Kickoff	M20	00:02		Fumble	34	1:28	
ALCOA	1st	M05	00:02	Fumble	MOO	11:49	*	TOUCHDOWN	2-5	0:13 #	
MILAN	2nd	M39	11:49	Kickoff	A47	09:30		Punt	5-14	2:19	
ALCOA	2nd	A20	09:30	Punt	A22	08:10		Punt	3-2	1:20	
MILAN	2nd	A41	08:10	Punt	A11	03:15		Downs	11-30	4:55 #	
ALCOA	2nd	A11	03:15	Downs	A20	01:37		Punt	3-9	1:38	
MILAN	2nd	M41	01:37	Punt	M40	00:04		Punt	31	1:33	
ALCOA	2nd	A11	00:04	Punt	80A	00:00		Possession	13	0:04	
MILAN	3rd	M40	12:00	Possession	M40	12:00		Kickoff	0-0	0:00	
ALCOA	3rd	A38	12:00	Kickoff	M44	08:51		Punt	5-18	3:09	
MILAN	3rd	M11	08:51	Punt	A22	02:20		Fumble	15-67	6:31	
ALCOA	3rd	A22	02:20	Fumble	A25	00:22		Punt	3-3	1:58	
MILAN	3rd	M47	00:22	Punt	A40	10:09		Interception	6-13	2:13	
ALCOA	4th	A29	10:09	Interception	MOO	04:28	*	TOUCHDOWN	12-71	5:41 #	
MILAN	4th	M11	04:28	Kickoff	M26	01:01		Punt	7-15	3:27	
ALCOA	4th	A35	01:01	Punt	A37	00:00		End of half	2-2	1:01	

Defensive Statistics

Defensive Statistics (Final) The Automated ScoreBook

Milan H.S. vs Alcoa H.S. (Dec 04, 2009 at Cookeville, Tenn.)

## Milan H.S.	Solo	Ast	Total	TFL/Yds	FFF	R-Yds	Int-Yds I	BrUp Bl	kd Sa	ck/Yds	QBH
19 Williamson, Aver	9	4	13		1						
33 Bledsoe, Chris	3	3	6								
34 Nance, Rodney	3	3	6			1-0					
20 Milan, Trey	4	1	5								
67 Crudup,Quan	3	2	5	1.0/3							
4 Hood, Will	2		2								
24 Vandiver, Beau	2		2								
32 Adkisson,Tim	2		2								
12 Denton, Zach		2	2								
10 Ryan, Zach	1		1								
88 Coleman,Christi	1		1				•				
85 Scates, Lavincen		1	1			•	•				
3 Moody, Rick		1	1			•	•				
29 Gilbert, Jobrons		1	1								
## Alcoa H.S.	Solo	Ast	Total	I TFL/Yd	s FF	FR-Yds	s Int-Yds	BrUp B	lkd S	ack/Yd	s QBH
28 Herbert, Dee	7	6	13	3 .							
89 Robinson, Tyler	6	5	11								
58 Kerr, Darwin	6	4	10								
1 Warren, Darrell	3	4	7	1.0/1							
5 Robinson, Daniel	4	2	? 6	1.0/5	1		1-1			1/5	
6 Robinson, Natha	n 5		. 5	3.0/9	1	1-15	•			1/5	1
16 Tallent, Austin	2	2	2 4				•	1		•	
99 McGlothin, Tyler	2	2	2 4	١.			•				
4 Isom, Steven	3		. 3	3 .			1-12	2			
15 Toney,JaRon	2	! 1	3	3 .			•			•	
85 Henry, Jonivan	1		. 1	١.							
95 Cooper, Joe	1		. 1	١.		1-0					
2 Tyson, Taharin	1		. 1	١.							

Participation Report

Participation Report (Final) The Automated ScoreBook Milan H.S. vs Alcoa H.S. (Dec 04, 2009 at Cookeville, Tenn.)

Milan H.S.: 3-Moody,Rick, 4-Hood,Will, 5-Moore,Dominique, 10-Ryan,Zach, 12-Denton,Zach, 19-Williamson,Aver, 20-Milan,Trey, 24-Vandiver,Beau, 29-Gilbert,Jobrons, 32-Adkisson,Tim, 33-Bledsoe,Chris, 34-Nance,Rodney, 67-Crudup,Quan, 85-Scates,Lavincen, 88-Coleman,Christi.

Alcoa H.S.: 1-Warren, Darrell, 2-Tyson, Taharin, 4-Isom, Steven, 5-Robinson, Daniel, 6-Robinson, Nathan, 12-Koko, Ezekial, 15-Toney, JaRon, 16-Tallent, Austin, 28-Herbert, Dee, 49-Castro, Roberto, 58-Kerr, Darwin, 85-Henry, Jonivan, 89-Robinson, Tyler, 95-Cooper, Joe, 99-McGlothin, Tyler.

Box Score

Box Score (Final) Milan H.S. vs Alcoa H.S. (Dec 04, 2009 at Cookeville, Tenn.)

```
1 2 3 4
Score by Quarters
                                 Score
-----
                    -- -- -- --
                                 ____
Milan H.S..... 0 0 0 0 - 0
                                           Record: (14-1)
Alcoa H.S..... 7 7 0 7 - 21
                                          Record: (15-0)
Scoring Summary:
1st 01:30 ALCOA - Toney, JaRon 1 yd run (Castro, Roberto kick), 1-1 0:03, MILAN 0 - ALCOA 7
2nd 11:49 ALCOA - Toney, JaRon 1 yd run (Castro, Roberto kick), 2-5 0:13, MILAN 0 - ALCOA 14
4th 04:28 ALCOA - Toney, JaRon 1 yd run (Castro, Roberto kick), 12-71 5:41, MILAN 0 - ALCOA 21
                                MTT.AN
                                         ALCOA
FIRST DOWNS.....
                                   11
RUSHES-YARDS (NET).....
                                46-88
                                        40-171
PASSING YDS (NET).....
                                  100
                                            0
Passes Att-Comp-Int.....
                                         1-0-0
                               15-7-2
TOTAL OFFENSE PLAYS-YARDS.....
                              61-188
                                        41-171
Fumble Returns-Yards.....
                                  0 - 0
                                         1-15
                                  0 - 0
Punt Returns-Yards.....
                                          0 - 0
Kickoff Returns-Yards.....
                                        1-37
                                4-56
Interception Returns-Yards....
                                  0 - 0
                                         2-13
Punts (Number-Avg).....
                              5-38.4
                                      5-35.4
Fumbles-Lost.....
                                 3-2
                                          1 – 1
                                 3-12
                                           0 - 0
Penalties-Yards.....
Possession Time......
                                27:58
                                        20:02
Third-Down Conversions...... 7 of 17 1 of 6
Fourth-Down Conversions...... 2 of 3 0 of 0
Red-Zone Scores-Chances.....
                                  0 - 1
                                          3-4
Sacks By: Number-Yards.....
                                  0 - 0
                                          2-10
RUSHING: Milan H.S.-Gilbert, Jobrons 34-79; Williamson, Aver 6-19;
Adkisson, Tim 2-2; Nance, Rodney 1-2; Ryan, Zach 3-minus 14. Alcoa H.S.-Toney, JaRon
27-134; Tallent, Austin 5-25; Tyson, Taharin 6-15; Koko, Ezekial 1-0; TEAM 1-minus
3.
PASSING: Milan H.S.-Ryan, Zach 7-15-2-100. Alcoa H.S.-Tallent, Austin
RECEIVING: Milan H.S.-Moore, Dominique 2-51; Adkisson, Tim 2-29;
Vandiver, Beau 1-14; Williamson, Aver 1-3; Gilbert, Jobrons 1-3. Alcoa H.S.-.
INTERCEPTIONS: Milan H.S.-None. Alcoa H.S.-Isom, Steven 1-12;
Robinson, Daniel 1-1.
FUMBLES: Milan H.S.-Gilbert, Jobrons 2-1; Ryan, Zach 1-1. Alcoa
H.S.-Tallent, Austin 1-1.
Stadium: Tucker Stadium
                             Attendance: 0
Kickoff time: 3:37 p.m End of Game: 5:43 p.m Total elapsed time: 2:06
Officials: Referee: Mike Hammontree; Umpire: Chris Holloway; Linesman: Randy Ingram;
Line judge: Bradley Neas; Back judge: Nathan Davis; Field judge: ECO Ricky Fann;
Scorer: Layman/Morris;
Temperature: 40
                      Wind: NNW at 7 Weather: Cloudy
Offensive MVP: #15 JaRon Toney (Alcoa)
Defensive MVP: #28 Dee Herbert (Alcoa)
```

Milan H.S. vs Alcoa H.S. (Dec 04, 2009 at Cookeville, Tenn.)

SACKS (UA-A): Milan H.S.-None. Alcoa H.S.-Robinson, Nathan 1-0; Robinson, Daniel 1-0.

TACKLES (UA-A): Milan H.S.-Williamson, Aver 9-4; Nance, Rodney 3-3; Bledsoe, Chris 3-3; Milan, Trey 4-1; Crudup, Quan 3-2; Vandiver, Beau 2-0; Adkisson, Tim 2-0; Hood, Will 2-0; Denton, Zach 0-2; Ryan, Zach 1-0; Coleman, Christi 1-0; Scates, Lavincen 0-1; Moody, Rick 0-1; Gilbert, Jobrons 0-1. Alcoa H.S.-Herbert, Dee 7-6; Robinson, Tyler 6-5; Kerr, Darwin 6-4; Warren, Darrell 3-4; Robinson, Daniel 4-2; Robinson, Nathan 5-0; McGlothin, Tyler 2-2; Tallent, Austin 2-2; Isom, Steven 3-0; Toney, JaRon 2-1; Henry, Jonivan 1-0; Cooper, Joe 1-0; Tyson, Taharin 1-0.

Player participation:

Milan H.S.: 3-Moody, Rick, 4-Hood, Will, 5-Moore, Dominique, 10-Ryan, Zach, 12-Denton, Zach, 19-Williamson, Aver, 20-Milan, Trey,

24-Vandiver,Beau, 29-Gilbert,Jobrons, 32-Adkisson,Tim, 33-Bledsoe,Chris, 34-Nance,Rodney, 67-Crudup,Quan, 85-Scates,Lavincen, 88-Coleman,Christi.

Alcoa H.S.: 1-Warren, Darrell, 2-Tyson, Taharin, 4-Isom, Steven, 5-Robinson, Daniel, 6-Robinson, Nathan, 12-Koko, Ezekial,

15-Toney, JaRon, 16-Tallent, Austin, 28-Herbert, Dee, 49-Castro, Roberto, 58-Kerr, Darwin, 85-Henry, Jonivan, 89-Robinson, Tyler, 95-Cooper, Joe, 99-McGlothin, Tyler.

Play-by-Play Summary

1st Quarter

Milan 1-10 at Milan40 Change of possession, ALCOA ball on ALCOA40, 1st and 10.

Castro, Roberto kickoff 52 yards to the MILAN8, Adkisson, Tim return 22 yards to the MILAN30

(Henry, Jonivan).

Milan 1-10 at Milan30 MILAN H.S. drive start at 12:00.

Milan 1-10 at Milan30 Ryan, Zach pass complete to Williamson, Aver for 3 yards to the MILAN33 (Herbert, Dee).

Milan 2-7 at Milan33 Gilbert, Jobrons rush for 5 yards to the MILAN38 (Warren, Darrell).

Milan 3-2 at Milan38 Gilbert, Jobrons rush for loss of 2 yards to the MILAN36 (Robinson, Nathan).

Milan 4-4 at Milan36 Moody, Rick punt 36 yards to the ALCOA28, downed.

Drive: 3 plays, 6 yards, TOP 02:07

Alcoa 1-10 at Alcoa28 ALCOA H.S. drive start at 09:53.

Alcoa 1-10 at Alcoa28 Tyson, Taharin rush for no gain to the ALCOA28 (Williamson, Aver; Bledsoe, Chris).

Alcoa 2-10 at Alcoa28 Tallent, Austin rush for 1 yard to the ALCOA29 (Hood, Will).

Alcoa 3-9 at Alcoa29 Toney, JaRon rush for 3 yards to the ALCOA32 (Williamson, Aver).

Alcoa 4-6 at Alcoa32 Robinson, Tyler punt 58 yards to the MILAN10, downed.

Drive: 3 plays, 4 yards, TOP 02:09

Milan 1-10 at Milan10 MILAN H.S. drive start at 07:44.

Milan 1-10 at Milan10 Gilbert, Jobrons rush for no gain to the MILAN10 (Robinson, Tyler).

Milan 2-10 at Milan10 PENALTY MILAN false start 5 yards to the MILAN5.

Milan 2-15 at Milan05 Williamson, Aver rush for 4 yards to the MILAN9 (Kerr, Darwin).

Milan 3-11 at Milan09 Ryan, Zach pass complete to Moore, Dominique for 37 yards to the MILAN46, **1ST DOWN MILAN**, out-of-bounds (Isom, Steven).

Milan 1-10 at Milan46 Gilbert, Jobrons rush for 4 yards to the 50 yardline (Robinson, Tyler; Kerr, Darwin).

Milan 2-6 at Milan50 Gilbert, Jobrons rush for no gain to the 50 yardline (Kerr, Darwin).

Milan 3-6 at Milan50 Ryan, Zach pass incomplete to Vandiver, Beau, QB hurry by Robinson, Nathan.

Milan 4-6 at Milan50 Moody, Rick punt 21 yards to the ALCOA29, downed.

Drive: 6 plays, 40 yards, TOP 02:46

Alcoa 1-10 at Alcoa29 ALCOA H.S. drive start at 04:58.

Alcoa 1-10 at Alcoa29 Toney, JaRon rush for 20 yards to the ALCOA49, 1ST DOWN ALCOA (Milan, Trey).

Alcoa 1-10 at Alcoa49 Toney, JaRon rush for 18 yards to the MILAN33, 1ST DOWN ALCOA (Nance, Rodney).

Alcoa 1-10 at Milan33 Toney, JaRon rush for 4 yards to the MILAN29 (Bledsoe, Chris).

Alcoa 2-6 at Milan29 Tallent, Austin rush for 20 yards to the MILAN9, 1ST DOWN ALCOA (Adkisson, Tim).

Alcoa 1-G at Milan09 Toney, JaRon rush for 2 yards to the MILAN7 (Williamson, Aver).

Alcoa 2-G at Milan07 Tallent, Austin rush for 2 yards to the MILAN5, fumble forced by Williamson, Aver, fumble by Tallent, Austin recovered by MILAN Nance, Rodney at MILAN5.

Drive: 6 plays, 66 yards, TOP 02:46

Milan 1-10 at Milan05 MILAN H.S. drive start at 02:12.

Milan 1-10 at Milan05 Williamson, Aver rush for 3 yards to the MILAN8 (Robinson, Tyler).

Milan 2-7 at Milan08 Ryan, Zach pass intercepted by Isom, Steven at the MILAN13, Isom, Steven return 12 yards to the MILAN1 (Adkisson, Tim).

Drive: 2 plays, 3 yards, TOP 00:39

Alcoa 1-G at MilanO1 ALCOA H.S. drive start at 01:33.

Alcoa 1-G at Milan01 Timeout Milan H.S., clock 01:33.

Alcoa 1-G at Milan01 Toney, JaRon rush for 1 yard to the MILANO, TOUCHDOWN, clock 01:30.

Castro, Roberto kick attempt good.

Alcoa H.S. 7, Milan H.S. 0

Drive: 1 plays, 1 yards, TOP 00:03

Castro, Roberto kickoff 53 yards to the MILAN7, Milan, Trey return 17 yards to the MILAN24

(Robinson, Daniel).

Milan 1-10 at Milan24 MILAN H.S. drive start at 01:30.

Milan 1-10 at Milan24 Gilbert, Jobrons rush for 4 yards to the MILAN28 (Robinson, Nathan).

Milan 2-6 at Milan28 Gilbert, Jobrons rush for 2 yards to the MILAN30 (Warren, Darrell; McGlothin, Tyler).

Milan 3-4 at Milan30 Ryan, Zach sacked for loss of 5 yards to the MILAN25 (Robinson, Daniel), fumble by Ryan, Zach recovered by ALCOA Robinson, Nathan at MILAN20, Robinson, Nathan for 15 yards to the MILAN5 (Ryan, Zach).

Drive: 3 plays, minus 4 yards, TOP 01:28

Alcoa 1-G at Milan05 ALCOA H.S. drive start at 00:02, ALCOA ball on MILAN5.

Alcoa 1-G at Milan05 Toney, JaRon rush for 2 yards to the MILAN3 (Nance, Rodney).

Drive: 1 plays, 2 yards, TOP 00:13

Alcoa H.S. 7, Milan H.S. 0

2nd Quarter

```
Alcoa 2-G at Milan03 Start of 2nd guarter, clock 12:00.
Alcoa 2-G at Milan03 Tallent, Austin pass incomplete to Robinson, Tyler, PENALTY MILAN pass interference 2 yards to
the MILAN1, NO PLAY.
Alcoa 2-G at Milan01 Toney, JaRon rush for 1 yard to the MILANO, TOUCHDOWN, clock 11:49.
                     Castro, Roberto kick attempt good.
                     Alcoa H.S. 14, Milan H.S. 0
                     Drive: 2 plays, 5 yards, TOP 00:13
                     Castro, Roberto kickoff 38 yards to the MILAN22, Nance, Rodney return 17 yards to the MILAN39
(Tallent, Austin).
Milan 1-10 at Milan39 MILAN H.S. drive start at 11:49.
Milan 1-10 at Milan39 Gilbert, Jobrons rush for 7 yards to the MILAN46 (Kerr, Darwin).
Milan 2-3 at Milan46 Gilbert, Jobrons rush for 8 yards to the ALCOA46, 1ST DOWN
MILAN (Tallent, Austin; Herbert, Dee).
Milan 1-10 at Alcoa46 Gilbert, Jobrons rush for 2 yards to the ALCOA44 (Robinson, Tyler; Kerr, Darwin).
Milan 2-8 at Alcoa44 Gilbert, Jobrons rush for loss of 2 yards to the ALCOA46, fumble forced by Robinson, Nathan,
fumble by Gilbert, Jobrons recovered by MILAN Ryan, Zach at ALCOA47.
Milan 3-11 at Alcoa47 Ryan, Zach pass incomplete to Moore, Dominique (Isom, Steven).
Milan 4-11 at Alcoa47 Moody, Rick punt 47 yards to the ALCOA0, touchback.
                     Drive: 5 plays, 14 yards, TOP 02:19
Alcoa 1-10 at Alcoa20 ALCOA H.S. drive start at 09:30.
Alcoa 1-10 at Alcoa20 Toney, JaRon rush for 2 yards to the ALCOA22 (Bledsoe, Chris; Crudup, Quan).
Alcoa 2-8 at Alcoa22 Tallent, Austin pass incomplete to Robinson, Tyler.
Alcoa 3-8 at Alcoa22 Tallent, Austin rush for no gain to the ALCOA22 (Crudup, Quan).
Alcoa 4-8 at Alcoa22 Robinson, Tyler punt 19 yards to the ALCOA41, downed.
                     Drive: 3 plays, 2 yards, TOP 01:20
Milan 1-10 at Alcoa41 MILAN H.S. drive start at 08:10.
Milan 1-10 at Alcoa41 Gilbert, Jobrons rush for 4 yards to the ALCOA37 (Herbert, Dee).
Milan 2-6 at Alcoa37 Williamson, Aver rush for 4 yards to the ALCOA33 (Herbert, Dee; Robinson, Tyler).
Milan 3-2
           at Alcoa33 Gilbert, Jobrons rush for 1 yard to the ALCOA32 (Warren, Darrell; Kerr, Darwin).
Milan 4-1
           at Alcoa32 Gilbert, Jobrons rush for 2 yards to the ALCOA30, 1ST DOWN
MILAN (Tallent, Austin; Robinson, Daniel).
Milan 1-10 at Alcoa30 Gilbert, Jobrons rush for loss of 1 yard to the ALCOA31 (Warren, Darrell).
Milan 2-11 at Alcoa31 Gilbert, Jobrons rush for 1 yard to the ALCOA30 (Toney, JaRon).
Milan 3-10 at Alcoa30 Ryan, Zach pass complete to Vandiver, Beau for 14 yards to the ALCOA16, 1ST DOWN
MILAN (Isom, Steven).
Milan 1-10 at Alcoa16 Gilbert, Jobrons rush for 3 yards to the ALCOA13 (Robinson, Tyler).
Milan 2-7 at Alcoa13 Gilbert, Jobrons rush for no gain to the ALCOA13 (Kerr, Darwin).
           at Alcoa13 Nance, Rodney rush for 2 yards to the ALCOA11 (Herbert, Dee).
Milan 3-7
Milan 4-5 at Alcoa11 Timeout Milan H.S., clock 03:20.
Milan 4-5 at Alcoa11 Ryan, Zach pass incomplete to Moore, Dominique.
                     Drive: 11 plays, 30 yards, TOP 04:55
Alcoa 1-10 at Alcoa11 ALCOA H.S. drive start at 03:15.
Alcoa 1-10 at Alcoa11 Toney, JaRon rush for 2 yards to the ALCOA13 (Williamson, Aver).
Alcoa 2-8
          at Alcoa13 Toney, JaRon rush for 5 yards to the ALCOA18 (Williamson, Aver).
Alcoa 3-3 at Alcoa18 Tallent, Austin rush for 2 yards to the ALCOA20 (Williamson, Aver; Nance, Rodney).
Alcoa 4-1 at Alcoa20 Timeout Alcoa H.S., clock 01:37.
Alcoa 4-1 at Alcoa20 Timeout Milan H.S., clock 01:37.
Alcoa 4-1
           at Alcoa20 Timeout Alcoa H.S., clock 01:37.
Alcoa 4-1 at Alcoa20 Robinson, Tyler punt 39 yards to the MILAN41, downed.
                     Drive: 3 plays, 9 yards, TOP 01:38
Milan 1-10 at Milan41 MILAN H.S. drive start at 01:37.
Milan 1-10 at Milan41 Ryan, Zach sacked for loss of 5 yards to the MILAN36 (Robinson, Nathan).
Milan 2-15 at Milan36 Williamson, Aver rush for 4 yards to the MILAN40 (Robinson, Tyler).
Milan 3-11 at Milan40 Ryan, Zach pass incomplete to Vandiver, Beau.
Milan 4-11 at Milan40 Moody, Rick punt 49 yards to the ALCOA11, downed.
                     Drive: 3 plays, minus 1 yards, TOP 01:33
```

Alcoa 1-10 at Alcoa11 ALCOA H.S. drive start at 00:04.

Alcoa 1-10 at Alcoa11 TEAM rush for loss of 3 yards to the ALCOA8.

Drive: 1 plays, minus 3 yards, TOP 00:04

Alcoa H.S. 14, Milan H.S. 0

3rd Quarter

- Alcoa 2-13 at Alcoa08 Start of 3rd quarter, clock 12:00.
- Alcoa 2-13 at Alcoa08 Change of possession, MILAN ball on MILAN40, 1st and 10.

Drive: 1 plays, minus 3 yards, TOP 00:04

Milan 1-10 at Milan40 MILAN H.S. drive start at 12:00.

Moody, Rick kickoff 59 yards to the ALCOA1, Toney, JaRon return 37 yards to the ALCOA38

(Moody, Rick; Nance, Rodney).

- Alcoa 1-10 at Alcoa38 ALCOA H.S. drive start at 12:00.
- Alcoa 1-10 at Alcoa38 Toney, JaRon rush for 5 yards to the ALCOA43 (Bledsoe, Chris).
- Alcoa 2-5 at Alcoa43 Tyson, Taharin rush for 7 yards to the 50 yardline, 1ST DOWN ALCOA (Vandiver, Beau).
- Alcoa 1-10 at Alcoa50 Toney, JaRon rush for 1 yard to the MILAN49 (Williamson, Aver).
- Alcoa 2-9 at Milan49 Toney, JaRon rush for 4 yards to the MILAN45 (Coleman, Christi).
- Alcoa 3-5 at Milan45 Toney, JaRon rush for 1 yard to the MILAN44 (Bledsoe, Chris).
- Alcoa 4-4 at Milan44 Robinson, Tyler punt 33 yards to the MILAN11, downed.

Drive: 5 plays, 18 yards, TOP 03:09

- Milan 1-10 at Milan11 MILAN H.S. drive start at 08:51.
- Milan 1-10 at Milan11 Gilbert, Jobrons rush for no gain to the MILAN11 (Kerr, Darwin).
- Milan 2-10 at Milan11 Ryan, Zach pass complete to Adkisson, Tim for 11 yards to the MILAN22, **1ST DOWN MILAN** (Toney, JaRon).
- Milan 1-10 at Milan22 Gilbert, Jobrons rush for 6 yards to the MILAN28 (Kerr, Darwin; Herbert, Dee).
- Milan 2-4 at Milan28 Gilbert, Jobrons rush for 2 yards to the MILAN30 (Robinson, Tyler).
- Milan 3-2 at Milan30 Williamson, Aver rush for 3 yards to the MILAN33, 1ST DOWN MILAN (Robinson, Nathan).
- Milan 1-10 at Milan33 Adkisson, Tim rush for 2 yards to the MILAN35 (Herbert, Dee; Toney, JaRon).
- Milan 2-8 at Milan35 Gilbert, Jobrons rush for no gain to the MILAN35 (Robinson, Tyler).
- Milan 3-8 at Milan35 Ryan, Zach pass complete to Adkisson, Tim for 18 yards to the ALCOA47, **1ST DOWN MILAN** (Tallent, Austin).
- Milan 1-10 at Alcoa47 Williamson, Aver rush for 1 yard to the ALCOA46 (Herbert, Dee; Robinson, Tyler).
- Milan 2-9 at Alcoa46 Ryan, Zach pass incomplete to Vandiver, Beau (Isom, Steven).
- Milan 3-9 at Alcoa46 Ryan, Zach pass complete to Moore, Dominique for 14 yards to the ALCOA32, **1ST DOWN MILAN** (Isom, Steven).
- Milan 1-10 at Alcoa32 Gilbert, Jobrons rush for 3 yards to the ALCOA29 (Herbert, Dee; Warren, Darrell).
- Milan 2-7 at Alcoa29 Gilbert, Jobrons rush for 5 yards to the ALCOA24 (Herbert, Dee).
- Milan 3-2 at Alcoa24 Gilbert, Jobrons rush for 3 yards to the ALCOA21, 1ST DOWN MILAN (Tyson, Taharin).
- Milan 1-10 at Alcoa21 Gilbert, Jobrons rush for loss of 3 yards to the ALCOA24, fumble by Gilbert, Jobrons recovered by ALCOA Cooper, Joe at ALCOA22.

Drive: 15 plays, 67 yards, TOP 06:31

- Alcoa 1-10 at Alcoa22 ALCOA H.S. drive start at 02:20.
- Alcoa 1-10 at Alcoa22 Tyson, Taharin rush for 2 yards to the ALCOA24 (Hood, Will).
- Alcoa 2-8 at Alcoa24 Toney, JaRon rush for loss of 3 yards to the ALCOA21 (Crudup, Quan), *PENALTY ALCOA holding declined*.
- Alcoa 3-11 at Alcoa21 Toney, JaRon rush for 4 yards to the ALCOA25 (Nance, Rodney; Denton, Zach).
- Alcoa 4-7 at Alcoa25 Robinson, Tyler punt 28 yards to the MILAN47, downed.

Drive: 3 plays, 3 yards, TOP 01:58

- Milan 1-10 at Milan47 MILAN H.S. drive start at 00:22.
- Milan 1-10 at Milan47 Gilbert, Jobrons rush for 6 yards to the ALCOA47 (Warren, Darrell).

Drive: 1 plays, 6 yards, TOP 02:13

Alcoa H.S. 14, Milan H.S. 0


4th Quarter

```
Milan 2-4 at Alcoa47 Start of 4th quarter, clock 12:00.
Milan 2-4
           at Alcoa47 Gilbert, Jobrons rush for 2 yards to the ALCOA45 (McGlothin, Tyler; Warren, Darrell).
Milan 3-2 at Alcoa45 Gilbert, Jobrons rush for 4 yards to the ALCOA41, 1ST DOWN MILAN (Herbert, Dee).
Milan 1-10 at Alcoa41 Gilbert, Jobrons rush for no gain to the ALCOA41 (Robinson, Daniel; Robinson, Tyler).
Milan 2-10 at Alcoa41 Ryan, Zach rush for 1 yard to the ALCOA40 (McGlothin, Tyler).
Milan 3-9 at Alcoa40 Timeout Milan H.S., clock 10:14.
Milan 3-9 at Alcoa40 Ryan, Zach pass intercepted by Robinson, Daniel at the ALCOA28, Robinson, Daniel return 1 yards
to the ALCOA29.
                     Drive: 6 plays, 13 yards, TOP 02:13
Alcoa 1-10 at Alcoa29 ALCOA H.S. drive start at 10:09.
Alcoa 1-10 at Alcoa29 Toney, JaRon rush for 4 yards to the ALCOA33 (Vandiver, Beau).
Alcoa 2-6 at Alcoa33 Toney, JaRon rush for 10 yards to the ALCOA43, 1ST DOWN ALCOA (Milan, Trey).
Alcoa 1-10 at Alcoa43 Tyson, Taharin rush for no gain to the ALCOA43 (Crudup, Quan).
Alcoa 2-10 at Alcoa43 Toney, JaRon rush for 16 yards to the MILAN41, 1ST DOWN ALCOA, out-of-bounds (Milan, Trey).
Alcoa 1-10 at Milan41 Tyson, Taharin rush for 2 yards to the MILAN39 (Williamson, Aver).
Alcoa 2-8 at Milan39 Toney, JaRon rush for 5 yards to the MILAN34, out-of-bounds (Williamson, Aver), PENALTY MILAN
face mask 5 yards to the MILAN29, 1ST DOWN ALCOA.
Alcoa 1-10 at Milan29 1st and 10.
Alcoa 1-10 at Milan29 Toney, JaRon rush for 14 yards to the MILAN15, 1ST DOWN ALCOA (Milan, Trey).
Alcoa 1-10 at Milan15 Timeout Milan H.S., clock 07:13.
Alcoa 1-10 at Milan15 Tyson, Taharin rush for 4 yards to the MILAN11 (Gilbert, Jobrons; Williamson, Aver).
Alcoa 2-6 at Milan11 Toney, JaRon rush for 5 yards to the MILAN6 (Williamson, Aver; Milan, Trey).
           at Milan06 Toney, JaRon rush for 3 yards to the MILAN3, 1ST DOWN ALCOA (Williamson, Aver).
Alcoa 1-G at Milan03 Toney, JaRon rush for 2 yards to the MILAN1 (Nance, Rodney).
Alcoa 2-G at Milan01 Toney, JaRon rush for 1 yard to the MILANO, TOUCHDOWN, clock 04:28.
                     Castro, Roberto kick attempt good.
                     Alcoa H.S. 21, Milan H.S. 0
                     Drive: 12 plays, 71 yards, TOP 05:41
                     Castro, Roberto kickoff 49 yards to the MILAN11, Nance, Rodney return 0 yards to the MILAN11
(Cooper, Joe).
Milan 1-10 at Milan11 MILAN H.S. drive start at 04:28.
Milan 1-10 at Milan11 Gilbert, Jobrons rush for 2 yards to the MILAN13 (Herbert, Dee).
Milan 2-8 at Milan13 Ryan, Zach pass complete to Gilbert, Jobrons for 3 yards to the MILAN16 (Robinson, Daniel).
Milan 3-5 at Milan16 Gilbert, Jobrons rush for 4 yards to the MILAN20 (Kerr, Darwin).
Milan 4-1 at Milan20 Gilbert, Jobrons rush for 3 yards to the MILAN23, 1ST DOWN MILAN (Herbert, Dee).
Milan 1-10 at Milan23 Gilbert, Jobrons rush for 3 yards to the MILAN26 (McGlothin, Tyler).
Milan 2-7 at Milan 26 Ryan, Zach pass incomplete to Moore, Dominique (Tallent, Austin).
Milan 3-7 at Milan26 Adkisson, Tim rush for no gain to the MILAN26 (Robinson, Daniel).
Milan 4-7 at Milan26 Timeout Milan H.S., clock 01:11.
Milan 4-7 at Milan26 Moody, Rick punt 39 yards to the ALCOA35, downed.
                     Drive: 7 plays, 15 yards, TOP 03:27
Alcoa 1-10 at Alcoa35 ALCOA H.S. drive start at 01:01.
Alcoa 1-10 at Alcoa35 Toney, JaRon rush for 2 yards to the ALCOA37 (Denton, Zach; Bledsoe, Chris).
Alcoa 2-8
          at Alcoa37 Timeout Alcoa H.S., clock 00:37.
Alcoa 2-8
           at Alcoa37 Koko, Ezekial rush for no gain to the ALCOA37 (Scates, Lavincen; Crudup, Quan).
Alcoa 3-8 at Alcoa37 End of game, clock 00:00.
                     Drive: 2 plays, 2 yards, TOP 01:01
                     FINAL SCORE
                     Alcoa H.S. 21, Milan H.S. 0
```

2008 Class 2A Football Playoffs

November 7 - December 5, 2008





Notes:

Scoring Summary

Scoring Summary (Final) 2008 Blue Cross Bowl

Alcoa vs Milan (Dec 5, 2008 at Murfreesboro, TN)

Alcoa (14-1) vs. Milan (14-1)

Date: Dec 5, 2008 • Site: Murfreesboro, TN • Stadium: Floyd • Attendance:

Score by Quarters	1	2	3	4	Score
Alcoa	7	6	15	0	28
Milan	0	0	7	7	14

SCORING SUMMAR	RY	ALCOA -MILAN
1st 00:05 ALCOA	Robinson, Tyler 3 yd pass from Toney, Jaron (Thompson, Sam kick)	
	13 plays, 52 yards, TOP 6:13	7 - 0
2nd 00:26 ALCOA	James, Chase 1 yd run (Thompson, Sam kick failed)	
	11 plays, 47 yards, TOP 5:18	13 - 0
3rd 10:21 ALCOA	James, Chase 79 yd punt return (Toney, Jaron rush)	
		21 - 0
06:32 MILAN	Coleman, C. 30 yd blocked punt return (Moody, Rick kick)	
		21 - 7
01:23 ALCOA	Toney, Jaron 7 yd run (Thompson, Sam kick)	
	9 plays, 46 yards, TOP 5:09	28 - 7
4th 04:08 MILAN	Coleman, Justin 2 yd run (Moody, Rick kick)	
	8 plays, 68 yards, TOP 3:11	28 - 14

Kickoff time: 7:07 PM • End of Game: 9:36 PM • Total elapsed time: 2:29

Referee: Philip Freels • Umpire: Johnny Kidd • Linesman: G. Householder • Line judge: Rend

Hall • Back judge: John Ward • Field judge: J. Johnson ECO • Scorer: Layman/Morris •

Temperature: 30 • Wind: WNW at 2 • Weather: Clear

Offensive MVP: #15 - Jaron Toney, Alcoa Defensive MVP: #19 - Avery Williamson, Milan

Team Statistics

Team Statistics (Final) 2008 Blue Cross Bowl

Alcoa vs Milan (Dec 5, 2008 at Murfreesboro, TN)

Team Totals	ALCOA	MILAN
FIRST DOWNS	13	6
Rushing	10	6
5	10	
Passing	•	0
Penalty	2	0
NET YARDS RUSHING	154	131
Rushing Attempts	54	28
Average Per Rush	2.9	4.7
Rushing Touchdowns	2	1
Yards Gained Rushing	185	143
Yards Lost Rushing	31	12
NET YARDS PASSING	18	4
Completions-Attempts-Int	3-6-0	2-11-2
Average Per Attempt	3.0	0.4
Average Per Completion	6.0	2.0
Passing Touchdowns	1	0
TOTAL OFFENSE YARDS	172	135
Total offense plays	60	39
Average Gain Per Play	2.9	3.5
Fumbles: Number-Lost	0-0	1-1
Penalties: Number-Yards	6-60	5-37
PUNTS-YARDS	5-146	5-161
Average Yards Per Punt	29.2	32.2
Net Yards Per Punt	20.2	16.6
Inside 20	1	0
50+ Yards	0	0
Touchbacks	0	0
Fair catch	1	0
KICKOFFS-YARDS	5-210	2-83
Average Yards Per Kickoff	42.0	41.5
Net Yards Per Kickoff	35.2	36.0
Touchbacks	1	0
Punt returns: Number-Yards-TD	2-78-1	3-45-1
Average Per Return	39.0	15.0
Kickoff returns: Number-Yds-TD	1-11-0	2-14-0
Average Per Return	11.0	7.0
Interceptions: Number-Yds-TD	2-0-0	0-0-0
Fumble Returns: Number-Yds-TD	1-3-0	0-0-0
Miscellaneous Yards	0	0
Possession Time	31:27	16:33
1st Quarter	9:51	2:09
2nd Quarter	7:33	4:27
3rd Quarter	8:32	3:28
4th Quarter	5:31	6:29
Third-Down Conversions	7 of 15	1 of 8
Fourth-Down Conversions	3 of 4	1 of 1
Red-Zone Scores-Chances	3-3	1-1
Sacks By: Number-Yards	1-5	3-18
PAT Kicks	2-3	2-2
Field Goals	0-0	0-0

Individual Statistics

Individual Statistics (Final) 2008 Blue Cross Bowl

Alcoa vs Milan (Dec 5, 2008 at Murfreesboro, TN)

RUSHING	No.	Gain	Loss	Net	TD	Lg	Avg.
Toney, Jaron	25	106	2	104	1	13	4.2
Tyson, Taharin	10	41	4	37	0	12	3.7
Foster, Cameron	9	14	5	9	0	9	1.0
Thompson, Sam	1	7	0	7	0	7	7.0
James, Chase	8	17	18	-1	1	8	-0.1
TEAM	1	0	2	-2	0	0	-2.0

Alcoa

PASSING	Cmp-Att-Int	Yds	TD	Long	Sack
James, Chase	2-5-0	15	0	10	3
Toney, Jaron	1-1-0	3	1	3	0
Totals	3-6-0	18	1	10	3

Totals... 54 185 31 154 2 13 2.9

RECEIVING	No.	Yds	TD	Lg
Robinson, Tyler	2	13	1	10
Thompson, Sam	1	5	0	5
Totals	3	18	1	10

PUNTING	No.	Yds	Avg	Long	In20	ТВ
Thompson, Sam	4	146	36.5	47	1	0
TEAM	1	0	0.0	0	0	0
Totals	5	146	29.2	47	1	0

	F	ounts	;	Ki	ckof	fs	Intercept			
ALL RETURNS	No	Yds	Lg	No	Yds	Lg	No	Yds	Lg	
Thompson, Sam	0	0	0	0	0	0	1	0	0	
Foster, Cameron	0	0	0	1	11	11	0	0	0	
Cline, Daniel	1	1	3	0	0	0	0	0	0	
Toney, Jalik	0	0	0	0	0	0	1	0	0	
James, Chase	1	77	79	0	0	0	0	0	0	
Totals	2	78	79	1	11	11	2	0	0	

ALL PURPOSE	Rush	Rcv	KR	PR	IR	Total
Toney, Jaron	104	0	0	0	0	104
James, Chase	-1	0	0	77	0	76
Tyson, Taharin	37	0	0	0	0	37
Foster, Cameron	9	0	11	0	0	20
Robinson, Tyler	0	13	0	0	0	13
Thompson, Sam	7	5	0	0	0	12
Cline, Daniel	0	0	0	1	0	1
TEAM	-2	0	0	0	0	-2
Totals	154	18	11	78	0	261

FIELD GOAL ATTEMPTS

KICKOFFS	No.	Yds	ТВ	ОВ	Avg.
Thompson, Sam	5	210	1	0	42.0

FUMBLES: Alcoa-None. Milan-Williams, J.W. 1-1.

RUSHING	No.	Gain	Loss	Net	TD	Lg	Avg.
Williamson, A.	5	64	0	64	0	25	12.8
Coleman, Justin	11	55	5	50	1	8	4.5
Williams, J.W.	3	15	4	11	0	13	3.7
Gilbert, J.	6	6	3	3	0	2	0.5
Bledsoe, Chris	2	3	0	3	0	3	1.5

Milan

PASSING	Cmp-Att-Int	Yds	TD	Long	Sack
Coleman, Justin	2-11-2	4	0	3	1
Totals	2-11-2	4	0	3	1

Moore, Dominic 1 0 0 0 0 0 0.0

Totals... 28 143 12 131 1 25 4.7

RECEIVING	No.	Yds	TD	Lg
Williams, J.W.	2	4	0	3
Totals	2	4	0	3

PUNTING	No.	Yds	Avg	Long	In20	ТВ
Postoak, Luke	5	161	32.2	42	0	0
Totals	5	161	32.2	42	0	0

	F	unts	;	Ki	ckoff	s	Intercept		
ALL RETURNS	No	Yds	Lg	No	Yds	Lg	No	Yds	Lg
Williams, J.W.	0	0	0	1	3	3	0	0	0
Adkisson, Tim	2	7	9	0	0	0	0	0	0
Coleman, C.	1	38	30	0	0	0	0	0	0
Peoples, T.	0	0	0	1	11	11	0	0	0
Totals	3	45	30	2	14	11	0	0	0

ALL PURPOSE	Rush	Rcv	KR	PR	IR	Total
Williamson, A.	64	0	0	0	0	64
Coleman, Justin	50	0	0	0	0	50
Coleman, C.	0	0	0	38	0	38
Williams, J.W.	11	4	3	0	0	18
Peoples, T.	0	0	11	0	0	11
Adkisson, Tim	0	0	0	7	0	7
Gilbert, J.	3	0	0	0	0	3
Bledsoe, Chris	3	0	0	0	0	3
Totals	131	4	14	45	0	194

FIELD GOAL ATTEMPTS

KICKOFFS	No.	Yds	ТВ	ОВ	Avg.
Moody, Rick	2	83	0	1	41.5

Drive Chart

Drive Chart (Final) 2008 Blue Cross Bowl

Alcoa vs Milan (Dec 5, 2008 at Murfreesboro, TN)

		D				Drive Ended						Consumed		
_			ive Sta											
Team		_		Obtain	ea	_	Tin			How Lost	PI-Yds		R2	
ALCOA	1st	A29		Kickoff		A33	08:			Punt	6-4	3:38		
ALCOA	1st	A48	06:18			MOO	00:		*	TOUCHDOW		6:13	#	
ALCOA		A45	08:52			A35	06:			Punt	310	2:15		
ALCOA		M47		Fumble		MOO	00:		*	TOUCHDOW	N 11-47	5:18	#	
ALCOA		A40		Possess	ion	A40	12:			Kickoff	0-0	0:00		
ALCOA	3rd	A21	10:21	Punt		A21	10:	21	*	TOUCHDOW	N 0-0	0:00		
ALCOA	3rd	A38	09:24	Punt		A38	06:	32		Punt	5-0	2:52		
ALCOA	3rd	M46	06:32	Kickoff		M00	01:	23	*	TOUCHDOW	N 9-46	5:09	#	
ALCOA	3rd	M42	00:31	Intercep	otion	M41	11:	07		Punt	3-1	1:24		
ALCOA	4th	M36	09:34	Punt		M32	07:	19		Downs	4-4	2:15		
ALCOA	4th	A20	04:08	Kickoff		A23	03:	03		Punt	3-3	1:05		
ALCOA	4th	A19	01:18	Intercep	otion	A29	00:	00		End of half	3-10	1:18		
MILAN	1st	M40	12:00	Possess	ion	M40	12:	00		Kickoff	0-0	0:00		
MILAN	1st	M18	08:22	Punt		M21	06:	18		Punt	3-3	2:04		
MILAN	1st	M27	00:05	Kickoff		M31	08:	52		Punt	7-4	3:13		
MILAN	2nd	M31	06:37	Punt		M47	05:	44		Fumble	2-16	0:53		
MILAN	2nd	M26	00:26	Kickoff		M30	00:	00		End of half	1-4	0:26		
MILAN	3rd	M36	12:00	Kickoff		M39	10:	21		Punt	3-3	1:39		
MILAN	3rd	M20	10:21	Kickoff		M20	09:	24		Punt	3-0	0:57		
MILAN	3rd	A30	06:32	Punt		A30	06:	32	*	TOUCHDOW	N 0-0	0:00		
MILAN	3rd	M20	01:23	Kickoff		M28	00:	31		Interception	2-8	0:52		
MILAN	4th	M17	11:07	Punt		M11	09:	34		Punt	36	1:33		
MILAN	4th	M32	07:19	Downs		A00	04:	80	*	TOUCHDOW	N 8-68	3:11	#	
MILAN	4th	M45	03:03	Punt		A35	01:	18		Interception	7-20	1:45		
				1st	2nd	d 3	3rd	4	th	1st	2nd			
Alco	а			Qtr	Qtı		2tr		2tr		Half	Total		
		ossessi	on	09:51	07:3		3:32	05			14:03	31:27		
	•		rsions	3/5	2/4		2/3		/3	5/9	2/6	7/15		
		ield po		A38	A49		50		34		A42	A42		
		•	rsions	1/1	1/1		/1		/1	2/2	1/2	3/4		
				· ·					-		•			
				1st	2nd	d 3	3rd	4	th	1st	2nd			

	1st	2nd	3rd	4th	1st	2nd	
Milan	Qtr	Qtr	Qtr	Qtr	Half	Half	Total
Time of possession	02:09	04:27	03:28	06:29	06:36	09:57	16:33
3rd Down Conversions	0/1	0/2	0/2	1/3	0/3	1/5	1/8
Average field position	M22	M28	M25	M31	M25	M28	M27
4th Down Conversions	0/0	1/1	0/0	0/0	1/1	0/0	1/1

Drive Chart (By Quarter)

		Dr	ive Sta				e E	Ended	Consu		
Team	Qtr	Spot	Time	Obtained	Spot	Time		How Lost	PI-Yds	TOP	RZ
MILAN	1st	M40	12:00	Possession	M40	12:00		Kickoff	0-0	0:00	
ALCOA	1st	A29	12:00	Kickoff	A33	08:22		Punt	6-4	3:38	
MILAN	1st	M18	08:22	Punt	M21	06:18		Punt	3-3	2:04	
ALCOA	1st	A48	06:18	Punt	MOO	00:05	*	TOUCHDOWN	13-52	6:13	#
MILAN	1st	M27	00:05	Kickoff	M31	08:52		Punt	7-4	3:13	
ALCOA	2nd	A45	08:52	Punt	A35	06:37		Punt	310	2:15	
MILAN	2nd	M31	06:37	Punt	M47	05:44		Fumble	2-16	0:53	
ALCOA	2nd	M47	05:44	Fumble	MOO	00:26	*	TOUCHDOWN	11-47	5:18	#
MILAN	2nd	M26	00:26	Kickoff	M30	00:00		End of half	1-4	0:26	
ALCOA	3rd	A40	12:00	Possession	A40	12:00		Kickoff	0-0	0:00	
MILAN		M36		Kickoff	M39	10:21		Punt	3-3	1:39	
ALCOA	3rd	A21	10:21	Punt	A21	10:21	*	TOUCHDOWN	0-0	0:00	
MILAN	3rd	M20	10:21	Kickoff	M20	09:24		Punt	3-0	0:57	
ALCOA	3rd	A38	09:24	Punt	A38	06:32		Punt	5-0	2:52	
MILAN	3rd	A30	06:32	Punt	A30	06:32	*	TOUCHDOWN	0-0	0:00	
ALCOA	3rd	M46	06:32	Kickoff	MOO		*	TOUCHDOWN	9-46	5:09	#
MILAN	3rd	M20	01:23	Kickoff	M28	00:31		Interception	2-8	0:52	
ALCOA	3rd	M42	00:31	Interception	M41	11:07		Punt	3-1	1:24	
MILAN	4th	M17	11:07	Punt	M11	09:34		Punt	36	1:33	
ALCOA	4th	M36	09:34	Punt	M32	07:19		Downs	4-4	2:15	
MILAN	4th	M32	07:19	Downs	A00	04:08	*	TOUCHDOWN	8-68	3:11	#
ALCOA	4th	A20	04:08	Kickoff	A23	03:03		Punt	3-3	1:05	
MILAN	4th	M45	03:03	Punt	A35	01:18		Interception	7-20	1:45	
ALCOA	4th	A19	01:18	Interception	A29	00:00		End of half	3-10	1:18	

Defensive Statistics

Defensive Statistics (Final) 2008 Blue Cross Bowl

Alcoa vs Milan (Dec 5, 2008 at Murfreesboro, TN)

		Aicua	V.J	viiiaii	(5000)	_00	o at ivia	i ii eesbc	,,,,,,	•/		
##	Alcoa	Solo	Ast	Total	TFL/Yds	FF	FR-Yds	Int-Yds	BrUp	Blkd	Sack/Yds	QBH
89	Robinson, Tyler	3	5	8	0.5/3						0.5/3	
16	Talent, Austin	5	1	6	•		•		1			•
28	Herbert, D.	4	2	6	1.5/5							
90	Womac, Adriane	3	1	4	1.0/1		•					•
54	Miles, Connor	1	3	4	•		•					•
52	Hickman, Jeff		4	4	•		•					•
3	Thompson, Sam		3	3	•		•	1-0				•
15	Toney, Jaron	2		2	•	1	•					•
63	Burchfield, Jon	1	1	2	•		•					•
58	Kerr, Darwin		2	2	•		•					•
45	Hodge, Jesse		2	2	1.0/3		•				0.5/2	•
9	Toney, Jalik	1		1	•		1-3	1-0	1			•
2	Tyson, Taharin		1	1	•		•					•
47	Coffin, Georgio		1	1	•		•					•
8	James, Chase								1			
##	Milan	Solo	Ast	Total	TFL/Yds	FF	FR-Yds	Int-Yds	BrUp	Blkd	Sack/Yds	QBH
## 19		Solo 14	Ast 8	Total 22	TFL/Yds 2.5/10	FF	FR-Yds	Int-Yds	BrUp	Blkd	Sack/Yds 1.0/7	QBH
	Williamson, A.					FF	FR-Yds	Int-Yds	BrUp	Blkd		QBH
19	Williamson, A. Gilbert, J.	14	8	22	2.5/10	FF	FR-Yds	Int-Yds	BrUp	Blkd	1.0/7	QBH :
19 29	Williamson, A. Gilbert, J. Coleman, C.	14 3	8 7	22 10	2.5/10 1.0/4	FF	FR-Yds	Int-Yds	BrUp		1.0/7 0.5/4	QBH : :
19 29 88	Williamson, A. Gilbert, J. Coleman, C.	14 3 3	8 7 4	22 10 7	2.5/10 1.0/4 3.0/9	FF	FR-Yds · ·	Int-Yds :	BrUp		1.0/7 0.5/4	QBH :
19 29 88 73	Williamson, A. Gilbert, J. Coleman, C. Rogers, Cody Peoples, T.	14 3 3 3	8 7 4 4	22 10 7 7	2.5/10 1.0/4 3.0/9	FF	FR-Yds	Int-Yds	BrUp		1.0/7 0.5/4	QBH
19 29 88 73 4	Williamson, A. Gilbert, J. Coleman, C. Rogers, Cody Peoples, T. Wilson, Ty	14 3 3 3 4	8 7 4 4 2	22 10 7 7 6	2.5/10 1.0/4 3.0/9 1.0/2	FF	FR-Yds	Int-Yds	BrUp :		1.0/7 0.5/4	QBH : :
19 29 88 73 4 58	Williamson, A. Gilbert, J. Coleman, C. Rogers, Cody Peoples, T. Wilson, Ty Adkisson, Tim	14 3 3 3 4 2	8 7 4 4 2 3	22 10 7 7 6 5	2.5/10 1.0/4 3.0/9 1.0/2	FF	FR-Yds	Int-Yds	BrUp		1.0/7 0.5/4	QBH : : : :
19 29 88 73 4 58 32	Williamson, A. Gilbert, J. Coleman, C. Rogers, Cody Peoples, T. Wilson, Ty Adkisson, Tim Hart, Hakim	14 3 3 3 4 2 2	8 7 4 4 2 3 3	22 10 7 7 6 5	2.5/10 1.0/4 3.0/9 1.0/2	FF	FR-Yds	Int-Yds	BrUp		1.0/7 0.5/4	QBH : : : : : : : : : : : : : : : : : : :
19 29 88 73 4 58 32 25	Williamson, A. Gilbert, J. Coleman, C. Rogers, Cody Peoples, T. Wilson, Ty Adkisson, Tim Hart, Hakim Milan, Trey	14 3 3 4 2 2 2	8 7 4 4 2 3 3 2	22 10 7 7 6 5 5	2.5/10 1.0/4 3.0/9 1.0/2	FF	FR-Yds	Int-Yds	BrUp :		1.0/7 0.5/4	QBH :
19 29 88 73 4 58 32 25 20	Williamson, A. Gilbert, J. Coleman, C. Rogers, Cody Peoples, T. Wilson, Ty Adkisson, Tim Hart, Hakim Milan, Trey Wise, Matt	14 3 3 3 4 2 2 2	8 7 4 4 2 3 3 2	22 10 7 7 6 5 5 4 2	2.5/10 1.0/4 3.0/9 1.0/2 0.5/1		FR-Yds	Int-Yds	BrUp		1.0/7 0.5/4	QBH :
19 29 88 73 4 58 32 25 20 64	Williamson, A. Gilbert, J. Coleman, C. Rogers, Cody Peoples, T. Wilson, Ty Adkisson, Tim Hart, Hakim Milan, Trey Wise, Matt Bledsoe, Chris	14 3 3 3 4 2 2 2	8 7 4 4 2 3 3 2 1	22 10 7 7 6 5 5 4 2	2.5/10 1.0/4 3.0/9 1.0/2 0.5/1	FF	FR-Yds	Int-Yds	BrUp		1.0/7 0.5/4	QBH :
19 29 88 73 4 58 32 25 20 64 38	Williamson, A. Gilbert, J. Coleman, C. Rogers, Cody Peoples, T. Wilson, Ty Adkisson, Tim Hart, Hakim Milan, Trey Wise, Matt Bledsoe, Chris	14 3 3 3 4 2 2 2 1 1	8 7 4 4 2 3 3 2 1	22 10 7 6 5 5 4 2 2	2.5/10 1.0/4 3.0/9 1.0/2 0.5/1	FF	FR-Yds	Int-Yds	BrUp		1.0/7 0.5/4	QBH :

Participation Report

Participation Report (Final) 2008 Blue Cross Bowl Alcoa vs Milan (Dec 5, 2008 at Murfreesboro, TN)

Alcoa: 2-Tyson, Taharin, 3-Thompson, Sam, 8-James, Chase, 9-Toney, Jalik, 15-Toney, Jaron, 16-Talent, Austin, 23-Cline, Daniel, 28-Herbert, D., 36-Foster, Cameron, 45-Hodge, Jesse, 47-Coffin, Georgio, 52-Hickman, Jeff, 54-Miles, Connor, 58-Kerr, Darwin, 63-Burchfield, Jon, 88-Roy, John, 89-Robinson, Tyler, 90-Womac, Adriane.

Milan: 3-Moody, Rick, 4-Peoples, T., 5-Moore, Dominic, 7-Williams, J.W., 16-Coleman, Justin, 17-Postoak, Luke, 19-Williamson, A., 20-Milan, Trey, 24-Vandiver, Beau, 25-Hart, Hakim, 27-Anderson, Clay, 29-Gilbert, J., 32-Adkisson, Tim, 38-Bledsoe, Chris, 58-Wilson, Ty, 64-Wise, Matt, 73-Rogers, Cody, 88-Coleman, C..

Box Score

Box Score (Final)
Alcoa vs Milan (Dec 5, 2008 at Murfreesboro, TN)

```
Score by Quarters 1 2 3 4
                                 Score
                    -- -- -- --
Alcoa..... 7 6 15 0 - 28
                                          Record: (14-1)
Milan..... 0 0 7 7 - 14
                                         Record: (14-1)
Scoring Summary:
1st 00:05 ALCOA - Robinson, Tyler 3 yd pass from Toney, Jaron (Thompson, Sam kick), 13-52
6:13, ALCOA 7 - MILAN 0
2nd 00:26 ALCOA - James, Chase 1 yd run (Thompson, Sam kick failed), 11-47 5:18, ALCOA 13 -
3rd 10:21 ALCOA - James, Chase 79 yd punt return (Toney, Jaron rush), , ALCOA 21 - MILAN 0
   06:32 MILAN - Coleman, C. 30 yd blocked punt return (Moody, Rick kick), , ALCOA 21 -
MILAN 7
   01:23 ALCOA - Toney, Jaron 7 yd run (Thompson, Sam kick), 9-46 5:09, ALCOA 28 - MILAN 7
4th 04:08 MILAN - Coleman, Justin 2 yd run (Moody, Rick kick), 8-68 3:11, ALCOA 28 - MILAN
14
                                ALCOA
                                        MILAN
FIRST DOWNS.....
                                 13
RUSHES-YARDS (NET).....
                               54-154
                                       28-131
PASSING YDS (NET).....
                                  18
                                            4
                               6-3-0
Passes Att-Comp-Int.....
                                      11-2-2
TOTAL OFFENSE PLAYS-YARDS.....
                               60-172
                                      39-135
Fumble Returns-Yards.....
                                 1 – 3
                                         0 - 0
                                 2-78
Punt Returns-Yards.....
                                        3-45
Kickoff Returns-Yards.....
                                 1-11
                                         2-14
Interception Returns-Yards....
                                 2-0
                                         0 - 0
Punts (Number-Avg).....
                               5-29.2
                                       5-32.2
Fumbles-Lost.....
                                 0 - 0
                                         1 – 1
Penalties-Yards.....
                                 6-60
                                         5-37
Possession Time.....
                               31:27
                                       16:33
Third-Down Conversions...... 7 of 15
                                      1 of 8
Fourth-Down Conversions..... 3 of 4
                                      1 of 1
Red-Zone Scores-Chances.....
                                 3-3
                                         1-1
Sacks By: Number-Yards.....
                                 1-5
                                         3-18
RUSHING: Alcoa-Toney, Jaron 25-104; Tyson, Taharin 10-37; Foster, Cameron
9-9; Thompson, Sam 1-7; James, Chase 8-minus 1; TEAM 1-minus 2.
Milan-Williamson, A. 5-64; Coleman, Justin 11-50; Williams, J.W. 3-11; Bledsoe,
Chris 2-3; Gilbert, J. 6-3; Moore, Dominic 1-0.
PASSING: Alcoa-James, Chase 2-5-0-15; Toney, Jaron 1-1-0-3.
Milan-Coleman, Justin 2-11-2-4.
RECEIVING: Alcoa-Robinson, Tyler 2-13; Thompson, Sam 1-5. Milan-Williams,
J.W. 2-4.
INTERCEPTIONS: Alcoa-Thompson, Sam 1-0; Toney, Jalik 1-0. Milan-None.
FUMBLES: Alcoa-None. Milan-Williams, J.W. 1-1.
Stadium: Floyd
                             Attendance: 0
Kickoff time: 7:07 PM End of Game: 9:36 PM
                                           Total elapsed time: 2:29
Officials: Referee: Philip Freels; Umpire: Johnny Kidd; Linesman: G. Householder;
Line judge: Rend Hall; Back judge: John Ward; Field judge: J. Johnson ECO;
Scorer: Layman/Morris;
Temperature: 30
                     Wind: WNW at 2 Weather: Clear
Offensive MVP: #15 - Jaron Toney, Alcoa
Defensive MVP: #19 - Avery Williamson, Milan
```

SACKS (UA-A): Alcoa-Hodge, Jesse 0-1; Robinson, Tyler 0-1. Milan-Coleman, C. 1-1; Gilbert, J. 0-1; Williamson, A. 1-0.

TACKLES (UA-A): Alcoa-Robinson, Tyler 3-5; Talent, Austin 5-1; Herbert, D. 4-2; Womac, Adriane 3-1; Miles, Connor 1-3; Hickman, Jeff 0-4; Thompson, Sam 0-3; Toney, Jaron 2-0; Burchfield, Jon 1-1; Kerr, Darwin 0-2; Hodge, Jesse 0-2; Toney, Jalik 1-0; Tyson, Taharin 0-1; Coffin, Georgio 0-1. Milan-Williamson, A. 14-8; Gilbert, J. 3-7; Coleman, C. 3-4; Rogers, Cody 3-4; Peoples, T. 4-2; Wilson, Ty 2-3; Adkisson, Tim 2-3; Hart, Hakim 2-2; Wise, Matt 1-1; Milan, Trey 1-1; Bledsoe, Chris 0-2; Postoak, Luke 1-0; Anderson, Clay 1-0; Vandiver, Beau 0-1.

Player participation:

Alcoa: 2-Tyson, Taharin, 3-Thompson, Sam, 8-James, Chase, 9-Toney, Jalik, 15-Toney, Jaron, 16-Talent, Austin, 23-Cline, Daniel,

28-Herbert, D., 36-Foster, Cameron, 45-Hodge, Jesse, 47-Coffin, Georgio, 52-Hickman, Jeff, 54-Miles, Connor, 58-Kerr, Darwin,

63-Burchfield, Jon, 88-Roy, John, 89-Robinson, Tyler, 90-Womac, Adriane.

Milan: 3-Moody, Rick, 4-Peoples, T., 5-Moore, Dominic, 7-Williams, J.W., 16-Coleman, Justin, 17-Postoak, Luke, 19-Williamson, A.,

20-Milan, Trey, 24-Vandiver, Beau, 25-Hart, Hakim, 27-Anderson, Clay, 29-Gilbert, J., 32-Adkisson, Tim, 38-Bledsoe, Chris,

58-Wilson, Ty, 64-Wise, Matt, 73-Rogers, Cody, 88-Coleman, C..

Play-by-Play Summary

Play-by-Play Summary 2008 Blue Cross Bowl Alcoa vs Milan (Dec 5, 2008 at Murfreesboro, TN) 1st Quarter

Alcoa 1-10 at Alcoa40 Change of possession, MILAN ball on MILAN40, 1st and 10.

Moody, Rick kickoff 42 yards to the ALCOA18, Foster, Cameron return 11 yards to the ALCOA29

(Vandiver, Beau; Hart, Hakim).

Alcoa 1-10 at Alcoa29 ALCOA drive start at 12:00.

Alcoa 1-10 at Alcoa29 Tyson, Taharin rush for 3 yards to the ALCOA32 (Gilbert, J.).

Alcoa 2-7 at Alcoa32 Toney, Jaron rush for 6 yards to the ALCOA38 (Adkisson, Tim; Rogers, Cody).

Alcoa 3-1 at Alcoa38 Toney, Jaron rush for 3 yards to the ALCOA41, 1ST DOWN ALCOA (Peoples, T.; Williamson, A.).

Alcoa 1-10 at Alcoa41 James, Chase sacked for loss of 7 yards to the ALCOA34 (Gilbert, J.; Coleman, C.).

Alcoa 2-17 at Alcoa34 Toney, Jaron rush for loss of 1 yard to the ALCOA33 (Rogers, Cody; Gilbert, J.).

Alcoa 3-18 at Alcoa33 James, Chase pass incomplete to Thompson, Sam (Peoples, T.).

Alcoa 4-18 at Alcoa33 Thompson, Sam punt 47 yards to the MILAN20, Adkisson, Tim return -2 yards to the MILAN18 (Toney, Jalik).

Drive: 6 plays, 4 yards, TOP 03:38

Milan 1-10 at Milan18 MILAN drive start at 08:22.

Milan 1-10 at Milan18 Coleman, Justin rush for 4 yards to the MILAN22 (Womac, Adriane; Miles, Connor).

Milan 2-6 at Milan22 Williams, J.W. rush for loss of 4 yards to the MILAN18 (Herbert, D.).

Milan 3-10 at Milan18 Coleman, Justin pass complete to Williams, J.W. for 3 yards to the MILAN21 (Robinson, Tyler).

Milan 4-7 at Milan21 Postoak, Luke punt 31 yards to the ALCOA48, downed.

Drive: 3 plays, 3 yards, TOP 02:04

Alcoa 1-10 at Alcoa48 ALCOA drive start at 06:18.

Alcoa 1-10 at Alcoa48 James, Chase rush for 2 yards to the 50 yardline (Coleman, C.).

Alcoa 2-8 at Alcoa50 Tyson, Taharin rush for 7 yards to the MILAN43 (Rogers, Cody).

Alcoa 3-1 at Milan43 Toney, Jaron rush for 1 yard to the MILAN42, 1ST DOWN ALCOA (Rogers, Cody).

Alcoa 1-10 at Milan42 Tyson, Taharin rush for 9 yards to the MILAN33 (Adkisson, Tim; Rogers, Cody).

Alcoa 2-1 at Milan33 Toney, Jaron rush for 13 yards to the MILAN20, 1ST DOWN ALCOA (Peoples, T.).

Alcoa 1-10 at Milan20 Toney, Jaron rush for 9 yards to the MILAN11 (Peoples, T.).

Alcoa 2-1 at Milan11 Tyson, Taharin rush for loss of 2 yards to the MILAN13 (Williamson, A.).

Alcoa 3-3 at Milan13 James, Chase rush for 4 yards to the MILAN9, 1ST DOWN ALCOA (Williamson, A.).

Alcoa 1-G at Milan09 Toney, Jaron rush for 4 yards to the MILAN5 (Gilbert, J.; Williamson, A.).

Alcoa 2-G at Milan05 Toney, Jaron rush for loss of 1 yard to the MILAN6 (Wilson, Ty; Wise, Matt), PENALTY MILAN face mask 3 yards to the MILAN3.

Alcoa 2-G at Milan03 2nd and 3.

Alcoa 2-G at Milan03 Toney, Jaron rush for no gain to the MILAN3 (Gilbert, J.; Williamson, A.).

Alcoa 3-G at Milan03 Toney, Jaron rush for no gain to the MILAN3 (Williamson, A.).

Alcoa 4-G at Milan03 Toney, Jaron pass complete to Robinson, Tyler for 3 yards to the MILANO, TOUCHDOWN, clock 00:05.

Thompson, Sam kick attempt good.

Alcoa 7, Milan 0

Drive: 13 plays, 52 yards, TOP 06:13

Thompson, Sam kickoff 33 yards to the MILAN27, fair catch by Ryan, Zach.

Milan 1-10 at Milan27 MILAN drive start at 00:05.

Milan 1-10 at Milan27 Gilbert, J. rush for 2 yards to the MILAN29 (Herbert, D.).

Drive: 1 plays, 2 yards, TOP 03:13

Alcoa 7, Milan 0

2nd Quarter Milan 2-8 at Milan29 Start of 2nd quarter, clock 12:00. Milan 2-8 at Milan29 Coleman, Justin pass incomplete to Vandiver, Beau (James, Chase). Milan 3-8 at Milan29 Coleman, Justin rush for 7 yards to the MILAN36 (Miles, Connor; Herbert, D.). at Milan36 Coleman, Justin rush for 4 yards to the MILAN40, 1ST DOWN MILAN (Robinson, Tyler). Milan 1-10 at Milan40 Moore, Dominic rush for no gain to the MILAN40 (Thompson, Sam; Miles, Connor). Milan 2-10 at Milan40 Coleman, Justin pass complete to Williams, J.W. for 1 yard to the MILAN41 (Thompson, Sam; Talent, Austin). Milan 3-9 at Milan41 Coleman, Justin pass incomplete to Moore, Dominic, PENALTY MILAN intentional grounding 10 yards to the MILAN31. Milan 4-19 at Milan31 Postoak, Luke punt 24 yards to the ALCOA45, downed. Drive: 7 plays, 4 yards, TOP 03:13 Alcoa 1-10 at Alcoa45 ALCOA drive start at 08:52. Alcoa 1-10 at Alcoa45 James, Chase sacked for loss of 4 yards to the ALCOA41 (Coleman, C.). Alcoa 2-14 at Alcoa41 Tyson, Taharin rush for 1 yard to the ALCOA42 (Williamson, A.). Alcoa 3-13 at Alcoa42 James, Chase sacked for loss of 7 yards to the ALCOA35 (Williamson, A.). Alcoa 4-20 at Alcoa35 Thompson, Sam punt 34 yards to the MILAN31, downed. Drive: 3 plays, minus 10 yards, TOP 02:15 Milan 1-10 at Milan31 MILAN drive start at 06:37. Milan 1-10 at Milan31 Gilbert, J. rush for 1 yard to the MILAN32 (Womac, Adriane). Milan 2-9 at Milan32 Williams, J.W. rush for 13 yards to the MILAN45, fumble forced by Toney, Jaron, fumble by Williams, J.W. recovered by ALCOA Toney, Jalik at MILAN47, Toney, Jalik for 3 yards to the MILAN44 (Anderson, Clay). Drive: 2 plays, 16 yards, TOP 00:53 Alcoa 1-10 at Milan44 ALCOA drive start at 05:44. Alcoa 1-10 at Milan44 Foster, Cameron rush for loss of 1 yard to the MILAN45 (Bledsoe, Chris; Coleman, C.). Alcoa 2-11 at Milan45 Thompson, Sam rush for 7 yards to the MILAN38 (Bledsoe, Chris; Peoples, T.). Alcoa 3-4 at Milan38 Toney, Jaron rush for 8 yards to the MILAN30, 1ST DOWN ALCOA (Adkisson, Tim; Williamson, A.). Alcoa 1-10 at Milan30 Toney, Jaron rush for 3 yards to the MILAN27 (Wilson, Ty; Williamson, A.). Alcoa 2-7 at Milan27 James, Chase pass incomplete to Robinson, Tyler. Alcoa 3-7 at Milan27 Timeout Alcoa, clock 03:10. Alcoa 3-7 at Milan27 Toney, Jaron rush for 3 yards to the MILAN24 (Coleman, C.). Alcoa 4-4 at Milan24 James, Chase pass complete to Thompson, Sam for 5 yards to the MILAN19, **1ST DOWN** ALCOA (Williamson, A.). Alcoa 1-10 at Milan19 Toney, Jaron rush for 4 yards to the MILAN15 (Postoak, Luke), PENALTY ALCOA holding 10 yards to the MILAN25. Alcoa 1-16 at Milan25 1st and 16. Alcoa 1-16 at Milan25 James, Chase pass incomplete to Robinson, Tyler (Williams, J.W.), PENALTY MILAN pass interference 13 yards to the MILAN12, 1ST DOWN ALCOA, NO PLAY. Alcoa 1-10 at Milan12 James, Chase pass incomplete to Robinson, Tyler (Vandiver, Beau), PENALTY MILAN pass interference 6 yards to the MILAN6, 1ST DOWN ALCOA, NO PLAY. Alcoa 1-G at Milan06 Timeout Milan, clock 01:35. Alcoa 1-G at Milan06 Toney, Jaron rush for 5 yards to the MILAN1 (Wilson, Ty). Alcoa 2-G at MilanO1 Toney, Jaron rush for no gain to the MILAN1 (Gilbert, J.; Williamson, A.). Alcoa 3-G at Milan01 James, Chase rush for 1 yard to the MILANO, TOUCHDOWN, clock 00:26. Thompson, Sam kick attempt failed. Alcoa 13, Milan 0 Drive: 11 plays, 44 yards, TOP 05:18 Thompson, Sam kickoff 34 yards to the MILAN26, fair catch by Ryan, Zach. Milan 1-10 at Milan26 MILAN drive start at 00:26.

Milan 1-10 at Milan26 Williamson, A. rush for 4 yards to the MILAN30 (Hickman, Jeff; Robinson, Tyler).

Drive: 1 plays, 4 yards, TOP 00:26

Alcoa 13, Milan 0

Milan 1-10 at Milan26 Timeout Alcoa, clock 00:26.

Milan 2-6 at Milan30 End of half, clock 00:00.

3rd Quarter

```
Milan 2-6 at Milan30 Start of 3rd quarter, clock 12:00.
Milan 2-6 at Milan 30 Change of possession, ALCOA ball on ALCOA 40, 1st and 10.
                      Drive: 1 plays, 4 yards, TOP 00:26
Alcoa 1-10 at Alcoa40 ALCOA drive start at 12:00.
                      Thompson, Sam kickoff 27 yards to the MILAN33, Williams, J.W. return 3 yards to the MILAN36
(Toney, Jaron).
Milan 1-10 at Milan36 MILAN drive start at 12:00.
Milan 1-10 at Milan36 Gilbert, J. rush for 1 yard to the MILAN37 (Herbert, D.).
Milan 2-9 at Milan37 Gilbert, J. rush for 2 yards to the MILAN39 (Robinson, Tyler; Hickman, Jeff).
Milan 3-7 at Milan39 Coleman, Justin pass incomplete to Williamson, A...
Milan 4-7 at Milan39 Postoak, Luke punt 38 yards to the ALCOA23, Cline, Daniel return -2 yards to the ALCOA21,
James, Chase for 79 yards to the MILANO, TOUCHDOWN, clock 10:21.
                      Drive: 3 plays, 3 yards, TOP 01:39
                      Toney, Jaron rush attempt good.
                      Alcoa 21, Milan 0
                      Thompson, Sam kickoff 60 yards to the MILANO, touchback.
Milan 1-10 at Milan20 MILAN drive start at 10:21.
Milan 1-10 at Milan20 Williams, J.W. rush for no gain to the MILAN20 (Thompson, Sam; Hickman, Jeff).
Milan 2-10 at Milan20 Coleman, Justin pass incomplete to Williams, J.W..
Milan 3-10 at Milan20 Coleman, Justin pass incomplete to Vandiver, Beau.
Milan 4-10 at Milan20 Postoak, Luke punt 42 yards to the ALCOA38, downed.
                      Drive: 3 plays, 0 yards, TOP 00:57
Alcoa 1-10 at Alcoa38 ALCOA drive start at 09:24.
Alcoa 1-10 at Alcoa38 James, Chase rush for 8 yards to the ALCOA46 (Williamson, A.).
Alcoa 2-2 at Alcoa46 Foster, Cameron rush for no gain to the ALCOA46 (Williamson, A.).
Alcoa 3-2 at Alcoa46 Toney, Jaron rush for 11 yards to the MILAN43, 1ST DOWN ALCOA (Peoples, T.).
Alcoa 1-10 at Milan43 Timeout Milan, clock 07:57.
Alcoa 1-10 at Milan43 James, Chase rush for 2 yards to the MILAN41 (Gilbert, J.), PENALTY ALCOA holding 10 yards to
the ALCOA49.
Alcoa 1-18 at Alcoa49 1st and 18.
Alcoa 1-18 at Alcoa49 James, Chase pass incomplete to Thompson, Sam, PENALTY ALCOA pass interference 15 yards to
the ALCOA34. NO PLAY.
Alcoa 2-33 at Alcoa 4 Toney, Jaron rush for 4 yards to the ALCOA 48 (Milan, Trey; Gilbert, J.).
Alcoa 3-29 at Alcoa38 Thompson, Sam punt BLOCKED, recovered by MILAN Coleman, C. at ALCOA30, Coleman, C. for
30 yards to the ALCOAO, TOUCHDOWN, clock 06:32 (blocked by Coleman, C.).
                      Drive: 5 plays, 0 yards, TOP 02:52
Milan 1-G at Alcoa03 MILAN drive start at 06:32.
                      Moody, Rick kick attempt good.
                      Alcoa 21, Milan 7
                      Moody, Rick kickoff 6 yards to the MILAN46, on-side kick, recovered by ALCOA on MILAN46.
Alcoa 1-10 at Milan46 ALCOA drive start at 06:32.
Alcoa 1-10 at Milan46 Toney, Jaron rush for 9 yards to the MILAN37 (Williamson, A.).
Alcoa 2-1 at Milan37 Tyson, Taharin rush for 12 yards to the MILAN25, 1ST DOWN ALCOA (Gilbert, J.).
Alcoa 1-10 at Milan25 Foster, Cameron rush for no gain to the MILAN25 (Williamson, A.).
Alcoa 2-10 at Milan25 Foster, Cameron rush for loss of 2 yards to the MILAN27 (Wise, Matt).
Alcoa 3-12 at Milan27 James, Chase pass complete to Robinson, Tyler for 10 yards to the MILAN17 (Adkisson, Tim).
Alcoa 4-2 at Milan17 Toney, Jaron rush for 4 yards to the MILAN13, 1ST DOWN ALCOA (Williamson, A.).
Alcoa 1-10 at Milan13 Tyson, Taharin rush for 3 yards to the MILAN10 (Williamson, A.; Hart, Hakim).
Alcoa 2-7
           at Milan10 Toney, Jaron rush for 3 yards to the MILAN7 (Milan, Trey).
Alcoa 3-4 at Milan07 Toney, Jaron rush for 7 yards to the MILANO, 1ST DOWN ALCOA, TOUCHDOWN, clock 01:23.
                      Thompson, Sam kick attempt good.
                      Alcoa 28, Milan 7
                      Thompson, Sam kickoff 46 yards to the MILAN14, out-of-bounds, PENALTY ALCOA illegal
procedure 5 yards to the ALCOA35, NO PLAY.
                                                    Drive: 9 plays, 46 yards, TOP 05:09
                      Thompson, Sam kickoff 56 yards to the MILAN9, Peoples, T. return 11 yards to the MILAN20
```

(Talent, Austin).
Milan 1-10 at Milan20 MILAN drive start at 01:23.

Milan 1-10 at Milan20 Coleman, Justin rush for 8 yards to the MILAN28 (Talent, Austin).

Milan 2-2 at Milan28 Coleman, Justin pass intercepted by Toney, Jalik at the MILAN42, Toney, Jalik return 0 yards to the MILAN42. Drive: 2 plays, 8 yards, TOP 00:52

Alcoa 1-10 at Milan42 ALCOA drive start at 00:31.

Alcoa 1-10 at Milan42 Tyson, Taharin rush for loss of 2 yards to the MILAN44 (Coleman, C.; Rogers, Cody).

Drive: 1 plays, minus 2 yards, TOP 01:24

Alcoa 28, Milan 7

4th Quarter

```
Alcoa 2-12 at Milan44 Start of 4th quarter, clock 12:00.
Alcoa 2-12 at Milan44 Foster, Cameron rush for 3 yards to the MILAN41 (Wilson, Ty; Gilbert, J.).
Alcoa 3-9 at Milan41 James, Chase pass incomplete to Thompson, Sam.
Alcoa 4-9 at Milan41 Thompson, Sam punt 33 yards to the MILAN8, Adkisson, Tim return 9 yards to the MILAN17
(Tyson, Taharin; Coffin, Georgio).
                      Drive: 3 plays, 1 yards, TOP 01:24
Milan 1-10 at Milan17 MILAN drive start at 11:07.
Milan 1-10 at Milan17 Coleman, Justin sacked for loss of 5 yards to the MILAN12 (Robinson, Tyler; Hodge, Jesse).
Milan 2-15 at Milan12 Gilbert, J. rush for loss of 1 yard to the MILAN11 (Womac, Adriane).
Milan 3-16 at Milan11 Coleman, Justin pass incomplete to Moore, Dominic (Talent, Austin).
Milan 4-16 at Milan11 Postoak, Luke punt 26 yards to the MILAN37, James, Chase return -2 yards to the MILAN39,
Cline, Daniel for 3 yards to the MILAN36 (Williamson, A.).
                      Drive: 3 plays, minus 6 yards, TOP 01:33
Alcoa 1-10 at Milan36 ALCOA drive start at 09:34, ALCOA ball on MILAN36.
Alcoa 1-10 at Milan36 Tyson, Taharin rush for 4 yards to the MILAN32 (Hart, Hakim).
Alcoa 2-6 at Milan32 Foster, Cameron rush for 2 yards to the MILAN30 (Rogers, Cody).
Alcoa 3-4 at Milan30 Foster, Cameron rush for no gain to the MILAN30 (Wilson, Ty).
Alcoa 4-4 at Milan30 Foster, Cameron rush for loss of 2 yards to the MILAN32 (Williamson, A.; Coleman, C.).
                      Drive: 4 plays, 4 yards, TOP 02:15
Milan 1-10 at Milan32 MILAN drive start at 07:19.
Milan 1-10 at Milan32 Gilbert, J. rush for loss of 2 yards to the MILAN30 (Hodge, Jesse; Herbert, D.).
Milan 2-12 at Milan30 Williamson, A. rush for 25 yards to the ALCOA45, 1ST DOWN MILAN (Talent, Austin).
Milan 1-10 at Alcoa45 Coleman, Justin rush for 6 yards to the ALCOA39 (Miles, Connor).
Milan 2-4 at Alcoa39 Williamson, A. rush for 23 yards to the ALCOA16, 1ST DOWN MILAN (Talent, Austin).
Milan 1-10 at Alcoa16 Coleman, Justin rush for 8 yards to the ALCOA8 (Talent, Austin).
Milan 2-2
           at Alcoa08 Bledsoe, Chris rush for 3 yards to the ALCOA5, 1ST DOWN MILAN (Burchfield, Jon).
Milan 1-G
           at Alcoa05 Coleman, Justin rush for 3 yards to the ALCOA2 (Robinson, Tyler; Burchfield, Jon).
Milan 2-G at Alcoa02 Coleman, Justin rush for 2 yards to the ALCOA0, TOUCHDOWN, clock 04:08.
                      Moody, Rick kick attempt good, PENALTY ALCOA personal foul 15 yards to the ALCOA45.
                      Alcoa 28, Milan 14
Milan 1-G at Alcoa45 1st and 10.
                      Drive: 8 plays, 68 yards, TOP 03:11
                      Moody, Rick kickoff 41 yards to the ALCOA4, out-of-bounds, ALCOA ball on ALCOA20.
Alcoa 1-10 at Alcoa20 ALCOA drive start at 04:08.
Alcoa 1-10 at Alcoa20 Toney, Jaron rush for 3 yards to the ALCOA23 (Williamson, A.).
Alcoa 2-7
          at Alcoa23 Tyson, Taharin rush for 2 yards to the ALCOA25 (Williamson, A.).
Alcoa 3-5
          at Alcoa25 Timeout Milan, clock 03:18.
Alcoa 3-5
           at Alcoa25 Toney, Jaron rush for 3 yards to the ALCOA28 (Hart, Hakim).
           at Alcoa28 PENALTY ALCOA false start 5 yards to the ALCOA23.
Alcoa 4-2
Alcoa 4-7 at Alcoa23 Thompson, Sam punt 32 yards to the MILAN45, fair catch by Adkisson, Tim.
                      Drive: 3 plays, 3 yards, TOP 01:05
Milan 1-10 at Milan45 MILAN drive start at 03:03.
Milan 1-10 at Milan45 Williamson, A. rush for 11 yards to the ALCOA44, 1ST DOWN MILAN (Robinson, Tyler).
Milan 1-10 at Alcoa44 Coleman, Justin rush for 8 yards to the ALCOA36 (Womac, Adriane).
Milan 2-2 at Alcoa36 Williamson, A. rush for 1 yard to the ALCOA35 (Kerr, Darwin; Hickman, Jeff).
           at Alcoa35 Coleman, Justin rush for 5 yards to the ALCOA30, 1ST DOWN MILAN (Herbert, D.).
Milan 1-10 at Alcoa30 PENALTY MILAN IS 5 yards to the ALCOA35.
Milan 1-15 at Alcoa35 Bledsoe, Chris rush for no gain to the ALCOA35 (Kerr, Darwin; Robinson, Tyler).
Milan 2-15 at Alcoa35 Coleman, Justin pass incomplete to Vandiver, Beau (Toney, Jalik), PENALTY MILAN ineligible
downfield on pass declined.
Milan 3-15 at Alcoa35 Coleman, Justin pass intercepted by Thompson, Sam at the ALCOA19, Thompson, Sam return 0
yards to the ALCOA19.
                      Drive: 7 plays, 20 yards, TOP 01:45
Alcoa 1-10 at Alcoa19 ALCOA drive start at 01:18.
Alcoa 1-10 at Alcoa19 Toney, Jaron rush for 3 yards to the ALCOA22 (Adkisson, Tim).
Alcoa 2-7 at Alcoa22 Foster, Cameron rush for 9 yards to the ALCOA31, 1ST DOWN ALCOA (Peoples, T.).
Alcoa 1-10 at Alcoa31 TEAM rush for loss of 2 yards to the ALCOA29.
Alcoa 2-12 at Alcoa29 End of game, clock 00:00.
                      Drive: 3 plays, 10 yards, TOP 01:18
```

FINAL SCORE Alcoa 28, Milan 14

Play Breakdown Summary

Play Breakdown Summary (Final) Alcoa vs Milan (Dec 5, 2008 at Murfreesboro, TN)


Alcoa vs iviliaii	(Dec 5, 2008 at Murireesboro, TN)
Alcoa RUN PASS Total OVERALL	Milan Down RUN PASS Total OVERALL
Alcoa Formation RUN PASS Total	### ### ##############################
Alcoa (Sorted by Play type) 1ST DOWN RUN (19 RUN, 2 PASS) 1-10 A20 #15 3 [] 1-10 M19 #15 4 [] 1-10 M20 #15 9 [] 1-9 M09 #15 4 [] 1-10 M46 #15 9 [] 1-10 A19 #15 3 [] 1-10 A19 #15 3 [] 1-10 A29 #2 3 [] 1-10 A29 #2 3 [] 1-10 M42 #2 9 [] 1-10 M36 #2 4 [] 1-10 M36 #2 4 [] 1-10 M44 #36 -1 [] 1-10 M25 #36 0 [] 1-10 A48 #8 2 []	1ST DOWN PASS 1-10 A45 #8 to # SACK [] 1-10 A41 #8 to # SACK []
1-10 M43 #8 2 [] 1-10 A38 #8 8 [] 1-10 A31 #TM -2 [] 2ND-SHORT RUN (6 RUN, 0 PASS) 2-1 M33 #15 13 [] 2-3 M03 #15 0 [] 2-1 M01 #15 0 [] 2-1 M37 #2 12 [] 2-1 M11 #2 -2 [] 2-2 A46 #36 0 []	2ND-MIDDIE DASS
2ND-MIDDLE RUN (2 RUN, 0 PASS) 2-5 M05 #15 -1 [] 2-6 M32 #36 2 [] 2ND-LONG RUN (11 RUN, 1 PASS) 2-17 A34 #15 -1 [] 2-7 M10 #15 3 [] 2-33 A34 #15 4 [] 2-7 A32 #15 6 [] 2-8 A50 #2 7 [] 2-7 A23 #2 2 [] 2-14 A41 #2 1 [] 2-11 M45 #3 7 [] 2-10 M25 #36 -2 [] 2-12 M44 #36 3 [] 2-7 A22 #36 9 []	2ND-LONG PASS 2-7 M27 #8 to #89 - []
3RD-SHORT RUN (4 RUN, 0 PASS) 3-1 A38 #15 3 []	3RD-SHORT PASS

```
3-1 M43 #15 1 [
3-2 A46 #15 11 [
3-1 M01 #8 1 [
                     1
3RD-MIDDLE RUN (5 RUN, 0 PASS)
                                                              3RD-MIDDLE PASS
3-4 M38 #15 8 [ ]
3-3 M03 #15
            0 [
3-4 M07 #15 7 [
3-4 M30 #36 0 [
3-3 M13 #8
            4 [
3RD-LONG RUN (2 RUN, 4 PASS)
                                                              3RD-LONG PASS
                                                              3-18 A33 #8 to #3 - [
3-9 M41 #8 to #3 - [
3-12 M27 #8 to #89 10 [
3-5 A25 #15 3 [ ]
3-7 M27 #15 3 [
                                                                                            1
                                                                                            1
                                                              3-13 A42 #8 to # SACK [
4TH DOWN RUN (2 RUN, 2 PASS)
                                                              4TH DOWN PASS
            4 [
4-2 M17 #15
                                                              4-4 M24 #8 to #3
                                                                                    5 [
                                                              4-3 M03 #15 to #89
4-4 M30 #36 -2 [
                                                                                    3 [
                                                                                            ]
Milan (Sorted by Play type)
1ST DOWN RUN (15 RUN, 1 PASS)
                                                              1ST DOWN PASS
1-10 M18 #16 4 [ ]
                                                              1-10 M17 #16 to # SACK [
1-10 A16 #16 8 [
1-10 M20 #16 8 [
1-5 A05 #16 3 [
1-10 A45 #16 6 [
1-10 A44 #16 8 [
1-10 M26 #19
             4 [
1-10 M45 #19 11 [
1-10 M36 #29
             1 [
1-10 M32 #29 -2 [
            1 [
1-10 M31 #29
1-10 M27 #29 2 [
1-15 A35 #38 0 [
1-10 M40 #5
            ] 0
1-10 M20 #7
            0 [
2ND-SHORT RUN (3 RUN, 1 PASS)
                                                              2ND-SHORT PASS
2-2 A02 #16 2 [ ]
                                                              2-2 M28 #16 to #9 INT [ ]
2-2 A36 #19 1 [
                     1
2-2 A08 #38 3 [
2ND-MIDDLE RUN (2 RUN, 0 PASS)
                                                              2ND-MIDDLE PASS
2-4 A39 #19 23 [ ]
2-6 M22 #7 -4 [ ]
2ND-LONG RUN (4 RUN, 4 PASS)
                                                              2ND-LONG PASS
2-12 M30 #19 25 [
                                                              2-15 A35 #16 to #24
                                                                                   - [
2-15 M12 #29 -1 [
                                                              2-8 M29 #16 to #24
                                                                                           ]
                                                                                  1 [
2-9 M37 #29 2 [
                                                              2-10 M40 #16 to #7
                                                                                            ]
                    ]
2-9 M32 #7 13 [
                                                              2-10 M20 #16 to #7
                                                                                    - [
3RD-SHORT RUN (1 RUN, 0 PASS)
                                                              3RD-SHORT PASS
3-1 A35 #16 5 [ ]
3RD-MIDDLE RUN (0 RUN, 0 PASS)
                                                              3RD-MIDDLE PASS
3RD-LONG RUN (1 RUN, 6 PASS)
3-8 M29 #16 7 [ ]
                                                              3RD-LONG PASS
                                                              3-7 M39 #16 to #19
                                                                                  - [
                                                              3-10 M20 #16 to #24
                                                              3-15 A35 #16 to #3
                                                                                   INT [
                                                              3-9 M41 #16 to #5
                                                                                   - [
                                                                                            ]
                                                              3-16 M11 #16 to #5
                                                                                    - [
                                                                                            1
                                                                                   3 [
                                                              3-10 M18 #16 to #7
4TH DOWN RUN (1 RUN, 0 PASS)
                                                              4TH DOWN PASS
4-1 M36 #16 4 [ ]
```

2007 Class 2A Football Playoffs

November 9 - December 7, 2007





Notes:

Scoring Summary

Scoring Summary (Final)
2007 Blue Cross Bowl
Goodpasture vs Alcoa (Dec 7, 2007 at Murfreesboro, TN)

Goodpasture (13-2) vs. Alcoa (14-1)

Date: Dec 7, 2007 Site: Murfreesboro, TN Stadium: Floyd

Attendance:

 Score by Quarters
 1
 2
 3
 4
 Score

 ---- - - - - -

 Goodpasture
 0
 0
 3
 0
 3

 Alcoa
 13
 8
 7
 7
 35

Scoring Summary:

1st 07:38 AHS - Robinson, Tyler 14 yd pass from Cobb, Randall (Brodus, Derrick kick)

10 plays, 62 yards, TOP 4:22, GHS 0 - AHS 7
05:27 AHS - Cobb, Randall 2 yd run (Brodus, Derrick kick failed)

4 plays, 11 yards, TOP 2:00, GHS 0 - AHS 13
2nd 07:10 AHS - Cobb, Randall 4 yd run (Cobb, Randall rush)

11 plays, 92 yards, TOP 4:40, GHS 0 - AHS 21
3rd 09:22 AHS - Hodge, Troy 10 yd run (Brodus, Derrick kick)

2 plays, 13 yards, TOP 0:44, GHS 0 - AHS 28
01:41 GHS - Nabors, Glenn 27 yd field goal

16 plays, 70 yards, TOP 7:41, GHS 3 - AHS 28
4th 06:27 AHS - Hodge, Troy 2 yd run (Brodus, Derrick kick)

17 plays, 88 yards, TOP 7:14, GHS 3 - AHS 35

Kickoff time: 7:06 PM End of Game: 9:31 Total elapsed time: 2:25 Officials: Referee: Richard Hensley; Umpire: Danny Baylor; Linesman: Tom Collins; Line judge: John Hansel; Back judge: Robert Putnam; Field judge: ECO James Davis; Scorer: Layman/Morris;

Temperature: 44 Wind: SSE 4mph Weather: Mostly Cloudy

Offensive MVP: Randall Cobb (Alcoa)
Defensive MVP: Tyler Robinson (Alcoa)

Team Statistics

	GHS	AHS
FIRST DOWNS	13	21
Rushing	7	18
Passing	5	2
Penalty	1	1
NET YARDS RUSHING	115	273
Rushing Attempts	38	50
Average Per Rush	3.0	5.5
Rushing Touchdowns	0	4
Yards Gained Rushing	141	277
Yards Lost Rushing	26	4
NET YARDS PASSING	54	44
Completions-Attempts-Int	6-14-1	4-8-0
Average Per Attempt	3.9	5.5
Average Per Completion	9.0	11.0
Passing Touchdowns	0	1
TOTAL OFFENSE YARDS	169	317
Total offense plays	52	_ 58
Average Gain Per Play	3.2	5.5
Fumbles: Number-Lost	1-1	0-0
Penalties: Number-Yards	5-32	5-55
PUNTS-YARDS	2-55	1-36
Average Yards Per Punt Net Yards Per Punt	27.5	36.0
Inside 20	26.0 1	8.0
50+ Yards	0	0
Touchbacks	0	0
Fair catch	0	0
KICKOFFS-YARDS	2-72	6-352
Average Yards Per Kickoff	36.0	58.7
Net Yards Per Kickoff	30.0	42.0
Touchbacks	0	4
Punt returns: Number-Yards-TD.	1-28-0	1-3-0
Average Per Return	28.0	3.0
Kickoff returns: Number-Yds-TD	1-20-0	1-12-0
Average Per Return	20.0	12.0
Interceptions: Number-Yds-TD	0 - 0 - 0	1-29-0
Fumble Returns: Number-Yds-TD.	0 - 0 - 0	0 - 0 - 0
Miscellaneous Yards	0	0
Possession Time	20:47	31:13
1st Quarter	5:38	6:22
2nd Quarter	4:20	7:40
3rd Quarter	9:35	2:25
4th Quarter	1:14	10:46
Third-Down Conversions	8 of 14	8 of 11
Fourth-Down Conversions	1 of 2	2 of 2
Red-Zone Scores-Chances	1-2	5-6
Sacks By: Number-Yards	1-2	1-4
PAT Kicks	0-0	3-4
Field Goals	1-1	0-0

Individual Statistics

Individual Statistics (Final)
2007 Blue Cross Bowl
Goodpasture vs Alcoa (Dec 7, 2007 at Murfreesboro, TN)

Alcoa

Goodpasture

Rushing	No	Gain	Los	ss 1	Net	TD	Lq	Av	7 q	Rushing	No	Gair	ı Lo	oss	Net	TE) Lq	εA	rq
																			-
Gillaspie, A.		36		0	36					Cobb, Randall		130		3	127		18		
Mayes, Tracy	10	40		9	31					Hodge, Troy				0	74		10	5.	
Cunningham, B.	8	27		1	26 21					Toney, Jaron				0	39		15		
Goodloe, Thomas Mahan, Whit	4 4	21 12		0 4						Tyson, Taharin		25		0 1	∠5 8		8		
•	_	5		2						Warren, Darryl				_					
Rogan, Michael Hambrick, John	3	0		∠ 10 -						Totals	50	277		4	273	4	: 18	5.	. 5
Totals		141		26 :						Passing	λ +-	t-Cmr	_ T,	_+ V	4e T	пτ	ona	Ga.	ıle
IOCAIS	30	141	2	20 .	113	U	TO	٥.	. 0			_							
Passing										Cobb, Randall		8-4-	0		44	1	25		1
										Totals		8-4-	0		44	1	25		1
Mahan, Whit Totals		4-6-1 4-6-1			4 0 4 0		15 15		1	Receiving	N	o. Y	ds	T	D Lo	ng			
Receiving	No	v	de.	תיד	Lon	ď				Hodge, Troy		 1	25		 0	 25			
						-				Robinson, Tyle					1				
Hambrick, John		4	3.4	0	1	3				Thompson, Sam					0				
		1			1					Tyson, Taharin					0				
Cunningham, B.		1	5	0	_					Totals		4	44			25			
Totals		6 !	54	0						100012		-			_				
										Punting	N	o. Y	ds	A ⁻	vg L	ong	In:	20	TB
Punting	No	. Y	ds	Avg	g Lo	ng	In2	20	TB										
										Thompson, Sam						36		0	0
Rushing, Andrew						28		1	0	Totals		1	36	36	. 0	36	,	0	0
Totals		2	55	27.	5	28		1	0			_							
	_		_			_				-11		Punts			koff				-
All Returns		unts Yds.1		Kicko					_	All Returns	МО	.Yds.	ьg	NO.	ras.	ьg	NO.	as.	ьg
										Thompson, Sam	0	0	0	0	0	0	1	29	29
Lovell, Tyler	0	0	0	1 2	20 2	0	0	0	0	Cobb, Randall	1	3	3	1	12	12	0	0	0
Mayes, Tracy	1	28	28	0	0	0	0	0	0	Totals			3	1	12	12	1	29	29
Totals		28		1 2	20 2	0	0	0	0										
Field goal atter	mpts									Field goal att	_							_	
	_							-											
Nabors, Glenn	3rd	01:	41	27	yds	- G	lood	i		Kickoffs	N	o. Y	ds	TB	OB		Avg		
Kickoffs	No	. Y	ds	тв	ОВ	A	vg			Brodus, Derric	 k	6 3	52	4	1	5	8.7		

FUMBLES: Goodpasture-Mayes, Tracy 1-1. Alcoa-None.

Nabors, Glenn 2 72 0 0 36.0

Drive Chart

Drive Chart (Final)
2007 Blue Cross Bowl
Goodpasture vs Alcoa (Dec 7, 2007 at Murfreesboro, TN)

Drive Started							Drive 1				
Team	Qtr	Spot	Time	Obtai	ned	_	Time			Pl-Yds	
GHS	1st	G20	07:38	Kicko:	 ff	G11			е	19	0:11
GHS	1st	G35	05:27	Kicko:	Εf	A07	11:50	Downs		16-58	5:37#
GHS	2nd		07:10	Kicko:			03:00	Punt		9-42	4:10
GHS	3rd	G20	12:00	Kicko:	Εf	G32				n 5-12	
GHS	3rd	G20	01:41	Kicko:	Εf	A10	01:41	*FIELD	GOAL	16-70	0:00#
GHS	4th	G24	06:27	Kicko:	ff	G20	05:13	Punt		34	1:14
AHS	1st	A38	12:00	Kicko:			07:38				
AHS	1st	G11	07:27	Fumble	9	G00	05:27	*TOUCH	DOWN	4-11	2:00#
AHS			11:50	Downs		G00	07:10	*TOUCH	DOWN	11-92	
AHS	2nd	A10	03:00	Punt		A27		Punt		5-17	2:15
AHS	2nd	A40	00:45	Punt		A40	00:00	End o	f half	3-0	12:45
AHS	3rd	G13	10:06	Inter	ception	1 G00	09:22	*TOUCH	DOWN	2-13	0:44#
AHS	3rd	A12	01:41	Kicko:	Ε£	G00	06:27			17-88	
AHS	4th	G44	05:13	Punt		G28	00:00	End o	f half	9-16	5:13#
GHS				1st			4th		2nd		
				Qtr					Half		
Time of											
3rd Down				4/5			0/1	5/8	3/6	8/14	
Avg Fiel							G24		G21	G23	
4th Down	Con	versi	ons	0/0	0/1	1/1	0/0	0/1	1/1	1/2	
AHS				1st	2nd	3rd	4th	1st	2nd		
				Qtr	Qtr	Qtr	Qtr	Half	Half	Total	
Time of	posse	essio	n	06:22	07:40	2:25	10:46	14:02	13:11	27:13	_ _
3rd Down							4/5				
Avg Fiel	d Pos	sitio	n	G37	A19	A49	G44		G49	A42	
4th Down	Con	versi	ons	1/1	0/0	0/0	1/1	1/1	1/1	2/2	

Drive Chart (By Quarter)

		Drive S	tarted]	Drive B	Ended	Cons	umed
Team	Qtr Spo	t Time	Obtained	Spot	Time	How Lost	Pl-Yds	TOP
AHS	1st A38	12:00	Kickoff	G00	07:38	*TOUCHDOWN	10-62	4:22#
GHS	1st G20	07:38	Kickoff	G11	07:27	Fumble	19	0:11
AHS	1st G11	07:27	Fumble	G00	05:27	*TOUCHDOWN	4-11	2:00#
GHS	1st G35	05:27	Kickoff	A07	11:50	Downs	16-58	5:37#
AHS	2nd A08	11:50	Downs	G00	07:10	*TOUCHDOWN	11-92	4:40#
GHS	2nd G20		Kickoff	A38	03:00	Punt	9-42	4:10
AHS	2nd A10	03:00	Punt	A30 A27	00:45	Punt	5-17	2:15
AHS	2nd A10 2nd A40		Punt	A40	00:00		3-17	12:45
Ans	2110 A40	00.45	Pullt	A40	00.00	End of half	3-0	12.45
GHS	3rd G20	12:00	Kickoff	G32	10:06	Interception	5-12	1:54
AHS	3rd G13	10:06	Interception	G00	09:22	*TOUCHDOWN	2-13	0:44#
GHS	3rd G20	09:22	Kickoff	A10	01:41	*FIELD GOAL	16-70	7:41#
AHS	3rd A12	01:41	Kickoff	G00	06:27	*TOUCHDOWN	17-88	7:14#
~~	4.1 ~0.4	06.05	' 1 55	~~~	05.10		2 4	1.14
GHS	4th G24		Kickoff	G20	05:13	Punt	34	1:14
AHS	4th G44	05:13	Punt	G28	00:00	End of half	9-16	5:13#

Defensive Statistics

Defensive Statistics (Final)
2007 Blue Cross Bowl
Goodpasture vs Alcoa (Dec 7, 2007 at Murfreesboro, TN)

Goodpasture ## Player	Solo	Ast	Tot	TFL/Yds	FF	FR-Yd	Intc	BrUp	Blkd	Sack/Yds	QН
30 Gillaspie, A.	14	1	15								•
24 Cunningham, B.	6		6	•		•				•	
22 Mayes, Tracy	6		6								
45 Harris, William	n 5		5								
5 Lovell, Tyler	3	1	4	0.5/1						0.5/1	
4 Goodloe, Thomas	2	2	4	1.0/1		•				•	
9 Rogan, Michael	3		3	•		•				•	
77 Emebunor, W.	2	1	3	1.0/1			•				
55 Meador, Eric	2	1	3								
61 Griggs, Chase	1	1	2	0.5/1		•				0.5/1	
32 Dawson, S.	1	1	2	•		•				•	
44 Oubre, Justin	•	2	2	•		•				•	
75 Kelley, Nathan	1		1	•	٠	•	•		•	•	•
Alcoa											
## Player	Solo	Ast	Tot	TFL/Yds	FF	FR-Yd	Intc	BrUp	Blkd	Sack/Yds	QH
	Solo 	Ast 	Tot 9	TFL/Yds 	FF 	FR-Yd	Intc 	BrUp 	Blkd 	Sack/Yds 	QН
## Player	9	Ast 			FF .	FR-Yd 	Intc	BrUp	Blkd	Sack/Yds 1.0/4	ОН
## Player 	9	Ast	9	1.0/10		FR-Yd 	Intc 	- -	Blkd 	·	OH
## Player	9	•	9 6	1.0/10		FR-Yd	Intc	· · ·	Blkd 	·	OH
## Player	9 5 6 5	•	9 6 6	1.0/10		FR-Yd 	Intc	· · ·	Blkd	·	OH
## Player 28 Herbert, D. 89 Robinson, Tyler 54 Miles, Connor 21 Hodge, Troy	9 6 5 4	•	9 6 6 4	1.0/10		FR-Yd	Intc	· · ·	Blkd	·	QH
## Player 28 Herbert, D. 89 Robinson, Tyler 54 Miles, Connor 21 Hodge, Troy 55 Coulter, Seth	9 6 5 4 4	1	9 6 6 4 4	1.0/10		FR-Yd	Intc		Blkd	·	QH
## Player 28 Herbert, D. 89 Robinson, Tyler 54 Miles, Connor 21 Hodge, Troy 55 Coulter, Seth 8 James, Chase	9 6 5 4 4 3	1	9 6 6 4 4	1.0/10		FR-Yd 	· · · · · ·	1	Blkd	·	QH
## Player 28 Herbert, D. 89 Robinson, Tyler 54 Miles, Connor 21 Hodge, Troy 55 Coulter, Seth 8 James, Chase 3 Thompson, Sam	9 6 5 4 4 3 3	1	9 6 6 4 4 4	1.0/10			· · · · · ·	1	Blkd 	·	QH
## Player 28 Herbert, D. 89 Robinson, Tyler 54 Miles, Connor 21 Hodge, Troy 55 Coulter, Seth 8 James, Chase 3 Thompson, Sam 7 Cobb, Randall	9 6 5 4 4 3 3	1	9 6 6 4 4 4 4 3	1.0/10 3.0/7			· · · · · ·	1	Blkd	·	QH
## Player 28 Herbert, D. 89 Robinson, Tyler 54 Miles, Connor 21 Hodge, Troy 55 Coulter, Seth 8 James, Chase 3 Thompson, Sam 7 Cobb, Randall 86 Dossett, Josh	9 6 5 4 4 3 3 2	1	9 6 6 4 4 4 4 3 2	1.0/10 3.0/7			· · · · · ·	1	Blkd	·	QH
## Player 28 Herbert, D. 89 Robinson, Tyler 54 Miles, Connor 21 Hodge, Troy 55 Coulter, Seth 8 James, Chase 3 Thompson, Sam 7 Cobb, Randall 86 Dossett, Josh 15 Toney, Jaron	9 6 5 4 4 3 3 2 2	1	9 6 6 4 4 4 4 3 2	1.0/10 3.0/7			· · · · · ·	1	Blkd	·	QH
## Player 28 Herbert, D. 89 Robinson, Tyler 54 Miles, Connor 21 Hodge, Troy 55 Coulter, Seth 8 James, Chase 3 Thompson, Sam 7 Cobb, Randall 86 Dossett, Josh 15 Toney, Jaron 52 Hickman, Jeff	9 6 5 4 4 3 3 2 2 1 1	1	9 6 6 4 4 4 4 3 2 1	1.0/10 3.0/7			· · · · · ·	1	Blkd	·	QH

Participation Report

Participation Report (Final)
2007 Blue Cross Bowl
Goodpasture vs Alcoa (Dec 7, 2007 at Murfreesboro, TN)

Goodpasture: 4-Goodloe, Thomas, 5-Lovell, Tyler, 9-Rogan, Michael, 12-Mahan, Whit, 17-Hambrick, John, 22-Mayes, Tracy,

24-Cunningham, B., 30-Gillaspie, A., 32-Dawson, S., 44-Oubre, Justin, 45-Harris, William, 46-Nabors, Glenn, 52-Rushing, Andrew,

55-Meador, Eric, 61-Griggs, Chase, 75-Kelley, Nathan, 77-Emebunor, W., 81-Cripps, Turner.

Alcoa: 1-Warren, Darryl, 2-Tyson, Taharin, 3-Thompson, Sam, 7-Cobb, Randall, 8-James, Chase, 9-Toney, Jalik, 15-Toney, Jaron,

21-Hodge, Troy, 28-Herbert, D., 30-Brodus, Derrick, 36-Foster, Cameron, 52-Hickman, Jeff, 54-Miles, Connor, 55-Coulter, Seth,

65-Kincannon, Josh, 86-Dossett, Josh, 89-Robinson, Tyler.

Box Score

Box Score (Final)
Goodpasture vs Alcoa (Dec 7, 2007 at Murfreesboro, TN)

```
      Score by Quarters
      1
      2
      3
      4
      Score

      ------
      --
      --
      --
      --

      Goodpasture
      0
      0
      3
      0
      -
      3
      Record: (13-2)

      Alcoa
      13
      8
      7
      7
      -
      35
      Record: (14-1)
```

Scoring Summary:

1st 07:38 AHS - Robinson, Tyler 14 yd pass from Cobb, Randall (Brodus, Derrick kick), 10-62 4:22, GHS
0 - AHS 7
05:27 AHS - Cobb, Randall 2 yd run (Brodus, Derrick kick failed), 4-11 2:00, GHS 0 - AHS 13
2nd 07:10 AHS - Cobb, Randall 4 yd run (Cobb, Randall rush), 11-92 4:40, GHS 0 - AHS 21
3rd 09:22 AHS - Hodge, Troy 10 yd run (Brodus, Derrick kick), 2-13 0:44, GHS 0 - AHS 28
01:41 GHS - Nabors, Glenn 27 yd field goal, 16-70 7:41, GHS 3 - AHS 28
4th 06:27 AHS - Hodge, Troy 2 yd run (Brodus, Derrick kick), 17-88 7:14, GHS 3 - AHS 35

	GHS	AHS
FIRST DOWNS	13	21
RUSHES-YARDS (NET)	38-115	50-273
PASSING YDS (NET)	54	44
Passes Att-Comp-Int	14-6-1	8-4-0
TOTAL OFFENSE PLAYS-YARDS	52-169	58-317
Fumble Returns-Yards	0-0	0-0
Punt Returns-Yards	1-28	1-3
Kickoff Returns-Yards	1-20	1-12
Interception Returns-Yards	0 - 0	1-29
Punts (Number-Avg)	2-27.5	1-36.0
Fumbles-Lost	1-1	0-0
Penalties-Yards	5-32	5-55
Possession Time	20:47	27:13
Third-Down Conversions	8 of 14	8 of 11
Fourth-Down Conversions	1 of 2	2 of 2
Red-Zone Scores-Chances	1-2	5-6
Sacks By: Number-Yards	1-2	1-4

RUSHING: Goodpasture-Gillaspie, A. 8-36; Mayes, Tracy 10-31; Cunningham, B. 8-26; Goodloe, Thomas 4-21; Mahan, Whit 4-8; Rogan, Michael 3-3; Hambrick, John 1-minus 10. Alcoa-Cobb, Randall 18-127; Hodge, Troy 14-74; Toney, Jaron 8-39; Tyson, Taharin 5-25; Warren, Darryl 5-8.

PASSING: Goodpasture-Mahan, Whit 6-14-1-54. Alcoa-Cobb, Randall 4-8-0-44.

RECEIVING: Goodpasture-Hambrick, John 4-34; Cripps, Turner 1-15; Cunningham, B. 1-5. Alcoa-Hodge, Troy 1-25; Robinson, Tyler 1-14; Thompson, Sam 1-3; Tyson, Taharin 1-2.

INTERCEPTIONS: Goodpasture-None. Alcoa-Thompson, Sam 1-29.

FUMBLES: Goodpasture-Mayes, Tracy 1-1. Alcoa-None.

Stadium: Floyd

Kickoff time: 7:06 PM End of Game: 9:31 Total elapsed time: 2:25

Officials: Referee: Richard Hensley; Umpire: Danny Baylor; Linesman: Tom Collins;

Line judge: John Hansel; Back judge: Robert Putnam; Field judge: ECO James Davis;

Scorer: Layman/Morris;

Temperature: 44 Wind: SSE 4mph Weather: Mostly Cloudy

Offensive MVP: Randall Cobb (Alcoa) Defensive MVP: Tyler Robinson (Alcoa) Goodpasture vs Alcoa (Dec 7, 2007 at Murfreesboro, TN)

SACKS (UA-A): Goodpasture-Lovell, Tyler 0-1; Griggs, Chase 0-1. Alcoa-Robinson, Tyler 1-0.

TACKLES (UA-A): Goodpasture-Gillaspie, A. 14-1; Cunningham, B. 6-0; Mayes, Tracy 6-0; Harris, William 5-0; Lovell, Tyler 3-1; Goodloe, Thomas 2-2; Rogan, Michael 3-0; Emebunor, W. 2-1; Meador, Eric 2-1; Griggs, Chase 1-1; Dawson, S. 1-1; Oubre, Justin 0-2; Kelley, Nathan 1-0. Alcoa-Herbert, D. 9-0; Robinson, Tyler 6-0; Miles, Connor 5-1; Hodge, Troy 4-0; Coulter, Seth 4-0; James, Chase 3-1; Thompson, Sam 3-1; Cobb, Randall 2-1; Dossett, Josh 2-0; Toney, Jaron 1-0; Hickman, Jeff 1-0; Foster, Cameron 1-0; Toney, Jalik 1-0; Kincannon, Josh 1-0.

Player participation:

Goodpasture: 4-Goodloe, Thomas, 5-Lovell, Tyler, 9-Rogan, Michael, 12-Mahan, Whit, 17-Hambrick, John, 22-Mayes, Tracy,

24-Cunningham, B., 30-Gillaspie, A., 32-Dawson, S., 44-Oubre, Justin, 45-Harris, William, 46-Nabors, Glenn, 52-Rushing, Andrew,

55-Meador, Eric, 61-Griggs, Chase, 75-Kelley, Nathan, 77-Emebunor, W., 81-Cripps, Turner.

Alcoa: 1-Warren, Darryl, 2-Tyson, Taharin, 3-Thompson, Sam, 7-Cobb, Randall, 8-James, Chase, 9-Toney, Jalik, 15-Toney, Jaron,

21-Hodge, Troy, 28-Herbert, D., 30-Brodus, Derrick, 36-Foster, Cameron, 52-Hickman, Jeff, 54-Miles, Connor, 55-Coulter, Seth,

65-Kincannon, Josh, 86-Dossett, Josh, 89-Robinson, Tyler.

Play-by-Play Summary (1st Quarter)

```
Nabors, Glenn kickoff 22 yards to the AHS38, fair catch by Warren, Darryl.
     A 1-10 A38
                 Hodge, Troy rush for 8 yards to the AHS46 (Gillaspie, A.).
                  Cobb, Randall rush for 8 yards to the GHS46, 1ST DOWN AHS (Gillaspie, A.).
     A 2-2 A46
     A 1-10 G46
                 Hodge, Troy rush for 8 yards to the GHS38 (Gillaspie, A.).
     A 2-2 G38
                  Cobb, Randall sacked for loss of 2 yards to the GHS40 (Griggs,
                  Chase; Lovell, Tyler).
     A 3-4 G40
                  Hodge, Troy rush for 9 yards to the GHS31, 1ST DOWN AHS (Cunningham, B.).
     A 1-10 G31
                  Tyson, Taharin rush for 3 yards to the GHS28 (Meador, Eric).
     A 2-7 G28
                  Hodge, Troy rush for 3 yards to the GHS25 (Goodloe, Thomas).
                  Cobb, Randall rush for 13 yards to the GHS12 (Mayes, Tracy), PENALTY
     A 3-4 G25
                  AHS holding 10 yards to the GHS22.
     A 3-1 G22
                  3rd and 1.
     A 3-1 G22
                  Timeout Alcoa, clock 08:15.
     A 3-1 G22
                  Hodge, Troy rush for 8 yards to the GHS14, 1ST DOWN AHS (Meador, Eric).
     A 1-10 G14
                  Timeout Alcoa, clock 07:43.
                  Cobb, Randall pass complete to Robinson, Tyler for 14 yards to the GHSO,
     A 1-10 G14
                  1ST DOWN AHS, TOUCHDOWN, clock 07:38.
                  Brodus, Derrick kick attempt good.
                                   GOODPASTURE 0, ALCOA 7
                                   ----- 10 plays, 62 yards, TOP 04:22 -----
                  Brodus, Derrick kickoff 60 yards to the GHSO, touchback.
 G 1-10 G20
              GOODPASTURE drive start at 07:38.
 G 1-10 G20
             Mayes, Tracy rush to the GHS18, fumble forced by Robinson, Tyler, fumble by
             Mayes, Tracy recovered by AHS Dossett, Josh at GHS11.
----- 1 plays, minus 9 yards, TOP 00:11 -----
     A 1-10 G11
                  ALCOA drive start at 07:27.
     A 1-10 G11
                 Hodge, Troy rush for 3 yards to the GHS8 (Rogan, Michael).
     A 2-7 G08
                 Cobb, Randall rush for loss of 1 yard to the GHS9 (Goodloe, Thomas).
     A 3-8 G09
                 Hodge, Troy rush for 7 yards to the GHS2 (Kelley, Nathan).
     A 4-1 G02
                 Cobb, Randall rush for 2 yards to the GHSO, 1ST DOWN AHS,
                  TOUCHDOWN, clock 05:27.
                  Brodus, Derrick kick attempt failed.
                                  GOODPASTURE 0, ALCOA 13
                                  ----- 4 plays, 11 yards, TOP 02:00 -----
                  Brodus, Derrick kickoff 56 yards to the GHS4, out-of-bounds, GHS ball on
                  GHS35.
 G 1-10 G35
              GOODPASTURE drive start at 05:27.
 G 1-10 G35
              Gillaspie, A. rush for 1 yard to the GHS36 (Coulter, Seth).
 G 2-9 G36
              Mayes, Tracy rush for 1 yard to the GHS37 (Herbert, D.).
 G 3-8 G37
              Mahan, Whit pass complete to Hambrick, John for 9 yards to the GHS46, 1ST
              DOWN GHS (Thompson, Sam; James, Chase).
 G 1-10 G46
              Cunningham, B. rush for 1 yard to the GHS47 (Hodge, Troy).
 G 2-9 G47
              Mahan, Whit rush for 2 yards to the GHS49.
 G 3-7 G49
              Mahan, Whit pass complete to Cripps, Turner for 15 yards to the AHS36,
              1ST DOWN GHS (James, Chase).
 G 1-10 A36
              Gillaspie, A. rush for 3 yards to the AHS33 (Dossett, Josh).
 G 2-7 A33
              Mayes, Tracy rush for 4 yards to the AHS29 (Thompson, Sam).
 G 3-3 A29
              Rogan, Michael rush for 5 yards to the AHS24, 1ST DOWN GHS (Robinson, Tyler).
 G 1-10 A24
              Mayes, Tracy rush for 4 yards to the AHS20 (Miles, Connor).
 G 2-6 A20
              Mahan, Whit pass incomplete to Gillaspie, A..
 G 3-6 A20
              Mahan, Whit pass complete to Hambrick, John for 7 yards to the AHS13, 1ST
              DOWN GHS (Toney, Jalik).
 G 1-10 A13
              Gillaspie, A. rush for 3 yards to the AHS10 (Hodge, Troy).
 G 2-7 A10
              Mayes, Tracy rush for 5 yards to the AHS5 (Hickman, Jeff).
 G 3-2 A05
              Rogan, Michael rush for no gain to the AHS5 (Miles, Connor).
                                  ==END OF 1st QUARTER===
```

GOODPASTURE 0, ALCOA 13

Play-by-Play Summary (2nd quarter)

```
G 4-2 A05
              Start of 2nd quarter, clock 12:00.
             Rogan, Michael rush for loss of 2 yards to the AHS7 (Dossett, Josh).
 G 4-2 A05
 ------ 16 plays, 58 yards, TOP 05:37 ------
     A 1-10 A07
                  ALCOA drive start at 11:50.
     A 1-10 A07
                  AHS ball on AHS8.
     A 1-10 A08
                  Toney, Jaron rush for 1 yard to the AHS9 (Harris, William).
     A 2-9 A09
                  Cobb, Randall pass incomplete to Thompson, Sam.
     A 3-9 A09
                  Cobb, Randall rush for 11 yards to the AHS20, 1ST DOWN AHS (Lovell, Tyler).
     A 1-10 A20
                  Toney, Jaron rush for 3 yards to the AHS23 (Lovell, Tyler).
                  Cobb, Randall rush for 16 yards to the AHS39, 1ST DOWN AHS (Gillaspie, A.).
     A 2-7 A23
                  Tyson, Taharin rush for 6 yards to the AHS45 (Emebunor, W.).
     A 1-10 A39
     A 2-4 A45
                  Cobb, Randall rush for 16 yards to the GHS39, 1ST DOWN AHS
                  (Mayes, Tracy).
     A 1-10 G39
                  Toney, Jaron rush for 15 yards to the GHS24, 1ST DOWN AHS (Mayes,
                  Tracy), PENALTY GHS face mask 12 yards to the GHS12, 1ST DOWN AHS.
     A 1-10 G12
                  1st and 10.
     A 1-10 G12
                  Cobb, Randall rush for 5 yards to the GHS7 (Gillaspie, A.).
     A 2-5 G07
                  Hodge, Troy rush for 3 yards to the GHS4 (Gillaspie, A.).
     A 3-2 G04
                  Cobb, Randall rush for 4 yards to the GHSO, 1ST DOWN AHS,
                  TOUCHDOWN, clock 07:10.
                  Cobb, Randall rush attempt good.
                                  _____
                                   GOODPASTURE 0, ALCOA 21
                                   _____
----- 11 plays, 92 yards, TOP 04:40 ------
                  Brodus, Derrick kickoff 60 yards to the GHSO, touchback.
 G 1-10 G20
              GOODPASTURE drive start at 07:10.
 G 1-10 G20
              Goodloe, Thomas rush for 16 yards to the GHS36, 1ST DOWN GHS (Toney, Jaron).
 G 1-10 G36
              Cunningham, B. rush for 8 yards to the GHS44 (Thompson, Sam).
 G 2-2 G44
              Goodloe, Thomas rush for 1 yard to the {\tt GHS45} (Coulter, Seth).
 G 3-1 G45
              Cunningham, B. rush for 1 yard to the GHS46, 1ST DOWN GHS (Hodge,
 G 1-10 G46
              Mahan, Whit pass incomplete to Hambrick, John, PENALTY GHS illegal
              formation 5 yards to the GHS41, NO PLAY.
 G 1-15 G41
              Cunningham, B. rush for 11 yards to the AHS48 (Miles, Connor).
 G 2-4 A48
              Mayes, Tracy rush for 8 yards to the AHS40, 1ST DOWN GHS (James, Chase).
 G 1-10 A40
             Cunningham, B. rush for 4 yards to the AHS36 (Coulter, Seth).
             Goodloe, Thomas rush for 3 yards to the AHS33 (Herbert, D.).
 G 2-6 A36
 G 3-3 A33
             PENALTY GHS delay of game 5 yards to the AHS38.
             Mahan, Whit pass incomplete to Goodloe, Thomas.
 G 3-8 A38
 G 4-8 A38
             Rushing, Andrew punt 28 yards to the AHS10, out-of-bounds.
 ----- 9 plays, 42 yards, TOP 04:10 ------
     A 1-10 A10
                  ALCOA drive start at 03:00.
     A 1-10 A10
                  Tyson, Taharin rush for 8 yards to the AHS18 (Cunningham, B.).
     A 2-2 A18
                  Hodge, Troy rush for 5 yards to the AHS23, 1ST DOWN AHS (Mayes, Tracy).
     A 1-10 A23
                  Cobb, Randall pass incomplete to Thompson, Sam.
     A 2-10 A23
                  Cobb, Randall rush for 4 yards to the AHS27 (Goodloe, Thomas; Emebunor, W.).
                  Cobb, Randall pass incomplete to Robinson, Tyler.
     A 3-6 A27
     A 4-6 A27
                  Thompson, Sam punt 36 yards to the GHS37, Mayes, Tracy return 28 yards
                  to the AHS35 (Thompson, Sam).
----- 5 plays, 17 yards, TOP 02:15 -----
 G 1-10 A35
              GOODPASTURE drive start at 00:45.
 G 1-10 A35
              Mahan, Whit pass incomplete to Hambrick, John.
 G 2-10 A35
              Hambrick, John rush for loss of 10 yards to the AHS45 (Herbert, D.).
 G 3-20 A45
              Timeout Goodpasture, clock 00:26.
 G 3-20 A45
              Mahan, Whit pass complete to Cunningham, B. for 5 yards to the AHS40
              (Herbert, D.).
                                   ==END OF 2nd QUARTER===
```

==END OF 2nd QUARTER=== GOODPASTURE 0, ALCOA 21

Play-by-Play Summary (3rd quarter)

```
G 4-15 A40
              End of half, clock 00:00, start of 3rd quarter, clock 12:00.
 G 4-15 A40
              Start of 3rd quarter, clock 12:00.
 G 4-15 A40
            AHS ball on AHS40.
----- 3 plays, 0 yards, TOP 12:45 -----
                  Brodus, Derrick kickoff 60 yards to the GHSO, touchback.
 G 1-10 G20
             GOODPASTURE drive start at 12:00.
 G 1-10 G20
             Mayes, Tracy rush for 8 yards to the GHS28 (Robinson, Tyler).
             Mayes, Tracy rush for no gain to the GHS28 (Kincannon, Josh).
 G 2-2 G28
 G 3-2 G28
             Mayes, Tracy rush for 4 yards to the GHS32, 1ST DOWN GHS (Hodge, Troy).
 G 1-10 G32
             Mahan, Whit pass incomplete to Goodloe, Thomas.
 G 2-10 G32
             Mahan, Whit pass intercepted by Thompson, Sam at the GHS42, Thompson, Sam
             return 29 yards to the GHS13.
----- 5 plays, 12 yards, TOP 01:54 ------
     A 1-10 G13
                 ALCOA drive start at 10:06.
                 Cobb, Randall rush for 3 yards to the GHS10 (Goodloe, Thomas; Gillaspie, A.).
     A 1-10 G13
     A 2-7 G10
                 Hodge, Troy rush for 10 yards to the GHSO, 1ST DOWN AHS,
                  TOUCHDOWN, clock 09:22. Brodus, Derrick kick attempt good.
                                  _____
                                  GOODPASTURE 0, ALCOA 28
                                  ----- 2 plays, 13 yards, TOP 00:44 -----
                  Brodus, Derrick kickoff 60 yards to the GHSO, touchback.
 G 1-10 G20
              GOODPASTURE drive start at 09:22.
 G 1-10 G20
              Gillaspie, A. rush for 5 yards to the GHS25 (Robinson, Tyler).
 G 2-5 G25
              Mahan, Whit rush for 1 yard to the GHS26 (Herbert, D.).
              Mahan, Whit pass complete to Hambrick, John for 13 yards to the GHS39,
 G 3-4 G26
              1ST DOWN GHS (Cobb, Randall).
             Mahan, Whit pass incomplete to Mahan, Whit, PENALTY AHS pass interference
 G 1-10 G39
              15 yards to the AHS46, 1ST DOWN GHS, NO PLAY.
 G 1-10 A46
              Mahan, Whit pass incomplete to Mayes, Tracy (Thompson, Sam).
 G 2-10 A46
              Cunningham, B. rush for loss of 1 yard to the AHS47 (Robinson, Tyler).
 G 3-11 A47
              Timeout Alcoa, clock 06:55.
 G 3-11 A47
              Gillaspie, A. rush for 10 yards to the AHS37 (Herbert, D.).
 G 4-1 A37
              Timeout Goodpasture, clock 06:23.
 G 4-1 A37
              Mahan, Whit pass complete to Hambrick, John for 5 yards to the AHS32, 1ST
              DOWN GHS (Cobb, Randall).
 G 1-10 A32
              Cunningham, B. rush for no gain to the AHS32 (Coulter, Seth).
 G 2-10 A32
              Mahan, Whit rush for 9 yards to the AHS23 (Herbert, D.).
 G 3-1 A23
              Mayes, Tracy rush for 6 yards to the AHS17, 1ST DOWN GHS (Herbert, D.).
 G 1-10 A17
              Gillaspie, A. rush for 6 yards to the AHS11 (James, Chase).
 G 2-4 A11
              Gillaspie, A. rush for 7 yards to the AHS4, 1ST DOWN GHS (Miles, Connor; Cobb, Randall).
 G 1-G A04
             Cunningham, B. rush for 2 yards to the AHS2 (Miles, Connor).
 G 2-G A02
              Gillaspie, A. rush for 1 yard to the AHS1 (Miles, Connor).
 G 3-G A01
             Mahan, Whit rush for 1 yard to the AHSO, clock 02:31, PENALTY GHS illegal
              motion 5 yards to the AHS6, NO PLAY.
 G 3-G A06
              Mahan, Whit sacked for loss of 4 yards to the AHS10 (Robinson, Tyler).
 G 4-G A10
             Nabors, Glenn field goal attempt from 27 GOOD, clock 01:41.
                                  _____
                                  GOODPASTURE 3, ALCOA 28
                                  G 1-G G40 GOODPASTURE drive start at 01:41.
       ------ 16 plays, 70 yards, TOP 00:00 -------
              Nabors, Glenn kickoff 50 yards to the AHS10, Cobb, Randall return 12 yards
              to the AHS22 (Gillaspie, A.), PENALTY AHS illegal block 10 yards to the
              AHS12, 1st and 10, AHS ball on AHS12.
     A 1-10 A12
                 ALCOA drive start at 01:41.
     A 1-10 A12
                 Tyson, Taharin rush for 4 yards to the AHS16 (Gillaspie, A.).
     A 2-6 A16
                 Cobb, Randall rush for 6 yards to the AHS22, 1ST DOWN AHS (Cunningham, B.).
     A 1-10 A22
                 Hodge, Troy rush for 1 yard to the AHS23 (Cunningham, B.).
                                  ==END OF 3rd QUARTER===
```

==END OF 3rd QUARTER=== GOODPASTURE 3, ALCOA 28

Play-by-Play Summary (4th quarter)

```
A 2-9 A23
                  Start of 4th quarter, clock 12:00.
     A 2-9 A23
                  Cobb, Randall rush for 5 yards to the AHS28 (Harris, William).
     A 3-4 A28
                  Cobb, Randall pass complete to Thompson, Sam for 3 yards to the AHS31
                  (Cunningham, B.).
     A 4-1 A31
                  Timeout Goodpasture, clock 10:26.
     A 4-1 A31
                  Cobb, Randall rush for 2 yards to the AHS33, 1ST DOWN AHS
                  (Harris, William).
     A 1-10 A33
                  Timeout Alcoa, clock 10:03.
     A 1-10 A33
                  Cobb, Randall rush for 12 yards to the AHS45, 1ST DOWN AHS
                  (Cunningham, B.).
     A 1-10 A45
                  Tyson, Taharin rush for 4 yards to the AHS49 (Gillaspie, A.).
                  Hodge, Troy rush for 3 yards to the GHS48 (Dawson, S.; Oubre, Justin).
     A 2-6 A49
     A 3-3 G48
                  Cobb, Randall rush for 5 yards to the GHS43, 1ST DOWN AHS
                  (Harris, William).
     A 1-10 G43
                  Toney, Jaron rush for 2 yards to the GHS41 (Griggs, Chase), PENALTY
                  AHS holding 10 yards to the AHS49.
     A 1-18 A49
                  1st and 18.
     A 1-18 A49
                  Cobb, Randall pass complete to Hodge, Troy for 25 yards to the GHS26,
                  1ST DOWN AHS (Mayes, Tracy).
     A 1-10 G26
                  Toney, Jaron rush for 4 yards to the GHS22 (Gillaspie, A.).
     A 2-6 G22
                  Cobb, Randall pass incomplete to Thompson, Sam.
     A 3-6 G22
                  Cobb, Randall rush for 18 yards to the GHS4, 1ST DOWN AHS (Mayes,
                  Tracy).
     A 1-G G04
                  Cobb, Randall pass complete to Tyson, Taharin for 2 yards to the GHS2
                  (Rogan, Michael).
     A 2-G G02
                  Hodge, Troy rush for 2 yards to the GHSO, TOUCHDOWN, clock 06:27.
                  Brodus, Derrick kick attempt good.
                                  GOODPASTURE 3, ALCOA 35
                                  ----- 17 plays, 88 yards, TOP 07:14 ------
                  Brodus, Derrick kickoff 56 yards to the GHS4, Lovell, Tyler return 20
                  yards to the GHS24 (Foster, Cameron).
 G 1-10 G24
             GOODPASTURE drive start at 06:27.
 G 1-10 G24 Mahan, Whit pass incomplete to Hambrick, John (Miles, Connor).
 G 2-10 G24 Goodloe, Thomas rush for 1 yard to the GHS25 (Herbert, D.).
 G 3-9 G25
             PENALTY GHS delay of game 5 yards to the GHS20.
 G 3-14 G20
             Mahan, Whit pass incomplete to Rogan, Michael (James, Chase).
 G 4-14 G20
            Rushing, Andrew punt 27 yards to the GHS47, Cobb, Randall return 3 yards to
             the GHS44 (Harris, William).
----- 3 plays, minus 4 yards, TOP 01:14 ------
     A 1-10 G44
                  ALCOA drive start at 05:13.
     A 1-10 G44
                  Hodge, Troy rush for 4 yards to the GHS40 (Lovell, Tyler).
     A 2-6 G40
                  Toney, Jaron rush for 5 yards to the GHS35 (Gillaspie, A.).
     A 3-1 G35
                  Toney, Jaron rush for 5 yards to the GHS30, 1ST DOWN AHS (Rogan,
                  Michael).
     A 1-10 G30
                  Warren, Darryl rush for loss of 1 yard to the GHS31 (Emebunor, W.).
                  Warren, Darryl rush for 7 yards to the GHS24 (Gillaspie, A.).
     A 2-11 G31
     A 3-4 G24
                  Toney, Jaron rush for 4 yards to the GHS20, 1ST DOWN AHS
                  (Gillaspie, A.).
     A 1-10 G20
                  Warren, Darryl rush for 2 yards to the GHS18 (Gillaspie, A.).
     A 2-8 G18
                  Warren, Darryl rush for no gain to the GHS18 (Dawson, S.), PENALTY
                  AHS illegal block 10 yards to the GHS28.
     A 2-18 G28
                  2nd and 18.
                  Warren, Darryl rush for no gain to the GHS28 (Oubre, Justin; Meador,
     A 2-18 G28
                  Eric).
     A 3-18 G28
                  End of game, clock 00:00.
----- 9 plays, 16 yards, TOP 05:13 ------
```

GOODPASTURE 3, ALCOA 35

Play Breakdown Summary

Play Breakdown Summary (Final)
2007 Blue Cross Bowl
Goodpasture vs Alcoa (Dec 7, 2007 at Murfreesboro, TN)

Goodpasture				Alcoa
Down	RUN	PASS	Total	Down RUN PASS Total
OVERALL	37	15	52	OVERALL 49 9 58
1ST DOWN	15	4	19	1ST DOWN 20 4 24
2ND DOWN-SHORT	3	0	3	2ND DOWN-SHORT 3 1 4
2ND DOWN-MIDDLE	4	1	5	2ND DOWN-MIDDLE 5 1 6
2ND DOWN-LONG	8	1	9	2ND DOWN-LONG 9 1 10
3RD DOWN-SHORT	4	0	4	3RD DOWN-SHORT 3 0 3
3RD DOWN-MIDDLE	1	1	2	3RD DOWN-MIDDLE 4 1 5
3RD DOWN-LONG	1	7	8	3RD DOWN-LONG 3 1 4
4TH DOWN	1	1	2	4TH DOWN 2 0 2
Goodpasture				Alcoa
Formation R	UN PA	ASS T	otal	Formation RUN PASS Total
	37	15	52	49 9 58

Play Breakdown

Play Breakdown (Final)
2007 Blue Cross Bowl
Goodpasture vs Alcoa (Dec 7, 2007 at Murfreesboro, TN)

Goodpasture (Sorted by Play type)

```
1ST DOWN RUN (15 RUN, 4 PASS)
                                                              1ST DOWN PASS
                                                              1-10 G24 #12 to #17 - [ ]
1-10 A35 #12 to #17 - [ ]
1-10 G20 #22 -2 [
                   ]
1-10 A24 #22 4 [
                     ]
1-10 G20 #22
             8 [
                                                              1-10 A46 #12 to #22
                                                                                     - [
                   ]
                                                                                            1
                                                              1-10 G32 #12 to #4
1-10 A40 #24
             4 [
                    - 1
                                                                                            ]
             1 [
1-10 G46 #24
1-10 A32 #24
1-15 G41 #24 11 [
1-10 G36 #24
             8 [
1-4 A04 #24
              2 [
1-10 A36 #30
             3 [
1-10 G35 #30
            1 [
1-10 A17 #30
             6 [
1-10 A13 #30
             3 [
1-10 G20 #30
             5 [
1-10 G20 #4
             16 [
2ND-SHORT RUN (3 RUN, 0 PASS)
                                                              2ND-SHORT PASS
2-2 G28 #22
             0 [ ]
2-2 A02 #30
              1 [
                     ]
2-2 G44 #4
             1 [
2ND-MIDDLE RUN (4 RUN, 1 PASS)
                                                              2ND-MIDDLE PASS
                                                              2-6 A20 #12 to #30 - [ ]
2-5 G25 #12 1 [
2-4 A48 #22
              8 [
                     ]
2-4 A11 #30
              7 [
                     1
2-6 A36 #4
             3 [
2ND-LONG RUN (8 RUN, 1 PASS)
                                                              2ND-LONG PASS
2-10 A32 #12
              9 [
                                                              2-10 G32 #12 to #3 INT [ ]
2-9 G47 #12 2 [
2-10 A35 #17 -10 [
                    ]
2-7 A33 #22
             4 [
                   ]
             5 [
2-7 A10 #22
                   ]
2-9 G36 #22
             1 [
                     ]
2-10 A46 #24 -1 [
                     ]
2-10 G24 #4
             1 [
```

3RD-SHORT RUN	(4 RUN, 0 PASS)	3RD-SHORT PASS		
3-2 G28 #22	4 []			
3-1 A23 #22	6 []			
3-1 G45 #24	1 []			
3-2 A05 #9	0 []			
3RD-MIDDLE RUN	(1 RUN, 1 PASS)	3RD-MIDDLE PASS		
3-3 A29 #9	5 []	3-4 G26 #12 to #17	13 []
3RD-LONG RUN	(1 RUN, 7 PASS)	3RD-LONG PASS		
3-11 A47 #30	10 []	3-6 A20 #12 to #17	7 []
		3-8 G37 #12 to #17	9 []
		3-20 A45 #12 to #24	5 []
		3-8 A38 #12 to #4	- []
		3-7 G49 #12 to #81	15 []
		3-14 G20 #12 to #9	- []
		3-6 A06 #12 to #	SACK []
4TH DOWN RUN	(1 RUN, 1 PASS)	4TH DOWN PASS		
4-2 A05 #9	-2 []	4-1 A37 #12 to #17	5 []

Play Breakdown

Play Breakdown (Final)
2007 Blue Cross Bowl
Goodpasture vs Alcoa (Dec 7, 2007 at Murfreesboro, TN)

Alcoa (Sorted by Play type)

1ST DOWN RUN (20 RUN, 4 PASS) 1-10 G30 #1 -1 [] 1-10 G20 #1 2 [] 1-10 G39 #15 15 [] 1-10 G43 #15 2 [] 1-10 A08 #15 1 [] 1-10 A20 #15 3 [] 1-10 A39 #2 6 [] 1-10 A39 #2 6 [] 1-10 A31 #2 3 [] 1-10 A345 #2 4 [] 1-10 A45 #2 4 [] 1-10 A12 #2 4 [] 1-10 A22 #21 1 [] 1-10 G31 #21 3 [] 1-10 G46 #21 8 [] 1-10 G44 #21 4 [] 1-10 A33 #7 12 [] 1-10 G13 #7 3 [] 1-10 G12 #7 5 []	1-18 A49 #7 to #21 25 [1-10 A23 #7 to #3 - [1 1 1 1
2ND-SHORT RUN (3 RUN, 1 PASS) 2-2 G02 #21 2 []	2ND-SHORT PASS 2-2 G38 #7 to # SACK []
2-2 A18 #21 5 [] 2-2 A46 #7 8 []		
2ND-MIDDLE RUN (5 RUN, 1 PASS)	2ND-MIDDLE PASS	
2-6 G40 #15 5 [] 2-6 A49 #21 3 [] 2-5 G07 #21 3 [] 2-6 A16 #7 6 [] 2-4 A45 #7 16 []	2-6 G22 #7 to #3 - []
2ND-LONG RUN (9 RUN, 1 PASS) 2-18 G28 #1 0 [] 2-11 G31 #1 7 [] 2-8 G18 #1 0 [] 2-7 G10 #21 10 [] 2-7 G28 #21 3 [] 2-7 A23 #7 16 []	2ND-LONG PASS 2-9 A09 #7 to #3 - []

2-10 A23 #7 4 [] 2-9 A23 #7 5 [] 2-7 G08 #7 -1 []	
3RD-SHORT RUN (3 RUN, 0 PASS) 3-1 G35 #15 5 [] 3-1 G22 #21 8 [] 3-2 G04 #7 4 []	3RD-SHORT PASS
3RD-MIDDLE RUN (4 RUN, 1 PASS) 3-4 G24 #15 4 [] 3-4 G40 #21 9 [] 3-4 G25 #7 13 [] 3-3 G48 #7 5 []	3RD-MIDDLE PASS 3-4 A28 #7 to #3 3 []
3RD-LONG RUN (3 RUN, 1 PASS) 3-8 G09 #21 7 [] 3-9 A09 #7 11 [] 3-6 G22 #7 18 []	3RD-LONG PASS 3-6 A27 #7 to #89 - []
4TH DOWN RUN (2 RUN, 0 PASS) 4-1 A31 #7 2 [] 4-1 G02 #7 2 []	4TH DOWN PASS

2006 Class 2A Football Playoffs

November 3 - December 1, 2006





Notes:

Scoring Summary

Scoring Summary (Final)
2006 Blue Cross Bowl
Alcoa vs Goodpasture (Dec 01, 2006 at Murfreesboro, Tenn.)

Alcoa (13-2) vs. Goodpasture (14-1)

Date: Dec 01, 2006 Site: Murfreesboro, Tenn. Stadium: Floyd Stadium

Attendance: 2022

Scoring Summary:

Kickoff time: 7:07 End of Game: 9:32 Total elapsed time: 2:25 Officials: Referee: Bob Mayes; Umpire: Jim Victory; Linesman: Bart Fite; Line judge: Rob Gideon; Back judge: John Young; Field judge: ECO Hester Gibb;

Scorer: Layman/Morris;

Temperature: 31 Wind: NW 6 mph Weather: Fair

Offensive MVP: Kyrus Laxter (AHS) Defensive MVP: Bart Hicks (AHS)

Record: Most tackles in championship game:18 Aaron Gillespie

(GCS)

Team Statistics

$\begin{array}{c} {\tt Team~Statistics~(Final)} \\ {\tt 2006~Blue~Cross~Bowl} \\ {\tt Alcoa~vs~Goodpasture~(Dec~01,~2006~at~Murfreesboro,~Tenn.)} \end{array}$

	AHS	GHS
FIRST DOWNS	19	20
Rushing	13	14
Passing	6	4
Penalty	0	2
NET YARDS RUSHING	224	199
Rushing Attempts	39	45
Average Per Rush	5.7	4.4
Yards Gained Rushing	254	204
Yards Lost Rushing	30	5
NET YARDS PASSING	199	74
Completions-Attempts-Int	9-13-0	5-11-2
Average Per Attempt	15.3	6.7
Average Per Completion	22.1	14.8
TOTAL OFFENSE YARDS	423	273
Total offense plays	52	56
Average Gain Per Play	8.1	4.9
Fumbles: Number-Lost	1-0	2-0
Penalties: Number-Yards	7-50	2-15
PUNTS-YARDS	3-122	2-38
Average Yards Per Punt	40.7	19.0
Net Yards Per Punt	40.7	19.0
Inside 20	2	0
50+ Yards	0	0
Touchbacks	0	0
Fair catch	0	0
KICKOFFS-YARDS	6-264	2-70
Average Yards Per Kickoff	44.0	35.0
Net Yards Per Kickoff	29.2 0	35.0
Touchbacks	0-0-0	0 0-0-0
Punt returns: Number-Yards-TD. Average Per Return	0.0	0.0
Kickoff returns: Number-Yds-TD	1-0-0	5-89-0
Average Per Return	0.0	17.8
Interceptions: Number-Yds-TD	2-9-0	0-0-0
Fumble Returns: Number-Yds-TD.	0-0-0	0-0-0
Miscellaneous Yards	0 0 0	0 0 0
Possession Time	24:13	22:14
1st Quarter	5:30	6:30
2nd Quarter	8:18	3:42
3rd Quarter	5:59	4:28
4th Quarter	4:26	7:34
Third-Down Conversions	4 of 8	3 of 9
Fourth-Down Conversions	0 of 0	1 of 3
Red-Zone Scores-Chances	4-4	1-2
Sacks By: Number-Yards	0-0	3-22
PAT Kicks	4-4	0-0
Field Goals	1-1	1-1

Individual Statistics

Individual Statistics (Final) 2006 Blue Cross Bowl Alcoa vs Goodpasture (Dec 01, 2006 at Murfreesboro, Tenn.)

Alcoa

No Gain Loss Net TD Lg Avg _____ Shiverdecker, C 23 156 8 148 2 43 6.4 Tate, Darrell 7 47 0 47 0 12 6.7 Sommer, Brian 2 27 0 27 0 25 13.5 Cobb, Randall 7 24 22 2 0 8 0.3 Totals... 39 254 30 224 2 43 5.7 Passing Att-Cmp-Int Yds TD Long Sack -----Cobb, Randall 13-9-0 199 2 64 3 Totals... 13-9-0 199 2 64 3 Receiving No. Yds TD Long _____ Lanxter, Kyrus 6 173 2 64 Sommer, Brian 3 26 0 15 9 199 2 64 Totals... Punting No. Yds Avg Long In20 TB ______ Thompson, Sam 3 122 40.7 42 2 0 Totals... 3 122 40.7 42 2 0 Punts Kickoffs Intercept All Returns No.Yds.Lg No.Yds.Lg No.Yds.Lg Lanxter, Kyrus 0 0 0 1 0 0 0 0 Sommer, Brian 0 0 0 0 0 0 1 -1 0 Thompson, Sam 0 0 0 0 0 1 10 10 0 0 0 1 0 0 2 9 10 Totals... Field goal attempts _____ Guzzo, Reed 2nd 11:14 27 yds - Good Kickoffs No. Yds TB OB Avg Guzzo, Reed 6 264 0 0 44.0 ______

Goodpasture

Rushing	No	Gain	Loss	s N	et	TD	Lg	Avg
Lovell, Reece	15	80	()	80	0	16	5.3
Harris, Dwain								5.6
Medley, Shantz					27	0	14	4.5
Mayes, Tracy	6	23	-	L				3.7
Stroud, Coleman		23	4	1	19	0	12	2.7
Anglea, B.	1	6	()	6	0	6	6.0
Rogan, M.	1	5)	5	0	5	5.0
Mahan, Whit	2	1	()	1	0	0	0.5
Totals	45	204	į	5 1	99	0	16	4.4
Passing	Att	-Cmp-	-Int	Yds	TE	Lo	ong	Sack
Stroud, Coleman		8-3-1	 L	43	0)	26	0
Mahan, Whit)		0
Totals	1	L1-5-2	2	74	0)	26	0
Receiving	No	o. Yo	is	TD :	Lon	ıg		
Beavers, KJ		3 5	 57	0	 2	16		
Darnell, Logan								
Medley, Shantz								
Totals		5	74	0	2	6		
Punting	No	o. Yo	ls	Avg	Lo	ng	Ini	20 TB
Stroud, Coleman		2 3	38 :	L9.0		24		0 0
		2 3						
All Returns	No.		ig No	Yd.	s.I	g l	70.Y	_

All Returns		ints Ids.				No.		_
Lovell, Tyler Cunningham, B.	0 0			2 2		0 0	_	0
Mayes, Tracy Totals	0	0	0	1 5	 	0	0	0

Field goal attempts

Paul, Clay 1st 02:19 22 yds - Good

Kickoffs		No.	Yds	TB	ОВ	Avg
Paul, Cla	ay	2	70	0	0	35.0

FUMBLES: Alcoa-Tate, Darrell 1-0. Goodpasture-Mahan, Whit 2-0.

Drive Chart

Drive Chart (Final) 2006 Blue Cross Bowl Alcoa vs Goodpasture (Dec 01, 2006 at Murfreesboro, Tenn.)

]	Drive S	tarted			Drive 1	Ended	Consumed		
Team	Qtr	Spot	Time	Obtain	ned	Spot	t Time	How L	ost	Consu Pl-Yds	TOP
AHS										 6-70	
AHS	1st	A20	02:19	Kicko:	££	G10	11:14	*FIELD	GOAL	7-70	3:05#
AHS	2nd	A27	08:35	Punt		A45	05:08	Punt		7-18 10-26 0-0	3:27
AHS	2nd	A22	04:05	Inter	ception	n A48	00:00	Punt		10-26	4:05
AHS	3rd	A40	12:00	Posses	ssion	A40	10:27	Kicko	ff	0-0	1:33
AHS	3rd	G41	10:27	Punt		G00	07:38	*TOUCH	DOWN	6-41	2:49#
AHS	3rd	A05	03:10	Downs		G00	11:45	*TOUCH	DOWN	10-95	3:25#
AHS	4th	A25	08:07	Downs		G00	06:21	*TOUCH	DOWN	4-75	1:46#
AHS	4th	A10	04:01	Inter	ception	n A13	01:36	Punt		3-3	2:25
GHS	1st	G40	12:00	Posses	ssion	G40	12:00	Kicko	ff	0-0	0:00
GHS	1st	G22	08:49	Kicko:	ff	A05	02:19	*FIELD	GOAL	15-73	6:30#
GHS	2nd	G38		Kicko:						7-11	
GHS	2nd	G14	05:08	Punt		A38	04:05	Inter	ception	a - 48	1:03
GHS			00:00	Punt		G11	00:00	End o	f half	0 - 0	0:00
GHS	3rd	G23	00:00	Kicko:	££	G27	10:27	Punt		3-4	0:00
GHS	3rd	G23	07:29	Kicko:	££	A04	10:27 03:10 08:07	Downs		3-4 13-73 7-26	4:19#
GHS	4th	G48	11:45	Kicko:	££	A26	08:07	Downs		7-26	3:38
GHS	4th	G31	06:21	Kicko:	Εf	A38	04:01	Inter	ception	n 5-31	2:20
GHS	4th	G48	01:36	Punt		A35	00:00	End o	f half	3-17	1:36
AHS				Qtr		Qtr	Qtr	Half	Half		
Time of							 04:26				
3rd Down											
Avg Fiel											
4th Down							0/0				
GHS				1st Qtr		Qtr		Half	Half		
Time of										22:14	
3rd Down											
Avg Fiel	Ld Po	sitio	n	G22	G26	G23	G42	G24	G37	G32	
4th Down	n Con	versi	ons	0/0	0/0	1/2	0/1	0/0	1/3	1/3	

Drive Chart (By Quarter)

]	Orive S	tarted	I	Orive E	Ended	Consu	med
Team					Spot		How Lost	Pl-Yds	TOP
GHS							Kickoff	0-0	0:00
AHS	1st	A30	12:00	Kickoff	G00	08:49	*TOUCHDOWN	6-70	3:11
GHS	1st	G22	08:49	Kickoff	A05	02:19	*FIELD GOAL	15-73	6:30#
AHS	1st	A20	02:19	Kickoff	G10	11:14	*FIELD GOAL	7-70	3:05#
GHS	2nd	G38	11:14	Kickoff	G49	08:35	Punt	7-11	2:39
AHS	2nd	A27	08:35	Punt	A45	05:08	Punt	7-18	3:27
GHS	2nd	G14	05:08	Punt	A38	04:05	Interception	4-48	1:03
AHS	2nd	A22	04:05	Interception	A48	00:00	Punt	10-26	4:05
GHS	2nd	G11	00:00	Punt	G11	00:00	End of half	0-0	0:00
AHS	3rd	A40	12:00	Possession	A40	10:27	Kickoff	0-0	1:33
GHS	3rd	G23	00:00	Kickoff	G27	10:27	Punt	3-4	0:00
AHS	3rd	G41	10:27	Punt	G00	07:38	*TOUCHDOWN	6-41	2:49#
GHS	3rd	G23	07:29	Kickoff	A04	03:10	Downs	13-73	4:19#
AHS	3rd	A05	03:10	Downs	G00	11:45	*TOUCHDOWN	10-95	3:25#
GHS	4th	G48	11:45	Kickoff	A26	08:07	Downs	7-26	3:38
AHS	4th	A25	08:07	Downs	G00	06:21	*TOUCHDOWN	4-75	1:46#
GHS	4th	G31	06:21	Kickoff	A38	04:01	Interception	5-31	2:20
AHS	4th	A10	04:01	Interception	A13	01:36	Punt	3-3	2:25
GHS	4th	G48	01:36	Punt	A35	00:00	End of half	3-17	1:36

Defensive Statistics

Defensive Statistics (Final) 2006 Blue Cross Bowl Alcoa vs Goodpasture (Dec 01, 2006 at Murfreesboro, Tenn.)

Alcoa ## Player	Solo	7 at	Tot	TET /VAc	55	ED_V4	Tnta	Driin	D11-d	Sack/Yds	OH	
## Flayer		ASC						ъгор			Qп 	
2 Hicks, Bart	10	7	17									
21 Hodge, Troy	9	3	12	1.0/3								
5 Green, Alex	6	1	7									
54 Dunkin, Justin	5	1	6	1.0/1								
90 Sykes, Rae	2	3	5									
4 Lanxter, Kyrus	3	1	4	1.0/1								
3 Thompson, Sam	3		3				1-10			•		
56 Marsh, Cody	1	1	2							•		
6 Sommer, Brian	1	1	2				11			•		
95 Cooper, Neil	1	1	2									
89 Robinson, T.	1		1							•		
88 Keller, Bobby	1		1							•		
60 Brewer, Corey		1	1	•								
a - 3												
Goodpasture ## Player	Solo	Ast	Tot	TFL/Yds	FF	FR-Yd	Intc	BrUp	Blkd	Sack/Yds	QH	
-	Solo	Ast	Tot	TFL/Yds	FF	FR-Yd	Intc	BrUp	Blkd	Sack/Yds	QH	
<pre>## Player 30 Gillaspie, A.</pre>	Solo 9	Ast 	Tot 	TFL/Yds 0.5/0	FF 	FR-Yd	Intc	BrUp	Blkd 	Sack/Yds	QH 	
## Player		9 3			FF ·	FR-Yd 	Intc	BrUp	Blkd 	Sack/Yds 	ОН	
<pre>## Player 30 Gillaspie, A.</pre>	9	9	18	0.5/0	FF	FR-Yd	Intc	BrUp	Blkd	Sack/Yds	QH	
<pre>## Player 30 Gillaspie, A. 7 Darnell, Logan 56 Groves, Q. 9 Rogan, M.</pre>	 9 4	9 3	18 7	0.5/0	FF	FR-Yd	Intc	BrUp	Blkd 	Sack/Yds 	QH	
<pre>## Player 30 Gillaspie, A. 7 Darnell, Logan 56 Groves, Q.</pre>	9 4 2	9 3	18 7 6	0.5/0 0.5/1	FF	FR-Yd	Intc	BrUp	Blkd	Sack/Yds	QH	
<pre>## Player 30 Gillaspie, A. 7 Darnell, Logan 56 Groves, Q. 9 Rogan, M.</pre>	9 4 2 4	9 3	18 7 6 4	0.5/0 0.5/1	· · · · · · · · · · · · · · · · · · ·	FR-Yd	Intc	BrUp	Blkd	Sack/Yds 	QH	
## Player 30 Gillaspie, A. 7 Darnell, Logan 56 Groves, Q. 9 Rogan, M. 24 Cunningham, B.	9 4 2 4 4	9 3 4	18 7 6 4	0.5/0 0.5/1 1.0/2 1.0/3	· · · · · · · · · · · · · · · · · · ·	FR-Yd	Intc	BrUp	Blkd	· · · · · · · · · · · · · · · · · · ·	QH	
## Player 30 Gillaspie, A. 7 Darnell, Logan 56 Groves, Q. 9 Rogan, M. 24 Cunningham, B. 74 Fisher, Mark	9 4 2 4 4 3	9 3 4	18 7 6 4 4	0.5/0 0.5/1 1.0/2 1.0/3	· · · · · · · · · · · · · · · · · · ·	FR-Yd	Intc	BrUp	Blkd		QH	
## Player 30 Gillaspie, A. 7 Darnell, Logan 56 Groves, Q. 9 Rogan, M. 24 Cunningham, B. 74 Fisher, Mark 33 Harris, Dwain	9 4 2 4 4 3 2 2	9 3 4	18 7 6 4 4 4	0.5/0 0.5/1 1.0/2 1.0/3 2.0/15	· · · · · · · · · · · · · · · · · · ·	FR-Yd	Intc	BrUp	Blkd 	1/3 1/12	QH	
## Player 30 Gillaspie, A. 7 Darnell, Logan 56 Groves, Q. 9 Rogan, M. 24 Cunningham, B. 74 Fisher, Mark 33 Harris, Dwain 44 Lovell, Reece	9 4 2 4 4 3 2 2	9 3 4	18 7 6 4 4 4 4	0.5/0 0.5/1 1.0/2 1.0/3 2.0/15 1.0/7	· · · · · · · · · · · · · · · · · · ·	FR-Yd	Intc	BrUp	Blkd 	1/3 1/12	OH	
## Player 30 Gillaspie, A. 7 Darnell, Logan 56 Groves, Q. 9 Rogan, M. 24 Cunningham, B. 74 Fisher, Mark 33 Harris, Dwain 44 Lovell, Reece 1 Stroud, Coleman	9 4 2 4 4 3 2 2	9 3 4 1 2 2	18 7 6 4 4 4 4 4	0.5/0 0.5/1 1.0/2 1.0/3 2.0/15 1.0/7	· · · · · · · · · · · · · · · · · · ·	FR-Yd	Intc	BrUp	Blkd	1/3 1/12	QH	
## Player 30 Gillaspie, A. 7 Darnell, Logan 56 Groves, Q. 9 Rogan, M. 24 Cunningham, B. 74 Fisher, Mark 33 Harris, Dwain 44 Lovell, Reece 1 Stroud, Coleman 25 Clary, Josh	9 4 2 4 4 3 2 2 2	9 3 4 1 2 2	18 7 6 4 4 4 4 4 2 2	0.5/0 0.5/1 1.0/2 1.0/3 2.0/15 1.0/7	· · · · · · · · · · · · · · · · · · ·	FR-Yd	Intc	BrUp	Blkd	1/3 1/12	QH	

Play-by-Play Summary (1st Quarter)

```
A 1-10 A40
              Change of possession, GHS ball on GHS40, 1st and 10.
                  Paul, Clay kickoff 30 yards to the AHS30, fair catch by Tate, Darrell.
 A 1-10 A30
              ALCOA drive start at 12:00 (1st).
 A 1-10 A30
              Cobb, Randall pass complete to Lanxter, Kyrus for 8 yards to the AHS38
              (Stroud, Coleman).
 A 2-2 A38
              Shiverdecker, C rush for 3 yards to the AHS41, 1ST DOWN AHS (Darnell, Logan).
 A 1-10 A41
              Shiverdecker, C rush for 5 yards to the AHS46 (Gillaspie, A.).
 A 2-5 A46
              Shiverdecker, C rush for 3 yards to the AHS49 (Harris, Dwain; Gillaspie, A.).
 A 3-2 A49
              Shiverdecker, C rush for 5 yards to the GHS46, 1ST DOWN AHS (Gillaspie, A.).
             PENALTY AHS delay of game 5 yards to the AHS49.
 A 1-10 G46
 A 1-15 A49
             Cobb, Randall pass complete to Lanxter, Kyrus for 51 yards to the GHSO,
              1ST DOWN AHS, TOUCHDOWN, clock 08:49.
              Guzzo, Reed kick attempt good.
                                   ALCOA 7, GOODPASTURE 0
                                   ----- 6 plays, 70 yards, TOP 03:11 ------
              Guzzo, Reed kickoff 38 yards to the GHS22, fair catch by Lovell, Tyler.
     G 1-10 G22
                  GOODPASTURE drive start at 08:49 (1st).
     G 1-10 G22
                  Lovell, Reece rush for 2 yards to the GHS24 (Thompson, Sam).
     G 2-8 G24
                  Anglea, B. rush for 6 yards to the GHS30 (Sommer, Brian).
     G 3-2 G30
                  Medley, Shantz rush for 3 yards to the GHS33, 1ST DOWN GHS
                  (Hicks, Bart).
     G 1-10 G33
                  Lovell, Reece rush for 16 yards to the GHS49, 1ST DOWN GHS
                  (Hicks, Bart; Hodge, Troy).
     G 1-10 G49
                  Lovell, Reece rush for 4 yards to the AHS47 (Hicks, Bart).
     G 2-6 A47
                  Stroud, Coleman rush for 12 yards to the AHS35, 1ST DOWN GHS
                  (Sykes, Rae).
     G 1-10 A35
                  Mayes, Tracy rush for 8 yards to the AHS27 (Green, Alex).
     G 2-2 A27
                  Lovell, Reece rush for 9 yards to the AHS18, 1ST DOWN GHS (Hicks,
                  Bart; Hodge, Troy).
     G 1-10 A18
                  Stroud, Coleman rush for 4 yards to the AHS14 (Hicks, Bart; Sykes, Rae),
                  PENALTY AHS face mask 5 yards to the AHS9.
                  1st and 1.
     G 1-1 A09
     G 1-1 A09
                  Medley, Shantz rush for no gain to the AHS9 (Thompson, Sam).
     G 2-1 A09
                  Lovell, Reece rush for 7 yards to the AHS2, 1ST DOWN GHS (Hicks,
                  Bart; Cooper, Neil).
     G 1-G A02
                  Lovell, Reece rush for 1 yard to the AHS1 (Brewer, Corey; Dunkin,
                  Justin).
     G 2-G A01
                  Stroud, Coleman rush for loss of 1 yard to the AHS2 (Dunkin, Justin).
                  Stroud, Coleman rush for loss of 3 yards to the AHS5 (Hodge, Troy).
     G 3-G A02
     G 4-G A05
                  Paul, Clay field goal attempt from 22 GOOD, clock 02:19.
                                   ALCOA 7, GOODPASTURE 3
                                   ----- 15 plays, 73 yards, TOP 06:30 -------
                  Paul, Clay kickoff 40 yards to the AHS20, Lanxter, Kyrus return 0 yards
                  to the AHS20 (Lovell, Tyler).
 A 1-10 A20
              ALCOA drive start at 02:19 (1st).
              Shiverdecker, C rush for 3 yards to the AHS23 (Gillaspie, A.).
 A 1-10 A20
 A 2-7 A23
              Cobb, Randall pass incomplete to Lanxter, Kyrus.
 A 3-7 A23
              Cobb, Randall pass complete to Lanxter, Kyrus for 64 yards to the GHS13,
              1ST DOWN AHS (Rogan, M.).
 A 1-10 G13
              Cobb, Randall rush for 7 yards to the GHS6 (Anglea, B.).
 A 2-3 G06
              Shiverdecker, C rush for loss of 3 yards to the GHS9 (Stroud, Coleman).
```

==END OF 1st QUARTER==
ALCOA 7, GOODPASTURE 3

```
Play-by-Play Summary (2nd quarter)
  A 3-6 G09
              Start of 2nd quarter, clock 12:00.
  A 3-6 G09
              Cobb, Randall pass complete to Sommer, Brian for loss of 1 yard to the GHS10
              (Darnell, Logan; Gillaspie, A.).
  A 4-7 G10
              Guzzo, Reed field goal attempt from 27 GOOD, clock 11:14.
                                   ALCOA 10, GOODPASTURE 3
                                   _____
----- 7 plays, 70 yards, TOP 03:05 ------
              Guzzo, Reed kickoff 37 yards to the GHS23, Lovell, Tyler return 15 yards to
              the GHS38 (Hicks, Bart).
     G 1-10 G38
                 GOODPASTURE drive start at 11:14 (2nd).
                  Harris, Dwain rush for 12 yards to the 50 yardline, 1ST DOWN GHS
     G 1-10 G38
                  (Sommer, Brian; Sykes, Rae).
     G 1-10 G50
                  Mayes, Tracy rush for 8 yards to the AHS42 (Green, Alex).
     G 2-2 A42
                  Harris, Dwain rush for 4 yards to the AHS38, 1ST DOWN GHS (Green, Alex).
     G 1-10 A38
                  Mayes, Tracy rush for loss of 1 yard to the AHS39 (Lanxter, Kyrus),
                  PENALTY GHS illegal block 10 yards to the AHS49.
     G 1-21 A49
                  1st and 21.
     G 1-21 A49
                  Stroud, Coleman pass incomplete to Mayes, Tracy.
     G 2-21 A49
                  Stroud, Coleman pass incomplete to Beavers, KJ.
     G 3-21 A49
                  Mayes, Tracy rush for 3 yards to the AHS46 (Hicks, Bart).
     G 4-18 A46
                PENALTY GHS delay of game 5 yards to the GHS49.
     G 4-23 G49
                Stroud, Coleman punt 24 yards to the AHS27, downed.
----- 7 plays, 11 yards, TOP 02:39 ------
  A 1-10 A27 ALCOA drive start at 08:35 (2nd).
 A 1-10 A27 Shiverdecker, C rush for 3 yards to the AHS30 (Gillaspie, A.;Lovell, Reece).
 A 2-7 A30 Cobb, Randall rush for 8 yards to the AHS38, 1ST DOWN AHS.
 A 1-10 A38 Cobb, Randall pass complete to Lanxter, Kyrus for 9 yards to the AHS47 (Gillaspie, A.).
 A 2-1 A47
             Shiverdecker, C rush for 5 yards to the GHS48, 1ST DOWN AHS (Gillaspie, A.).
             Shiverdecker, C rush for 2 yards to the GHS46 (Fisher, Mark).
 A 1-10 G48
 A 2-8 G46
              Cobb, Randall rush for 3 yards to the GHS43 (Darnell, Logan; Gillaspie, A.).
 A 3-5 G43
A 3-5 G43
              Timeout Alcoa, clock 05:56.
             Cobb, Randall sacked for loss of 12 yards to the AHS45 (Harris, Dwain).
 A 4-17 A45 Thompson, Sam punt 42 yards to the GHS13, downed.
----- 7 plays, 18 yards, TOP 03:27 ------
     G 1-10 G13
                 GOODPASTURE drive start at 05:08 (2nd).
     G 1-10 G13
                  GHS ball on GHS14.
     G 1-10 G14
                  Stroud, Coleman pass complete to Beavers, KJ for 26 yards to the GHS40,
                  1ST DOWN GHS (Green, Alex).
     G 1-10 G40
                  Stroud, Coleman pass complete to Darnell, Logan for 10 yards to the 50
                  yardline, 1ST DOWN GHS (Hicks, Bart).
     G 1-10 G50
                  Lovell, Reece rush for 12 yards to the AHS38, 1ST DOWN GHS (Thompson, Sam).
     G 1-10 A38
                  Stroud, Coleman pass intercepted by Thompson, Sam at the AHS12,
                  Thompson, Sam return 10 yards to the AHS22 (Cunningham, B.).
 ----- 4 plays, 48 yards, TOP 01:03 -----
 A 1-10 A22 ALCOA drive start at 04:05 (2nd).
  A 1-10 A22
              Shiverdecker, C rush for 4 yards to the AHS26 (Clary, Josh; Gillaspie, A.).
  A 2-6 A26
              Cobb, Randall pass incomplete to Lanxter, Kyrus, PENALTY AHS pass
              interference declined.
 A 3-6 A26
              Cobb, Randall rush for 6 yards to the AHS32, 1ST DOWN AHS (Fisher,
              Mark; Gillaspie, A.).
              Shiverdecker, C rush for 3 yards to the AHS35 (Groves, Q.; Lovell, Reece).
  A 1-10 A32
  A 2-7 A35
              Cobb, Randall pass incomplete to Lanxter, Kyrus.
  A 3-7 A35
              Cobb, Randall pass complete to Lanxter, Kyrus for 18 yards to the GHS47,
              1ST DOWN AHS (Cunningham, B.).
 A 1-10 G47
              Cobb, Randall pass complete to Sommer, Brian for 15 yards to the GHS32,
              {\tt 1ST} {\tt DOWN} {\tt AHS} (Gillaspie, A.).
 A 1-10 G32
              Cobb, Randall sacked for loss of 7 yards to the GHS39 (Lovell, Reece),
              PENALTY AHS intentional grounding 5 yards to the GHS44.
  A 2-22 G44
              2nd and 22.
 A 2-22 G44
              Cobb, Randall sacked for loss of 3 yards to the GHS47 (Fisher, Mark).
  A 3-25 G47
              PENALTY AHS false start 5 yards to the AHS48.
             Cobb, Randall pass incomplete to Sommer, Brian.
 A 3-30 A48
 A 4-30 A48 Thompson, Sam punt 41 yards to the GHS11, downed.
    ----- 10 plays, 26 yards, TOP 04:05 ------
     G 1-10 G11 GOODPASTURE drive start at 00:00 (2nd).
     G 1-10 G11 End of half, clock 00:00.
                                   ==END OF 2nd QUARTER===
                                   ALCOA 10, GOODPASTURE 3
```

Play-by-Play Summary (3rd quarter) G 1-10 G11 Start of 3rd quarter, clock 12:00. G 1-10 G11 Change of possession, AHS ball on AHS40, 1st and 10. Guzzo, Reed kickoff 55 yards to the GHS5, Mayes, Tracy return 18 yards to the GHS23 (Dunkin, Justin). G 1-10 G23 Lovell, Reece rush for 3 yards to the GHS26 (Hicks, Bart). G 2-7 G26 Lovell, Reece rush for 1 yard to the GHS27 (Marsh, Cody; Hicks, Bart). G 3-6 G27 Stroud, Coleman pass incomplete to Beavers, KJ. G 4-6 G27 Stroud, Coleman punt 14 yards to the GHS41, out-of-bounds. ----- 3 plays, 4 yards, TOP 00:00 -----A 1-10 G41 ALCOA drive start at 10:27 (3rd), AHS ball on GHS41. A 1-10 G41 Shiverdecker, C rush for 5 yards to the GHS36 (Gillaspie, A.). A 2-5 G36 Tate, Darrell rush for 12 yards to the GHS24, 1ST DOWN AHS (Rogan, M.). A 1-10 G24 Tate, Darrell rush for 4 yards to the GHS20 (Clary, Josh; Harris, Dwain). Shiverdecker, C rush for 9 yards to the GHS11, 1ST DOWN AHS (Lovell, Reece). A 2-6 G20 A 1-10 G11 Tate, Darrell rush for 3 yards to the GHS8 (Groves, Q.; Gillaspie, A.). A 2-7 G08 Shiverdecker, C rush for 8 yards to the GHS0, 1ST DOWN AHS, TOUCHDOWN, clock 07:38. Guzzo, Reed kick attempt good. _____ ALCOA 17, GOODPASTURE 3 ----- 6 plays, 41 yards, TOP 02:49 ------Guzzo, Reed kickoff 47 yards to the GHS13, Cunningham, B. return 10 yards to the GHS23 (Robinson, T.). G 1-10 G23 GOODPASTURE drive start at 07:29 (3rd). G 1-10 G23 Medley, Shantz rush for 14 yards to the GHS37, 1ST DOWN GHS (Hicks, Bart), PENALTY AHS personal foul 15 yards to the AHS48, 1ST DOWN GHS. G 1-10 A48 1st and 10. G 1-10 A48 Rogan, M. rush for 5 yards to the AHS43 (Lanxter, Kyrus). G 2-5 A43 Harris, Dwain rush for 1 yard to the AHS42 (Hodge, Troy). G 3-4 A42 Timeout Goodpasture, clock 06:00. G 3-4 A42 Medley, Shantz rush for 3 yards to the AHS39 (Hicks, Bart). G 4-1 A39 Stroud, Coleman rush for 2 yards to the AHS37, 1ST DOWN GHS (Hodge, Troy; Sykes, Rae). G 1-10 A37 Harris, Dwain rush for 9 yards to the AHS28 (Green, Alex). G 2-1 A28 Harris, Dwain rush for 3 yards to the AHS25, 1ST DOWN GHS (Hicks, Bart). Medley, Shantz rush for 7 yards to the AHS18 (Hodge, Troy). G 1-10 A25 G 2-3 A18 Harris, Dwain rush for 5 yards to the AHS13, 1ST DOWN GHS (Green, Alex; Hicks, Bart). G 1-10 A13 Medley, Shantz rush for no gain to the AHS13 (Sykes, Rae). Harris, Dwain rush for 5 yards to the AHS8 (Cooper, Neil). G 2-10 A13 G 3-5 A08 Stroud, Coleman pass incomplete to Rogan, M.. G 4-5 A08 Timeout Goodpasture, clock 03:16. G 4-5 A08 Stroud, Coleman rush for 4 yards to the AHS4 (Hodge, Troy). ----- 13 plays, 73 yards, TOP 04:19 -----A 1-10 A04 ALCOA drive start at 03:10 (3rd). A 1-10 A04 AHS ball on AHS5. A 1-10 A05 Shiverdecker, C rush for 4 yards to the AHS9 (Fisher, Mark). A 2-6 A09 Shiverdecker, C rush for 16 yards to the AHS25, 1ST DOWN AHS (Gillaspie, A.). Tate, Darrell rush to the AHS35, fumble forced by Cunningham, B., fumble by A 1-10 A25 Tate, Darrell recovered by AHS Lanxter, Kyrus at AHS45, 1ST DOWN AHS. A 1-10 A45 Shiverdecker, C rush for 2 yards to the AHS47 (Groves, Q.). Sommer, Brian rush for 25 yards to the GHS28, 1ST DOWN AHS (Darnell, A 2-8 A47 Logan; Groves, Q.). A 1-10 G28 Shiverdecker, C rush for loss of 2 yards to the GHS30 (Cunningham, B.). A 2-12 G30 Cobb, Randall pass complete to Sommer, Brian for 12 yards to the GHS18, 1ST DOWN AHS (Darnell, Logan). Tate, Darrell rush for 3 yards to the GHS15 (Groves, Q.; Gillaspie, A.). A 1-10 G18 ==END OF 3rd QUARTER===

==END OF 3rd QUARTER=== ALCOA 17, GOODPASTURE 3

```
A 2-7 G15
             Start of 4th quarter, clock 12:00.
 A 2-7 G15
             Sommer, Brian rush for 2 yards to the GHS13 (Darnell, Logan), PENALTY AHS
             holding 10 yards to the GHS23.
 A 2-15 G23
             2nd and 15.
 A 2-15 G23
             Cobb, Randall pass complete to Lanxter, Kyrus for 23 yards to the GHSO,
             1ST DOWN AHS, TOUCHDOWN, clock 11:45.
             Guzzo, Reed kick attempt good.
                                 ALCOA 24, GOODPASTURE 3
                                 ----- 10 plays, 95 yards, TOP 03:25 -----
             Guzzo, Reed kickoff 50 yards to the GHS10, Cunningham, B. return 38 yards to
             the GHS48 (Green, Alex).
     G 1-10 G48
                GOODPASTURE drive start at 11:45 (4th).
     G 1-10 G48
                Stroud, Coleman rush for 1 yard to the GHS49 (Hodge, Troy).
     G 2-9 G49
                 Lovell, Reece rush for 6 yards to the AHS45 (Dunkin, Justin).
     G 3-3 A45
                Lovell, Reece rush for 10 yards to the AHS35, 1ST DOWN GHS (Hodge, Troy).
     G 1-10 A35
                 Lovell, Reece rush for no gain to the AHS35 (Marsh, Cody).
     G 2-10 A35
                 Stroud, Coleman pass complete to Medley, Shantz for 7 yards to the AHS28
                 (Lanxter, Kyrus; Hicks, Bart).
     G 3-3 A28
                Lovell, Reece rush for 1 yard to the AHS27 (Dunkin, Justin).
                Mayes, Tracy rush for 1 yard to the AHS26 (Keller, Bobby).
     G 4-2 A27
----- 7 plays, 26 yards, TOP 03:38 -----
 A 1-10 A26
            ALCOA drive start at 08:07 (4th).
 A 1-10 A26 AHS ball on AHS25.
 A 1-10 A25
            Shiverdecker, C rush for 43 yards to the GHS32, 1ST DOWN AHS (Rogan, M.).
            Tate, Darrell rush for 2 yards to the GHS30 (Groves, Q.).
 A 1-10 G32
             Shiverdecker, C rush for 25 yards to the GHS5, 1ST DOWN AHS (Rogan, M.).
 A 2-8 G30
 A 1-G G05
             Shiverdecker, C rush for 5 yards to the GHSO, TOUCHDOWN, clock 06:21.
             Guzzo, Reed kick attempt good.
                                 ALCOA 31, GOODPASTURE 3
                                 ______
----- 4 plays, 75 yards, TOP 01:46 -----
             Guzzo, Reed kickoff 37 yards to the GHS23, Lovell, Tyler return 8 yards to
             the GHS31 (Hodge, Troy).
                GOODPASTURE drive start at 06:21 (4th).
     G 1-10 G31
     G 1-10 G31
                 Mahan, Whit pass complete to Beavers, KJ for 20 yards to the AHS49,
                 1ST DOWN GHS (Hodge, Troy).
     G 1-10 A49
                 Lovell, Reece rush for 3 yards to the AHS46 (Hodge, Troy).
     G 2-7 A46
                 Mayes, Tracy rush for 3 yards to the AHS43 (Hicks, Bart).
     G 3-4 A43
                 Lovell, Reece rush for 5 yards to the AHS38, 1ST DOWN GHS (Dunkin, Justin).
     G 1-10 A38
                 Mahan, Whit pass intercepted by Sommer, Brian at the AHS11, Sommer,
                 Brian return -1 yards to the AHS10 (Darnell, Logan).
----- 5 plays, 31 yards, TOP 02:20 -----
            ALCOA drive start at 04:01 (4th).
 A 1-10 A10
 A 1-10 A10
            Shiverdecker, C rush for 3 yards to the AHS13 (Sutton, Jon.; Gillaspie, A.).
 A 2-7 A13 Tate, Darrell rush for 3 yards to the AHS16 (Gillaspie, A.).
 A 3-4 A16 Shiverdecker, C rush for loss of 3 yards to the AHS13 (Harris, Dwain).
 A 4-7 A13
A 4-7 A13
             Timeout Alcoa, clock 01:48.
            Thompson, Sam punt 39 yards to the GHS48, downed.
----- 3 plays, 3 yards, TOP 02:25 -----
     G 1-10 G48
                 GOODPASTURE drive start at 01:36 (4th).
     G 1-10 G48
                 Mahan, Whit pass complete to Beavers, KJ for 11 yards to the AHS41,
                 1ST DOWN GHS (Lanxter, Kyrus), PENALTY AHS pass interference 5
                 yards to the AHS36, 1ST DOWN GHS.
     G 1-10 A36
                 1st and 10.
     G 1-10 A36
                 Mahan, Whit rush to the AHS37, fumble by Mahan, Whit recovered by GHS
                 Mahan, Whit at AHS35.
     G 2-9 A35
                 Mahan, Whit rush to the AHS36, fumble by Mahan, Whit recovered by GHS
                 Mahan, Whit at AHS35.
     G 3-9 A35 End of game, clock 00:00.
 ----- 3 plays, 17 yards, TOP 01:36 -----
                                 =====FINAL SCORE=====
```

ALCOA 31, GOODPASTURE 3

Play-by-Play Summary (4th quarter)

Play Breakdown Summary

Play Breakdown Summary (Final) 2006 Blue Cross Bowl

Alcoa vs Goodpasture (Dec 01, 2006 at Murfreesboro, Tenn.)

Alcoa				Goodpasture
Down	RUN	PASS	Tota	. Down RUN PASS Total
OVERALL	36	16	5	OVERALL 45 11 56
1ST DOWN	19	5	2	1ST DOWN 21 7 28
2ND DOWN-SHORT	3	C		2ND DOWN-SHORT 6 0 6
2ND DOWN-MIDDLE	4	1		2ND DOWN-MIDDLE 2 0 2
2ND DOWN-LONG	7	5	1	2 2ND DOWN-LONG 6 2 8
3RD DOWN-SHORT	1	C		3RD DOWN-SHORT 2 0 2
3RD DOWN-MIDDLE	1	C		3RD DOWN-MIDDLE 4 0 4
3RD DOWN-LONG	1	5		3RD DOWN-LONG 1 2 3
4TH DOWN	0	C		4TH DOWN
_				
Alcoa				Goodpasture
Formation R	UN P	ASS	Total	Formation RUN PASS Total
	36	16	52	

Play Breakdown

Play Breakdown (Final) 2006 Blue Cross Bowl

Alcoa vs Goodpasture (Dec 01, 2006 at Murfreesboro, Tenn.)

Alcoa (Sorted by Play type)

Alcoa (Sorted by Play typ	e)
1ST DOWN RUN (19 RUN, 5 PASS) 1-10 A32 #20 3 [] 1-10 A27 #20 3 [] 1-10 A10 #20 3 [] 1-10 A25 #20 43 [] 1-10 A20 #20 3 [] 1-10 A41 #20 5 [] 1-10 G41 #20 5 [] 1-10 G48 #20 2 [] 1-10 G28 #20 4 [] 1-10 A25 #20 4 [] 1-10 G28 #20 -2 [] 1-10 G32 #24 2 [] 1-10 G32 #24 2 [] 1-10 G32 #24 4 [] 1-10 G32 #24 4 [] 1-10 G31 #24 3 [] 1-10 G11 #24 3 [] 1-10 G18 #24 3 [] 1-10 G18 #24 3 [] 1-10 G18 #24 3 []	1ST DOWN PASS 1-15 A49 #7 to #4 51 [] 1-10 A38 #7 to #4 9 [] 1-10 A30 #7 to #4 8 [] 1-10 G47 #7 to #6 15 [] 1-10 G32 #7 to # SACK []
2ND-SHORT RUN (3 RUN, 0 PASS) 2-1 A47 #20 5 [] 2-2 A38 #20 3 [] 2-3 G06 #20 -3 []	2ND-SHORT PASS
2ND-MIDDLE RUN (4 RUN, 1 PASS) 2-6 G20 #20 9 [] 2-5 A46 #20 3 [] 2-6 A09 #20 16 [] 2-5 G36 #24 12 []	2ND-MIDDLE PASS 2-6 A26 #7 to #4 - []
2ND-LONG RUN (7 RUN, 5 PASS) 2-7 G08 #20 8 [] 2-8 G30 #20 25 [] 2-7 A13 #24 3 [] 2-8 A47 #6 25 [] 2-7 G15 #6 2 [] 2-8 G46 #7 3 [] 2-7 A30 #7 8 []	2ND-LONG PASS 2-15 G23 #7 to #4 23 [] 2-7 A23 #7 to #4 - [] 2-7 A35 #7 to #4 - [] 2-12 G30 #7 to #6 12 [] 2-22 G44 #7 to # SACK []

```
3RD-SHORT RUN (1 RUN, 0 PASS)
                                                                3RD-SHORT PASS
3-2 A49 #20 5 [ ]
3RD-MIDDLE RUN (1 RUN, 0 PASS)
                                                                3RD-MIDDLE PASS
3-4 A16 #20 -3 [ ]
3RD-LONG RUN (1 RUN, 5 PASS)
                                                                3RD-LONG PASS
                                                                3-7 A23 #7 to #4 64 [ ]
3-7 A35 #7 to #4 18 [ ]
3-6 G09 #7 to #6 -1 [ ]
3-30 A48 #7 to #6 - [ ]
3-6 A26 #7 6 [ ]
                                                                3-30 A48 #7 to #6
                                                                3-5 G43 #7 to # SACK [
                                                                                             - 1
4TH DOWN RUN (0 RUN, 0 PASS)
                                                                4TH DOWN PASS
Play Breakdown
                                       Play Breakdown (Final)
                                        2006 Blue Cross Bowl
                      Alcoa vs Goodpasture (Dec 01, 2006 at Murfreesboro, Tenn.)
                                  Goodpasture (Sorted by Play type)
1ST DOWN RUN (21 RUN, 7 PASS)
                                                                1ST DOWN PASS
                                                                1-21 A49 #1 to #22 - [ ]
1-10 A18 #1 4 [ ]
                                                                1-10 A38 #1 to #3 INT [ ]
1-10 A38 #12 to #6 INT [ ]
1-10 G48 #1
              1 [
1-10 A36 #12 -1 [
                                                                1-10 G40 #1 to #7
1-10 G14 #1 to #85
                                                                                     10 [
1-10 G50 #22 8 [
                    ]
                                                                                              ]
1-10 A35 #22 8 [
                                                                                      26 [
                                                                                              ]
                                                                1-10 G31 #12 to #85 20 [
1-10 G48 #12 to #85 11 [
1-10 A38 #22 -1 [
                                                                                               1
1-10 A37 #33 9 [
1-10 G38 #33 12 [
1-1 A09 #38 0 [
1-10 A13 #38 0 [
1-10 A25 #38 7 [
1-10 G23 #38 14 [
1-10 A49 #44 3 [
1-10 G22 #44 2 [
1-10 G23 #44 3 [
1-10 A35 #44 0 [
1-2 A02 #44 1 [
1-10 G50 #44 12 [
1-10 G49 #44 4 [
                    ]
1-10 G33 #44 16 [
                    ]
1-10 A48 #9 5 [
2ND-SHORT RUN (6 RUN, 0 PASS)
                                                                2ND-SHORT PASS
2-1 A01 #1 -1 [ ]
2-1 A28 #33 3 [
2-3 A18 #33 5 [ ]
2-2 A42 #33 4 [
                    ]
2-2 A27 #44 9 [
                    ]
2-1 A09 #44 7 [ ]
2ND-MIDDLE RUN (2 RUN, 0 PASS)
                                                                2ND-MIDDLE PASS
2-6 A47 #1 12 [ ]
2-5 A43 #33 1 [
                                                                2ND-LONG PASS
2ND-LONG RUN (6 RUN, 2 PASS)
2-9 A35 #12 -1 [ ]
2-7 A46 #22 3 [ ]
                                                                2-10 A35 #1 to #38 7 [
2-21 A49 #1 to #85 - [
                                                                                               ]
2-8 G24 #28 6 [
2-10 A13 #33 5 [
2-7 G26 #44 1 [
```

3RD-SHORT PASS

2-9 G49 #44 6 [

3-2 A02 #1 -3 [] 3-2 G30 #38 3 []

3RD-SHORT RUN (2 RUN, 0 PASS)

]

3RD-MIDDLE RUN (4 RUN, 0 PASS)	3RD-MIDDLE PASS
3-4 A42 #38 3 []	
3-4 A43 #44 5 []	
3-3 A45 #44 10 []	
3-3 A28 #44 1 []	
3RD-LONG RUN (1 RUN, 2 PASS)	3RD-LONG PASS
3-21 A49 #22 3 []	3-6 G27 #1 to #85 - []
	3-5 A08 #1 to #9 - []
4TH DOWN RUN (3 RUN, 0 PASS)	4TH DOWN PASS
4-5 A08 #1 4 []	
4-1 A39 #1 2 []	
4-2 A27 #22 1 []	
1 2 112 112 1	

2005 Class 2A Football Playoffs

November 4 - December 2, 2005





Notes:

Scoring Summary

Scoring Summary (Final)
2005 Blue Cross Bowl
Goodpasture vs Alcoa (12/2/05 at Murfreesboro, TN)

Goodpasture (11-4) vs. Alcoa (14-1)

Date: 12/2/05 Site: Murfreesboro, TN Stadium: Floyd Stadium

Attendance: 3540

 Score by Quarters
 1
 2
 3
 4
 Score

 ---- - - - - -

 Goodpasture
 0
 0
 13
 0
 13

 Alcoa
 7
 27
 7
 14
 55

Scoring Summary:

```
1st 05:47 AHS - Lindsey, Dustin 1 yd run (Guzzo, Reed kick)
                                                 6 plays, 26 yards, TOP 2:45, GCHS 0 - AHS 7
2nd 10:52 AHS - Lindsey, Dustin 27 yd pass from Feigler, Joei (Guzzo, Reed kick)
                                                3 plays, 53 yards, TOP 0:45, GCHS 0 - AHS 14 \,
    06:52 AHS - Lanxter, Kyrus 6 yd pass from Feigler, Joei (Guzzo, Reed kick)
                                                5 plays, 32 yards, TOP 1:42, GCHS 0 - AHS 21
   05:32 AHS - Lanxter, Kyrus 26 yd pass from Feigler, Joei (TEAM rush failed)
                                                 1 play, 26 yards, TOP 0:08, GCHS 0 - AHS 27
   01:05 AHS - Lindsey, Dustin 47 yd pass from Feigler, Joei (Guzzo, Reed kick)
                                                3 plays, 79 yards, TOP 1:25, GCHS 0 - AHS 34
3rd 04:45 GCHS - Medley, Shantz 17 yd run (Paul, Clay kick)
                                               13 plays, 74 yards, TOP 4:56, GCHS 7 - AHS 34
   02:48 GCHS - Lovell, Reece 6 yd run (Paul, Clay kick failed)
                                               2 plays, 24 yards, TOP 0:15, GCHS 13 - AHS 34
   02:31 AHS - Shiverdecker, C 86 yd kickoff return (Guzzo, Reed kick)
                                                                            GCHS 13 - AHS 41
4th 07:15 AHS - Shiverdecker, C 2 yd run (Guzzo, Reed kick)
                                              10 plays, 48 yards, TOP 5:45, GCHS 13 - AHS 48
   06:25 AHS - Shiverdecker, C 8 yd run (Guzzo, Reed kick)
                                               2 plays, 26 yards, TOP 0:43, GCHS 13 - AHS 55
```

```
Kickoff time: 7:06 PM End of Game: 9:35 Total elapsed time: 2:29
Officials: Referee: Al Simmons; Umpire: Eric Bradford; Linesman: Bill Marbet;
Line judge: Mike Salas; Back judge: John Troy; Field judge: Ira Spence ECO;
Scorer: Morris/Layman;
Temperature: 32 Wind: 6mph NE Weather: Cold Partly Cloudy
```

Offensive MVP: Chris Shiverdecker (AHS)

Defensive MVP:Bart Hicks (AHS)

Alcoa sets new state record - Most Points in Playoffs 252

Alcoa - 2nd team to avg >50 ppg in playoffs (1st-Tenn.HS)

Team Statistics

Team Statistics (Final) $2005 \ \mbox{Blue Cross Bowl}$ Goodpasture vs Alcoa (12/2/05 at Murfreesboro, TN)

FIRST DOWNS 17 15 Rushing 14 9 Passing 3 5 Penalty 0 1 NET YARDS RUSHING 205 255 Rushing Attempts 44 40 Average Per Rush 4.7 6.4 Yards Gained Rushing 227 262 Yards Lost Rushing 22 7 NET YARDS PASSING 64 140 Completions-Attempts-Int 4-18-1 9-11-0 Average Per Attempt 3.6 12.7 Average Per Completion 16.0 15.6 TOTAL OFFENSE YARDS 269 395 Total offense plays 62 51 Average Gain Per Play 4.3 7.7 Fumbles: Number-Lost 4-3 1-1 Penalties: Number-Lost 4-3 1-1 Penalties: Number-Yards 2-6 6-45 PUNTS-YARDS 3-79 3-123 Average Yards Per Punt 26.3 41.0 Net Yards Pe		GCHS	AHS
Rushing 14 9 Passing 3 5 Penalty 0 1 NET YARDS RUSHING 205 255 Rushing Attempts 44 40 Average Per Rush 4.7 6.4 Yards Gained Rushing 227 262 Yards Lost Rushing 22 7 NET YARDS PASSING 64 140 Completions-Attempts-Int 4-18-1 9-11-0 Average Per Attempt 3.6 12.7 Average Per Completion 16.0 15.6 TOTAL OFFENSE YARDS 269 395 Total offense plays 62 51 Average Gain Per Play 4.3 7.7 Fumbles: Number-Lost 4-3 1-1 Penalties: Number-Yards 2-6 6-45 PUNTS-YARDS 3-79 3-123 Average Yards Per Punt 26.3 41.0 Net Yards Per Punt 26.3 40.0 Inside 20 0 0 Touchbacks 0 0 Net Yards Per Kickoff 35.8	FIRST DOWNS	17	15
Passing. 3 5 Penalty. 0 1 NET YARDS RUSHING. 205 255 Rushing Attempts. 44 40 Average Per Rush. 4.7 6.4 Yards Gained Rushing. 227 262 Yards Lost Rushing. 22 7 NET YARDS PASSING. 64 140 Completions-Attempts-Int. 4-18-1 9-11-0 Average Per Attempt. 3.6 12.7 Average Per Completion. 16.0 15.6 TOTAL OFFENSE YARDS. 269 395 Total offense plays. 62 51 Average Gain Per Play. 4.3 7.7 Fumbles: Number-Lost. 4-3 1-1 Penalties: Number-Lost. 4-3 1-1 Penalties: Number-Lost. 4-3 1-7 Fumbles: Number-Lost. 4-3 1-1 Penalties: Number-Lost. 4-3 1-1 Penalties: Number-Lost. 4-3 4-1 Average Yards Per Punt. 26.3 <			_
Penalty 0 1 NET YARDS RUSHING. 205 255 Rushing Attempts. 44 40 Average Per Rush. 4.7 6.4 Yards Gained Rushing. 227 262 Yards Lost Rushing. 22 7 NET YARDS PASSING. 64 140 Completions-Attempts-Int. 4-18-1 9-11-0 Average Per Attempt. 3.6 12.7 Average Per Completion 16.0 15.6 TOTAL OFFENSE YARDS. 269 395 Total offense plays. 62 51 Average Gain Per Play. 4.3 7.7 Fumbles: Number-Lost. 4-3 1-1 Penalties: Number-Yards. 2-6 6-45 PUNTS-YARDS. 3-79 3-123 Average Yards Per Punt. 26.3 41.0 Net Yards Per Punt. 26.3 41.0 Net Yards Per Punt. 26.3 40.0 Touchbacks. 0 0 Average Yards Per Kickoff. 35.8	_	3	
NET YARDS RUSHING. 205 Rushing Attempts. 44 40 Average Per Rush. 4.7 6.4 Yards Gained Rushing. 227 262 Yards Lost Rushing. 22 7 NET YARDS PASSING. 64 140 Completions-Attempts-Int. 4-18-1 9-11-0 Average Per Attempt. 3.6 12.7 Average Per Completion. 16.0 15.6 TOTAL OFFENSE YARDS. 269 395 Total offense plays. 62 51 Average Gain Per Play. 4.3 7.7 Fumbles: Number-Lost. 4-3 1-1 Penalties: Number-Yards. 2-6 6-45 PUNTS-YARDS. 3-79 3-123 Average Yards Per Punt. 26.3 41.0 Net Yards Per Punt. 26.3 41.0 Net Yards Per Punt. 26.3 40.0 Inside 20. 0 0 Touchbacks. 0 0 Net Yards Per Kickoff. 35.8 48.1	_	0	1
Average Per Rush. 4.7 6.4 Yards Gained Rushing. 227 262 Yards Lost Rushing. 222 7 NET YARDS PASSING. 64 140 Completions-Attempts-Int. 4-18-1 9-11-0 Average Per Attempt. 3.6 12.7 Average Per Completion. 16.0 15.6 TOTAL OFFENSE YARDS. 269 395 Total offense plays. 62 51 Average Gain Per Play. 4.3 7.7 Fumbles: Number-Lost. 4-3 1-1 Penalties: Number-Yards. 2-6 6-45 PUNTS-YARDS. 3-79 3-123 Average Yards Per Punt. 26.3 41.0 Net Yards Per Punt. 26.3 40.0 Inside 20. 0 0 Touchbacks. 0 0 0 Touchbacks. 0 0 0 Fair catch. 0 1 KICKOFFS-YARDS. 4-143 8-385 Average Yards Per Kickoff. 35.8 48.1 Net Yards Per Kickoff. 12.8 40.2 Touchbacks. 0 0 0 Punt returns: Number-Yards-TD. 2-3-0 0-0-0 Average Per Return. 9.0 30.7 Interceptions: Number-Yds-TD 7-63-0 3-92-1 Average Per Return. 9.0 30.7 Interceptions: Number-Yds-TD. 0-0-0 1-18-0 Fumble Returns: Number-Yds-TD. 0-0-0 1-18-0 Fumble Returns: Number-Yds-TD. 0-0-0 0-0-0 Miscellaneous Yards. 0 0 0 Possession Time. 22:45 25:15 1st Quarter. 4:42 7:18 2nd Quarter. 8:00 4:00 3rd Quarter. 8:00 4:00 3rd Quarter. 8:00 4:00 3rd Quarter. 8:01 4th Quarter. 3:14 8:46 Third-Down Conversions. 8 of 15 4 of 10 Fourth-Down Conversions. 1 of 3 0 of 1 Red-Zone Scores-Chances. 2-2 4-5 Sacks By: Number-Yards. 0-0-2 Sacks By: Number-Yards. 0-0-2		205	255
Average Per Rush. 4.7	Rushing Attempts	44	40
Yards Lost Rushing. 227 7 NET YARDS PASSING. 64 140 Completions-Attempts-Int. 4-18-1 9-11-0 Average Per Attempt. 3.6 12.7 Average Per Completion. 16.0 15.6 TOTAL OFFENSE YARDS. 269 395 Total offense plays. 62 51 Average Gain Per Play. 4.3 7.7 Fumbles: Number-Lost. 4-3 1-1 Penalties: Number-Yards. 2-6 6-45 PUNTS-YARDS. 3-79 3-123 Average Yards Per Punt. 26.3 41.0 Net Yards Per Punt. 26.3 40.0 Inside 20. 0 0 Touchbacks. 0 0 Net Yards Per Kickoff. 35.8 48.1 KICKOFFS-YARDS. 4-143 8-385 Average Yards Per Kickoff. 35.8 48.1 Net Yards Per Kickoff. 35.8 48.1 Net Yards Per Kickoff. 12.8 40.2 Touchbacks. 0 0 Net Yards Per Return. 1.5 0.0	Average Per Rush	4.7	6.4
Yards Lost Rushing. 22 7 NET YARDS PASSING. 64 140 Completions-Attempts-Int. 4-18-1 9-11-0 Average Per Attempt. 3.6 12.7 Average Per Completion. 16.0 15.6 TOTAL OFFENSE YARDS. 269 395 Total offense plays. 62 51 Average Gain Per Play. 4.3 7.7 Fumbles: Number-Lost. 4-3 1-1 Penalties: Number-Yards. 2-6 6-45 PUNTS-YARDS. 3-79 3-123 Average Yards Per Punt. 26.3 41.0 Net Yards Per Punt. 26.3 40.0 Inside 20. 0 0 Touchbacks. 0 0 Average Yards Per Kickoff. 35.8 48.1 KICKOFFS-YARDS. 4-143 8-385 Average Yards Per Kickoff. 35.8 48.1 Net Yards Per Kickoff. 12.8 40.2 Touchbacks. 0 0 Net Yards Per Return. 1.5		227	262
Completions-Attempts-Int. 4-18-1 9-11-0 Average Per Attempt. 3.6 12.7 Average Per Completion. 16.0 15.6 TOTAL OFFENSE YARDS. 269 395 Total offense plays. 62 51 Average Gain Per Play. 4.3 7.7 Fumbles: Number-Lost. 4-3 1-1 Penalties: Number-Yards. 2-6 6-45 PUNTS-YARDS. 3-79 3-123 Average Yards Per Punt. 26.3 41.0 Net Yards Per Punt. 26.3 40.0 Inside 20. 0 0 50+ Yards. 0 0 Touchbacks. 0 0 0 Fair catch. 0 0 0 Fuch backs. 0 0	Yards Lost Rushing	22	7
Average Per Attempt	NET YARDS PASSING	64	140
Average Per Completion	Completions-Attempts-Int	4-18-1	9-11-0
TOTAL OFFENSE YARDS. 269 395 Total offense plays. 62 51 Average Gain Per Play. 4.3 7.7 Fumbles: Number-Lost. 4-3 1-1 Penalties: Number-Yards. 2-6 6-45 PUNTS-YARDS. 3-79 3-123 Average Yards Per Punt. 26.3 41.0 Net Yards Per Punt. 26.3 40.0 Inside 20. 0 0 50+ Yards. 0 0 Touchbacks. 0 0 Fair catch. 0 0 KICKOFFS-YARDS. 4-143 8-385 Average Yards Per Kickoff. 35.8 48.1 Net Yards Per Kickoff. 35.8 48.1 Net Yards Per Kickoff. 12.8 40.2 Touchbacks. 0 0 Punt returns: Number-Yards-TD. 2-3-0 0-0-0 Average Per Return. 9.0 30.7 Interceptions: Number-Yds-TD. 0-0-0 1-18-0 Fumble Returns: Number-Yds-TD. 0-0-0	Average Per Attempt	3.6	12.7
Total offense plays 62 51 Average Gain Per Play 4.3 7.7 Fumbles: Number-Lost 4-3 1-1 Penalties: Number-Yards 2-6 6-45 PUNTS-YARDS 3-79 3-123 Average Yards Per Punt 26.3 41.0 Net Yards Per Punt 26.3 40.0 Inside 20 0 0 50+ Yards 0 0 Touchbacks 0 0 Touchbacks 0 0 KICKOFFS-YARDS 4-143 8-385 Average Yards Per Kickoff 35.8 48.1 Net Yards Per Kickoff 35.8 48.1 Net Yards Per Kickoff 12.8 40.2 Touchbacks 0 0 Punt returns: Number-Yards-TD 2-3-0 0-0-0 Average Per Return 1.5 0.0 Kickoff returns: Number-Yds-TD 7-63-0 3-92-1 Average Per Return 9.0 30.7 Interceptions: Number-Yds-TD 0-0-0 1-18-0 Fumble Returns: Number-Yds-TD 0-0-0 0-0-0 <td>Average Per Completion</td> <td>16.0</td> <td>15.6</td>	Average Per Completion	16.0	15.6
Average Gain Per Play. 4.3 7.7 Fumbles: Number-Lost. 4-3 1-1 Penalties: Number-Yards. 2-6 6-45 PUNTS-YARDS. 3-79 3-123 Average Yards Per Punt. 26.3 41.0 Net Yards Per Punt. 26.3 40.0 Inside 20. 0 0 0 50+ Yards. 0 0 0 Touchbacks. 0 0 0 Touchbacks. 0 0 1 KICKOFFS-YARDS. 4-143 8-385 Average Yards Per Kickoff. 35.8 48.1 Net Yards Per Kickoff. 12.8 40.2 Touchbacks. 0 0 0 Punt returns: Number-Yards-TD. 2-3-0 0-0-0 Average Per Return. 1.5 0.0 Kickoff returns: Number-Yds-TD 7-63-0 3-92-1 Average Per Return. 9.0 30.7 Interceptions: Number-Yds-TD. 0-0-0 1-18-0 Fumble Returns: Number-Yds-TD. 0-0-0 0-0-0 Miscellaneous Yards. 0 0 0 Possession Time. 22:45 25:15 1st Quarter. 4:42 7:18 2nd Quarter. 8:00 4:00 3rd Quarter. 8:00 4:00 3rd Quarter. 8:01 4:04 10 Fourth-Down Conversions. 1 of 3 0 of 1 Red-Zone Scores-Chances. 2-2 4-5 Sacks By: Number-Yards. 0-0-0 2-19 PAT Kicks. 1-2		269	395
Fumbles: Number-Lost. 4-3 1-1 Penalties: Number-Yards. 2-6 6-45 PUNTS-YARDS. 3-79 3-123 Average Yards Per Punt. 26.3 41.0 Net Yards Per Punt. 26.3 40.0 Inside 20. 0 0 50+ Yards. 0 0 Touchbacks. 0 0 KICKOFFS-YARDS. 4-143 8-385 Average Yards Per Kickoff. 35.8 48.1 Net Yards Per Kickoff. 12.8 40.2 Touchbacks. 0 0 Net Yards Per Kickoff. 12.8 40.2 Touchbacks. 0 0 Punt returns: Number-Yards-TD. 2-3-0 0-0-0 Average Per Return. 1.5 0.0 Kickoff returns: Number-Yds-TD 7-63-0 3-92-1 Average Per Return. 9.0 30.7 Interceptions: Number-Yds-TD 0-0-0 1-18-0 Fumble Returns: Number-Yds-TD 0-0-0 0-0-0 Miscellaneous Yards. 0 0 Opsession Time. 22:45 25:1			
Penalties: Number-Yards 2-6 6-45 PUNTS-YARDS 3-79 3-123 Average Yards Per Punt 26.3 41.0 Net Yards Per Punt 26.3 40.0 Inside 20 0 0 50+ Yards 0 0 Touchbacks 0 0 Fair catch 0 1 KICKOFFS-YARDS 4-143 8-385 Average Yards Per Kickoff 35.8 48.1 Net Yards Per Kickoff 12.8 40.2 Touchbacks 0 0 Punt returns: Number-Yards-TD 2-3-0 0-0-0 Average Per Return 1.5 0.0 Kickoff returns: Number-Yads-TD 7-63-0 3-92-1 Average Per Return 9.0 30.7 Interceptions: Number-Yds-TD 0-0-0 1-18-0 Fumble Returns: Number-Yds-TD 0-0-0 0-0-0 Miscellaneous Yards 0 0 22:45 25:15 1st Quarter 4:42 7:18 2nd Quarter 8:00 4:00 3rd Quarter 8:01 4			
PUNTS-YARDS 3-79 3-123 Average Yards Per Punt 26.3 41.0 Net Yards Per Punt 26.3 40.0 Inside 20 0 0 50+ Yards 0 0 Touchbacks 0 0 Fair catch 0 1 KICKOFFS-YARDS 4-143 8-385 Average Yards Per Kickoff 35.8 48.1 Net Yards Per Kickoff 12.8 40.2 Touchbacks 0 0 Touchbacks 0 0 Varrads Per Kickoff 12.8 40.2 Touchbacks 0 0 Varrads Per Kickoff 12.8 40.2 Touchbacks 0 0 Varrads Per Kickoff 12.8 40.2 Touchbacks 0 0 Varrads Per Keturn 1.5 0.0 Kickoff returns: Number-Yards-TD 7-63-0 3-92-1 Average Per Return 9.0 30.7 Interceptions: Number-Yds-TD 0-0-0 1-18-0 Fumble Returns: Number-Yds-TD 0-0-0			
Average Yards Per Punt 26.3 41.0 Net Yards Per Punt 26.3 40.0 Inside 20 0 0 0 50+ Yards 0 0 0 Touchbacks 0 1 KICKOFFS-YARDS 4-143 8-385 Average Yards Per Kickoff 35.8 48.1 Net Yards Per Kickoff 12.8 40.2 Touchbacks 0 0 0 Punt returns: Number-Yards-TD 2-3-0 0-0-0 Average Per Return 1.5 0.0 Kickoff returns: Number-Yds-TD 7-63-0 3-92-1 Average Per Return 9.0 30.7 Interceptions: Number-Yds-TD 0-0-0 1-18-0 Fumble Returns: Number-Yds-TD 0-0-0 0-0-0 Miscellaneous Yards 0 0 Possession Time 22:45 25:15 1st Quarter 4:42 7:18 2nd Quarter 8:00 4:00 3rd Quarter 8:00 4:00 3rd Quarter 8:00 4:00 3rd Quarter 8:01 4:01 4th Quarter 8:01 4:01 Fourth-Down Conversions 8 of 15 4 of 10 Fourth-Down Conversions 1 of 3 0 of 1 Red-Zone Scores-Chances 2-2 4-5 Sacks By: Number-Yards 0-0 2-19 PAT Kicks 1-2 7-7			
Net Yards Per Punt 26.3 40.0 Inside 20 0 0 50+ Yards 0 0 Touchbacks 0 0 Fair catch 0 1 KICKOFFS-YARDS 4-143 8-385 Average Yards Per Kickoff 35.8 48.1 Net Yards Per Kickoff 12.8 40.2 Touchbacks 0 0 Punt returns: Number-Yards-TD 2-3-0 0-0-0 Average Per Return 1.5 0.0 Kickoff returns: Number-Yds-TD 7-63-0 3-92-1 Average Per Return 9.0 30.7 Interceptions: Number-Yds-TD 0-0-0 1-18-0 Fumble Returns: Number-Yds-TD 0-0-0 0-0-0 Miscellaneous Yards 0 0 Possession Time 22:45 25:15 1st Quarter 4:42 7:18 2nd Quarter 8:00 4:00 3rd Quarter 6:49 5:11 4th Quarter 3:14 8:46 Third-Down Conversions 1 of 3 0 of 1 Red-Zon			
Inside 20	_		
50+ Yards. 0 0 Touchbacks. 0 0 Fair catch. 0 1 KICKOFFS-YARDS. 4-143 8-385 Average Yards Per Kickoff. 35.8 48.1 Net Yards Per Kickoff. 12.8 40.2 Touchbacks. 0 0 Punt returns: Number-Yards-TD. 2-3-0 0-0-0 Average Per Return. 1.5 0.0 Kickoff returns: Number-Yds-TD 7-63-0 3-92-1 Average Per Return. 9.0 30.7 Interceptions: Number-Yds-TD 0-0-0 1-18-0 Fumble Returns: Number-Yds-TD 0-0-0 0-0-0 Miscellaneous Yards. 0 0 Possession Time. 22:45 25:15 1st Quarter. 4:42 7:18 2nd Quarter. 8:00 4:00 3rd Quarter. 6:49 5:11 4th Quarter. 3:14 8:46 Third-Down Conversions. 1 of 3 0 of 1 Red-Zone Scores-Chances. 2-2 4-5 Sacks By: Number-Yards. 0-0 2-19 </td <td></td> <td></td> <td></td>			
Touchbacks			
Fair catch			
KICKOFFS-YARDS. 4-143 8-385 Average Yards Per Kickoff. 35.8 48.1 Net Yards Per Kickoff. 12.8 40.2 Touchbacks. 0 0 Punt returns: Number-Yards-TD. 2-3-0 0-0-0 Average Per Return. 1.5 0.0 Kickoff returns: Number-Yds-TD 7-63-0 3-92-1 Average Per Return. 9.0 30.7 Interceptions: Number-Yds-TD 0-0-0 1-18-0 Fumble Returns: Number-Yds-TD 0-0-0 0-0-0 Miscellaneous Yards 0 0 Possession Time 22:45 25:15 1st Quarter 4:42 7:18 2nd Quarter 8:00 4:00 3rd Quarter 6:49 5:11 4th Quarter 3:14 8:46 Third-Down Conversions 8 of 15 4 of 10 Fourth-Down Conversions 1 of 3 0 of 1 Red-Zone Scores-Chances 2-2 4-5 Sacks By: Number-Yards 0-0 2-19 PAT Kicks 1-2 7-7			
Average Yards Per Kickoff 35.8 48.1 Net Yards Per Kickoff 12.8 40.2 Touchbacks			
Net Yards Per Kickoff. 12.8 40.2 Touchbacks. 0 0 Punt returns: Number-Yards-TD. 2-3-0 0-0-0 Average Per Return. 1.5 0.0 Kickoff returns: Number-Yds-TD 7-63-0 3-92-1 Average Per Return. 9.0 30.7 Interceptions: Number-Yds-TD 0-0-0 1-18-0 Fumble Returns: Number-Yds-TD 0-0-0 0-0-0 Miscellaneous Yards 0 0 Possession Time 22:45 25:15 1st Quarter 4:42 7:18 2nd Quarter 8:00 4:00 3rd Quarter 6:49 5:11 4th Quarter 3:14 8:46 Third-Down Conversions 8 of 15 4 of 10 Fourth-Down Conversions 1 of 3 0 of 1 Red-Zone Scores-Chances 2-2 4-5 Sacks By: Number-Yards 0-0 2-19 PAT Kicks 1-2 7-7			
Touchbacks	_		
Punt returns: Number-Yards-TD. 2-3-0 0-0-0 Average Per Return			
Average Per Return		-	-
Kickoff returns: Number-Yds-TD 7-63-0 3-92-1 Average Per Return 9.0 30.7 Interceptions: Number-Yds-TD 0-0-0 1-18-0 Fumble Returns: Number-Yds-TD 0-0-0 0-0-0 Miscellaneous Yards 0 0 Possession Time 22:45 25:15 1st Quarter 4:42 7:18 2nd Quarter 8:00 4:00 3rd Quarter 6:49 5:11 4th Quarter 3:14 8:46 Third-Down Conversions 8 of 15 4 of 10 Fourth-Down Conversions 1 of 3 0 of 1 Red-Zone Scores-Chances 2-2 4-5 Sacks By: Number-Yards 0-0 2-19 PAT Kicks 1-2 7-7			
Average Per Return	_		
Interceptions: Number-Yds-TD. 0-0-0 1-18-0 Fumble Returns: Number-Yds-TD. 0-0-0 0-0-0 Miscellaneous Yards. 0 0 Possession Time. 22:45 25:15 1st Quarter. 4:42 7:18 2nd Quarter. 8:00 4:00 3rd Quarter. 6:49 5:11 4th Quarter. 3:14 8:46 Third-Down Conversions. 8 of 15 4 of 10 Fourth-Down Conversions. 1 of 3 0 of 1 Red-Zone Scores-Chances. 2-2 4-5 Sacks By: Number-Yards. 0-0 2-19 PAT Kicks. 1-2 7-7			
Fumble Returns: Number-Yds-TD. 0-0-0 0-0-0 Miscellaneous Yards. 0 0 Possession Time. 22:45 25:15 1st Quarter. 4:42 7:18 2nd Quarter. 8:00 4:00 3rd Quarter. 6:49 5:11 4th Quarter. 3:14 8:46 Third-Down Conversions. 8 of 15 4 of 10 Fourth-Down Conversions. 1 of 3 0 of 1 Red-Zone Scores-Chances. 2-2 4-5 Sacks By: Number-Yards. 0-0 2-19 PAT Kicks. 1-2 7-7	9		
Miscellaneous Yards 0 0 Possession Time 22:45 25:15 1st Quarter 4:42 7:18 2nd Quarter 8:00 4:00 3rd Quarter 6:49 5:11 4th Quarter 3:14 8:46 Third-Down Conversions 8 of 15 4 of 10 Fourth-Down Conversions 1 of 3 0 of 1 Red-Zone Scores-Chances 2-2 4-5 Sacks By: Number-Yards 0-0 2-19 PAT Kicks 1-2 7-7	-		
Possession Time 22:45 25:15 1st Quarter 4:42 7:18 2nd Quarter 8:00 4:00 3rd Quarter 6:49 5:11 4th Quarter 3:14 8:46 Third-Down Conversions 8 of 15 4 of 10 Fourth-Down Conversions 1 of 3 0 of 1 Red-Zone Scores-Chances 2-2 4-5 Sacks By: Number-Yards 0-0 2-19 PAT Kicks 1-2 7-7			
1st Quarter. 4:42 7:18 2nd Quarter. 8:00 4:00 3rd Quarter. 6:49 5:11 4th Quarter. 3:14 8:46 Third-Down Conversions. 8 of 15 4 of 10 Fourth-Down Conversions. 1 of 3 0 of 1 Red-Zone Scores-Chances. 2-2 4-5 Sacks By: Number-Yards. 0-0 2-19 PAT Kicks. 1-2 7-7			
2nd Quarter 8:00 4:00 3rd Quarter 6:49 5:11 4th Quarter 3:14 8:46 Third-Down Conversions 8 of 15 4 of 10 Fourth-Down Conversions 1 of 3 0 of 1 Red-Zone Scores-Chances 2-2 4-5 Sacks By: Number-Yards 0-0 2-19 PAT Kicks 1-2 7-7			
3rd Quarter. 6:49 5:11 4th Quarter. 3:14 8:46 Third-Down Conversions. 8 of 15 4 of 10 Fourth-Down Conversions. 1 of 3 0 of 1 Red-Zone Scores-Chances. 2-2 4-5 Sacks By: Number-Yards. 0-0 2-19 PAT Kicks. 1-2 7-7			
4th Quarter. 3:14 8:46 Third-Down Conversions. 8 of 15 4 of 10 Fourth-Down Conversions. 1 of 3 0 of 1 Red-Zone Scores-Chances. 2-2 4-5 Sacks By: Number-Yards. 0-0 2-19 PAT Kicks. 1-2 7-7	~		
Third-Down Conversions 8 of 15 4 of 10 Fourth-Down Conversions 1 of 3 0 of 1 Red-Zone Scores-Chances 2-2 4-5 Sacks By: Number-Yards 0-0 2-19 PAT Kicks 1-2 7-7			
Red-Zone Scores-Chances		8 of 15	
Sacks By: Number-Yards 0-0 2-19 PAT Kicks 1-2 7-7	Fourth-Down Conversions	1 of 3	0 of 1
PAT Kicks 1-2 7-7	Red-Zone Scores-Chances	2-2	4-5
	Sacks By: Number-Yards	0-0	2-19
Field Goals	PAT Kicks	1-2	7-7
	Field Goals	0-0	0-0

Individual Statistics

Individual Statistics (Final)
2005 Blue Cross Bowl
Goodpasture vs Alcoa (12/2/05 at Murfreesboro, TN)

Goodpasture

No Gain Loss Net TD Lg Avg Rushing _____ Medley, Shantz 16 117 1 116 1 18 7.2 Lovell, Reece 18 58 0 58 1 9 3.2 Perry, Alex 3 14 0 14 0 7 4.7 Beavers, K.J. 1 10 0 10 0 10 10.0 Cunningham, B. 1 10 0 10 0 10.0 Stroud, Coleman 5 18 21 -3 0 9 -0.6 Totals... 44 227 22 205 2 18 4.7 Passing Att-Cmp-Int Yds TD Long Sack Stroud, Coleman 18-4-1 64 0 30 2 Totals... 18-4-1 64 0 30 Receiving No. Yds TD Long _____ House, Tyler 3 42 0 30 Beavers, K.J. 1 22 0 22 Totals... 4 64 0 30 Punting No. Yds Avg Long In20 ______ Stroud, Coleman 3 79 26.3 41 3 79 26.3 41 Totals... Punts Kickoffs Intercept All Returns No.Yds.Lg No.Yds.Lg No.Yds.Lg _____ House, Tyler 0 0 0 2 15 8 0 0 0 Anglea, Brigham 2 3 0 3 33 14 0 0 0 Harris, Mark 0 0 0 2 15 11 0 0 0 2 3 0 7 63 14 0 0 0 Totals... Field goal attempts _____

Alcoa

Rushing	No	Gain	Loss	Net	: TD	Lg	Αv	g
Shiverdecker, C	13	126	0	126	5 2	31	9.	7
Lindsey, Dustin	16		0				3.	
Hodge, Troy	2	41	0				20.	
Sommer, Brian	1	28	0		3 0	28	28.	0
Battles, C.	2	7	3		Ł 0	7	2.	0
Gibson, Brett	1	3	0) ()			U
Hicks, Bart	1	2	0	_	2 0	2	2.	0
	1	0	0	-			0.	
	1	0	0				0.	
Feigler, Joei	2	0	4				-2.	
Totals	40	262	7	255) 3	34	6.	4
Passing	Att	-Cmp	-Int	Yds I	D L	ong	Sac	k
Feigler, Joei	:	L1-9-0	0	 140	4	47		0
Totals		L1-9-0		140	4	47		0
Receiving	No	o. Y	is	TD Lo	ong			
Lanxter, Kyrus			36	2	26			
Sommer, Brian		3	24	0	13			
Lindsey, Dustin		2 '	74	2	47			
Shiverdecker, C		1	6	0	6			
Totals		9 1	40	4	47			
Punting	No	o. Yo	ds .	Avg I	ong	In	20	
Feigler, Joei		3 1:	23 4	 1.0	 49		0	
Totals			23 4		49		0	
]	unts	Ki	ckoff	s	Inte	erce	pt
All Returns								
Lanxter, Kyrus	0	0	0 2	 6	9	0	0	0
Sommer, Brian	0	0	0 0		0	1	18	18
Shiverdecker, C	0	0	0 1	86	86	0	0	0

FUMBLES: Goodpasture-Anglea, Brigham 3-2; Stroud, Coleman 1-1. Alcoa-Feigler, Joei 1-1.

Field goal attempts

Drive Chart

Drive Chart (Final)
2005 Blue Cross Bowl
Goodpasture vs Alcoa (12/2/05 at Murfreesboro, TN)

]	Drive S	tarted			Drive 1	Ended		Const	umed
Team	Qtr	Spot	Time	Obtair	ned	Spot	Time		ost	Pl-Yds	
GCHS	1st	G21	00:00	Punt		G26	08:32	Fumble	е	0-5	00:00
GCHS	1st	G25	05:47	Kickof	f	A29	02:39	Downs		10-46	03:08
GCHS		G21	01:34	Punt		G38	11:37	Punt		6-17 n 5-14 4-16 10-51 2-13 13-74 2-24	01:57
GCHS	2nd	G25	10:52	Kickof	f	G39	08:34	Inter	ception	n 5-14	02:18
GCHS	2nd	G10	06:52	Kickof	f	G26	05:40	Fumble	e _	4-16	01:12
GCHS	2nd	G28	05:32	Kickof	f	A21	02:30	Downs		10-51	03:02
GCHS	2nd	G35	01:05	Kickof	f	G48	00:00	End o	f half	2-13	01:05
GCHS	3rd	G26	09:41	Punt		A00	04:45	*TOUCH	DOWN	13-74	04:56#
GCHS	3rd	A24	03:03	Fumble	3	A00	02:48	*TOUCH	DOWN	2-24	00:15#
GCHS	3rd	G20	02:31	Kickof	f	G07	00:53	Punt		313	01:38
GCHS	4t.h	G24	07:15	Kickof	f	G26	07:08	Fumble	2	0-2	00:07
GCHS	4th	G23	06:25	Kickof	f	G45	03:40	Punt	_	6-22	02:45
GCHS	4th	G18	00:29	Downs	_	G28	00:00	End o	f half	313 0-2 6-22 1-10	00:29
AHS	1st	A29	12:00	Kickof	f	A47	08:32	Punt		5-18	03:28
AHS	1st	G26	08:32	Fumble			05:47	*TOUCH	DOWN	6-26	02:45#
AHS	1st	A29	02:39	Downs		A37	01:34	*TOUCHI		3-8	01:05
AHS	2nd	A47	11:37	Punt		000	10.50	+ ⊞0110111	CLINT	2 [2	00:45
AHS	2nd		08:34	Interd	ception	G00	06:52	*TOUCH	DOWN	3-53 5-32 1-26 3-79 3-6 3-4	01:42#
AHS	2nd	G26	05:40	Fumble	2	G00	05:32	*TOUCH	DOWN	1-26	00:08
AHS			02:30	Downs		G00	01:05	*TOUCH	DOWN	3-79	01:25
AHS		Δ17	12:00	Kickof	f	A23	09:41	Punt.		3-6	02:19
AHS	3rd	A20	04:45	Kickof	f	A24	03:03	Fumble	2	3-4 0-0 10-48	01:42
AHS	3rd	G00	02:31	Kickof	f	G00	02:31	*TOUCH	OOWN	0-0	00:00
AHC	324	G48	00:53	Punt	-	G00	07:08	*TOUCH	DOWN	10-48	05:45#
AHS	4+h	G26	07:08	Fumble	2	GOO	06:25	*TOUCH	DOWN	2-26	00:43#
AHS	4th	A32	03:40	Punt		G18	00:29	Downs	- 0 1121	2-26 7-50	03:11#
GCHS				1st Qtr	2nd Qtr		4th Qtr	1st Half	2nd Half	Total	
										22:45	
Time of 3rd Down	n Conv	versi	ons	2/3	1/5	4/5	1/2	3/8	5/7	8/15	
Avq Fiel	Ld Pos	sitio	n	G23	G24	G40	G20	G24	G32	G27	
Avg Fiel 4th Dowr	n Conv	versi	ons	0/1	1/2	0/0	0/0	1/3	0/0	1/3	
AHS				1st Qtr	Qtr	Qtr			2nd Half		
 Time of	posse	essio	n	07:18	04:00	05:11	08:46	11:18	13:57	25:15	
3rd Down	n Conv	<i>y</i> ersi	ons	2/4	0/0	0/2	2/4	2/4	2/6	4/10	
Avg Fiel 4th Dowr	ld Pos	sitio	n	A44	G48	A47	G47	A48	A49		
	~			0 / 0	0 / 0	0 / 0	0 / 1	0/0	0/1	0/1	

Drive Chart (By Quarter)

		Drive S	tarted	1	Drive I	Ended	Cons	umed
Team		Time	Obtained	Spot	Time	How Lost	Pl-Yds	TOP
AHS						 Punt		
	1st G21							
AHS	1st G26	08:32	Fumble	G00	05:47	Fumble *TOUCHDOWN	6-26	02:45#
GCHS	1st G25	05:47	Kickoff	A29	02:39	Downs	10-46	03:08
AHS	1st A29	02:39	Downs	A37	01:34	Punt		
GCHS	1st G21	01:34	Punt			Punt	6-17	01:57
AHS	2nd A47	11:37	Punt	GOO	10:52	*TOUCHDOWN	3-53	00:45
GCHS	2nd G25	10:52	Kickoff	G39	08:34	Interception	5-14	02:18
AHS	2nd G32	08:34	Interception	G00		*TOUCHDOWN		01:42#
GCHS	2nd G10		Kickoff			Fumble		01:12
AHS	2nd G26	05:40	Fumble	G00	05:32	*TOUCHDOWN		
GCHS	2nd G28	05:32	Fumble Kickoff	A21	02:30	Downs	10-51	03:02
AHS	2nd A21	02:30	Downs	G00	01:05	*TOUCHDOWN		
GCHS	2nd G35		Kickoff	G48		End of half		
AHS	3rd A17	12:00	Kickoff	A23	09:41	Punt	3-6	02:19
GCHS	3rd G26	09:41	Punt	A00	04:45	*TOUCHDOWN	13-74	04:56#
AHS	3rd A20	04:45	Kickoff	A24	03:03	Fumble	3-4	01:42
GCHS	3rd A24	03:03	Fumble	A00	02:48	Fumble *TOUCHDOWN	2-24	00:15#
AHS	3rd G00	02:31	Kickoff	G00	02:31	*TOUCHDOWN	0 - 0	00:00
GCHS	3rd G20	02:31	Kickoff	G07	00:53	Punt	313	01:38
AHS	3rd G48	00:53	Punt	G00	07:08	Punt *TOUCHDOWN	10-48	05:45#
GCHS	4th G24	07:15	Viakoff	C26	07:00	Fumble	0.2	00:07
	4th G26	07:15				*TOUCHDOWN		
GCHS	4th G23	06:25						02:45
AHS	4th A32	03:40	Kickoff Punt		03:40			02:45
			Downs			End of half		
GCDS	4CII GIO	00.29	DOMITS	G20	00.00	End of Hall	1-10	00.43

Defensive Statistics

Defensive Statistics (Final) $2005 \ \ Blue \ \ Cross \ Bowl$ Goodpasture vs Alcoa (12/2/05 at Murfreesboro, TN)

	dpasture											
##	Player	Solo	Ast	Tot	TFL/Yds	FF	FR-Yd	Intc	BrUp	Blkd	Sack/Yds	QН
30	Gillaspie, A.	4	5	9							/	
10	Collins, Tyler	2	5	7							/	
55	Jenkins, Blake	2	3	5							/	
56	Groves, Quinton	1	4	5							/	
81	House, Tyler	3	1	4							/	
9	Rogan, Michael	2	2	4							/	
54	Tinnell, Blake	1	3	4							/	
	Wood, Kacy	3		3	•		1-0				/	
	Locke, Lance	1	2	3							/	
74	Fisher, Mark	1	2	3							/	
	Taylor, Samuel	1	2	3							/	
	London, Jared	1	1	2							/	
	Clary, Josh	1	1	2							/	
	Anglea, Brigham	1		1							/	
	Medley, Shantz	1		_							,	
	Perry, Alex	1		1							,	
	McClurkan, D.	1		_	1.0/3						,	
	Harris, Dwain		1	1	•						/	
	102											
A 1c												
Alc	Player	Solo	Ast	Tot	TFL/Yds	FF	FR-Yd	Intc	BrUp	Blkd	Sack/Yds	QН
##	Player				TFL/Yds	FF	FR-Yd	Intc	BrUp	Blkd	Sack/Yds	QH
## 44	Player Hicks, Bart	 5	<u>4</u>	 9	TFL/Yds 	FF 	FR-Yd	Intc 	BrUp 	Blkd 	Sack/Yds	QH
## 44 24	Player Hicks, Bart Tate, Darrell	 5 5	 4 1	 9 6	TFL/Yds 	FF 	FR-Yd 	Intc 	BrUp 	Blkd 	/ /	
## 44 24 12	Player Hicks, Bart Tate, Darrell Walker, Jamar	5 5 4	4 1 1	9 6 5	·	FF 	FR-Yd 	Intc 	BrUp	Blkd 	/ / /	OH
## 44 24 12 63	Player Hicks, Bart Tate, Darrell Walker, Jamar Miller, Drew	5 5 4 2	4 1 1 3	9 6 5 5	TFL/Yds 1.0/12	FF	FR-Yd	Intc	BrUp	Blkd	/ /	OH
## 44 24 12 63 5	Player Hicks, Bart Tate, Darrell Walker, Jamar Miller, Drew Green, Alex	5 5 4 2 3	4 1 1 3 1	9 6 5 5	·	FF 	FR-Yd 	Intc 	BrUp	Blkd	/ / /	QH
## 44 24 12 63 5	Player Hicks, Bart Tate, Darrell Walker, Jamar Miller, Drew Green, Alex Avery, Mark	5 5 4 2 3 3	4 1 1 3 1	9 6 5 5 4	·	· · · · · · · · · · · · · · · · · · ·	FR-Yd 	Intc	BrUp	Blkd 	/ / /	QH
## 44 24 12 63 5 50 25	Hicks, Bart Tate, Darrell Walker, Jamar Miller, Drew Green, Alex Avery, Mark Thompson, Sam	5 5 4 2 3 3 2	4 1 1 3 1 1 2	9 6 5 5 4 4	·	FF	FR-Yd	Intc	BrUp	Blkd	/ / /	QH
## 44 24 12 63 5 50 25 77	Hicks, Bart Tate, Darrell Walker, Jamar Miller, Drew Green, Alex Avery, Mark Thompson, Sam White, Martin	5 5 4 2 3 3 2 1	4 1 1 3 1 1 2	9 6 5 5 4 4 4	·			Intc	BrUp	Blkd	/ / /	QH
## 44 24 12 63 5 5 5 7 7	Hicks, Bart Tate, Darrell Walker, Jamar Miller, Drew Green, Alex Avery, Mark Thompson, Sam White, Martin Lanxter, Kyrus	5 5 4 2 3 3 2 1 3	4 1 1 3 1 1 2	9 6 5 5 4 4 4 4	·	· · · · · · · · · · · · · · · · · · ·		Intc	BrUp 	Blkd	/ / /	QH - - - - - - - -
## 44 12 63 5 5 5 77 4 8	Player Hicks, Bart Tate, Darrell Walker, Jamar Miller, Drew Green, Alex Avery, Mark Thompson, Sam White, Martin Lanxter, Kyrus Love, Logan	5 5 4 2 3 3 2 1 3	4 1 1 3 1 1 2 3	9 6 5 5 4 4 4 4 3 3	·			· · · · · · · · · · · · · · · · · · ·	BrUp 	Blkd	/ / /	QH - - - - - - - - - - - - - - -
## 44 24 12 63 5 5 5 7 7 4 8 6	Player Hicks, Bart Tate, Darrell Walker, Jamar Miller, Drew Green, Alex Avery, Mark Thompson, Sam White, Martin Lanxter, Kyrus Love, Logan Sommer, Brian	5 5 4 2 3 3 2 1 3 3	4 1 1 3 1 1 2 3	9 6 5 5 4 4 4 4 3 3	·			Intc	BrUp	Blkd 	/ / /	QH - - - - - - - - - - - - - - -
## 44 24 12 63 5 5 7 7 4 8 6 6 0	Player Hicks, Bart Tate, Darrell Walker, Jamar Miller, Drew Green, Alex Avery, Mark Thompson, Sam White, Martin Lanxter, Kyrus Love, Logan Sommer, Brian Brewer, Carey	5 5 4 2 3 3 2 1 3 3 2 2	4 1 1 3 1 1 2 3	9 6 5 5 4 4 4 3 3 3	1.0/12			· · · · · · · · · · · · · · · · · · ·		Blkd	/ / /	QH
## 44 24 12 63 5 5 7 4 8 6 6 0 5 4	Player Hicks, Bart Tate, Darrell Walker, Jamar Miller, Drew Green, Alex Avery, Mark Thompson, Sam White, Martin Lanxter, Kyrus Love, Logan Sommer, Brian Brewer, Carey Dunkin, Justin	5 5 4 2 3 3 2 1 3 3 2 2 2 2	4 1 1 3 1 1 2 3	9 6 5 4 4 4 3 3 3 3	·			· · · · · · · · · · · · · · · · · · ·	BrUp	Blkd	/ / /	QH
## 44 24 12 63 5 50 25 77 4 8 6 60 54 52	Hicks, Bart Tate, Darrell Walker, Jamar Miller, Drew Green, Alex Avery, Mark Thompson, Sam White, Martin Lanxter, Kyrus Love, Logan Sommer, Brian Brewer, Carey Dunkin, Justin Hickman, Jeff	5 5 4 2 3 3 2 1 3 3 2 2 2 2 2	4 1 1 3 1 1 2 3	9 6 5 4 4 4 3 3 3 3 3	1.0/12			· · · · · · · · · · · · · · · · · · ·		Blkd	/ / /	QH
## 44 24 12 63 5 5 5 25 77 4 8 6 6 6 5 2 2 2 2 1	Player Hicks, Bart Tate, Darrell Walker, Jamar Miller, Drew Green, Alex Avery, Mark Thompson, Sam White, Martin Lanxter, Kyrus Love, Logan Sommer, Brian Brewer, Carey Dunkin, Justin Hickman, Jeff Hodge, Troy	5 5 4 2 3 3 2 1 3 3 2 2 2 2 2	4 1 1 3 1 1 2 3 	9 6 5 4 4 4 3 3 3 3 3 2	1.0/12 1.0/12 1.0/1		: : : : : : : : : : : : : : : : : : :	· · · · · · · · · · · · · · · · · · ·		Blkd	/ / / 1/12 / / / / / / / /	QH
## 44 24 12 63 5 5 0 25 77 4 8 6 6 6 0 5 2 2 1 8 8 8 8 8 8 8 8 8 8 8 8 8 8 8 8 8	Player Hicks, Bart Tate, Darrell Walker, Jamar Miller, Drew Green, Alex Avery, Mark Thompson, Sam White, Martin Lanxter, Kyrus Love, Logan Sommer, Brian Brewer, Carey Dunkin, Justin Hickman, Jeff Hodge, Troy Keller, Bobby	5 5 4 2 3 3 2 1 3 3 2 2 2 2 2	4 1 1 3 1 1 2 3 	9 6 5 4 4 4 3 3 3 3 2 1	1.0/12			· · · · · · · · · · · · · · · · · · ·		Blkd	/ / /	QH
## 44 24 12 63 5 5 5 7 4 8 6 6 6 5 2 2 5 2 2 1 8 8 8 8 8 8 8 8 8 8 8 8 8 8 8 8 8	Player Hicks, Bart Tate, Darrell Walker, Jamar Miller, Drew Green, Alex Avery, Mark Thompson, Sam White, Martin Lanxter, Kyrus Love, Logan Sommer, Brian Brewer, Carey Dunkin, Justin Hickman, Jeff Hodge, Troy	5 5 4 2 3 3 2 1 3 3 2 2 2 2 2	4 1 1 3 1 1 2 3 	9 6 5 4 4 4 3 3 3 3 3 2	1.0/12 1.0/12 1.0/1		: : : : : : : : : : : : : : : : : : :	· · · · · · · · · · · · · · · · · · ·		Blkd	/ / / 1/12 / / / / / / / /	QH

Quickie Statistics

Rushing

Quickie Statistics (Final)
Goodpasture vs Alcoa (12/2/05 at Murfreesboro, TN)

	GCHS	AHS
Score	13	55
FIRST DOWNS	17	15
RUSHES-YARDS (NET)	44-205	40-255
PASSING YDS (NET)	64	140
Passes Att-Comp-Int	18-4-1	11-9-0
TOTAL OFFENSE PLAYS-YARDS	62-269	51-395
Fumble Returns-Yards	0-0	0-0
Punt Returns-Yards	2-3	0-0
Kickoff Returns-Yards	7-63	3-92
Interception Returns-Yards	0-0	1-18
Punts (Number-Avg)	3-26.3	3-41.0
Fumbles-Lost	4-3	1-1
Penalties-Yards	2-6	6-45
Possession Time	22:45	25:15
Third-Down Conversions	8 of 15	4 of 10
Fourth-Down Conversions	1 of 3	0 of 1
Red-Zone Scores-Chances	2-2	4-5

No Yds TD Lg Avg

Medley, Shantz 16 116 1 18 7.2

Goodpasture	Alcoa
-------------	-------

Rushing

Lovell, Reece Perry, Alex Beavers, K.J.	3 14 0		Lindsey, Dustin Hodge, Troy Sommer, Brian	2	41 0	
_	_		Passing Feigler, Joei		-	Yds TD Lng 140 4 47
Receiving House, Tyler Beavers, K.J.	3 42	TD Long 0 30 0 22	Receiving Lanxter, Kyrus Sommer, Brian Lindsey, Dustin Shiverdecker, C	3 3 2	36 24	2 26 0 13
Punting Stroud, Coleman	_	_	Punting Feigler, Joei		Avg 41.0	Long I20 49 0

Punt returns No. Yds TD Long Punt returns No. Yds TD Long Anglea, Brigham 2 3 0 0

Kick returns No. Yds TD Long Kick returns No. Yds TD Long Anglea, Brigham 3 33 0 14 Lanxter, Kyrus 2 6 0 9 House, Tyler 2 15 0 8 Shiverdecker, C 1 86 1 86

Team	Qtr Time	Scoring play	Conversion	Plays-Yards	TOP	GCHS -
AHS						
AHS	1st 05:47	Lindsey, Dustin 1 yd run	Guzzo, Reed kick	6-26	2:45	0 - 7
AHS	2nd 10:52	Lindsey, Dustin 27 yd pass from Feigler, Joei	Guzzo, Reed kick	3-53	0:45	0 - 14
AHS	2nd 06:52	Lanxter, Kyrus 6 yd pass from Feigler, Joei	Guzzo, Reed kick	5-32	1:42	0 - 21
AHS	2nd 05:32	Lanxter, Kyrus 26 yd pass from Feigler, Joei	TEAM rush failed	1-26	0:08	0 - 27
AHS	2nd 01:05	Lindsey, Dustin 47 yd pass from Feigler, Joei	Guzzo, Reed kick	3-79	1:25	0 - 34
GCHS	3rd 04:45	Medley, Shantz 17 yd run	Paul, Clay kick	13-74	4:56	7 - 34
GCHS	3rd 02:48	Lovell, Reece 6 yd run	Paul, Clay kick failed	2-24	0:15	13 - 34
AHS	3rd 02:31	Shiverdecker, C 86 yd kickoff return	Guzzo, Reed kick			13 - 41
AHS	4th 07:15	Shiverdecker, C 2 yd run	Guzzo, Reed kick	10-48	5:45	13 - 48
AHS	4th 06:25	Shiverdecker, C 8 yd run	Guzzo, Reed kick	2-26	0:43	13 - 55

No Yds TD Lg Avg

Shiverdecker, C 13 126 2 31 9.7

Play-by-Play Summary (1st Quarter)

```
Paul, Clay kickoff 31 yards to the AHS29, fair catch by Love, Logan.
     A 1-10 A29
                 AHS ball on AHS29.
                 Shiverdecker, C rush for 8 yards to the AHS37 (Collins, Tyler).
     A 1-10 A29
     A 2-2 A37
                 Feigler, Joei pass complete to Lanxter, Kyrus for 4 yards to the AHS41,
                  1ST DOWN AHS (Jenkins, Blake; Fisher, Mark).
     A 1-10 A41
                  Stultz, James rush for no gain to the AHS41 (Wood, Kacy).
                  Shiverdecker, C rush for no gain to the AHS41 (Jenkins, Blake).
     A 2-10 A41
     A 3-10 A41
                  Feigler, Joei pass complete to Shiverdecker, C for 6 yards to the AHS47
                  (Gillaspie, A.).
     A 4-4 A47
                 Feigler, Joei punt 32 yards to the GCHS21, Anglea, Brigham return 0
                 yards to the GCHS21, fumble by Anglea, Brigham recovered by AHS Love, Logan
                 at GCHS26.
----- 5 plays, 18 yards, TOP 03:28 -----
     A 1-10 G26
                 ALCOA drive start at 08:32 (1st).
                 PENALTY AHS false start 5 yards to the GCHS31.
     A 1-10 G26
                 Lindsey, Dustin rush for 6 yards to the GCHS25 (Gillaspie, A.; Jenkins, Blake).
     A 1-15 G31
                 PENALTY GCHS offside 5 yards to the GCHS20.
     A 2-9 G25
     A 2-4 G20
                 Feigler, Joei pass incomplete to Sommer, Brian.
     A 3-4 G20
                 Lindsey, Dustin rush for 15 yards to the GCHS5, 1ST DOWN AHS
                 (Collins, Tyler; Locke, Lance).
     A 1-G G05
                 Lindsey, Dustin rush for 3 yards to the GCHS2 (Groves, Quinton).
     A 2-G G02
                 Lindsey, Dustin rush for 1 yard to the GCHS1 (Groves, Quinton; Rogan, Michael).
     A 3-G G01
                 Lindsey, Dustin rush for 1 yard to the GCHS0, TOUCHDOWN, clock 05:47.
                 Guzzo, Reed kick attempt good.
                                   GOODPASTURE 0, ALCOA 7
                                   ----- 6 plays, 26 yards, TOP 02:45 ------
                  Guzzo, Reed kickoff 43 yards to the GCHS17, House, Tyler return 8 yards
                  to the GCHS25 (Avery, Mark).
             GOODPASTURE drive start at 05:47 (1st).
 G 1-10 G25
 G 1-10 G25
             Medley, Shantz rush for 11 yards to the GCHS36, 1ST DOWN GCHS (Sommer, Brian).
 G 1-10 G36
             Lovell, Reece rush for 1 yard to the GCHS37 (Hicks, Bart; Miller, Drew).
             Perry, Alex rush for 7 yards to the GCHS44 (Walker, Jamar).
 G 2-9 G37
 G 3-2 G44 Medley, Shantz rush for 5 yards to the GCHS49, 1ST DOWN GCHS (Walker, Jamar).
 G 1-10 G49
             Lovell, Reece rush for 9 yards to the AHS42 (Tate, Darrell).
            Medley, Shantz rush for 11 yards to the AHS31, 1ST DOWN GCHS (Lanxter, Kyrus).
 G 2-1 A42
 G 1-10 A31 Lovell, Reece rush for 2 yards to the AHS29 (Avery, Mark; White, Martin).
 G 2-8 A29 Medley, Shantz rush for no gain to the AHS29 (Brewer, Carey; Miller, Drew).
 G 3-8 A29
             Stroud, Coleman pass incomplete to Medley, Shantz (Lindsey, Dustin).
 G 4-8 A29 Stroud, Coleman pass incomplete to Beavers, K.J..
----- 10 plays, 46 yards, TOP 03:08 -----
     A 1-10 A29
                 ALCOA drive start at 02:39 (1st).
     A 1-10 A29
                 Feigler, Joei pass incomplete to Lanxter, Kyrus.
     A 2-10 A29
                 Lindsey, Dustin rush for 1 yard to the AHS30 (Gillaspie, A.; Jenkins, Blake).
     A 3-9 A30
                 Feigler, Joei pass complete to Sommer, Brian for 7 yards to the AHS37
                  (House, Tyler).
     A 4-2 A37
                 Feigler, Joei punt 42 yards to the GCHS21, fair catch by Anglea, Brigham.
----- 3 plays, 8 yards, TOP 01:05 -----
             GOODPASTURE drive start at 01:34 (1st).
 G 1-10 G21
 G 1-10 G21
             Lovell, Reece rush for 7 yards to the GCHS28 (Green, Alex).
 G 2-3 G28
             Lovell, Reece rush for 1 yard to the GCHS29 (Lindsey, Dustin; Dunkin, Justin).
 G 3-2 G29
             Lovell, Reece rush for 3 yards to the GCHS32, 1ST DOWN GCHS (Avery,
             Mark), PENALTY AHS face mask 5 yards to the GCHS37.
 G 1-5 G37
             1st and 10.
 G 1-10 G37
             Lovell, Reece rush for 1 yard to the GCHS38 (Hicks, Bart; White, Martin).
                                   ==END OF 1st QUARTER==
```

==END OF 1st QUARTER==
GOODPASTURE 0, ALCOA 7

Play-by-Play Summary (2nd quarter)

```
G 2-9 G38
             Start of 2nd quarter, clock 12:00.
 G 2-9 G38
             Stroud, Coleman pass incomplete to Beavers, K.J..
 G 3-9 G38
             Stroud, Coleman pass incomplete to Beavers, K.J..
 G 4-9 G38 Stroud, Coleman punt 15 yards to the AHS47, out-of-bounds.
----- 6 plays, 17 yards, TOP 01:57 -----
     A 1-10 A47
                 ALCOA drive start at 11:37 (2nd).
     A 1-10 A47
                 Shiverdecker, C rush for 11 yards to the GCHS42, 1ST DOWN AHS
                 (Rogan, Michael).
     A 1-10 G42
                 Shiverdecker, C rush for 15 yards to the GCHS27, 1ST DOWN AHS
                 (Locke, Lance; Gillaspie, A.).
                 Feigler, Joei pass complete to Lindsey, Dustin for 27 yards to the
     A 1-10 G27
                 GCHS0, 1ST DOWN AHS, TOUCHDOWN, clock 10:52.
                 Guzzo, Reed kick attempt good.
                                 GOODPASTURE 0, ALCOA 14
                                  ______
----- 3 plays, 53 yards, TOP 00:45 ------
                 Guzzo, Reed kickoff 39 yards to the GCHS21, Harris, Mark return 4 yards
                 to the GCHS25 (Love, Logan).
 G 1-10 G25 GOODPASTURE drive start at 10:52 (2nd).
 G 1-10 G25 Lovell, Reece rush for 3 yards to the GCHS28 (Tate, Darrell).
 G 2-7 G28 Stroud, Coleman rush for 9 yards to the GCHS37, 1ST DOWN GCHS
             (Lanxter, Kyrus).
 G 1-10 G37
             Lovell, Reece rush for 2 yards to the GCHS39 (Hicks, Bart).
            Lovell, Reece rush for no gain to the GCHS39 (Tate, Darrell; White, Martin).
 G 2-8 G39
 G 3-8 G39 Stroud, Coleman pass intercepted by Sommer, Brian at the 50 yardline,
             Sommer, Brian return 18 yards to the GCHS32 (Perry, Alex).
----- 5 plays, 14 yards, TOP 02:18 -----
     A 1-10 G32
                 ALCOA drive start at 08:34 (2nd).
     A 1-10 G32
                 Lindsey, Dustin rush for no gain to the GCHS32 (Wood, Kacy), PENALTY
                 AHS holding 10 yards to the GCHS42.
     A 1-20 G42
                 1st and 20.
                 Shiverdecker, C rush for 10 yards to the GCHS32 (House, Tyler).
     A 1-20 G42
     A 2-10 G32
                 PENALTY AHS false start 5 yards to the GCHS37.
     A 2-15 G37
                 Shiverdecker, C rush for 31 yards to the GCHS6, 1ST DOWN AHS
                 (Rogan, Michael).
     A 1-G G06
                 Lindsey, Dustin rush for no gain to the GCHS6 (House, Tyler).
     A 2-G G06
                 Feigler, Joei pass complete to Lanxter, Kyrus for 6 yards to the GCHSO,
                 TOUCHDOWN, clock 06:52.
                 Guzzo, Reed kick attempt good.
                                  ______
                                 GOODPASTURE 0, ALCOA 21
                                 ----- 5 plays, 32 yards, TOP 01:42 ------
                 Guzzo, Reed kickoff 57 yards to the GCHS3, Anglea, Brigham return 7
                 yards to the GCHS10 (Tate, Darrell).
 G 1-10 G10
             GOODPASTURE drive start at 06:52 (2nd).
 G 1-10 G10
             Lovell, Reece rush for no gain to the GCHS10 (Avery, Mark).
 G 2-10 G10
             Stroud, Coleman pass incomplete to House, Tyler.
 G 3-10 G10
             Medley, Shantz rush for 18 yards to the GCHS28, 1ST DOWN GCHS
              (Walker, Jamar).
 G 1-10 G28
             Stroud, Coleman rush to the GCHS28, fumble by Stroud, Coleman recovered by
             AHS Lindsey, Dustin at GCHS26.
----- 4 plays, 16 yards, TOP 01:12 ------
     A 1-10 G26
                 ALCOA drive start at 05:40 (2nd).
                 Feigler, Joei pass complete to Lanxter, Kyrus for 26 yards to the GCHSO,
     A 1-10 G26
                 1ST DOWN AHS, TOUCHDOWN, clock 05:32.
```

TEAM rush attempt failed.

GOODPASTURE 0, ALCOA 27

----- 1 plays, 26 yards, TOP 00:08 ------Guzzo, Reed kickoff 43 yards to the GCHS17, Harris, Mark return 11 yards to the GCHS28 (Dunkin, Justin). G 1-10 G28 GOODPASTURE drive start at 05:32 (2nd). G 1-10 G28 Stroud, Coleman pass incomplete to Medley, Shantz. G 2-10 G28 Stroud, Coleman pass complete to House, Tyler for 30 yards to the AHS42, 1ST DOWN GCHS (Green, Alex). G 1-10 A42 Lovell, Reece rush for 4 yards to the AHS38 (Brewer, Carey). G 2-6 A38 Stroud, Coleman pass incomplete to Akins, Thomas (Dunkin, Justin). G 3-6 A38 Stroud, Coleman pass incomplete to Beavers, K.J.. G 4-6 A38 Medley, Shantz rush for 8 yards to the AHS30, 1ST DOWN GCHS (Hicks, Bart). G 1-10 A30 Stroud, Coleman rush for 9 yards to the AHS21 (Tate, Darrell). G 2-1 A21 Stroud, Coleman pass incomplete to House, Tyler. G 3-1 A21 Lovell, Reece rush for no gain to the AHS21 (Brewer, Carey). G 4-1 A21 Medley, Shantz rush for no gain to the AHS21 (Walker, Jamar). ----- 10 plays, 51 yards, TOP 03:02 -----A 1-10 A21 ALCOA drive start at 02:30 (2nd). A 1-10 A21 Shiverdecker, C rush for 4 yards to the AHS25 (Gillaspie, A.). A 2-6 A25 Sommer, Brian rush for 28 yards to the GCHS47, 1ST DOWN AHS

- (Wood, Kacy).
- A 1-10 G47 Feigler, Joei pass complete to Lindsey, Dustin for 47 yards to the GCHS0, 1ST DOWN AHS, TOUCHDOWN, clock 01:05. Guzzo, Reed kick attempt good.

GOODPASTURE 0, ALCOA 34

----- 3 plays, 79 yards, TOP 01:25 -----

Guzzo, Reed kickoff 59 yards to the GCHS1, out-of-bounds, GCHS ball on GCHS35.

- G 1-10 G35 GOODPASTURE drive start at 01:05 (2nd).
- G 1-10 G35 Lovell, Reece rush for 4 yards to the GCHS39 (Miller, Drew).
- G 2-6 G39 Medley, Shantz rush for 9 yards to the GCHS48, 1ST DOWN GCHS (Hicks, Bart).
- G 1-10 G48 End of 1st half, clock 00:00.

==END OF 2nd QUARTER=== GOODPASTURE 0, ALCOA 34

Play-by-Play Summary (3rd quarter)

```
G 1-10 G48
            Start of 3rd quarter, clock 12:00.
    ----- 2 plays, 13 yards, TOP 01:05 ------
             Paul, Clay kickoff 32 yards to the AHS20, Lanxter, Kyrus return -3 yards to
             the AHS17.
     A 1-10 A17
                 ALCOA drive start at 12:00 (3rd).
     A 1-10 A17
                 Lindsey, Dustin rush for 1 yard to the AHS18 (Groves, Quinton; Tinnell,
     A 2-9 A18
                 Lindsey, Dustin rush for 5 yards to the AHS23 (Jenkins, Blake).
     A 3-4 A23
                 Lindsey, Dustin rush for no gain to the AHS23 (Harris, Dwain; Tinnell,
     A 4-4 A23
                 Feigler, Joei punt 49 yards to the GCHS28, Anglea, Brigham return 0
                 yards to the GCHS28, fumble by Anglea, Brigham recovered by GCHS Anglea,
                 Brigham at GCHS26.
----- 3 plays, 6 yards, TOP 02:19 -----
 G 1-10 G26
             GOODPASTURE drive start at 09:41 (3rd), GCHS ball on GCHS26.
 G 1-10 G26
             Medley, Shantz rush for 4 yards to the GCHS30 (Sommer, Brian).
 G 2-6 G30
             Lovell, Reece rush for 5 yards to the GCHS35 (Walker, Jamar; Miller, Drew).
 G 3-1 G35
             Medley, Shantz rush for 9 yards to the GCHS44, 1ST DOWN GCHS (Hicks,
             Bart).
 G 1-10 G44
             Lovell, Reece rush for 3 yards to the GCHS47 (Hicks, Bart; Green, Alex).
 G 2-7 G47
             Stroud, Coleman pass complete to House, Tyler for 6 yards to the AHS47
             (Green, Alex).
 G 3-1 A47
             Medley, Shantz rush for 2 yards to the AHS45, 1ST DOWN GCHS (Love,
             Logan).
 G 1-10 A45
             Stroud, Coleman pass incomplete to House, Tyler.
 G 2-10 A45
             Medley, Shantz rush for 4 yards to the AHS41 (Hickman, Jeff).
 G 3-6 A41
             Stroud, Coleman pass complete to House, Tyler for 6 yards to the AHS35,
             1ST DOWN GCHS.
 G 1-10 A35
             Beavers, K.J. rush for 10 yards to the AHS25, 1ST DOWN GCHS (Lanxter,
             Kyrus).
 G 1-10 A25
             Lovell, Reece rush for 7 yards to the AHS18 (Hickman, Jeff).
             Medley, Shantz rush for 1 yard to the AHS17 (White, Martin).
 G 2-3 A18
 G 3-2 A17
             Medley, Shantz rush for 17 yards to the AHSO, 1ST DOWN GCHS,
             TOUCHDOWN, clock 04:45.
             Paul, Clay kick attempt good.
                                 GOODPASTURE 7, ALCOA 34
                                 G 1-G G40 PENALTY AHS roughing the kicker 15 yards to the AHS45.
----- 13 plays, 74 yards, TOP 04:56 ------
             Paul, Clay kickoff 34 yards to the AHS11, Lanxter, Kyrus return 9 yards to
              the AHS20 (Clary, Josh; Taylor, Samuel).
     A 1-10 A20
                ALCOA drive start at 04:45 (3rd).
                 Shiverdecker, C rush for 4 yards to the AHS24 (Fisher, Mark).
     A 1-10 A20
     A 2-6 A24
                 Feigler, Joei pass complete to Sommer, Brian for 4 yards to the AHS28
                 (Anglea, Brigham).
     A 3-2 A28
                 Feigler, Joei rush to the AHS25, fumble by Feigler, Joei recovered by
                 GCHS Wood, Kacy at AHS24.
----- 3 plays, 4 yards, TOP 01:42 -----
             GOODPASTURE drive start at 03:03 (3rd).
 G 1-10 A24
 G 1-10 A24
             Medley, Shantz rush for 18 yards to the AHS6, 1ST DOWN GCHS (Tate,
             Darrell).
             Lovell, Reece rush for 6 yards to the AHSO, TOUCHDOWN, clock 02:48.
 G 1-G A06
             Paul, Clay kick attempt failed.
                                 GOODPASTURE 13, ALCOA 34
                                 ----- 2 plays, 24 yards, TOP 00:15 ------
```

the GCHS0, TOUCHDOWN, clock 02:31. Guzzo, Reed kick attempt good.

GOODPASTURE 13, ALCOA 41

Guzzo, Reed kickoff 47 yards to the GCHS13, House, Tyler return 7 yards to the GCHS20 (Hicks, Bart).

	to the GCh520 (hicks, balt).
G 1-10 G20	GOODPASTURE drive start at 02:31 (3rd).
G 1-10 G20	Medley, Shantz rush for loss of 1 yard to the GCHS19 (Dunkin, Justin).
G 2-11 G19	Stroud, Coleman pass incomplete to Beavers, K.J

G 3-11 G19 Stroud, Coleman sacked for loss of 12 yards to the GCHS7 (Miller, Drew). G 4-23 G07 Stroud, Coleman punt 41 yards to the GCHS48, out-of-bounds, $PENALTY\ GCHS$ IF declined.

----- 3 plays, minus 13 yards, TOP 01:38 -----

A 1-10 G48 ALCOA drive start at 00:53 (3rd).

A 1-10 G48 Lindsey, Dustin rush for 3 yards to the GCHS45 (Fisher, Mark; Tinnell, Blake).

A 2-7 G45 Lindsey, Dustin rush for 6 yards to the GCHS39 (Gillaspie, A.;Collins, Tyler).

===END OF 3rd QUARTER=== GOODPASTURE 13, ALCOA 41

Play-by-Play Summary (4th quarter)

```
A 3-1 G39
                 Start of 4th quarter, clock 12:00.
     A 3-1 G39
                 Lindsey, Dustin rush for 8 yards to the GCHS31, 1ST DOWN AHS
                  (Gillaspie, A.; Groves, Quinton).
     A 1-10 G31
                 Feigler, Joei pass complete to Sommer, Brian for 13 yards to the GCHS18,
                 1ST DOWN AHS (Medley, Shantz).
     A 1-10 G18
                 Timeout Alcoa, clock 11:13.
     A 1-10 G18
                 Shiverdecker, C rush for 9 yards to the GCHS9 (Collins, Tyler; House, Tyler).
     A 2-1 G09
                 Lindsey, Dustin rush for 2 yards to the GCHS7, 1ST DOWN AHS (Tinnell, Blake).
     A 1-G G07
                 Shiverdecker, C rush for 6 yards to the GCHS1 (Gillaspie, A.).
     A 2-G G01
                 Feigler, Joei rush for no gain to the GCHS1 (Locke, Lance).
     A 3-G G01
                 PENALTY AHS delay of game 5 yards to the GCHS6.
     A 3-G G06
                 Lindsey, Dustin rush for 3 yards to the GCHS3 (Groves, Quinton; Collins, Tyler).
     A 4-G G03
                 Feigler, Joei pass incomplete to Thompson, Sam, PENALTY GCHS pass
                 interference 1 yards to the GCHS2, 1ST DOWN AHS, NO PLAY.
     A 1-G G02
                 Shiverdecker, C rush for 2 yards to the GCHS0, TOUCHDOWN, clock 07:15.
                 Guzzo, Reed kick attempt good.
                                  GOODPASTURE 13, ALCOA 48
                                 ----- 10 plays, 48 yards, TOP 05:45 -----
                 Guzzo, Reed kickoff 46 yards to the GCHS14, Anglea, Brigham return 10
                 yards to the GCHS24, fumble forced by Thompson, Sam, fumble by Anglea,
                 Brigham recovered by AHS Battles, C. at GCHS26.
     A 1-10 G26
                 ALCOA drive start at 07:08 (4th).
     A 1-10 G26
                 Shiverdecker, C rush for 18 yards to the GCHS8, 1ST DOWN AHS (Gillaspie, A.).
     A 1-G G08
                 Shiverdecker, C rush for 8 yards to the GCHSO, TOUCHDOWN, clock 06:25.
                 Guzzo, Reed kick attempt good.
                                 GOODPASTURE 13, ALCOA 55
                                  _____
----- 2 plays, 26 yards, TOP 00:43 ------
                 Guzzo, Reed kickoff 51 yards to the GCHS9, Anglea, Brigham return 14
                 yards to the GCHS23 (Thompson, Sam; Hicks, Bart).
 G 1-10 G23
             GOODPASTURE drive start at 06:25 (4th).
 G 1-10 G23
             Timeout Goodpasture, clock 06:17.
 G 1-10 G23
            Perry, Alex rush for 3 yards to the GCHS26 (Hodge, Troy).
 G 2-7 G26
             Perry, Alex rush for 4 yards to the GCHS30 (Thompson, Sam; Sommer, Brian).
 G 3-3 G30
             Stroud, Coleman pass complete to Beavers, K.J. for 22 yards to the AHS48,
             1ST DOWN GCHS (Love, Logan).
 G 1-10 A48
             Stroud, Coleman pass incomplete to Lovell, Reece.
             Stroud, Coleman sacked for loss of 7 yards to the GCHS45 (Keller, Bobby).
 G 2-10 A48
 G 3-17 G45
             Stroud, Coleman pass incomplete to Beavers, K.J..
            Stroud, Coleman punt 23 yards to the AHS32, out-of-bounds.
 G 4-17 G45
----- 6 plays, 22 yards, TOP 02:45 -----
                 ALCOA drive start at 03:40 (4th).
     A 1-10 A32
     A 1-10 A32
                 Timeout Alcoa, clock 03:40.
                 Hodge, Troy rush for 7 yards to the AHS39 (Collins, Tyler; Taylor, Samuel).
     A 1-10 A32
     A 2-3 A39
                 Hicks, Bart rush for 2 yards to the AHS41 (Rogan, Michael; London, Jared).
     A 3-1 A41
                 Hodge, Troy rush for 34 yards to the GCHS25, 1ST DOWN AHS (Collins, Tyler).
     A 1-10 G25
                 Battles, C. rush for 7 yards to the GCHS18 (London, Jared).
     A 2-3 G18
                 Battles, C. rush for loss of 3 yards to the GCHS21 (McClurkan, D.).
     A 3-6 G21
                 Cline, Daniel rush for no gain to the GCHS21 (Taylor, Samuel).
     A 4-6 G21
                 Gibson, Brett rush for 3 yards to the GCHS18 (Clary, Josh).
----- 7 plays, 50 yards, TOP 03:11 -----
 G 1-10 G18
             GOODPASTURE drive start at 00:29 (4th).
 G 1-10 G18 Cunningham, B. rush for 10 yards to the GCHS28, 1ST DOWN GCHS (Thompson, Sam).
 G 1-10 G28 End of 2nd half, clock 00:00.
----- 1 plays, 10 yards, TOP 00:29 ------
                                 ======FINAL SCORE=====
```

======FINAL SCORE====== GOODPASTURE 13, ALCOA 55

Play Breakdown Summary

Play Breakdown Summary (Final) 2005 Blue Cross Bowl Goodpasture vs Alcoa (12/2/05 at Murfreesboro, TN)

Goodpasture				Alcoa			
Down	RUN	PASS	Total	Down	RUN	PASS	Total
OVERALL	42	20	62	OVERALL	40	11	51
1ST DOWN	22	3	25	1ST DOWN	20	5	25
2ND DOWN-SHORT	3	1	4	2ND DOWN-SHORT	5	1	6
2ND DOWN-MIDDLE	2	1	3	2ND DOWN-MIDDLE	1	3	4
2ND DOWN-LONG	6	6	12	2ND DOWN-LONG	5	0	5
3RD DOWN-SHORT	6	0	6	3RD DOWN-SHORT	4	0	4
3RD DOWN-MIDDLE	0	1	1	3RD DOWN-MIDDLE	2	0	2
3RD DOWN-LONG	1	7	8	3RD DOWN-LONG	2	2	4
4TH DOWN	2	1	3	4TH DOWN	1	0	1
Goodpasture				Alcoa			

Play Breakdown

Play Breakdown (Final) 2005 Blue Cross Bowl Goodpasture vs Alcoa (12/2/05 at Murfreesboro, TN)

Goodpasture (Sorted by Play type)

1ST DOWN RUN 1-10 A30 #1 1-10 G28 #1 1-10 G23 #24 1-10 A24 #38 1-10 G25 #38 1-10 G26 #38 1-10 G27 #44 1-10 G37 #44 1-10 G35 #44 1-10 G49 #44 1-10 G40 #44 1-10 G21 #44 1-10 G21 #44 1-10 G36 #44 1-10 A25 #44 1-10 A31 #44	(22 RUN, 3 PASS) 9 [1ST DOWN PASS 1-10 G28 #1 to #38 - [] 1-10 A48 #1 to #44 - [] 1-10 A45 #1 to #81 - []
1-10 G44 #44 1-10 G37 #44 1-10 G18 #47 1-10 A35 #85	3 [] 1 [] 10 []	
2ND-SHORT RUN 2-3 A18 #38 2-1 A42 #38 2-3 G28 #44	1 []	2ND-SHORT PASS 2-1 A21 #1 to #81 - []
2ND-MIDDLE RUI 2-6 G39 #38 2-6 G30 #44	N (2 RUN, 1 PASS) 9 [] 5 []	2ND-MIDDLE PASS 2-6 A38 #1 to #88 - []
2ND-LONG RUN 2-7 G28 #1 2-7 G26 #24 2-9 G37 #24 2-8 A29 #38 2-10 A45 #38	(6 RUN, 6 PASS) 9 [] 4 [] 7 [] 0 [] 4 []	2ND-LONG PASS 2-10 G10 #1 to #81 - [] 2-10 G28 #1 to #81 30 [] 2-7 G47 #1 to #81 6 [] 2-9 G38 #1 to #85 - [] 2-11 G19 #1 to #85 - []

2-8 G39 #44 0 []	2-10 A48 #1 to # SACK []
3RD-SHORT RUN (6 RUN, 0 PASS) 3-2 G44 #38 5 [] 3-2 A17 #38 17 [] 3-1 A47 #38 2 [] 3-1 G35 #38 9 [] 3-2 G29 #44 3 [] 3-1 A21 #44 0 []	3RD-SHORT PASS
3RD-MIDDLE RUN (0 RUN, 1 PASS)	3RD-MIDDLE PASS 3-3 G30 #1 to #85 22 []
3RD-LONG RUN (1 RUN, 7 PASS)	3RD-LONG PASS
3-10 G10 #38 18 []	3-8 A29 #1 to #38 - []
	3-8 G39 #1 to #6 INT []
	3-6 A41 #1 to #81 6 []
	3-6 A38 #1 to #85 - []
	3-17 G45 #1 to #85 - []
	3-9 G38 #1 to #85 - []
	3-11 G19 #1 to # SACK []
4TH DOWN RUN (2 RUN, 1 PASS)	4TH DOWN PASS
4-1 A21 #38 0 []	

Play Breakdown

Play Breakdown (Final)
2005 Blue Cross Bowl
Goodpasture vs Alcoa (12/2/05 at Murfreesboro, TN)

Alcoa (Sorted by Play type)

1-5 G05 #2 3 1-10 A17 #2 1 1-6 G06 #2 0 1-15 G31 #2 6 1-10 G32 #2 0 1-10 G48 #2 3	[] [] [] [] [] [] [] [] [] []	1ST DOWN PASS 1-10 G47 #3 to #2 1-10 G27 #3 to #2 1-10 A29 #3 to #4 1-10 G26 #3 to #4 1-10 G31 #3 to #6	27 [] - []
1-10 A32 #21 7			
1-10 A41 #31 0	[]		
2ND-SHORT RUN (5	5 RUN, 1 PASS)	2ND-SHORT PASS	
2-3 G18 #11 -3	[]	2-2 A37 #3 to #4	4 []
2-2 G02 #2 1			
2-1 G01 #3 0			
2-3 A39 #44 2			
2ND-MIDDLE RUN ((1 RUN, 3 PASS)	2ND-MIDDLE PASS	
2-6 A25 #6 28	[]	2-6 G06 #3 to #4	
		2-4 G20 #3 to #6	- []
		2-6 A24 #3 to #6	4 []
2ND-LONG RUN (5	RUN, 0 PASS)	2ND-LONG PASS	
2-10 A29 #2 1			

```
2-7 G45 #2 6 [ ]
2-10 A41 #20 0 [ ]
2-15 G37 #20 31 [ ]

3RD-SHORT RUN (4 RUN, 0 PASS)

3RD-SHORT RUN (4 RUN, 0 PASS)

3-1 G01 #2 1 [ ]
3-1 G39 #2 8 [ ]
3-1 A41 #21 34 [ ]
3-2 A28 #3 -3 [ ]

3RD-MIDDLE RUN (2 RUN, 0 PASS)

3RD-MIDDLE RUN (2 RUN, 0 PASS)

3RD-LONG RUN (2 RUN, 2 PASS)

3RD-LONG RUN (2 RUN, 2 PASS)

3RD-LONG RUN (2 RUN, 2 PASS)

3RD-LONG RUN (2 RUN, 2 PASS)

3RD-LONG RUN (2 RUN, 2 PASS)

3RD-LONG RUN (2 RUN, 2 PASS)

3RD-LONG RUN (2 RUN, 2 PASS)

3RD-LONG RUN (2 RUN, 2 PASS)

3RD-LONG RUN (2 RUN, 2 PASS)

3RD-LONG RUN (2 RUN, 2 PASS)

3RD-LONG RUN (2 RUN, 2 PASS)

3RD-LONG RUN (2 RUN, 2 PASS)

3RD-LONG RUN (2 RUN, 2 PASS)

3RD-LONG RUN (2 RUN, 2 PASS)

3RD-LONG RUN (3 RUN, 4 RUN)

3RD-LONG RUN (4 RUN, 6 PASS)

4RH DOWN RUN (1 RUN, 6 PASS)

4RH DOWN RUN (1 RUN, 6 PASS)

4RH DOWN PASS
```

November 5 - December 4, 2004





Notes:

Box Score

Box Score (Final) Alcoa vs Huntingdon (Dec 3, 2004 at Murfreesboro, TN)

```
Score by Quarters
                   1 2 3 4 Score
                    -- -- -- --
Alcoa..... 20 6 14 12 - 52
                                         Record: (14-1)
Huntingdon..... 14 20 7 0 - 41
                                          Record: (12-3)
Scoring Summary:
1st 09:13 AHS - Warren, Brandon 13 yd pass from Fiegler, Joei (Guzzo, Reed kick failed), 8-69 2:47, AHS 6 - HHS 0
   06:56 AHS - Lindsay, Dustin 61 yd pass from Fiegler, Joei (Guzzo, Reed kick), 2-73 0:44, AHS 13 - HHS 0
   06:03 HHS - Hampton, Scott 56 yd pass from Crocker, Cody (Hampton, Scott kick failed), 2-60 0:53, AHS 13 - HHS
   03:16 AHS - Lindsay, Dustin 1 yd run (Guzzo, Reed kick), 6-73 2:47, AHS 20 - HHS 6
   01:11 HHS - Weathers, P. 56 yd run (Crocker, Cody rush), 4-69 2:05, AHS 20 - HHS 14
2nd 08:23 HHS - Weathers, P. 69 yd pass from Donald, Chris (Hampton, Scott kick), 3-97 1:22, AHS 20 - HHS 21
   06:05 AHS - Lindsay, Dustin 20 yd run (Fiegler, Joei pass failed), 6-73 2:18, AHS 26 - HHS 21
   03:39 HHS - Weathers, P. 8 yd run (Hampton, Scott kick blockd), 6-62 2:26, AHS 26 - HHS 27
   00:12 HHS - Donald, Chris 8 yd run (Hampton, Scott kick), 7-61 1:57, AHS 26 - HHS 34
3rd 09:57 HHS - Weathers, P. 50 yd pass from Crocker, Cody (Hampton, Scott kick), 5-63 2:03, AHS 26 - HHS 41
   07:04 AHS - Bell, Richeon 86 yd punt return (Lindsay, Dustin rush), , AHS 34 - HHS 41
   02:36 AHS - Love, Logan 30 yd run (Guzzo, Reed kick failed), 3-55 0:52, AHS 40 - HHS 41
4th 04:22 AHS - Guzzo, Reed 28 yd field goal, 13-60 5:03, AHS 43 - HHS 41
   03:20 AHS - TEAM safety, , AHS 45 - HHS 41
   01:15 AHS - Love, Logan 18 yd run (Guzzo, Reed kick), 4-37 1:56, AHS 52 - HHS 41
                                         HHS
                                  AHS
FIRST DOWNS.....
                                  24
                                           13
                                       37-163
Fumble Returns-Yards.....
                                 0 - 0
                                         0-0
Punt Returns-Yards.....
                                          0 - 0
                                 4-98
Kickoff Returns-Yards....
                               7-113 7-155
Interception Returns-Yards....
                                1-36
                                         1-29
Punts (Number-Avg)..... 1-42.0 4-29.8
Fumbles-Lost.....
                                4-2
                                         1-0
Penalties-Yards..... 6-108
                                         3-22
Possession Time.....
                               25:21
                                        22:39
Third-Down Conversions...... 5 of 9 4 of 10
Fourth-Down Conversions...... 1 of 2 \, 1 of 2
                                        2-2
Red-Zone Scores-Chances..... 5-5
Sacks By: Number-Yards.....
                                 1-12
                                           1 - 7
RUSHING: Alcoa-Lindsay, Dustin 20-137; Love, Logan 9-102; Lanxter, Kyrus 1-15; Fiegler, Joei 3-minus
5. Huntingdon-Donald, Chris 19-93; Weathers, P. 10-79; Hampton, Scott 3-11; Townes, Desmond 1-0;
Crocker, Cody 4-minus 20.
PASSING: Alcoa-Fiegler, Joei 20-29-0-345; Lindsay, Dustin 0-1-1-0. Huntingdon-Crocker, Cody 7-15-1-
211; Donald, Chris 1-1-0-69.
RECEIVING: Alcoa-Lindsay, Dustin 6-144; Love, Logan 6-69; Warren, Brandon 5-68; Lanxter, Kyrus 2-52;
```

Sommer, Brian 1-12. Huntingdon-Weathers, P. 3-127; Hampton, Scott 2-84; Donald, Chris 1-55; Powell,

J.P. 1-7; Townes, Desmond 1-7.

INTERCEPTIONS: Alcoa-Lanxter, Kyrus 1-36. Huntingdon-Weathers, P. 1-29.

FUMBLES: Alcoa-Lanxter, Kyrus 1-1; Love, Logan 1-0; Fiegler, Joei 1-1; Lindsay, Dustin 1-0. Huntingdon-Crocker, Cody 1-0.

```
Stadium: Floyd Attendance: 3486
Kickoff time: 7:35 PM End of Game: 10:41 Total elapsed time: 3:06
Officials: Referee: H. Galyean; Umpire: Greg Jarrell; Linesman: Jim Kincaid; Line judge: Keith Shadowens; Back judge: Jeff Jennings; Field judge: R Chitwood ECO; Scorer: Layman/Morris;
Temperature: 46 Wind: Calm Weather: Clear
```

Offensive MVP Dustin Lindsay (AHS) Defensive MVP Phillip Weathers (HHS) Alcoa vs Huntingdon (Dec 3, 2004 at Murfreesboro, TN)

SACKS (UA-A): Alcoa-Lindsay, Dustin 1-0. Huntingdon-Donald, Chris 1-0.

TACKLES (UA-A): Alcoa-Sykes, Ray 7-4; Warren, Brandon 4-5; Bell, Richeon 5-1; Love, Logan 4-1; Brown, D. 3-2; Lindsay, Dustin 3-1; White, Martin 2-2; Lewis, Dante 2-2; Green, Alex 1-1; Adkins, Robert 1-0; Sommer, Brian 1-0; Cobb, Randall 1-0; Lanxter, Kyrus 1-0; Avery, Mark 0-1. Huntingdon-Snyder, Brandon 4-5; Hastings, H. 6-2; McClerkin, J. 7-0; Hampton, Scott 4-3; Baker, Cody 4-3; Ball, Keegan 2-4; Weathers, P. 4-1; Donald, Chris 4-0; Townes, Desmond 3-1; Taylor, Brent 2-1; Noles, Josh 2-0; Belew, Cale 1-0; Crocker, Cody 1-0; Williams, M. 0-1; Nellett, Tony 0-1.

Player participation:

Alcoa: 1-Warren, Brandon, 2-Lindsay, Dustin, 3-Fiegler, Joei, 4-Lanxter, Kyrus, 5-Green, Alex, 6-Sommer, Brian, 7-Cobb, Randall,

8-Love, Logan, 20-Bell, Richeon, 30-Guzzo, Reed, 33-Lewis, Dante, 34-Adkins, Robert, 45-Brown, D., 50-Avery, Mark, 58-Sykes, Ray, 77-White, Martin.

Huntingdon: 11-Powell, J.P., 12-Baker, Cody, 13-Hastings, H., 14-McClerkin, J., 18-Crocker, Cody, 19-Donald, Chris,

21-Hampton, Scott, 23-Weathers, P., 31-Noles, Josh, 33-Ball, Keegan, 40-Townes, Desmond, 44-Snyder, Brandon, 53-Beal, Marcus,

55-Kelley, Drew, 60-Nellett, Tony, 61-Williams, M., 75-Belew, Cale, 84-Taylor, Brent.

Scoring Summary

Offensive MVP Dustin Lindsay (AHS)
Defensive MVP Phillip Weathers (HHS)

Scoring Summary (Final) 2004 Blue Cross Bowl Alcoa vs Huntingdon (Dec 3, 2004 at Murfreesboro, TN) Alcoa (14-1) vs. Huntingdon (12-3) Date: Dec 3, 2004 Site: Murfreesboro, TN Stadium: Floyd Attendance: 3486 Score by Quarters 1 2 3 4 Score Alcoa..... 20 6 14 12 - 52 Huntingdon...... 14 20 7 0 - 41 Scoring Summary: 1st 09:13 AHS - Warren, Brandon 13 yd pass from Fiegler, Joei (Guzzo, Reed kick failed) 8 plays, 69 yards, TOP 2:47, AHS 6 - HHS 0 06:56 AHS - Lindsay, Dustin 61 yd pass from Fiegler, Joei (Guzzo, Reed kick) 2 plays, 73 yards, TOP 0:44, AHS 13 - HHS 0 06:03 HHS - Hampton, Scott 56 yd pass from Crocker, Cody (Hampton, Scott kick failed) 2 plays, 60 yards, TOP 0:53, AHS 13 - HHS 6 03:16 AHS - Lindsay, Dustin 1 yd run (Guzzo, Reed kick) 6 plays, 73 yards, TOP 2:47, AHS 20 - HHS 6 01:11 HHS - Weathers, P. 56 yd run (Crocker, Cody rush) 4 plays, 69 yards, TOP 2:05, AHS 20 - HHS 14 2nd 08:23 HHS - Weathers, P. 69 yd pass from Donald, Chris (Hampton, Scott kick) 3 plays, 97 yards, TOP 1:22, AHS 20 - HHS 21 06:05 AHS - Lindsay, Dustin 20 yd run (Fiegler, Joei pass failed) 6 plays, 73 yards, TOP 2:18, AHS 26 - HHS 21 03:39 HHS - Weathers, P. 8 yd run (Hampton, Scott kick blockd) 6 plays, 62 yards, TOP 2:26, AHS 26 - HHS 27 00:12 HHS - Donald, Chris 8 yd run (Hampton, Scott kick) 7 plays, 61 yards, TOP 1:57, AHS 26 - HHS 34 3rd 09:57 HHS - Weathers, P. 50 yd pass from Crocker, Cody (Hampton, Scott kick) 5 plays, 63 yards, TOP 2:03, AHS 26 - HHS 41 07:04 AHS - Bell, Richeon 86 yd punt return (Lindsay, Dustin rush) AHS 34 - HHS 41 02:36 AHS - Love, Logan 30 yd run (Guzzo, Reed kick failed) 3 plays, 55 yards, TOP 0:52, AHS 40 - HHS 41 4th 04:22 AHS - Guzzo, Reed 28 yd field goal 13 plays, 60 yards, TOP 5:03, AHS 43 - HHS 41 03:20 AHS - TEAM safety AHS 45 - HHS 41 01:15 AHS - Love, Logan 18 yd run (Guzzo, Reed kick) 4 plays, 37 yards, TOP 1:56, AHS 52 - HHS 41 Kickoff time: 7:35 PM End of Game: 10:41 Total elapsed time: 3:06 Officials: Referee: H. Galyean; Umpire: Greg Jarrell; Linesman: Jim Kincaid; Line judge: Keith Shadowens; Back judge: Jeff Jennings; Field judge: R Chitwood ECO; Scorer: Layman/Morris; Wind: Calm Weather: Clear Temperature: 46

Team Statistics

Team Statistics (Final) 2004 Blue Cross Bowl Alcoa vs Huntingdon (Dec 3, 2004 at Murfreesboro, TN)

	AHS	ннѕ
FIRST DOWNS	24	13
Rushing	11	8
Passing	12	5
Penalty	1	0
NET YARDS RUSHING	249	163
Rushing Attempts	33	37
Average Per Rush	7.5	4.4
Yards Gained Rushing	265	200
Yards Lost Rushing	16	37
NET YARDS PASSING	345	280
Completions-Attempts-Int	20-30-1	8-16-1
Average Per Attempt	11.5	17.5
Average Per Completion	17.2	35.0
TOTAL OFFENSE YARDS	594	443
Total offense plays	63	53
Average Gain Per Play	9.4	8.4
Fumbles: Number-Lost	4-2	1-0
Penalties: Number-Yards	6-108	3-22
PUNTS-YARDS	1-42	4-119
Average Yards Per Punt	42.0	29.8
Net Yards Per Punt	42.0	5.2
Inside 20	1	0
50+ Yards	0	0
Touchbacks	0	0
Fair catch	0	0
KICKOFFS-YARDS	9-420	8-334
Average Yards Per Kickoff	46.7	41.8
Net Yards Per Kickoff	29.4	27.6
Touchbacks	2	0
Punt returns: Number-Yards-TD.	4-98-1	0-0-0
Average Per Return	24.5	0.0
Kickoff returns: Number-Yds-TD	7-113-0	7-155-0
Average Per Return	16.1	22.1
Interceptions: Number-Yds-TD	1-36-0 0-0-0	1-29-0 0-0-0
Fumble Returns: Number-Yds-TD. Miscellaneous Yards	0-0-0	0-0-0
Possession Time	25:21	22:39
	7:29	4:31
1st Quarter	6:15	5:45
3rd Quarter	2:52	9:08
4th Quarter	8:45	3:15
Third-Down Conversions	5 of 9	4 of 10
Fourth-Down Conversions	1 of 2	1 of 2
Red-Zone Scores-Chances	5-5	2-2
Sacks By: Number-Yards	1-12	1-7
PAT Kicks	5-3	5-3
Field Goals	1-1	0-0
		5 0

Individual Statistics

Individual Statistics (Final)
2004 Blue Cross Bowl
Alcoa vs Huntingdon (Dec 3, 2004 at Murfreesboro, TN)

Huntingdon

Alcoa

								J							
Rushing						_	_	Rushing							
Lindsay, Dustin	20	145		8 13'	7 2	45	6.8		19						4.9
Love, Logan Lanxter, Kyrus Fiegler, Joei	9	103		1 102	2 2	30	11.3		10	87	8	3 7	9	2 56	7.9
Lanxter, Kyrus	1	15		0 1	5 0	15	15.0	Hampton, Scott Townes, Desmond	3	12	-	1 1	.1	0 8	3.7
Fiegler, Joei	3	2		7 - !	5 0	2	-1.7	Townes, Desmond	1	0	(C	0	0 0	0.0
Totals	33	265	1	6 249	9 4	45	7.5	Crocker, Cody	4	2	22	2 -2	0.0	0 2	-5.0
								Totals	37	200	3	7 16	3	3 56	4.4
Passing															
								Passing		_				_	Sack
Fiegler, Joei Lindsay, Dustin								Crocker, Cody						56	
Totals								Donald, Chris							0
TOCAIS	~	0-20-		343	4	01		Totals							-
Receiving	No	o. Yd	ls	TD Lo	na			iocais	_	10-0-1	-	200	5	09	
								Receiving	No	. Yd	ls	TD I	ong		
Lindsay, Dustin															
Love, Logan		6 6	9	0	25			Weathers, P.							
Warren, Brandon		5 6	8	1	27			Hampton, Scott		2 8	34	1	56		
Lanxter, Kyrus		2 5	2	0	42			Donald, Chris		1 5	5	0	55		
Warren, Brandon Lanxter, Kyrus Sommer, Brian Totals	_	1 1	.2	0	12			Powell, J.P.		1	7	0	7		
Totals	2	20 34	:5	2	61			Townes, Desmond							
								Totals		8 28	30	3	69		
Punting				Avg 1				Punting	No	o. Yd	ls	Ava	Lon	a In	20
Fiegler, Joei Totals															
Totals		1 4	2	42.0	42		1	Kelley, Drew		4 11	.9 2	29.8	3	3	0
								Totals		4 11	.9 2	29.8	3	3	0
		unts					ercept								
All Returns							Yds.Lg	All Returns		Punts	K:	ickof	fs	Int	ercept
Lindsay, Dustin								All Keturns							
Lanxter, Kyrus								Weathers, P.							29 29
Bell, Richeon								Hampton, Scott							
Totals								McClerkin, J.	0	0	0 .	2 20	, <i>Δ /</i> 1 1 Ω	0	0 (
100015	7	20 0		, 113	4 4	_	20 30	Totals	n	0	0 7	2 23 7 155	, ±0	1	29 20
Field goal atte	mpts	3						100015	U	U	J	, 100	, ,,	_	دے رے
							_	Field goal attem	npts	5					
Guzzo, Reed	4th	n 04:2	12	28 yds	g –	Good	d								-

FUMBLES: Alcoa-Lanxter, Kyrus 1-1; Fiegler, Joei 1-1; Love, Logan 1-0; Lindsay, Dustin 1-0. Huntingdon-Crocker, Cody 1-0.

Drive Chart

Drive Chart (Final)
2004 Blue Cross Bowl
Alcoa vs Huntingdon (Dec 3, 2004 at Murfreesboro, TN)

]	Drive S	tarted			Drive 1	Ended		Cons	umed
Team	Qtr	Spot	Time		ned	_	t Time	How L		Pl-Yds	TOP
AHS	1st	A31	12:00	Kicko:		ноо		*TOUCH		8-69	
AHS	1st	A27	07:40	Punt		H00	06:56	*TOUCH	DOWN	2-73	00:44
AHS	1st	A27	06:03	Kicko:	ff	H00	03:16	*TOUCH	DOWN	6-73	02:47#
AHS	1st	A38	01:11	Kicko:	ff	H45	09:45	Punt		7-17	03:26
AHS	2nd	A27	08:23	Kicko:	ff	H00	06:05	*TOUCH	DOWN	6-73	02:18#
AHS	2nd	A29	03:39	Kicko:	ff	H42	02:09	Inter	ception		
AHS	2nd	A33	00:12	Kicko:	ff	Н18	12:00	End o	f half		00:12
AHS		A31	09:57	Kicko:		A42		Fumbl		4-11	01:48
AHS	3rd	H00	07:04	Punt		Н00		*TOUCH		0-0	00:00
AHS		A36	05:17	Punt		Н23				1-41	
AHS		A45	03:28	Punt		Н00		*TOUCH		3-55	
AHS		A50	11:55	Downs		H42		Downs		4-8	01:37
AHS		A29	09:25					*FIELD			05:03#
AHS		Н37	03:11		ff			*TOUCH		4-37	01:56#
HHS	1st	Н40	12:00	Posses	ssion	Н40	12:00	Kicko	ff	0-0	00:00
HHS	1st	H41	09:13	Kicko:	ff	Н47	07:40	Punt		3-6	01:33
HHS		H40	06:56	Kicko:		A00	06:03	*TOUCH	DOWN	2-60	00:53
HHS		Н31	03:16	Kicko:		A00		*TOUCH		4-69	02:05
HHS		н03	09:45	Punt		A00		*TOUCH		3-97	01:22
HHS		Н38	06:05	Kicko:	ff	A00		*TOUCH		6-62	
HHS		н39	02:09		ception			*TOUCH		7-61	
HHS		H37	12:00		ff			*TOUCH		5-63	
HHS		A42	08:09	Fumble		A45		Punt	DOMIN	33	01:05
HHS		н35	07:04	Kicko		H41		Punt		3-6	01:47
HHS		H23	05:05	Fumble		н28				3-5	01:37
HHS		H20	02:36	Kicko		H50		Downs			02:41
HHS		H42	10:18	Downs	LL	H41		Inter			
HHS			04:22		f f	H00		*SAFET	_		01:02
HHS		H20		Kicko:					r f half		
AHS				1st	2nd	3rd	4th	1st	2nd		
11110				Qtr	Qtr	Qtr	Qtr	Half	Half		
Time of	posse			07:29					11:37		
3rd Down	_			0/1		1/1	2/4	2/4	3/5	5/9	
Avg Fiel				A30					A42	A35	
4th Down				1/1		0/0	0/1	1/1	0/1	1/2	
ннѕ				1st	2nd	3rd	4th	1st	2nd		
				Qtr	Qtr	Qtr	Qtr	Half	Half	Total	
Time of	poss	essio	n	04:31	05:45				12:23		
3rd Down	Con	versi	ons	1/2	2/3	1/5	0/0	3/5	1/5	4/10	
Avg Fiel	d Po	sitio	n	н37	H26	H34	H24	H32	H30	Н31	
4th Down	Con	versi	ons	0/0	1/1	0/0	0/1	1/1	0/1	1/2	

Drive Chart (By Quarter)

				Drive Char	с (ву	Quarte	er)		
]	Drive S	tarted	I	Orive B	Ended	Cons	umed
		Spot	Time	Obtained	Spot	Time	How Lost	Pl-Yds	TOP
HHS							Kickoff	0-0	00:00
AHS	1st	A31	12:00	Kickoff	H00	09:13	*TOUCHDOWN	8-69	02:47#
HHS	1st	H41	09:13	Kickoff	H47	07:40	Punt	3-6	01:33
AHS	1st	A27	07:40	Punt Kickoff	H00		*TOUCHDOWN		00:44
HHS	1st	H40	06:56	Kickoff	A00	06:03	*TOUCHDOWN	2-60	00:53
AHS	1st	A27	06:03	Kickoff	H00		*TOUCHDOWN	6-73	02:47#
HHS	1st	H31	03:16	Kickoff	A00	01:11	*TOUCHDOWN	4-69	02:05
AHS	1st	A38	01:11	Kickoff	H45	09:45	Punt	7-17	03:26
HHS	2nd	н03	09:45	Punt	A00	08:23	*TOUCHDOWN	3-97	01:22
AHS	2nd	A27	08:23	Kickoff		06:05	*TOUCHDOWN	6-73	02:18#
HHS	2nd	H38	06:05	Kickoff			*TOUCHDOWN		02:26#
AHS	2nd	A29	03:39	Kickoff			Interception		01:30
HHS	2nd	H39	02:09	Interception	A00	00:12	*TOUCHDOWN	7-61	01:57#
AHS	2nd	A33	00:12	Kickoff	H18	12:00	End of half	2-49	00:12
HHS	3rd	н37	12:00	Kickoff			*TOUCHDOWN		02:03
AHS	3rd	A31	09:57	Kickoff	A42	08:09	Fumble	4-11	01:48
HHS	3rd	A42	08:09	Fumble Punt	A45	07:04	Punt		01:05
AHS	3rd	H00	07:04	Punt	H00	07:04	*TOUCHDOWN	0 - 0	00:00
HHS	3rd	H35	07:04	Kickoff	H41	05:17	Punt	3-6	01:47
AHS	3rd	A36	05:17	Punt	H23	05:05	Fumble	1-41	00:12
HHS	3rd	H23	05:05	Fumble Punt	H28	03:28	Punt	3-5	01:37
AHS	3rd	A45	03:28	Punt	H00	02:36	*TOUCHDOWN	3-55	00:52
HHS	3rd	H20	02:36		H50	11:55	Downs	8-30	02:41
AHS		A50	11:55	Downs	H42	10:18	Downs Interception	4-8	01:37
HHS		H42	10:18	Downs	H41	09:25	Interception	21	00:53
AHS		A29	09:25	Interception	H11	04:22	*FIELD GOAL *SAFETY	13-60	05:03#
HHS	4th	H11	04:22	Kickoff	H00	03:20	*SAFETY	211	01:02
AHS		Н37	03:11	Kickoff	H00	01:15	*TOUCHDOWN End of half	4-37	01:56#
HHS	4th	H20	01:15	Kickoff	H12	00:00	End of half	28	01:15

Defensive Statistics

Defensive Statistics (Final) 2004 Blue Cross Bowl Alcoa vs Huntingdon (Dec 3, 2004 at Murfreesboro, TN)

Alcoa ## Player Solo Ast Tot TFL/Yds FF FR-Yd Intc BrUp Blk	d Sack/Yds QH
58 Sykes, Ray 7 4 11 0.5/0	
1 1 1 1 1 1 1 1 1 1 1 1 1 1 1 1 1 1 1 1	. / .
	. / .
20 Bell, Richeon 5 1 6	. / .
8 Love, Logan 4 1 5	• / •
45 Brown, D. 3 2 5 1.0/2	. / .
2 Lindsay, Dustin 3 1 4 2.0/13	. 1/12 .
77 White, Martin 2 2 4 1.0/3	. / .
33 Lewis, Dante 2 2 4	• / •
5 Green, Alex 1 1 2	. / .
34 Adkins, Robert 1 . 1	. / .
7 Cobb, Randall 1 . 1	. / .
	1 / .
4 Lanxter, Kyrus 1 . 1 1-36 1	. / .
50 Avery, Mark . 1 1	. / .
TM TEAM	. / .
Huntingdon	
## Player Solo Ast Tot TFL/Yds FF FR-Yd Intc BrUp Blk	d Sack/Yds QH
44 Snyder, Brandon 4 5 9	. / .
13 Hastings, H. 6 2 8 1.0/4	. / .
14 McClerkin, J. 7 . 7 . 1	. / .
21 Hampton, Scott 4 3 7	. / .
12 Baker, Cody 4 3 7 0.5/2	. / .
33 Ball, Keegan 2 4 6	. / .
23 Weathers, P. 4 1 5 . 2 1-0 1-29 1	. / .
19 Donald, Chris 4 . 4 2.0/8	. 1/7 .
40 Townes, Desmond 3 1 4 0.5/2	. / .
84 Taylor, Brent 2 1 3	. / .
31 Noles, Josh 2 . 2	, ,
18 Crocker, Cody 1 . 1	. , .
75 Belew, Cale 1 . 1	. /
	• / •
blwillams.M I I	. / .
61 Williams, M 1 1	· / · · · · · · · · · · · · · · · · · ·

Play-by-Play Summary (1st Quarter)

```
A 1-10 A40
             Change of possession, HHS ball on HHS40, 1st and 10.
                 Hastings, H. kickoff 48 yards to the AHS12, Lanxter, Kyrus return 19
                 yards to the AHS31 (Hastings, H.).
 A 1-10 A31
             ALCOA drive start at 12:00 (1st).
 A 1-10 A31
             Lindsay, Dustin rush for 6 yards to the AHS37 (Snyder, Brandon).
 A 2-4 A37
             Fiegler, Joei pass complete to Warren, Brandon for 27 yards to the HHS36,
             1ST DOWN AHS (Weathers, P.).
             Lindsay, Dustin rush for 7 yards to the HHS29 (Snyder, Brandon; Weathers,
 A 1-10 H36
            Love, Logan rush for 15 yards to the HHS14, 1ST DOWN AHS (Baker,
 A 2-3 H29
             Cody).
 A 1-10 H14
             Lindsay, Dustin rush for 1 yard to the HHS13 (Baker, Cody; Snyder, Brandon).
 A 2-9 H13
            Fiegler, Joei pass incomplete to Warren, Brandon.
 A 3-9 H13
             Fiegler, Joei pass incomplete to Love, Logan.
 A 4-9 H13
            Fiegler, Joei pass complete to Warren, Brandon for 13 yards to the HHSO,
             1ST DOWN AHS, TOUCHDOWN, clock 09:13.
             Guzzo, Reed kick attempt failed.
                                  ALCOA 6, HUNTINGDON 0
                                  ----- 8 plays, 69 yards, TOP 02:47 ------
             Warren, Brandon kickoff 56 yards to the HHS4, Hampton, Scott return 37 yards
             to the HHS41 (Adkins, Robert).
     H 1-10 H41
                HUNTINGDON drive start at 09:13 (1st).
     H 1-10 H41
                 Weathers, P. rush for loss of 3 yards to the HHS38 (White, Martin).
     Н 2-13 Н38
                 Donald, Chris rush for 3 yards to the HHS41 (White, Martin; Lewis,
                 Dante).
     H 3-10 H41
                 Donald, Chris rush for 6 yards to the HHS47 (Love, Logan).
     H 4-4 H47
                 Kelley, Drew punt 31 yards to the AHS22, Bell, Richeon return 5 yards to
                 the AHS27 (Nellett, Tony; Williams, M.).
----- 3 plays, 6 yards, TOP 01:33 -----
 A 1-10 A27
             ALCOA drive start at 07:40 (1st).
             Fiegler, Joei pass complete to Love, Logan for 12 yards to the AHS39, 1ST
 A 1-10 A27
             DOWN AHS (Baker, Cody; Ball, Keegan).
            Fiegler, Joei pass complete to Lindsay, Dustin for 61 yards to the HHSO,
 A 1-10 A39
             1ST DOWN AHS, TOUCHDOWN, clock 06:56.
             Guzzo, Reed kick attempt good.
                                  ALCOA 13, HUNTINGDON 0
                                  ----- 2 plays, 73 yards, TOP 00:44 ------
             Warren, Brandon kickoff 38 yards to the HHS22, McClerkin, J. return 18 yards
             to the HHS40 (Cobb, Randall).
     H 1-10 H40
                HUNTINGDON drive start at 06:56 (1st).
     H 1-10 H40
                 Donald, Chris rush for 4 yards to the HHS44 (Sykes, Ray).
     н 2-6 н44
                 Crocker, Cody pass complete to Hampton, Scott for 56 yards to the AHSO,
                 1ST DOWN HHS, TOUCHDOWN, clock 06:03.
                 Hampton, Scott kick attempt failed.
                                  ALCOA 13, HUNTINGDON 6
                                  ----- 2 plays, 60 yards, TOP 00:53 ------
                 Hastings, H. kickoff 40 yards to the AHS20, Lanxter, Kyrus return 7
                 yards to the AHS27 (Baker, Cody).
 A 1-10 A27
            ALCOA drive start at 06:03 (1st).
```

- A 1-10 A27 Lindsay, Dustin rush for 8 yards to the AHS35 (Hampton, Scott). A 2-2 A35 Love, Logan rush for 10 yards to the AHS45, 1ST DOWN AHS (Donald, Chris).
- A 1-10 A45 Fiegler, Joei pass incomplete to Lanxter, Kyrus (Weathers, P.).
- A 2-10 A45 Fiegler, Joei pass complete to Warren, Brandon for 27 yards to the HHS28, clock 04:30, PENALTY AHS illegal block 17 yards to the HHS38, NO PLAY.
- A 2-27 H38 1st and 10.
- A 1-10 H38 Love, Logan rush for loss of 1 yard to the HHS39 (Donald, Chris).
- A 2-11 H39 Fiegler, Joei pass complete to Lindsay, Dustin to the HHS8, fumble forced by Weathers, P., fumble by Lindsay, Dustin recovered by AHS Lindsay, Dustin at HHS1, 1ST DOWN AHS (Weathers, P.).
- A 1-G H01 Lindsay, Dustin rush for 1 yard to the HHS0, TOUCHDOWN, clock 03:16. Guzzo, Reed kick attempt good.

ALCOA 20, HUNTINGDON 6

----- 6 plays, 39 yards, TOP 02:47 ------

Warren, Brandon kickoff 40 yards to the HHS20, McClerkin, J. return 11 yards to the HHS31 (Sykes, Ray).

- H 1-10 H31 HUNTINGDON drive start at 03:16 (1st).
- H 1-10 H31 Hampton, Scott rush for 8 yards to the HHS39 (Love, Logan; Sykes, Ray).
- H 2-2 H39 Townes, Desmond rush for no gain to the HHS39 (Brown, D.; Green, Alex).
- H 3-2 H39 Donald, Chris rush for 5 yards to the HHS44, **1ST DOWN HHS** (Sykes, Ray).
- H 1-10 H44 Weathers, P. rush for 56 yards to the AHSO, **1ST DOWN HHS**, TOUCHDOWN, clock 01:11.
- H 1-G A03 Timeout Alcoa, clock 01:11.

 Crocker, Cody rush attempt good.

ALCOA 20, HUNTINGDON 14

----- 4 plays, 69 yards, TOP 02:05 -----

Hastings, H. kickoff 42 yards to the AHS18, Lanxter, Kyrus return 20 yards to the AHS38 (Snyder, Brandon).

- A 1-10 A38 ALCOA drive start at 01:11 (1st).
- A 1-10 A38 Lindsay, Dustin rush for 1 yard to the AHS39 (Snyder, Brandon), PENALTY AHS illegal block 10 yards to the AHS29.
- A 1-19 A29 1st and 19.
- A 1-19 A29 Lindsay, Dustin rush for 1 yard to the AHS30 (Harris, Cedric), PENALTY AHS holding 11 yards to the AHS18, NO PLAY.
- A 1-30 Al8 Fiegler, Joei pass incomplete to Lanxter, Kyrus.
- A 2-30 A18 Love, Logan rush to the AHS38, fumble forced by Weathers, P., fumble by Love, Logan recovered by AHS Standridge, J. at AHS37.

==END OF 1st QUARTER===
ALCOA 20, HUNTINGDON 14

Play-by-Play Summary (2nd quarter)

```
A 3-11 A37
              Start of 2nd quarter, clock 12:00.
 A 3-11 A37
              Fiegler, Joei pass complete to Love, Logan for 20 yards to the HHS43, 1ST
             DOWN AHS (McClerkin, J.).
             Lindsay, Dustin rush for loss of 4 yards to the HHS47 (Hastings, H.).
 A 1-10 H43
             Fiegler, Joei pass complete to Love, Logan for 2 yards to the HHS45 (Donald,
 A 2-14 H47
             Chris).
 A 3-12 H45
             Fiegler, Joei pass incomplete to Warren, Brandon.
 A 4-12 H45 Fiegler, Joei punt 42 yards to the HHS3, downed, PENALTY HHS roughing the
             kicker declined.
----- 7 plays, 17 yards, TOP 03:26 -----
                 HUNTINGDON drive start at 09:45 (2nd).
     н 1-10 ноз
     H 1-10 H03
                 PENALTY HHS false start 2 yards to the HHS1.
     H 1-12 H01
                 Crocker, Cody rush for 2 yards to the HHS3 (White, Martin).
     H 2-10 H03
                 Crocker, Cody pass complete to Hampton, Scott for 28 yards to the HHS31,
                 1ST DOWN HHS (Lanxter, Kyrus).
     H 1-10 H31
                 Donald, Chris pass complete to Weathers, P. for 69 yards to the AHSO,
                 1ST DOWN HHS, TOUCHDOWN, clock 08:23.
                 Hampton, Scott kick attempt good.
                                  ALCOA 20, HUNTINGDON 21
                                  _____
 ----- 3 plays, 97 yards, TOP 01:22 -----
                 Hastings, H. kickoff 40 yards to the AHS20, Lanxter, Kyrus return 7
                 yards to the AHS27 (Ball, Keegan).
 A 1-10 A27
              ALCOA drive start at 08:23 (2nd).
 A 1-10 A27
             Lindsay, Dustin rush for loss of 4 yards to the AHS23 (Townes,
             Desmond; Baker, Cody).
 A 2-14 A23
             Fiegler, Joei pass complete to Sommer, Brian for 12 yards to the AHS35
              (McClerkin, J.).
 A 3-2 A35
             Fiegler, Joei pass complete to Warren, Brandon for 7 yards to the AHS42,
             1ST DOWN AHS.
 A 1-10 A42
             Lindsay, Dustin rush for 3 yards to the AHS45 (Belew, Cale).
 A 2-7 A45
             Lindsay, Dustin rush for 45 yards to the HHS10, 1ST DOWN AHS,
             PENALTY AHS illegal block 10 yards to the HHS20.
 A 1-G H20
             1st and 20.
 A 1-G H20
             Lindsay, Dustin rush for 20 yards to the HHSO, TOUCHDOWN, clock 06:05.
 A 1-G H03
             PENALTY AHS personal foul 15 yards to the HHS18.
             Fiegler, Joei pass attempt failed.
                                  ALCOA 26, HUNTINGDON 21
                                  ----- 6 plays, 73 yards, TOP 02:18 ------
              Warren, Brandon kickoff 52 yards to the HHS8, Weathers, P. return 30 yards
              to the HHS38 (Sykes, Ray).
                 HUNTINGDON drive start at 06:05 (2nd).
     H 1-10 H38
     H 1-10 H38
                 Weathers, P. rush for 7 yards to the HHS45 (Sykes, Ray).
     H 2-3 H45
                 Donald, Chris rush for 26 yards to the AHS29, 1ST DOWN HHS (Bell,
                 Richeon).
     H 1-10 A29
                 Donald, Chris rush for 1 yard to the AHS28 (Brown, D.).
     H 2-9 A28
                 Crocker, Cody pass complete to Townes, Desmond for 7 yards to the AHS21,
                 out-of-bounds.
                 Donald, Chris rush for 13 yards to the AHS8, 1ST DOWN HHS (Love,
     H 3-2 A21
                 Logan).
     H 1-G A08
                 Weathers, P. rush for 8 yards to the AHSO, TOUCHDOWN, clock 03:39,
                 PENALTY AHS 12 men on the field declined.
                 Hampton, Scott kick attempt failed (blocked), clock 03:39 (blocked by
                 Sommer, Brian).
```

ALCOA 26, HUNTINGDON 27

----- 6 plays, 62 yards, TOP 02:26 -----Hastings, H. kickoff 51 yards to the AHS9, Lanxter, Kyrus return 20 yards to the AHS29 (Hastings, H.; Taylor, Brent). A 1-10 A29 ALCOA drive start at 03:39 (2nd). A 1-10 A29 Love, Logan rush for 7 yards to the AHS36 (Townes, Desmond). A 2-3 A36 Lindsay, Dustin rush for 7 yards to the AHS43, 1ST DOWN AHS (Hampton, Scott). A 1-10 A43 Lanxter, Kyrus rush for 15 yards to the HHS42, 1ST DOWN AHS (Baker, Cody). A 1-10 H42 Lindsay, Dustin pass intercepted by Weathers, P. at the HHS10, Weathers, P. return 29 yards to the HHS39 (Love, Logan). ----- 4 plays, 29 yards, TOP 01:30 -----Н 1-10 Н39 HUNTINGDON drive start at 02:09 (2nd). Н 1-10 Н39 Crocker, Cody rush for loss of 7 yards to the HHS32 (Warren, Brandon). H 2-17 H32 Donald, Chris rush for 1 yard to the HHS33 (Brown, D.; Sykes, Ray). Timeout Alcoa, clock 01:06. Н 3-16 Н33 Н 3-16 Н33 Crocker, Cody pass complete to Donald, Chris for 55 yards to the AHS12, 1ST DOWN HHS (Love, Logan). H 1-10 A12 Weathers, P. rush for 3 yards to the AHS9 (Brown, D.), PENALTY HHS illegal formation 5 yards to the AHS17, NO PLAY. H 1-15 A17 Crocker, Cody pass complete to Weathers, P. for 8 yards to the AHS9 (Bell, Richeon). H 2-7 A09 Timeout Huntingdon, clock 00:33. H 2-7 A09 Crocker, Cody pass incomplete to Donald, Chris. H 3-7 A09 Weathers, P. rush for 1 yard to the AHS8 (Warren, Brandon). H 4-6 A08

Timeout Huntingdon, clock 00:18.

H 4-6 A08 Donald, Chris rush for 8 yards to the AHSO, 1ST DOWN HHS, TOUCHDOWN, clock 00:12. Hampton, Scott kick attempt good.

> ALCOA 26, HUNTINGDON 34

----- 7 plays, 61 yards, TOP 01:57 ------

Hastings, H. kickoff 27 yards to the AHS33, downed.

A 1-10 A33 ALCOA drive start at 00:12 (2nd).

A 1-10 A33 Timeout Alcoa, clock 00:10.

Fiegler, Joei pass complete to Warren, Brandon for 9 yards to the AHS42 A 1-10 A33 (McClerkin, J.), PENALTY HHS personal foul 15 yards to the HHS43, 1ST DOWN AHS.

A 1-10 H43 1st and 10.

Fiegler, Joei pass complete to Love, Logan for 25 yards to the HHS18, 1ST A 1-10 H43 DOWN AHS (Snyder, Brandon).

A 1-10 H18 End of 1st half, clock 00:00.

> ==END OF 2nd QUARTER=== ALCOA 26, HUNTINGDON 34

Play-by-Play Summary (3rd quarter)

```
A 1-10 H18
            Start of 3rd quarter, clock 12:00.
    ----- 2 plays, 49 yards, TOP 00:12 -------
             Warren, Brandon kickoff 6 yards to the HHS12, Hampton, Scott return 25 yards
             to the HHS37 (Lindsay, Dustin).
                 HUNTINGDON drive start at 12:00 (3rd).
     н 1-10 н37
     н 1-10 н37
                 Hampton, Scott rush for 4 yards to the HHS41 (Bell, Richeon).
     н 2-6 н41
                 Weathers, P. rush for 7 yards to the HHS48, 1ST DOWN HHS (Bell,
     H 1-10 H48
                 Donald, Chris rush for 2 yards to the 50 yardline (Lindsay,
                 Dustin; White, Martin).
     H 2-8 H50
                 Crocker, Cody pass incomplete to Weathers, P..
     H 3-8 H50
                 Crocker, Cody pass complete to Weathers, P. for 50 yards to the AHSO,
                 1ST DOWN HHS, TOUCHDOWN, clock 09:57.
                 Hampton, Scott kick attempt good.
                                 ALCOA 26, HUNTINGDON 41
                                 ----- 5 plays, 63 yards, TOP 02:03 ------
                 Hastings, H. kickoff 47 yards to the AHS13, Lanxter, Kyrus return 18
                 yards to the AHS31 (Noles, Josh).
 A 1-10 A31
             ALCOA drive start at 09:57 (3rd).
 A 1-10 A31 Love, Logan rush for 1 yard to the AHS32 (Hastings, H.).
 A 2-9 A32 Fiegler, Joei pass complete to Lindsay, Dustin for 8 yards to the AHS40
             (Hampton, Scott).
            Fiegler, Joei rush for 2 yards to the AHS42, 1ST DOWN AHS (Ball,
 A 3-1 A40
             Keegan).
 A 1-10 A42
            Fiegler, Joei rush to the AHS38, fumble by Fiegler, Joei recovered by HHS
             Beal, Marcus at AHS42.
----- 4 plays, 11 yards, TOP 01:48 -----
                 HUNTINGDON drive start at 08:09 (3rd).
     H 1-10 A42
     H 1-10 A42
                 Crocker, Cody pass incomplete to Hampton, Scott.
     H 2-10 A42
                 Crocker, Cody pass incomplete to Powell, J.P. (Lanxter, Kyrus).
                 Crocker, Cody rush to the AHS46, fumble by Crocker, Cody recovered by
     H 3-10 A42
                 HHS Crocker, Cody at AHS45.
     H 4-13 A45
                 Kelley, Drew punt 31 yards to the AHS14, Bell, Richeon return 86 yards
                 to the HHS0, TOUCHDOWN, clock 07:04.
----- 3 plays, minus 3 yards, TOP 01:05 ------
 A 1-G H03
             Timeout Huntingdon, clock 07:04.
             Lindsay, Dustin rush attempt good.
                                 ______
                                 ALCOA 34, HUNTINGDON 41
                                 Warren, Brandon kickoff 53 yards to the HHS7, Weathers, P. return 28 yards
             to the HHS35 (Bell, Richeon).
     Н 1-10 Н35
                HUNTINGDON drive start at 07:04 (3rd).
     Н 1-10 Н35
                 Hampton, Scott rush for loss of 1 yard to the HHS34 (Lindsay, Dustin).
     H 2-11 H34
                 Crocker, Cody pass complete to Powell, J.P. for 7 yards to the HHS41
                 (Green, Alex).
     H 3-4 H41
                 Crocker, Cody pass incomplete to Townes, Desmond.
     H 4-4 H41
                 Kelley, Drew punt 24 yards to the AHS35, Lindsay, Dustin return 1 yards
                 to the AHS36 (Townes, Desmond).
----- 3 plays, 6 yards, TOP 01:47 ------
            ALCOA drive start at 05:17 (3rd).
 A 1-10 A36
            Fiegler, Joei pass complete to Lanxter, Kyrus to the HHS22, fumble forced by
 A 1-10 A36
             McClerkin, J., fumble by Lanxter, Kyrus recovered by HHS Weathers, P. at
----- 1 plays, 41 yards, TOP 00:12 -----
```

H 1-10 H23 HUNTINGDON drive start at 05:05 (3rd). H 1-10 H23 Donald, Chris rush for 5 yards to the HHS28 (Warren, Brandon; Bell, Richeon). H 2-5 H28 Donald, Chris rush for no gain to the HHS28 (Brown, D.). н 3-5 н28 Crocker, Cody pass incomplete to Weathers, P... Kelley, Drew punt 33 yards to the AHS39, Bell, Richeon return 6 yards to H 4-5 H28 the AHS45 (Baker, Cody). ----- 3 plays, 5 yards, TOP 01:37 -----A 1-10 A45 ALCOA drive start at 03:28 (3rd). A 1-10 A45 Fiegler, Joei pass complete to Warren, Brandon for 12 yards to the HHS43, 1ST DOWN AHS (McClerkin, J.). A 1-10 H43 Fiegler, Joei pass complete to Lindsay, Dustin for 13 yards to the HHS30, 1ST DOWN AHS (Hastings, H.). A 1-10 H30 Love, Logan rush for 30 yards to the HHSO, 1ST DOWN AHS, TOUCHDOWN, clock 02:36. Guzzo, Reed kick attempt failed. ALCOA 40, HUNTINGDON 41 _____ ----- 3 plays, 55 yards, TOP 00:52 ------Warren, Brandon kickoff 60 yards to the HHSO, touchback. H 1-10 H20 HUNTINGDON drive start at 02:36 (3rd). H 1-10 H20 Weathers, P. rush for 5 yards to the HHS25 (Sykes, Ray).

Н 2-5 Н25 Donald, Chris rush for 7 yards to the HHS32, 1ST DOWN HHS (Lewis,

H 1-10 H32 Donald, Chris rush for 9 yards to the HHS41 (Sommer, Brian).

H 2-1 H41 Donald, Chris rush for 3 yards to the HHS44, 1ST DOWN HHS (Warren, Brandon; Avery, Mark).

H 1-10 H44 Weathers, P. rush for 2 yards to the HHS46 (Lewis, Dante; Warren, Brandon).

Н 2-8 Н46 Crocker, Cody pass incomplete to Townes, Desmond.

Donald, Chris rush for 6 yards to the AHS48 (Lewis, Dante). н 3-8 н46

> ==END OF 3rd QUARTER=== ALCOA 40, HUNTINGDON 41

Play-by-Play Summary (4th quarter)

A 1-10 H37

A 1-10 H37

ALCOA drive start at 03:11 (4th).

```
H 4-2 A48
                 Start of 4th quarter, clock 12:00.
     H 4-2 A48
                 Timeout Huntingdon, clock 12:00.
     H 4-2 A48
                Donald, Chris rush for loss of 2 yards to the 50 yardline (Brown, D.).
----- 8 plays, 30 yards, TOP 02:41 -----
 A 1-10 A50
            ALCOA drive start at 11:55 (4th).
 A 1-10 A50 Fiegler, Joei pass incomplete to Lanxter, Kyrus.
 A 2-10 A50 Lindsay, Dustin rush for 5 yards to the HHS45 (Townes, Desmond).
 A 3-5 H45 Love, Logan rush for 3 yards to the HHS42 (Hastings, H.; Ball, Keegan).
 A 4-2 H42 Fiegler, Joei pass incomplete to Sommer, Brian.
 ----- 4 plays, 8 yards, TOP 01:37 ------
                 HUNTINGDON drive start at 10:18 (4th).
     H 1-10 H42
     H 1-10 H42
                 Donald, Chris rush for loss of 1 yard to the HHS41 (Warren,
                 Brandon; Sykes, Ray).
                 Crocker, Cody pass intercepted by Lanxter, Kyrus at the AHS38, Lanxter,
     H 2-11 H41
                 Kyrus return 36 yards to the HHS26 (Crocker, Cody), PENALTY AHS illegal
                 block 45 yards to the AHS29, 1st and 10, AHS ball on AHS29, PENALTY
                 AHS clipping declined.
----- 2 plays, minus 1 yards, TOP 00:53 ------
 A 1-10 A29
             ALCOA drive start at 09:25 (4th).
 A 1-10 A29
             Lindsay, Dustin rush for 4 yards to the AHS33 (Ball, Keegan; Snyder,
             Brandon).
 A 2-6 A33
             Fiegler, Joei pass complete to Love, Logan for 4 yards to the AHS37
             (Hastings, H.).
 A 3-2 A37
             Lindsay, Dustin rush for 9 yards to the AHS46, 1ST DOWN AHS (Taylor,
             Brent).
 A 1-10 A46
             Fiegler, Joei pass incomplete to Love, Logan (Baker, Cody).
 A 2-10 A46
             Fiegler, Joei pass complete to Lanxter, Kyrus for 11 yards to the HHS43,
             1ST DOWN AHS (Hampton, Scott).
 A 1-10 H43
             Fiegler, Joei pass complete to Lindsay, Dustin for 20 yards to the HHS23,
             1ST DOWN AHS.
 A 1-10 H23
             Lindsay, Dustin rush for 5 yards to the HHS18 (Hampton, Scott; Ball, Keegan).
 A 2-5 H18
            Fiegler, Joei pass complete to Lindsay, Dustin for 4 yards to the HHS14
             (McClerkin, J.).
            Lindsay, Dustin rush for 4 yards to the HHS10, 1ST DOWN AHS (Hampton,
 A 3-1 H14
             Scott; Snyder, Brandon).
 A 1-G H10
             Fiegler, Joei sacked for loss of 7 yards to the HHS17 (Donald, Chris).
 A 2-G H17
            Fiegler, Joei pass complete to Love, Logan for 6 yards to the HHS11
             (Hampton, Scott; Snyder, Brandon).
 A 3-G H11
             Timeout Alcoa, clock 04:36.
 A 3-G H11
             Fiegler, Joei pass incomplete to Lindsay, Dustin.
 A 4-G H11
            Guzzo, Reed field goal attempt from 28 GOOD, clock 04:22.
                                 ALCOA 43, HUNTINGDON 41
                                 ----- 13 plays, 15 yards, TOP 05:03 ------
             Warren, Brandon kickoff 55 yards to the HHS5, Hampton, Scott return 6 yards
             to the HHS11 (Sykes, Ray).
     H 1-10 H11
                HUNTINGDON drive start at 04:22 (4th).
     H 1-10 H11
                 Weathers, P. rush for 1 yard to the HHS12 (Sykes, Ray; Warren, Brandon).
                 Crocker, Cody sacked for loss of 12 yards to the HHSO (Lindsay, Dustin),
     H 2-9 H12
                 TEAM safety, clock 03:20.
                                 ALCOA 45, HUNTINGDON 41
                                 ----- 2 plays, minus 11 yards, TOP 01:02 ------
                 Kelley, Drew kickoff 39 yards to the AHS41, Lindsay, Dustin return 22
                 yards to the HHS37 (Noles, Josh).
```

Lindsay, Dustin rush for 8 yards to the HHS29 (Hastings, H.).

A 2-2 H29 Lindsay, Dustin rush for 9 yards to the HHS20, 1ST DOWN AHS (McClerkin, J.). A 1-10 H20 Lindsay, Dustin rush for 2 yards to the HHS18 (Taylor, Brent). Love, Logan rush for 18 yards to the HHSO, 1ST DOWN AHS, TOUCHDOWN, A 2-8 H18 clock 01:15. Guzzo, Reed kick attempt good. ALCOA 52, HUNTINGDON 41 ----- 4 plays, 37 yards, TOP 01:56 -----Warren, Brandon kickoff 60 yards to the HHSO, touchback. H 1-10 H20 HUNTINGDON drive start at 01:15 (4th). H 1-10 H20 Donald, Chris rush for loss of 3 yards to the HHS17 (Warren, Brandon). H 2-13 H17 Weathers, P. rush for loss of 5 yards to the HHS12 (Warren, Brandon). H 3-18 H12 End of 2nd half, clock 00:00. ----- 2 plays, minus 8 yards, TOP 01:15 -----=====FINAL SCORE===== ALCOA 52, HUNTINGDON 41

November 7 - December 5, 2003





Notes:

November 2 - November 30, 2001





November 3 - December 1, 2000





Notes:

Box Score

Box Score (Final)
Alcoa vs Union City (Dec. 1, 2000 at Murfreesboro, TN)

Scoring Summary:

FIRST DOWNS	ALCOA 15 29-96 245	UC 18 48-286 46
Passes Att-Comp-Int	23-13-0	13-5-2
TOTAL OFFENSE PLAYS-YARDS	52-341	61-332
Fumble Returns-Yards	0-0	1-0
Punt Returns-Yards	0-0	1-1
Kickoff Returns-Yards	4-33	5-29
Interception Returns-Yards	2-21	0-0
Punts (Number-Avg)	2-40.0	2-40.5
Fumbles-Lost	4-3	2-2
Penalties-Yards	6-60	7-65
Possession Time	23:09	24:51
Sacks By: Number-Yards	0-0	2-10

RUSHING: Alcoa-RAINER, J. 4-74; HARRIS, J. 6-23; MESCHENDORF, J. 2-10; DAVIS, J. 6-6; SANKEY, J. 3-4; ROBINSON, J. 2-4; GEORGE, M. 6-minus 25. Union City-MCELRATH, M. 21-152; INGRAM, L. 22-115; EVANS, A. 4-12; HARRELSON, K. 1-7.

PASSING: Alcoa-GEORGE, M. 13-23-0-245. Union City-HARRELSON, K. 5-13-2-46.

RECEIVING: Alcoa-TAYLOR, K. 4-77; MESCHENDORF, J. 4-71; RAINER, J. 2-86; HARRIS, J. 2-16; GARNER, T. 1-12. Union City-JACKSON, W. 2-23; MCELRATH, M. 2-18; FOUSE, K. 1-5.

INTERCEPTIONS: Alcoa-MESCHENDORF, J. 1-0; HARRIS, J. 1-21. Union City-None.

FUMBLES: Alcoa-SANKEY, J. 1-0; HARRIS, J. 1-1; GEORGE, M. 1-1. Union City-MCELRATH, M. 1-1; INGRAM, L. 1-1.

Stadium: Floyd Attendance: 6117

Kickoff time: 7:34 End of Game: 10:11 Total elapsed time: 2:37

Officials: Referee: Doug Renz; Umpire: Leon Fuller; Linesman: John Campbell;
Line judge: Dwayne Ammons; Back judge: Jim Cash; Scorer: Morris & Layman;

Temperature: 40 Wind: E 3 Weather: Cloudy

Offensive MVP: Mario McElrath, Union City Defensive MVP: Tremayne Garner, Alcoa

Alcoa vs Union City (Dec. 1, 2000 at Murfreesboro, TN)

SACKS (UA-A): Alcoa-None. Union City-None.

TACKLES (UA-A): Alcoa-GARNER, T. 10-3; PIERCE, D. 6-1; HARRIS, J. 3-4; HILL, D. 4-0; BERRY, T. 4-0; WILLIAMS, S. 3-1; STARKS, P.K. 2-2; QUILTY, Z. 2-2; RAINER, J. 3-0; MESCHENDORF, J. 3-0; GIBSON, R. 1-0; WATTS, M. 1-0; GARLAND, J. 1-0; MARTIN, G. 1-0; TAYLOR, K. 1-0; MAYES, I. 1-0; SANKEY, J. 1-0; WHITE, J. 0-1. Union City-EVANS, G. 6-0; INGRAM, L. 4-2; EVANS, A. 5-0; GOODRICH, M. 4-0; NORTH, T. 3-1; PING, G. 1-2; BONDS, J. 2-0; LOCKRIDGE, M. 2-0; PRATHER, S. 2-0; LANAHAM, S. 1-0; MOBLEY, M. 1-0; SLAYTON, J. 1-0; FOUSE, K. 1-0; REHMERT, T.J. 1-0; GOODRICH, T. 0-1.

Player participation:

Alcoa: 1-MAYES, I., 2-ROBINSON, J., 3-WILLIAMS, S., 4-STARKS, P.K., 5-RAINER, J., 6-MESCHENDORF, J., 7-GEORGE, M., 8-PIERCE, D., 9-TAYLOR, K., 10-GARNER, T., 15-GARLAND, J., 16-MARTIN, G., 20-DAVIS, J., 21-HILL, D., 23-WHITE, J., 24-HARRIS, J., 30-OGLE, R., 44-SANKEY, J., 60-QUILTY, Z., 62-GIBSON, R., 78-WATTS, M., 80-BERRY, T..

Union City: 1-BONDS, J., 8-LOCKRIDGE, M., 10-HARRELSON, K., 11-EVANS, A., 12-EVANS, G., 15-PRATHER, S., 18-FOUSE, K., 23-SLAYTON, J., 30-INGRAM, L., 40-MCELRATH, M., 42-NORTH, T., 45-PING, G., 51-MOBLEY, M., 55-GOODRICH, T., 73-GOODRICH, M., 75-LANAHAM, S., 84-REHMERT, T.J., 85-BURRESS, B., 88-JACKSON, W..

Scoring Summary

Scoring Summary (Final) 2000 BLUECROSS BOWL

Alcoa vs Union City (Dec. 1, 2000 at Murfreesboro, TN)

Alcoa (15-0) vs. Union City (14-1)

Date: Dec. 1, 2000 Site: Murfreesboro, TN Stadium: Floyd

Attendance: 6117

Scoring Summary:

1st 05:02 ALCOA - HARRIS, J. 21 yd interception return (HILL, D. kick failed)

ALCOA 6 - UC 0

01:01 ALCOA - RAINER, J. 71 yd run (GEORGE, M. pass failed)

3 plays, 79 yards, TOP 1:39, ALCOA 12 - UC 0

2nd 06:47 ALCOA - GARNER, T. 12 yd pass from GEORGE, M. (TAYLOR, K. pass)

6 plays, 76 yards, TOP 2:16, ALCOA 20 - UC 0

01:56 ALCOA - RAINER, J. 39 yd pass from GEORGE, M. (HILL, D. kick)

4 plays, 64 yards, TOP 0:44, ALCOA 27 - UC 0

3rd 04:47 UC - HARRELSON, K. 7 yd run (EVANS, G. kick failed)

7 plays, 48 yards, TOP 3:04, ALCOA 27 - UC 6

02:39 UC - MCELRATH, M. 64 yd run (HARRELSON, K. rush failed)

1 play, 64 yards, TOP 0:13, ALCOA 27 - UC 12

8 plays, 40 yards, TOP 2:40, ALCOA 27 - UC 20

Kickoff time: 7:34 End of Game: 10:11 Total elapsed time: 2:37 Officials: Referee: Doug Renz; Umpire: Leon Fuller; Linesman: John Campbell; Line judge: Dwayne Ammons; Back judge: Jim Cash; Scorer: Morris & Layman; Temperature: 40 Wind: E 3 Weather: Cloudy

Offensive MVP: Mario McElrath, Union City Defensive MVP: Tremayne Garner, Alcoa

4th 11:06 UC - INGRAM, L. 5 yd run (INGRAM, L. rush)

Team Statistics

${\small \begin{array}{c} {\tt Team~Statistics~(Final)}\\ {\tt 2000~BLUECROSS~BOWL} \\ {\tt Alcoa~vs~Union~City~(Dec.~1,~2000~at~Murfreesboro,~TN)} \end{array}}$

	ALCOA	UC
FIRST DOWNS	15	18
Rushing	4	14
Passing	8	2
Penalty	3	2
Rushing Attempts	29	48
Yards Gained Rushing	141	287
Yards Lost Rushing	45	1
NET YARDS RUSHING	96	286
NET YARDS PASSING	245	46
Passes Attempted	23	13
Passes Completed	13	5
Had Intercepted	0	2
TOTAL OFFENSIVE PLAYS	52	61
TOTAL NET YARDS	341	332
Average Gain Per Play	6.6	5.4
Fumbles: Number-Lost	4-3	2-2
Penalties: Number-Yards	6-60	7-65
Number of Punts-Yards	2-80	2-81
Average Per Punt	40.0	40.5
Punt Returns: Number-Yards	0 - 0	1-1
Kickoff Returns: Number-Yards.	4-33	5-29
Interceptions: Number-Yards	2-21	0-0
Fumble Returns: Number-Yards	0 - 0	1-0
Miscellaneous Yards	0	18
Possession Time	23:09	24:51
Third-Down Conversions	4 of 9	5 of 12
Fourth-Down Conversions	1 of 2	1 of 4
Sacks By: Number-Yards	0 - 0	2-10

Individual Statistics

Individual Statistics (Final) 2000 BLUECROSS BOWL

Alcoa vs Union City (Dec. 1, 2000 at Murfreesboro, TN)

RINGR, J. 4 79 5 74 1 71 18.5 MCELRATH, M. 21 152 0 152 16 4 7.2 MESCHENDORF, J. 6 11 5 6 0 4 1.0 Passing Att-Cmp-Int Vds TD Long Sck GEORGE, M. 23-13-0 245 2 47 2 TOTALS 23-13-0 245 2 47 2 TOTALS 23-13-0 245 2 47 2 TOTALS 23-13-0 245 2 47 2 RECeiving No. Vds TD Long RECeiving No. Vds Avg Long In20 TOTALS 2 86 1 47 1 0 42 RAINNER, J. 2 80 40.0 51 0 GOODRICH, M. 2 18 10.5 48 1 Punting No. Vds No. Vds No. Vds No. Vds No. Vds No. Vds No. Vds. Lg No.	Alcoa									Union City									
RAINER, J.																			
DAVIS, J. 6 11 5 6 0 4 1.0 HARRELSON, K. 1 7 0 7 1 7 7.0 SANKEY, J. 3 10 6 4 0 9 1.3 Totals 48 287 1 286 3 64 6.0 ROBINSON, J. 2 4 0 4 0 4 2.0 GEORGE, M. 6 2 27 -25 0 2 -4.2 Passing Att-Cmp-Int Yds TD Long Sck Totals 13-5-2 46 0 16 0 Passing Att-Cmp-Int Yds TD Long Sck Totals 13-5-2 46 0 16 0 Passing Att-Cmp-Int Yds TD Long Sck Totals 13-5-2 46 0 16 0 Passing No. Yds Totals 13-5-2 46 0 16 0 Pas	RAINER, J.	4	 79	 5															
DAVIS, J. 6 11 5 6 0 4 1.0 HARRELSON, K. 1 7 0 7 1 7 7.0 SANKEY, J. 3 10 6 4 0 9 1.3 Totals 48 287 1 286 3 64 6.0 ROBINSON, J. 2 4 0 4 0 4 2.0 GEORGE, M. 6 2 27 -25 0 2 -4.2 Passing Att-Cmp-Int Yds TD Long Sck Totals 13-5-2 46 0 16 0 Passing Att-Cmp-Int Yds TD Long Sck Totals 13-5-2 46 0 16 0 Passing Att-Cmp-Int Yds TD Long Sck Totals 13-5-2 46 0 16 0 Passing No. Yds Totals 13-5-2 46 0 16 0 Pas	HARRIS, J.	6	25	2						INGRAM, L.	22	116							
SANKEY, J. 3 10 6 4 0 9 1.3 Totals 48 287 1 286 3 64 6.0 ROBINSON, J. 2 4 0 4 0 4 2.0 GEORGE, M. 6 2 27 -25 0 2 -4.2 Passing Att-Cmp-Int Yds TD Long Sck Totals 29 141 45 96 1 71 3.3 HARRELSON, K. 13-5-2 46 0 16 0 0 6 0 6 0 6 0 6 0 6 0 6 0 6 0 6	MESCHENDORF, J.	2	10	0	10	0	7	5	. 0	EVANS, A.	4	12		0	12	0	7	3.	0
ROBINSON, J. 2 4 4 0 4 2.0 GEORGE, M. 6 2 27 -25 0 2 -4.2 Totals 29 141 45 96 1 71 3.3 HARRESON, K. 13-5-2 46 0 16 0 Passing Att-Cmp-Int Yds TD Long Sck Totals 23-13-0 245 2 47 2 GEORGE, M. 23-13-0 245 2 47 2 Totals 23-13-0 245 2 47 2 Receiving No. Yds TD Long Receiving No. Yds No. Yds TD Long Receiving No. Yds No. Yds TD Long Receiving No. Yds No	DAVIS, J.	6	11	5						HARRELSON, K.	1	7		0	7	1	7	7.	0
ROBINSON, J. 2 4 4 0 4 0 4 2.0 GEORGE, M. 6 2 27 -25 0 2 -4.2 Totals 29 141 45 96 1 71 3.3 Passing Att-Cmp-Int Yds TD Long Sck GEORGE, M. 23-13-0 245 2 47 2 GEORGE, M. 23-13-0 245 2 47 2 Receiving No. Yds TD Long Receiving No. Yds Receiving No. Yds TD Long Receiving No. Yds TD Long Receiving No. Yds TD Long Receiving No. Yds TD Long Receiving No. Yds TD Long Receiving No. Yds TD Long Receiving No. Yds Receiving No. Yds TD Long Receiving No. Yds TD Long Receiving No. Yds TD Long Receiving No. Yds TD Long Receiving No. Yds TD Long Recei	SANKEY, J.	3	10	6	4	0	9	1	. 3	Totals	48	287		1	286	3	64	6.	0
GEORGE, M. 6 2 27 -25 0 2 -4.2 Totals 29 141 45 96 1 71 3.3 Passing Att-Cmp-Int Yds TD Long Sck Att-Cmp-Int Yds TD Long Sck Totals 13-5-2 46 0 16 0 Totals 13-5-2 46 0 16 0 Totals 13-5-2 46 0 16 0 Receiving No. Yds TD Long Totals 23-13-0 245 2 47 2 JACKSON, W. 2 2 23 0 16 Receiving No. Yds TD Long MCELRATH, M. 2 18 0 14 FOUSE, K. 1 5 0 5 Totals 5 46 0 16 MESCHENDORF, J. 4 71 0 42 RAINER, J. 2 86 1 47 Totals 13 262 2 47 Punting No. Yds Avg Long In20 HARRIS, J. 2 16 0 8 GARNER, T. 1 1 12 1 12 JACKSON, W. 2 81 40.5 48 1 Totals 2 80 40.0 51 0 Totals 2 80 40.0 51 0 GOODRICH, M. 0 0 0 1 0 1 -4 0 0 0 0 All Returns No.Yds.Lg No.Yds.Lg No.Yds.Lg MESCHENDORF, J. 0 0 0 2 13 7 1 0 0 INGRAM, L. 0 0 0 1 18 18 0 0 0 RAINER, J. 0 0 0 0 1 22 22 0 0 0 0 RAINER, J. 0 0 0 0 1 22 22 0 0 0 0 RAINER, J. 0 0 0 0 1 22 22 0 0 0 0 RAINER, J. 0 0 0 0 1 22 22 0 0 0 0 RAINER, J. 0 0 0 0 1 22 22 0 0 0 0 RAINER, J. 0 0 0 0 1 22 22 0 0 0 0 RAINER, J. 0 0 0 0 1 22 22 0 0 0 0 RAINER, J. 0 0 0 0 1 22 22 0 0 0 0 RAINER, J. 0 0 0 0 1 22 22 0 0 0 0 RAINER, J. 0 0 0 0 1 22 22 0 0 0 0 RAINER, J. 0 0 0 0 1 22 22 0 0 0 0 RAINER, J. 0 0 0 0 1 22 22 0 0 0 0 RAINER, J. 0 0 0 0 1 22 22 0 0 0 0 RAINER, J. 0 0 0 0 1 22 22 0 0 0 0 RAINER, J. 0 0 0 0 1 22 22 0 0 0 0 RAINER, J. 0 0 0 0 1 22 22 0 0 0 0 Totals 1 1 1 1 5 29 18 0 0 0 0 Field goal attempts	ROBINSON, J.	2	4	0	4	0	4	2	. 0										
HARRELSON, K. 13-5-2 46 0 16 0	GEORGE, M.	6	2	27	-25	0	2	-4	. 2	Passing	Att	-Cmp	-In	t Yo	ls T	D L	ong	Sck	:
GEORGE, M. 23-13-0 245 2 47 2 Totals 23-13-0 245 2 47 2 Totals 23-13-0 245 2 47 2 JACKSON, W. 2 23 0 16 MCELRATH, M. 2 18 0 14 MCELRATH, M. 2 18 0 16 MESCHENDORF, J. 4 71 0 44 Totals 5 46 0 16 MESCHENDORF, J. 4 71 0 42 RAINER, J. 2 16 0 8 GARNER, T. 1 12 1 12 JACKSON, W. 2 23 0 16 MCELRATH, M. 2 18 0 14 Totals 5 46 0 16 MESCHENDORF, J. 4 77 0 44 Totals 5 46 0 16 MESCHENDORF, J. 4 71 10 42 RAINER, J. 2 16 0 8 GARNER, T. 1 12 1 12 JACKSON, W. 2 81 40.5 48 1 Totals 13 262 2 47 Totals 2 81 40.5 48 1 Punting No. Yds Avg Long In20 HILL, D. 2 80 40.0 51 0 GOODRICH, M. 0 0 0 1 0 0 0 0 0 0 0 0 0 0 0 0 0 0 0	Totals	29	141	45	96	1	71	3	. 3										
GEORGE, M. 23-13-0 245 2 47 2 Totals 23-13-0 245 2 47 2 Totals 23-13-0 245 2 47 2 JACKSON, W. 2 23 0 16 MCELRATH, M. 2 18 0 14 MCELRATH, M. 2 18 0 16 MESCHENDORF, J. 4 71 0 44 Totals 5 46 0 16 MESCHENDORF, J. 4 71 0 42 RAINER, J. 2 16 0 8 GARNER, T. 1 12 1 12 JACKSON, W. 2 23 0 16 MCELRATH, M. 2 18 0 14 Totals 5 46 0 16 MESCHENDORF, J. 4 77 0 44 Totals 5 46 0 16 MESCHENDORF, J. 4 71 10 42 RAINER, J. 2 16 0 8 GARNER, T. 1 12 1 12 JACKSON, W. 2 81 40.5 48 1 Totals 13 262 2 47 Totals 2 81 40.5 48 1 Punting No. Yds Avg Long In20 HILL, D. 2 80 40.0 51 0 GOODRICH, M. 0 0 0 1 0 0 0 0 0 0 0 0 0 0 0 0 0 0 0										HARRELSON, K.	1	L3-5-	2	4	16	0	16	0	1
GEORGE, M. 23-13-0 245 2 47 2 Totals 23-13-0 245 2 47 2 Totals 23-13-0 245 2 47 2 Totals 23-13-0 245 2 47 2 Totals 23-13-0 245 2 47 2 Totals 23-13-0 245 2 47 2 Totals 23-13-0 245 2 47 2 JACKSON, W. 2 23 0 16 MCELRATH, M. 2 18 0 14 FOUSE, K. 1 5 0 5 TOTALS 5 46 0 16 MESCHENDORF, J. 4 71 0 42 RAINER, J. 2 86 1 47 Punting No. Yds Avg Long In20 Punting No. Yds Avg Long In20 Punting No. Yds Avg Long In20 Foundals 2 80 40.0 51 0 Foundals 2 80 40.0 51 0 GOODRICH, M. 0 0 0 1 2 4 8 No.Yds.Lg MILL, D. 2 80 40.0 51 0 Foundals 5 No.Yds.Lg No.Yds.Lg MILL, D. 2 80 40.0 51 0 REMMERT, T.J. 0 0 0 1 2 4 0 0 0 0 REMMERT, T.J. 0 0 0 0 1 2 5 5 0 0 0 MESCHENDORF, J. 0 0 0 2 13 7 1 0 0 0 10 10 18 18 18 0 0 0 MESCHENDORF, J. 0 0 0 0 1 22 22 0 0 0 0 RAINER, J. 0 0 0 0 1 22 22 0 0 0 0 RAINER, J. 0 0 0 0 1 22 22 0 0 0 0 RAINER, J. 0 0 0 0 1 22 22 0 0 0 0 MESCHENDORF, J. 0 0 0 0 1 22 22 0 0 0 0 RAINER, J. 0 0 0 0 1 22 22 0 0 0 0 RAINER, J. 0 0 0 0 1 22 22 0 0 0 0 MESCHENDORF, J. 0 0 0 0 1 22 22 0 0 0 0 Field goal attempts	~		_				_			Totals	1	L3-5-	2	4	16	0	16	0	1
JACKSON, W. 2 23 0 16										_						_			
Receiving No. Yds TD Long MCELRATH, M. 2 18 0 14	Totals	2	3-13-	U	245	2	4 /	•	2										
FOUSE, K. 1 5 0 5 TAYLOR, K. 4 77 0 44 MESCHENDORF, J. 4 71 0 42 RAINER, J. 2 86 1 47 HARRIS, J. 2 16 0 8 GARNER, T. 1 12 1 12 Punting No. Yds Avg Long In20 Funts Kickoffs Intercept All Returns No.Yds.Lg No.Yds.Lg No.Yds.Lg Punts Kickoffs Intercept BURRESS, B. 0 0 0 1 -4 0 0 0 0 0 All Returns No.Yds.Lg No.Yds.Lg No.Yds.Lg BURRESS, B. 0 0 0 1 1 5 5 0 0 5 COMMENCEDRORY, J. 0 0 0 2 13 7 1 0 0 0 0 0 0 0 0 0 0 0 0 0 0 0 0 0 0	B		***	_						JACKSON, W.		2	∠3	(
TAYLOR, K.										MCELRAIH, M.		∠ 1	ΤΩ	()	14			
RAINER, J. 2 86 1 47 HARRIS, J. 2 16 0 8 GARNER, T. 1 12 1 12 Totals 13 262 2 47 Punting No. Yds Avg Long In20 Punting No. Yds Avg Long In20 Punting No. Yds Avg Long In20 Punting No. Yds Avg Long In20 Punting No. Yds Avg Long In20 Funtals 2 80 40.0 51 0 Punts Kickoffs Intercept GOODRICH, M. 0 0 0 1 0 0 0 0 0 0 0 0 0 0 0 0 0 0 0																			
RAINER, J. 2 86 1 47 HARRIS, J. 2 16 0 8 GARNER, T. 1 12 1 12 Totals 13 262 2 47 Punting No. Yds Avg Long In20 Punting No. Yds Avg Long In20 Punting No. Yds Avg Long In20 Punting No. Yds Avg Long In20 Punting No. Yds Avg Long In20 Punting No. Yds Avg Long In20 Punting No. Yds Avg Long In20 Punting No. Yds Log No. Yds. Log No	TAYLOR, K.		4 /	1	0	44				Totals		5	46	()	Τ6			
HARRIS, J. 2 16 0 8 GARNER, T. 1 12 1 12 Totals 13 262 2 47 Punting No. Yds Avg Long In20 HILL, D. 2 80 40.0 51 0 Totals 2 80 40.0 51 0 Punts Kickoffs Intercept BURRES, B. 0 0 0 1 -4 0 0 0 0 All Returns No.Yds.Lg No.Yds.Lg No.Yds.Lg No.Yds.Lg HILL BURRES, B. 0 0 0 1 5 5 0 0 All Returns No.Yds.Lg No.Yds.Lg No.Yds.Lg HILL, D. Totals 2 80 0 0 0 1 5 5 0 0 0 REMERT, T.J. 0 0 0 0 1 5 5 0 0 0 All Returns No.Yds.Lg No.Yds.Lg No.Yds.Lg HILL, D. Totals 1 1 1 1 0 0 0 0 0 0 0 REMERT, T.J. 0 0 0 0 1 5 5 0 0 0 REMERT, T.J. 0 0 0 0 1 1 5 5 0 0 0 All Returns No.Yds.Lg No.Yds.Lg No.Yds.Lg HILL, D. Totals 1 1 1 1 0 0 0 0 0 0 0 Field goal attempts Field goal attempts	MESCHENDORF, J.		4 /	Ţ	0	42				B				•	-		.	00	
GARNER, T. 1 12 1 12 Totals 2 81 40.5 48 1 Totals 13 262 2 47 Totals 2 81 40.5 48 1 Punting No. Yds Avg Long In20 Punts Kickoffs Intercept			2 8	6	Τ	4 /													
Punting No. Yds Avg Long In20 HILL, D. 2 80 40.0 51 0 Punts Kickoffs Intercept	HARRIS, J.		2 I	6	0	8													
Punting No. Yds Avg Long In20 All Returns No.Yds.Lg No.	GARNER, T.		J 7	2	Ţ	12				·									
All Returns No.Yds.Lg No.Y	Totals	Τ	3 26	2	2	47				Totals		2	8T	40.	. 5	48		Τ	
HILL, D. 2 80 40.0 51 0 GOODRICH, M. 0 0 0 1 0 0 0 0 0 0 0 0 0 0 0 0 0 0 0	-				_	_													-
Totals 2 80 40.0 51 0 GOODRICH, M. 0 0 0 1 0 0 0 0 0 0 0 0 0 0 0 0 0 0 0																			Lg
Punts Kickoffs Intercept BURRESS, B. 0 0 0 1 -4 0 0 0 0 0 1 All Returns No.Yds.Lg No.Yds.Lg No.Yds.Lg LOCKRIDGE, M. 1 1 1 0 0 0 0 0 0 0 0 0 0 0 0 0 0 0 0	•																		
All Returns No.Yds.Lg No.Yds.Lg No.Yds.Lg Solve	Totals		2 8	0 4	0.0	51		0		GOODRICH, M.	0	0							-
All Returns No.Yds.Lg No.Yds.Lg No.Yds.Lg Solve										REHMERT, T.J.	0	0	0	1	-4	0	0		-
MESCHENDORF, J. 0 0 0 2 13 7 1 0 0 INGRAM, L. 0 0 0 1 18 18 0 0 0 RAINER, J. 0 0 0 0 1 -2 0 0 0 0 Totals 1 1 1 5 29 18 0 0 0 HARRIS, J. 0 0 0 0 1 22 22 0 0 0 0 Field goal attempts Field goal attempts									-										
MESCHENDORF, J. 0 0 0 2 13 7 1 0 0 INGRAM, L. 0 0 0 1 18 18 0 0 0 RAINER, J. 0 0 0 0 1 -2 0 0 0 0 Totals 1 1 1 5 29 18 0 0 0 HARRIS, J. 0 0 0 0 1 22 22 0 0 0 0 Field goal attempts Field goal attempts										LOCKRIDGE, M.	1	1	1	0	0	0	0		
RAINER, J. 0 0 0 1 -2 0 0 0 0 Totals 1 1 1 5 29 18 0 0 0 HARRIS, J. 0 0 0 0 1 21 21 ROBINSON, J. 0 0 1 22 22 0 0 0 Field goal attempts Totals 0 0 4 33 22 2 21 21 Field goal attempts										BONDS, J.	0	0	Ü	1	18	18	0		-
ROBINSON, J. 0 0 0 1 22 22 0 0 0 0 Field goal attempts Totals 0 0 0 4 33 22 2 21 21																			-
ROBINSON, J. 0 0 0 1 22 22 0 0 0 0 Field goal attempts Totals 0 0 0 4 33 22 2 21 21	RAINER, J.	0	0	0 1	-2	0	0	0	0	Totals	1	1	1	5	29	18	0	0	0
Totals 0 0 0 4 33 22 2 21 21	HARRIS, J.	0	0	0 0	0	0	1	21	21										
Field goal attempts	ROBINSON, J.	0	0	0 1	22	22	0	0	0		_								
	Totals	0	0	0 4	33	22	2	21	21									-	
		_																	
HILL, D. 2nd 05:36 40 yds - Blocked									d										

FUMBLES: Alcoa-HARRIS, J. 1-1; SANKEY, J. 1-0; GEORGE, M. 1-1. Union City-INGRAM, L. 1-1; MCELRATH, M. 1-1.

Drive Chart

Drive Chart (Final) $2000 \ \, \text{BLUECROSS BOWL}$ Alcoa vs Union City (Dec. 1, 2000 at Murfreesboro, TN)

		:	Drive S	tarted			Drive 1	Ended		Cons	umed	
Team	Qtr	Spot	Time	Obtair	ned		t Time		ost	Pl-Yds	TOP	
ALCOA	1st	U31	 11:54	Fumble	·		06:55			 11-29	04:59	
ALCOA	1st	U00	05:02			n U00		*TOUCH	DOWN	0 - 0	00:00	
ALCOA	1st	A21	02:40	Punt		U00	01:01	*TOUCH	DOWN	3-79	01:39	
ALCOA	2nd	A24	09:03				06:47	*TOUCH	DOWN	6-76	02:16	
ALCOA	2nd	A30	06:35	Interd		n U23	05:36	Misse	d FG	6-47	00:59	
ALCOA	2nd	A36	02:40	Fumble	3	U00	01:56	*TOUCH	DOWN	4-64	00:44	
ALCOA	2nd	A07	00:33	Punt		A05	00:00	End o	f half	12	00:33	
ALCOA	3rd	A05	12:00	Posses	ssion	A05	12:00	Kicko	ff	0 - 0	00:00	
ALCOA	3rd	A14	12:00	Kickof		A48	07:51	Fumbl	е	8-34	04:09	
ALCOA	3rd	A09	04:47	Kickof	f	A13	02:52	Punt		3-4	01:55	
ALCOA	3rd	A43	02:39	Kickof	f	A40	01:46	Fumbl	е	23	00:53	
ALCOA	4th	A17	11:06	Kickof	f	A40	09:05	Punt		4-23	02:01	
ALCOA	4th	A36	04:52	Downs		U49	02:04			5-15	02:48	
ALCOA	4th	A01	00:13	Downs		A01	00:00	End o	f half	1-0	00:13	
UC	1st	U21	12:00	Kickof	f	U31	11:54	Fumbl	e	0-10	00:06	
UC	1st	U02	06:55	Downs		U25	05:02	Inter	ception	n 4-23	01:53	
UC	1st	U37	05:02	Kickof	f	U46	02:40	Punt		3-9	02:22	
UC	1st	U38	01:01	Kickof	f	A24	09:03	Downs		9-38	03:58	
UC		U44	06:47	Kickof		U40			ception			
UC		U06	05:36	Missec	l FG	A36			e		02:56	
UC	2nd	U41	01:56	Kickof	f	U45	00:33	Punt		3-4	01:23	
UC	3rd	A48	07:51	Fumble	2	A00	04:47	*TOUCH	DOWN	7-48	03:04	
UC		U36	02:52	Punt		A00		*TOUCH			00:13	
UC	3rd	A40	01:46	Fumble	2	A00	11:06	*TOUCH	DOWN	8-40	02:40	
UC			09:05	Punt		A36		Downs		9-32	04:13	
UC		U49	02:04	Fumble	9	A01				9-50	01:51	
ALCOA				1st Qtr					2nd Half			
Time of	posse	essio	 n				05:02		11:59			
3rd Down							1/2					
Avg Fiel							A18			A25		
4th Down				1/2		0/0	0/0	1/2	0/0			
UC				1st Qtr	2nd Qtr	3rd Qtr	4th Qtr	1st Half	2nd Half	Total		
Time of	posse	essio	 n	05:22	07:28	05:03	06:58	12:50	12:01	 24:51		
3rd Down				0/1	2/5	2/2	1/4	2/6	3/6	5/12		
Avg Fiel				U24	U30	U49	U40	U27	U45	U34		
4th Dowr				0/0	0/1	0/0	1/3	0/1	1/3	1/4		
				•	•	•	•	•	•	•		

Drive Chart (By Quarter)

	Drive Started Qtr Spot Time Obtained				Ι	rive E	Inded		Consumed			
		ot Tim	e C	Obtained	Spot	Time	How	Lost	Pl-Yds	TOP		
			00 к	Kickoff	U31	11:54	Fumb	ole	0-10	00:06		
ALCOA	1st U3	31 11:	54 F	Fumble Downs Interception	U02	06:55	Down	ıs	11-29	04:59		
UC	1st UO	06:	55 E	Downs	U25	05:02	Inte	rception	4-23	01:53		
ALCOA	1st UO	00 05:	02 I	Interception	U00	05:02	*TOUC	HDOWN	0-0	00:00		
UC	1st U3	37 05:	02 K	Kickoff	U46	02:40	Punt		3-9	02:22		
ALCOA	1st A2	21 02:	40 F	Punt	U00	01:01	*TOUC	HDOWN	3-79	01:39		
UC	1st U3	88 01:	01 K	Kickoff Punt Kickoff	A24	09:03	Down	ıs	9-38	03:58		
ALCOA	2nd A2	24 09:	03 E	Downs Kickoff	U00	06:47	*TOUC	HDOWN	6-76	02:16		
UC	2nd U4	14 06:	47 K	Kickoff	U40	06:35	Inte	rception	14	00:12		
ALCOA			35 I	Interception	U23	05:36	Miss	sed FG	6-47	00:59		
UC	2nd U	05:	36 M	Missed FG Fumble	A36	02:40	Fumb	ole	8-58	02:56		
ALCOA		36 02:	40 F	Fumble	U00	01:56	*TOUC	HDOWN	4-64	00:44		
UC		11 01:	56 K	Kickoff	U45	00:33	Punt		3-4	01:23		
ALCOA	2nd A	00:	33 F	Kickoff Punt	A05	00:00	End	of half	12	00:33		
ALCOA	3rd A)5 12:	00 F	Possession	A05	12:00	Kick	off	0-0	00:00		
ALCOA	3rd Al	4 12:	00 K	Kickoff	A48	07:51	Fumb	ole	8-34	04:09		
UC	3rd A4	18 07:	51 F	Kickoff Fumble	A00	04:47	*TOUC	HDOWN	7-48	03:04		
ALCOA			47 K	Kickoff	A13	02:52	Punt		3 - 4	01:55		
UC	3rd U3	36 02:	52 F	Punt Kickoff	A00	02:39	*TOUC	HDOWN	1-64	00:13		
ALCOA	3rd A4	13 02:	39 K	Kickoff	A40	01:46	Fumb	ole	23	00:53		
UC	3rd A4	10 01:	46 F	Fumble	00A	11:06	*TOUC	HDOWN	8-40	02:40		
ALCOA	4th Al	7 11:	06 K	Kickoff	A40	09:05	Punt		4-23	02:01		
UC	4th U3	32 09:	05 F	Punt	A36	04:52	Down	ıs	9-32	04:13		
ALCOA	4th A3	36 04:	52 E	Downs	U49	02:04	Fumb	ole	5-15	02:48		
UC	4th U4	9 02:	04 F	Downs Fumble	A01	00:13	Down	ıs	9-50	01:51		
ALCOA	4th A	00:	13 E	Downs	A01	00:00	End	of half	1-0	00:13		

Defensive Statistics

Defensive Statistics (Final) 2000 BLUECROSS BOWL Alcoa vs Union City (Dec. 1, 2000 at Murfreesboro, TN)

Alcoa ## Player	UT	ΑT	Total	ForLoss	FF	FR-Yd	Intc	PD	Blkd	Sack/Yds	QН
10 GARNER, T.	10	3	13		1					/	
8 PIERCE, D.	6	1	7	1-1					•	/	
24 HARRIS, J.	3	4	7				1-21	1	•	/	
21 HILL, D.	4		4						•	/	
80 BERRY, T.	4		4						•	/	
3 WILLIAMS, S.	3	1	4	•					•	/	•
4 STARKS, P.K.	2	2	4	•			•	•	•	/	•
60 QUILTY, Z.	2	2	4				•	•	•	/	•
6 MESCHENDORF, J.	3		3	•		1-0	1-0	1	•	/	•
5 RAINER, J.	3		3				•	•	•	/	•
9 TAYLOR, K.	1		1				•	•	•	/	•
15 GARLAND, J.	1	•	1	•	1			•	•	/	•
16 MARTIN, G.	1	•	1	•				•	•	/	•
44 SANKEY, J.	1		1				•	•	•	/	•
62 GIBSON, R.	1	•	1	•				•	•	/	•
78 WATTS, M.	1	•	1	•				•	•	/	•
1 MAYES, I.	1		1	•				1	•	/	•
23 WHITE, J.	•	1	1				•	•	•	/	•
30 OGLE, R.	٠	•	•	•	•	1-0	•	•	•	/	•
Union City											
Union City ## Player	UT	АТ	Total	ForLoss	FF	FR-Yd	Intc	PD	Blkd	Sack/Yds	QН
	UT 	AT 	Total	ForLoss 	FF 	FR-Yd	Intc 	PD 	Blkd 	Sack/Yds	QН
## Player					FF 	FR-Yd 	Intc 	PD 	Blkd 	Sack/Yds 	ОН
## Player 12 EVANS, G.	 6	•	 6	1-6		FR-Yd 	Intc	PD 	Blkd 	Sack/Yds / / /	ОН
## Player 	6 4	· · · 2	6 6	1-6 2-7	•	FR-Yd	Intc	PD 	Blkd 	Sack/Yds 	QH
## Player 12 EVANS, G. 30 INGRAM, L. 11 EVANS, A.	6 4 5	2	6 6 5	1-6 2-7 1-5	•	· · ·	Intc 	PD 	Blkd 	Sack/Yds 	QH
## Player 12 EVANS, G. 30 INGRAM, L. 11 EVANS, A. 73 GOODRICH, M.	6 4 5 4	2	6 6 5 4	1-6 2-7 1-5	· · · · · · · · · · · · · · · · · · ·	· · ·	Intc	PD	Blkd 	Sack/Yds	QH
## Player 12 EVANS, G. 30 INGRAM, L. 11 EVANS, A. 73 GOODRICH, M. 42 NORTH, T.	6 4 5 4 3	2	6 6 5 4	1-6 2-7 1-5	· · · · · · · · · · · · · · · · · · ·	· · ·	Intc	PD	Blkd 	Sack/Yds / / / / / / / / /	QH
## Player 12 EVANS, G. 30 INGRAM, L. 11 EVANS, A. 73 GOODRICH, M. 42 NORTH, T. 45 PING, G.	6 4 5 4 3	2 1 2	6 6 5 4 4 3	1-6 2-7 1-5	· · · · · · · · · · · · · · · · · · ·	· · ·	Intc	PD	Blkd 	Sack/Yds	QH
## Player 12 EVANS, G. 30 INGRAM, L. 11 EVANS, A. 73 GOODRICH, M. 42 NORTH, T. 45 PING, G. 15 PRATHER, S.	6 4 5 4 3 1 2	2 1 2	6 6 5 4 4 3 2	1-6 2-7 1-5	· · · · · · · · · · · · · · · · · · ·	· · ·	Intc	PD	Blkd 	Sack/Yds	QH
## Player 12 EVANS, G. 30 INGRAM, L. 11 EVANS, A. 73 GOODRICH, M. 42 NORTH, T. 45 PING, G. 15 PRATHER, S. 1 BONDS, J.	6 4 5 4 3 1 2	2 1 2	6 6 5 4 4 3 2	1-6 2-7 1-5	· · · · · · · · · · · · · · · · · · ·	· · ·	Intc		Blkd 	Sack/Yds	QH
## Player 12 EVANS, G. 30 INGRAM, L. 11 EVANS, A. 73 GOODRICH, M. 42 NORTH, T. 45 PING, G. 15 PRATHER, S. 1 BONDS, J. 8 LOCKRIDGE, M.	6 4 5 4 3 1 2 2	. 2 	6 6 5 4 4 3 2 2	1-6 2-7 1-5	· · · · · · · · · · · · · · · · · · ·	· · ·	Intc		Blkd 	Sack/Yds	QH
## Player 12 EVANS, G. 30 INGRAM, L. 11 EVANS, A. 73 GOODRICH, M. 42 NORTH, T. 45 PING, G. 15 PRATHER, S. 1 BONDS, J. 8 LOCKRIDGE, M. 51 MOBLEY, M.	6 4 5 4 3 1 2 2 2	. 2 	6 6 5 4 4 3 2 2 2	1-6 2-7 1-5	· · · · · · · · · · · · · · · · · · ·	· · ·	Intc		Blkd 	Sack/Yds	QH
## Player 12 EVANS, G. 30 INGRAM, L. 11 EVANS, A. 73 GOODRICH, M. 42 NORTH, T. 45 PING, G. 15 PRATHER, S. 1 BONDS, J. 8 LOCKRIDGE, M. 51 MOBLEY, M. 18 FOUSE, K.	6 4 5 4 3 1 2 2 2 1	. 2 	6 6 5 4 4 3 2 2 2 1	1-6 2-7 1-5	· · · · · · · · · · · · · · · · · · ·	1-0	Intc		Blkd	Sack/Yds	QH
## Player 12 EVANS, G. 30 INGRAM, L. 11 EVANS, A. 73 GOODRICH, M. 42 NORTH, T. 45 PING, G. 15 PRATHER, S. 1 BONDS, J. 8 LOCKRIDGE, M. 51 MOBLEY, M. 18 FOUSE, K. 75 LANAHAM, S.	6 4 5 4 3 1 2 2 2 1 1	. 2 	6 6 5 4 4 3 2 2 2 1 1	1-6 2-7 1-5	· · · · · · · · · · · · · · · · · · ·	1-0	Intc			Sack/Yds	QH

Quickie Statistics

Quickie Statistics (Final)
Alcoa vs Union City (Dec. 1, 2000 at Murfreesboro, TN)

UC

ALCOA

					UC UC				
Score					27 20				
FIRST DOWNS					15 18				
RUSHES-YARDS (N	ΞT)			29-	96 48-286				
PASSING YDS (NE	г)			2	45 46				
Passes Att-Comp	-Int			23-13	-0 13-5-2				
TOTAL OFFENSE PI				52-3	41 61-332				
Fumble Returns-	Yards.			0	-0 1-0				
Punt Returns-Ya	rds			0	-0 1-1				
Kickoff Returns				4-					
Interception Ref				2-					
Punts (Number-A				2-40					
Fumbles-Lost	_				-3 2-2				
Penalties-Yards				6-					
Possession Time				23:					
POSSESSION TIME				۷3٠	09 24.31				
	77					TT-0	Q		
	Alcoa	L				Union	CILY		
Duching	Mo V	74~ mD	т ~	7~	Duching	Mo	vaa mo	т ~	7~
Rushing		ds TD	_	Avg	Rushing	No	Yds TD	_	Avg
RAINER, J.	4		71 1		MCELRATH, M.	21		64 15	7.2
HARRIS, J.	6		14	3.8	INGRAM, L.			15	5.2
MESCHENDORF, J.	2	10 0		5.0	EVANS, A.	4	12 0		3.0
· · · · · · · · · · · · · · · · · · ·		_ ^							
DAVIS, J.	6	6 0	4	1.0	HARRELSON, K.	1	7 1	7	7.0
DAVIS, J.					·		. –	•	
DAVIS, J. Passing	AttCm	npInt '	Yds T	D Lng	Passing	Att(CmpInt	Yds '	TD Lng
DAVIS, J.	AttCm	npInt '			·	Att(. –	•	
DAVIS, J. Passing	AttCm	npInt '	Yds T	D Lng	Passing	Att(CmpInt	Yds '	TD Lng
DAVIS, J. Passing GEORGE, M.	AttCm 23-1	mpInt 3	Yds T 245	D Lng 2 47	Passing HARRELSON, K.	Att(CmpInt	Yds ' 46	TD Lng 0 16
DAVIS, J. Passing GEORGE, M. Receiving	AttCm 23-1 No.	npInt 3-0	Yds T 245 TD	TD Lng 2 47 Long	Passing HARRELSON, K.	Atto	CmpInt -5-2	Yds ' 46 TD	TD Lng 0 16 Long
DAVIS, J. Passing GEORGE, M. Receiving TAYLOR, K.	AttCm 23-1 No. 4	npInt 3-0 Yds	Yds T 245 TD 0	D Lng 2 47 Long 44	Passing HARRELSON, K. Receiving JACKSON, W.	Atto	CmpInt -5-2 . Yds 2 23	Yds ' 46 TD 0	TD Lng 0 16 Long 16
DAVIS, J. Passing GEORGE, M. Receiving TAYLOR, K. MESCHENDORF, J.	AttCm 23-1 No. 4	Yds 77	Yds T 245 TD 0 0	CD Lng 2 47 Long 44 42	Passing HARRELSON, K. Receiving JACKSON, W. MCELRATH, M.	Atto	CmpInt -5-2 . Yds 2 23 2 18	Yds ' 46 TD 0	TD Lng 0 16 Long 16 14
DAVIS, J. Passing GEORGE, M. Receiving TAYLOR, K. MESCHENDORF, J. RAINER, J.	AttCm 23-1 No. 4 4 2	Yds 77 71 86	Yds 7 245 TD 0 0	D Lng 2 47 Long 44 42 47	Passing HARRELSON, K. Receiving JACKSON, W.	Atto	CmpInt -5-2 . Yds 2 23	Yds ' 46 TD 0	TD Lng 0 16 Long 16 14
DAVIS, J. Passing GEORGE, M. Receiving TAYLOR, K. MESCHENDORF, J.	AttCm 23-1 No. 4	Yds 77	Yds T 245 TD 0 0	CD Lng 2 47 Long 44 42	Passing HARRELSON, K. Receiving JACKSON, W. MCELRATH, M.	Atto	CmpInt -5-2 . Yds 2 23 2 18	Yds ' 46 TD 0	TD Lng 0 16 Long 16 14
DAVIS, J. Passing GEORGE, M. Receiving TAYLOR, K. MESCHENDORF, J. RAINER, J. HARRIS, J.	AttCm 23-1 No. 4 4 2 2	Yds 77 71 86 16	Yds T 245 TD 0 0 1	D Lng 2 47 Long 44 42 47 8	Passing HARRELSON, K. Receiving JACKSON, W. MCELRATH, M. FOUSE, K.	Atto	CmpInt -5-2 . Yds 2 23 2 18 L 5	Yds 746 TD 0	TD Lng 0 16 Long 16 14 5
DAVIS, J. Passing GEORGE, M. Receiving TAYLOR, K. MESCHENDORF, J. RAINER, J. HARRIS, J. Punting	AttCm 23-1 No. 4 4 2 2	Yds 77 71 86 16	Yds T 245 TD 0 0 1 0	D Lng 2 47 Long 44 42 47 8	Passing HARRELSON, K. Receiving JACKSON, W. MCELRATH, M. FOUSE, K.	Atto	CmpInt -5-2 . Yds 2 23 2 18 1 5	Yds 746 TD 0	ID Lng 0 16 Long 16 14 5
DAVIS, J. Passing GEORGE, M. Receiving TAYLOR, K. MESCHENDORF, J. RAINER, J. HARRIS, J.	AttCm 23-1 No. 4 4 2 2	Yds 77 71 86 16	Yds T 245 TD 0 0 1	D Lng 2 47 Long 44 42 47 8	Passing HARRELSON, K. Receiving JACKSON, W. MCELRATH, M. FOUSE, K.	Atto	CmpInt -5-2 . Yds 2 23 2 18 L 5	Yds 746 TD 0	ID Lng 0 16 Long 16 14 5
DAVIS, J. Passing GEORGE, M. Receiving TAYLOR, K. MESCHENDORF, J. RAINER, J. HARRIS, J. Punting	AttCm 23-1 No. 4 4 2 2	Yds 77 71 86 16	Yds T 245 TD 0 0 1 0	D Lng 2 47 Long 44 42 47 8	Passing HARRELSON, K. Receiving JACKSON, W. MCELRATH, M. FOUSE, K.	Atto	CmpInt -5-2 . Yds 2 23 2 18 1 5	Yds 746 TD 0	ID Lng 0 16 Long 16 14 5
DAVIS, J. Passing GEORGE, M. Receiving TAYLOR, K. MESCHENDORF, J. RAINER, J. HARRIS, J. Punting HILL, D.	AttCm 23-1 No. 4 4 2 2 No. 2	Yds 77 71 86 16 Avg 40.0	Yds 7 245 TD 0 0 1 0 Long	ED Lng 2 47 Long 44 42 47 8	Passing HARRELSON, K. Receiving JACKSON, W. MCELRATH, M. FOUSE, K. Punting JACKSON, W.	Atto	CmpInt -5-2 . Yds 2 23 2 18 1 5	Yds '46 TD 0 0 0 Long 4	ID Lng 0 16 Long 16 14 5 g I20 8 1
DAVIS, J. Passing GEORGE, M. Receiving TAYLOR, K. MESCHENDORF, J. RAINER, J. HARRIS, J. Punting	AttCm 23-1 No. 4 4 2 2 No. 2	Yds 77 71 86 16	Yds 7 245 TD 0 0 1 0 Long	D Lng 2 47 Long 44 42 47 8	Passing HARRELSON, K. Receiving JACKSON, W. MCELRATH, M. FOUSE, K. Punting JACKSON, W.	Atto	CmpInt -5-2 . Yds 2 23 2 18 1 5 . Avg 2 40.5	Yds '46 TD 0 0 0 Long 4	ID Lng
DAVIS, J. Passing GEORGE, M. Receiving TAYLOR, K. MESCHENDORF, J. RAINER, J. HARRIS, J. Punting HILL, D.	AttCm 23-1 No. 4 4 2 2 No. 2	Yds 77 71 86 16 Avg 40.0	Yds 7 245 TD 0 0 1 0 Long	ED Lng 2 47 Long 44 42 47 8	Passing HARRELSON, K. Receiving JACKSON, W. MCELRATH, M. FOUSE, K. Punting JACKSON, W.	Atto	CmpInt -5-2 . Yds 2 23 2 18 1 5	Yds '46 TD 0 0 0 Long 4	ID Lng 0 16 Long 16 14 5 g I20 8 1
DAVIS, J. Passing GEORGE, M. Receiving TAYLOR, K. MESCHENDORF, J. RAINER, J. HARRIS, J. Punting HILL, D.	AttCm 23-1 No. 4 4 2 2 No. 2	Yds 77 71 86 16 Avg 40.0	Yds 7 245 TD 0 0 1 0 Long	ED Lng 2 47 Long 44 42 47 8	Passing HARRELSON, K. Receiving JACKSON, W. MCELRATH, M. FOUSE, K. Punting JACKSON, W.	Atto	CmpInt -5-2 . Yds 2 23 2 18 1 5 . Avg 2 40.5	Yds '46 TD 0 0 0 Long 4	ID Lng
DAVIS, J. Passing GEORGE, M. Receiving TAYLOR, K. MESCHENDORF, J. RAINER, J. HARRIS, J. Punting HILL, D. Punt returns	AttCm 23-1 No. 4 4 2 2 No. 2	Yds 77 71 86 16 Avg 40.0	Yds 7 245 TD 0 0 1 0 Long 51	ED Lng 2 47 Long 44 42 47 8 g 120 0 Long	Passing HARRELSON, K. Receiving JACKSON, W. MCELRATH, M. FOUSE, K. Punting JACKSON, W. Punt returns LOCKRIDGE, M.	No No	CmpInt -5-2 . Yds 2 23 2 18 1 5 . Avg 2 40.5	Yds '46 TD 0 0 Long 4:	ID Lng
DAVIS, J. Passing GEORGE, M. Receiving TAYLOR, K. MESCHENDORF, J. RAINER, J. HARRIS, J. Punting HILL, D. Punt returns Kick returns	AttCm 23-1 No. 4 4 2 2 No. 2 No.	Yds 77 71 86 16 Avg 40.0 Yds	Yds 7 245 TD 0 0 1 0 Long 51	ED Lng 2 47 Long 44 42 47 8 g 120 0 Long	Passing HARRELSON, K. Receiving JACKSON, W. MCELRATH, M. FOUSE, K. Punting JACKSON, W. Punt returns LOCKRIDGE, M. Kick returns	No No No	CmpInt -5-2 . Yds 2 23 2 18 L 5 . Avg 2 40.5 . Yds L 1	Yds '46 TD 0 0 Long 4: TD 0	ID Lng
DAVIS, J. Passing GEORGE, M. Receiving TAYLOR, K. MESCHENDORF, J. RAINER, J. HARRIS, J. Punting HILL, D. Punt returns Kick returns MESCHENDORF, J.	AttCm 23-1 No. 4 4 2 2 No. 2 No.	Yds 77 71 86 16 Avg 40.0 Yds	Yds 7 245 TD 0 0 1 0 Long 51	ED Lng 2 47 Long 44 42 47 8 g 120 0 Long Long 7	Passing HARRELSON, K. Receiving JACKSON, W. MCELRATH, M. FOUSE, K. Punting JACKSON, W. Punt returns LOCKRIDGE, M. Kick returns BURRESS, B.	No.	CmpInt -5-2 . Yds 2 23 2 18 L 5 . Avg 2 40.5 . Yds L 1	Yds '46 TD 0 0 TD 0 TD 0	ID Lng
DAVIS, J. Passing GEORGE, M. Receiving TAYLOR, K. MESCHENDORF, J. RAINER, J. HARRIS, J. Punting HILL, D. Punt returns Kick returns	AttCm 23-1 No. 4 4 2 2 No. 2 No.	Yds 77 71 86 16 Avg 40.0 Yds	Yds 7 245 TD 0 0 1 0 Long 51	ED Lng 2 47 Long 44 42 47 8 g 120 0 Long	Passing HARRELSON, K. Receiving JACKSON, W. MCELRATH, M. FOUSE, K. Punting JACKSON, W. Punt returns LOCKRIDGE, M. Kick returns	No.	CmpInt -5-2 . Yds 2 23 2 18 L 5 . Avg 2 40.5 . Yds L 1	Yds '46 TD 0 0 Long 4: TD 0	ID Lng

Team	Qtr Time	Scoring play	Conversion	Plays-Yards	TOP	ALCOA - UC
ALCOA	1st 05:02	HARRIS, J. 21 yd interception return	HILL, D. kick failed			6 - 0
ALCOA	1st 01:01	RAINER, J. 71 yd run	GEORGE, M. pass failed	3-79	1:39	12 - 0
ALCOA	2nd 06:47	GARNER, T. 12 yd pass from GEORGE, M.	TAYLOR, K. pass	6-76	2:16	20 - 0
ALCOA	2nd 01:56	RAINER, J. 39 yd pass from GEORGE, M.	HILL, D. kick	4-64	0:44	27 - 0
UC	3rd 04:47	HARRELSON, K. 7 yd run	EVANS, G. kick failed	7-48	3:04	27 - 6
UC	3rd 02:39	MCELRATH, M. 64 yd run	HARRELSON, K. rush failed	l 1-64	0:13	27 - 12
UC	4th 11:06	INGRAM, L. 5 yd run	INGRAM, L. rush	8-40	2:40	27 - 20

Play-by-Play Summary (1st Quarter)

```
HILL, D. kickoff 39 yards to the UC21, INGRAM, L. return 0 yards to the
              UC21, fumble forced by GARLAND, J., fumble by INGRAM, L. recovered by ALCOA
              OGLE, R. at UC31.
 A 1-10 U31
             ALCOA drive start at 11:54 (1st).
 A 1-10 U31
             SANKEY, J. rush to the UC22, fumble by SANKEY, J. recovered by ALCOA SANKEY,
              J. at UC22 (NORTH, T.).
             RAINER, J. rush for loss of 5 yards to the UC27 (EVANS, A.).
 A 2-1 U22
 A 3-6 U27
             GEORGE, M. pass complete to MESCHENDORF, J. for 12 yards to the UC15, 1ST
             DOWN ALCOA (PING, G.; INGRAM, L.).
 A 1-10 U15
             HARRIS, J. rush for 2 yards to the UC13 (EVANS, A.).
 A 2-8 U13
             MESCHENDORF, J. rush for 7 yards to the UC6 (EVANS, G.).
 A 3-1 U06
             DAVIS, J. rush for no gain to the UC6 (GOODRICH, M.).
 A 4-1 U06
             Timeout Alcoa, clock 08:30.
             DAVIS, J. rush for 4 yards to the UC2, 1ST DOWN ALCOA (GOODRICH, M.).
 A 4-1 U06
 A 1-G U02
             SANKEY, J. rush for loss of 6 yards to the UC8 (EVANS, G.).
 A 2-G U08
             GEORGE, M. pass incomplete to WILLIAMS, S. (LOCKRIDGE, M.).
             RAINER, J. rush for 6 yards to the UC2 (EVANS, A.).
 A 3-G U08
 A 4-G U02
             GEORGE, M. pass incomplete to GARNER, T..
----- 11 plays, 29 yards, TOP 04:59 ------
     U 1-10 U02
                 UNION CITY drive start at 06:55 (1st).
     U 1-10 U02
                 MCELRATH, M. rush for 13 yards to the UC15, 1ST DOWN UC (HARRIS, J.;
                 GARNER, T.).
     U 1-10 U15
                MCELRATH, M. rush for 8 yards to the UC23 (RAINER, J.).
                 INGRAM, L. rush for 2 yards to the UC25, 1ST DOWN UC (MAYES, I.).
     U 2-2 U23
     U 1-10 U25
                 HARRELSON, K. pass intercepted by HARRIS, J. at the UC21, HARRIS, J.
                 return 21 yards to the UCO, TOUCHDOWN, clock 05:02.
             HILL, D. kick attempt failed.
                                  ALCOA 6, UNION CITY 0
                                  ----- 4 plays, 23 yards, TOP 01:53 -----
             HILL, D. kickoff 41 yards to the UC19, BONDS, J. return 18 yards to the UC37
              (TAYLOR, K.).
     U 1-10 U37
                UNION CITY drive start at 05:02 (1st).
     U 1-10 U37
                 MCELRATH, M. rush for 4 yards to the UC41 (HARRIS, J.).
     U 2-6 U41 MCELRATH, M. rush for 3 yards to the UC44 (WHITE, J.; GARNER, T.).
     U 3-3 U44 MCELRATH, M. rush for 2 yards to the UC46 (HARRIS, J.; QUILTY, Z.).
     U 4-1 U46 Timeout Union City, clock 02:48.
     U 4-1 U46
                JACKSON, W. punt 33 yards to the ALCOA21, out-of-bounds.
 ----- 3 plays, 9 yards, TOP 02:22 -----
 A 1-10 A21
            ALCOA drive start at 02:40 (1st).
 A 1-10 A21
             GEORGE, M. pass complete to HARRIS, J. for 8 yards to the ALCOA29 (INGRAM, L.).
             ROBINSON, J. rush for no gain to the ALCOA29 (GOODRICH, M.).
 A 2-2 A29
 A 3-2 A29
             RAINER, J. rush for 71 yards to the UCO, 1ST DOWN ALCOA, TOUCHDOWN,
             clock 01:01.
 A 1-G U03
             Timeout Alcoa, clock 01:01.
              GEORGE, M. pass attempt failed.
                                  ALCOA 12, UNION CITY 0
                                  ----- 3 plays, 79 yards, TOP 01:39 ------
             HILL, D. kickoff 22 yards to the UC38, REHMERT, T.J. return 0 yards to the
             UC38.
     U 1-10 U38
                UNION CITY drive start at 01:01 (1st).
     U 1-10 U38
                EVANS, A. rush for 1 yard to the UC39 (GARNER, T.).
     U 2-9 U39 INGRAM, L. rush for 6 yards to the UC45.
                                  ==END OF 1st QUARTER==
                                  ALCOA 12, UNION CITY 0
```

```
Play-by-Play Summary (2nd quarter)
     U 3-3 U45
                 Start of 2nd quarter, clock 12:00.
     U 3-3 U45
                 MCELRATH, M. rush for 6 yards to the ALCOA49, 1ST DOWN UC (HILL,
                 D.).
     U 1-10 A49
                 MCELRATH, M. rush for 5 yards to the ALCOA44 (GARNER, T.).
     U 2-5 A44 INGRAM, L. rush for 11 yards to the ALCOA33, 1ST DOWN UC
                 (MESCHENDORF, J.).
     U 1-10 A33
                EVANS, A. rush for 1 yard to the ALCOA32 (GARNER, T.).
     U 2-9 A32 MCELRATH, M. rush for 3 yards to the ALCOA29 (QUILTY, Z.; STARKS, P.K.).
     U 3-6 A29
                 MCELRATH, M. rush for 1 yard to the ALCOA28 (RAINER, J.).
     U 4-5 A28
                 Timeout Union City, clock 09:10.
     U 4-5 A28 MCELRATH, M. rush for 4 yards to the ALCOA24 (QUILTY, Z.).
----- 9 plays, 38 yards, TOP 03:58 ------
 A 1-10 A24
              ALCOA drive start at 09:03 (2nd).
 A 1-10 A24
              GEORGE, M. pass incomplete to TAYLOR, K...
 A 2-10 A24
              ROBINSON, J. rush for 4 yards to the ALCOA28 (EVANS, G.).
 A 3-6 A28
              GEORGE, M. pass complete to TAYLOR, K. for 21 yards to the ALCOA49, 1ST
              DOWN ALCOA (BONDS, J.).
              GEORGE, M. pass complete to MESCHENDORF, J. for 42 yards to the UC9, 1ST
 A 1-10 A49
              DOWN ALCOA.
 A 1-G U09
              PENALTY ALCOA false start 5 yards to the UC14.
 A 1-G U14
              GEORGE, M. rush for 2 yards to the UC12 (EVANS, G.).
              GEORGE, M. pass complete to GARNER, T. for 12 yards to the UCO, TOUCHDOWN,
 A 2-G U12
              clock 06:47.
 A 1-G U03
              Timeout Alcoa, clock 06:47.
              GEORGE, M. pass attempt to TAYLOR, K. good.
                                   ALCOA 20, UNION CITY 0
                                   ----- 6 plays, 76 yards, TOP 02:16 -----
              HILL, D. kickoff 16 yards to the UC44, GOODRICH, M. return 0 yards to the
              UC44, REHMERT, T.J. for loss of 4 yards to the UC40.
                UNION CITY drive start at 06:47 (2nd), UC ball on UC40.
     U 1-10 U40
     U 1-10 U40
                 HARRELSON, K. pass intercepted by MESCHENDORF, J. at the ALCOA30,
                 MESCHENDORF, J. return 0 yards to the ALCOA30.
----- 1 plays, 0 yards, TOP 00:12 ------
              ALCOA drive start at 06:35 (2nd).
 A 1-10 A30
 A 1-10 A30
              PENALTY UC offside 5 yards to the ALCOA35.
 A 1-5 A35
              GEORGE, M. pass incomplete to GARNER, T..
 A 2-5 A35
              GEORGE, M. pass complete to RAINER, J. for 47 yards to the UC18, 1ST DOWN
              ALCOA (PING, G.).
 A 1-10 U18
              DAVIS, J. rush for loss of 5 yards to the UC23 (INGRAM, L.).
              GEORGE, M. pass incomplete to MESCHENDORF, J..
 A 2-15 U23
 A 3-15 U23
              GEORGE, M. pass incomplete to RAINER, J..
 A 4-15 U23
              HILL, D. field goal attempt from 40 BLOCKED, recovered by UC LOCKRIDGE, M.
              at UC6 spot at UC6, clock 05:36 (blocked by REHMERT, T.J.), LOCKRIDGE, M.
              for 18 yards to the UC24 (WATTS, M.).
----- 6 plays, 47 yards, TOP 00:59 ------
     U 1-10 U24
                 INGRAM, L. rush for 3 yards to the UC27 (BERRY, T.).
     U 2-7 U27 MCELRATH, M. rush for 6 yards to the UC33 (HILL, D.).
     U 3-1 U33 INGRAM, L. rush for 3 yards to the UC36, 1ST DOWN UC (BERRY, T.).
     U 1-10 U36
                HARRELSON, K. pass incomplete to JACKSON, W...
                 HARRELSON, K. pass complete to MCELRATH, M. for 14 yards to the 50
     U 2-10 U36
                 yardline, 1ST DOWN UC (GARNER, T.).
     U 1-10 U50
                 INGRAM, L. rush for 6 yards to the ALCOA44 (GARNER, T.).
     U 2-4 A44
                HARRELSON, K. pass incomplete to JACKSON, W...
```

MCELRATH, M. rush to the ALCOA36, fumble forced by GARNER, T., fumble by U 3-4 A44 MCELRATH, M. recovered by ALCOA MESCHENDORF, J. at ALCOA36. ----- 8 plays, 40 yards, TOP 02:56 -----A 1-10 A36 ALCOA drive start at 02:40 (2nd). GEORGE, M. sacked for loss of 4 yards to the ALCOA32. A 1-10 A36 PENALTY UC personal foul 15 yards to the ALCOA47, 1ST DOWN A 2-14 A32 ALCOA. A 1-10 A47 HARRIS, J. rush for 14 yards to the UC39, 1ST DOWN ALCOA (EVANS, G.). A 1-10 U39 GEORGE, M. pass complete to RAINER, J. for 39 yards to the UCO, 1ST DOWN ALCOA, TOUCHDOWN, clock 01:56. HILL, D. kick attempt good. ALCOA 27, UNION CITY 0 ----- 4 plays, 64 yards, TOP 00:44 -----HILL, D. kickoff 24 yards to the UC36, BURRESS, B. return 5 yards to the UC41 (GARNER, T.). U 1-10 U41 UNION CITY drive start at 01:56 (2nd). U 1-10 U41 HARRELSON, K. pass incomplete to FOUSE, K. (MAYES, I.). HARRELSON, K. pass complete to MCELRATH, M. for 4 yards to the UC45 U 2-10 U41

(WILLIAMS, S.).

U 3-6 U45 HARRELSON, K. pass incomplete to FOUSE, K..

U 4-6 U45 JACKSON, W. punt 48 yards to the ALCOA7, downed.

----- 3 plays, 4 yards, TOP 01:23 -----

A 1-10 A07 ALCOA drive start at 00:33 (2nd).

A 1-10 A07 GEORGE, M. rush for loss of 2 yards to the ALCOA5.

A 2-12 A05 End of 1st half, clock 00:00.

==END OF 2nd QUARTER== ALCOA 27, UNION CITY 0

Play-by-Play Summary (3rd quarter)

U 1-10 U36

U 1-10 U36

```
Start of 3rd quarter, clock 12:00.
 A 2-12 A05
 A 2-12 A05 Change of possession, UC ball on UC40, 1st and 60.
 ----- 1 plays, minus 2 yards, TOP 00:33 -------
     U 1-G U40
                UNION CITY drive start at 12:00 (3rd).
                  EVANS, G. kickoff 44 yards to the ALCOA16, RAINER, J. return -2 yards to
                  the ALCOA14 (EVANS, A.).
 A 1-10 A14
              ALCOA drive start at 12:00 (3rd).
 A 1-10 A14
              MESCHENDORF, J. rush for 3 yards to the ALCOA17 (EVANS, G.).
 A 2-7 A17
              GEORGE, M. pass complete to HARRIS, J. for 8 yards to the ALCOA25, 1ST
              DOWN ALCOA (PRATHER, S.).
 A 1-10 A25
              HARRIS, J. rush for loss of 2 yards to the ALCOA23 (GOODRICH, T.; INGRAM,
              L.).
 A 2-12 A23
              GEORGE, M. pass complete to TAYLOR, K. for 7 yards to the ALCOA30 (PING,
              G.; NORTH, T.), PENALTY UC pass interference 15 yards to the ALCOA45,
              1ST DOWN ALCOA.
 A 1-10 A45
              1st and 10.
 A 1-10 A45
              GEORGE, M. sacked for loss of 6 yards to the ALCOA39, PENALTY ALCOA IB 15
              yards to the ALCOA24.
 A 1-31 A24
              GEORGE, M. pass complete to TAYLOR, K. for 44 yards to the UC32, 1ST DOWN
              ALCOA (LOCKRIDGE, M.).
 A 1-10 U32
              GEORGE, M. pass incomplete to GARNER, T...
 A 2-10 U32
              PENALTY ALCOA delay of game 5 yards to the UC37.
 A 2-15 U37
              GEORGE, M. rush to the UC41, fumble by GEORGE, M. recovered by UC REHMERT,
              T.J. at ALCOA48, REHMERT, T.J. for no gain to the ALCOA48.
----- 8 plays, 34 yards, TOP 04:09 ------
     U 1-10 A48
                 UNION CITY drive start at 07:51 (3rd).
     U 1-10 A48
                 MCELRATH, M. rush for 5 yards to the ALCOA43 (PIERCE, D.).
     U 2-5 A43
                 EVANS, A. rush for 7 yards to the ALCOA36, 1ST DOWN UC (PIERCE,
                 D.).
     U 1-10 A36
                 HARRELSON, K. pass complete to JACKSON, W. for 7 yards to the ALCOA29
                  (RAINER, J.).
     U 2-3 A29
                 MCELRATH, M. rush for 2 yards to the ALCOA27 (MARTIN, G.).
     U 3-1 A27
                 INGRAM, L. rush for 15 yards to the ALCOA12, 1ST DOWN UC (STARKS,
     U 1-10 A12
                  INGRAM, L. rush for 5 yards to the ALCOA7 (WILLIAMS, S.; PIERCE, D.).
     U 2-5 A07
                 HARRELSON, K. rush for 7 yards to the ALCOAO, 1ST DOWN UC,
                 TOUCHDOWN, clock 04:47.
                 PENALTY UC false start 5 yards to the ALCOA8.
     U 1-G A03
                 EVANS, G. kick attempt failed.
                                   ALCOA 27, UNION CITY 6
                                   ----- 7 plays, 48 yards, TOP 03:04 ------
                  EVANS, G. kickoff 48 yards to the ALCOA12, MESCHENDORF, J. return 6
                  yards to the ALCOA18 (SLAYTON, J.), PENALTY ALCOA clipping 9 yards to the
                  ALCOA9, 1st and 10, ALCOA ball on ALCOA9.
              ALCOA drive start at 04:47 (3rd).
 A 1-10 A09
 A 1-10 A09
              SANKEY, J. rush for 1 yard to the ALCOA10 (INGRAM, L.).
 A 2-9 Al0 DAVIS, J. rush for 3 yards to the ALCOAl3 (REHMERT, T.J.).
 A 3-6 A13 GEORGE, M. pass incomplete to GARNER, T..
 A 4-6 A13
            HILL, D. punt 51 yards to the UC36, out-of-bounds.
----- 3 plays, 4 yards, TOP 01:55 ------
```

UNION CITY drive start at 02:52 (3rd).

MCELRATH, M. rush for 64 yards to the ALCOAO, 1ST DOWN UC,

TOUCHDOWN, clock 02:39.
HARRELSON, K. rush attempt failed.

ALCOA 27, UNION CITY 12

----- 1 plays, 64 yards, TOP 00:13 -----

EVANS, G. kickoff 39 yards to the ALCOA21, ROBINSON, J. return 22 yards to the ALCOA43 (FOUSE, K.).

- A 1-10 A43 ALCOA drive start at 02:39 (3rd).
- A 1-10 A43 GEORGE, M. pass incomplete to TAYLOR, K..
- A 2-10 A43 GEORGE, M. pass complete to MESCHENDORF, J. for 14 yards to the UC43, **1ST DOWN ALCOA**.
- A 1-10 U43 Fumble by recovered by UC REHMERT, T.J. at ALCOA40.
 ------ 2 plays, minus 3 yards, TOP 00:53 ------
 - U 1-10 A40 UNION CITY drive start at 01:46 (3rd).
 - U 1-10 A40 MCELRATH, M. rush for 2 yards to the ALCOA38 (HARRIS, J.).
 - U 2-8 A38 HARRELSON, K. pass complete to FOUSE, K. for 5 yards to the ALCOA33 (PIERCE, D.).
 - U 3-3 A33 INGRAM, L. rush for 4 yards to the ALCOA29, **1ST DOWN UC** (MESCHENDORF, J.).
 - U 1-10 A29 MCELRATH, M. rush for 3 yards to the ALCOA26 (HARRIS, J.).

==END OF 3rd QUARTER=== ALCOA 27, UNION CITY 12

Play-by-Play Summary (4th quarter) U 2-7 A26 Start of 4th quarter, clock 12:00. U 2-7 A26 MCELRATH, M. rush for 3 yards to the ALCOA23 (BERRY, T.). U 3-4 A23 PENALTY ALCOA personal foul 11 yards to the ALCOA12, 1ST DOWN U 1-10 A12 INGRAM, L. rush for 7 yards to the ALCOA5 (MESCHENDORF, J.). INGRAM, L. rush for 5 yards to the ALCOAO, 1ST DOWN UC, U 2-3 A05 TOUCHDOWN, clock 11:06. INGRAM, L. rush attempt good. ALCOA 27, UNION CITY 20 _____ ----- 8 plays, 40 yards, TOP 02:40 -----EVANS, G. kickoff 50 yards to the ALCOA10, MESCHENDORF, J. return 7 yards to the ALCOA17 (LOCKRIDGE, M.). ALCOA drive start at 11:06 (4th). A 1-10 A17 A 1-10 A17 GEORGE, M. pass complete to TAYLOR, K. for 5 yards to the ALCOA22 (PRATHER, S.), PENALTY UC pass interference 15 yards to the ALCOA37, 1ST DOWN ALCOA. A 1-10 A37 1st and 10. A 1-10 A37 GEORGE, M. pass complete to MESCHENDORF, J. for 3 yards to the ALCOA40 (NORTH, T.). A 2-7 A40 DAVIS, J. rush for no gain to the ALCOA40 (INGRAM, L.). A 3-7 A40 GEORGE, M. pass incomplete to TAYLOR, K. (LOCKRIDGE, M.). A 4-7 A40 HILL, D. punt 29 yards to the UC31, LOCKRIDGE, M. return 1 yards to the UC32 (BERRY, T.). ----- 4 plays, 23 yards, TOP 02:01 -----U 1-10 U32 UNION CITY drive start at 09:05 (4th). U 1-10 U32 EVANS, A. rush for 3 yards to the UC35 (GIBSON, R.). U 2-7 U35 MCELRATH, M. rush for 4 yards to the UC39 (HARRIS, J.; STARKS, P.K.). U 3-3 U39 INGRAM, L. rush for 8 yards to the UC47, 1ST DOWN UC (STARKS, P.K.). U 1-10 U47 INGRAM, L. rush for 5 yards to the ALCOA48 (WILLIAMS, S.). U 2-5 A48 PENALTY UC false start 5 yards to the UC47. U 2-10 U47 INGRAM, L. rush for 11 yards to the ALCOA42, 1ST DOWN UC (SANKEY, J.). U 1-10 A42 INGRAM, L. rush for 2 yards to the ALCOA40 (HARRIS, J.; GARNER, T.). U 2-8 A40 INGRAM, L. rush for 6 yards to the ALCOA34 (PIERCE, D.). U 3-2 A34 PENALTY UC false start 5 yards to the ALCOA39. U 3-7 A39 INGRAM, L. rush for 3 yards to the ALCOA36 (QUILTY, Z.). U 4-4 A36 Timeout Union City, clock 05:00. U 4-4 A36 HARRELSON, K. pass incomplete. ----- 9 plays, 32 yards, TOP 04:13 ------A 1-10 A36 ALCOA drive start at 04:52 (4th). A 1-10 A36 DAVIS, J. rush for 4 yards to the ALCOA40 (BONDS, J.). HARRIS, J. rush for 5 yards to the ALCOA45 (GOODRICH, M.). A 2-6 A40 A 3-1 A45 HARRIS, J. rush for 2 yards to the ALCOA47, 1ST DOWN ALCOA (EVANS, A.). A 1-10 A47 RAINER, J. rush for 2 yards to the ALCOA49 (MOBLEY, M.). A 2-8 A49 HARRIS, J. rush to the UC49, fumble forced by NORTH, T., fumble by HARRIS, J. recovered by UC GOODRICH, M. at UC49. ----- 5 plays, 15 yards, TOP 02:48 ------U 1-10 U49 UNION CITY drive start at 02:04 (4th). HARRELSON, K. pass complete to JACKSON, W. for 16 yards to the ALCOA35, U 1-10 U49 1ST DOWN UC (WILLIAMS, S.). U 1-10 A35 PENALTY ALCOA personal foul 15 yards to the ALCOA20, 1ST DOWN

```
UC.
      U 1-10 A20
                   INGRAM, L. rush for 5 yards to the ALCOA15 (GARNER, T.).
      U 2-5 A15 MCELRATH, M. rush for 4 yards to the ALCOA11 (GARNER, T.).
      U 3-1 All INGRAM, L. rush for no gain to the ALCOAll (PIERCE, D.).
U 4-1 All Timeout Union City, clock 00:49.
      U 4-1 All INGRAM, L. rush for 6 yards to the ALCOA5, 1ST DOWN UC (GARNER,
      U 1-G A05 HARRELSON, K. pass incomplete.
      U 2-G A05 Timeout Alcoa, clock 00:44.
      U 2-G A05 INGRAM, L. rush for loss of 1 yard to the ALCOA6 (PIERCE, D.). U 3-G A06 INGRAM, L. rush for 3 yards to the ALCOA3 (HILL, D.).
      U 4-G A03 Timeout Union City, clock 00:19.
      U 4-G A03 Timeout Alcoa, clock 00:19.
      U 4-G A03 MCELRATH, M. rush for 2 yards to the ALCOA1 (HILL, D.).
----- 9 plays, 50 yards, TOP 01:51 -----
 A 1-10 A01 ALCOA drive start at 00:13 (4th).
 A 1-10 A01 Timeout Alcoa, clock 00:13.
A 1-10 A01 GEORGE, M. rush for no gain to the ALCOA1 (LANAHAM, S.).
 A 2-10 A01 End of 2nd half, clock 00:00.
----- 1 plays, 0 yards, TOP 00:13 -----
                                      =====FINAL SCORE=====
```

ALCOA 27, UNION CITY 20

November 5 - December 3, 1999





November 6 - December 4, 1998





November 7 - December 5, 1997





November 8 - December 6, 1996





November 3 - December 1, 1995





November 12 - December 10, 1993





November 13 - December 12, 1992





November 15 - December 14, 1991





November 9 - November 9, 1990





November 10 - December 9, 1989





NCAA QUICKIE STATISTICS

Half Third Quarter Final First Quarter (Circle One) **TEAM** BRENTWOOD HEAD LCO A Visitors Home 39 First Downs..... Rushes-Yardage (Net) 92 Passing Yardage (Net) Rushing-Yardage Lost O *Return Yardage (Net)..... 5-1 246 36.3 _ 33,0 Punts (Number-Average) - 7_ Fumbles—Lost 15 Penalties-Yards..... 23:26 *Return of Punts, Intercepted Passes and Fumbles (not kickoffs). INDIVIDUAL LEADERS BRENTWOOD HEAD CCOA Visitors Home Net Net Rushing Att. TD Rushing Yards Yards Long Att. TD Long ANDIUGLES CHAD SMITH 19 65 16 le Pascey 13 55 23 0 112 KEVIN JACKSON 13 Att.-Comp.-Int.' Yds. Passing Passing .TD Sacks Att.-Comp.-Int. Yds. TD Sacks YAN YOUNG 21-11-2 192 JACKSON 10.5.1 Pass Receiving Pass Receiving Yards TD No. Long No. Yards TD Long 139 BROD GERAL 38 SHANNON MITCHICL 3 39 O 25 JOE PASIE V Russ Windley 26 47 2_ CONCOS JOYNON Punting Punting No. Avg. Long No. Avg. Long Russ WEMBLEY Scott Holmes 36.3 33

Copyright 1984 National Collegiate Athletic Association AH - 11,000 mvp- Chad Smith (Akon

TEAMS	1	2	3	4	TOTAL
ALCOA	12	0	7	20	39
RRENTWOOD ACAD.	7	8	. 7	0	22

—SCORING SUMMARY—

TEAM SCORING	PLAYER SCORING AND HOW	QUARTER	EXTRA PT.	TIME REMAINING	KEY PLAY IN DRIVE—	SCORE NOW
A	CHAD SMITH 65 YARD RUN	ĺ	KICK FAILED	7:09	8 Yards + plays Time of Drive 1:53	60
BA	CARLOS JOYNER 6 york pors from RYAN YOUNG		BRIAN BYRD KICK	3:05	70 yards	7-6
A	JAMIE HENRY 20 YARD RUN	1	RUN FAILED	0:24	83 yards 6 plays Time + 2:41	12-7
BA	JOE PASLEY 26 YANN PAN FROM RYAN YOUNG	2	YOUNG	3:12	53 yards 7 plays Time = 3:20	15-12
A	SMITH 62 yard run	3	CHUIZ CLUSK CLUSK	10:49	60 yards 2 plays Time > 1:11	19-15
BA	BRAD PERRY 38 YAN PON from RYAN YOUNG	3	BYRO	1:00	3 plays Time = 1:36	22-19
A	RUSS WIMBLEY 52 YARD PUNT RETURN	4	KICK	7:32		25-22
\triangle	WILLIAM ISOM 1 YARD INTERCEPTION RETURN	4	KICK	7:00		32-22
A	KEVIN JACKSON	4	CLOVE	3:16	28 Yds le Plays Time 3:16	39-22
		10				
	6	ū				

NCAA QUICKIE STATISTICS

First Quarter

Half

Third Quarter

Final

(Circle One)

TE	AM	
	BRENTWOOD ACAD.	ALCOA
	Visitors	Home
Score	15	12
First Downs		9
Rushes-Yardage (Net)	16-40	_18 _218
Passing Yardage (Net)	126	68
Rushing—Yardage Lost	(-14)	(-1)
*Return Yardage (Net)	O	7
Passes—AttCompInt	15 - 8 - 0	8-4-0
Total Offense—Yards	166	286
Punts (Number-Average)	2 -41.0	1 33.0
Fumbles-Lost	_ _	0-0
Penalties—Yards	2 - 10	3 - 35
Possession Time	13:01	10:59

*Return of Punts, Intercepted Passes and Fumbles (not kickoffs).

BRENTWOOD	Acad	IND	IVIDUAL	LEADERS	Λ		
Visitors	;			Home			
Aushing Att. ANDY OGLES 12 JOE PASCEY 2	Net Yards 28	0 0	Long	Rushing Att. CHAD SMITH 9 JAMIE HENRY 6	Net Yards 99	TD	65 55
							
				-			
Passing AttCompInt.		.TD 	Sacks	Passing AttCompInt.	Yds.	TD O	Sacks
Pass Receiving No. BRAD PERRY 5 JOE PAILEY 1	Yards 73 26	D	Long 26 26	Pass Receiving No. Russ Winner 2	Yards 5 4	TD	Long <u> </u>
CARLOS JOYNER 1	6		<u>(</u>	Parlamento de la constitución de			
Punting Scott Holmes	No.	Avg. 41.0	Long 45	Punting Russ Wimbley	No.	Avg. 33.0	Long 33.0

Defensive Statistics

0

SACK TOTALS FR F 0 0 \bigcirc 0 J オ ⋖ \mathcal{O} 0 0 3 3 \sim 3 J d 3 OTHER QB SACKS FUMBLE RECOVERY Ä. ASSISTS TACKLES 13 Ξ = = = 99, NO. 20 13 7 45 £ 5 BRENTHOOD ALADEMY STERLEN MILLER Tommy SETHEL PLAYER CAKET ALEXANDER JAY HEMDERSON CARLOS JOYNER BUTCH BRINLER BILL MJOLTH Scort Hornes JEFF SPEEDY PAGE ROBBLE BRIAN BYRD Anor Occes AL ALLEN (FIRI) SMITH (HRJ REID JOE PASLEY

Defensive Statistics

TOTALS

Arcod					CHARRIE	OB			\vdash	_		(
DI AVER	NO.	TACKLES	ASSISTS	INT.	RECOVERY	SACKS	ОТНЕВ	-	4	TNI R	SACK	0
	9							7	0			
BRYAN WALDEN	5-								7			
WACTER HENRY	25					11/5/1		72	~		3.5	
WILLIAM YENDERSON	00	1111				1/2		N	_		ن	
MARLON HODGE	77					0		1	ſ			
Sherwoop Foster	5							1	_			
SHANMON MITCHELL	7	111 111						J	6			
JAHIE HENRY	7	M i						2	4 ~			
Russ WimgleY	0	11 11						12	8			
Deneke Fostek	=	=		(17 3.43 Car)				0	0	1-17		
CHAD SMITH	9	王		-	-			7	0			_
BILLY WILLIAMS	7							7	_			
Scott BOYD	ر د	Z		\s.				-	0			
JASON HAMICTON	- ,				-			_	0			
Mike Long	8							7	0			
Sott Cox	28	=		(top61)				0	0	1-1(9)		
WILLIAN 130M	7			-	_							et l
	+											
	+											
100	-	-	-	=	2	-		_	_	_		

November 4 - December 3, 1988





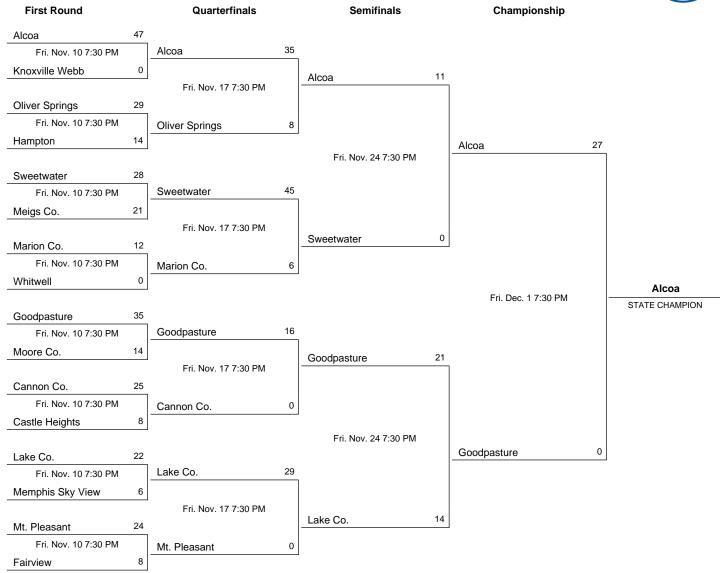
November 16 - December 7, 1979





November 10 - December 1, 1978





November 11 - December 2, 1977



